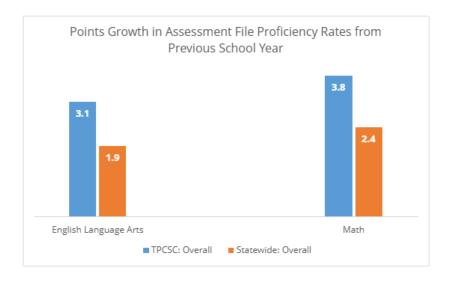


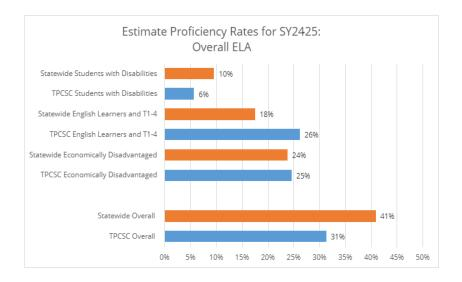
## Statement on SY24-25 TCAP State and District Results

With today's release of the 2024-2025 statewide and district TCAP Dashboard, the Tennessee Public Charter School Commission is proud to highlight another strong year of growth for our schools. Commission schools continue to outpace the statewide proficiency growth in ELA and math as shown below. This continues a trend of the growth of students remaining in Commission schools year over year exceeding statewide growth since the Commission began authorizing schools in 2021.

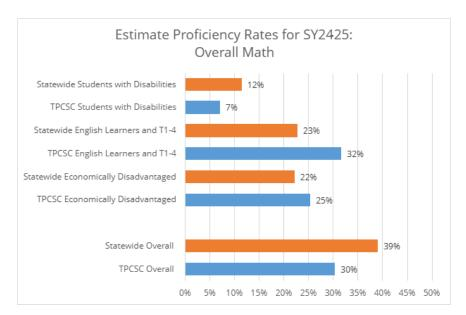


Proficiency rates continue to be on par or better with the geographic districts our schools reside in. While overall proficiency is slightly below the statewide average, our schools showed excellent performance amongst demographic subgroups like English learners and economically disadvantaged students.

Commission schools typically serve a much larger percentage of these students than the statewide average.







We are very proud of the hard work of all our students, teachers, and families and look forward to continuing this trend of strong growth into a new school year.