

Register with TennCare

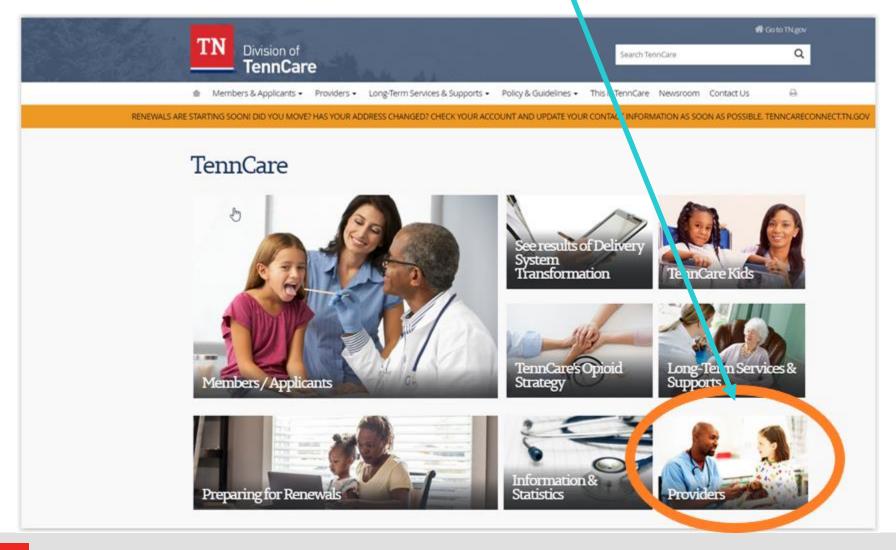
How to Register as a TennCare Provider

- Register through TennCare's <u>Provider Registration</u> Process
 - This link will take you directly to the registration page <u>https://pdms.tenncare.tn.gov/ProviderPersonRegistration/Process/Register.aspx</u>

TN	The state of the s	#
	TennCare Provider Registration Portal	
Home CAQH ProView ETT Enrollment Instructions Contact Us	Registration Provider information entered here will be submitted to CAQH to collect the information needed by Tennicare for assigning a Medicaid ID. Make sure to click SUBMIT once all information has been entered. CAQH Proview: https://proview.capdh.org/Login PROVIDERS: Please review the Electronic Registration	
Click <u>Adobe Reader</u> to download the latest version for free.	Personal Information	
	Professional Identification	
	Credentialing Contact Information Address Address City	
	Continue	
	TernCare 310 Great Circle Rd. Nashville, TN 37245	



Access the TennCare Home Page https://www.tn.gov/tenncare Click on the **Providers Page**.





Next Click on Provider Registration

Education

RENEWALS ARE STARTING SOONLDID YOU MOVE? HAS YOUR ADDRESS CHANGED? CHECK YOUR ACCOUNT AND UPDATE YOUR CONTACT INFORMATION AS SOON AS POSSIBLE. TENNCARECONNECT.TN.GOV **Providers** Welcome to the TennCare Home Page for Providers Enroil as a TennCare provider. Whether you are an existing TennCare provider or are interested in becoming a provider with us, our provider resources help you find information, trainings, and > What is a TennCare provider? > Why do I need to register as a provider with TennCare? > How does a managed care model like TennCare's work for Verify Eligibility Provider Registration providers? > Contact Us > Current P.O. Box List For all P O Boxes listed zip code is TennCare Provider "37202" "Nashville, TN" News, Notices & Forms



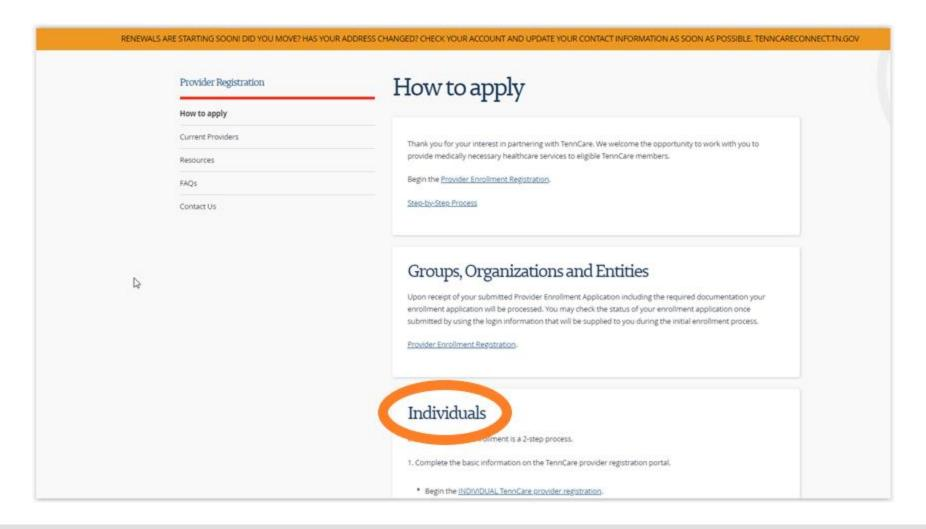
Provider Complaints

Next Click on How to Apply



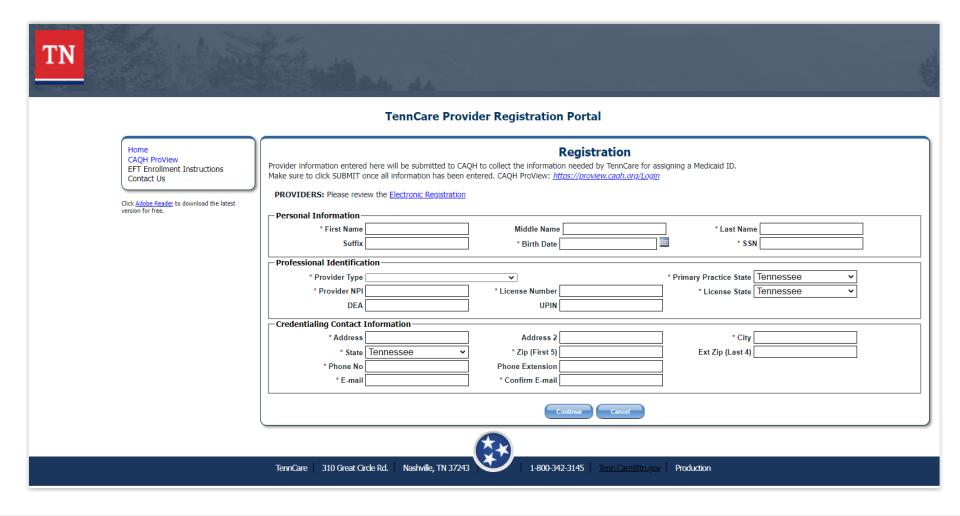


Click on INDIVIDUALS Provider Registration to get started:



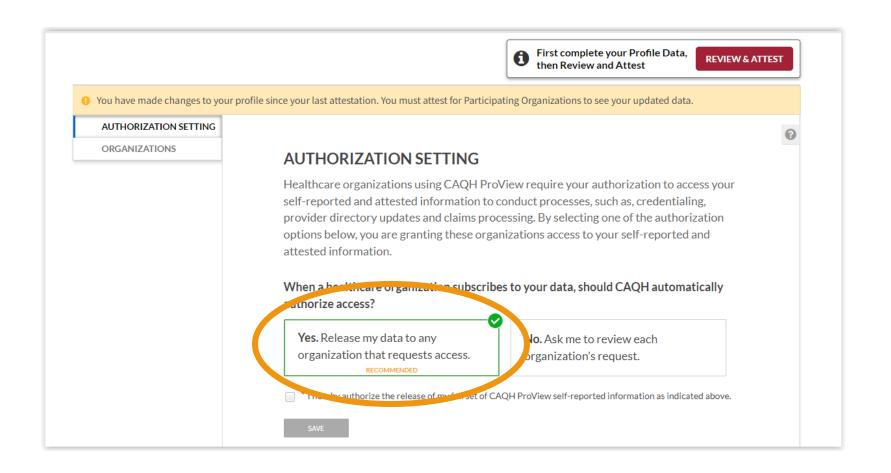


Complete the fields below to be added to the TennCare CAQH Proview Roster. This will generate the request for the Proview Application from CAQH. Once Registration is complete, click continue and submit.



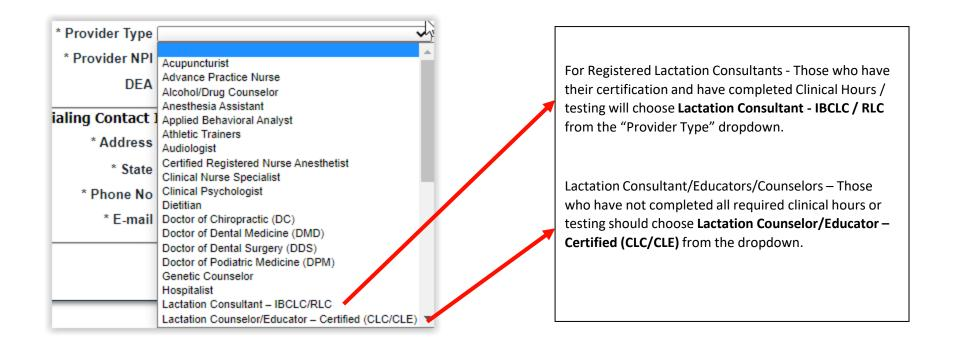


Within CAQH, set AUTHORIZATION to allow sharing with TennCare





Choose Provider Type



 Once all information has been entered both on the TennCare Website and in the Proview application, the process will continue and once a Medicaid ID is assigned, the provider will receive a "Welcome Letter" which will provide the Medicaid ID and effective date.

