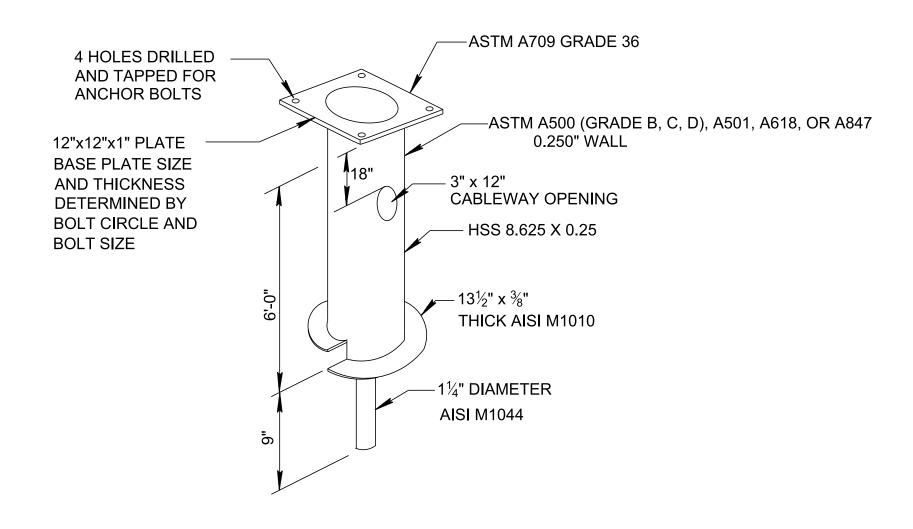
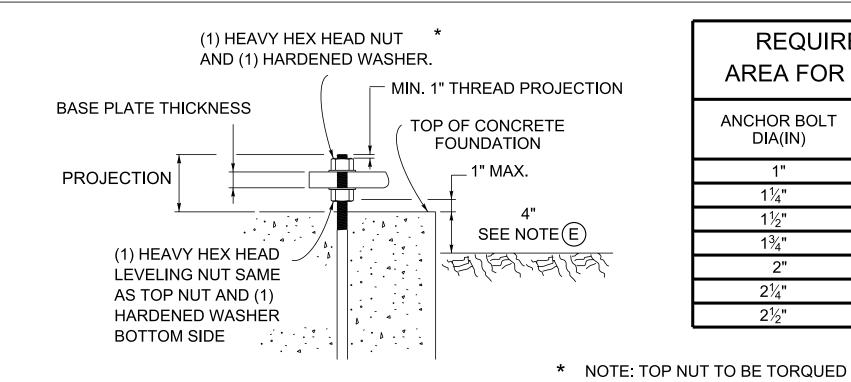
## 30'-50' STANDARD LIGHTING ALTERNATE METAL FOUNDATION DETAIL



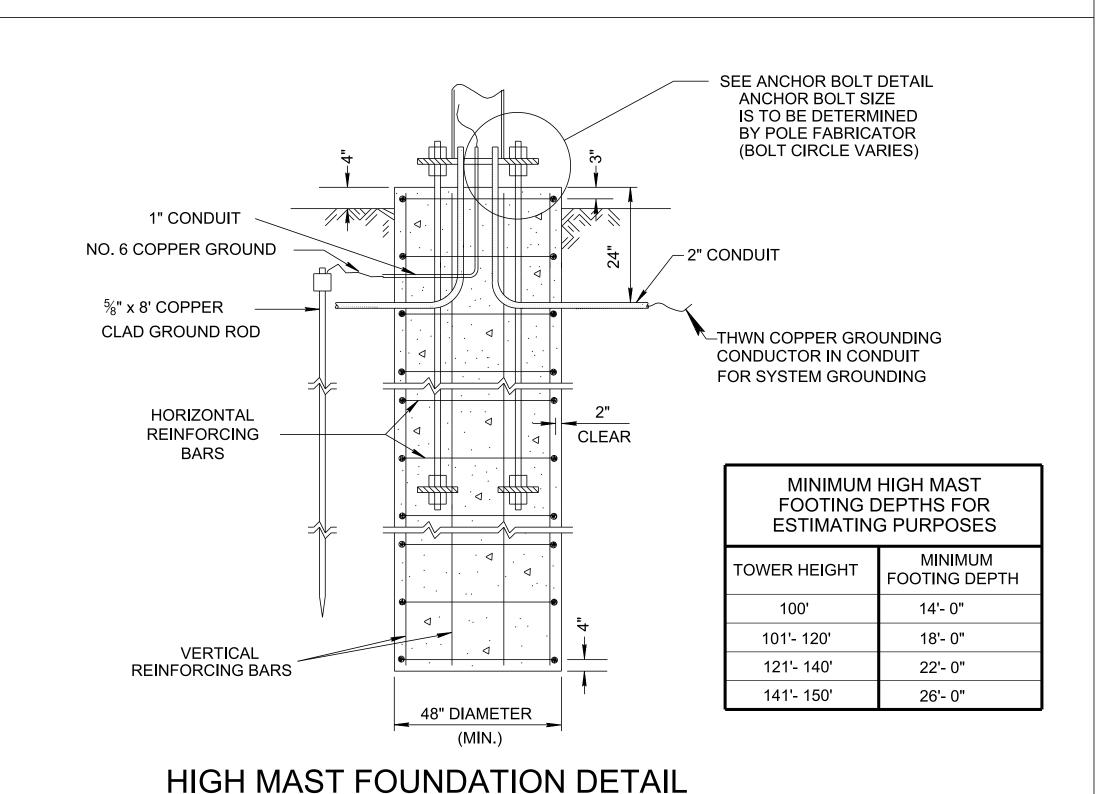


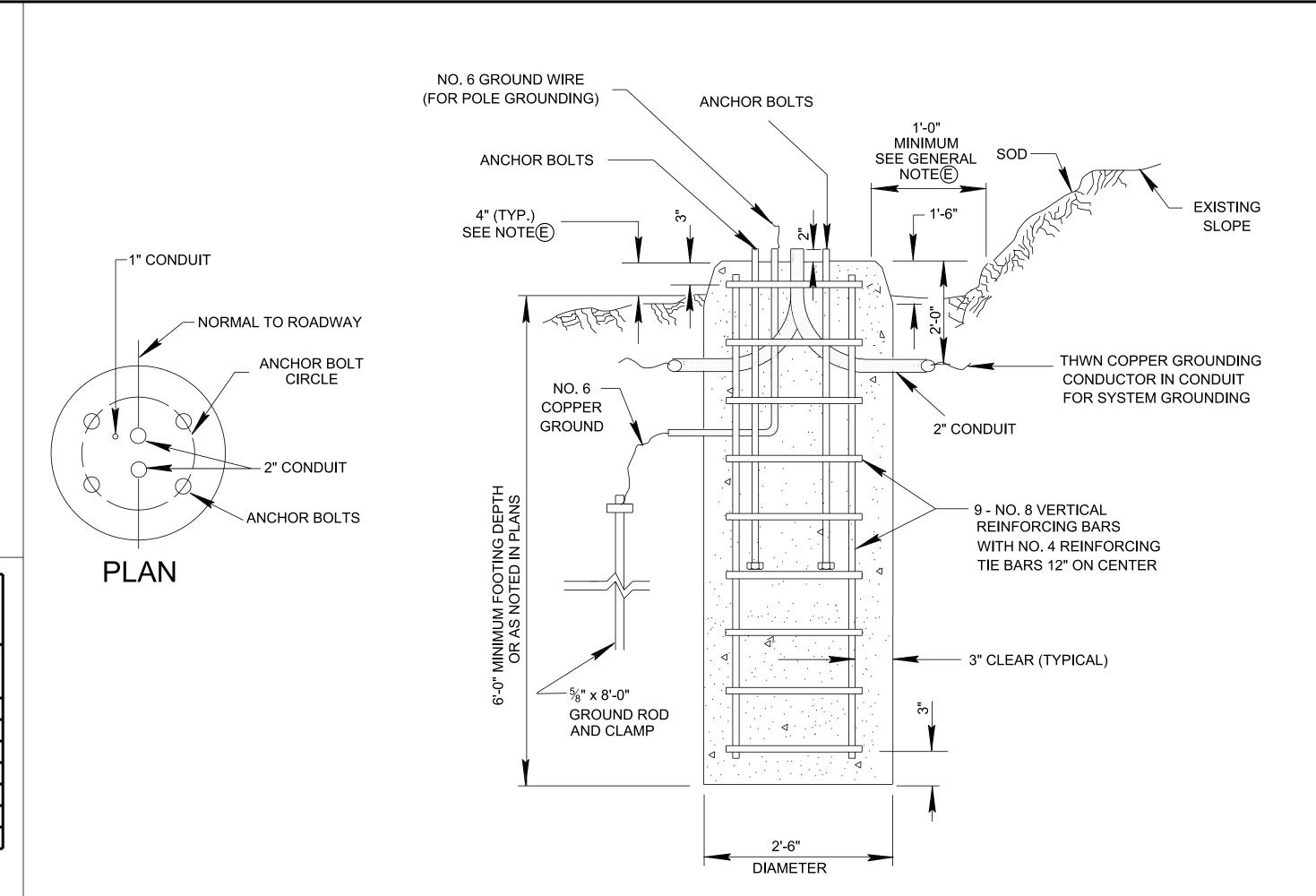
## **REQUIRED BEARING** AREA FOR ANCHOR BOLT **ANCHOR BOLT HEAD OR NUT** DIA(IN) AREA (SQ IN) 1.800 1½" 2.812 1½" 4.050 1¾" 5.512 2" 7.199 2¼" 9.122 2½" 11.249

## TO PRODUCE 60% YIELD STRESS OF ANCHOR BOLT. ANCHOR BOLT DETAIL

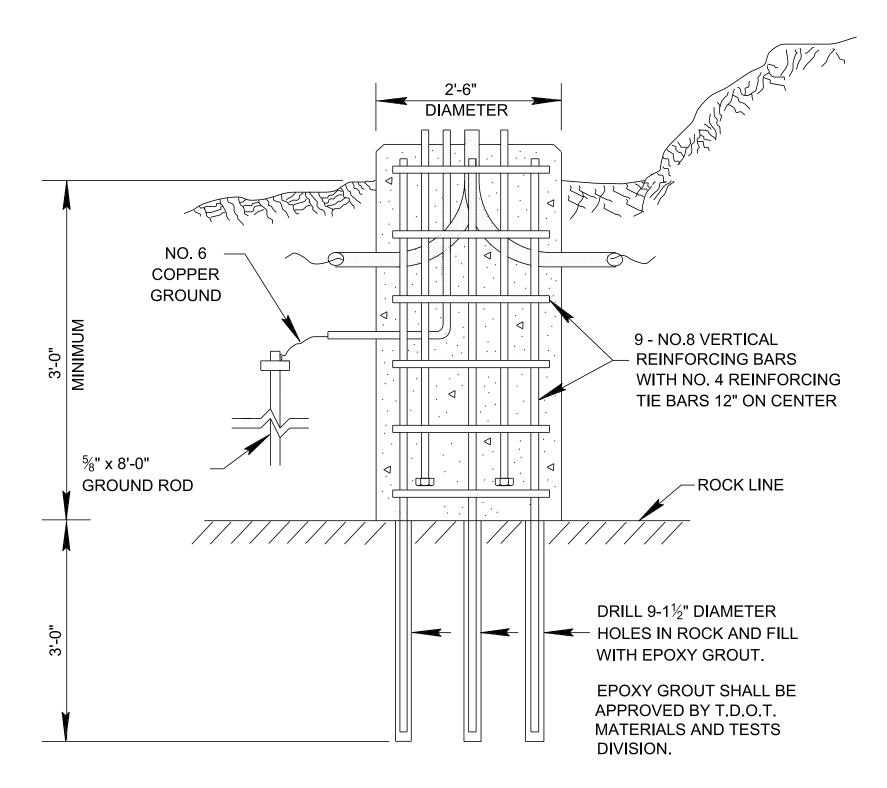
UNDER NO CONDITIONS WILL DRILLED AND GROUTED ANCHOR BOLTS BE ALLOWED)

NOTE: DO NOT GROUT BETWEEN BOTTOM OF BASE PLATE AND TOP OF CONCRETE FOUNDATION.





30'-50' STANDARD LIGHT FOUNDATION DETAIL



30'-50' STANDARD LIGHT FOUNDATION **DETAIL IN ROCK** 

## **GENERAL NOTES**

- ANCHOR BOLT CIRCLE DIAMETER SHALL COMPLY WITH POLE MANUFACTURER'S ANCHOR BOLT PATTERN FOR THE SPECIFIC POLE AND BREAKAWAY BASE.
- THE TOP 1'-0" OF THE FOUNDATION MAY BE FORMED SQUARE.
- WHEN NECESSARY DUE TO ROCK, THE GROUND ROD MAY BE PLACED HORIZONTALLY IN THE CONDUIT TRENCH, A 3 INCH MINIMUM SEPARATION FROM CONDUIT SHALL BE MAINTAINED.
- FOUNDATION SHALL BE PLACED AGAINST UNDISTURBED SOIL. IF ROCK OR WATER IS ENCOUNTERED DURING EXCAVATION FOR FOUNDATION, THE CONTRACTOR MAY PROPOSE MODIFICATIONS TO THE FOUNDATION DESIGN, SUBJECT TO THE REVIEW AND APPROVAL OF THE ENGINEER.
- GROUND PROFILE SHOULD DRAIN WATER AWAY FROM FOUNDATION.
- SEE STRUCTURES STD. DWG. STD-8-4 FOR ADDITIONAL

DESIGN AND MATERIAL SPECIFICATIONS.

NOT TO SCALE

REV. 11-12-93: NEW SHEET TRANSFERRED INFORMATION FROM T-L-1. ADDED METAL

REV. 5-27-94: ADDED TABLE FOR HIGH MAST FOOTING

REV. 12-16-03: DELETED GROUNDING CONDUCTOR

T-L-1. ADDED GENERAL NOTE (E). DELETED

DETAIL. NOTES AND NOTE (E) AND (F) ADDED.

GROUNDING CONDUCTOR SIZE TABLE.

BOLTS TO THREADED. ADDED BEARING

REV. 12-20-19: UPDATED ASTM STANDARDS ALTERNATE METAL FOUNDATION DETAIL.

REV. 11-17-20: CORRECTED MISPELLED

REV. 9-12-23: CHANGED FONT FOR ANCHOR BOLT

DETAIL. LABELED HORIZONTAL AND VERTICAL

REINFORCING BARS, ADDED SPACING DIMENSIONS

FROM TOP OF FOOTING TO GROUND LINE, ADDED

MINIMUM DIAMETER, ADDED "TO BE DESIGNED BY

STANDARD LIGHT FOUNDATION DETAIL, UPDATED

ROCK ON 30' -50' STANDARD LIGHT FOUNDATION

DETAIL IN ROCK, REORGANIZED SHEET.

REV. 7-15-24: UPDATED TO CONSISTENT FONTS.

CONTRACTOR". AND DELETED LABELS NOTING SIZE OF VERTICAL AND HORIZONTAL REINFORCING BARS ON

HIGH MAST FOUNDATION DETAIL, UPDATED QUANTITY

AND SIZE OF VERTICAL REINFORCING BARS ON 30' -50'

QUANTITY AND SIZE OF VERTICAL REINFORCING BARS

AND UPDATED QUANTITY OF HOLES TO BE DRILLED IN

REV. 02-15-07: ADDED ANCHOR BOLT

REV. 12-4-13: CHANGED ANCHOR

AREA TABLE.

WORDS.

REV. 7-29-04: CHANGED DRAWING NO. FROM T-L-1A TO

REINFORCING STEEL. CHANGED SIZE OF GROUND ROD

FOUNDATION DETAIL ALTERNATE.

AND GROUNDING CONDUCTOR SIZE.

REV. 10-26-95: MODIFIED DESCRIPTION OF

ON HIGH MAST FOUNDATION DETAIL.

CHART. ADDED NOTE (E).

MINOR REVISION -- FHWA APPROVAL NOT REQUIRED.

STATE OF TENNESSEE STANDARD DRAWING **DEPARTMENT OF TRANSPORTATION** 

> STANDARD LIGHTING **FOUNDATION DETAILS**

07-15-24

\*\*TO BE DESIGNED BY CONTRACTOR\*\*

T-L-1