

2016

LEOKA LAW ENFORCEMENT OFFICERS KILLED OR ASSAULTED





Governor

TENNESSEE BUREAU OF INVESTIGATION

901 R.S. Gass Boulevard Nashville, Tennessee 37216-2639 (615) 744-4000 TDD (615) 744-4001



May 3, 2017

Ladies and Gentlemen:

I would like to present the 2016 Law Enforcement Officers Killed or Assaulted (LEOKA) annual report. This report is published by the TBI presenting information on reported incidents of assaults or deaths of law enforcement officers in the line of duty that occurred in Tennessee. The information contained in the report is based on crime statistics information submitted by law enforcement agencies in Tennessee to TBI's Tennessee Incident Based Reporting System (TIBRS) program. TIBRS is the state version of the FBI's National Incident Based Reporting System (NIBRS) program. The information collected by TBI conforms to the national standard as presented in the FBI's annual LEOKA report. Please see www.tncrimeonline.com for additional information.

I am very proud of the efforts of all participating law enforcement agencies in the state to provide the data necessary to produce this report. Our combined efforts have resulted in a successful program and this annual report providing information on incidents involving assaults and deaths of our law enforcement offiicers.

Sincerely

Mark Gwyn Director

Law Enforcement Officers Killed or Assaulted 2016

The current report presents analyses of incidents in which Law Enforcement Officers were killed or assaulted in the line of duty in 2016. The information is collected through the Tennessee Incident Based Reporting System (TIBRS). Incident based reporting views a crime and all of its components as an "incident". In order to obtain important information, facts recorded and preserved about the incident are organized into specific categories or segments. The vehicle used for recording these facts is a "data element". Data elements provide information about crime and its involvement with victims, offenders, property, arrestees, etc.

Offenses included for analyses:

Murder and Non-negligent Manslaughter – The willful (<u>non-negligent</u>) killing of one human being by another.

Note: Deaths of Law Enforcement Officers by accidental causes do not meet the FBI's reporting criteria for a LEOKA offense

Aggravated Assault – An unlawful attack by one person upon another wherein the offender uses a weapon or displays it in a threatening manner, or the victim suffers obvious severe or aggravated bodily injury involving apparent broken bones, loss of teeth, possible internal injury, severe laceration or loss of consciousness.

Simple Assault – An unlawful physical attack by one person upon another where neither the offender displays a weapon, nor the victim suffers obvious severe or aggravated bodily injury involving apparent broken bones, loss of teeth, possible internal injury, severe laceration or loss of consciousness.

Intimidation – To unlawfully place another person in reasonable fear of bodily harm through the use of threatening words and/or other conduct, but without displaying a weapon or subjecting the victim to actual physical attack.

Stalking – To intentionally and repeatedly follow or harass another person in such a manner as would cause that person to be in reasonable fear of being assaulted, suffering bodily injury or death.

In 2016, a total of 218 agencies reported Law Enforcement Officers Killed or Assaulted (LEOKA).

LEOKA Reporting Agencies

80 Sheriffs' Offices

126 Police Departments

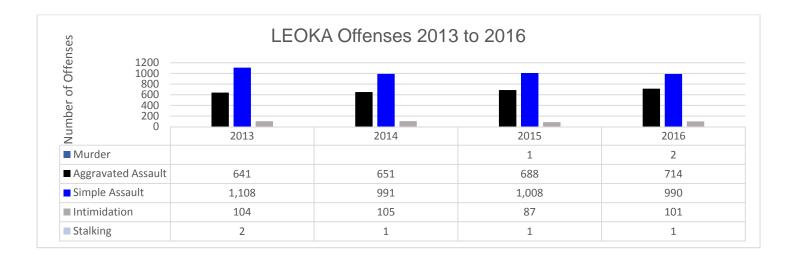
7 Colleges/Universities

3 Task Forces

2 State Agency

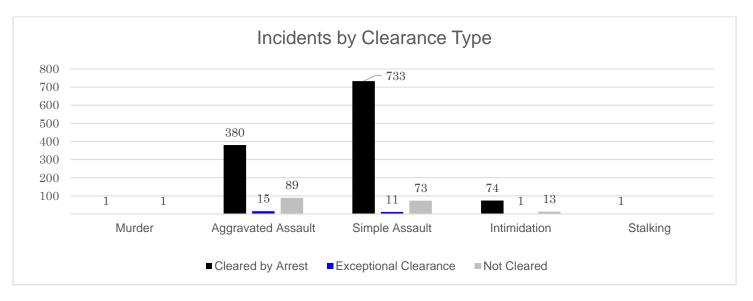
2016 LEOKA Quick Facts

- In 2016, there were 1,808 reported LEOKA victims of 1,392 reported LEOKA incidents in the state of Tennessee.
- The number of reported LEOKA victims increased slightly by 1.3% from 2016. There were
 1,785 reported LEOKA victims in 2015 compared to 1,748 reported in 2014.
- In 2016, there were two Law Enforcement Officers reported as being feloniously killed in the line of duty.
- The most frequently reported offense was Simple Assault at 54.8%.
- The most common weapon type was Personal Weapons (Hands, Feet, Teeth, etc.) at 64.7%.
- Firearms were reported as a Weapon Type 5.6% of the time.
- The largest percentages of incidents reported occurred on Friday (16.0%) and Saturday (15.6%).
- The largest percentage (35.6%) of LEOKA incidents were reported as occurring between
 6:00pm and 11:59pm.
- The most common reported location for LEOKA incidents was Residence/Home at 33.2%. The second most frequent reported location was Highway/Road/Alley at 26.5%.
- A total of 1,216 LEOKA incidents were cleared resulting in an 87.3% clearance rate. A total of 1,189 (85.4%) were Cleared by Arrest and the remaining 27 (1.9%) were Exceptionally Cleared.
- The most frequently reported Vehicle Assignments were One Officer Vehicle-Assisted (43.5%).
 and One Officer Vehicle-Alone (30.0%).
- Responding to Disturbance Calls accounted for 34.5% of all Activity Types.



The total number of LEOKA offenses increased by 1.3% from 2015 to 2016. Two Law Enforcement Officers were reported as feloniously killed in the line of duty in 2016. Simple Assault offenses decreased 1.8%. All other offenses, with the exception of stalking, increased from 2015 to 2016.

Clearances



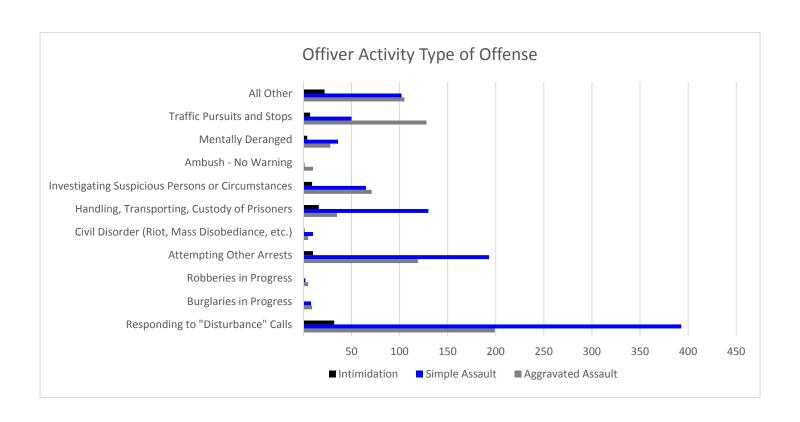
Incidents can either be cleared by arrest, not cleared, or cleared by exceptional means such as the death of the offender or prosecution being declined. Of the 1,392 LEOKA incidents 85.4% of them were cleared by arrest, 1.9% were cleared by exceptional means, and 12.6% were not cleared at the time of this report. One Stalking and one Murder offense in 2016 falls under the Cleared by Arrest category. The other Murder offense was Not Cleared.

LEOKA Victims and Activity Type

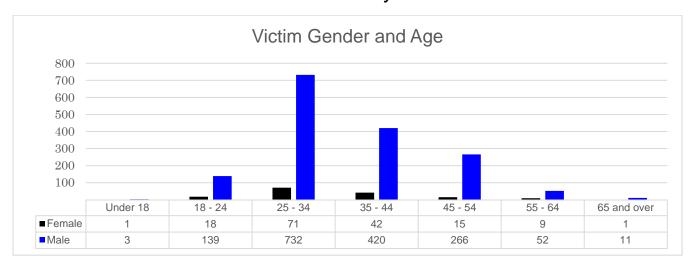
Each time an officer is assaulted in the line of duty, the type of activity in which the officer was engaged at the time of the assault is reported. Thirty-four percent of LEOKA victims in 2016 reported an activity type of Responding to Disturbance Calls. An additional 17.8% of victims reported an activity type of Attempting Other Arrests.

The graph below displays the specific offense that was identified with each activity type. The one Stalking offense and one Murder offense for 2016 had an Officer Activity Type as All Other. The second Murder offense had an Officer Activity Type as Traffic, Pursuits and Stops. Simple Assault offenses while Responding to a Disturbance were the most frequently reported.

Activity Type	Total
Responding to Disturbance Calls	624
Burglary in Progress or Pursuit	17
Robbery in Progress or Pursuit	7
Attempting Other Arrests	332
Civil Disorder	16
Handling/Transporting/ Custody of Prisoners	181
Investigating Suspicious Person/ Circumstances	145
Ambush- No Warning	11
Mentally Deranged	68
Traffic Pursuits/Stops	186
All Other	231



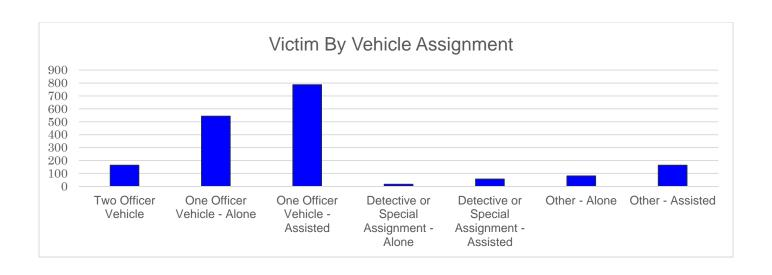
Victim Analysis



An analysis of LEOKA Victims by age and gender revealed that 44.4% of victims were 25 to 34 year old males. Males between the ages of 35 and 44 accounted for an additional 25.5% of victims. Females accounted for 8.3% of victims, with the majority falling in the 25 to 34 year old age range. One female victim and 25 male victims with an Unknown age are not represented in the graph above.

Regarding race, 90.8% of LEOKA victims were classified as White. An additional 8.4% of victims were classified as Black/African American. Three victims were classified as having an Unknown gender.

Vehicle Assignment describes if the Law Enforcement Officer was alone or assisted during a LEOKA incident. Other-Alone and Other-Assisted refers to officers that were assaulted in other capacities (i.e., foot patrol). Fourty-four percent of LEOKA victims had a Vehicle Assignment of One Officer Vehicle-Assisted. An additional 30.0% fell under the category of One Officer Vehicle-Alone.



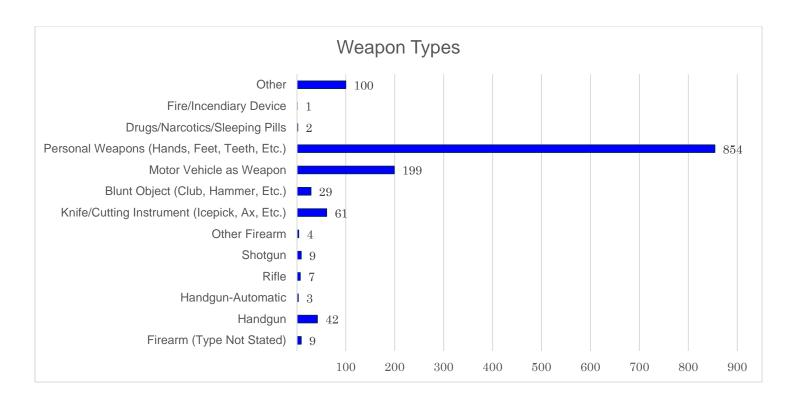
LEOKA Injuries and Weapons Used

Injury Type is a required data element when reporting Aggravated and Simple Assaults. There were 1,714 reported injury types in 2016, of those 68.4% of injury types were classified as None, 27.8% were reported as an Apparent Minor Injury.

The chart below display the weapon types involved in LEOKA incidents in 2016. Personal Weapons was the most frequently reported weapon type at 64.7%. Motor Vehicle as Weapon accounted for 15.1%. Overall, firearms made up 5.6% of total weapons reported with LEOKA incidents.

LEOKA Victims b	y Injury Type
Injury Type	Number of Victims
Apparent Broken Bones	10
Possible Internal Injury	7
Severe Laceration	22
Apparent Minor Injury	477
Other Major Injury	23
Unconsciousness	1
Loss of Teeth	2
None	1,172

Note: Up to five injuries can be reported per victim.



Note: Up to three weapons can be reported per incident.

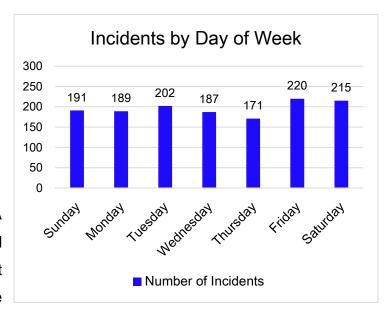
Timing of LEOKA Incidents

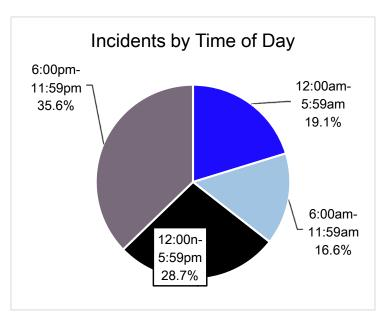
The time frame of LEOKA incidents is an important element to consider. Tuesday, Friday and Sunday had the highest amount of LEOKA incidents in comparison to the other days of the week. Friday had the highest percentage of incidents.

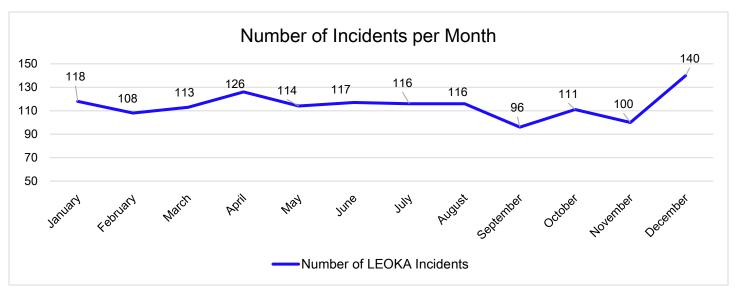
Regarding time of day, 35.6% of LEOKA incidents occurred between 6:00pm and 11:59pm with Simple Assault being the most common offense. The next most common time period was 12:00n to 5:59pm, accounting for an additional 28.7% of incidents.

The line graph below demonstrates the monthly breakdown of the 1,375 LEOKA incidents.

December had the highest percentage of the LEOKA incidents with 10.2% and September the lowest at 7.0%.



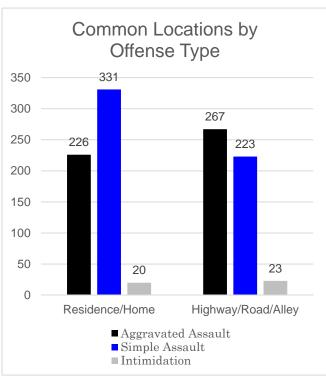




LEOKA Locations

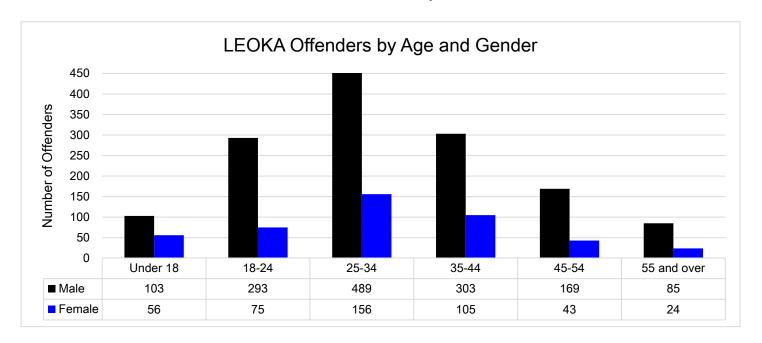
There were a total of 1,827 locations reported for LEOKA incidents in 2016. The most frequent offense location was Residence/Home at 31.6%, Simple Assault was the most common offense happening at that location. The next most frequent location was Highway/Road/Alley, which constituted an additional 28.1% of incidents.

The graph below represents the two most common locations, Residence/Home and Highway/Road/Alley, and the number of offenses reported at each. The only Stalking offense of 2016 had a reported location of Residence/Home and the two Murders had a location of Highway/Road/Alley and Parking Lot/Garage.



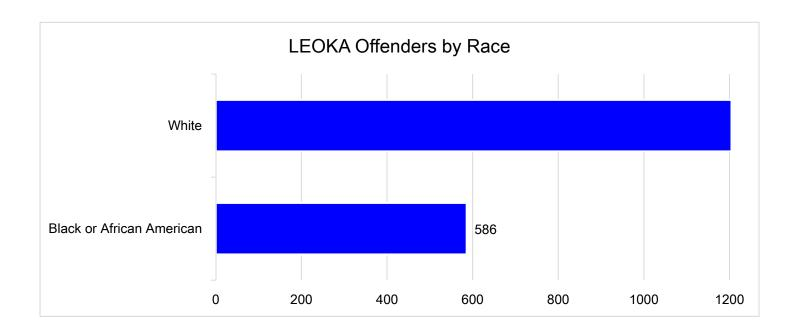
l	EOKA Incidents by Location
Number Of Incidents	Type of Location
3	Air/Bus/Train Terminal
1	Arena/Stadium/Fairgrounds/Coliseum
5	Bank/Savings and Loan
14	Bar/Night Club
2	Camp/Campground
2	Church/Synagogue/Temple
3	Commercial/Office Building
17	Convenience Store
31	Department/Discount Store
2	Doctors Office
18	Field/Woods
50	Government/Public Building
13	Grocery/Supermarket
514	Highway/Road/Alley
68	Hospital
27	Hotel/Motel/Etc.
1	Industrial Site
154	Jail/Prison
2	Lake/Waterway
2	Library
33	Other/Unknown
6	Park/Playground
198	Parking Lot/Garage
578	Residence/Home
10	Restaurant
3	School - College/University
45	School - Elementary/Secondary
10	Service/Gas Station
1	Shelter - Mission/Homeless
8	Shopping Mall
6	Specialty store (TV, Fur, etc.)

Offender Analysis



The majority of offenders in LEOKA incidents were males (75.2%) between the ages of 25 and 34 (41.3%). Females only accounted for 30.0% of offenders. Seven offenders had a gender and age of Unknown. Eight males had an Unknown age.

Regarding race, 66.8% of offenders were White and 31.3% were Black or African American. Twelve offenders were Asian, two Native Hawaiian or Other Pacific Islander, and two Native American/Alaskan Native. Seven offenders had a race of Unknown.





2016

LEOKA LAW ENFORCEMENT OFFICERS KILLED OR ASSAULTED

Activity Type By Agency

										1	$\overline{}$
					Civil						
Agencies					Disorder	Handling,	Investigating				
0	Responding to "Disturbance"	Burglaries in	Robberies in	Attempting Other	(Riot, Mass Disobedianc	Transporting , Custody of	Suspicious Persons or	Ambush -	Montally	Traffic Pursuits and	
	Calls	Burglaries in Progress	Progress	Arrests	e, etc.)	Prisoners		No Warning	Mentally Deranged	Stops	All Other
Total	624	17	7	322	16		145	11	68		
			Sheri	ff's Offices							
Anderson County Sheriff's Office	2			1			3			1	1
Bedford County Sheriff's Office											1
Benton County Sheriff's Office	1					2				1	-
Bledsoe County Sheriff's Office Blount County Sheriff's Office	-					_	7				
Bradley County Sheriff's Office	13					2	/	1		1	
Campbell County Sheriff's Office	13									1	1
Cannon County Sheriff's Office	1										
Carroll County Sheriff's Office				1						4	
Carter County Sheriff's Office						1					
Cheatham County Sheriff's Office	2			1		2					
Chester County Sheriff's Office	2										1
Claiborne County Sheriff's Office	2			1			1			2	2
Cocke County Sheriff's Office	6					2					
Conflet County Sheriff's Office				1		12	3			2	1
Crockett County Sheriff's Office	1					1		3		3	2
Cumberland County Sheriff's Office Decatur County Sheriff's Office	1					1					3
DeKalb County Sheriff's Office	2					1					1
Dickson County Sheriff's Office	2					1					
Fayette County Sheriff's Office	1			1							
Giles County Sheriff's Office						1					
Grainger County Sheriff's Office									3		
Greene County Sheriff's Office	4			2		1				2	
Grundy County Sheriff's Office	2			3		6			1		
Hamblen County Sheriff's Office	2			3		26				2	2
Hamilton County Sheriff's Office	15	1		1		6	3			6	18
Hardeman County Sheriff's Office Hardin County Sheriff's Office	3	1		2		2					1
Henderson County Sheriff's Office	2			3		1		1		1	1
Henry County Sheriff's Office	2					5		1		1	
Hickman County Sheriff's Office				2	1	1			2	1	1
Houston County Sheriff's Office				1							
Jackson County Sheriff's Office	3										
Jefferson County Sheriff's Office	4					3	4				
Johnson County Sheriff's Office	3			2		1				1	
Knox County Sheriff's Office	6			10		2	1			3	1
Lauderdale County Sheriff's Office						3	1		1		1
Lawrence County Sheriff's Office Lewis County Sheriff's Office	2					1				1	-
Lincoln County Sheriff's Office				1					1		3
Loudon County Sheriff's Office	2			3		4	1		- 1		
Macon County Sheriff's Office				3			-				4
Madison County Sheriff's Office	3			2		5				3	2
Marion County Sheriff's Office	5					1					
Marshall County Sheriff's Office	7			1							
Maury County Sheriff's Office	2			2			1				
McMinn County Sheriff's Office	2					2	1		2	2	3
McNairy County Sheriff's Office	2			1							1
Meigs County Sheriff's Office Metro Hartsville/Trousdale County Sheriff's Office	1			1			4			1	\vdash
Monroe County Sheriff's Office	2			1			1				
Montgomery County Sheriff's Office						2				3	7
Obion County Sheriff's Office	1					1					
Overton County Sheriff's Office				1						2	
Perry County Sheriff's Office										1	1
Pickett County Sheriff's Office			<u></u>							3	
Polk County Sheriff's Office						1				2	1
Rhea County Sheriff's Office	1			1		2	1				
Roane County Sheriff's Office											1
Robertson County Sheriff's Office	2			_		_	_			_	2
Rutherford County Sheriff's Office Scott County Sheriff's Office	2			3 6		2	2		1	8	2
Sequatchie County Sheriff's Office	1			1		1		2		3	4
Sevier County Sheriff's Office	1			1		1		2		1	4
Shelby County Sheriff's Office	44			5		2	14			2	1
• •	•										

		1	1	1	1	1	1				
Agencies	Responding to	Burglaries in	Robberies in	Attempting Other	Civil Disorder (Riot, Mass Disobedianc	, Custody of	Investigating Suspicious Persons or	Ambush -	Mentally	Traffic Pursuits and	All Other
Smith County Sheriff's Office	Calls	Progress	Progress	Arrests	e, etc.)	Prisoners 5	Circumstances	No Warning	Deranged	Stops	All Other
Stewart County Sheriff's Office	6					1					
Sullivan County Sheriff's Office	8	2				1	2				2
Sumner County Sheriff's Office	2			1					1	3	2
Tipton County Sheriff's Office			1	1							
Unicoi County Sheriff's Office						3					3
Union County Sheriff's Office	1			8						5	
Van Buren County Sheriff's Office	1										1
Warren County Sheriff's Office	1			3		2	1			1	
Washington County Sheriff's Office	7									1	6
Wayne County Sheriff's Office Weakley County Sheriff's Office	2			2		1				1	1
White County Sheriff's Office					1					2	1
Williamson County Sheriff's Office				2		6	1		1		1
Wilson County Sheriff's Office						1		1	-		
, , , , , , , , , , , , , , , , , , , ,		ı	Police D	epartments	ı	_					
Alamo Police Department						1					
Alcoa Police Department	2			1		1				1	
Ashland City Police Department	2								1		1
Athens Police Department	3			3		3					
Baileyton Police Department				1							
Bartlett Police Department	7						2			2	5
Bean Station Police Department	1										
Bells Police Department							1				
Big Sandy Police Department	2			1					2		
Bolivar Police Department Bradford Police Department	3					1			2		
Brentwood Police Department	1			1							4
Brighton Police Department	1			-							
Bristol Police Department	4	1				1	2	3		1	1
Brownsville Police Department	1	_		2		_	_		1		7
Centerville Police Department	1			1						2	
Chattanooga Police Department	59	2		10	1		4		4	2	16
Clarksville Police Department	29			6		2	7		1	2	
Cleveland Police Department	3		1	7							1
Clinton Police Department	1						1				1
Collegedale Police Department							1				
Collierville Police Department				4							2
Columbia Police Department	2						3		4	2	1
Cookeville Police Department Cornersville Police Department	2			1						4	1
Covington Police Department	2										1
Crossville Police Department	6			2						1	
Dandridge Police Department	-									_	1
Dayton Police Department	1									1	2
Decatur Police Department	1									2	1
Decaturville Police Department	1										
Decherd Police Department						1					
Dickson Police Department				1						1	
Dresden Police Department										1	
Dunlap Police Department							2				
Dyersburg Police Department	3								1		5
East Ridge Police Department	8			2			2		2	4	
Elizabethton Police Department				5			1		1	3	1
Englewood Police Department Ethridge Police Department	1									1	
Etowah Police Department			1			1				1	
Fairview Police Department			1	5		1				1	1
Fayetteville Police Department	2									1	
Franklin Police Department	3			1			5			2	1
Gallatin Police Department	3			2			1			3	3
Gatlinburg Police Department				_		1					
Germantown Police Department				4							2
Goodlettsville Police Department				2			3				1
Gordonsville Police Department										1	
Greenbrier Police Department				2							
Greeneville Police Department				1			1		1		
Harriman Police Department	2	I		2	I	I	1			1	

	1	1			1	1	1	1	1		
Agencies	Responding to "Disturbance"	Burglaries in	Robberies in	Attempting Other	Civil Disorder (Riot, Mass Disobedianc	Handling, Transporting , Custody of	Investigating Suspicious Persons or	Ambush -	Mentally	Traffic Pursuits and	
	Calls	Progress	Progress	Arrests	e, etc.)	Prisoners	Circumstances	No Warning	Deranged	Stops	All Other
Hendersonville Police Department	3	1		7						1	
Henning Police Department				2							
Hohenwald Police Department	1			1							1
Hollow Rock Police Department				1							
Humboldt Police Department							3				2
Huntingdon Police Department										1	
Jacksboro Police Department	4									1	
Jackson Police Department	16	2		3		2	3		2	3	1
Jasper Police Department				1							
Jefferson City Police Department	3			1		1	1				
Johnson City Police Department	4			5		1	2		1	1	6
Kingsport Police Department	13			2		1	2			2	1
Kingston Police Department	1			1						3	
Knoxville Police Department	12			28	1	4	3			3	2
LaFayette Police Department				1							
LaFollette Police Department	3			9			1			3	
LaVergne Police Department	6			6							2
Lawrenceburg Police Department	1										1
Lebanon Police Department	1				2		2		1		
Lenoir City Police Department	1			1			1				
Lewisburg Police Department											1
Lexington Police Department Livingston Police Department	1						4			3	
Manchester Police Department	3			1		2	1			1	
Martin Police Department Martin Police Department	4			1			1			1	
Maryville Police Department	4								1	1	
Maynardville Police Department	1			2		1	4		1	_	
McEwen Police Department						1	4				1
Memphis Police Department	43		1	13	2	9	6			13	19
Memphis Shelby County Airport Authority Police	73			13	1	,	1			13	13
Milan Police Department	1					1				1	
Millersville Police Department	1										7
Millington Police Department		1									
Monteagle Police Department	1	_									
Morristown Police Department	4	1		7		3			4		11
Mount Juliet Police Department		1				1					
Mountain City Police Department				1							
Murfreesboro Police Department	36			13	2	3	3		1		5
Nashville Metro Airport Police Department						1					
Nashville Metro Police Department	20	3	3	18	2	3	10		7	14	5
New Johnsonville Police Department	2										
Newbern Police Department	1			1							
Newport Police Department	6			2	1					6	4
Nolensville Police Department				1			3				
Oak Ridge Police Department	4			1		1					
Oneida Police Department	3						1				
Paris Police Department							2		1		
Pigeon Forge Police Department				1					1		
Portland Police Department				3		1					2
Pulaski Police Department	1			5							2
Red Bank Police Department	3				2					1	3
Red Boiling Springs Police Department				1							
Rockwood Police Department	2	1		1					2		
Rocky Top Police Department	2										
Rogersville Police Department	5										
Savannah Police Department	4					1					1
Selmer Police Department	5			1		1				1	
Sevierville Police Department				5					4		
Smithville Police Department	_						1			-	
Smyrna Police Department	2								_	1	
Soddy Daisy Police Department				1					2	1	
Somerville Police Department South Pittsburg Police Department				1							
South Pittsburg Police Department Sparta Police Department				4						1	3
	2			1 5		1				4	
Spring Hill Police Department Springfield Police Department	2			1		1	2			4	
St. Joseph Police Department				1							
Sweetwater Police Department	1			1			1		4		
processater i once pepartinent	1			1			1		4	I	

Agencies	Responding to "Disturbance" Calls	Burglaries in Progress	Robberies in Progress	Attempting Other Arrests	Civil Disorder (Riot, Mass Disobedianc e, etc.)	Handling, Transporting , Custody of Prisoners	Investigating Suspicious Persons or Circumstances	Ambush - No Warning	Mentally Deranged	Traffic Pursuits and Stops	All Other
Tazewell Police Department	1			2							
Tiptonville Police Department						1					
Tullahoma Police Department	3			1						1	
Union City Police Department						3			3		
White House Police Department									1		
Whiteville Police Department				2							
Winchester Police Department				8					1		
	Judicial Drug Task Force										
18th Judicial Drug Task Force										1	
27th Judicial Drug Task Force										1	1
West Tennessee Violent Crimes Task Force				1							
			State	Agencies							
Tennessee Bureau of Investigation											1
Tennessee Department of Safety	31										
		College	s and Universiti	es with Police	Departments						
Christian Brothers University							1				
East Tennessee State University	1										
University of Tennessee at Knoxville	2					1	1				
University of Tennessee at Martin	1										
University of Tennessee Health Sciences Center											1
University of the South	2										
Vanderbilt University	7										



2016

LEOKA LAW ENFORCEMENT OFFICERS KILLED OR ASSAULTED

Employee Numbers By Agency

Agency Name	Law Enforcement Male	Law Enforcement Female	Law Enforcement Total	Civilian Male	Civilian Female	Civilian Total	Total Male	Total Female	Agency Total Employees
Agency Name 10th Judicial Drug Task Force	7	0	7	0	1	1 10tai	7	1	8
12th Judicial Drug Task Force	1	0	1	0	0	0	1	0	1
14th Judicial Drug Task Force	1	0	1	0	0	0	1	0	1
15th Judicial Drug Task Force	1	0	1	0	1	1	1	1	2
17th Judicial Drug Task Force	2	0	2	0	0	0	2	0	2
18th Judicial Drug Task Force	2	1	3	0	1	1	2	2	4
19th Judical Drug Task Force	0	0	0	0	0	0	0	0	0
1st Judicial Drug Task Force	2	0	2	1	0	1	3	0	3
21st Judicial Drug Task Force	5	1	6	1	1	2	6	2	8
22nd Judicial Drug Task Force	1	0	1	0	0	0	1	0	1
23rd Judicial Drug Task Force	4	0	4	1	0	1	5	0	5
24th Judicial Drug Task Force	1	0	1	1	0	1	2	0	2
25th Judicial Drug Task Force	2	0	2	0	0	0	2	0	2
27th Judicial Drug Task Force	0	0	0	0	0	0	0	0	0
2nd Judicial Drug Task Force	0	0	0	0	1	1	0	1	1
31st Judicial Drug Task Force	1	0	1	0	0	0	1	0	1
3rd Judicial Drug Task Force	5	0	5	0	0	0	5	0	5
4th Judicial Drug Task Force	2	0	2	1	0	1	3	0	3
5th Judicial Drug Task Force	0	0	0	0	0	0	0	0	0
7th Judicial District Crime Task Force	0	0	0	0	0	0	0	0	0
8th Judicial Drug Task Force	1	1	2	0	1	1	1	2	3
9th Judicial Drug Task Force	2	0	2	0	0	0	2	0	2
Adamsville Police Department	5	0	5	1	0	1	6	0	6
Alamo Police Department	4	1	5	0	0	0	4	1	5
Alcoa Police Department	39	2	41	2	6	8	41	8	49
Alexandria Police Department	3	0	3	0	0	0	3	0	3
Algood Police Department	14	0	14	0	0	0	14	0	14
Anderson County Sheriffs Office	57	3	60	69	40	109	126	43	169
Ardmore Police Department	7	0	7	1	3	4	8	3	11
Ashland City Police Department	11	0	11	0	2	2	11	2	13
Athens Police Department	26	3	29	0	2	2	26	5	31
Atoka Police Department	18	1	19	0	1	1	18	2	20
Austin Peay State University	14	3	17	2	7	9	16	10	26
Baileyton Police Department	2	0	2	0	0	0	2	0	2
Baneberry Police Department	1	0	1	0	0	0	1	0	1
Bartlett Police Department	111	9	120	9	26	35	120	35	155
Baxter Police Department	6	0	6	0	0	0	6	0	6
Bean Station Police Department	7	0	7	0	0	0	7	0	7
Bedford County Sheriffs Office	34	6	40	32	18	50	66	24	90
Belle Meade Police Department	14	1	15	2	4	6	16	5	21
Bells Police Department	4	0	4	0	0	0	4	0	4
Benton County Sheriffs Office	20	0 0	20	22 0	18 0	40 0	42	18 0	60
Benton Police Department	6	_	6		_		6 15	_	6
Berry Hill Police Department	14 2	0	14 3	1 0	3	4 0	15 2	3 1	18
Bicentennial Capitol Mall State Park Big Hill Pond State Park	2	1 0	2	0	0	0	2	0	3 2
Big Ridge State Park	3	1	4	0	0	0	3	1	4
Big Sandy Police Department	1	0	1	0	0	0	1	0	1
Blaine Police Department	2	0	2	0	0	0	2	0	2
Bledsoe County Sheriffs Office	13	2	15	17	8	25	30	10	40
Bledsoe Creek State Park	2	0	2	0	0	0	2	0	2
Blount County Sheriffs Office	138	14	152	78	51	129	216	65	281
Bluff City Police Department	8	0	8	0	0	0	8	0	8
Bolivar Police Department	21	1	22	1	1	2	22	2	24
Booker T. Washington State Park	3	0	3	0	0	0	3	0	3
Bradford Police Department	5	0	5	0	0	0	5	0	5
Bradley County Sheriffs Office	102	13	115	65	39	104	167	52	219
Brentwood Police Department	52	6	58	6	9	15	58	15	73
Brighton Police Department	6	0	6	0	0	0	6	0	6
Bristol Police Department	65	4	69	2	17	19	67	21	88
Brownsville Police Department	31	3	34	1	4	5	32	7	39
Bruceton Police Department	2	0	2	0	0	0	2	0	2
Burgess Falls Natural Area	3	2	5	0	0	0	3	2	5
Burns Police Department	1	0	1	0	0	0	1	0	1
Calhoun Police Department	2	0	2	0	0	0	2	0	2
Camden Police Department	11	2	13	1	3	4	12	5	17
Campbell County Sheriffs Office	47	0	47	28	17	45	75	17	92
Cannon County Sheriffs Office	16	2	18	9	9	18	25	11	36
Carroll County Sheriffs Office	21	3	24	21	20	41	42	23	65
		-	• •						

	Law	Law	Law						
	Enforcement	Enforcement	Enforcement	Civilian	Civilian	Civilian	Total	Total	Agency Total
Agency Name	Male	Female	Total	Male	Female	Total	Male	Female	Employees
Carter County Sheriffs Office	101	23	124	0	3	3	101	26	127
Carthage Police Department	8	0	8	1	3	4	9	3	12
Caryville Police Department	5	1	6	0	0	0	5	1	6
Cedars of Lebanon State Park	3	1	4	0	0	0	3	1	4
Celina Police Department	5	1	6	1	1	2	6	2	8
Centerville Police Department	13	0	13	3	7	10	16	7	23
Chapel Hill Police Department	4	2	6	0	0	0	4	2	6
Charleston Police Department	3	0	3	0	0	0	3	0	3
Chattanooga Housing Authority	3 8	2 0	5 8	0 0	1 0	1 0	3 8	3 0	6 8
Chattanooga Metro Airport Chattanooga Police Department	400	34	434	31	58	89	431	92	523
Chattanooga State Community College	8	0	8	5	2	7	13	2	15
Cheatham County Sheriffs Office	36	3	39	29	11	40	65	14	79
Chester County Sheriffs Office	15	0	15	16	15	31	31	15	46
Chickasaw State Park	3	1	4	0	0	0	3	1	4
Christian Brothers University - Campus P	5	1	6	7	5	12	12	6	18
Church Hill Public Safety	10	0	10	0	1	1	10	1	11
City of Dickson Park Ranger Division	1	1	2	0	0	0	1	1	2
Claiborne County Sheriffs Office	36	2	38	49	23	72	85	25	110
Clarksburg Police Department	0	0	0	0	0	0	0	0	0
Clarksville Police Department	243	39	282	11	55 6	66	254	94	348
Clay County Sheriffs Office	13 78	2 7	15 85	5 6	6 12	11 18	18 84	8 19	26 103
Cleveland Police Department Cleveland State Community College	2	1	3	1	12 0	18	84 3	19	4
Clifton Police Department	5	0	5	0	0	0	5	0	5
Clinton Police Department	30	3	33	3	4	7	33	7	40
Cocke County Sheriffs Office	38	0	38	20	13	33	58	13	71
Coffee County Sheriffs Office	43	4	47	53	30	83	96	34	130
Collegedale Police Department	20	2	22	0	0	0	20	2	22
Collierville Police Department	90	9	99	12	26	38	102	35	137
Collinwood Police Department	3	1	4	0	0	0	3	1	4
Columbia Police Department	79	6	85	2	10	12	81	16	97
Cookeville Police Department	64	6	70	6	14	20	70	20	90
Coopertown Police Department	3	0 0	3 2	1 0	0	1 0	4	0 0	4 2
Cornersville Police Department Cove Lake State Park	2	0	4	0	0 0	0	2 4	0	4
Covington Police Department	34	1	35	0	1	1	34	2	36
Cowan Police Department	3	0	3	0	0	0	3	0	3
Crockett County Sheriffs Office	15	2	17	10	9	19	25	11	36
Cross Plains Police Department	2	0	2	0	0	0	2	0	2
Crossville Police Department	39	1	40	0	3	3	39	4	43
Crump Police Department	3	1	4	0	0	0	3	1	4
Cumberland City Police Department	2	0	2	0	0	0	2	0	2
Cumberland County Sheriffs Office	51	1	52	29	28	57	80	29	109
Cumberland Mountain State Park	3	1	4	0	0	0	3	1	4
Cumberland Trail State Park	8	0	8	0	0	0	8	0	8
Cummins Falls State Park Dandridge Police Department	2	0 0	2 11	0 0	0 1	0 1	2	0 1	2 12
David Crockett State Park	11 3	1	4	0	0	0	11 3	1	4
Davy Crockett Birthplace State Park	1	1	2	0	0	0	1	1	2
Dayton Police Department	18	0	18	1	0	1	19	0	19
Decatur County Sheriffs Office	13	0	13	10	5	15	23	5	28
Decatur Police Department	6	0	6	0	0	0	6	0	6
Decaturville Police Department	1	0	1	0	0	0	1	0	1
Decherd Police Department	11	0	11	0	1	1	11	1	12
DeKalb County Sheriffs Office	26	0	26	14	8	22	40	8	48
Dickson County Sheriffs Office	60	5	65	47	21	68	107	26	133
Dickson Police Department	41	2	43	1	4	5	42	6	48
Dover Police Department	4	1	5	0	0	0	4	1	5
Dresden Police Department	9	0	9	0	1	1	9	1	10
Dunbar Cave Natural Area	2	0 0	2 12	0 0	0 2	0 2	2 12	0 2	2 14
Dunlap Police Department Dyer County Sheriffs Office	12 36	0	12 36	0 22	2 30	2 52	12 58	30	14 88
Dyer Police Department	6	0	6	1	0	1	56 7	0	00 7
Dyersburg Police Department	47	8	55	0	8	8	, 47	16	63
Eagleville Police Department	3	0	3	0	0	0	3	0	3
East Ridge Police Department	35	2	37	0	5	5	35	7	42
East Tennessee State University	14	5	19	3	4	7	17	9	26
Edgar Evins State Park	3	0	3	0	0	0	3	0	3

	Law	Law	Law						
	Law Enforcement	Law Enforcement	Law Enforcement	Civilian	Civilian	Civilian	Total	Total	Agency Total
Agency Name	Male	Female	Total	Male	Female	Total	Male	Female	Employees
Elizabethton Police Department	34	2	36	0	4	4	34	6	40
Elkton Police Department	2	0	2	0	0	0	2	0	2
Englewood Police Department	5	0	5	0	1	1	5	1	6
Erin Police Department	5	0	5	0	0	0	5	0	5
Erwin Police Department	14	0	14	0	0	0	14	0	14
Estill Springs Police Department	6	0	6	0	0	0	6	0	6
Ethridge Police Department	1	0	1	0	0	0	1	0	1
Etowah Police Department	10	0	10	0	1	1	10	1	11
Fairview Police Department	15	3	18	0	1	1	15	4	19 9
Fall Creek Falls State Park Fayette County Sheriffs Office	8 42	1 2	9 44	0 17	0 26	0 43	8 59	1 28	9 87
Fayette county sherms office Fayetteville Police Department	24	1	25	0	20	2	24	3	27
Fentress County Sheriffs Office	18	0	18	12	15	27	30	15	45
Fort Loudoun State Historic Park	4	0	4	0	0	0	4	0	4
Fort Pillow Historic State Park	2	0	2	0	0	0	2	0	2
Franklin County Sheriffs Office	38	5	43	20	8	28	58	13	71
Franklin Police Department	113	15	128	1	10	11	114	25	139
Friendship Police Department	1	0	1	0	0	0	1	0	1
Frozen Head Natural Area	3	0	3	0	0	0	3	0	3
Gadsden Police Department	0	0	0	0	0	0	0	0	0
Gainesboro Police Department	4	0	4	1	0	1	5	0	5
Gallatin Police Department	65	6	71	5 0	16	21 0	70 1	22	92
Gallaway Police Department	1 0	0 0	1 0	0	0 0	0	1 0	0 0	1 0
Gates Police Department Gatlinburg Police Department	41	3	44	5	4	9	46	7	53
Germantown Police Department	90	10	100	4	19	23	94	, 29	123
Gibson County Sheriffs Office	36	1	37	30	17	47	66	18	84
Gibson Police Department	3	0	3	1	0	1	4	0	4
Giles County Sheriffs Office	31	1	32	20	14	34	51	15	66
Gleason Police Department	5	0	5	0	0	0	5	0	5
Goodlettsville Police Department	35	5	40	3	12	15	38	17	55
Gordonsville Police Department	6	0	6	0	0	0	6	0	6
Grainger County Sheriffs Office	22	0	22	14	9	23	36	9	45
Grand Junction Police Department	2	0	2	0	0	0	2	0	2
Graysville Police Department	3 14	1 0	4 14	1 0	0 1	1 1	4 14	1 1	5 15
Greenbrier Police Department Greene County Sheriffs Office	57	2	59	55	41	96	112	43	155
Greeneville Police Department	48	3	51	0	2	2	48	5	53
Greenfield Police Department	6	0	6	0	1	1	6	1	7
Grundy County Sheriffs Office	15	1	16	11	11	22	26	12	38
Halls Police Department	6	0	6	0	1	1	6	1	7
Hamblen County Sheriffs Office	37	4	41	36	29	65	73	33	106
Hamilton County Sheriffs Office	156	8	164	177	62	239	333	70	403
Hancock County Sheriffs Office	12	0	12	13	9	22	25	9	34
Hardeman County Sheriffs Office	27	1	28	15	25	40	42	26	68
Hardin County Sheriffs Office	22	0	22	15	13	28	37	13	50
Harpeth Scenic River & Narrows Historic	2	1	3	0	0	0	2	1	3
Harriman Police Department	14 5	2 0	16 5	0 0	1 0	1 0	14 5	3 0	17 5
Harrison Bay State Park Hawkins County Sheriffs Office	54	5	59	28	32	60	82	37	119
Haywood County Sheriffs Office	17	2	19	12	12	24	29	14	43
Henderson County Sheriffs Office	30	2	32	18	21	39	48	23	71
Henderson Police Department	15	0	15	0	0	0	15	0	15
Hendersonville Police Department	96	9	105	7	20	27	103	29	132
Henry County Sheriffs Office	32	2	34	25	8	33	57	10	67
Henry Horton State Park	4	1	5	0	1	1	4	2	6
Henry Police Department	1	0	1	0	0	0	1	0	1
Hickman County Sheriffs Office	24	0	24	14	9	23	38	9	47
Hiwassee and Ocoee State Scenic Rivers	5	1	6	0	0	0	5	1	6
Hohenwald Police Department	15	0	15	1	0	1	16	0	16
Hollow Rock Police Department	1	0	1	0	0	0	1	0	1
Houston County Sheriffs Office	1	0 0	1 11	0 8	0 6	0 14	1	0 6	1 25
Houston County Sheriffs Office Humboldt Police Department	11 28	0 1	11 29	8 2	4	14 6	19 30	5	25 35
Humphreys County Sheriffs Office	20	2	23	8	9	17	29	11	35 40
Huntingdon Police Department	11	1	12	0	4	4	11	5	16
Huntland Police Department	5	0	5	0	0	0	5	0	5
Indian Mountain State Park	2	0	2	0	0	0	2	0	2
Jacksboro Police Department	4	1	5	0	0	0	4	1	5
•	•								

	Law Enforcement	Law Enforcement	Law Enforcement	Civilian	Civilian	Civilian	Total	Total	Agency Total
Agency Name	Male	Female	Total	Male	Female	Total	Male	Female	Employees
Jackson County Sheriffs Office	13	1	14	13 4	10	23	26 105	11	37 256
Jackson Police Department Jackson State Community College	191 4	21 0	212 4	1	40 0	44 1	195 5	61 0	256 5
Jamestown Police Department	9	0	9	0	0	0	9	0	9
Jasper Police Department	7	1	8	0	0	0	7	1	8
Jefferson City Police Department	27	0	27	2	0	2	29	0	29
Jefferson County Sheriffs Office	46	7	53	34	17	51	80	24	104
Jellico Police Department	6	0	6	0	1	1	6	1	7
Johnson City Police Department	132	16	148	2	27	29	134	43	177
Johnson County Sheriffs Office	19	0	19	10	13	23	29	13	42
Johnsonville State Historic Area	2	0	2	0	0	0	2	0	2
Jonesborough Police Department	17	0	17	1	3	4	18	3	21
Kenton Police Department	2	1	3	0	0	0	2	1	3
Kimball Police Department	9	0	9	0	0	0	9	0	9
Kingsport Police Department	108	5	113	11	29	40	119	34	153
Kingston Police Department	11 4	1 0	12 4	0	1 1	1 1	11 4	2 1	13 5
Kingston Springs Police Department Knox County Sheriffs Office	381	52	433	300	221	521	681	273	954
Knoxville Metro Airport Authority	26	2	28	10	8	18	36	10	46
Knoxville Police Department	332	45	377	27	61	88	359	106	465
Lafayette Police Department	15	0	15	1	6	7	16	6	22
LaFollette Police Department	20	1	21	0	9	9	20	10	30
Lake County Sheriffs Office	9	0	9	6	7	13	15	7	22
Lauderdale County Sheriffs Office	18	1	19	25	22	47	43	23	66
LaVergne Police Department	49	4	53	5	8	13	54	12	66
Lawrence County Sheriffs Office	51	4	55	29	16	45	80	20	100
Lawrenceburg Police Department	33	2	35	0	4	4	33	6	39
Lebanon Police Department	72	2	74	3	16	19	75	18	93
Lenoir City Police Department	20	2	22	1	1	2	21	3	24
Lewis County Sheriffs Office	15	0	15	0	1	1	15	1	16
Lewisburg Police Department	26	4	30	0	1	1	26	5	31
Lexington Police Department	21 29	6 3	27	1 29	4	5 50	22	10 24	32
Lincoln County Sheriffs Office	7	3 1	32 8	29 11	21 5	50 16	58 18	6	82 24
Lincoln Memorial University Livingston Police Department	17	0	o 17	2	3	5	19	3	22
Long Hunter State Park	3	1	4	0	0	0	3	1	4
Lookout Mountain Police Department	16	0	16	1	4	5	17	4	21
Loretto Police Department	4	0	4	0	0	0	4	0	4
Loudon County Sheriffs Office	47	0	47	21	10	31	68	10	78
Loudon Police Department	14	0	14	0	1	1	14	1	15
Macon County Sheriffs Office	25	2	27	16	11	27	41	13	54
Madison County Sheriffs Office	103	7	110	77	75	152	180	82	262
Madisonville Police Department	16	1	17	3	0	3	19	1	20
Manchester Police Department	30	2	32	0	3	3	30	5	35
Marion County Sheriffs Office	26	2	28	18	10	28	44	12	56
Marshall County Sheriffs Office	24	2	26	14	11	25	38	13	51
Martin Police Department	27	2	29	3	6	9	30	8	38
Maryville Police Department Mason Police Department	46 3	4 0	50 3	3 0	3 1	6 1	49 3	7 1	56 4
Maury City Police Department	0	0	0	0	0	0	0	0	0
Maury County Sheriffs Office	79	4	83	46	29	75	125	33	158
Maynardville Police Department	4	0	4	0	0	0	4	0	4
McEwen Police Department	5	0	5	0	0	0	5	0	5
McKenzie Police Department	11	2	13	0	5	5	11	7	18
McMinn County Sheriffs Office	32	0	32	26	16	42	58	16	74
McMinnville Police Department	28	4	32	0	4	4	28	8	36
McNairy County Sheriffs Office	14	3	17	11	9	20	25	12	37
Medina Police Department	10	0	10	0	0	0	10	0	10
Meeman- Shelby Forest State Park	3	2	5	0	0	0	3	2	5
Meigs County Sheriffs Office	18	0	18	9	10	19	27	10	37
Memphis Police Department	1,657	321	1,978	141	266	407	1,798	587	2,385
Memphis Shelby County Airport Authority	42	5	47	2	10	12	44	15	59
Metro Hartsville/Trousdale County Sherif	19	1	20	11	10	21	30	11	41
Metro Nashville Park Police	16	1	17	0	0	0	16	1	17
Middle Tennessee State University	27	6	33	3	6	9	30	12	42
Milan Police Department	3	0	3	0	0	0	3 22	0	3
Milan Police Department Millersville Police Department	21 12	2 0	23 12	1 1	5 3	6 4	22 13	7 3	29 16
Millington Police Department	27	3	30	7	3 4	4 11	13 34	3 7	41
THIRD IS COLUMN TO THE PERSON OF THE PERSON	21	J	30	,	-		J -1	,	41

Region Principation Principation Civilian Civ		Law	Law	Law	1	1		1		<u> </u>
					Civilian	Civilian	Civilian	Total	Total	Agency Total
Montesage Profice Department 6 0 0 6 0 1 1 1 6 1 1 7 6 1 7 6 1 7 6 1 7 6 1 7 6 1 7 6 1 7 6 1 7 6 1 7 6 1 7 6 1	Agency Name									Employees
Montreey Police Department 6 0 0 6 0 0 0 0 6 0 0 0 0 6 0 0 0 0 6 0		2	0	2	0	0	0	2		2
Montagemery Police Department	Monroe County Sheriffs Office	45	4	49	0	6	6	45	10	55
Montgomery Feel State Park 5	Monteagle Police Department	6	0	6	0	0	0	6	0	6
Montgomery County Sherriffs Office	· · · · · · · · · · · · · · · · · · ·									7
Moore County Shortfis Office 14										5
Morgan County Sheriffs Office 20	- '									350
Moorting Policy Department 78										34
Mostow Police Department										
Mouton Carmer Police Department	· ·									4
Mount Indier Police Department	*									2
Mount Relam Folice Department 12										4
Nountain City Police Department	-	51	4	55	6	9	15	57	13	70
Nouvestell Landing Stake Park Variety Department 14 3 17 1 1 2 15 4 1 Nutrifereboro Police Department 16 22 218 5 44 49 201 66 27 119 9 Nashville Metro Police Department 1,283 115 1,308 108 202 310 1,391 317 1,1 19 9 Nashville Metro Police Department 1,283 115 1,308 108 202 310 1,391 317 1,1 19 9 Nashville Metro Police Department 1,283 115 1,308 108 202 310 1,391 317 1,7 19 9 Nashville Metro Police Department 1,283 115 1,308 108 202 310 1,391 317 1,7 19 9 Nashville Metro Police Department 1,283 115 1,308 108 202 310 1,391 317 1,7 19 9 Nashville Metro Police Department 1,283 115 1,308 108 202 310 1,391 317 1,7 19 9 Nashville Metro Police Department 2 0 0 5 1 0 0 0 0 2 0 0 2 0 0 0 0 0 0 0 0 0 0 0	Mount Pleasant Police Department	12	0	12	0	0	0	12	0	12
Numfor Police Department 14 3 17 1 1 2 15 4 1 1 1 2 15 4 1 1 1 1 1 1 1 1 1	Mountain City Police Department	8	0	8	0	0	0	8	0	8
Nutrienschore Police Department Nashwille Metro Police Department Nashwille Metro Police Department Nashwille Metro Police Department 1,283 115 1388 108 202 310 3191 317 317 199 9 Nathan Bedford Forrest State Park 2 0 2 0 0 0 0 0 2 0 0 2 Nathan Bedford Forrest State Park 2 0 5 5 1 0 0 1 6 0 0 6 Nathan Bedford Forrest State Park 3 0 3 0 0 0 0 2 0 0 2 New John Sonville Police Department 3 0 3 0 0 0 0 0 3 0 0 0 0 0 0 0 0 0 0	Mousetail Landing State Park	2	0	2	0	0	0	2	0	2
Nashville Metro Police Department 1,283 115 1,398 108 202 310 1,391 37 1,										19
Nashwille Metro Police Department	-									267
Natcher Trace State Park 5 0 5 0 0 5 0 0 0 0 5 0 0 2 0 2 0 0 0 0										90
Nathan Bedford Forrest Stake Park New Market Police Department So 0 5 1 0 0 0 0 2 0 0 0 0 0 0 0 0 0 0 0 0 0 0	•	1								1,708
New Morite Police Department										5
New Market Police Department										2
New Trazewell Police Department	·									6 3
Newbern Police Department	· ·									9
Newport Police Department	·									21
Nicia Police Department	*									32
Nolensyllie Police Department	·									4
Norris Police Department 7 0 7 2 2 4 9 9 2 1 Norris Police Department 7 0 7 2 2 2 4 9 9 2 1 Northeast State Community College 7 1 8 0 0 0 0 7 1 1 8 0 0 0 0 0 7 1 1 8 0 0 0 0 0 7 1 1 8 0 0 0 0 0 7 1 1 8 0 0 0 0 0 7 1 1 8 0 0 0 0 0 7 1 1 8 0 0 0 0 0 7 1 1 8 0 0 0 0 0 7 1 1 8 0 0 0 0 0 7 1 1 8 0 0 0 0 0 7 1 1 8 0 0 0 0 0 7 1 1 8 0 0 0 0 0 0 7 1 1 8 0 0 0 0 0 0 0 1 1 1 1 1 1 1 1 1 1										6
Northeast State Community College 7 1 8 0 0 0 7 1 1 8 0 0 0 1 7 1 1 8 0 0 0 0 7 1 1 8 0 0 0 0 0 7 1 1 8 0 0 0 0 0 0 7 1 1 8 0 0 0 0 0 0 0 0 0 0 0 0 0 0 0 0 0	· ·	3	1	4	0	0	0	3	1	4
Dak Ridge Police Department	Norris Police Department	7	0	7	2	2	4	9	2	11
Oakland Police Department 13 1 14 0 1 1 13 2 1 Obion County Sheriffs Office 22 1 23 10 22 32 32 23 5 5 0 2 0 0 0 2 0 2 0 0 0 2 0 2 0 0 0 2 0 0 0 2 0 0 0 2 0 0 0 2 0 0 0 0 2 0 0 0 2 0 0 0 2 0 0 0 0 2 0 0 0 2 0 0 0 2 1 3 1 1 1 1 1 3 1 1 1 1 1 3 1 1 3 1 1 3 1 1 3 1 1 4 <td>Northeast State Community College</td> <td>7</td> <td>1</td> <td>8</td> <td>0</td> <td>0</td> <td>0</td> <td>7</td> <td>1</td> <td>8</td>	Northeast State Community College	7	1	8	0	0	0	7	1	8
Obion County Sheriffs Office	Oak Ridge Police Department	52	3	55	4	12	16	56	15	71
Obion Police Department	Oakland Police Department				0					15
Office of Inspector General 14 2 16 4 20 24 18 22 44 Old Stone Fort State Archeological Park 2 0 2 0 0 0 2 0 0 2 0 0 2 0 0 2 0 0 2 0 0 2 0 0 2 0 0 2 0 0 2 0 0 2 0 0 2 1 3 1 1 3 4 11 3 4 11 3 4 11 3 0 0 0 2 1 3 1 4 0 0 0 2 1 3 1 4 0 0 0 0 3 1 4 4 0 0 0 0 0 0 7 0 0 0 0 0 7 0 0 0	-									55
Olid Stone Fort State Archeological Park 2	•									2
Oliver Springs Police Department										40
Oneida Police Department	_									2
Overton County Sheriffs Office 23 1 24 19 14 33 42 15 5 Paris Landing State Park 2 1 3 0 0 0 2 1 3 Paris Police Department 24 2 26 4 7 11 28 9 3 Parsons Police Department 7 0 7 0 0 7 0 7 Pellissippi State Community College 4 0 4 6 2 8 10 2 1 Perry County Sheriffs Department 13 1 14 9 7 16 22 8 3 1 4 11 2 1										14 17
Panther Creek State Park	-									57
Paris Landing State Park	-									3
Paris Police Department 24 2 26 4 7 11 28 9 3 Parsons Police Department 7 0 7 0 0 7 0 7 Pellissippi State Community College 4 0 4 6 2 8 10 2 1 Perry County Sheriffs Department 13 1 14 9 7 16 22 8 3 1 4 11 1 1 14 9 7 16 22 8 3 1 4 11 1 1 1 1 4 9 7 16 22 8 3 1 4 11 1										4
Parsons Police Department										37
Pellissippi State Community College					0	0			0	7
Petersburg Police Department 2 0 2 0 0 2 0 2 0 2 0 2 0 2 0 2 0 2 0 2 0 2 0 2 0 2 0 2 0 2 0 0 2 0 0 2 0 0 2 0 0 0 3 1 2 0 0 0 3 0 3 0 0 0 3 0 0 0 0 1 1 1 2 0 0 0 0 1 1 2 0 0 0 0 1 1 0 0 0 0 0 0 1	Pellissippi State Community College	4	0	4	6	2	8	10	2	12
Pickett County Sheriffs Office 8 0 8 3 1 4 11 1 1 Pickett State Park 3 1 4 0 0 0 3 1 4 Pickwick Landing State Park 4 1 5 0 0 0 4 1 5 Pigeon Forge Police Department 53 4 57 3 9 12 56 13 66 Pikeville Police Department 3 0 3 0 0 0 0 3 0 0 3 0 0 3 0 0 3 0 0 0 1 1 2 0 0 0 1 1 1 2 0 0 0 0 1 1 2 0 0 0 0 1 1 2 1 3 0 0 0 0 1 3 0 0 0	Perry County Sheriffs Department	13	1	14	9	7	16	22	8	30
Pickett State Park 3 1 4 0 0 0 3 1 4 Pickwick Landing State Park 4 1 5 0 0 0 4 1 5 Pigeon Forge Police Department 53 4 57 3 9 12 56 13 66 Pikeville Police Department 3 0 3 0 0 0 3 0 3 0 3 0 3 0 0 3 0 0 3 0 0 0 1 1 1 2 0 0 0 1 1 2 0 0 0 0 1 1 1 2 0 0 0 0 2 1 3 0 0 0 0 8 0 8 0 8 0 0 0 0 0 2 1 3 1 4 4	Petersburg Police Department	2	0	2	0	0	0	2	0	2
Pickwick Landing State Park 4 1 5 0 0 0 4 1 5 Pigeon Forge Police Department 53 4 57 3 9 12 56 13 66 Pikeville Police Department 3 0 3 0 0 0 3 0 3 0 3 0 3 0 3 0 3 0 0 3 0 0 3 0 0 3 0 0 0 1 1 2 0 0 0 0 1 1 2 0 0 0 0 1 1 2 0 0 0 0 0 2 1 3 0 0 0 0 0 2 1 3 0 0 0 0 0 2 1 3 0 0 0 0 0 0 1 0 0 <t< td=""><td></td><td></td><td></td><td></td><td></td><td></td><td></td><td></td><td></td><td>12</td></t<>										12
Pigeon Forge Police Department 53 4 57 3 9 12 56 13 66 Pikeville Police Department 3 0 3 0 0 0 3 0 3 Pinson Mounds State Archeological Park 1 1 2 0 0 0 1 1 2 Piperton Police Department 8 0 8 0 0 0 1 1 2 Piperton Police Department 2 1 3 0 0 0 8 0 8 Pittman Center Police Department 1 0 1 0 0 0 0 2 1 3 0 0 0 2 1 3 0 0 0 0 1 0 1 0 1 0 1 0 1 0 1 0 0 0 0 1 0 0 0 0 0 0										4
Pikeville Police Department 3 0 3 0 0 0 3 0 3 0 3 0 3 0 0 0 1 1 1 2 0 0 0 1 1 1 2 0 0 0 0 1 1 1 2 0 0 0 0 1 1 1 2 0 0 0 0 0 8 0 0 0 0 0 8 0 0 0 0 0 0 0 0 0 2 1 3 0 0 0 0 0 1 0 0 0 0 1 0 1 0 0 0 0 1 0 1 0 0 0 0 1 0 1 0 0 0 0 1 0 0 0 0 0 0<	_									5
Pinson Mounds State Archeological Park 1 1 2 0 0 0 1 1 2 Piperton Police Department 8 0 8 0 0 0 8 0 8 Pittman Center Police Department 2 1 3 0 0 0 2 1 3 Plainview Police Department 1 0 1 0 0 0 0 1 0 0 Plainview Police Department 5 0 5 0 0 0 1 0 0 Pelasant View Police Department 5 0 5 0 0 0 5 0 0 5 0 0 5 0 0 5 0 0 5 0 5 0 0 0 5 0 0 5 0 0 0 0 5 0 0 0 0 0 0 0 0 <td></td> <td></td> <td></td> <td></td> <td></td> <td></td> <td></td> <td></td> <td></td> <td>69</td>										69
Piperton Police Department	-									
Pittman Center Police Department 2 1 3 0 0 0 2 1 3 Plainview Police Department 1 0 1 0 0 0 1 0 1 Pleasant View Police Department 5 0 5 0 0 0 5 0 5 Polk County Sheriffs Office 22 0 22 17 10 27 39 10 4 Portland Police Department 26 1 27 3 6 9 29 7 3 Pulaski Police Department 25 1 26 0 2 2 25 3 2 Puryear Police Department 1 0 1 0 0 0 1 0 1 Putnam County Sheriffs Office 63 6 69 50 27 77 113 33 14 Red Bank Police Department 22 2 24 0	_									8
Plainview Police Department 1 0 1 0 0 1 0 1 Pleasant View Police Department 5 0 5 0 0 0 5 0 5 Polk County Sheriffs Office 22 0 22 17 10 27 39 10 44 Portland Police Department 26 1 27 3 6 9 29 7 33 Pulaski Police Department 25 1 26 0 2 2 25 3 22 Puryear Police Department 1 0 1 0 0 0 1 0 1 Putnam County Sheriffs Office 63 6 69 50 27 77 113 33 14 Radnor Lake Natural Area 4 0 4 0 0 0 4 0 4 Red Bank Police Department 22 2 24 0 2 <t< td=""><td></td><td></td><td></td><td></td><td></td><td></td><td></td><td></td><td></td><td>3</td></t<>										3
Pleasant View Police Department 5 0 5 0 0 5 0 5 Polk County Sheriffs Office 22 0 22 17 10 27 39 10 44 Portland Police Department 26 1 27 3 6 9 29 7 33 Pulaski Police Department 25 1 26 0 2 2 25 3 22 Puryear Police Department 1 0 1 0 0 0 1 0 1 Putnam County Sheriffs Office 63 6 69 50 27 77 113 33 14 Radnor Lake Natural Area 4 0 4 0 0 0 4 0 4 Red Bank Police Department 22 2 24 0 2 2 2 2 4 2 Red Boiling Springs Police Department 5 0 5 0	·									1
Polk County Sheriffs Office 22 0 22 17 10 27 39 10 44 Portland Police Department 26 1 27 3 6 9 29 7 33 Pulaski Police Department 25 1 26 0 2 2 25 3 22 Puryear Police Department 1 0 1 0 0 0 1 0 1 Putnam County Sheriffs Office 63 6 69 50 27 77 113 33 14 Radnor Lake Natural Area 4 0 4 0 0 0 4 0 4 Red Bank Police Department 22 2 24 0 2 2 22 4 2 Red Boiling Springs Police Department 5 0 5 0 0 5 0 5 Red Clay State Historic Park 1 1 2 0 0	*									5
Portland Police Department 26 1 27 3 6 9 29 7 33 Pulaski Police Department 25 1 26 0 2 2 25 3 22 Puryear Police Department 1 0 1 0 0 0 1 0 1 Putnam County Sheriffs Office 63 6 69 50 27 77 113 33 14 Radnor Lake Natural Area 4 0 4 0 0 0 4 0 4 Red Bank Police Department 22 2 24 0 2 2 22 4 2 Red Boiling Springs Police Department 5 0 5 0 0 5 0 5 Red Clay State Historic Park 1 1 2 0 0 0 1 1 2 Reelfoot Lake State Park 3 1 4 0 0 0	-									49
Pulaski Police Department 25 1 26 0 2 2 25 3 22 Puryear Police Department 1 0 1 0 0 0 1 0 1 Putnam County Sheriffs Office 63 6 69 50 27 77 113 33 14 Radnor Lake Natural Area 4 0 4 0 0 0 4 0 4 Red Bank Police Department 22 2 24 0 2 2 22 4 2 Red Boiling Springs Police Department 5 0 5 0 0 0 5 0 5 Red Clay State Historic Park 1 1 2 0 0 0 1 1 2 Reelfoot Lake State Park 3 1 4 0 0 0 3 1 4										36
Putnam County Sheriffs Office 63 6 69 50 27 77 113 33 14 Radnor Lake Natural Area 4 0 4 0 0 0 4 0 4 Red Bank Police Department 22 2 24 0 2 2 22 4 2 Red Boiling Springs Police Department 5 0 5 0 0 0 5 0 5 Red Clay State Historic Park 1 1 2 0 0 0 1 1 2 Reelfoot Lake State Park 3 1 4 0 0 0 3 1 4	· ·	25	1	26	0	2	2	25	3	28
Radnor Lake Natural Area 4 0 4 0 0 0 4 0 4 Red Bank Police Department 22 2 24 0 2 2 22 4 2 Red Boiling Springs Police Department 5 0 5 0 0 0 5 0 5 Red Clay State Historic Park 1 1 2 0 0 0 1 1 2 Reelfoot Lake State Park 3 1 4 0 0 0 3 1 4	Puryear Police Department	1	0	1	0	0	0	1	0	1
Red Bank Police Department 22 2 24 0 2 2 22 4 22 Red Boiling Springs Police Department 5 0 5 0 0 0 5 0 5 Red Clay State Historic Park 1 1 2 0 0 0 1 1 2 Reelfoot Lake State Park 3 1 4 0 0 0 3 1 4	Putnam County Sheriffs Office			69						146
Red Boiling Springs Police Department 5 0 5 0 0 5 0 5 Red Clay State Historic Park 1 1 2 0 0 0 1 1 2 Reelfoot Lake State Park 3 1 4 0 0 0 3 1 4										4
Red Clay State Historic Park 1 1 2 0 0 0 1 1 2 Reelfoot Lake State Park 3 1 4 0 0 0 3 1 4	•									26
Reelfoot Lake State Park 3 1 4 0 0 3 1 4										5
	· ·									2
TRUE A COUNTY SHELLIS CHILD. I $4Z$ $1Z$ $5A$ 0 1 1 A 1 A										4
·	nitea County Sheriffs Office	42	12	54	U	1	1	42	13	55

Agongy Namo	Law Enforcement	Law Enforcement	Law Enforcement	Civilian	Civilian	Civilian	Total	Total	Agency Total
Agency Name	Male	Female 0	Total 5	Male 0	Female 0	Total 0	Male 5	Female 0	Employees 5
Ridgely Police Department Ridgetop Police Department	5 6	0	6	0	0	0	6	0	6
Ripley Police Department	23	1	24	3	4	7	26	5	31
Roan Mountain State Park	3	1	4	0	0	0	3	1	4
Roane County Sheriffs Office	40	3	43	20	13	33	60	16	76
Roane State Community College	7	0	7	0	0	0	7	0	7
Robertson County Sheriffs Office	, 50	1	, 51	62	39	101	112	40	152
Rock Island State Park	4	0	4	0	0	0	4	0	4
Rockwood Police Department	14	2	16	0	1	1	14	3	17
Rocky Top Police Department	6	0	6	3	0	3	9	0	9
Rogersville Police Department	12	0	12	0	1	1	12	1	13
Rossville Police Department	4	1	5	0	0	0	4	1	5
Rutherford County Sheriffs Office	217	11	228	114	84	198	331	95	426
Rutherford Police Department	4	0	4	1	0	1	5	0	5
Rutledge Police Department	5	0	5	0	0	0	5	0	5
Saltillo Police Department	0	0	0	0	0	0	0	0	0
Savannah Police Department	18	0	18	0	2	2	18	2	20
Scott County Sheriffs Office	27	2	29	18	19	37	45	21	66
-	2	0	2	0	0	0	2	0	2
Scotts Hill Police Department	2 15	2	2 17	0	2	2	2 15	4	2 19
Selmer Police Department Seguatchie County Sheriffs Office	15 23	0	23			2 21	15 34		19 44
. ,				11	10	21 0		10	44 2
Seven Islands State Birding Park	1	1	2	0	0		1	1	
Sevier County Sheriffs Office	94	12	106	69	39	108	163	51 45	214
Sevierville Police Department	47	3	50	2	12	14	49	15	64
Sgt. Alvin C. York State Park	1	0	1	0	0	0	1	0	1
Sharon Police Department	1	0	1	0	0	0	1	0	1
Shelby County Sheriffs Office	530	83	613	476	720	1,196	1,006	803	1,809
Shelbyville Police Department	40	2	42	1	9	10	41	11	52
Signal Mountain Police Department	15	1	16	0	2	2	15	3	18
Smith County Sheriffs Office	24	2	26	16	16	32	40	18	58
Smithville Police Department	14	0	14	1	0	1	15	0	15
Smyrna Police Department	70	7	77	2	21	23	72	28	100
Sneedville Police Department	1	0	1	0	0	0	1	0	1
Soddy Daisy Police Department	27	2	29	2	5	7	29	7	36
Somerville Police Department	9	2	11	0	0	0	9	2	11
South Carthage Police Department	4	0	4	0	0	0	4	0	4
South Cumberland Natural Area	8	1	9	0	0	0	8	1	9
South Fulton Police Department	6	0	6	0	0	0	6	0	6
South Pittsburg Police Department	6	2	8	0	0	0	6	2	8
Southwest Tennessee Community College Po	15	2	17	1	2	3	16	4	20
Sparta Police Department	14	0	14	0	1	1	14	1	15
Spencer Police Department	2	0	2	0	0	0	2	0	2
Spring City Police Department	7	2	9	0	0	0	7	2	9
Spring Hill Police Department	44	4	48	1	3	4	45	7	52
Springfield Police Department	32	2	34	0	5	5	32	7	39
St. Joseph Police Department	0	0	0	0	1	1	0	1	1
Standing Stone State Park	3	1	4	0	0	0	3	1	4
Stewart County Sheriffs Office	20	0	20	21	10	31	41	10	51
Sullivan County Sheriffs Office	107	16	123	92	59	151	199	75	274
Sumner County Sheriffs Office	90	6	96	116	73	189	206	79	285
Sunbright Police Department	2	0	2	0	0	0	2	0	2
Surgoinsville Police Department	1	0	1	0	0	0	1	0	1
Sweetwater Police Department	18	1	19	0	1	1	18	2	20
Sycamore Shoals State Historic Park	1	1	2	0	0	0	1	1	2
T.O. Fuller State Park	3	0	3	0	0	0	3	0	3
Tazewell Police Department	6	0	6	0	0	0	6	0	6
Tellico Plains Police Department	6	0	6	0	0	0	6	0	6
Tennessee Alcoholic Beverage Commission	27	9	36	0	1	1	27	10	37
Tennessee Bureau of Investigation	207	114	321	54	138	192	261	252	513
Tennessee Department of Correction	18	6	24	30	136	42	48	252 18	66
·	18 28	3	24 31	30 5	13	42 18	48 33	18 16	49
Tennessee Department of Revenue - Specia	28 791	3 34		5 165	13 336	18 501	33 956	370	
Tennessee Department of Safety			825						1,326
Tennessee State Fire Marshall - Arson-Bo	17	0	17	1	2	3	18	2	20
Tennessee State University	27	3	30	4	10	14	31	13	44
Tennessee Tech University	10	3	13	2	6	8	12	9	21
Tennessee Wildlife Resources Agency	45	1	46	3	1	4	48	2	50
Tennessee Wildlife Resources Agency-Cros	43	1	44	3	1	4	46	2	48
Tennessee Wildlife Resources Agency-Jack	46	1	47	3	1	4	49	2	51
Tennessee Wildlife Resources Agency-Morr	47	2	49	2	2	4	49	4	53

	Law	Law	Law						
	Enforcement	Enforcement	Enforcement	Civilian	Civilian	Civilian	Total	Total	Agency Total
Agency Name	Male	Female	Total	Male	Female	Total	Male	Female	Employees
Tims Ford State Park	2	2	4	0	0	0	2	2	4
Tipton County Sheriffs Office	53	7	60	21	18	39	74	25	99
Tiptonville Police Department	7	0	7	0	0	0	7	0	7
Toone Police Department	0	0	0	0	0	0	0	0	0
Townsend Police Department	3	0	3	0	0	0	3	0	3
Tracy City Police Department	5	0	5	0	0	0	5	0	5
Trenton Police Department	14	1	15	0	5	5	14	6	20
Trezevant Police Department	1	0	1	0	0	0	1	0	1
Tri-Cities Airport Public Safety Departm	13	1	14	0	1	1	13	2	15
Trimble Police Department	1	0	1	0	0	0	1	0	1
Troy Police Department	4	0	4	0	0	0	4	0	4
Tullahoma Police Department	35	2	37	1	4	5	36	6	42
Tusculum Police Department	2	0	2	0	0	0	2	0	2
Unicoi County Sheriffs Office	24	0	24	6	10	16	30	10	40
Union City Police Department	32	2	34	0	8	8	32	10	42
Union County Sheriffs Office	29	2	31	12	8	20	41	10	51
University of Memphis	37	4	41	18	11	29	55	15	70
University of Tennessee at Chattanooga	12	4	16	2	8	10	14	12	26
University of Tennessee at Knoxville	42	11	53	25	15	40	67	26	93
University of Tennessee at Martin	10	1	11	0	4	4	10	5	15
University of Tennessee Health Science C	16	6	22	12	19	31	28	25	53
University of the South	8	2	10	1	3	4	9	5	14
Van Buren County Sheriffs Office	9	0	9	4	6	10	13	6	19
Vanderbilt University	78	19	97	99	72	171	177	91	268
Volunteer State Community College	8	1	9	2	1	3	10	2	12
Vonore Police Department	8	1	9	0	0	0	8	1	9
Walters State Community College Campus P	6	1	7	1	1	2	7	2	9
Warren County Sheriffs Office	48	1	49	27	20	47	75	21	96
Warriors Path State Park	3	2	5	0	0	0	3	2	5
Wartburg Police Department	5	0	5	0	0	0	5	0	5
Wartrace Police Department	1	0	1	1	0	1	2	0	2
Washington County Sheriffs Office	82	15	97	77	46	123	159	61	220
Watertown Police Department	5	0	5	0	0	0	5	0	5
Waverly Police Department	12	0	12	0	1	1	12	1	13
Wayne County Sheriffs Office	14	0	14	15	20	35	29	20	49
Waynesboro Police Department	6	0	6	0	0	0	6	0	6
Weakley County Sheriffs Office	21	0	21	13	10	23	34	10	44
West Tennessee Judicial Drug Task Force	6	0	6	1	0	1	7	0	7
Westmoreland Police Department	7	0	7	2	2	4	9	2	11
White Bluff Police Department	5	0	5	0	0	0	5	0	5
White County Sheriffs Office	28	1	29	19	16	35	47	17	64
White House Police Department	19	3	22	0	3	3	19	6	25
White Pine Police Department	10	0	10	1	0	1	11	0	11
Whiteville Police Department	4	1	5	0	0	0	4	1	5
Whitwell Police Department	5	1	6	0	0	0	5	1	6
Williamson County Sheriffs Office	136	24	160	57	32	89	193	56	249
Wilson County Sheriffs Office	107	7	114	97	39	136	204	46	250
Winchester Police Department	23	0	23	1	1	2	24	1	25
Winfield Police Department	1	0	1	0	0	0	1	0	1
Woodbury Police Department	8	0	8	0	1	1	8	1	9
Total Employment	15,135	1,638	16,773	4,577	4,905	9,482	19,712	6,543	26,255