2014 CRIME ON CAMPUS



PREPARED BY TENNESSEE BUREAU OF INVESTIGATION CJIS SUPPORT CENTER





BILL HASLAM

TENNESSEE BUREAU OF INVESTIGATION

901 R.S. Gass Boulevard Nashville, Tennessee 37216-2639 (615) 744-4000 TDD (615) 744-4001



Mark Gwyn Director

Governor

March 20, 2015

Ladies and Gentlemen:

Pursuant to the 1989 "College and University Security Information Act" (Public Chapter No. 317) enacted by the General Assembly, the Tennessee Bureau of Investigation is publishing the annual Crime on Campus report. This report presents the nature, volume, and extent of reported crime on the campuses and in the housing of Tennessee colleges and universities during calendar year 2014.

The report is based on data submitted to the TBI through the Tennessee Incident Based Reporting System (TIBRS) program, which collects data on all crimes occurring in Tennessee. All law enforcement agencies, as well as colleges and universities, are mandated to report crime statistics to the TBI. This report is produced from the TIBRS program and comparison statistics are included.

This report will hopefully assist law enforcement, institution administrations, and government officials in planning their efforts in the fight against crime and continue to create an awareness that crime exists as a threat in our communities. The threats to society by criminal activity must be addressed by efforts from all lawabiding citizens as well as law enforcement agencies.

I wish to express my appreciation to all institutions of higher learning that consistently support a unified crime reporting system in Tennessee. The Bureau urges all Tennesseans to continue to cooperate in reporting crime and in applying crime prevention strategies.

> Sincerely, Mark Gwyn

Mark Gwyn Director



I. Introduction

A. Crime on Campus Program

The "Crime on Campus" reporting program is operated pursuant to the requirements of the "College and University Security Information Act", (T.C.A. § 49-7-2201, *et. seq.*), enacted by the General Assembly of the State of Tennessee, effective July 1, 1989. The Act requires each institution of higher education to report to the Tennessee Bureau of Investigation data relating to crimes occurring on the campus and in student housing. The Bureau is required to prescribe the reporting form and format for the collection of such data and to publish an annual report of the results of such data submissions from each institution. The Tennessee Incident Based Reporting System (TIBRS) offense classifications are based on FBI definitions, which are used as the national standard for statistical crime reporting.

The primary objective of the reporting program is to inform the Governor, the State and Local Government Committees and Education Committees of the Tennessee House of Representatives and Senate, the General Assembly, other government officials, and the public as to the nature and extent of crime on the campuses of Tennessee's institutions of higher education. Such a report will also provide law enforcement administrators with criminal statistics for administrative and operational purposes.

The "Crime on Campus Report" was compiled using data from the Tennessee Incident Based Reported System (TIBRS). TIBRS offers the advantage of more accurate reporting of crime statistics than the UCR summary system, which was used in the past. The main difference between TIBRS and UCR summary reporting is that TIBRS will allow more than one crime to be reported per incident, and the UCR summary system allowed the entry of only the most serious crime to be reported. The two systems also differ in the way offenses are defined. Homicide, assault and larceny, for example, are broken down into subcategories in TIBRS while they are established as broad categories in UCR summary reporting. Suicide and attempted suicide, which were collected in UCR summary reports under the *other* category, are not collected under TIBRS. The 2014 Crime on Campus Report includes sections for both analysis and comparison of offenses by year. The definitions of TIBRS Group A offenses will be found in Appendix A, and the definitions for TIBRS Group B offenses will be found in Appendix A, and the definitions for TIBRS Group B incidents for which there was a clearance by arrest, summons, or citation.

Note: This report is based upon data submitted as of February 28, 2015. As the colleges/universities update their 2014 data, the changes will be reflected at www.tncrimeonline.com.

B. Calculation of Rates

1. **Crime Rate** – Campus population data is tabulated, as shown on the individual institution summaries which follow, based on the 2014 fall term campus population. Such population data takes into account all full-time equivalent (FTE) undergraduate and graduate students, faculty personnel, and security personnel. The rate is calculated per offense category by computing the number of offenses per 1,000 persons included in the campus population and is computed using the following formula:



<u>Offenses Reported</u> Crime Rate = Total Campus Population X 1,000

2. **Clearance Rate** – The percentage of offenses that was cleared is the ratio of "Offenses Cleared" to "Actual Offenses Reported". It is expressed as a percentage and is computed using the following formula:

<u>Offenses Cleared</u> Percentage Cleared = Offenses Reported X 100

C. Institution Incident Reports

Each report reflects data for the period of January through December 2014, unless otherwise noted. This report reflects fall term campus population and is based on the data provided to the TBI by each institution each month. The monthly reports submitted to TBI are stored in a repository by the CJIS Support Center.

D. Off-Campus Reports

T.C.A. \$49-7-2205 states that "The crime statistics shall also include crime data compilations, where available, for crimes against the students of institutions of higher education that are committed within the county where such school is located. Such information shall be taken from incidence/complaint report forms used by state, county and municipal law enforcement agencies that are submitted pursuant to T.C.A. \$38-10-102, or voluntarily for purposes of this part. Said incidence/complaint forms shall, when applicable, indicate whether the victim is a student attending an institution of higher education that is located in the county in which the crime occurred and the name of the school attended by such student."

This law became effective January 1, 1994, and reports are included that were submitted by local law enforcement for calendar year 2014.



II. Overview of 2014 Crime on Campus:

- ♦ Crime reported by Tennessee colleges and universities decreased by 6.3% from 2013 to 2014.
 - 6,329 offenses reported in 2014
 - 6,752 offenses reported in 2013
 - 7,602 offenses reported in 2012
 - 7,741 offenses reported in 2011
- Thirty-two percent of all 2014 offenses reported were categorized as Larceny/Theft. "Theft from A Building" being most often reported at 1,134 offenses. This is a 13.6% decrease from the 1,312 reported in 2013. The overall category of "Larceny/Theft" offenses has declined since 2011. Between 2011 and 2014, "Larceny/Theft" offenses decreased 28.7%.
 - 2,007 offenses reported in 2014
 - 2,252 offenses reported in 2013
 - 2,645 offenses reported in 2012
 - 2,815 offenses reported in 2011
- Both Burglary and Robbery decreased from 2013 to 2014. The number of Burglaries decreased 34.1% from 417 in 2013 to 275 in 2014. Robbery offenses decreased by 35.6% from 45 in 2013 to 29 in 2014.
- Fraud Offenses increased 19.0% in 2014. Offenses classified as "False Pretenses/Swindle/Con" increased 47.3% from 55 in 2013 to 81 in 2014. However, 'Credit Card/ATM' fraud decreased 17.5%.
- ✤ Assault Offenses decreased by 12.8% between 2013 and 2014.
 - Aggravated Assault slightly increased 9.3% from 54 in 2013 to 59 in 2014.
 - Simple Assault decreased 12.1% from 381 in 2013 to 335 in 2014.
- The overall category of "Sex Offenses-Forcible" increased by 74.5% in 2014. There was a 76.9% increase in reported rapes from 2013 (26) to 2014 (46). However, the number of sodomy offenses decreased from 7 in 2013 to 4 in 2014.
- The number of Drug/Narcotics and Drug Equipment Violations increased 10.1% from 820 in 2013 to 903 in 2014.
- Group B Offenses:
 - Disorderly Conduct arrests decreased 36.9% from 103 in 2013 to 65 in 2014.
 - Drunkenness decreased 16.4% from 281 in 2013 to 235 in 2014.
 - Driving Under the Influence (DUI) offenses decreased by 34.9% from 146 in 2013 to 95 in 2014.



								ffenses by Y					
			To	otal Numb	er of Crin	nes Re	ported, 201	1-2014, by O	offense				
Offense	Offense							Percent Change			Offensee	as % of Total	
Code	Category	2011	2012	2013	2014		2011-2012	2012-2013	2013-2014	2011	2012	2013	2014
	Group A Offenses												
200	Arson	13	11	5	6		-15.4%	-54.5%	20.0%	0.2%	0.1%	0.1%	0.1%
	Assault Offenses	681	795	698	609		16.7%	-12.2%	-12.8%	8.8%	10.5%	10.3%	9.6%
13A	Aggravated Assault	57	102	54	59		78.9%	-47.1%	9.3%	0.7%	1.3%	0.8%	0.9%
13B	Simple Assault	398	412	381	335		3.5%	-7.5%	-12.1%	5.1%	5.4%	5.6%	5.3%
13C	Intimidation	210	257	235	170		22.4%	-8.6%	-27.7%	2.7%	3.4%	3.5%	2.7%
13D	Stalking	16	24	28	45		50.0%	16.7%	60.7%	0.2%	0.3%	0.4%	0.7%
510	Bribery	0	0	0	0		-	-	-	0.0%	0.0%	0.0%	0.0%
220	Burglary/Breaking & Entering	370	404	417	275		9.2%	3.2%	-34.1%	4.8%	5.3%	6.2%	4.3%
250	Counterfeiting/Forgery	19	35	29	36		84.2%	-17.1%	24.1%	0.2%	0.5%	0.4%	0.6%
290	Destruction/Damage/Vandalism	796	762	723	676		-4.3%	-5.1%	-6.5%	10.3%	10.0%	10.7%	10.7%
	Drug/Narcotic Offenses	804	807	820	903		0.4%	1.6%	10.1%	10.4%	10.6%	12.1%	14.3%
35A	Drugs/Narcotics Violation	508	480	514	545		-5.5%	7.1%	6.0%	6.6%	6.3%	7.6%	8.6%
35B	Drug Equipment Violation	296	327	306	358		10.5%	-6.4%	17.0%	3.8%	4.3%	4.5%	5.7%
270	Embezzlement	8	7	19	16		-12.5%	171.4%	-15.8%	0.1%	0.1%	0.3%	0.3%
210	Extortion/Blackmail	2	2	3	4		0.0%	50.0%	33.3%	0.0%	0.0%	0.0%	0.1%
	Fraud Offenses	93	101	116	138		8.6%	14.9%	19.0%	1.2%	1.3%	1.7%	2.2%
26A	False Pretenses/Swindle/Con	28	32	55	81		14.3%	71.9%	47.3%	0.4%	0.4%	0.8%	1.3%
26B	Credit Card/ATM	46	35	40	33		-23.9%	14.3%	-17.5%	0.6%	0.5%	0.6%	0.5%
26C	Impersonation	16	34	19	21		112.5%	-44.1%	10.5%	0.2%	0.4%	0.3%	0.3%
26D	Welfare Fraud	0	0	0	0		-	-	-	0.0%	0.0%	0.0%	0.0%
26E	Wire Fraud	3	0	2	3		-100.0%	-	50.0%	0.0%	0.0%	0.0%	0.0%
20.4	Gambling Offenses	1	2	4	5 4		0.0%	100.0% 300.0%	25.0% 0.0%	0.0%	0.0%	0.1%	0.1%
39A	Betting/Wagering	-		4	4			300.0%		0.0%		0.1%	
39B 39C	Operation/Promoting/Assisting Gambling Equipment Violation	0	0	0	1		1	-	-	0.0%	0.0%	0.0%	0.0%
39C 39D	Sports Tampering	0	0	0	0			-	-	0.0%	0.0%	0.0%	0.0%
391)	Homicide Offenses	1	1	0	1		0.0%	-100.0%	-	0.0%	0.0%	0.0%	0.0%
09A	Murder/Nonnegligent Manslaughter	1	1	0	1		0.0%	-100.0%	-	0.0%	0.0%	0.0%	0.0%
09A 09B	Negligent Manslaughter	0	0	0	0			- 100.070	-	0.0%	0.0%	0.0%	0.0%
090	Human Trafficking	0		0	0		-	-	-	0.0%	0.0%	0.0%	0.0%
64A	Commercial Sex Acts		-	0	0		-	-			-		0.0%
64B	Involuntary Servitude	-	-	0	0			-					0.0%
100	Kidnapping/Abduction	1	5	4	9		400.0%	-20.0%	125.0%	0.0%	0.1%	0.1%	0.1%
100	Larceny/Theft Offenses	2,815	2,645	2,252	2,007		-6.0%	-14.9%	-10.9%	36.4%	34.8%	33.4%	31.7%
23A	Pocket-Picking	5	6	7	2,007		20.0%	16.7%	0.0%	0.1%	0.1%	0.1%	0.1%
23B	Purse-Snatching	3	1	1	1		-66.7%	0.0%	0.0%	0.0%	0.0%	0.0%	0.0%
23C	Shoplifting	80	57	38	58		-28.8%	-33.3%	52.6%	1.0%	0.7%	0.6%	0.9%
23D	Theft from Building	1,603	1,558	1,312	1,134		-2.8%	-15.8%	-13.6%	20.7%	20.5%	19.4%	17.9%
23E	Theft from Coin Machine	42	18	10	16		-57.1%	-44.4%	60.0%	0.5%	0.2%	0.1%	0.3%
23E	Theft from Motor Vehicle	416	373	317	261		-10.3%	-15.0%	-17.7%	5.4%	4.9%	4.7%	4.1%
23G	Theft of Motor Vehicle Parts	161	102	91	78		-36.6%	-10.8%	-14.3%	2.1%	1.3%	1.3%	1.2%
23H	All Other Larceny	505	530	476	452		5.0%	-10.2%	-5.0%	6.5%	7.0%	7.0%	7.1%



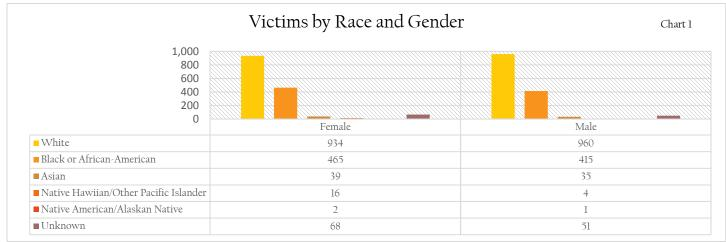
Offense	Offense						Percent Change			Offenses	s as % of Total	
Code	Category	2011	2012	2013	2014	2011-2012	2012-2013	2013-2014	2011	2012	2013	2014
240	Motor Vehicle Theft	48	46	39	54	-4.2%	-15.2%	38.5%	0.6%	0.6%	0.6%	0.9%
370	Pornography/Obscene Material	0	1	1	3	~	0.0%	200.0%	0.0%	0.0%	0.0%	0.0%
	Prostitution Offenses	1	0	1	1	-100.0%	-	0.0%	0.0%	0.0%	0.0%	0.0%
40A	Prostitution	0	0	0	0	-	-	-	0.0%	0.0%	0.0%	0.0%
40B	Assisting/Promotion Prostitution	1	0	0	1	-100.0%	-	-	0.0%	0.0%	0.0%	0.0%
40C	Purchasing Prostitution	-	-	1	0	-	-	-100.0%	-	-	-	0.0%
120	Robbery	39	34	45	29	-12.8%	32.4%	-35.6%	0.5%	0.4%	0.7%	0.5%
	Sex Offenses, Forcible	48	45	51	89	-6.3%	13.3%	74.5%	0.6%	0.6%	0.8%	1.4%
11A	Forcible Rape	23	20	26	46	-13.0%	30.0%	76.9%	0.3%	0.3%	0.4%	0.7%
11B	Forcible Sodomy	4	4	7	4	0.0%	75.0%	-42.9%	0.1%	0.1%	0.1%	0.1%
11C	Sexual Assault with an Object	1	4	1	5	300.0%	-75.0%	400.0%	0.0%	0.1%	0.0%	0.1%
llD	Forcible Fondling	20	17	17	34	-15.0%	0.0%	100.0%	0.3%	0.2%	0.3%	0.5%
	Sex Offenses, Nonforcible	0	0	1	0	-	-	-100.0%	0.0%	0.0%	0.0%	0.0%
36A	Incest	0	0	0	0	-	-	-	0.0%	0.0%	0.0%	0.0%
36B	Statutory Rape	0	0	1	0	-	-	-100.0%	0.0%	0.0%	0.0%	0.0%
280	Stolen Property Offenses	8	5	11	6	-37.5%	120.0%	-45.5%	0.1%	0.1%	0.2%	0.1%
520	Weapon Law Violations	55	64	58	44	16.4%	-9.4%	-24.1%	0.7%	0.8%	0.9%	0.7%
	Group A Total	5,803	5,772	5,297	4,911	-0.5%	-8.2%	-7.3%	75.0%	75.9%	78.5%	77.6%
	Group B Offenses											
90A	Bad Checks	3	3	1	2	0.0%	-66.7%	100.0%	0.0%	0.0%	0.0%	0.0%
90B	Curfew/Loitering/Vagrancy	3	3	4	5	0.0%	33.3%	25.0%	0.0%	0.0%	0.1%	0.1%
90C	Disorderly Conduct	153	127	103	65	-17.0%	-18.9%	-36.9%	2.0%	1.7%	1.5%	1.0%
90D	Driving Under the Influence	168	150	146	95	-10.7%	-2.7%	-34.9%	2.2%	2.0%	2.2%	1.5%
90E	Drunkenness	316	314	281	235	-0.6%	-10.5%	-16.4%	4.1%	4.1%	4.2%	3.7%
90F	Family Offenses, Nonviolent	3	1	1	5	-66.7%	0.0%	400.0%	0.0%	0.0%	0.0%	0.1%
90G	Liquor Law Violations	971	885	667	728	-8.9%	-24.6%	9.1%	12.5%	11.6%	9.9%	11.5%
90H	Peeping Tom	1	1	0	0	0.0%	-100.0%	-	0.0%	0.0%	0.0%	0.0%
90J	Trespass of Real Property	144	220	200	193	52.8%	-9.1%	-3.5%	1.9%	2.9%	3.0%	3.0%
90Z	All Other Offenses	176	126	52	90	-28.4%	-58.7%	73.1%	2.3%	1.7%	0.8%	1.4%
	Group B Total	1,938	1,830	1,455	1,418	-5.6%	-20.5%	-2.5%	25.0%	24.1%	21.5%	22.4%

Footnote: 1) The number zero (0) is defined as infinite by basic mathematical rules and is not divisible. Therefore, all calculations in the analysis using zero (0) result in an undefined result (-).

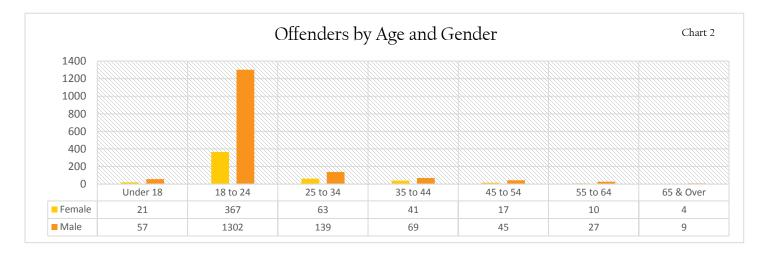


Group A Victims and Offenders

Analysis of victims of Group A offenses reported to TIBRS in 2014 by colleges and universities found that females were most frequently victimized at 50.0%, while males accounted for 48.1% of reported victims. In both males and females, individuals identified as White were victimized most frequently. In comparison to other races, the rate of White victims was two times higher than the rate of Black or African-American victims, and nearly 25 times the rate of all other races. There were a total of 55 victims (1.8%) documented as having an Unknown gender, 155 victims' (5.1%) race was Unknown, 36 victims (1.2%) had an Unknown race and Unknown gender.



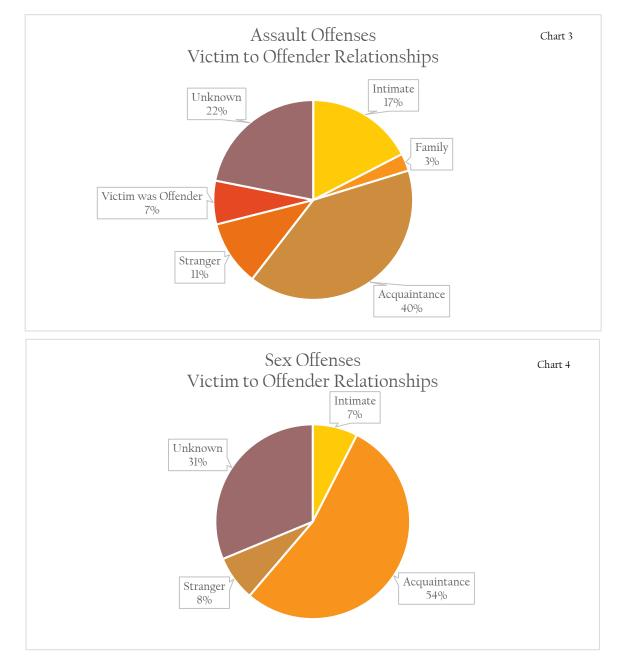
Upon reviewing Group A offender information as reported by colleges and universities, several noteworthy points were identified. Males were found to be more than three times more likely to offend than females in 2014. The age and gender of the majority of offenders (47.1%) were documented as being Unknown. Of the offenders with a known age, individuals 18 to 24 years old constituted the largest age group of offenders for both males and females (37.9%). Juveniles (individuals under age 18) made up 1.8% of all 2014 Group A offenders.



The discrepancy between races in victims does not follow the same pattern for the offender population. Offenders identified as White (1,291) accounted for 29.0% of known offenders, Black or African-Americans (902) accounted for an additional 20.3%, and 49.3% of offenders were identified under the Unknown race category.

Victim to Offender Relationships

The TIBRS data element Victim to Offender Relationship is collected in all offenses considered to be Crimes Against Persons and Robbery. Collection of this information is beneficial when attempting to identify a connection, if any, between a specific victim and their offender. Some of the relationship types include: Spouse, Ex-Spouse, Child, Friend, Neighbor, Boyfriend/Girlfriend, Unknown, and Stranger. There were 765 victim to offender relationships reported in 2014. Of these, acquaintances were most frequent with 40.7% of the reported relationships, whereas only 13.6% had a relationship classified as intimate. Fifty-seven percent of victims (433) knew their offenders in some capacity, whereas only 91 or 11.9% were reported as strangers. There were 211 victims (27.6%) with an unknown relationship to their offender and 30 victims (3.9%) where the victim was the offender indicating a mutually combative event. Simple Assault was the most frequently reported offense with a victim to offender relationship. Of the 362 relationships reported corresponding to 2014 Simple Assaults, 62.7% of victims knew their offender.

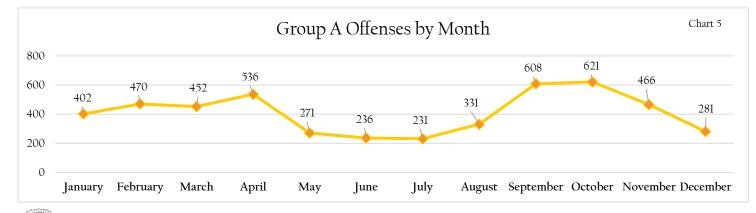


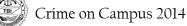
Additional Group A Analysis

In addition to type of offense, TIBRS also collects the location in which the offense occurs. Colleges and universities across the state reported numerous crime locations. The most frequently reported location was "School-College/University" accounting for 29.1% of all locations. The next most frequently reported locations were "Residence/Home" accounting for an additional 24.3% and "Parking Lot/Garage" with 19.2%.

Monthly comparisons of 2014 TIBRS data showed the largest spike in Group A crimes committed from month to month on college campuses occurred between August and September with a difference of 277 offenses. There was also a notable decline between April and May with a difference of 265 offenses. The months with the lowest reported crimes were June and July. There are six offenses that have a missing or unknown date.

A	ll Group A Offenses by Location
Number Of Crimes	Type of Location
1,191	Residence/Home
3	ATM Machine Separate from Bank
5	Bank/Savings and Loan
7	Bar/Night Club
45	Commercial/Office Building
6	Convenience Store
44	Department/Discount Store
34	Doctor's Office
271	Hospital
4	Grocery/Supermarket
8	Hotel/Motel/Etc.
1	Liquor Store
5	Movie Theater
6	Rental Storage Facility
63	Restaurant
6	Service/Gas Station
4	Shopping Mall
44	Specialty Store (TV, Fur, Etc.)
2	Daycare Facility
1,428	School – College/University
13	School – Elementary/Secondary
3	Church/Synagogue/Temple
9	Community Center
267	Government/Public Building
1	Jail/prison
3	Abandoned/Condemned Structure
23	Construction Site
274	Highway/Road/Alley
945	Parking Lot/Garage
8	Farm Facility
32	Field/Woods
76	Arena/Stadium/Fairgrounds/Coliseum
17	Park/Playground
6	Rest area
1	Dock/Wharf/Freight/Model Terminal
56	Other/Unknown





Violent Crime Comparison

Offense	Offense	Тс	tal Offens	es Report	ted	Percent Change
Code	Category	2011	2012	2013	2014	2013-2014
09A	Murder/Nonnegligent Manslaughter	1	1	0	1	-
13A	Aggravated Assault	57	102	54	59	9.3%
100	Kidnapping/Abduction	1	5	4	9	125.0%
120	Robbery	39	34	45	29	-35.6%
11A	Forcible Rape	23	20	26	46	76.9%
11B	Forcible Sodomy	4	4	7	4	-42.9%
11C	Sexual Assault with an Object	1	4	1	5	400.0%
11D	Forcible Fondling	20	17	17	34	100.0%
	Total Violent Crimes	146	187	154	187	21.4%

Weapons Used in Violent Crimes

Offense Code	Offense Category		Hear	nltin	earn File	I.V.P.	hot Nutov Hav	anatic matic udeur Bi	A AND	maile maine sucons Sucons Sucons	atic pour piter Biter	irear uting	n slinstr slin	ameni A Harris	anner 2351 2351 2351 2351 2351 2351 2351 2351	eap leap leap leap leap leap leap	A Capon Weaton	S colifs colif colifs colif co	Her B.I.	histown	7
09A	Murder/Non-Negligent Homicide	0	0	1	0	0	0	0	0	0	0	0	0	0	0	0	0				
13A	Aggravated Assault	3	1	3	2	1	1	1	12	6	7	0	20	0	0	1	5				
11A	Forcible Rape	0	0	0	0	0	0	0	0	0	0	0	37	0	0	0	5				
11B	Forcible Sodomy	0	0	0	0	0	0	0	0	0	0	0	3	0	0	0	1				
11C	Sexual Assault with an Object	0	0	0	0	0	0	0	0	0	0	0	5	0	0	0	0				
11D	Forcible Fondling	0	0	0	0	0	0	0	0	0	0	0	26	0	0	0	0				
100	Kidnapping/Abduction	0	0	0	0	0	2	0	2	2	1	0	6	0	0	0	1				
120	Robbery	1	1	12	5	0	1	0	2	1	0	0	6	0	0	0	3				
	Total	4	2	16	7	1	4	1	16	9	8	0	103	0	0	1	15				

Certain TIBRS offenses require a weapon type be documented during reporting. As such, TIBRS captures information concerning various weapons being used to commit crime in the state of Tennessee. Personal Weapons (hands, fist, feet, etc.) were most often reported (55.1%) as the Weapon Type in violent crimes by colleges and universities in 2014. Firearms combined accounted for an additional 18.7% of weapons used in violent crimes.



Non-Violent Crime Comparison

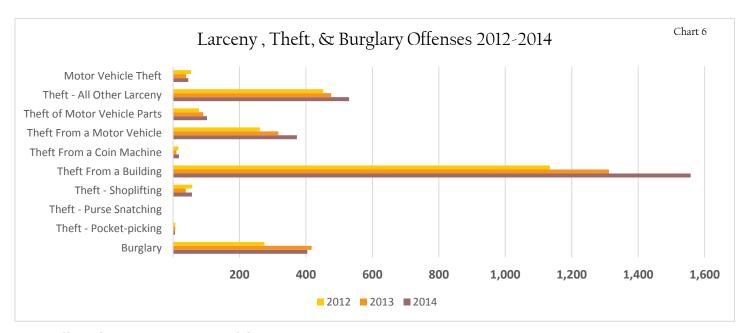
Offense Code	Offense	2011	2012	2013	2014	2011-2012	Percent Chang 2012-2013	e 2013-201
200	Category	13	11	2013	6	-15.4%	-54.5%	2013-201
13B	Simple Assault	398	412	381	335	3.5%	- 54.5%	-12.1%
13B	Intimidation		257	235	170	22.4%		
13D	Stalking	210	237	235	45	50.0%	-8.6% 16.7%	-27.7% 60.7%
						,		
510	Bribery	0	0	0	0		2.20/	2.4.10/
220	Burglary/ Breaking & Entering	370	404	417	275	9.2%	3.2%	-34.1%
250	Counterfeiting/Forgery	19	35	29	35	84.2%	-17.1%	20.7%
290	Destruction/Damage/Vandalism	796	762	723	676	-4.3%	- 5.1%	-6.5%
35A	Drugs/Narcotics Violation	508	480	514	545	-5.5%	7.1%	6.0%
35B	Drug Equipment Violation	296	327	306	358	10.5%	-6.4%	17.0%
270	Embezzlement	8	7	19	16	-12.5%	171.4%	-15.8%
210	Extortion/Blackmail	2	2	3	4	0.0%	50.0%	33.3%
26A	False Pretenses/Swindle/Con	28	32	55	81	14.3%	71.9%	47.3%
26B	Credit Card/ATM	45	35	40	33	-22.2%	14.3%	-17.5%
26C	Impersonation	16	34	19	21	112.5%	-44.1%	10.5%
26D	Welfare Fraud	0	0	0	0	-	-	
26E	Wire Fraud	3	0	2	3	-100.0%	-	50.0%
39A	Betting/Wagering	1	1	4	4	0.0%	300.0%	0.0%
39B	Operation/Promoting/Assisting	0	0	0	0	-	-	1
39C	Gambling Equipment Violation	0	1	0	1	-	-100.0%	1
39D	Sports Tampering	0	0	0	0	-	-	1
09B	Negligent Manslaughter	0	0	0	0	-	-	V
64A	Commercial Sex Acts	-	-	0	0	-	-	1
64B	Involuntary Servitude	-	-	0	0	-	-	,
23A	Pocket-Picking	5	6	7	7	20.0%	16.7%	0.0%
23B	Purse-Snatching	3	1	1	1	-66.7%	0.0%	0.0%
23C	Shoplifting	80	57	38	58	-28.8%	- 33.3%	52.6%
23D	Theft from Building	1,603	1,558	1,312	1,134	-2.8%	-15.8%	-13.6%
23E	Theft from Coin Machine	42	18	10	16	-57.1%	-44.4%	60.0%
23E	Theft from Motor Vehicle	416	373	317	261	-10.3%	-15.0%	- 17.7%
23G	Theft of Vehicle Parts	161	102	91	78	-36.6%	-10.8%	-14.3%
23H	All Other Larceny	505	530	476	452	5.0%	-10.2%	-5.0%
240	Motor Vehicle Theft	48	46	39	54	-4.2%	-15.2%	38.5%
370	Pornography/Obscene Material	0	1	1	3		0.0%	200.0%
40A	Prostitution	0	0	0	0			200.0%
40A 40B		1	0	0	1		-	
	Assisting/Promotion Prostitution	1				-100.0%		100.00
40C 36A	Purchasing Prostitution	0	- 0	1 0	0	-	-	-100.09
	Incest Statutory Dana	_					-	100.00
36B	Statutory Rape	0	0	1	0	27.50/	120.00/	-100.09
280	Stolen Property Offenses	8	5	11	6	-37.5%	120.0%	-45.5%
520	Weapon Law Violations	55	64	58	44	16.4%	-9.4%	-24.1%
90A	Bad Checks	3	3	1	2	0.0%	-66.7%	100.0%
90B	Curfew/Loitering/Vagrancy	3	3	4	5	0.0%	33.3%	25.0%
90C	Disorderly Conduct	153	127	103	65	-17.0%	-18.9%	-36.9%
90D	Driving Under the Influence	168	150	146	95	-10.7%	-2.7%	-34.9%
90E	Drunkenness	316	314	281	235	-0.6%	-10.5%	-16.4%
90F	Family Offenses, Nonviolent	3	1	1	5	-66.7%	0.0%	400.0%
90G	Liquor Law Violation	971	885	667	728	- 8.9%	-24.6%	9.1%
90H	Peeping Tom	1	1	0	0	0.0%	-100.0%	1
90J	Trespass of Real Property	144	220	200	193	52.8%	-9.1%	-3.5%
90Z	All Other Offenses	176	126	52	90	-28.4%	- 58.7%	73.1%
	Total Non-Violent Crimes	7,594	7,415	6,598	6,141	-2.4%	-11.0%	-6.9%



Larceny, Theft, & Burglary Offenses

Larceny, Theft, and Burglary offenses accounted for the greatest majority (36.9%) of 2014 offenses reported by colleges and universities in the state of Tennessee. Review of the data reveals that Theft from a Building was the offense reported with the highest frequency but has declined over the years, showing a 27.2% decrease since 2012 (1,558).

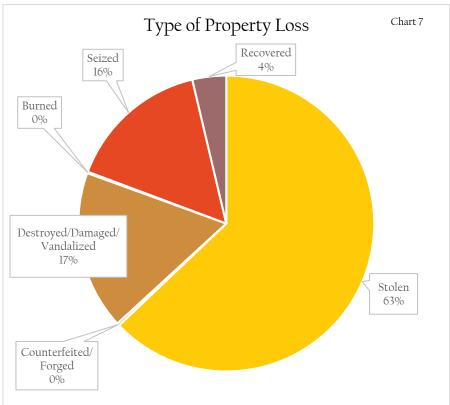
For the purposes of this report, Motor Vehicle Theft (54) also was included in the analysis of Larceny offenses. The number of reported Motor Vehicle Thefts at college campuses increased this year by 38.5%



Overall, stolen property reported by colleges and universities decreased 11.6% in 2014 as compared to 2013.

There were a few increases in stolen property categories. The rate of stolen Prescription Drugs increased 250.0%, Documents/Personal or Business increased 19.6%, and Clothes/Furs increased 10.4% from 2013 to 2014. The remainder of the stolen property descriptions decreased or saw little change from 2013 to 2014.

There continues to be a decrease in the property category labeled "Other" from 651 in 2013 to 486 in 2014. This may be due to the inclusion of more specific property descriptions the past few years.



Crime on Campus 2014

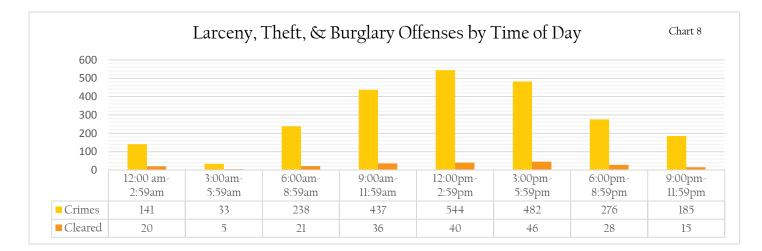
Larceny, Theft, & Burglary Offenses continued

Offense categories of Larceny, Theft, and Burglary were combined to explore the locations and time of day these crimes most commonly occurred in 2014 at colleges and universities.

The most commonly reported locations where Larceny, Theft and Burglary offenses occurred (other than School-College/University) were Parking Lot/Garage (18.8%) and Residence/Home (14.2%). The table (to the right) details the various locations along with the number of 2014 Larceny, Theft, and Burglary crimes reported in each location.

Chart 8 depicts the Larceny, Theft, and Burglary crimes committed and cleared (e.g., the offender was arrested) by time of day. Most Larceny and Burglary offenses happened between the hours of 12:00pm and 2:59pm.

Larceny	y, Theft, & Burglary Offenses by
	Location
Crimes	Type of Location
332	Residence/Home
1	ATM Machine Separate from Bank
31	Commercial/Office Building
1	Convenience Store
33	Department/Discount Store
25	Doctor's Office
147	Hospital
1	Grocery/Supermarket
4	Hotel/Motel/Etc.
2	Movie Theater
4	Rental Storage Facility
41	Restaurant
1	Service/Gas Station
3	Shopping Mall
28	Specialty Store (TV, Fur, Etc.)
1	Daycare Facility
837	School – College/University
6	School – Elementary/Secondary
1	Church/Synagogue/Temple
9	Community Center
190	Government/Public Building
2	Abandoned/Condemned Structure
19	Construction Site
70	Highway/Road/Alley
439	Parking Lot/ Garage
8	Farm Facility
13	Field/Woods
46	Arena/Stadium/Fairgrounds/Coliseum
9	Park/Playground
2	Rest Area
1	Dock/Wharf/Freight/Modal Terminal
29	Other/Unknown





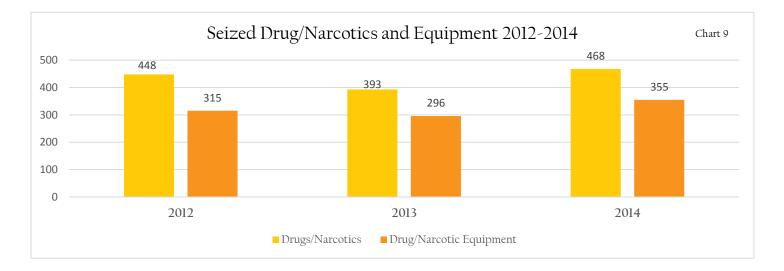
Drug/Narcotics & Equipment Offenses

Drug/I	Narcotic & Equipment Offenses by Location
Offenses	Type of Location
483	Residence/Home
1	Doctors Office
38	Hospital
2	Grocery/Supermarket
2	Rental Storage Facility
4	Restaurant
1	Service/Gas Station
111	School – College/University
3	School – Elementary/Secondary
7	Government/Public Building
1	Jail/Prison
118	Highway/Road/Alley
117	Parking Lot/ Garage
3	Field/Woods
6	Arena/Stadium/Fairgrounds/Coliseum
3	Park/Playground
3	Other/Unknown

Examination of drug offenses revealed an overall increase of 10.1% in 2014. Drug/Narcotics Violations increased by 6.0% and Drug Equipment Violations increased by 17.0% from 2013.

A variety of locations were documented in Drug/Narcotics and Equipment offenses. The category of "Residence/Home" is the most frequently reported location at 53.5% followed by "Highway/Road/Alley" and "Parking Lot/Garage" at 13.0% respectively.

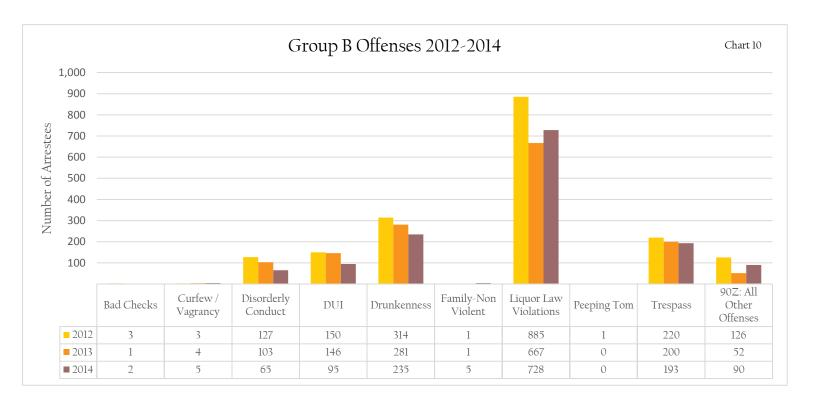
An analysis of race and gender revealed that white males were the most frequent offender for drugrelated crimes at 54.2%. Across all races, males (773) had a much higher frequency of committing drugrelated crimes than females (177).



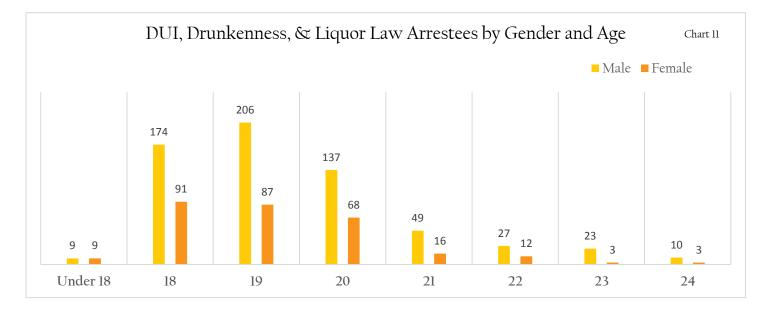
The reported number of seized property with the description of Drugs/Narcotics in 2014 was 468, a 19.1% increase from 393 reported in 2013. Similarly, the number of seized Drug/Narcotic Equipment increased 20.0% from 296 in 2013 to 355 in 2014.

Group B Offenses

Group B offenses accounted for 22.4% of all crimes reported by colleges and universities to TIBRS in 2014. The total number of Group B offenses decreased from 2013 (1,455) to 2014 (1,418) by 2.5%. Since 2011, Liquor Law violations have constituted the greatest majority of Group B offenses each year. The year 2014 proved consistent with this trend with Liquor Law Violations accounting for 51.3% of Group B crimes.



DUI, Drunkenness, & Liquor Law Offenses





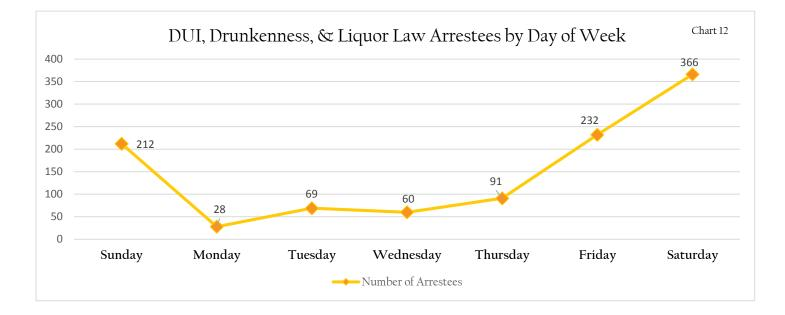
DUI, Drunkenness, & Liquor Law Offenses continued

Driving Under the Influence, Drunkenness, and Liquor Law Violations were combined to examine alcoholrelated crimes reported by Colleges and Universities in 2014.

Results revealed a 3.3% decrease in alcohol-related crimes from 2013 (1,094) to 2014 (1,058). The age category of 24 and under had the most alcohol-related arrests with 924 arrestees (Chart 11), while the age category of 25 and over contributed 134 arrests.

Specifically, Driving Under the Influence showed the largest decrease (34.9%) from 2013 to 2014. Individuals under the age of 21 accounted for 73.8% of alcohol-related arrestees. Male arrestees (749) in this category outnumbered females (309). For the fourth consecutive year, 19-year-old males were the most prevalent offenders accounting for 19.4% of arrestees in this group.

Chart 12 below displays the frequency of alcohol-related offenses by day of the week.





On - Campus Institutions



Aquinas College - 2014

GROUP A OFFENSES	Offense	Rate per 1,000	Cleared	% Cleared
Homicide Offenses (Total)	0	0.0	0	0.0
Murder	0	0.0	0	0.0
Negligent Manslaughter	0	0.0	0	0.0
Kidnapping/Abduction	0	0.0	0	0.0
Sex Offenses (Forcible) (Total)	1	2.0	0	0.0
Forcible Rape	0	0.0	0	0.0
Forcible Sodomy	0	0.0	0	0.0
Sexual Assault W/Object	0	0.0	0	0.0
Forcible Fondling	1	2.0	0	0.0
Robbery	0	0.0	0	0.0
Assault Offenses (Total)	0	0.0	0	0.0
Aggravated Assault	0	0.0	0	0.0
Simple Assault	0	0.0	0	0.0
Intimidation	0	0.0	0	0.0
Stalking	0	0.0	0	0.0
Arson	0	0.0	0	0.0
Extortion/Blackmail	0	0.0	0	0.0
Burglary	0	0.0	0	0.0
Larceny/Theft Offenses (Total)	2	4.0	0	0.0
Theft - Pocket-picking	0	0.0	0	0.0
Theft - Purse Snatching	0	0.0	0	0.0
Theft - Shoplifting	0	0.0	0	0.0
Theft From Building	0	0.0	0	0.0
Theft From Coin Machine	0	0.0	0	0.0
Theft From Motor Vehicle	1	2.0	0	0.0
Theft of Motor Vehicle Parts	0	0.0	0	0.0
Theft - All Other Larceny	1	2.0	0	0.0
Motor Vehicle Theft	0	0.0	0	0.0
Counterfeiting/Forgery	0	0.0	0	0.0
Fraud Offenses (Total)	0	0.0	0	0.0
Fraud - False Pretenses	0	0.0	0	0.0
Fraud - Credit Card/ATM	0	0.0	0	0.0
Fraud - Impersonation	0	0.0	0	0.0
Fraud - Welfare	0	0.0	0	0.0
Fraud - Wire	0	0.0	0	0.0
Embezzlement	0	0.0	0	0.0
Stolen Property Offenses	0	0.0	0	0.0
Destruction/Damage/Vandalism	1	2.0	0	0.0
Drug/Narcotic Violations (Total)	0	0.0	0	0.0
Drug/Narcotic Violations	0	0.0	0	0.0
Drug/Narcotic Equipment Violations	0	0.0	0	0.0

GROUP A OFFENSES	Offense	Rate per 1,000	Cleared	% Cleared
Sex Offenses (Nonforcible) (Total)	0	0.0	0	0.0
Incest	0	0.0	0	0.0
Statutory Rape	0	0.0	0	0.0
Pornography/Obscene Material	0	0.0	0	0.0
Gambling Offenses (Total)	0	0.0	0	0.0
Gambling - Betting/Wagering	0	0.0	0	0.0
Gambling - Operating/Promoting	0	0.0	0	0.0
Gambling - Equipment Violations	0	0.0	0	0.0
Gambling - Sports Tampering	0	0.0	0	0.0
Prostitution Offenses (Total)	0	0.0	0	0.0
Prostitution	0	0.0	0	0.0
Prostitution Assisting/Promoting	0	0.0	0	0.0
Purchasing Prostitution	0 0	0.0 0.0	0 0	0.0 0.0
Human Trafficking Offenses (Total)				
Commercial Sex Acts	0	0.0	0	0.0
Involuntary Servitude	0	0.0	0	0.0
Bribery	0	0.0	0	0.0
Weapon Law Violations	0	0.0	0	0.0
GROUP B OFFENSES	Offer	nses	Rate pe	r 1,000
Bad Checks		0		0.0
Curfew/Vagrancy		0		0.0
Disorderly Conduct		0		0.0
DUI		0		0.0
Drunkenness		0		0.0
Family-Non Violent		0		0.0
Liquor Law Violations		0		0.0
•		-		
Peeping Tom		0		0.0
Peeping Tom Trespass		0		0.0
Peeping Tom Trespass All Other Offenses				
Peeping Tom Trespass All Other Offenses 2014 Fall Term Campus Population		0		0.0 0.0
Peeping Tom Trespass All Other Offenses		0		0.0
Peeping Tom Trespass All Other Offenses 2014 Fall Term Campus Population		0		0.0 0.0
Peeping Tom Trespass All Other Offenses 2014 Fall Term Campus Population Undergraduate Enrollment		0		0.0 0.0 375
Peeping Tom Trespass All Other Offenses 2014 Fall Term Campus Population Undergraduate Enrollment Graduate Enrollment		0		0.0 0.0 375 45
Peeping Tom Trespass All Other Offenses 2014 Fall Term Campus Population Undergraduate Enrollment Graduate Enrollment Staff Personnel		0		0.0 0.0 375 45 40



Austin Peay State University - 2014

GROUP A OFFENSES	Offense	Rate per 1,000	Cleared	% Cleared
Homicide Offenses (Total)	0	0.0	0	0.0
Murder	0	0.0	0	0.0
Negligent Manslaughter	0	0.0	0	0.0
Kidnapping/Abduction	2	0.2	2	100.0
Sex Offenses (Forcible) (Total)	3	0.4	3	100.0
Forcible Rape	1	0.1	1	100.0
Forcible Sodomy	0	0.0	0	0.0
Sexual Assault W/Object	0	0.0	0	0.0
Forcible Fondling	2	0.2	2	100.0
Robbery	2	0.2	1	50.0
Assault Offenses (Total)	15	1.8	13	86.7
Aggravated Assault	2	0.2	1	50.0
Simple Assault	12	1.4	11	91.7
Intimidation	1	0.1	1	100.0
Stalking	0	0.0	0	0.0
Arson	1	0.1	0	0.0
Extortion/Blackmail	0	0.0	0	0.0
Burglary	15	1.8	0	0.0
Larceny/Theft Offenses (Total)	81	9.6	11	13.6
Theft - Pocket-picking	0	0.0	0	0.0
Theft - Purse Snatching	0	0.0	0	0.0
Theft - Shoplifting	4	0.5	3	75.0
Theft From Building	43	5.1	6	14.0
Theft From Coin Machine	0	0.0	0	0.0
Theft From Motor Vehicle	14	1.7	2	14.3
Theft of Motor Vehicle Parts	1	0.1	0	0.0
Theft - All Other Larceny	19	2.2	0	0.0
Motor Vehicle Theft	2	0.2	0	0.0
Counterfeiting/Forgery	1	0.1	1	100.0
Fraud Offenses (Total)	5	0.6	2	40.0
Fraud - False Pretenses	1	0.1	0	0.0
Fraud - Credit Card/ATM	4	0.5	2	50.0
Fraud - Impersonation	0	0.0	0	0.0
Fraud - Welfare	0	0.0	0	0.0
Fraud - Wire	0	0.0	0	0.0
Embezzlement	0	0.0	0	0.0
Stolen Property Offenses	0	0.0	0	0.0
Destruction/Damage/Vandalism	27	3.2	6	22.2
Drug/Narcotic Violations (Total)	22	2.6	20	90.9
Drug/Narcotic Violations	13	1.5	12	92.3
Drug/Narcotic Equipment Violations	9	1.1	8	88.9

GROUP A OFFENSES	Offense	Rate per 1,000	Cleared	% Cleared
Sex Offenses (Nonforcible) (Total)	0	0.0	0	0.0
Incest	0	0.0	0	0.0
Statutory Rape	0	0.0	0	0.0
Pornography/Obscene Material	0	0.0	0	0.0
Gambling Offenses (Total)	0	0.0	0	0.0
Gambling - Betting/Wagering	0	0.0	0	0.0
Gambling - Operating/Promoting	0	0.0	0	0.0
Gambling - Equipment Violations	0	0.0	0	0.0
Gambling - Sports Tampering	0	0.0	0	0.0
Prostitution Offenses (Total)	0	0.0	0	0.0
Prostitution	0	0.0	0	0.0
Prostitution Assisting/Promoting	0	0.0	0	0.0
Purchasing Prostitution	0	0.0	0	0.0
Human Trafficking Offenses (Total)	0	0.0	0	0.0
Commercial Sex Acts	0	0.0	0	0.0
Involuntary Servitude	0	0.0	0	0.0
Bribery	0	0.0	0	0.0
Weapon Law Violations	1	0.1	1	100.0
GROUP B OFFENSES	Offe	nses	Rate pe	r 1,000
Bad Checks		0		0.0
Curfew/Vagrancy		0		0.0
Disorderly Conduct		1		0.1
DUI		0		0.0
Drunkenness		4		0.5
Family-Non Violent		1		0.1
Liquor Law Violations		30		3.5
Peeping Tom		0		0.0
Trespass		3		0.4
All Other Offenses		2		
All Other Offenses		3		0.4
2014 Fall Term Campus Population		3		
2014 Fall Term Campus Population Undergraduate Enrollment		3		7,029
2014 Fall Term Campus Population Undergraduate Enrollment Graduate Enrollment		3		7,029 493
2014 Fall Term Campus Population Undergraduate Enrollment Graduate Enrollment Staff Personnel		3		7,029 493 545
2014 Fall Term Campus Population Undergraduate Enrollment Graduate Enrollment		3		7,029 493
2014 Fall Term Campus Population Undergraduate Enrollment Graduate Enrollment Staff Personnel	<u> </u>	3		7,029 493 545

Baptist Memorial College of Health Sciences - 2014

GROUP A OFFENSES	Offense	Rate per 1,000	Cleared	% Cleared
Homicide Offenses (Total)	0	0.0	0	0.0
Murder	0	0.0	0	0.0
Negligent Manslaughter	0	0.0	0	0.0
Kidnapping/Abduction	0	0.0	0	0.0
Sex Offenses (Forcible) (Total)	0	0.0	0	0.0
Forcible Rape	0	0.0	0	0.0
Forcible Sodomy	0	0.0	0	0.0
Sexual Assault W/Object	0	0.0	0	0.0
Forcible Fondling	0	0.0	0	0.0
Robbery	0	0.0	0	0.0
Assault Offenses (Total)	0	0.0	0	0.0
Aggravated Assault	0	0.0	0	0.0
Simple Assault	0	0.0	0	0.0
Intimidation	0	0.0	0	0.0
Stalking	0	0.0	0	0.0
Arson	0	0.0	0	0.0
Extortion/Blackmail	0	0.0	0	0.0
Burglary	0	0.0	0	0.0
Larceny/Theft Offenses (Total)	0	0.0	0	0.0
Theft - Pocket-picking	0	0.0	0	0.0
Theft - Purse Snatching	0	0.0	0	0.0
Theft - Shoplifting	0	0.0	0	0.0
Theft From Building	0	0.0	0	0.0
Theft From Coin Machine	0	0.0	0	0.0
Theft From Motor Vehicle	0	0.0	0	0.0
Theft of Motor Vehicle Parts	0	0.0	0	0.0
Theft - All Other Larceny	0	0.0	0	0.0
Motor Vehicle Theft	0	0.0	0	0.0
Counterfeiting/Forgery	0	0.0	0	0.0
Fraud Offenses (Total)	0	0.0	0	0.0
Fraud - False Pretenses	0	0.0	0	0.0
Fraud - Credit Card/ATM	0	0.0	0	0.0
Fraud - Impersonation	0	0.0	0	0.0
Fraud - Welfare	0	0.0	0	0.0
Fraud - Wire	0	0.0	0	0.0
Embezzlement	0	0.0	0	0.0
Stolen Property Offenses	0	0.0	0	0.0
Destruction/Damage/Vandalism	0	0.0	0	0.0
Drug/Narcotic Violations (Total)	0	0.0	0	0.0
Drug/Narcotic Violations	0	0.0	0	0.0
Drug/Narcotic Equipment Violations	0	0.0	0	0.0

GROUP A OFFENSES	Offense	Rate per 1,000	Cleared	% Cleared
Sex Offenses (Nonforcible) (Total)	0	0.0	0	0.0
Incest	0	0.0	0	0.0
Statutory Rape	0	0.0	0	0.0
Pornography/Obscene Material	0	0.0	0	0.0
Gambling Offenses (Total)	0	0.0	0	0.0
Gambling - Betting/Wagering	0	0.0	0	0.0
Gambling - Operating/Promoting	0	0.0	0	0.0
Gambling - Equipment Violations	0	0.0	0	0.0
Gambling - Sports Tampering	0	0.0	0	0.0
Prostitution Offenses (Total)	0	0.0	0	0.0
Prostitution	0	0.0	0	0.0
Prostitution Assisting/Promoting	0	0.0	0	0.0
Purchasing Prostitution	0	0.0	0	0.0
Human Trafficking Offenses (Total)	0	0.0	0	0.0
Commercial Sex Acts	0	0.0	0	0.0
Involuntary Servitude	0	0.0	0	0.0
Bribery	0	0.0	0	0.0
Weapon Law Violations	0	0.0	0	0.0
GROUP B OFFENSES	Offer	nses	Rate pe	r 1,000
Bad Checks		0		0.0
Curfew/Vagrancy		0		0.0
Disorderly Conduct		0		0.0
DUI		0		0.0
Drunkenness		0		0.0
Family-Non Violent		0		0.0
Liquor Low Violations				0.0
Liquor Law Violations		0		
Peeping Tom		0		0.0
Peeping Tom Trespass		0 0		0.0 0.0
Peeping Tom Trespass All Other Offenses		0		0.0
Peeping Tom Trespass All Other Offenses 2014 Fall Term Campus Population		0 0		0.0 0.0 0.0
Peeping Tom Trespass All Other Offenses 2014 Fall Term Campus Population Undergraduate Enrollment		0 0		0.0 0.0 0.0 1,170
Peeping Tom Trespass All Other Offenses 2014 Fall Term Campus Population Undergraduate Enrollment Graduate Enrollment		0 0		0.0 0.0 0.0 1,170 0
Peeping Tom Trespass All Other Offenses 2014 Fall Term Campus Population Undergraduate Enrollment Graduate Enrollment Staff Personnel		0 0		0.0 0.0 0.0 1,170 0 146
Peeping Tom Trespass All Other Offenses 2014 Fall Term Campus Population Undergraduate Enrollment Graduate Enrollment		0 0		0.0 0.0 0.0 1,170 0

Belmont University - 2014

GROUP A OFFENSES	Offense	Rate per 1,000	Cleared	% Cleared
Homicide Offenses (Total)	0	0.0	0	0.0
Murder	0	0.0	0	0.0
Negligent Manslaughter	0	0.0	0	0.0
Kidnapping/Abduction	0	0.0	0	0.0
Sex Offenses (Forcible) (Total)	2	0.2	2	100.0
Forcible Rape	1	0.1	1	100.0
Forcible Sodomy	1	0.1	1	100.0
Sexual Assault W/Object	0	0.0	0	0.0
Forcible Fondling	0	0.0	0	0.0
Robbery	0	0.0	0	0.0
Assault Offenses (Total)	5	0.6	0	0.0
Aggravated Assault	0	0.0	0	0.0
Simple Assault	0	0.0	0	0.0
Intimidation	3	0.4	0	0.0
Stalking	2	0.2	0	0.0
Arson	0	0.0	0	0.0
Extortion/Blackmail	0	0.0	0	0.0
Burglary	4	0.5	1	25.0
Larceny/Theft Offenses (Total)	40	4.8	0	0.0
Theft - Pocket-picking	0	0.0	0	0.0
Theft - Purse Snatching	0	0.0	0	0.0
Theft - Shoplifting	1	0.1	0	0.0
Theft From Building	20	2.4	0	0.0
Theft From Coin Machine	0	0.0	0	0.0
Theft From Motor Vehicle	4	0.5	0	0.0
Theft of Motor Vehicle Parts	1	0.1	0	0.0
Theft - All Other Larceny	14	1.7	0	0.0
Motor Vehicle Theft	0	0.0	0	0.0
Counterfeiting/Forgery	0	0.0	0	0.0
Fraud Offenses (Total)	0	0.0	0	0.0
Fraud - False Pretenses	0	0.0	0	0.0
Fraud - Credit Card/ATM	0	0.0	0	0.0
Fraud - Impersonation	0	0.0	0	0.0
Fraud - Welfare	0	0.0	0	0.0
Fraud - Wire	0	0.0	0	0.0
Embezzlement	1	0.1	0	0.0
Stolen Property Offenses	0	0.0	0	0.0
Destruction/Damage/Vandalism	20	2.4	0	0.0
Drug/Narcotic Violations (Total)	16	1.9	15	93.8
Drug/Narcotic Violations	12	1.4	11	91.7
Drug/Narcotic Equipment Violations	4	0.5	4	100.0

GROUP A OFFENSES	Offense	Rate per 1,000	Cleared	% Cleared
Sex Offenses (Nonforcible) (Total)	0	0.0	0	0.0
Incest	0	0.0	0	0.0
Statutory Rape	0	0.0	0	0.0
Pornography/Obscene Material	0	0.0	0	0.0
Gambling Offenses (Total)	0	0.0	0	0.0
Gambling - Betting/Wagering	0	0.0	0	0.0
Gambling - Operating/Promoting	0	0.0	0	0.0
Gambling - Equipment Violations	0	0.0	0	0.0
Gambling - Sports Tampering	0	0.0	0	0.0
Prostitution Offenses (Total)	0	0.0	0	0.0
Prostitution	0	0.0	0	0.0
Prostitution Assisting/Promoting	0	0.0	0	0.0
Purchasing Prostitution	0	0.0	0	0.0
Human Trafficking Offenses (Total)	0	0.0	0	0.0
Commercial Sex Acts	0	0.0	0	0.0
Involuntary Servitude	0	0.0	0	0.0
Bribery	0	0.0	0	0.0
Weapon Law Violations	0	0.0	0	0.0
GROUP B OFFENSES	Offer	nses	Rate pe	er 1,000
Bad Checks		0		0.0
Curfew/Vagrancy		0		0.0
Disorderly Conduct		0		0.0
DUI		0		0.0
Drunkenness				
		0		0.0
Family-Non Violent		0		0.0
Liquor Law Violations		0 13		0.0 1.5
Liquor Law Violations Peeping Tom		0 13 0		0.0 1.5 0.0
Liquor Law Violations Peeping Tom Trespass		0 13 0 0		0.0 1.5 0.0 0.0
Liquor Law Violations Peeping Tom		0 13 0		0.0 1.5 0.0 0.0
Liquor Law Violations Peeping Tom Trespass All Other Offenses		0 13 0 0		0.0 1.5
Liquor Law Violations Peeping Tom Trespass All Other Offenses 2014 Fall Term Campus Population		0 13 0 0		0.0 1.5 0.0 0.0 0.0
Liquor Law Violations Peeping Tom Trespass All Other Offenses 2014 Fall Term Campus Population Undergraduate Enrollment Graduate Enrollment		0 13 0 0		0.0 1.5 0.0 0.0 0.0 5,705 1,363
Liquor Law Violations Peeping Tom Trespass All Other Offenses 2014 Fall Term Campus Population Undergraduate Enrollment		0 13 0 0		0.0 1.5 0.0 0.0 0.0 5,705
Liquor Law Violations Peeping Tom Trespass All Other Offenses 2014 Fall Term Campus Population Undergraduate Enrollment Graduate Enrollment Staff Personnel		0 13 0 0		0.0 1.5 0.0 0.0 0.0 5,705 1,363 514

Bethel University - 2014

GROUP A OFFENSES	Offense	Rate per 1,000	Cleared	% Cleared
Homicide Offenses (Total)	0	0.0	0	0.0
Murder	0	0.0	0	0.0
Negligent Manslaughter	0	0.0	0	0.0
Kidnapping/Abduction	0	0.0	0	0.0
Sex Offenses (Forcible) (Total)	1	0.2	1	100.0
Forcible Rape	0	0.0	0	0.0
Forcible Sodomy	0	0.0	0	0.0
Sexual Assault W/Object	0	0.0	0	0.0
Forcible Fondling	1	0.2	1	100.0
Robbery	0	0.0	0	0.0
Assault Offenses (Total)	5	0.8	5	100.0
Aggravated Assault	0	0.0	0	0.0
Simple Assault	4	0.6	4	100.0
Intimidation	0	0.0	0	0.0
Stalking	1	0.2	1	100.0
Arson	0	0.0	0	0.0
Extortion/Blackmail	0	0.0	0	0.0
Burglary	9	1.4	0	0.0
Larceny/Theft Offenses (Total)	9	1.4	1	11.1
Theft - Pocket-picking	0	0.0	0	0.0
Theft - Purse Snatching	0	0.0	0	0.0
Theft - Shoplifting	0	0.0	0	0.0
Theft From Building	4	0.6	1	25.0
Theft From Coin Machine	0	0.0	0	0.0
Theft From Motor Vehicle	1	0.2	0	0.0
Theft of Motor Vehicle Parts	2	0.3	0	0.0
Theft - All Other Larceny	2	0.3	0	0.0
Motor Vehicle Theft	1	0.2	1	100.0
Counterfeiting/Forgery	0	0.0	0	0.0
Fraud Offenses (Total)	0	0.0	0	0.0
Fraud - False Pretenses	0	0.0	0	0.0
Fraud - Credit Card/ATM	0	0.0	0	0.0
Fraud - Impersonation	0	0.0	0	0.0
Fraud - Welfare	0	0.0	0	0.0
Fraud - Wire	0	0.0	0	0.0
Embezzlement	0	0.0	0	0.0
Stolen Property Offenses	0	0.0	0	0.0
Destruction/Damage/Vandalism	5	0.8	1	20.0
Drug/Narcotic Violations (Total)	1	0.2	1	100.0
Drug/Narcotic Violations	1	0.2	1	100.0
Drug/Narcotic Equipment Violations	0	0.0	0	0.0

GROUP A OFFENSES	Offense	Rate per 1,000	Cleared	% Cleared
Sex Offenses (Nonforcible) (Total)	0	0.0	0	0.0
Incest	0	0.0	0	0.0
Statutory Rape	0	0.0	0	0.0
Pornography/Obscene Material	0	0.0	0	0.0
Gambling Offenses (Total)	0	0.0	0	0.0
Gambling - Betting/Wagering	0	0.0	0	0.0
Gambling - Operating/Promoting	0	0.0	0	0.0
Gambling - Equipment Violations	0	0.0	0	0.0
Gambling - Sports Tampering Prostitution Offenses (Total)	0	0.0 0.0	0 0	0.0 0.0
Prostitution			-	
Prostitution Assisting/Promoting	0	0.0 0.0	0 0	0.0 0.0
Purchasing Prostitution	0	0.0	0	0.0
Human Trafficking Offenses (Total)	0	0.0	0	0.0
Commercial Sex Acts	0	0.0	0	0.0
Involuntary Servitude	0	0.0	-	0.0
Bribery	Ő	0.0	0	0.0
Weapon Law Violations	0	0.0	0	0.0
GROUP B OFFENSES	Offe	nses	Rate pe	er 1,000
Bad Checks		0		0.0
Curfew/Vagrancy		0		0.0
Disorderly Conduct		0		0.0
DUI		0		0.0
Drunkenness		0		0.0
Family-Non Violent		0		0.0
Liquor Law Violations		9		1.4
Peeping Tom		0		0.0
Trespass All Other Offenses		0 0		0.0 0.0
2014 Fall Term Campus Population				
Undergraduate Enrollment				4,208
Graduate Enrollment				1,257
Staff Personnel				479
Faculty Personnel				363
Security Personnel				12
Total Campus Population				6,319

Bryan College - 2014

GROUP A OFFENSES	Offense	Rate per 1,000	Cleared	% Cleared
Homicide Offenses (Total)	0	0.0	0	0.0
Murder	0	0.0	0	0.0
Negligent Manslaughter	0	0.0	0	0.0
Kidnapping/Abduction	0	0.0	0	0.0
Sex Offenses (Forcible) (Total)	0	0.0	0	0.0
Forcible Rape	0	0.0	0	0.0
Forcible Sodomy	0	0.0	0	0.0
Sexual Assault W/Object	0	0.0	0	0.0
Forcible Fondling	0	0.0	0	0.0
Robbery	0	0.0	0	0.0
Assault Offenses (Total)	0	0.0	0	0.0
Aggravated Assault	0	0.0	0	0.0
Simple Assault	0	0.0	0	0.0
Intimidation	0	0.0	0	0.0
Stalking	0	0.0	0	0.0
Arson	0	0.0	0	0.0
Extortion/Blackmail	0	0.0	0	0.0
Burglary	1	0.7	0	0.0
Larceny/Theft Offenses (Total)	2	1.4	0	0.0
Theft - Pocket-picking	0	0.0	0	0.0
Theft - Purse Snatching	0	0.0	0	0.0
Theft - Shoplifting	0	0.0	0	0.0
Theft From Building	1	0.7	0	0.0
Theft From Coin Machine	0	0.0	0	0.0
Theft From Motor Vehicle	1	0.7	0	0.0
Theft of Motor Vehicle Parts	0	0.0	0	0.0
Theft - All Other Larceny	0	0.0	0	0.0
Motor Vehicle Theft	0	0.0	0	0.0
Counterfeiting/Forgery	0	0.0	0	0.0
Fraud Offenses (Total)	0	0.0	0	0.0
Fraud - False Pretenses	0	0.0	0	0.0
Fraud - Credit Card/ATM	0	0.0	0	0.0
Fraud - Impersonation	0	0.0	0	0.0
Fraud - Welfare	0	0.0	0	0.0
Fraud - Wire	0	0.0	0	0.0
Embezzlement	0	0.0	0	0.0
Stolen Property Offenses	0	0.0	0	0.0
Destruction/Damage/Vandalism	0	0.0	0	0.0
Drug/Narcotic Violations (Total)	0	0.0	0	0.0
Drug/Narcotic Violations	0	0.0	0	0.0
Drug/Narcotic Equipment Violations	0	0.0	0	0.0

GROUP A OFFENSES	Offense	Rate per 1,000	Cleared	% Cleared
Sex Offenses (Nonforcible) (Total)	0	0.0	0	0.0
Incest	0	0.0	0	0.0
Statutory Rape	0	0.0	0	0.0
Pornography/Obscene Material	0	0.0	0	0.0
Gambling Offenses (Total)	0	0.0	0	0.0
Gambling - Betting/Wagering	0	0.0	0	0.0
Gambling - Operating/Promoting	0	0.0	0	0.0
Gambling - Equipment Violations	0	0.0	0	0.0
Gambling - Sports Tampering	0	0.0	0	0.0
Prostitution Offenses (Total)	0	0.0	0	0.0
Prostitution	0	0.0	0	0.0
Prostitution Assisting/Promoting	0	0.0	0	0.0
Purchasing Prostitution	0 0	0.0	0	0.0
Human Trafficking Offenses (Total)		0.0	0	0.0
Commercial Sex Acts	0	0.0	0	0.0
Involuntary Servitude	0	0.0	0	0.0
Bribery	0	0.0	0	0.0
Weapon Law Violations	0	0.0	0	0.0
GROUP B OFFENSES	Offe	nses	Rate pe	r 1,000
Bad Checks		0		0.0
Curfew/Vagrancy		0		0.0
Disorderly Conduct		0		0.0
DUI		0		0.0
Drunkenness		0		0.0
Family-Non Violent		0		0.0
Liquor Law Violations		2		1.4
Peeping Tom		0		0.0
Trespass All Other Offenses		0 0		0.0 0.0
2014 Fall Term Campus Population	I	0		0.0
Undergraduate Enrollment				1,172
Graduate Enrollment				88
Staff Personnel				131
Faculty Personnel				50
Security Personnel				2
Total Campus Population				1,443

Carson Newman University - 2014

GROUP A OFFENSES	Offense	Rate per 1,000	Cleared	% Cleared
Homicide Offenses (Total)	0	0.0	0	0.0
Murder	0	0.0	0	0.0
Negligent Manslaughter	0	0.0	0	0.0
Kidnapping/Abduction	0	0.0	0	0.0
Sex Offenses (Forcible) (Total)	2	0.7	0	0.0
Forcible Rape	0	0.0	0	0.0
Forcible Sodomy	0	0.0	0	0.0
Sexual Assault W/Object	0	0.0	0	0.0
Forcible Fondling	2	0.7	0	0.0
Robbery	0	0.0	0	0.0
Assault Offenses (Total)	4	1.5	0	0.0
Aggravated Assault	0	0.0	0	0.0
Simple Assault	2	0.7	0	0.0
Intimidation	2	0.7	0	0.0
Stalking	0	0.0	0	0.0
Arson	0	0.0	0	0.0
Extortion/Blackmail	0	0.0	0	0.0
Burglary	6	2.2	0	0.0
Larceny/Theft Offenses (Total)	11	4.1	0	0.0
Theft - Pocket-picking	0	0.0	0	0.0
Theft - Purse Snatching	0	0.0	0	0.0
Theft - Shoplifting	0	0.0	0	0.0
Theft From Building	10	3.7	0	0.0
Theft From Coin Machine	0	0.0	0	0.0
Theft From Motor Vehicle	0	0.0	0	0.0
Theft of Motor Vehicle Parts	0	0.0	0	0.0
Theft - All Other Larceny	1	0.4	0	0.0
Motor Vehicle Theft	0	0.0	0	0.0
Counterfeiting/Forgery	0	0.0	0	0.0
Fraud Offenses (Total)	0	0.0	0	0.0
Fraud - False Pretenses	0	0.0	0	0.0
Fraud - Credit Card/ATM	0	0.0	0	0.0
Fraud - Impersonation	0	0.0	0	0.0
Fraud - Welfare	0	0.0	0	0.0
Fraud - Wire	0	0.0	0	0.0
Embezzlement	0	0.0	0	0.0
Stolen Property Offenses	0	0.0	0	0.0
Destruction/Damage/Vandalism	10	3.7	0	0.0
Drug/Narcotic Violations (Total)	8	3.0	6	75.0
Drug/Narcotic Violations	6	2.2	5	83.3
Drug/Narcotic Equipment Violations	2	0.7	1	50.0

GROUP A OFFENSES	Offense	Rate per 1,000	Cleared	% Cleared
Sex Offenses (Nonforcible) (Total)	0	0.0	0	0.0
Incest	0	0.0	0	0.0
Statutory Rape	0	0.0	0	0.0
Pornography/Obscene Material	0	0.0	0	0.0
Gambling Offenses (Total)	0	0.0	0	0.0
Gambling - Betting/Wagering	0	0.0	0	0.0
Gambling - Operating/Promoting	0	0.0	0	0.0
Gambling - Equipment Violations	0	0.0	0	0.0
Gambling - Sports Tampering	0	0.0	0	0.0
Prostitution Offenses (Total)	0	0.0	0	0.0
Prostitution	0	0.0	0	0.0
Prostitution Assisting/Promoting	0	0.0	0	0.0
Purchasing Prostitution	0	0.0	0	0.0
Human Trafficking Offenses (Total)	0	0.0	0	0.0
Commercial Sex Acts	0	0.0	0	0.0
Involuntary Servitude	0	0.0	0	0.0
Bribery	0	0.0	0	0.0
Weapon Law Violations	0	0.0	0	0.0
GROUP B OFFENSES	Offe	nses	Rate pe	er 1,000
Bad Checks		0		0.0
Curfew/Vagrancy		0		0.0
Disorderly Conduct		0		0.0
DUI		0		0.0
Drunkenness		0		0.0
Family-Non Violent		0		0.0
Liquor Law Violations		7		2.6
Peeping Tom		0		0.0
Trespass All Other Offenses		0 0		0.0 0.0
2014 Fall Term Campus Population		0		0.0
Undergraduate Enrollment				1,736
Graduate Enrollment				605
Staff Personnel				201
Faculty Personnel				122
Security Personnel				122
,				
Total Campus Population				2,676

Chattanooga State Community College - 2014

GROUP A OFFENSES	Offense	Rate per 1,000	Cleared	% Cleared
Homicide Offenses (Total)	0	0.0	0	0.0
Murder	0	0.0	0	0.0
Negligent Manslaughter	0	0.0	0	0.0
Kidnapping/Abduction	0	0.0	0	0.0
Sex Offenses (Forcible) (Total)	0	0.0	0	0.0
Forcible Rape	0	0.0	0	0.0
Forcible Sodomy	0	0.0	0	0.0
Sexual Assault W/Object	0	0.0	0	0.0
Forcible Fondling	0	0.0	0	0.0
Robbery	0	0.0	0	0.0
Assault Offenses (Total)	5	0.5	3	60.0
Aggravated Assault	1	0.1	1	100.0
Simple Assault	3	0.3	2	66.7
Intimidation	1	0.1	0	0.0
Stalking	0	0.0	0	0.0
Arson	0	0.0	0	0.0
Extortion/Blackmail	0	0.0	0	0.0
Burglary	0	0.0	0	0.0
Larceny/Theft Offenses (Total)	18	1.9	0	0.0
Theft - Pocket-picking	0	0.0	0	0.0
Theft - Purse Snatching	0	0.0	0	0.0
Theft - Shoplifting	0	0.0	0	0.0
Theft From Building	16	1.7	0	0.0
Theft From Coin Machine	0	0.0	0	0.0
Theft From Motor Vehicle	2	0.2	0	0.0
Theft of Motor Vehicle Parts	0	0.0	0	0.0
Theft - All Other Larceny	0	0.0	0	0.0
Motor Vehicle Theft	0	0.0	0	0.0
Counterfeiting/Forgery	0	0.0	0	0.0
Fraud Offenses (Total)	0	0.0	0	0.0
Fraud - False Pretenses	0	0.0	0	0.0
Fraud - Credit Card/ATM	0	0.0	0	0.0
Fraud - Impersonation	0	0.0	0	0.0
Fraud - Welfare	0	0.0	0	0.0
Fraud - Wire	0	0.0	0	0.0
Embezzlement	0	0.0	0	0.0
Stolen Property Offenses	0	0.0	0	0.0
Destruction/Damage/Vandalism	0	0.0	0	0.0
Drug/Narcotic Violations (Total)	1	0.1	1	100.0
Drug/Narcotic Violations	1	0.1	1	100.0
Drug/Narcotic Equipment Violations	0	0.0	0	0.0

GROUP A OFFENSES	Offense	Rate per 1,000	Cleared	% Cleared
Sex Offenses (Nonforcible) (Total)	0	0.0	0	0.0
Incest	0	0.0	0	0.0
Statutory Rape	0	0.0	0	0.0
Pornography/Obscene Material	0	0.0	0	0.0
Gambling Offenses (Total)	0	0.0	0	0.0
Gambling - Betting/Wagering	0	0.0	0	0.0
Gambling - Operating/Promoting	0	0.0	0	0.0
Gambling - Equipment Violations	0	0.0	0	0.0
Gambling - Sports Tampering	0	0.0	0	0.0
Prostitution Offenses (Total)	0	0.0	0	0.0
Prostitution	0	0.0	0	0.0
Prostitution Assisting/Promoting	0	0.0	0	0.0
Purchasing Prostitution	0	0.0	0	0.0
Human Trafficking Offenses (Total)	0	0.0	0	0.0
Commercial Sex Acts	0	0.0	0	0.0
Involuntary Servitude	0	0.0	0	0.0
Bribery	0	0.0	0	0.0
Weapon Law Violations	0	0.0	0	0.0
GROUP B OFFENSES	Offe	nses	Rate pe	er 1,000
Bad Checks		0		0.0
Curfew/Vagrancy		0		0.0
Disorderly Conduct		0		0.0
DUI		0		0.0
Drunkenness		0		0.0
Family-Non Violent		0		0.0
Liquor Law Violations		0		0.0
Peeping Tom		0		0.0
Trespass		0		0.0
All Other Offenses	<u> </u>	6		0.6
2014 Fall Term Campus Population				
Undergraduate Enrollment				8,649
				0
Graduate Enrollment				
Graduate Enrollment Staff Personnel				436
Staff Personnel				436 272



Christian Brothers University - Campus Police and Safety - 2014

GROUP A OFFENSES	Offense	Rate per 1,000	Cleared	% Cleared
Homicide Offenses (Total)	0	0.0	0	0.0
Murder	0	0.0	0	0.0
Negligent Manslaughter	0	0.0	0	0.0
Kidnapping/Abduction	0	0.0	0	0.0
Sex Offenses (Forcible) (Total)	0	0.0	0	0.0
Forcible Rape	0	0.0	0	0.0
Forcible Sodomy	0	0.0	0	0.0
Sexual Assault W/Object	0	0.0	0	0.0
Forcible Fondling	0	0.0	0	0.0
Robbery	0	0.0	0	0.0
Assault Offenses (Total)	5	2.7	4	80.0
Aggravated Assault	0	0.0	0	0.0
Simple Assault	3	1.6	3	100.0
Intimidation	2	1.1	1	50.0
Stalking	0	0.0	0	0.0
Arson	0	0.0	0	0.0
Extortion/Blackmail	0	0.0	0	0.0
Burglary	0	0.0	0	0.0
Larceny/Theft Offenses (Total)	21	11.2	3	14.3
Theft - Pocket-picking	0	0.0	0	0.0
Theft - Purse Snatching	0	0.0	0	0.0
Theft - Shoplifting	1	0.5	0	0.0
Theft From Building	13	7.0	2	15.4
Theft From Coin Machine	0	0.0	0	0.0
Theft From Motor Vehicle	1	0.5	0	0.0
Theft of Motor Vehicle Parts	0	0.0	0	0.0
Theft - All Other Larceny	6	3.2	1	16.7
Motor Vehicle Theft	0	0.0	0	0.0
Counterfeiting/Forgery	0	0.0	0	0.0
Fraud Offenses (Total)	0	0.0	0	0.0
Fraud - False Pretenses	0	0.0	0	0.0
Fraud - Credit Card/ATM	0	0.0	0	0.0
Fraud - Impersonation	0	0.0	0	0.0
Fraud - Welfare	0	0.0	0	0.0
Fraud - Wire	0	0.0	0	0.0
Embezzlement	0	0.0	0	0.0
Stolen Property Offenses	0	0.0	0	0.0
Destruction/Damage/Vandalism	9	4.8	2	22.2
Drug/Narcotic Violations (Total)	10	5.3	7	70.0
Drug/Narcotic Violations	6	3.2	4	66.7
Drug/Narcotic Equipment Violations	4	2.1	3	75.0

GROUP A OFFENSES	Offense	Rate per 1,000	Cleared	% Cleared
Sex Offenses (Nonforcible) (Total)	0	0.0	0	0.0
Incest	0	0.0	0	0.0
Statutory Rape	0	0.0	0	0.0
Pornography/Obscene Material	0	0.0	0	0.0
Gambling Offenses (Total)	0	0.0	0	0.0
Gambling - Betting/Wagering	0	0.0	0	0.0
Gambling - Operating/Promoting	0	0.0	0	0.0
Gambling - Equipment Violations	0	0.0	0	0.0
Gambling - Sports Tampering	0	0.0	0	0.0
Prostitution Offenses (Total)	0	0.0	0	0.0
Prostitution	0	0.0	0	0.0
Prostitution Assisting/Promoting	0	0.0	0	0.0
Purchasing Prostitution	0	0.0	0	0.0
Human Trafficking Offenses (Total)		0.0	0	0.0
Commercial Sex Acts	0	0.0	0	0.0
Involuntary Servitude	0			0.0
Bribery	0	0.0	0	0.0
Weapon Law Violations	0	0.0	0	0.0
GROUP B OFFENSES	Offer	Offenses Rate pe		r 1,000
Bad Checks		0		0.0
Curfew/Vagrancy		0		0.0
Disorderly Conduct		2		1.1
DUI		0		0.0
Drunkenness		2		1.1
Family-Non Violent		0		0.0
Liquor Law Violations		3		1.6
Peeping Tom		0		0.0
Trespass		1		0.5
All Other Offenses 2014 Fall Term Campus Population		2		1.1
				4.050
Undergraduate Enrollment				1,259
				267
Graduate Enrollment				161
Staff Personnel				101
				164
Staff Personnel				-

Cleveland State Community College - 2014

GROUP A OFFENSES	Offense	Rate per 1,000	Cleared	% Cleared
Homicide Offenses (Total)	0	0.0	0	0.0
Murder	0	0.0	0	0.0
Negligent Manslaughter	0	0.0	0	0.0
Kidnapping/Abduction	0	0.0	0	0.0
Sex Offenses (Forcible) (Total)	0	0.0	0	0.0
Forcible Rape	0	0.0	0	0.0
Forcible Sodomy	0	0.0	0	0.0
Sexual Assault W/Object	0	0.0	0	0.0
Forcible Fondling	0	0.0	0	0.0
Robbery	0	0.0	0	0.0
Assault Offenses (Total)	2	0.6	2	100.0
Aggravated Assault	0	0.0	0	0.0
Simple Assault	2	0.6	2	100.0
Intimidation	0	0.0	0	0.0
Stalking	0	0.0	0	0.0
Arson	0	0.0	0	0.0
Extortion/Blackmail	0	0.0	0	0.0
Burglary	0	0.0	0	0.0
Larceny/Theft Offenses (Total)	7	2.1	0	0.0
Theft - Pocket-picking	0	0.0	0	0.0
Theft - Purse Snatching	0	0.0	0	0.0
Theft - Shoplifting	0	0.0	0	0.0
Theft From Building	5	1.5	0	0.0
Theft From Coin Machine	0	0.0	0	0.0
Theft From Motor Vehicle	2	0.6	0	0.0
Theft of Motor Vehicle Parts	0	0.0	0	0.0
Theft - All Other Larceny	0	0.0	0	0.0
Motor Vehicle Theft	0	0.0	0	0.0
Counterfeiting/Forgery	0	0.0	0	0.0
Fraud Offenses (Total)	0	0.0	0	0.0
Fraud - False Pretenses	0	0.0	0	0.0
Fraud - Credit Card/ATM	0	0.0	0	0.0
Fraud - Impersonation	0	0.0	0	0.0
Fraud - Welfare	0	0.0	0	0.0
Fraud - Wire	0	0.0	0	0.0
Embezzlement	0	0.0	0	0.0
Stolen Property Offenses	0	0.0	0	0.0
Destruction/Damage/Vandalism	2	0.6	0	0.0
Drug/Narcotic Violations (Total)	2	0.6	0	0.0
Drug/Narcotic Violations	1	0.3	0	0.0
Drug/Narcotic Equipment Violations	1	0.3	0	0.0

GROUP A OFFENSES	Offense	Rate per 1,000	Cleared	% Cleared
Sex Offenses (Nonforcible) (Total)	0	0.0	0	0.0
Incest	0	0.0	0	0.0
Statutory Rape	0	0.0	0	0.0
Pornography/Obscene Material	0	0.0	0	0.0
Gambling Offenses (Total)	0	0.0	0	0.0
Gambling - Betting/Wagering	0	0.0	0	0.0
Gambling - Operating/Promoting	0	0.0	0	0.0
Gambling - Equipment Violations	0	0.0	0	0.0
Gambling - Sports Tampering	0	0.0	0	0.0
Prostitution Offenses (Total)	0	0.0	0	0.0
Prostitution	0	0.0	0	0.0
Prostitution Assisting/Promoting	0	0.0	0	0.0
Purchasing Prostitution	0	0.0	0	0.0
Human Trafficking Offenses (Total)	0	0.0	0	0.0
Commercial Sex Acts	0	0.0	0	0.0
Involuntary Servitude	0	0.0	0	0.0
Bribery	0	0.0	0	0.0
Weapon Law Violations	0	0.0	0	0.0
GROUP B OFFENSES	Offe	nses	Rate pe	er 1,000
Bad Checks		0		0.0
Curfew/Vagrancy		0		0.0
Disorderly Conduct		0		0.0
DUI		0		0.0
Drunkenness		0		0.0
Family-Non Violent		0		0.0
Liquor Law Violations		0		0.0
Peeping Tom		0		0.0
Trespass		0		0.0
All Other Offenses		0		0.0
2014 Fall Term Campus Population				
Undergraduate Enrollment				2,943
Graduate Enrollment				0
Staff Personnel				131
Faculty Personnel				179
Security Personnel				10
Total Campus Population				3,263
				5,205

Columbia State Community College - 2014

GROUP A OFFENSES	Offense	Rate per 1,000	Cleared	% Cleared
Homicide Offenses (Total)	0	0.0	0	0.0
Murder	0	0.0	0	0.0
Negligent Manslaughter	0	0.0	0	0.0
Kidnapping/Abduction	0	0.0	0	0.0
Sex Offenses (Forcible) (Total)	0	0.0	0	0.0
Forcible Rape	0	0.0	0	0.0
Forcible Sodomy	0	0.0	0	0.0
Sexual Assault W/Object	0	0.0	0	0.0
Forcible Fondling	0	0.0	0	0.0
Robbery	0	0.0	0	0.0
Assault Offenses (Total)	5	1.1	0	0.0
Aggravated Assault	0	0.0	0	0.0
Simple Assault	4	0.9	0	0.0
Intimidation	0	0.0	0	0.0
Stalking	1	0.2	0	0.0
Arson	0	0.0	0	0.0
Extortion/Blackmail	0	0.0	0	0.0
Burglary	0	0.0	0	0.0
Larceny/Theft Offenses (Total)	4	0.9	0	0.0
Theft - Pocket-picking	0	0.0	0	0.0
Theft - Purse Snatching	0	0.0	0	0.0
Theft - Shoplifting	0	0.0	0	0.0
Theft From Building	4	0.9	0	0.0
Theft From Coin Machine	0	0.0	0	0.0
Theft From Motor Vehicle	0	0.0	0	0.0
Theft of Motor Vehicle Parts	0	0.0	0	0.0
Theft - All Other Larceny	0	0.0	0	0.0
Motor Vehicle Theft	0	0.0	0	0.0
Counterfeiting/Forgery	0	0.0	0	0.0
Fraud Offenses (Total)	0	0.0	0	0.0
Fraud - False Pretenses	0	0.0	0	0.0
Fraud - Credit Card/ATM	0	0.0	0	0.0
Fraud - Impersonation	0	0.0	0	0.0
Fraud - Welfare	0	0.0	0	0.0
Fraud - Wire	0	0.0	0	0.0
Embezzlement	1	0.2	1	100.0
Stolen Property Offenses	0	0.0	0	0.0
Destruction/Damage/Vandalism	0	0.0	0	0.0
Drug/Narcotic Violations (Total)	0	0.0	0	0.0
Drug/Narcotic Violations	0	0.0	0	0.0
Drug/Narcotic Equipment Violations	0	0.0	0	0.0

GROUP A OFFENSES	Offense	Rate per 1,000	Cleared	% Cleared
Sex Offenses (Nonforcible) (Total)	0	0.0	0	0.0
Incest	0	0.0	0	0.0
Statutory Rape	0	0.0	0	0.0
Pornography/Obscene Material	0	0.0	0	0.0
Gambling Offenses (Total)	0	0.0	0	0.0
Gambling - Betting/Wagering	0	0.0	0	0.0
Gambling - Operating/Promoting	0	0.0	0	0.0
Gambling - Equipment Violations	0	0.0	0	0.0
Gambling - Sports Tampering	0	0.0	0	0.0
Prostitution Offenses (Total)	0	0.0	0	0.0
Prostitution	0	0.0	0	0.0
Prostitution Assisting/Promoting	0	0.0	0	0.0
Purchasing Prostitution	0	0.0	0	0.0
Human Trafficking Offenses (Total)	0	0.0	0	0.0
Commercial Sex Acts	0	0.0	0	0.0
Involuntary Servitude	0	0.0	0	0.0
Bribery	0	0.0	0	0.0
Weapon Law Violations	0	0.0	0	0.0
GROUP B OFFENSES	Offe	nses	Rate pe	er 1,000
Bad Checks		0		0.0
Bad Checks Curfew/Vagrancy		0 0		0.0 0.0
Curfew/Vagrancy Disorderly Conduct				
Curfew/Vagrancy Disorderly Conduct DUI		0 0 0		0.0 0.0 0.0
Curfew/Vagrancy Disorderly Conduct DUI Drunkenness		0 0 0 0		0.0 0.0 0.0 0.0
Curfew/Vagrancy Disorderly Conduct DUI Drunkenness Family-Non Violent		0 0 0 0		0.0 0.0 0.0 0.0 0.0
Curfew/Vagrancy Disorderly Conduct DUI Drunkenness Family-Non Violent Liquor Law Violations		0 0 0 0 0		0.0 0.0 0.0 0.0 0.0 0.0
Curfew/Vagrancy Disorderly Conduct DUI Drunkenness Family-Non Violent Liquor Law Violations Peeping Tom		0 0 0 0 0		0.0 0.0 0.0 0.0 0.0 0.0 0.0
Curfew/Vagrancy Disorderly Conduct DUI Drunkenness Family-Non Violent Liquor Law Violations Peeping Tom Trespass		0 0 0 0 0 0		0.0 0.0 0.0 0.0 0.0 0.0 0.0 0.0
Curfew/Vagrancy Disorderly Conduct DUI Drunkenness Family-Non Violent Liquor Law Violations Peeping Tom		0 0 0 0 0		0.0 0.0 0.0 0.0 0.0 0.0 0.0
Curfew/Vagrancy Disorderly Conduct DUI Drunkenness Family-Non Violent Liquor Law Violations Peeping Tom Trespass		0 0 0 0 0 0		0.0 0.0 0.0 0.0 0.0 0.0 0.0 0.0
Curfew/Vagrancy Disorderly Conduct DUI Drunkenness Family-Non Violent Liquor Law Violations Peeping Tom Trespass All Other Offenses		0 0 0 0 0 0		0.0 0.0 0.0 0.0 0.0 0.0 0.0 0.0
Curfew/Vagrancy Disorderly Conduct DUI Drunkenness Family-Non Violent Liquor Law Violations Peeping Tom Trespass All Other Offenses 2014 Fall Term Campus Population		0 0 0 0 0 0		0.0 0.0 0.0 0.0 0.0 0.0 0.0 0.0 0.0
Curfew/Vagrancy Disorderly Conduct DUI Drunkenness Family-Non Violent Liquor Law Violations Peeping Tom Trespass All Other Offenses 2014 Fall Term Campus Population Undergraduate Enrollment		0 0 0 0 0 0		0.0 0.0 0.0 0.0 0.0 0.0 0.0 0.0 0.0 0.0
Curfew/Vagrancy Disorderly Conduct DUI Drunkenness Family-Non Violent Liquor Law Violations Peeping Tom Trespass All Other Offenses 2014 Fall Term Campus Population Undergraduate Enrollment Graduate Enrollment Staff Personnel		0 0 0 0 0 0		0.0 0.0 0.0 0.0 0.0 0.0 0.0 0.0 0.0 0.0
Curfew/Vagrancy Disorderly Conduct DUI Drunkenness Family-Non Violent Liquor Law Violations Peeping Tom Trespass All Other Offenses 2014 Fall Term Campus Population Undergraduate Enrollment Graduate Enrollment Staff Personnel Faculty Personnel		0 0 0 0 0 0		0.0 0.0 0.0 0.0 0.0 0.0 0.0 0.0 0.0 0.0
Curfew/Vagrancy Disorderly Conduct DUI Drunkenness Family-Non Violent Liquor Law Violations Peeping Tom Trespass All Other Offenses 2014 Fall Term Campus Population Undergraduate Enrollment Graduate Enrollment Staff Personnel		0 0 0 0 0 0		0.0 0.0 0.0 0.0 0.0 0.0 0.0 0.0 0.0 0.0

Cumberland University - 2014

GROUP A OFFENSES	Offense	Rate per 1,000	Cleared	% Cleared
Homicide Offenses (Total)	0	0.0	0	0.0
Murder	0	0.0	0	0.0
Negligent Manslaughter	0	0.0	0	0.0
Kidnapping/Abduction	0	0.0	0	0.0
Sex Offenses (Forcible) (Total)	1	0.6	1	100.0
Forcible Rape	0	0.0	0	0.0
Forcible Sodomy	0	0.0	0	0.0
Sexual Assault W/Object	0	0.0	0	0.0
Forcible Fondling	1	0.6	1	100.0
Robbery	0	0.0	0	0.0
Assault Offenses (Total)	0	0.0	0	0.0
Aggravated Assault	0	0.0	0	0.0
Simple Assault	0	0.0	0	0.0
Intimidation	0	0.0	0	0.0
Stalking	0	0.0	0	0.0
Arson	0	0.0	0	0.0
Extortion/Blackmail	0	0.0	0	0.0
Burglary	1	0.6	0	0.0
Larceny/Theft Offenses (Total)	6	3.9	0	0.0
Theft - Pocket-picking	0	0.0	0	0.0
Theft - Purse Snatching	0	0.0	0	0.0
Theft - Shoplifting	0	0.0	0	0.0
Theft From Building	1	0.6	0	0.0
Theft From Coin Machine	0	0.0	0	0.0
Theft From Motor Vehicle	3	1.9	0	0.0
Theft of Motor Vehicle Parts	1	0.6	0	0.0
Theft - All Other Larceny	1	0.6	0	0.0
Motor Vehicle Theft	2	1.3	0	0.0
Counterfeiting/Forgery	0	0.0	0	0.0
Fraud Offenses (Total)	0	0.0	0	0.0
Fraud - False Pretenses	0	0.0	0	0.0
Fraud - Credit Card/ATM	0	0.0	0	0.0
Fraud - Impersonation	0	0.0	0	0.0
Fraud - Welfare	0	0.0	0	0.0
Fraud - Wire	0	0.0	0	0.0
Embezzlement	0	0.0	0	0.0
Stolen Property Offenses	3	1.9	0	0.0
Destruction/Damage/Vandalism	1	0.6	0	0.0
Drug/Narcotic Violations (Total)	0	0.0	0	0.0
Drug/Narcotic Violations	0	0.0	0	0.0
Drug/Narcotic Equipment Violations	0	0.0	0	0.0

GROUP A OFFENSES	Offense	Rate per 1,000	Cleared	% Cleared
Sex Offenses (Nonforcible) (Total)	0	0.0	0	0.0
Incest	0	0.0	0	0.0
Statutory Rape	0	0.0	0	0.0
Pornography/Obscene Material	0	0.0	0	0.0
Gambling Offenses (Total)	0	0.0	0	0.0
Gambling - Betting/Wagering	0	0.0	0	0.0
Gambling - Operating/Promoting	0	0.0	0	0.0
Gambling - Equipment Violations	0	0.0	0	0.0
Gambling - Sports Tampering	0	0.0	0	0.0
Prostitution Offenses (Total)	0	0.0	0	0.0
Prostitution	0	0.0	0	0.0
Prostitution Assisting/Promoting	0	0.0	0	0.0
Purchasing Prostitution	0	0.0	0 0	0.0
Human Trafficking Offenses (Total)		0.0	-	0.0
Commercial Sex Acts	0	0.0	0	0.0
Involuntary Servitude	0	0.0	0	0.0
Bribery	0	0.0	0	0.0
Weapon Law Violations	0	0.0	0	0.0
GROUP B OFFENSES	Offer	nses	Rate pe	er 1,000
Bad Checks		0		0.0
Curfew/Vagrancy		0		0.0
Disorderly Conduct		0		0.0
DUI		0		0.0
Drunkenness		0		0.0
Family-Non Violent		0		0.0
Liquor Law Violations		2		1.3
Described Test				~ ~ ~
Peeping Tom		0		0.0
Trespass		0 0		0.0
		0		
Trespass All Other Offenses 2014 Fall Term Campus Population		0 0		0.0
Trespass All Other Offenses 2014 Fall Term Campus Population Undergraduate Enrollment		0 0		0.0 0.0 1,162
Trespass All Other Offenses 2014 Fall Term Campus Population Undergraduate Enrollment Graduate Enrollment		0 0		0.0 0.0 1,162 230
Trespass All Other Offenses 2014 Fall Term Campus Population Undergraduate Enrollment		0 0		0.0 0.0 1,162
Trespass All Other Offenses 2014 Fall Term Campus Population Undergraduate Enrollment Graduate Enrollment Staff Personnel		0 0		0.0 0.0 1,162 230 85



Daymar Institute Nashville - 2014

GROUP A OFFENSES	Offense	Rate per 1,000	Cleared	% Cleared
Homicide Offenses (Total)	0	0.0	0	0.0
Murder	0	0.0	0	0.0
Negligent Manslaughter	0	0.0	0	0.0
Kidnapping/Abduction	0	0.0	0	0.0
Sex Offenses (Forcible) (Total)	0	0.0	0	0.0
Forcible Rape	0	0.0	0	0.0
Forcible Sodomy	0	0.0	0	0.0
Sexual Assault W/Object	0	0.0	0	0.0
Forcible Fondling	0	0.0	0	0.0
Robbery	0	0.0	0	0.0
Assault Offenses (Total)	0	0.0	0	0.0
Aggravated Assault	0	0.0	0	0.0
Simple Assault	0	0.0	0	0.0
Intimidation	0	0.0	0	0.0
Stalking	0	0.0	0	0.0
Arson	0	0.0	0	0.0
Extortion/Blackmail	0	0.0	0	0.0
Burglary	0	0.0	0	0.0
Larceny/Theft Offenses (Total)	0	0.0	0	0.0
Theft - Pocket-picking	0	0.0	0	0.0
Theft - Purse Snatching	0	0.0	0	0.0
Theft - Shoplifting	0	0.0	0	0.0
Theft From Building	0	0.0	0	0.0
Theft From Coin Machine	0	0.0	0	0.0
Theft From Motor Vehicle	0	0.0	0	0.0
Theft of Motor Vehicle Parts	0	0.0	0	0.0
Theft - All Other Larceny	0	0.0	0	0.0
Motor Vehicle Theft	0	0.0	0	0.0
Counterfeiting/Forgery	0	0.0	0	0.0
Fraud Offenses (Total)	0	0.0	0	0.0
Fraud - False Pretenses	0	0.0	0	0.0
Fraud - Credit Card/ATM	0	0.0	0	0.0
Fraud - Impersonation	0	0.0	0	0.0
Fraud - Welfare	0	0.0	0	0.0
Fraud - Wire	0	0.0	0	0.0
Embezzlement	0	0.0	0	0.0
Stolen Property Offenses	0	0.0	0	0.0
Destruction/Damage/Vandalism	0	0.0	0	0.0
Drug/Narcotic Violations (Total)	0	0.0	0	0.0
Drug/Narcotic Violations	0	0.0	0	0.0
Drug/Narcotic Equipment Violations	0	0.0	0	0.0

GROUP A OFFENSES	Offense	Rate per 1,000	Cleared	% Cleared
Sex Offenses (Nonforcible) (Total)	0	0.0	0	0.0
Incest	0	0.0	0	0.0
Statutory Rape	0	0.0	0	0.0
Pornography/Obscene Material	0	0.0	0	0.0
Gambling Offenses (Total)	0	0.0	0	0.0
Gambling - Betting/Wagering	0	0.0	0	0.0
Gambling - Operating/Promoting	0	0.0	0	0.0
Gambling - Equipment Violations	0	0.0	0 0	0.0
Gambling - Sports Tampering	0	0.0	0	0.0
Prostitution Offenses (Total)		0.0	-	0.0
Prostitution	0	0.0	0	0.0
Prostitution Assisting/Promoting Purchasing Prostitution	0	0.0 0.0	0 0	0.0 0.0
Human Trafficking Offenses (Total)	0	0.0	0	0.0
Commercial Sex Acts	0	0.0	0	0.0
Involuntary Servitude	0	0.0	0	0.0
Bribery	Ő	0.0	0	0.0
Weapon Law Violations	ő	0.0	0	0.0
GROUP B OFFENSES	Offe	nses	Rate pe	er 1 000
	0110	1000	rtato pe	,,,,,,,,,,,,,,,,,,,,,,,,,,,,,,,,,,,,,,,
Bad Checks		0		0.0
Curfew/Vagrancy		0		0.0
Disorderly Conduct		0		0.0
DUI		0		0.0
Drunkenness		0		0.0
Family-Non Violent		0		0.0
Liquor Law Violations Peeping Tom		0 0		0.0 0.0
Trespass		0		0.0
All Other Offenses		0		0.0
2014 Fall Term Campus Population	1	-		
Undergraduate Enrollment				91
Graduate Enrollment				0
Staff Personnel				9
				-
Faculty Personnel				24
Security Personnel				0
Total Campus Population				124

Daymar Institute Clarksville - 2014

GROUP A OFFENSES	Offense	Rate per 1,000	Cleared	% Cleared
Homicide Offenses (Total)	0	0.0	0	0.0
Murder	0	0.0	0	0.0
Negligent Manslaughter	0	0.0	0	0.0
Kidnapping/Abduction	0	0.0	0	0.0
Sex Offenses (Forcible) (Total)	0	0.0	0	0.0
Forcible Rape	0	0.0	0	0.0
Forcible Sodomy	0	0.0	0	0.0
Sexual Assault W/Object	0	0.0	0	0.0
Forcible Fondling	0	0.0	0	0.0
Robbery	0	0.0	0	0.0
Assault Offenses (Total)	0	0.0	0	0.0
Aggravated Assault	0	0.0	0	0.0
Simple Assault	0	0.0	0	0.0
Intimidation	0	0.0	0	0.0
Stalking	0	0.0	0	0.0
Arson	0	0.0	0	0.0
Extortion/Blackmail	0	0.0	0	0.0
Burglary	0	0.0	0	0.0
Larceny/Theft Offenses (Total)	0	0.0	0	0.0
Theft - Pocket-picking	0	0.0	0	0.0
Theft - Purse Snatching	0	0.0	0	0.0
Theft - Shoplifting	0	0.0	0	0.0
Theft From Building	0	0.0	0	0.0
Theft From Coin Machine	0	0.0	0	0.0
Theft From Motor Vehicle	0	0.0	0	0.0
Theft of Motor Vehicle Parts	0	0.0	0	0.0
Theft - All Other Larceny	0	0.0	0	0.0
Motor Vehicle Theft	0	0.0	0	0.0
Counterfeiting/Forgery	0	0.0	0	0.0
Fraud Offenses (Total)	0	0.0	0	0.0
Fraud - False Pretenses	0	0.0	0	0.0
Fraud - Credit Card/ATM	0	0.0	0	0.0
Fraud - Impersonation	0	0.0	0	0.0
Fraud - Welfare	0	0.0	0	0.0
Fraud - Wire	0	0.0	0	0.0
Embezzlement	0	0.0	0	0.0
Stolen Property Offenses	0	0.0	0	0.0
Destruction/Damage/Vandalism	0	0.0	0	0.0
Drug/Narcotic Violations (Total)	0	0.0	0	0.0
Drug/Narcotic Violations	0	0.0	0	0.0
Drug/Narcotic Equipment Violations	0	0.0	0	0.0

GROUP A OFFENSES	Offense	Rate per 1,000	Cleared	% Cleared
Sex Offenses (Nonforcible) (Total)	0	0.0	0	0.0
Incest	0	0.0	0	0.0
Statutory Rape	0	0.0	0	0.0
Pornography/Obscene Material	0	0.0	0	0.0
Gambling Offenses (Total)	0	0.0	0	0.0
Gambling - Betting/Wagering	0	0.0	0	0.0
Gambling - Operating/Promoting	0	0.0	0	0.0
Gambling - Equipment Violations	0	0.0	0	0.0
Gambling - Sports Tampering	0	0.0	0	0.0
Prostitution Offenses (Total)	0	0.0	0	0.0
Prostitution	0	0.0	0	0.0
Prostitution Assisting/Promoting	0	0.0	0	0.0
Purchasing Prostitution	0	0.0	0	0.0
Human Trafficking Offenses (Total)	0	0.0	0	0.0
Commercial Sex Acts	0	0.0	0	0.0
Involuntary Servitude	0	0.0		0.0
Bribery	0	0.0	0	0.0
Weapon Law Violations	0	0.0	0	0.0
GROUP B OFFENSES	Offer	nses	Rate pe	r 1,000
Bad Checks		0		0.0
Curfew/Vagrancy		0		0.0
Disorderly Conduct		0		0.0
DUI		0		0.0
Drunkenness		0		0.0
Family-Non Violent		0		0.0
Liquor Law Violations		0		0.0
Peeping Tom		0		0.0
Trespass		0		0.0
All Other Offenses		0		0.0
2014 Fall Term Campus Population				
2014 Fall Term Campus Population Undergraduate Enrollment				480
				480 0
Undergraduate Enrollment				
Undergraduate Enrollment Graduate Enrollment				0
Undergraduate Enrollment Graduate Enrollment Staff Personnel				0 24

Daymar Institute Murfreesboro - 2014

GROUP A OFFENSES	Offense	Rate per 1,000	Cleared	% Cleared
Homicide Offenses (Total)	0	0.0	0	0.0
Murder	0	0.0	0	0.0
Negligent Manslaughter	0	0.0	0	0.0
Kidnapping/Abduction	0	0.0	0	0.0
Sex Offenses (Forcible) (Total)	0	0.0	0	0.0
Forcible Rape	0	0.0	0	0.0
Forcible Sodomy	0	0.0	0	0.0
Sexual Assault W/Object	0	0.0	0	0.0
Forcible Fondling	0	0.0	0	0.0
Robbery	0	0.0	0	0.0
Assault Offenses (Total)	0	0.0	0	0.0
Aggravated Assault	0	0.0	0	0.0
Simple Assault	0	0.0	0	0.0
Intimidation	0	0.0	0	0.0
Stalking	0	0.0	0	0.0
Arson	0	0.0	0	0.0
Extortion/Blackmail	0	0.0	0	0.0
Burglary	0	0.0	0	0.0
Larceny/Theft Offenses (Total)	0	0.0	0	0.0
Theft - Pocket-picking	0	0.0	0	0.0
Theft - Purse Snatching	0	0.0	0	0.0
Theft - Shoplifting	0	0.0	0	0.0
Theft From Building	0	0.0	0	0.0
Theft From Coin Machine	0	0.0	0	0.0
Theft From Motor Vehicle	0	0.0	0	0.0
Theft of Motor Vehicle Parts	0	0.0	0	0.0
Theft - All Other Larceny	0	0.0	0	0.0
Motor Vehicle Theft	0	0.0	0	0.0
Counterfeiting/Forgery	0	0.0	0	0.0
Fraud Offenses (Total)	0	0.0	0	0.0
Fraud - False Pretenses	0	0.0	0	0.0
Fraud - Credit Card/ATM	0	0.0	0	0.0
Fraud - Impersonation	0	0.0	0	0.0
Fraud - Welfare	0	0.0	0	0.0
Fraud - Wire	0	0.0	0	0.0
Embezzlement	0	0.0	0	0.0
Stolen Property Offenses	0	0.0	0	0.0
Destruction/Damage/Vandalism	0	0.0	0	0.0
Drug/Narcotic Violations (Total)	0	0.0	0	0.0
Drug/Narcotic Violations	0	0.0	0	0.0
Drug/Narcotic Equipment Violations	0	0.0	0	0.0

GROUP A OFFENSES	Offense	Rate per 1,000	Cleared	% Cleared		
Sex Offenses (Nonforcible) (Total)	0	0.0	0	0.0		
Incest	0	0.0	0	0.0		
Statutory Rape	0	0.0	0	0.0		
Pornography/Obscene Material	0	0.0	0	0.0		
Gambling Offenses (Total)	0	0.0	0	0.0		
Gambling - Betting/Wagering	0	0.0	0	0.0		
Gambling - Operating/Promoting	0	0.0	0	0.0		
Gambling - Equipment Violations	0	0.0	0	0.0		
Gambling - Sports Tampering	0	0.0	0	0.0		
Prostitution Offenses (Total)	0	0.0	0	0.0		
Prostitution	0	0.0	0	0.0		
Prostitution Assisting/Promoting	0	0.0	0	0.0		
Purchasing Prostitution	0	0.0	0	0.0		
Human Trafficking Offenses (Total)	0	0.0	0	0.0		
Commercial Sex Acts	0	0.0	0	0.0		
Involuntary Servitude	0	0.0	0	0.0		
Bribery	0	0.0	0	0.0		
Weapon Law Violations	0	0.0	0	0.0		
GROUP B OFFENSES	Offe	nses	Rate pe	r 1,000		
Bad Checks		0		0.0		
Curfew/Vagrancy		0		0.0		
Disorderly Conduct		0		0.0		
DUI		0		0.0		
Drunkenness		0		0.0		
Family-Non Violent		0		0.0		
Liquor Law Violations		0		0.0		
Peeping Tom		0		0.0		
Trespass		0		0.0		
All Other Offenses		0 0				
All Other Offenses 2014 Fall Term Campus Population				0.0 0.0 128		
All Other Offenses 2014 Fall Term Campus Population Undergraduate Enrollment				0.0		
All Other Offenses 2014 Fall Term Campus Population Undergraduate Enrollment Graduate Enrollment				0.0 128 0		
All Other Offenses 2014 Fall Term Campus Population Undergraduate Enrollment Graduate Enrollment Staff Personnel				0.0 128 0 13		
All Other Offenses 2014 Fall Term Campus Population Undergraduate Enrollment Graduate Enrollment				0.0 128 0		

Dyersburg State Community College - 2014

GROUP A OFFENSES	Offense	Rate per 1,000	Cleared	% Cleared
Homicide Offenses (Total)	0	0.0	0	0.0
Murder	0	0.0	0	0.0
Negligent Manslaughter	0	0.0	0	0.0
Kidnapping/Abduction	0	0.0	0	0.0
Sex Offenses (Forcible) (Total)	0	0.0	0	0.0
Forcible Rape	0	0.0	0	0.0
Forcible Sodomy	0	0.0	0	0.0
Sexual Assault W/Object	0	0.0	0	0.0
Forcible Fondling	0	0.0	0	0.0
Robbery	0	0.0	0	0.0
Assault Offenses (Total)	1	0.4	0	0.0
Aggravated Assault	0	0.0	0	0.0
Simple Assault	0	0.0	0	0.0
Intimidation	0	0.0	0	0.0
Stalking	1	0.4	0	0.0
Arson	0	0.0	0	0.0
Extortion/Blackmail	0	0.0	0	0.0
Burglary	0	0.0	0	0.0
Larceny/Theft Offenses (Total)	3	1.1	0	0.0
Theft - Pocket-picking	0	0.0	0	0.0
Theft - Purse Snatching	0	0.0	0	0.0
Theft - Shoplifting	0	0.0	0	0.0
Theft From Building	2	0.7	0	0.0
Theft From Coin Machine	0	0.0	0	0.0
Theft From Motor Vehicle	1	0.4	0	0.0
Theft of Motor Vehicle Parts	0	0.0	0	0.0
Theft - All Other Larceny	0	0.0	0	0.0
Motor Vehicle Theft	0	0.0	0	0.0
Counterfeiting/Forgery	0	0.0	0	0.0
Fraud Offenses (Total)	0	0.0	0	0.0
Fraud - False Pretenses	0	0.0	0	0.0
Fraud - Credit Card/ATM	0	0.0	0	0.0
Fraud - Impersonation	0	0.0	0	0.0
Fraud - Welfare	0	0.0	0	0.0
Fraud - Wire	0	0.0	0	0.0
Embezzlement	1	0.4	1	100.0
Stolen Property Offenses	0	0.0	0	0.0
Destruction/Damage/Vandalism	0	0.0	0	0.0
Drug/Narcotic Violations (Total)	0	0.0	0	0.0
Drug/Narcotic Violations	0	0.0	0	0.0
Drug/Narcotic Equipment Violations	0	0.0	0	0.0

GROUP A OFFENSES	Offense	Rate per 1,000	Cleared	% Cleared
Sex Offenses (Nonforcible) (Total)	0	0.0	0	0.0
Incest	0	0.0	0	0.0
Statutory Rape	0	0.0	0	0.0
Pornography/Obscene Material	0	0.0	0	0.0
Gambling Offenses (Total)	0	0.0	0	
Gambling - Betting/Wagering	0	0.0	0	0.0
Gambling - Operating/Promoting	0	0.0	0	0.0
Gambling - Equipment Violations	0	0.0	0	0.0
Gambling - Sports Tampering	0	0.0	0	0.0
Prostitution Offenses (Total)	0	0.0	0	0.0
Prostitution	0	0.0	0	0.0
Prostitution Assisting/Promoting	0	0.0	0	0.0
Purchasing Prostitution	0	0.0	0	0.0
Human Trafficking Offenses (Total)	0	0.0	0	0.0
Commercial Sex Acts	0	0.0	0	0.0
Involuntary Servitude	0	0.0	0	
Bribery	0	0.0	0	0.0
Weapon Law Violations	0	0.0	0	0.0
GROUP B OFFENSES	Offer	nses	Rate pe	er 1,000
Bad Checks		0		0.0
Curfew/Vagrancy		0		0.0
Disorderly Conduct		0		0.0
DUI		0		0.0
Drunkenness		0		0.0
Family-Non Violent		0		0.0
Liquor Law Violations		0		0.0
•				
Peeping Tom		0		0.0
Peeping Tom Trespass		0 0		0.0
Peeping Tom Trespass All Other Offenses		0		0.0
Peeping Tom Trespass All Other Offenses 2014 Fall Term Campus Population		0 0		0.0 0.0
Peeping Tom Trespass All Other Offenses 2014 Fall Term Campus Population Undergraduate Enrollment		0 0		0.0 0.0 2,447
Peeping Tom Trespass All Other Offenses 2014 Fall Term Campus Population		0 0		0.0 0.0
Peeping Tom Trespass All Other Offenses 2014 Fall Term Campus Population Undergraduate Enrollment		0 0		0.0 0.0 2,447
Peeping Tom Trespass All Other Offenses 2014 Fall Term Campus Population Undergraduate Enrollment Graduate Enrollment		0 0		0.0 0.0 2,447 0
Peeping Tom Trespass All Other Offenses 2014 Fall Term Campus Population Undergraduate Enrollment Graduate Enrollment Staff Personnel		0 0		0.0 0.0 2,447 0 160



East Tennessee State University - 2014

GROUP A OFFENSES	Offense	Rate per 1,000	Cleared	% Cleared
Homicide Offenses (Total)	0	0.0	0	0.0
Murder	0	0.0	0	0.0
Negligent Manslaughter	0	0.0	0	0.0
Kidnapping/Abduction	2	0.1	2	100.0
Sex Offenses (Forcible) (Total)	4	0.3	3	75.0
Forcible Rape	4	0.3	3	75.0
Forcible Sodomy	0	0.0	0	0.0
Sexual Assault W/Object	0	0.0	0	0.0
Forcible Fondling	0	0.0	0	0.0
Robbery	2	0.1	1	50.0
Assault Offenses (Total)	35	2.2	23	65.7
Aggravated Assault	3	0.2	3	100.0
Simple Assault	23	1.5	17	73.9
Intimidation	9	0.6	3	33.3
Stalking	0	0.0	0	0.0
Arson	0	0.0	0	0.0
Extortion/Blackmail	0	0.0	0	0.0
Burglary	3	0.2	0	0.0
Larceny/Theft Offenses (Total)	77	4.9	8	10.4
Theft - Pocket-picking	0	0.0	0	0.0
Theft - Purse Snatching	0	0.0	0	0.0
Theft - Shoplifting	0	0.0	0	0.0
Theft From Building	45	2.9	5	11.1
Theft From Coin Machine	0	0.0	0	0.0
Theft From Motor Vehicle	8	0.5	1	12.5
Theft of Motor Vehicle Parts	4	0.3	0	0.0
Theft - All Other Larceny	20	1.3	2	10.0
Motor Vehicle Theft	0	0.0	0	0.0
Counterfeiting/Forgery	1	0.1	0	0.0
Fraud Offenses (Total)	5	0.3	5	100.0
Fraud - False Pretenses	3	0.2	3	100.0
Fraud - Credit Card/ATM	0	0.0	0	0.0
Fraud - Impersonation	2	0.1	2	100.0
Fraud - Welfare	0	0.0	0	0.0
Fraud - Wire	0	0.0	0	0.0
Embezzlement	0	0.0	0	0.0
Stolen Property Offenses	0	0.0	0	0.0
Destruction/Damage/Vandalism	38	2.4	3	7.9
Drug/Narcotic Violations (Total)	54	3.4	42	77.8
Drug/Narcotic Violations	29	1.8	23	79.3
Drug/Narcotic Equipment Violations	25	1.6	19	76.0

GROUP A OFFENSES	Offense	Rate per 1,000	Cleared	% Cleared
Sex Offenses (Nonforcible) (Total)	0	0.0	0	0.0
Incest	0	0.0	0	0.0
Statutory Rape	0	0.0	0	0.0
Pornography/Obscene Material	0 0.0 0			0.0
Gambling Offenses (Total)	0	0.0	0	0.0
Gambling - Betting/Wagering	0	0.0	0	0.0
Gambling - Operating/Promoting	0	0.0	0	0.0
Gambling - Equipment Violations	0	0.0	0	0.0
Gambling - Sports Tampering	0 0.0 0			0.0
Prostitution Offenses (Total)	0	0.0	0	0.0
Prostitution	0	0.0	0	0.0
Prostitution Assisting/Promoting	0	0.0	0	0.0
Purchasing Prostitution	0	0.0	0	0.0
Human Trafficking Offenses (Total)	0	0.0	0	0.0
Commercial Sex Acts	0	0.0	0	0.0
Involuntary Servitude	0	0.0	0	0.0
Bribery	0	0.0	0	0.0
Weapon Law Violations	3	0.2	2	66.7
GROUP B OFFENSES	Offe	nses	Rate pe	er 1,000
Bad Checks		2		0.1
Curfew/Vagrancy		0		0.0
Disorderly Conduct		0		0.0
DUI		3		0.2
Drunkenness		6		0.4
Family-Non Violent		0		0.0
Liquor Law Violations		26		1.6
Peeping Tom		0		0.0
Trespass		1		0.1
All Other Offenses		1		0.1
2014 Fall Term Campus Population				
Undergraduate Enrollment				10,891
Graduate Enrollment				2,523
Staff Personnel				1,413
Faculty Personnel				902
				35
,				
Faculty Personnel Security Personnel Total Campus Population				



Emmanuel Christian Seminary - 2014

GROUP A OFFENSES	Offense	Rate per 1,000	Cleared	% Cleared
Homicide Offenses (Total)	0	0.0	0	0.0
Murder	0	0.0	0	0.0
Negligent Manslaughter	0	0.0	0	0.0
Kidnapping/Abduction	0	0.0	0	0.0
Sex Offenses (Forcible) (Total)	0	0.0	0	0.0
Forcible Rape	0	0.0	0	0.0
Forcible Sodomy	0	0.0	0	0.0
Sexual Assault W/Object	0	0.0	0	0.0
Forcible Fondling	0	0.0	0	0.0
Robbery	0	0.0	0	0.0
Assault Offenses (Total)	0	0.0	0	0.0
Aggravated Assault	0	0.0	0	0.0
Simple Assault	0	0.0	0	0.0
Intimidation	0	0.0	0	0.0
Stalking	0	0.0	0	0.0
Arson	0	0.0	0	0.0
Extortion/Blackmail	0	0.0	0	0.0
Burglary	0	0.0	0	0.0
Larceny/Theft Offenses (Total)	0	0.0	0	0.0
Theft - Pocket-picking	0	0.0	0	0.0
Theft - Purse Snatching	0	0.0	0	0.0
Theft - Shoplifting	0	0.0	0	0.0
Theft From Building	0	0.0	0	0.0
Theft From Coin Machine	0	0.0	0	0.0
Theft From Motor Vehicle	0	0.0	0	0.0
Theft of Motor Vehicle Parts	0	0.0	0	0.0
Theft - All Other Larceny	0	0.0	0	0.0
Motor Vehicle Theft	0	0.0	0	0.0
Counterfeiting/Forgery	0	0.0	0	0.0
Fraud Offenses (Total)	0	0.0	0	0.0
Fraud - False Pretenses	0	0.0	0	0.0
Fraud - Credit Card/ATM	0	0.0	0	0.0
Fraud - Impersonation	0	0.0	0	0.0
Fraud - Welfare	0	0.0	0	0.0
Fraud - Wire	0	0.0	0	0.0
Embezzlement	0	0.0	0	0.0
Stolen Property Offenses	0	0.0	0	0.0
Destruction/Damage/Vandalism	0	0.0	0	0.0
Drug/Narcotic Violations (Total)	0	0.0	0	0.0
Drug/Narcotic Violations	0	0.0	0	0.0
Drug/Narcotic Equipment Violations	0	0.0	0	0.0

GROUP A OFFENSES	Offense	Rate per 1,000	Cleared	% Cleared
Sex Offenses (Nonforcible) (Total)	0	0.0	0	0.0
Incest	0	0.0	0	0.0
Statutory Rape	0	0.0	0	0.0
Pornography/Obscene Material	0	0.0	0	0.0
Gambling Offenses (Total)	0	0.0	0	0.0
Gambling - Betting/Wagering	0	0.0	0	0.0
Gambling - Operating/Promoting	0	0.0	0	0.0
Gambling - Equipment Violations	0	0.0	0	0.0
Gambling - Sports Tampering	0	0.0	0	0.0
Prostitution Offenses (Total)	0	0.0	0	0.0
Prostitution	0	0.0	0	0.0
Prostitution Assisting/Promoting	0	0.0	0	0.0
Purchasing Prostitution	0	0.0	0 0	0.0
Human Trafficking Offenses (Total)		0.0	_	0.0
Commercial Sex Acts	0	0.0	0	0.0
Involuntary Servitude	0	0.0	0	0.0
Bribery	0	0.0	0	0.0
Weapon Law Violations	0	0.0	0	0.0
GROUP B OFFENSES	Offer	nses	Rate pe	er 1,000
Bad Checks		0		0.0
Curfew/Vagrancy		0		0.0
Disorderly Conduct		0		0.0
DUI		0		0.0
Drunkenness		0		0.0
Family-Non Violent		0		0.0
Liquor Law Violations		0 0		0.0
Peeping Tom				0.0
				0.0
Trespass		0		0.0
Trespass All Other Offenses				
Trespass All Other Offenses 2014 Fall Term Campus Population		0		0.0 0.0
Trespass All Other Offenses 2014 Fall Term Campus Population Undergraduate Enrollment		0		0.0
Trespass All Other Offenses 2014 Fall Term Campus Population Undergraduate Enrollment Graduate Enrollment		0		0.0 0 107
Trespass All Other Offenses 2014 Fall Term Campus Population Undergraduate Enrollment Graduate Enrollment Staff Personnel		0		0.0 0 107 35
Trespass All Other Offenses 2014 Fall Term Campus Population Undergraduate Enrollment Graduate Enrollment		0		0.0 0 107

Fisk University - 2014

GROUP A OFFENSES	Offense	Rate per 1,000	Cleared	% Cleared
Homicide Offenses (Total)	0	0.0	0	0.0
Murder	0	0.0	0	0.0
Negligent Manslaughter	0	0.0	0	0.0
Kidnapping/Abduction	1	1.0	1	100.0
Sex Offenses (Forcible) (Total)	2	2.0	1	50.0
Forcible Rape	1	1.0	0	0.0
Forcible Sodomy	0	0.0	0	0.0
Sexual Assault W/Object	0	0.0	0	0.0
Forcible Fondling	1	1.0	1	100.0
Robbery	0	0.0	0	0.0
Assault Offenses (Total)	8	8.1	8	100.0
Aggravated Assault	2	2.0	2	100.0
Simple Assault	6	6.1	6	100.0
Intimidation	0	0.0	0	0.0
Stalking	0	0.0	0	0.0
Arson	0	0.0	0	0.0
Extortion/Blackmail	0	0.0	0	0.0
Burglary	5	5.1	1	20.0
Larceny/Theft Offenses (Total)	14	14.2	1	7.1
Theft - Pocket-picking	0	0.0	0	0.0
Theft - Purse Snatching	0	0.0	0	0.0
Theft - Shoplifting	0	0.0	0	0.0
Theft From Building	8	8.1	1	12.5
Theft From Coin Machine	0	0.0	0	0.0
Theft From Motor Vehicle	2	2.0	0	0.0
Theft of Motor Vehicle Parts	3	3.0	0	0.0
Theft - All Other Larceny	1	1.0	0	0.0
Motor Vehicle Theft	0	0.0	0	0.0
Counterfeiting/Forgery	0	0.0	0	0.0
Fraud Offenses (Total)	0	0.0	0	0.0
Fraud - False Pretenses	0	0.0	0	0.0
Fraud - Credit Card/ATM	0	0.0	0	0.0
Fraud - Impersonation	0	0.0	0	0.0
Fraud - Welfare	0	0.0	0	0.0
Fraud - Wire	0	0.0	0	0.0
Embezzlement	0	0.0	0	0.0
Stolen Property Offenses	0	0.0	0	0.0
Destruction/Damage/Vandalism	14	14.2	2	14.3
Drug/Narcotic Violations (Total)	3	3.0	3	100.0
Drug/Narcotic Violations	1	1.0	1	100.0
Drug/Narcotic Equipment Violations	2	2.0	2	100.0

GROUP A OFFENSES	Offense	Rate per 1,000	Cleared	% Cleared
Sex Offenses (Nonforcible) (Total)	0	0.0	0	0.0
Incest	0	0.0	0	0.0
Statutory Rape	0	0.0	0	0.0
Pornography/Obscene Material	0	0.0	0	0.0
Gambling Offenses (Total)	0	0.0	0	0.0
Gambling - Betting/Wagering	0	0.0	0	0.0
Gambling - Operating/Promoting	0	0.0	0	0.0
Gambling - Equipment Violations	0	0.0	0	0.0
Gambling - Sports Tampering	0	0.0	0	0.0
Prostitution Offenses (Total)	0	0.0	0	0.0
Prostitution	0	0.0	0	0.0
Prostitution Assisting/Promoting	0	0.0	0	0.0
Purchasing Prostitution	0	0.0	0 0	0.0
Human Trafficking Offenses (Total)	0	0.0		0.0
Commercial Sex Acts	0	0.0	0	0.0
Involuntary Servitude	0	0.0	0	0.0
Bribery	0	0.0	0	0.0
Weapon Law Violations	1	1.0	1	100.0
GROUP B OFFENSES	Offe	nses	Rate pe	er 1,000
Bad Checks		0		0.0
Curfew/Vagrancy		0		0.0
Disorderly Conduct		0		0.0
DUI		0		0.0
Drunkenness		0		0.0
Family-Non Violent		0		0.0
Liquor Law Violations		7		7.1
Peeping Tom		0		0.0
Trespass		0 1		0.0
All Other Offenses				1.0
2014 Fall Term Campus Population				
Undergraduate Enrollment				728
Graduate Enrollment				43
Staff Personnel				118
Faculty Personnel				85
Security Personnel				12
Total Campus Population				986

Freed-Hardeman University - 2014

GROUP A OFFENSES	Offense	Rate per 1,000	Cleared	% Cleared
Homicide Offenses (Total)	0	0.0	0	0.0
Murder	0	0.0	0	0.0
Negligent Manslaughter	0	0.0	0	0.0
Kidnapping/Abduction	0	0.0	0	0.0
Sex Offenses (Forcible) (Total)	0	0.0	0	0.0
Forcible Rape	0	0.0	0	0.0
Forcible Sodomy	0	0.0	0	0.0
Sexual Assault W/Object	0	0.0	0	0.0
Forcible Fondling	0	0.0	0	0.0
Robbery	0	0.0	0	0.0
Assault Offenses (Total)	2	0.9	2	100.0
Aggravated Assault	0	0.0	0	0.0
Simple Assault	2	0.9	2	100.0
Intimidation	0	0.0	0	0.0
Stalking	0	0.0	0	0.0
Arson	0	0.0	0	0.0
Extortion/Blackmail	0	0.0	0	0.0
Burglary	2	0.9	1	50.0
Larceny/Theft Offenses (Total)	3	1.4	0	0.0
Theft - Pocket-picking	0	0.0	0	0.0
Theft - Purse Snatching	0	0.0	0	0.0
Theft - Shoplifting	0	0.0	0	0.0
Theft From Building	1	0.5	0	0.0
Theft From Coin Machine	0	0.0	0	0.0
Theft From Motor Vehicle	1	0.5	0	0.0
Theft of Motor Vehicle Parts	0	0.0	0	0.0
Theft - All Other Larceny	1	0.5	0	0.0
Motor Vehicle Theft	0	0.0	0	0.0
Counterfeiting/Forgery	0	0.0	0	0.0
Fraud Offenses (Total)	0	0.0	0	0.0
Fraud - False Pretenses	0	0.0	0	0.0
Fraud - Credit Card/ATM	0	0.0	0	0.0
Fraud - Impersonation	0	0.0	0	0.0
Fraud - Welfare	0	0.0	0	0.0
Fraud - Wire	0	0.0	0	0.0
Embezzlement	0	0.0	0	0.0
Stolen Property Offenses	0	0.0	0	0.0
Destruction/Damage/Vandalism	0	0.0	0	0.0
Drug/Narcotic Violations (Total)	3	1.4	3	100.0
Drug/Narcotic Violations	2	0.9	2	100.0
Drug/Narcotic Equipment Violations		0.5	- 1	100.0

GROUP A OFFENSES	Offense	Rate per 1,000	Cleared	% Cleared
Sex Offenses (Nonforcible) (Total)	0	0.0	0	0.0
Incest	0	0.0	0	0.0
Statutory Rape	0	0.0	0	0.0
Pornography/Obscene Material	0	0.0	0	0.0
Gambling Offenses (Total)	0	0.0	0	0.0
Gambling - Betting/Wagering	0	0.0	0	0.0
Gambling - Operating/Promoting	0	0.0	0	0.0
Gambling - Equipment Violations	0	0.0	0	0.0
Gambling - Sports Tampering	0	0.0	0	0.0
Prostitution Offenses (Total)	0	0.0	0	0.0
Prostitution	0	0.0	0	0.0
Prostitution Assisting/Promoting	0	0.0	0	0.0
Purchasing Prostitution	0 0	0.0	0	0.0
Human Trafficking Offenses (Total)		0.0	0	0.0
Commercial Sex Acts	0	0.0	0	0.0
Involuntary Servitude	0	0.0		0.0
Bribery	0	0.0	0	0.0
Weapon Law Violations	0	0.0	0	0.0
GROUP B OFFENSES	Offer	nses	Rate pe	er 1,000
Bad Checks		0		0.0
Curfew/Vagrancy		0		0.0
Disorderly Conduct		0		0.0
DUI		0		0.0
Drunkenness		0		0.0
Family-Non Violent		0		0.0
Liquor Law Violations		0		0.0
Peeping Tom		0		0.0
Trespass		0		0.0
•		0		0.0
All Other Offenses		0		
All Other Offenses 2014 Fall Term Campus Population		0		1 405
All Other Offenses 2014 Fall Term Campus Population Undergraduate Enrollment		0		1,405
All Other Offenses 2014 Fall Term Campus Population Undergraduate Enrollment Graduate Enrollment		0		441
All Other Offenses 2014 Fall Term Campus Population Undergraduate Enrollment		0		441 216
All Other Offenses 2014 Fall Term Campus Population Undergraduate Enrollment Graduate Enrollment		0		441
All Other Offenses 2014 Fall Term Campus Population Undergraduate Enrollment Graduate Enrollment Staff Personnel		0		441 216

Harding School of Theology - 2014

GROUP A OFFENSES	Offense	Rate per 1,000	Cleared	% Cleared
Homicide Offenses (Total)	0	0.0	0	0.0
Murder	0	0.0	0	0.0
Negligent Manslaughter	0	0.0	0	0.0
Kidnapping/Abduction	0	0.0	0	0.0
Sex Offenses (Forcible) (Total)	0	0.0	0	0.0
Forcible Rape	0	0.0	0	0.0
Forcible Sodomy	0	0.0	0	0.0
Sexual Assault W/Object	0	0.0	0	0.0
Forcible Fondling	0	0.0	0	0.0
Robbery	0	0.0	0	0.0
Assault Offenses (Total)	0	0.0	0	0.0
Aggravated Assault	0	0.0	0	0.0
Simple Assault	0	0.0	0	0.0
Intimidation	0	0.0	0	0.0
Stalking	0	0.0	0	0.0
Arson	0	0.0	0	0.0
Extortion/Blackmail	0	0.0	0	0.0
Burglary	0	0.0	0	0.0
Larceny/Theft Offenses (Total)	0	0.0	0	0.0
Theft - Pocket-picking	0	0.0	0	0.0
Theft - Purse Snatching	0	0.0	0	0.0
Theft - Shoplifting	0	0.0	0	0.0
Theft From Building	0	0.0	0	0.0
Theft From Coin Machine	0	0.0	0	0.0
Theft From Motor Vehicle	0	0.0	0	0.0
Theft of Motor Vehicle Parts	0	0.0	0	0.0
Theft - All Other Larceny	0	0.0	0	0.0
Motor Vehicle Theft	0	0.0	0	0.0
Counterfeiting/Forgery	0	0.0	0	0.0
Fraud Offenses (Total)	0	0.0	0	0.0
Fraud - False Pretenses	0	0.0	0	0.0
Fraud - Credit Card/ATM	0	0.0	0	0.0
Fraud - Impersonation	0	0.0	0	0.0
Fraud - Welfare	0	0.0	0	0.0
Fraud - Wire	0	0.0	0	0.0
Embezzlement	0	0.0	0	0.0
Stolen Property Offenses	0	0.0	0	0.0
Destruction/Damage/Vandalism	0	0.0	0	0.0
Drug/Narcotic Violations (Total)	0	0.0	0	0.0
Drug/Narcotic Violations	0	0.0	0	0.0
Drug/Narcotic Equipment Violations	0	0.0	0	0.0

GROUP A OFFENSES	Offense	Rate per 1,000	Cleared	% Cleared
Sex Offenses (Nonforcible) (Total)	0	0.0	0	0.0
Incest	0	0.0	0	0.0
Statutory Rape	0	0.0	0	0.0
Pornography/Obscene Material	0	0.0	0	0.0
Gambling Offenses (Total)	0	0.0	0	0.0
Gambling - Betting/Wagering	0	0.0	0	0.0
Gambling - Operating/Promoting	0	0.0	0	0.0
Gambling - Equipment Violations	0	0.0	0	0.0
Gambling - Sports Tampering	0	0.0	0	0.0
Prostitution Offenses (Total)	0	0.0	0	0.0
Prostitution	0	0.0	0	0.0
Prostitution Assisting/Promoting	0	0.0	0	0.0
Purchasing Prostitution	0	0.0	0	0.0
Human Trafficking Offenses (Total)	0	0.0	0	0.0
Commercial Sex Acts	0	0.0	0	0.0
Involuntary Servitude	0	0.0	0	0.0
Bribery	0	0.0	0	0.0
Weapon Law Violations	0	0.0	0	0.0
GROUP B OFFENSES	Offer	nses	Rate pe	er 1,000
Bad Checks		0		0.0
Curfew/Vagrancy		0		0.0
Disorderly Conduct		0		0.0
DUI		0		0.0
Drunkenness		0		0.0
Family-Non Violent		0		0.0
		0		0.0
Liquor Law Violations		-		
Peeping Tom		0		0.0
Peeping Tom Trespass		0		0.0
Peeping Tom Trespass All Other Offenses		0		0.0
Peeping Tom Trespass All Other Offenses 2014 Fall Term Campus Population		0		0.0
Peeping Tom Trespass All Other Offenses 2014 Fall Term Campus Population Undergraduate Enrollment		0		0.0 0.0
Peeping Tom Trespass All Other Offenses 2014 Fall Term Campus Population		0		0.0
Peeping Tom Trespass All Other Offenses 2014 Fall Term Campus Population Undergraduate Enrollment		0		0.0 0.0 0.0 0 0 108
Peeping Tom Trespass All Other Offenses 2014 Fall Term Campus Population Undergraduate Enrollment Graduate Enrollment		0		0.0 0.0
Peeping Tom Trespass All Other Offenses 2014 Fall Term Campus Population Undergraduate Enrollment Graduate Enrollment Staff Personnel		0		0.0 0.0 0.0 0 108 16

Hiwassee College - 2014

GROUP A OFFENSES	Offense	Rate per 1,000	Cleared	% Cleared
Homicide Offenses (Total)	0	0.0	0	0.0
Murder	0	0.0	0	0.0
Negligent Manslaughter	0	0.0	0	0.0
Kidnapping/Abduction	0	0.0	0	0.0
Sex Offenses (Forcible) (Total)	0	0.0	0	0.0
Forcible Rape	0	0.0	0	0.0
Forcible Sodomy	0	0.0	0	0.0
Sexual Assault W/Object	0	0.0	0	0.0
Forcible Fondling	0	0.0	0	0.0
Robbery	0	0.0	0	0.0
Assault Offenses (Total)	0	0.0	0	0.0
Aggravated Assault	0	0.0	0	0.0
Simple Assault	0	0.0	0	0.0
Intimidation	0	0.0	0	0.0
Stalking	0	0.0	0	0.0
Arson	0	0.0	0	0.0
Extortion/Blackmail	0	0.0	0	0.0
Burglary	0	0.0	0	0.0
Larceny/Theft Offenses (Total)	0	0.0	0	0.0
Theft - Pocket-picking	0	0.0	0	0.0
Theft - Purse Snatching	0	0.0	0	0.0
Theft - Shoplifting	0	0.0	0	0.0
Theft From Building	0	0.0	0	0.0
Theft From Coin Machine	0	0.0	0	0.0
Theft From Motor Vehicle	0	0.0	0	0.0
Theft of Motor Vehicle Parts	0	0.0	0	0.0
Theft - All Other Larceny	0	0.0	0	0.0
Motor Vehicle Theft	0	0.0	0	0.0
Counterfeiting/Forgery	0	0.0	0	0.0
Fraud Offenses (Total)	0	0.0	0	0.0
Fraud - False Pretenses	0	0.0	0	0.0
Fraud - Credit Card/ATM	0	0.0	0	0.0
Fraud - Impersonation	0	0.0	0	0.0
Fraud - Welfare	0	0.0	0	0.0
Fraud - Wire	0	0.0	0	0.0
Embezzlement	0	0.0	0	0.0
Stolen Property Offenses	0	0.0	0	0.0
Destruction/Damage/Vandalism	0	0.0	0	0.0
Drug/Narcotic Violations (Total)	0	0.0	0	0.0
Drug/Narcotic Violations	0	0.0	0	0.0
Drug/Narcotic Equipment Violations	0	0.0	0	0.0

GROUP A OFFENSES	Offense	Rate per 1,000	Cleared	% Cleared
Sex Offenses (Nonforcible) (Total)	0	0.0	0	0.0
Incest	0	0.0	0	0.0
Statutory Rape	0	0.0	0	0.0
Pornography/Obscene Material	0	0.0	0	0.0
Gambling Offenses (Total)	0	0.0	0	0.0
Gambling - Betting/Wagering	0	0.0	0	0.0
Gambling - Operating/Promoting	0	0.0	0	0.0
Gambling - Equipment Violations	0	0.0	0	0.0
Gambling - Sports Tampering	0	0.0	0	0.0
Prostitution Offenses (Total)	0	0.0	0	0.0
Prostitution	0	0.0	0	0.0
Prostitution Assisting/Promoting	0	0.0	0	0.0
Purchasing Prostitution	0	0.0	0 0	0.0
Human Trafficking Offenses (Total) Commercial Sex Acts		0.0		0.0
Involuntary Servitude	0	0.0	0 0	0.0
	0	0.0 0.0	0 0	0.0 0.0
Bribery Weapon Law Violations	0	0.0	0	0.0
•	-		-	
GROUP B OFFENSES	Offer	nses	Rate pe	er 1,000
Bad Checks		0		0.0
Curfew/Vagrancy		0		0.0
Disorderly Conduct		0		0.0
DUI		0		0.0
Drunkenness		0		0.0
Family-Non Violent		0		0.0
Liquor Law Violations		0		0.0
Peeping Tom		0		0.0
Trespass All Other Offenses		0 0		0.0 0.0
		0		0.0
2014 Fall Term Campus Population				
Undergraduate Enrollment				422
Graduate Enrollment				0
Staff Personnel				26
Faculty Personnel				15
Security Personnel				3
				466

International Academy of Design - 2014

GROUP A OFFENSES	Offense	Rate per 1,000	Cleared	% Cleared
Homicide Offenses (Total)	0	0.0	0	0.0
Murder	0	0.0	0	0.0
Negligent Manslaughter	0	0.0	0	0.0
Kidnapping/Abduction	0	0.0	0	0.0
Sex Offenses (Forcible) (Total)	0	0.0	0	0.0
Forcible Rape	0	0.0	0	0.0
Forcible Sodomy	0	0.0	0	0.0
Sexual Assault W/Object	0	0.0	0	0.0
Forcible Fondling	0	0.0	0	0.0
Robbery	0	0.0	0	0.0
Assault Offenses (Total)	0	0.0	0	0.0
Aggravated Assault	0	0.0	0	0.0
Simple Assault	0	0.0	0	0.0
Intimidation	0	0.0	0	0.0
Stalking	0	0.0	0	0.0
Arson	0	0.0	0	0.0
Extortion/Blackmail	0	0.0	0	0.0
Burglary	0	0.0	0	0.0
Larceny/Theft Offenses (Total)	0	0.0	0	0.0
Theft - Pocket-picking	0	0.0	0	0.0
Theft - Purse Snatching	0	0.0	0	0.0
Theft - Shoplifting	0	0.0	0	0.0
Theft From Building	0	0.0	0	0.0
Theft From Coin Machine	0	0.0	0	0.0
Theft From Motor Vehicle	0	0.0	0	0.0
Theft of Motor Vehicle Parts	0	0.0	0	0.0
Theft - All Other Larceny	0	0.0	0	0.0
Motor Vehicle Theft	0	0.0	0	0.0
Counterfeiting/Forgery	0	0.0	0	0.0
Fraud Offenses (Total)	0	0.0	0	0.0
Fraud - False Pretenses	0	0.0	0	0.0
Fraud - Credit Card/ATM	0	0.0	0	0.0
Fraud - Impersonation	0	0.0	0	0.0
Fraud - Welfare	0	0.0	0	0.0
Fraud - Wire	0	0.0	0	0.0
Embezzlement	0	0.0	0	0.0
Stolen Property Offenses	0	0.0	0	0.0
Destruction/Damage/Vandalism	0	0.0	0	0.0
Drug/Narcotic Violations (Total)	0	0.0	0	0.0
Drug/Narcotic Violations	0	0.0	0	0.0
Drug/Narcotic Equipment Violations	0	0.0	0	0.0

GROUP A OFFENSES	Offense	Rate per 1,000	Cleared	% Cleared
Sex Offenses (Nonforcible) (Total)	0	0.0	0	0.0
Incest	0	0.0	0	0.0
Statutory Rape	0	0.0	0	0.0
Pornography/Obscene Material	0	0.0	0	0.0
Gambling Offenses (Total)	0	0.0	0	0.0
Gambling - Betting/Wagering	0	0.0	0	0.0
Gambling - Operating/Promoting	0	0.0	0	0.0
Gambling - Equipment Violations	0	0.0	0	0.0
Gambling - Sports Tampering	0	0.0	0	0.0
Prostitution Offenses (Total)	0	0.0	0	0.0
Prostitution	0	0.0	0	0.0
Prostitution Assisting/Promoting	0	0.0	0	0.0
Purchasing Prostitution	0	0.0	0	0.0
Human Trafficking Offenses (Total)	0	0.0	0	0.0
Commercial Sex Acts	0	0.0	0	0.0
Involuntary Servitude	0	0.0	0	0.0
Bribery	0	0.0	0	0.0
Weapon Law Violations	0	0.0	0	0.0
GROUP B OFFENSES	Offer	nses	Rate per 1,000	
Bad Checks		0		0.0
Curfew/Vagrancy		0		0.0
Disorderly Conduct		0		0.0
DUI		0		0.0
Drunkenness		0		0.0
Family-Non Violent		0		0.0
Liquor Law Violations		0		0.0
Peeping Tom		0		0.0
Trespass		0		0.0
All Other Offenses 2014 Fall Term Campus Population	<u> </u>	0		0.0
Undergraduate Enrollment				37
0				-
Graduate Enrollment				0
Staff Personnel				4
Faculty Personnel				14
Security Personnel				1



Jackson State Community College - 2014

GROUP A OFFENSES	Offense	Rate per 1,000	Cleared	% Cleared
Homicide Offenses (Total)	0	0.0	0	0.0
Murder	0	0.0	0	0.0
Negligent Manslaughter	0	0.0	0	0.0
Kidnapping/Abduction	0	0.0	0	0.0
Sex Offenses (Forcible) (Total)	0	0.0	0	0.0
Forcible Rape	0	0.0	0	0.0
Forcible Sodomy	0	0.0	0	0.0
Sexual Assault W/Object	0	0.0	0	0.0
Forcible Fondling	0	0.0	0	0.0
Robbery	0	0.0	0	0.0
Assault Offenses (Total)	0	0.0	0	0.0
Aggravated Assault	0	0.0	0	0.0
Simple Assault	0	0.0	0	0.0
Intimidation	0	0.0	0	0.0
Stalking	0	0.0	0	0.0
Arson	0	0.0	0	0.0
Extortion/Blackmail	0	0.0	0	0.0
Burglary	0	0.0	0	0.0
Larceny/Theft Offenses (Total)	1	0.3	0	0.0
Theft - Pocket-picking	0	0.0	0	0.0
Theft - Purse Snatching	0	0.0	0	0.0
Theft - Shoplifting	0	0.0	0	0.0
Theft From Building	1	0.3	0	0.0
Theft From Coin Machine	0	0.0	0	0.0
Theft From Motor Vehicle	0	0.0	0	0.0
Theft of Motor Vehicle Parts	0	0.0	0	0.0
Theft - All Other Larceny	0	0.0	0	0.0
Motor Vehicle Theft	0	0.0	0	0.0
Counterfeiting/Forgery	1	0.3	1	100.0
Fraud Offenses (Total)	0	0.0	0	0.0
Fraud - False Pretenses	0	0.0	0	0.0
Fraud - Credit Card/ATM	0	0.0	0	0.0
Fraud - Impersonation	0	0.0	0	0.0
Fraud - Welfare	0	0.0	0	0.0
Fraud - Wire	0	0.0	0	0.0
Embezzlement	0	0.0	0	0.0
Stolen Property Offenses	0	0.0	0	0.0
Destruction/Damage/Vandalism	1	0.3	1	100.0
Drug/Narcotic Violations (Total)	0	0.0	0	0.0
Drug/Narcotic Violations	0	0.0	0	0.0
Drug/Narcotic Equipment Violations	0	0.0	0	0.0

GROUP A OFFENSES	Offense	Rate per 1,000	Cleared	% Cleared
Sex Offenses (Nonforcible) (Total)	0	0.0	0	0.0
Incest	0	0.0	0	0.0
Statutory Rape	0	0.0	0	0.0
Pornography/Obscene Material	0	0.0	0	0.0
Gambling Offenses (Total)	0	0.0	0	0.0
Gambling - Betting/Wagering	0	0.0	0	0.0
Gambling - Operating/Promoting	0	0.0	0	0.0
Gambling - Equipment Violations	0	0.0	0	0.0
Gambling - Sports Tampering	0	0.0	0	0.0
Prostitution Offenses (Total)	0	0.0	0	0.0
Prostitution	0	0.0	0	0.0
Prostitution Assisting/Promoting	0	0.0	0	0.0
Purchasing Prostitution	0	0.0	0	0.0
Human Trafficking Offenses (Total)	0	0.0	0	0.0
Commercial Sex Acts	0	0.0	0	0.0
Involuntary Servitude	0	0.0	0	0.0
Bribery	0	0.0	0	0.0
Weapon Law Violations	1	0.3	1	100.0
GROUP B OFFENSES	Offer	nses	Rate per 1,000	
Bad Checks		0		0.0
Curfew/Vagrancy		0		0.0
Disorderly Conduct		0		0.0
DUI		0		0.0
Drunkenness		0		0.0
Family-Non Violent		0		0.0
Liquor Law Violations		0		0.0
Peeping Tom		0		0.0
Trespass		0 0		0.0
All Other Offenses		0		0.0
	•	-		
2014 Fall Term Campus Population	•	-		2 781
2014 Fall Term Campus Population Undergraduate Enrollment	•	-		2,781
2014 Fall Term Campus Population Undergraduate Enrollment Graduate Enrollment				0
2014 Fall Term Campus Population Undergraduate Enrollment				
2014 Fall Term Campus Population Undergraduate Enrollment Graduate Enrollment				0
2014 Fall Term Campus Population Undergraduate Enrollment Graduate Enrollment Staff Personnel				0 158



John A. Gupton College - 2014

GROUP A OFFENSES	Offense	Rate per 1,000	Cleared	% Cleared
Homicide Offenses (Total)	0	0.0	0	0.0
Murder	0	0.0	0	0.0
Negligent Manslaughter	0	0.0	0	0.0
Kidnapping/Abduction	0	0.0	0	0.0
Sex Offenses (Forcible) (Total)	0	0.0	0	0.0
Forcible Rape	0	0.0	0	0.0
Forcible Sodomy	0	0.0	0	0.0
Sexual Assault W/Object	0	0.0	0	0.0
Forcible Fondling	0	0.0	0	0.0
Robbery	0	0.0	0	0.0
Assault Offenses (Total)	2	18.2	2	100.0
Aggravated Assault	0	0.0	0	0.0
Simple Assault	2	18.2	2	100.0
Intimidation	0	0.0	0	0.0
Stalking	0	0.0	0	0.0
Arson	0	0.0	0	0.0
Extortion/Blackmail	0	0.0	0	0.0
Burglary	0	0.0	0	0.0
Larceny/Theft Offenses (Total)	0	0.0	0	0.0
Theft - Pocket-picking	0	0.0	0	0.0
Theft - Purse Snatching	0	0.0	0	0.0
Theft - Shoplifting	0	0.0	0	0.0
Theft From Building	0	0.0	0	0.0
Theft From Coin Machine	0	0.0	0	0.0
Theft From Motor Vehicle	0	0.0	0	0.0
Theft of Motor Vehicle Parts	0	0.0	0	0.0
Theft - All Other Larceny	0	0.0	0	0.0
Motor Vehicle Theft	0	0.0	0	0.0
Counterfeiting/Forgery	0	0.0	0	0.0
Fraud Offenses (Total)	0	0.0	0	0.0
Fraud - False Pretenses	0	0.0	0	0.0
Fraud - Credit Card/ATM	0	0.0	0	0.0
Fraud - Impersonation	0	0.0	0	0.0
Fraud - Welfare	0	0.0	0	0.0
Fraud - Wire	0	0.0	0	0.0
Embezzlement	0	0.0	0	0.0
Stolen Property Offenses	0	0.0	0	0.0
Destruction/Damage/Vandalism	0	0.0	0	0.0
Drug/Narcotic Violations (Total)	0	0.0	0	0.0
Drug/Narcotic Violations	0	0.0	0	0.0
Drug/Narcotic Equipment Violations	0	0.0	0	0.0

GROUP A OFFENSES	Offense	Rate per 1,000	Cleared	% Cleared
Sex Offenses (Nonforcible) (Total)	0	0.0	0	0.0
Incest	0	0.0	0	0.0
Statutory Rape	0	0.0	0	0.0
Pornography/Obscene Material	0	0.0	0	0.0
Gambling Offenses (Total)	0	0.0	0	0.0
Gambling - Betting/Wagering	0	0.0	0	0.0
Gambling - Operating/Promoting	0	0.0	0	0.0
Gambling - Equipment Violations	0	0.0	0	0.0
Gambling - Sports Tampering	0	0.0	0	0.0
Prostitution Offenses (Total)	0	0.0	0	0.0
Prostitution	0	0.0	0	0.0
Prostitution Assisting/Promoting	0	0.0	0	0.0
Purchasing Prostitution	0	0.0	0	0.0
Human Trafficking Offenses (Total)	0	0.0	0	0.0
Commercial Sex Acts	0	0.0	0	0.0
Involuntary Servitude	0	0.0	0	0.0
Bribery	0	0.0	0	0.0
Weapon Law Violations	0	0.0	0	0.0
GROUP B OFFENSES	Offe	nses	Rate pe	er 1,000
Bad Checks		0		0.0
Curfew/Vagrancy		0		0.0
Disorderly Conduct		0		0.0
DUI		0		0.0
Drunkenness		0		0.0
Family-Non Violent		0		0.0
Liquor Law Violations		0		0.0
Peeping Tom		0		0.0
Trespass		0		0.0
All Other Offenses		0		0.0
2014 Fall Term Campus Population				
Undergraduate Enrollment				91
Graduate Enrollment				0
Staff Personnel				3
Faculty Personnel				15
				13
Security Personnel				•
Total Campus Population				110

Johnson University - 2014

GROUP A OFFENSES	Offense	Rate per 1,000	Cleared	% Cleared
Homicide Offenses (Total)	0	0.0	0	0.0
Murder	0	0.0	0	0.0
Negligent Manslaughter	0	0.0	0	0.0
Kidnapping/Abduction	0	0.0	0	0.0
Sex Offenses (Forcible) (Total)	0	0.0	0	0.0
Forcible Rape	0	0.0	0	0.0
Forcible Sodomy	0	0.0	0	0.0
Sexual Assault W/Object	0	0.0	0	0.0
Forcible Fondling	0	0.0	0	0.0
Robbery	0	0.0	0	0.0
Assault Offenses (Total)	0	0.0	0	0.0
Aggravated Assault	0	0.0	0	0.0
Simple Assault	0	0.0	0	0.0
Intimidation	0	0.0	0	0.0
Stalking	0	0.0	0	0.0
Arson	0	0.0	0	0.0
Extortion/Blackmail	0	0.0	0	0.0
Burglary	0	0.0	0	0.0
Larceny/Theft Offenses (Total)	4	3.2	0	0.0
Theft - Pocket-picking	0	0.0	0	0.0
Theft - Purse Snatching	0	0.0	0	0.0
Theft - Shoplifting	0	0.0	0	0.0
Theft From Building	2	1.6	0	0.0
Theft From Coin Machine	0	0.0	0	0.0
Theft From Motor Vehicle	1	0.8	0	0.0
Theft of Motor Vehicle Parts	0	0.0	0	0.0
Theft - All Other Larceny	1	0.8	0	0.0
Motor Vehicle Theft	0	0.0	0	0.0
Counterfeiting/Forgery	0	0.0	0	0.0
Fraud Offenses (Total)	0	0.0	0	0.0
Fraud - False Pretenses	0	0.0	0	0.0
Fraud - Credit Card/ATM	0	0.0	0	0.0
Fraud - Impersonation	0	0.0	0	0.0
Fraud - Welfare	0	0.0	0	0.0
Fraud - Wire	0	0.0	0	0.0
Embezzlement	0	0.0	0	0.0
Stolen Property Offenses	0	0.0	0	0.0
Destruction/Damage/Vandalism	0	0.0	0	0.0
Drug/Narcotic Violations (Total)	0	0.0	0	0.0
Drug/Narcotic Violations	0	0.0	0	0.0
Drug/Narcotic Equipment Violations	0	0.0	0	0.0

GROUP A OFFENSES	Offense	Rate per 1,000	Cleared	% Cleared
Sex Offenses (Nonforcible) (Total)	0	0.0	0	0.0
Incest	0	0.0	0	0.0
Statutory Rape	0	0.0	0	0.0
Pornography/Obscene Material	0	0.0	0	0.0
Gambling Offenses (Total)	0	0.0	0	0.0
Gambling - Betting/Wagering	0	0.0	0	0.0
Gambling - Operating/Promoting	0	0.0	0	0.0
Gambling - Equipment Violations	0	0.0	0	0.0
Gambling - Sports Tampering	0	0.0	0	0.0
Prostitution Offenses (Total)	0	0.0	0	0.0
Prostitution	0	0.0	0	0.0
Prostitution Assisting/Promoting	0	0.0	0	0.0
Purchasing Prostitution	0	0.0	0	0.0
Human Trafficking Offenses (Total)	0	0.0	0	0.0
Commercial Sex Acts	0	0.0	0	0.0
Involuntary Servitude	0	0.0	0	0.0
Bribery	0	0.0	0	0.0
Weapon Law Violations	0	0.0	0	0.0
GROUP B OFFENSES	Offer	nses	Rate pe	r 1,000
Bad Checks		0		0.0
Curfew/Vagrancy		0		0.0
Disorderly Conduct		0		0.0
DUI		0		0.0
Drunkenness		0		0.0
Family-Non Violent	0			0.0
Liquor Law Violations		0		0.0
Peeping Tom		0 0		0.0 0.0
Peeping Tom Trespass		0 0 0		0.0 0.0 0.0
Peeping Tom Trespass All Other Offenses		0 0		0.0 0.0
Peeping Tom Trespass All Other Offenses 2014 Fall Term Campus Population		0 0 0		0.0 0.0 0.0 0.0
Peeping Tom Trespass All Other Offenses 2014 Fall Term Campus Population Undergraduate Enrollment		0 0 0		0.0 0.0 0.0 0.0 859
Peeping Tom Trespass All Other Offenses 2014 Fall Term Campus Population		0 0 0		0.0 0.0 0.0 0.0
Peeping Tom Trespass All Other Offenses 2014 Fall Term Campus Population Undergraduate Enrollment		0 0 0		0.0 0.0 0.0 0.0 859
Peeping Tom Trespass All Other Offenses 2014 Fall Term Campus Population Undergraduate Enrollment Graduate Enrollment		0 0 0		0.0 0.0 0.0 0.0 859 168
Peeping Tom Trespass All Other Offenses 2014 Fall Term Campus Population Undergraduate Enrollment Graduate Enrollment Staff Personnel		0 0 0		0.0 0.0 0.0 0.0 859 168 120

Kaplan College - 2014

GROUP A OFFENSES	Offense	Rate per 1,000	Cleared	% Cleared
Homicide Offenses (Total)	0	0.0	0	0.0
Murder	0	0.0	0	0.0
Negligent Manslaughter	0	0.0	0	0.0
Kidnapping/Abduction	0	0.0	0	0.0
Sex Offenses (Forcible) (Total)	0	0.0	0	0.0
Forcible Rape	0	0.0	0	0.0
Forcible Sodomy	0	0.0	0	0.0
Sexual Assault W/Object	0	0.0	0	0.0
Forcible Fondling	0	0.0	0	0.0
Robbery	0	0.0	0	0.0
Assault Offenses (Total)	0	0.0	0	0.0
Aggravated Assault	0	0.0	0	0.0
Simple Assault	0	0.0	0	0.0
Intimidation	0	0.0	0	0.0
Stalking	0	0.0	0	0.0
Arson	0	0.0	0	0.0
Extortion/Blackmail	0	0.0	0	0.0
Burglary	0	0.0	0	0.0
Larceny/Theft Offenses (Total)	0	0.0	0	0.0
Theft - Pocket-picking	0	0.0	0	0.0
Theft - Purse Snatching	0	0.0	0	0.0
Theft - Shoplifting	0	0.0	0	0.0
Theft From Building	0	0.0	0	0.0
Theft From Coin Machine	0	0.0	0	0.0
Theft From Motor Vehicle	0	0.0	0	0.0
Theft of Motor Vehicle Parts	0	0.0	0	0.0
Theft - All Other Larceny	0	0.0	0	0.0
Motor Vehicle Theft	0	0.0	0	0.0
Counterfeiting/Forgery	0	0.0	0	0.0
Fraud Offenses (Total)	0	0.0	0	0.0
Fraud - False Pretenses	0	0.0	0	0.0
Fraud - Credit Card/ATM	0	0.0	0	0.0
Fraud - Impersonation	0	0.0	0	0.0
Fraud - Welfare	0	0.0	0	0.0
Fraud - Wire	0	0.0	0	0.0
Embezzlement	0	0.0	0	0.0
Stolen Property Offenses	0	0.0	0	0.0
Destruction/Damage/Vandalism	0	0.0	0	0.0
Drug/Narcotic Violations (Total)	0	0.0	0	0.0
Drug/Narcotic Violations	0	0.0	0	0.0
Drug/Narcotic Equipment Violations	0	0.0	0	0.0

GROUP A OFFENSES	Offense	Rate per 1,000	Cleared	% Cleared	
Sex Offenses (Nonforcible) (Total)	0	0.0	0	0.0	
Incest	0	0.0	0	0.0	
Statutory Rape	0	0.0	0	0.0	
Pornography/Obscene Material	0	0.0	0	0.0	
Gambling Offenses (Total)	0		0	0.0	
Gambling - Betting/Wagering	0	0.0	0	0.0	
Gambling - Operating/Promoting	0	0.0	0	0.0	
Gambling - Equipment Violations	0	0.0	0	0.0	
Gambling - Sports Tampering	0	0.0	0	0.0	
Prostitution Offenses (Total)	0	0.0	0	0.0	
Prostitution	0	0.0	0	0.0	
Prostitution Assisting/Promoting	0	0.0	0	0.0	
Purchasing Prostitution	0	0.0	0	0.0	
Human Trafficking Offenses (Total)	0	0.0	0	0.0	
Commercial Sex Acts	0	0.0	0	0.0	
Involuntary Servitude	0		0	0.0	
Bribery	0	0.0	0	0.0	
Weapon Law Violations	0	0.0	0	0.0	
GROUP B OFFENSES	Offe	nses	Rate pe	er 1,000	
Bad Checks		0		0.0	
Curfew/Vagrancy		0		0.0	
Disorderly Conduct		0		0.0	
DUI		0		0.0	
Drunkenness		0		0.0	
Family-Non Violent		0		0.0	
Liquor Law Violations		0		0.0	
Peeping Tom		0		0.0	
Trespass		0		0.0	
All Other Offenses		0		0.0	
2014 Fall Term Campus Population					
Undergraduate Enrollment				306	
Graduate Enrollment				0	
				16	
Staff Personnel					
Staff Personnel Faculty Personnel				25	



King University - 2014

GROUP A OFFENSES	Offense	Rate per 1,000	Cleared	% Cleared
Homicide Offenses (Total)	0	0.0	0	0.0
Murder	0	0.0	0	0.0
Negligent Manslaughter	0	0.0	0	0.0
Kidnapping/Abduction	0	0.0	0	0.0
Sex Offenses (Forcible) (Total)	0	0.0	0	0.0
Forcible Rape	0	0.0	0	0.0
Forcible Sodomy	0	0.0	0	0.0
Sexual Assault W/Object	0	0.0	0	0.0
Forcible Fondling	0	0.0	0	0.0
Robbery	0	0.0	0	0.0
Assault Offenses (Total)	4	1.2	3	75.0
Aggravated Assault	0	0.0	0	0.0
Simple Assault	4	1.2	3	75.0
Intimidation	0	0.0	0	0.0
Stalking	0	0.0	0	0.0
Arson	0	0.0	0	0.0
Extortion/Blackmail	0	0.0	0	0.0
Burglary	3	0.9	0	0.0
Larceny/Theft Offenses (Total)	2	0.6	0	0.0
Theft - Pocket-picking	0	0.0	0	0.0
Theft - Purse Snatching	0	0.0	0	0.0
Theft - Shoplifting	0	0.0	0	0.0
Theft From Building	2	0.6	0	0.0
Theft From Coin Machine	0	0.0	0	0.0
Theft From Motor Vehicle	0	0.0	0	0.0
Theft of Motor Vehicle Parts	0	0.0	0	0.0
Theft - All Other Larceny	0	0.0	0	0.0
Motor Vehicle Theft	0	0.0	0	0.0
Counterfeiting/Forgery	0	0.0	0	0.0
Fraud Offenses (Total)	0	0.0	0	0.0
Fraud - False Pretenses	0	0.0	0	0.0
Fraud - Credit Card/ATM	0	0.0	0	0.0
Fraud - Impersonation	0	0.0	0	0.0
Fraud - Welfare	0	0.0	0	0.0
Fraud - Wire	0	0.0	0	0.0
Embezzlement	0	0.0	0	0.0
Stolen Property Offenses	1	0.3	1	100.0
Destruction/Damage/Vandalism	18	5.5	1	5.6
Drug/Narcotic Violations (Total)	5	1.5	4	80.0
Drug/Narcotic Violations	4	1.2	3	75.0
Drug/Narcotic Equipment Violations	1	0.3	1	100.0

Offense	Rate per 1,000	Cleared	% Cleared
0	0.0	0	0.0
0	0.0	0	0.0
0	0.0	0	0.0
0	0.0	0	0.0
	0.0		0.0
0	0.0	0	0.0
		-	0.0
		-	0.0
			0.0
			0.0
			0.0
-		-	0.0
		-	0.0
		-	0.0
		-	0.0
			0.0
0		0	0.0
0	0.0	0	0.0
Offer	nses	Rate pe	r 1,000
	0		0.0
	0		0.0
	0		0.0
	0		0.0
	-		0.0
			0.0
			1.2
	-		0.0
			0.0
	0		0.0
			2,375
			2,375 438
			438
			438 196
	0 0 0 0 0 0 0 0 0 0 0 0 0 0 0 0 0 0 0	0 0.0 0	0 0.0 0



Lane College - 2014

GROUP A OFFENSES	Offense	Rate per 1,000	Cleared	% Cleared
Homicide Offenses (Total)	0	0.0	0	0.0
Murder	0	0.0	0	0.0
Negligent Manslaughter	0	0.0	0	0.0
Kidnapping/Abduction	0	0.0	0	0.0
Sex Offenses (Forcible) (Total)	1	0.6	1	100.0
Forcible Rape	0	0.0	0	0.0
Forcible Sodomy	0	0.0	0	0.0
Sexual Assault W/Object	0	0.0	0	0.0
Forcible Fondling	1	0.6	1	100.0
Robbery	2	1.3	0	0.0
Assault Offenses (Total)	23	14.5	18	78.3
Aggravated Assault	3	1.9	2	66.7
Simple Assault	18	11.3	16	88.9
Intimidation	2	1.3	0	0.0
Stalking	0	0.0	0	0.0
Arson	0	0.0	0	0.0
Extortion/Blackmail	0	0.0	0	0.0
Burglary	20	12.6	4	20.0
Larceny/Theft Offenses (Total)	17	10.7	1	5.9
Theft - Pocket-picking	0	0.0	0	0.0
Theft - Purse Snatching	0	0.0	0	0.0
Theft - Shoplifting	0	0.0	0	0.0
Theft From Building	8	5.0	1	12.5
Theft From Coin Machine	0	0.0	0	0.0
Theft From Motor Vehicle	1	0.6	0	0.0
Theft of Motor Vehicle Parts	1	0.6	0	0.0
Theft - All Other Larceny	7	4.4	0	0.0
Motor Vehicle Theft	0	0.0	0	0.0
Counterfeiting/Forgery	0	0.0	0	0.0
Fraud Offenses (Total)	1	0.6	0	0.0
Fraud - False Pretenses	0	0.0	0	0.0
Fraud - Credit Card/ATM	1	0.6	0	0.0
Fraud - Impersonation	0	0.0	0	0.0
Fraud - Welfare	0	0.0	0	0.0
Fraud - Wire	0	0.0	0	0.0
Embezzlement	0	0.0	0	0.0
Stolen Property Offenses	0	0.0	0	0.0
Destruction/Damage/Vandalism	2	1.3	0	0.0
Drug/Narcotic Violations (Total)	11	6.9	11	100.0
Drug/Narcotic Violations	8	5.0	8	100.0
Drug/Narcotic Equipment Violations	3	1.9	3	100.0

GROUP A OFFENSES	Offense	Rate per 1,000	Cleared	% Cleared
Sex Offenses (Nonforcible) (Total)	0	0.0	0	0.0
Incest	0	0.0	0	0.0
Statutory Rape	0	0.0	0	0.0
Pornography/Obscene Material	0	0.0	0	0.0
Gambling Offenses (Total)	0	0.0	0	0.0
Gambling - Betting/Wagering	0	0.0	0	0.0
Gambling - Operating/Promoting	0	0.0	0	0.0
Gambling - Equipment Violations	0	0.0	0	0.0
Gambling - Sports Tampering	0	0.0	0	0.0
Prostitution Offenses (Total)	0	0.0	0	0.0
Prostitution	0	0.0	0	0.0
Prostitution Assisting/Promoting	0	0.0	0	0.0
Purchasing Prostitution	0	0.0	0	0.0
Human Trafficking Offenses (Total)	0	0.0	0	0.0
Commercial Sex Acts	0	0.0	0	0.0
Involuntary Servitude	0	0.0	0	0.0
Bribery	0	0.0	0	0.0
Weapon Law Violations	0	0.0	0	0.0
GROUP B OFFENSES	Offer	nses	Rate pe	r 1,000
Bad Checks		0		0.0
Curfew/Vagrancy		0		0.0
Disorderly Conduct		1		0.6
DUI		0		0.0
Drunkenness		0		0.0
Family-Non Violent		0		0.0
Liquor Law Violations		0		0.0
Peeping Tom		0		0.0
Trespass		0		0.0
All Other Offenses 2014 Fall Term Campus Population		0		0.0
				4.050
Undergraduate Enrollment				1,256
				1,256 0
Undergraduate Enrollment				
Undergraduate Enrollment Graduate Enrollment				0
Undergraduate Enrollment Graduate Enrollment Staff Personnel				0 241



Lee University - 2014

GROUP A OFFENSES	Offense	Rate per 1,000	Cleared	% Cleared
Homicide Offenses (Total)	0	0.0	0	0.0
Murder	0	0.0	0	0.0
Negligent Manslaughter	0	0.0	0	0.0
Kidnapping/Abduction	0	0.0	0	0.0
Sex Offenses (Forcible) (Total)	1	0.2	0	0.0
Forcible Rape	0	0.0	0	0.0
Forcible Sodomy	1	0.2	0	0.0
Sexual Assault W/Object	0	0.0	0	0.0
Forcible Fondling	0	0.0	0	0.0
Robbery	0	0.0	0	0.0
Assault Offenses (Total)	2	0.5	2	100.0
Aggravated Assault	0	0.0	0	0.0
Simple Assault	1	0.2	1	100.0
Intimidation	0	0.0	0	0.0
Stalking	1	0.2	1	100.0
Arson	0	0.0	0	0.0
Extortion/Blackmail	0	0.0	0	0.0
Burglary	11	2.5	0	0.0
Larceny/Theft Offenses (Total)	52	12.0	1	1.9
Theft - Pocket-picking	0	0.0	0	0.0
Theft - Purse Snatching	0	0.0	0	0.0
Theft - Shoplifting	0	0.0	0	0.0
Theft From Building	11	2.5	0	0.0
Theft From Coin Machine	0	0.0	0	0.0
Theft From Motor Vehicle	26	6.0	0	0.0
Theft of Motor Vehicle Parts	0	0.0	0	0.0
Theft - All Other Larceny	15	3.4	1	6.7
Motor Vehicle Theft	0	0.0	0	0.0
Counterfeiting/Forgery	1	0.2	0	0.0
Fraud Offenses (Total)	0	0.0	0	0.0
Fraud - False Pretenses	0	0.0	0	0.0
Fraud - Credit Card/ATM	0	0.0	0	0.0
Fraud - Impersonation	0	0.0	0	0.0
Fraud - Welfare	0	0.0	0	0.0
Fraud - Wire	0	0.0	0	0.0
Embezzlement	0	0.0	0	0.0
Stolen Property Offenses	0	0.0	0	0.0
Destruction/Damage/Vandalism	10	2.3	0	0.0
Drug/Narcotic Violations (Total)	1	0.2	0	0.0
Drug/Narcotic Violations	1	0.2	0	0.0
Drug/Narcotic Equipment Violations	0	0.0	0	0.0

GROUP A OFFENSES	Offense	Rate per 1,000	Cleared	% Cleared
Sex Offenses (Nonforcible) (Total)	0	0.0	0	0.0
Incest	0	0.0	0	0.0
Statutory Rape	0	0.0	0	0.0
Pornography/Obscene Material	0	0.0	0	0.0
Gambling Offenses (Total)	0	0.0	0	0.0
Gambling - Betting/Wagering	0	0.0	0	0.0
Gambling - Operating/Promoting	0	0.0	0	0.0
Gambling - Equipment Violations	0	0.0	0	0.0
Gambling - Sports Tampering	0	0.0	0	0.0
Prostitution Offenses (Total)	0	0.0	0	0.0
Prostitution	0	0.0	0	0.0
Prostitution Assisting/Promoting	0	0.0	0	0.0
Purchasing Prostitution	0	0.0	0	0.0
Human Trafficking Offenses (Total)	0	0.0	0	0.0
Commercial Sex Acts	0	0.0	0	0.0
Involuntary Servitude	0	0.0	0	0.0
Bribery	0	0.0	0	0.0
Weapon Law Violations	0	0.0	0	0.0
GROUP B OFFENSES	Offer	nses	Rate pe	er 1,000
Bad Checks		0		0.0
Curfew/Vagrancy		0		0.0
Disorderly Conduct		2		0.5
DUI		0		0.0
Drunkenness		0		0.0
Family-Non Violent		0		0.0
Liquor Law Violations		3 0		0.7 0.0
Peeping Tom Trespass		4		0.0
All Other Offenses		4		0.9
2014 Fall Term Campus Population				0.0
Undergraduate Enrollment				3,434
Graduate Enrollment				140
Staff Personnel				400
Faculty Personnel				363
Security Personnel				11
Total Campus Population				4,348



LeMoyne-Owen College - 2014

GROUP A OFFENSES	Offense	Rate per 1,000	Cleared	% Cleared
Homicide Offenses (Total)	0	0.0	0	0.0
Murder	0	0.0	0	0.0
Negligent Manslaughter	0	0.0	0	0.0
Kidnapping/Abduction	0	0.0	0	0.0
Sex Offenses (Forcible) (Total)	1	0.9	0	0.0
Forcible Rape	1	0.9	0	0.0
Forcible Sodomy	0	0.0	0	0.0
Sexual Assault W/Object	0	0.0	0	0.0
Forcible Fondling	0	0.0	0	0.0
Robbery	0	0.0	0	0.0
Assault Offenses (Total)	8	7.0	0	0.0
Aggravated Assault	0	0.0	0	0.0
Simple Assault	5	4.4	0	0.0
Intimidation	3	2.6	0	0.0
Stalking	0	0.0	0	0.0
Arson	0	0.0	0	0.0
Extortion/Blackmail	0	0.0	0	0.0
Burglary	1	0.9	0	0.0
Larceny/Theft Offenses (Total)	13	11.4	0	0.0
Theft - Pocket-picking	0	0.0	0	0.0
Theft - Purse Snatching	0	0.0	0	0.0
Theft - Shoplifting	0	0.0	0	0.0
Theft From Building	12	10.5	0	0.0
Theft From Coin Machine	0	0.0	0	0.0
Theft From Motor Vehicle	1	0.9	0	0.0
Theft of Motor Vehicle Parts	0	0.0	0	0.0
Theft - All Other Larceny	0	0.0	0	0.0
Motor Vehicle Theft	0	0.0	0	0.0
Counterfeiting/Forgery	0	0.0	0	0.0
Fraud Offenses (Total)	0	0.0	0	0.0
Fraud - False Pretenses	0	0.0	0	0.0
Fraud - Credit Card/ATM	0	0.0	0	0.0
Fraud - Impersonation	0	0.0	0	0.0
Fraud - Welfare	0	0.0	0	0.0
Fraud - Wire	0	0.0	0	0.0
Embezzlement	0	0.0	0	0.0
Stolen Property Offenses	0	0.0	0	0.0
Destruction/Damage/Vandalism	5	4.4	0	0.0
Drug/Narcotic Violations (Total)	6	5.3	0	0.0
Drug/Narcotic Violations	4	3.5	0	0.0
Drug/Narcotic Equipment Violations	2	1.8	0	0.0

GROUP A OFFENSES	Offense	Rate per 1,000	Cleared	% Cleared
Sex Offenses (Nonforcible) (Total)	0	0.0	0	0.0
Incest	0	0.0	0	0.0
Statutory Rape	0	0.0	0	0.0
Pornography/Obscene Material	0	0.0	0	0.0
Gambling Offenses (Total)	1	0.9	0	0.0
Gambling - Betting/Wagering	1	0.9	0	0.0
Gambling - Operating/Promoting	0	0.0	0	0.0
Gambling - Equipment Violations	0	0.0	0	0.0
Gambling - Sports Tampering	0	0.0	0	0.0
Prostitution Offenses (Total)	0	0.0	0	0.0
Prostitution	0	0.0	0	0.0
Prostitution Assisting/Promoting	0	0.0	0 0	0.0
Purchasing Prostitution Human Trafficking Offenses (Total)	0	0.0 0.0	0	0.0 0.0
			-	
Commercial Sex Acts	0	0.0	0	0.0
Involuntary Servitude	0	0.0		0.0
Bribery Weapon Law Violations	0	0.0 0.0	0	0.0 0.0
GROUP B OFFENSES	-	Offenses		er 1,000
Bad Checks		0		0.0
Curfew/Vagrancy		0		0.0
Disorderly Conduct		0		0.0
DUI		0		0.0
Drunkenness		0 0		0.0
Family-Non Violent Liquor Law Violations		2		0.0 1.8
Peeping Tom		2		0.0
Trespass		1		0.0
All Other Offenses		0		0.0
2014 Fall Term Campus Population				
Undergraduate Enrollment				965
Graduate Enrollment				0
Staff Personnel				105
				55
Faculty Personnel				
Faculty Personnel Security Personnel				16



Lincoln Memorial University - 2014

GROUP A OFFENSES	Offense	Rate per 1,000	Cleared	% Cleared
Homicide Offenses (Total)	0	0.0	0	0.0
Murder	0	0.0	0	0.0
Negligent Manslaughter	0	0.0	0	0.0
Kidnapping/Abduction	0	0.0	0	0.0
Sex Offenses (Forcible) (Total)	0	0.0	0	0.0
Forcible Rape	0	0.0	0	0.0
Forcible Sodomy	0	0.0	0	0.0
Sexual Assault W/Object	0	0.0	0	0.0
Forcible Fondling	0	0.0	0	0.0
Robbery	0	0.0	0	0.0
Assault Offenses (Total)	0	0.0	0	0.0
Aggravated Assault	0	0.0	0	0.0
Simple Assault	0	0.0	0	0.0
Intimidation	0	0.0	0	0.0
Stalking	0	0.0	0	0.0
Arson	0	0.0	0	0.0
Extortion/Blackmail	0	0.0	0	0.0
Burglary	0	0.0	0	0.0
Larceny/Theft Offenses (Total)	1	0.3	1	100.0
Theft - Pocket-picking	0	0.0	0	0.0
Theft - Purse Snatching	0	0.0	0	0.0
Theft - Shoplifting	0	0.0	0	0.0
Theft From Building	0	0.0	0	0.0
Theft From Coin Machine	0	0.0	0	0.0
Theft From Motor Vehicle	1	0.3	1	100.0
Theft of Motor Vehicle Parts	0	0.0	0	0.0
Theft - All Other Larceny	0	0.0	0	0.0
Motor Vehicle Theft	0	0.0	0	0.0
Counterfeiting/Forgery	0	0.0	0	0.0
Fraud Offenses (Total)	0	0.0	0	0.0
Fraud - False Pretenses	0	0.0	0	0.0
Fraud - Credit Card/ATM	0	0.0	0	0.0
Fraud - Impersonation	0	0.0	0	0.0
Fraud - Welfare	0	0.0	0	0.0
Fraud - Wire	0	0.0	0	0.0
Embezzlement	0	0.0	0	0.0
Stolen Property Offenses	0	0.0	0	0.0
Destruction/Damage/Vandalism	0	0.0	0	0.0
Drug/Narcotic Violations (Total)	1	0.3	1	100.0
Drug/Narcotic Violations	1	0.3	1	100.0
Drug/Narcotic Equipment Violations	0	0.0	0	0.0

GROUP A OFFENSES	Offense	Rate per 1,000	Cleared	% Cleared
Sex Offenses (Nonforcible) (Total)	0	0.0	0	0.0
Incest	0	0.0	0	0.0
Statutory Rape	0	0.0	0	0.0
Pornography/Obscene Material	0	0.0	0	0.0
Gambling Offenses (Total)	0	0.0	0	0.0
Gambling - Betting/Wagering	0	0.0	0	0.0
Gambling - Operating/Promoting	0	0.0	0	0.0
Gambling - Equipment Violations	0	0.0	0	0.0
Gambling - Sports Tampering	0	0.0	0	0.0
Prostitution Offenses (Total)	0	0.0	0	0.0
Prostitution	0	0.0	0	0.0
Prostitution Assisting/Promoting	0	0.0	0	0.0
Purchasing Prostitution	0	0.0	0	0.0
Human Trafficking Offenses (Total)	0	0.0	0	0.0
Commercial Sex Acts	0	0.0	0	0.0
Involuntary Servitude	0	0.0	0	0.0
Bribery	0	0.0	0	0.0
Weapon Law Violations	0	0.0	0	0.0
GROUP B OFFENSES	Offer	nses	Rate pe	r 1,000
Bad Checks		0		0.0
Curfew/Vagrancy		0		0.0
Disorderly Conduct		1		0.3
DUI		0		0.0
Drunkenness		0		0.0
Family-Non Violent		0		0.0
Liquor Law Violations		0		0.0
Peeping Tom		0		0.0
Trespass		0 1		0.0
All Other Offenses 2014 Fall Term Campus Population	<u> </u>			0.3
Undergraduate Enrollment				1,494
•				,
Creducte Enrollment				1,772
Graduate Enrollment				
Graduate Enrollment Staff Personnel				383
				383 238
Staff Personnel				



Lipscomb University - 2014

GROUP A OFFENSES	Offense	Rate per 1,000	Cleared	% Cleared
Homicide Offenses (Total)	0	0.0	0	0.0
Murder	0	0.0	0	0.0
Negligent Manslaughter	0	0.0	0	0.0
Kidnapping/Abduction	0	0.0	0	0.0
Sex Offenses (Forcible) (Total)	0	0.0	0	0.0
Forcible Rape	0	0.0	0	0.0
Forcible Sodomy	0	0.0	0	0.0
Sexual Assault W/Object	0	0.0	0	0.0
Forcible Fondling	0	0.0	0	0.0
Robbery	0	0.0	0	0.0
Assault Offenses (Total)	1	0.2	0	0.0
Aggravated Assault	0	0.0	0	0.0
Simple Assault	0	0.0	0	0.0
Intimidation	1	0.2	0	0.0
Stalking	0	0.0	0	0.0
Arson	1	0.2	0	0.0
Extortion/Blackmail	1	0.2	0	0.0
Burglary	6	1.1	0	0.0
Larceny/Theft Offenses (Total)	13	2.4	1	7.7
Theft - Pocket-picking	0	0.0	0	0.0
Theft - Purse Snatching	0	0.0	0	0.0
Theft - Shoplifting	1	0.2	1	100.0
Theft From Building	6	1.1	0	0.0
Theft From Coin Machine	0	0.0	0	0.0
Theft From Motor Vehicle	1	0.2	0	0.0
Theft of Motor Vehicle Parts	0	0.0	0	0.0
Theft - All Other Larceny	5	0.9	0	0.0
Motor Vehicle Theft	0	0.0	0	0.0
Counterfeiting/Forgery	0	0.0	0	0.0
Fraud Offenses (Total)	0	0.0	0	0.0
Fraud - False Pretenses	0	0.0	0	0.0
Fraud - Credit Card/ATM	0	0.0	0	0.0
Fraud - Impersonation	0	0.0	0	0.0
Fraud - Welfare	0	0.0	0	0.0
Fraud - Wire	0	0.0	0	0.0
Embezzlement	0	0.0	0	0.0
Stolen Property Offenses	0	0.0	0	0.0
Destruction/Damage/Vandalism	3	0.6	0	0.0
Drug/Narcotic Violations (Total)	2	0.4	2	100.0
Drug/Narcotic Violations	2	0.4	2	100.0
Drug/Narcotic Equipment Violations	0	0.0	0	0.0

GROUP A OFFENSES	Offense	Rate per 1,000	Cleared	% Cleared
Sex Offenses (Nonforcible) (Total)	0	0.0	0	0.0
Incest	0	0.0	0	0.0
Statutory Rape	0	0.0	0	0.0
Pornography/Obscene Material	0	0.0	0	0.0
Gambling Offenses (Total)	0	0.0	0	0.0
Gambling - Betting/Wagering	0	0.0	0	0.0
Gambling - Operating/Promoting	0	0.0	0	0.0
Gambling - Equipment Violations	0	0.0	0	0.0
Gambling - Sports Tampering Prostitution Offenses (Total)	0 0	0.0 0.0	0 0	0.0 0.0
Prostitution			-	
Prostitution Assisting/Promoting	0	0.0 0.0	0 0	0.0 0.0
Purchasing Prostitution	0	0.0	0	0.0
Human Trafficking Offenses (Total)	0	0.0	0	0.0
Commercial Sex Acts	0	0.0	0	0.0
Involuntary Servitude	0	0.0		0.0
Bribery	o o	0.0	o	0.0
Weapon Law Violations	0	0.0	0	0.0
GROUP B OFFENSES	Offer	nses	Rate pe	r 1,000
Bad Checks		0		0.0
Curfew/Vagrancy		0		0.0
Disorderly Conduct		0		0.0
DUI		0		0.0
Drunkenness		0		0.0
Family-Non Violent		0		0.0
Liquor Law Violations		1		0.2
Peeping Tom		0		0.0
Trespass All Other Offenses		0 0		0.0 0.0
2014 Fall Term Campus Population	•			
Undergraduate Enrollment				2,800
Graduate Enrollment				1,350
Staff Personnel				499
Faculty Personnel				638
Security Personnel				22

Martin Methodist College - 2014

GROUP A OFFENSES	Offense	Rate per 1,000	Cleared	% Cleared
Homicide Offenses (Total)	0	0.0	0	0.0
Murder	0	0.0	0	0.0
Negligent Manslaughter	0	0.0	0	0.0
Kidnapping/Abduction	0	0.0	0	0.0
Sex Offenses (Forcible) (Total)	0	0.0	0	0.0
Forcible Rape	0	0.0	0	0.0
Forcible Sodomy	0	0.0	0	0.0
Sexual Assault W/Object	0	0.0	0	0.0
Forcible Fondling	0	0.0	0	0.0
Robbery	0	0.0	0	0.0
Assault Offenses (Total)	0	0.0	0	0.0
Aggravated Assault	0	0.0	0	0.0
Simple Assault	0	0.0	0	0.0
Intimidation	0	0.0	0	0.0
Stalking	0	0.0	0	0.0
Arson	0	0.0	0	0.0
Extortion/Blackmail	0	0.0	0	0.0
Burglary	0	0.0	0	0.0
Larceny/Theft Offenses (Total)	0	0.0	0	0.0
Theft - Pocket-picking	0	0.0	0	0.0
Theft - Purse Snatching	0	0.0	0	0.0
Theft - Shoplifting	0	0.0	0	0.0
Theft From Building	0	0.0	0	0.0
Theft From Coin Machine	0	0.0	0	0.0
Theft From Motor Vehicle	0	0.0	0	0.0
Theft of Motor Vehicle Parts	0	0.0	0	0.0
Theft - All Other Larceny	0	0.0	0	0.0
Motor Vehicle Theft	0	0.0	0	0.0
Counterfeiting/Forgery	0	0.0	0	0.0
Fraud Offenses (Total)	0	0.0	0	0.0
Fraud - False Pretenses	0	0.0	0	0.0
Fraud - Credit Card/ATM	0	0.0	0	0.0
Fraud - Impersonation	0	0.0	0	0.0
Fraud - Welfare	0	0.0	0	0.0
Fraud - Wire	0	0.0	0	0.0
Embezzlement	0	0.0	0	0.0
Stolen Property Offenses	0	0.0	0	0.0
Destruction/Damage/Vandalism	0	0.0	0	0.0
Drug/Narcotic Violations (Total)	0	0.0	0	0.0
Drug/Narcotic Violations	0	0.0	0	0.0
Drug/Narcotic Equipment Violations	0	0.0	0	0.0

GROUP A OFFENSES	Offense	Rate per 1,000	Cleared	% Cleared
Sex Offenses (Nonforcible) (Total)	0	0.0	0	0.0
Incest	0	0.0	0	0.0
Statutory Rape	0	0.0	0	0.0
Pornography/Obscene Material	0	0.0	0	0.0
Gambling Offenses (Total)	0	0.0	0	0.0
Gambling - Betting/Wagering	0	0.0	0	0.0
Gambling - Operating/Promoting	0	0.0	0	0.0
Gambling - Equipment Violations	0	0.0	0	0.0
Gambling - Sports Tampering	0	0.0	0	0.0
Prostitution Offenses (Total)	0	0.0	0	0.0
Prostitution	0	0.0	0	0.0
Prostitution Assisting/Promoting	0	0.0	0	0.0
Purchasing Prostitution	0	0.0	0	0.0
Human Trafficking Offenses (Total)	0	0.0	0	0.0
Commercial Sex Acts	0	0.0	0	0.0
Involuntary Servitude	0	0.0	0	0.0
Bribery	0	0.0	0	0.0
Weapon Law Violations	0	0.0	0	0.0
GROUP B OFFENSES	Offe	nses	Rate pe	er 1,000
Bad Checks		0		0.0
Curfew/Vagrancy		0		0.0
Disorderly Conduct		0		0.0
DUI		0		0.0
Drunkenness		0		0.0
Family-Non Violent		0		0.0
Liquor Law Violations		0		0.0
Peeping Tom		0		0.0
Trespass		0		0.0
All Other Offenses		0		0.0
2014 Fall Term Campus Population				
Undergraduate Enrollment				1,088
Graduate Enrollment				0
Graduale Enionneni				
Staff Personnel				86
				86 57
Staff Personnel				

Maryville College - 2014

GROUP A OFFENSES	Offense	Rate per 1,000	Cleared	% Cleared
Homicide Offenses (Total)	0	0.0	0	0.0
Murder	0	0.0	0	0.0
Negligent Manslaughter	0	0.0	0	0.0
Kidnapping/Abduction	0	0.0	0	0.0
Sex Offenses (Forcible) (Total)	1	0.6	0	0.0
Forcible Rape	0	0.0	0	0.0
Forcible Sodomy	0	0.0	0	0.0
Sexual Assault W/Object	0	0.0	0	0.0
Forcible Fondling	1	0.6	0	0.0
Robbery	0	0.0	0	0.0
Assault Offenses (Total)	1	0.6	0	0.0
Aggravated Assault	0	0.0	0	0.0
Simple Assault	1	0.6	0	0.0
Intimidation	0	0.0	0	0.0
Stalking	0	0.0	0	0.0
Arson	0	0.0	0	0.0
Extortion/Blackmail	0	0.0	0	0.0
Burglary	2	1.3	0	0.0
Larceny/Theft Offenses (Total)	16	10.4	0	0.0
Theft - Pocket-picking	0	0.0	0	0.0
Theft - Purse Snatching	0	0.0	0	0.0
Theft - Shoplifting	0	0.0	0	0.0
Theft From Building	11	7.1	0	0.0
Theft From Coin Machine	0	0.0	0	0.0
Theft From Motor Vehicle	2	1.3	0	0.0
Theft of Motor Vehicle Parts	0	0.0	0	0.0
Theft - All Other Larceny	3	1.9	0	0.0
Motor Vehicle Theft	2	1.3	0	0.0
Counterfeiting/Forgery	0	0.0	0	0.0
Fraud Offenses (Total)	0	0.0	0	0.0
Fraud - False Pretenses	0	0.0	0	0.0
Fraud - Credit Card/ATM	0	0.0	0	0.0
Fraud - Impersonation	0	0.0	0	0.0
Fraud - Welfare	0	0.0	0	0.0
Fraud - Wire	0	0.0	0	0.0
Embezzlement	0	0.0	0	0.0
Stolen Property Offenses	0	0.0	0	0.0
Destruction/Damage/Vandalism	8	5.2	1	12.5
Drug/Narcotic Violations (Total)	6	3.9	0	0.0
Drug/Narcotic Violations	6	3.9	0	0.0
Drug/Narcotic Equipment Violations	0	0.0	0	0.0

GROUP A OFFENSES	Offense	Rate per 1,000	Cleared	% Cleared
Sex Offenses (Nonforcible) (Total)	0	0.0	0	0.0
Incest	0	0.0	0	0.0
Statutory Rape	0	0.0	0	0.0
Pornography/Obscene Material	0	0.0	0	0.0
Gambling Offenses (Total)	0	0.0	0	0.0
Gambling - Betting/Wagering	0	0.0	0	0.0
Gambling - Operating/Promoting	0	0.0	0	0.0
Gambling - Equipment Violations	0	0.0	0	0.0
Gambling - Sports Tampering	0	0.0	0	0.0
Prostitution Offenses (Total)	0	0.0	0	0.0
Prostitution	0	0.0	0	0.0
Prostitution Assisting/Promoting	0	0.0	0	0.0
Purchasing Prostitution	0	0.0	0	0.0
Human Trafficking Offenses (Total)	0	0.0	0	0.0
Commercial Sex Acts	0	0.0	0	0.0
Involuntary Servitude	0	0.0	0	0.0
Bribery	0	0.0	0	0.0
Weapon Law Violations	0	0.0	0	0.0
GROUP B OFFENSES	Offe	nses	Rate pe	r 1,000
Bad Checks		0		0.0
Curfew/Vagrancy		0		0.0
Disorderly Conduct		0		0.0
DUI		0		0.0
Drunkenness		2		1.3
Family-Non Violent		0		0.0
Liquor Law Violations		5		3.2
Peeping Tom		0		0.0
Trespass		0		0.0
All Other Offenses		0		0.0
2014 Fall Term Campus Population				
Undergraduate Enrollment				1,196
Graduate Enrollment				0
Staff Personnel				228
Faculty Personnel				114
Security Personnel				6
Total Campus Population				1,544



Meharry Medical College - 2014

GROUP A OFFENSES	Offense	Rate per 1,000	Cleared	% Cleared
Homicide Offenses (Total)	0	0.0	0	0.0
Murder	0	0.0	0	0.0
Negligent Manslaughter	0	0.0	0	0.0
Kidnapping/Abduction	0	0.0	0	0.0
Sex Offenses (Forcible) (Total)	0	0.0	0	0.0
Forcible Rape	0	0.0	0	0.0
Forcible Sodomy	0	0.0	0	0.0
Sexual Assault W/Object	0	0.0	0	0.0
Forcible Fondling	0	0.0	0	0.0
Robbery	0	0.0	0	0.0
Assault Offenses (Total)	0	0.0	0	0.0
Aggravated Assault	0	0.0	0	0.0
Simple Assault	0	0.0	0	0.0
Intimidation	0	0.0	0	0.0
Stalking	0	0.0	0	0.0
Arson	0	0.0	0	0.0
Extortion/Blackmail	0	0.0	0	0.0
Burglary	0	0.0	0	0.0
Larceny/Theft Offenses (Total)	19	11.1	0	0.0
Theft - Pocket-picking	0	0.0	0	0.0
Theft - Purse Snatching	0	0.0	0	0.0
Theft - Shoplifting	0	0.0	0	0.0
Theft From Building	16	9.3	0	0.0
Theft From Coin Machine	0	0.0	0	0.0
Theft From Motor Vehicle	2	1.2	0	0.0
Theft of Motor Vehicle Parts	0	0.0	0	0.0
Theft - All Other Larceny	1	0.6	0	0.0
Motor Vehicle Theft	0	0.0	0	0.0
Counterfeiting/Forgery	0	0.0	0	0.0
Fraud Offenses (Total)	0	0.0	0	0.0
Fraud - False Pretenses	0	0.0	0	0.0
Fraud - Credit Card/ATM	0	0.0	0	0.0
Fraud - Impersonation	0	0.0	0	0.0
Fraud - Welfare	0	0.0	0	0.0
Fraud - Wire	0	0.0	0	0.0
Embezzlement	0	0.0	0	0.0
Stolen Property Offenses	0	0.0	0	0.0
Destruction/Damage/Vandalism	0	0.0	0	0.0
Drug/Narcotic Violations (Total)	0	0.0	0	0.0
Drug/Narcotic Violations	0	0.0	0	0.0
Drug/Narcotic Equipment Violations	0	0.0	0	0.0

GROUP A OFFENSES	Offense	Rate per 1,000	Cleared	% Cleared
Sex Offenses (Nonforcible) (Total)	0	0.0	0	0.0
Incest	0	0.0	0	0.0
Statutory Rape	0	0.0	0	0.0
Pornography/Obscene Material	0	0.0	0	0.0
Gambling Offenses (Total)	0	0.0	0	0.0
Gambling - Betting/Wagering	0	0.0	0	0.0
Gambling - Operating/Promoting	0	0.0	0	0.0
Gambling - Equipment Violations	0	0.0	0	0.0
Gambling - Sports Tampering	0	0.0	0	0.0
Prostitution Offenses (Total)	0	0.0	0	0.0
Prostitution	0	0.0	0	0.0
Prostitution Assisting/Promoting	0	0.0	0	0.0
Purchasing Prostitution	0	0.0	0	0.0
Human Trafficking Offenses (Total)	0	0.0	0	0.0
Commercial Sex Acts	0	0.0	0	0.0
Involuntary Servitude	0	0.0	0	0.0
Bribery	0	0.0	0	0.0
Weapon Law Violations	0	0.0	0	0.0
GROUP B OFFENSES	Offe	nses	Rate pe	er 1,000
Bad Checks		0		0.0
Curfew/Vagrancy		0		0.0
Disorderly Conduct		0		0.0
DUI		0		0.0
Drunkenness		0		0.0
Family-Non Violent		0		0.0
Liquor Law Violations		0		0.0
Peeping Tom		0		0.0
Trespass		0		0.0
All Other Offenses		0		0.0
2014 Fall Term Campus Population				
Undergraduate Enrollment				0
Graduate Enrollment				802
Staff Personnel				697
Faculty Personnel				201
Security Personnel				18
,				
Total Campus Population				1,718

Memphis College of Art - 2014

GROUP A OFFENSES	Offense	Rate per 1,000	Cleared	% Cleared
Homicide Offenses (Total)	0	0.0	0	0.0
Murder	0	0.0	0	0.0
Negligent Manslaughter	0	0.0	0	0.0
Kidnapping/Abduction	0	0.0	0	0.0
Sex Offenses (Forcible) (Total)	0	0.0	0	0.0
Forcible Rape	0	0.0	0	0.0
Forcible Sodomy	0	0.0	0	0.0
Sexual Assault W/Object	0	0.0	0	0.0
Forcible Fondling	0	0.0	0	0.0
Robbery	0	0.0	0	0.0
Assault Offenses (Total)	2	3.6	0	0.0
Aggravated Assault	0	0.0	0	0.0
Simple Assault	0	0.0	0	0.0
Intimidation	2	3.6	0	0.0
Stalking	0	0.0	0	0.0
Arson	0	0.0	0	0.0
Extortion/Blackmail	0	0.0	0	0.0
Burglary	0	0.0	0	0.0
Larceny/Theft Offenses (Total)	13	23.4	0	0.0
Theft - Pocket-picking	0	0.0	0	0.0
Theft - Purse Snatching	0	0.0	0	0.0
Theft - Shoplifting	0	0.0	0	0.0
Theft From Building	9	16.2	0	0.0
Theft From Coin Machine	0	0.0	0	0.0
Theft From Motor Vehicle	0	0.0	0	0.0
Theft of Motor Vehicle Parts	0	0.0	0	0.0
Theft - All Other Larceny	4	7.2	0	0.0
Motor Vehicle Theft	0	0.0	0	0.0
Counterfeiting/Forgery	0	0.0	0	0.0
Fraud Offenses (Total)	0	0.0	0	0.0
Fraud - False Pretenses	0	0.0	0	0.0
Fraud - Credit Card/ATM	0	0.0	0	0.0
Fraud - Impersonation	0	0.0	0	0.0
Fraud - Welfare	0	0.0	0	0.0
Fraud - Wire	0	0.0	0	0.0
Embezzlement	0	0.0	0	0.0
Stolen Property Offenses	0	0.0	0	0.0
Destruction/Damage/Vandalism	2	3.6	0	0.0
Drug/Narcotic Violations (Total)	2	3.6	0	0.0
Drug/Narcotic Violations	2	3.6	0	0.0
Drug/Narcotic Equipment Violations	0	0.0	0	0.0

GROUP A OFFENSES	Offense	Rate per 1,000	Cleared	% Cleared
Sex Offenses (Nonforcible) (Total)	0	0.0	0	0.0
Incest	0	0.0	0	0.0
Statutory Rape	0	0.0	0	0.0
Pornography/Obscene Material	0	0.0	0	0.0
Gambling Offenses (Total)	0	0.0	0	0.0
Gambling - Betting/Wagering	0	0.0	0	0.0
Gambling - Operating/Promoting	0	0.0	0	0.0
Gambling - Equipment Violations	0	0.0	0	0.0
Gambling - Sports Tampering Prostitution Offenses (Total)	0	0.0 0.0	0 0	0.0 0.0
. ,			-	
Prostitution	0	0.0	0 0	0.0
Prostitution Assisting/Promoting	0	0.0 0.0	0	0.0 0.0
Purchasing Prostitution Human Trafficking Offenses (Total)	0	0.0 0.0	0	0.0 0.0
Commercial Sex Acts	0	0.0	0	0.0
Involuntary Servitude	0	0.0	0	0.0
		0.0 0.0		0.0 0.0
Bribery Weapon Law Violations	0	0.0	0	0.0
GROUP B OFFENSES	Offenses		Rate per 1,000	
Bad Checks		0		0.0
Curfew/Vagrancy		0		0.0
Disorderly Conduct		0		0.0
DUI		0		0.0
Drunkenness Family-Non Violent		0 0		0.0 0.0
Liquor Law Violations		0		0.0
Peeping Tom		0		0.0
Trespass		0		0.0
All Other Offenses		0		0.0
2014 Fall Term Campus Population				
Undergraduate Enrollment				353
Graduate Enrollment				47
Staff Personnel				65
Faculty Personnel				68
				00
Security Personnel				22

Middle Tennessee State University - 2014

GROUP A OFFENSES	Offense	Rate per 1,000	Cleared	% Cleared
Homicide Offenses (Total)	0	0.0	0	0.0
Murder	0	0.0	0	0.0
Negligent Manslaughter	0	0.0	0	0.0
Kidnapping/Abduction	0	0.0	0	0.0
Sex Offenses (Forcible) (Total)	2	0.1	2	100.0
Forcible Rape	2	0.1	2	100.0
Forcible Sodomy	0	0.0	0	0.0
Sexual Assault W/Object	0	0.0	0	0.0
Forcible Fondling	0	0.0	0	0.0
Robbery	4	0.2	1	25.0
Assault Offenses (Total)	51	2.4	24	47.1
Aggravated Assault	4	0.2	3	75.0
Simple Assault	21	1.0	14	66.7
Intimidation	21	1.0	5	23.8
Stalking	5	0.2	2	40.0
Arson	0	0.0	0	0.0
Extortion/Blackmail	1	0.0	1	100.0
Burglary	30	1.4	1	3.3
Larceny/Theft Offenses (Total)	149	7.0	12	8.1
Theft - Pocket-picking	1	0.0	0	0.0
Theft - Purse Snatching	1	0.0	0	0.0
Theft - Shoplifting	1	0.0	0	0.0
Theft From Building	83	3.9	9	10.8
Theft From Coin Machine	0	0.0	0	0.0
Theft From Motor Vehicle	9	0.4	1	11.1
Theft of Motor Vehicle Parts	10	0.5	0	0.0
Theft - All Other Larceny	44	2.1	2	4.5
Motor Vehicle Theft	8	0.4	1	12.5
Counterfeiting/Forgery	0	0.0	0	0.0
Fraud Offenses (Total)	19	0.9	4	21.1
Fraud - False Pretenses	8	0.4	2	25.0
Fraud - Credit Card/ATM	8	0.4	0	0.0
Fraud - Impersonation	2	0.1	2	100.0
Fraud - Welfare	0	0.0	0	0.0
Fraud - Wire	1	0.0	0	0.0
Embezzlement	1	0.0	0	0.0
Stolen Property Offenses	0	0.0	0	0.0
Destruction/Damage/Vandalism	56	2.6	2	3.6
Drug/Narcotic Violations (Total)	55	2.6	50	90.9
Drug/Narcotic Violations	32	1.5	30	93.8
Drug/Narcotic Equipment Violations	23	1.1	20	87.0

GROUP A OFFENSES	Offense	Rate per 1,000	Cleared	% Cleared	
Sex Offenses (Nonforcible) (Total)	0	0.0	0	0.0	
Incest	0	0.0	0	0.0	
Statutory Rape	0	0.0	0	0.0	
Pornography/Obscene Material	0	0.0	0	0.0	
Gambling Offenses (Total)	0	0.0	0	0.0	
Gambling - Betting/Wagering	0	0.0	0	0.0	
Gambling - Operating/Promoting	0	0.0	0	0.0	
Gambling - Equipment Violations	0	0.0	0	0.0	
Gambling - Sports Tampering	0	0.0	0	0.0	
Prostitution Offenses (Total)	1	0.0	1	100.0	
Prostitution	0	0.0	0	0.0	
Prostitution Assisting/Promoting	1	0.0	1	100.0	
Purchasing Prostitution	0	0.0	0 0	0.0	
Human Trafficking Offenses (Total)		0.0		0.0	
Commercial Sex Acts	0	0.0	0	0.0	
Involuntary Servitude	0	0.0	0	0.0	
Bribery	0	0.0 0.1	0 2	0.0 66.7	
Weapon Law Violations	<u> </u>	-			
GROUP B OFFENSES	Offe	nses	Rate per 1,000		
Bad Checks		0		0.0	
Curfew/Vagrancy		0		0.0	
Disorderly Conduct		3		0.1	
DUI		20		0.9	
Drunkenness		9		0.4	
Family-Non Violent		0	0.0		
Liquor Law Violatione					
Liquor Law Violations		15		0.7	
Peeping Tom		0		0.0	
Peeping Tom Trespass		0 46		0.0 2.2	
Peeping Tom Trespass All Other Offenses		0		0.0	
Peeping Tom Trespass All Other Offenses 2014 Fall Term Campus Population		0 46		0.0 2.2 0.1	
Peeping Tom Trespass All Other Offenses		0 46		0.0 2.2	
Peeping Tom Trespass All Other Offenses 2014 Fall Term Campus Population		0 46		0.0 2.2 0.1	
Peeping Tom Trespass All Other Offenses 2014 Fall Term Campus Population Undergraduate Enrollment		0 46		0.0 2.2 0.1 17,268	
Peeping Tom Trespass All Other Offenses 2014 Fall Term Campus Population Undergraduate Enrollment Graduate Enrollment		0 46		0.0 2.2 0.1 17,268 1,396	
Peeping Tom Trespass All Other Offenses 2014 Fall Term Campus Population Undergraduate Enrollment Graduate Enrollment Staff Personnel		0 46		0.0 2.2 0.1 17,268 1,396 1,234	



Milligan College - 2014

GROUP A OFFENSES	Offense	Rate per 1,000	Cleared	% Cleared
Homicide Offenses (Total)	0	0.0	0	0.0
Murder	0	0.0	0	0.0
Negligent Manslaughter	0	0.0	0	0.0
Kidnapping/Abduction	0	0.0	0	0.0
Sex Offenses (Forcible) (Total)	0	0.0	0	0.0
Forcible Rape	0	0.0	0	0.0
Forcible Sodomy	0	0.0	0	0.0
Sexual Assault W/Object	0	0.0	0	0.0
Forcible Fondling	0	0.0	0	0.0
Robbery	0	0.0	0	0.0
Assault Offenses (Total)	2	1.4	0	0.0
Aggravated Assault	0	0.0	0	0.0
Simple Assault	0	0.0	0	0.0
Intimidation	2	1.4	0	0.0
Stalking	0	0.0	0	0.0
Arson	0	0.0	0	0.0
Extortion/Blackmail	0	0.0	0	0.0
Burglary	1	0.7	0	0.0
Larceny/Theft Offenses (Total)	0	0.0	0	0.0
Theft - Pocket-picking	0	0.0	0	0.0
Theft - Purse Snatching	0	0.0	0	0.0
Theft - Shoplifting	0	0.0	0	0.0
Theft From Building	0	0.0	0	0.0
Theft From Coin Machine	0	0.0	0	0.0
Theft From Motor Vehicle	0	0.0	0	0.0
Theft of Motor Vehicle Parts	0	0.0	0	0.0
Theft - All Other Larceny	0	0.0	0	0.0
Motor Vehicle Theft	0	0.0	0	0.0
Counterfeiting/Forgery	0	0.0	0	0.0
Fraud Offenses (Total)	0	0.0	0	0.0
Fraud - False Pretenses	0	0.0	0	0.0
Fraud - Credit Card/ATM	0	0.0	0	0.0
Fraud - Impersonation	0	0.0	0	0.0
Fraud - Welfare	0	0.0	0	0.0
Fraud - Wire	0	0.0	0	0.0
Embezzlement	0	0.0	0	0.0
Stolen Property Offenses	0	0.0	0	0.0
Destruction/Damage/Vandalism	3	2.2	1	33.3
Drug/Narcotic Violations (Total)	0	0.0	0	0.0
Drug/Narcotic Violations	0	0.0	0	0.0
Drug/Narcotic Equipment Violations	0	0.0	0	0.0

GROUP A OFFENSES	Offense	Rate per 1,000	Cleared	% Cleared
Sex Offenses (Nonforcible) (Total)	0	0.0	0	0.0
Incest	0	0.0	0	0.0
Statutory Rape	0	0.0	0	0.0
Pornography/Obscene Material	0	0.0	0	0.0
Gambling Offenses (Total)	0	0.0	0	0.0
Gambling - Betting/Wagering	0	0.0	0	0.0
Gambling - Operating/Promoting	0	0.0	0	0.0
Gambling - Equipment Violations	0	0.0	0	0.0
Gambling - Sports Tampering	0	0.0	0	0.0
Prostitution Offenses (Total)	0	0.0	0	0.0
Prostitution	0	0.0	0	0.0
Prostitution Assisting/Promoting	0	0.0	0	0.0
Purchasing Prostitution	0	0.0	0	0.0
Human Trafficking Offenses (Total)	0	0.0	0	0.0
Commercial Sex Acts	0	0.0	0	0.0
Involuntary Servitude	0	0.0	0	0.0
Bribery	0	0.0	0	0.0
Weapon Law Violations	0	0.0	0	0.0
GROUP B OFFENSES	Offe	nses	Rate pe	r 1,000
Bad Checks		0		0.0
Curfew/Vagrancy		0		0.0
Disorderly Conduct		0		0.0
DUI		0		0.0
Drunkenness		0		0.0
Family-Non Violent		0		0.0
Liquor Law Violations		0		0.0
Peeping Tom		0		0.0
Trespass		0 1		0.0
All Other Offenses 2014 Fall Term Campus Population		1		0.7
				020
Undergraduate Enrollment				920
Graduate Enrollment				203
Staff Personnel				140
Faculty Personnel				120
Security Personnel				4
Total Campus Population				1,387

Motlow State Community College - 2014

GROUP A OFFENSES	Offense	Rate per 1,000	Cleared	% Cleared
Homicide Offenses (Total)	0	0.0	0	0.0
Murder	0	0.0	0	0.0
Negligent Manslaughter	0	0.0	0	0.0
Kidnapping/Abduction	0	0.0	0	0.0
Sex Offenses (Forcible) (Total)	0	0.0	0	0.0
Forcible Rape	0	0.0	0	0.0
Forcible Sodomy	0	0.0	0	0.0
Sexual Assault W/Object	0	0.0	0	0.0
Forcible Fondling	0	0.0	0	0.0
Robbery	0	0.0	0	0.0
Assault Offenses (Total)	0	0.0	0	0.0
Aggravated Assault	0	0.0	0	0.0
Simple Assault	0	0.0	0	0.0
Intimidation	0	0.0	0	0.0
Stalking	0	0.0	0	0.0
Arson	0	0.0	0	0.0
Extortion/Blackmail	0	0.0	0	0.0
Burglary	1	0.2	0	0.0
Larceny/Theft Offenses (Total)	2	0.5	0	0.0
Theft - Pocket-picking	0	0.0	0	0.0
Theft - Purse Snatching	0	0.0	0	0.0
Theft - Shoplifting	0	0.0	0	0.0
Theft From Building	2	0.5	0	0.0
Theft From Coin Machine	0	0.0	0	0.0
Theft From Motor Vehicle	0	0.0	0	0.0
Theft of Motor Vehicle Parts	0	0.0	0	0.0
Theft - All Other Larceny	0	0.0	0	0.0
Motor Vehicle Theft	0	0.0	0	0.0
Counterfeiting/Forgery	0	0.0	0	0.0
Fraud Offenses (Total)	0	0.0	0	0.0
Fraud - False Pretenses	0	0.0	0	0.0
Fraud - Credit Card/ATM	0	0.0	0	0.0
Fraud - Impersonation	0	0.0	0	0.0
Fraud - Welfare	0	0.0	0	0.0
Fraud - Wire	0	0.0	0	0.0
Embezzlement	0	0.0	0	0.0
Stolen Property Offenses	0	0.0	0	0.0
Destruction/Damage/Vandalism	0	0.0	0	0.0
Drug/Narcotic Violations (Total)	0	0.0	0	0.0
Drug/Narcotic Violations	0	0.0	0	0.0
Drug/Narcotic Equipment Violations	0	0.0	0	0.0

Sex Offenses (Nonforcible) (Total) 0 0.0 0 0.0 Incest 0 0.0 0.0 0.0 0.0 Statutory Rape 0 0.0 0.0 0.0 0.0 Pornography/Obscene Material 0 0.0 0.0 0.0 0.0 Gambling Offenses (Total) 0 0.0 0.0 0.0 0.0 Gambling - Sports Tampering 0 0.0 0.0 0.0 0.0 Gambling - Sports Tampering 0 0.0 0.0 0.0 0.0 Prostitution Offenses (Total) 0 0.0 0.0 0.0 0.0 Prostitution Assisting/Promoting 0 0.0	GROUP A OFFENSES	Offense	Rate per 1,000	Cleared	% Cleared
Statutory Rape 0 0.0 0 0.0 Pornography/Obscene Material 0 0.0	Sex Offenses (Nonforcible) (Total)	0	0.0	0	0.0
Pornography/Obscene Material 0 0.0 0.0 0.0 Gambling Offenses (Total) 0 0.0 0.0 0.0 0.0 Gambling - Betting/Wagering 0 0.0 0.0 0.0 0.0 0.0 Gambling - Operating/Promoting 0 0.0 <td>Incest</td> <td>0</td> <td>0.0</td> <td>0</td> <td>0.0</td>	Incest	0	0.0	0	0.0
Gambling Offenses (Total) 0 0.0 0 0.0		-		-	
Gambling - Betting/Wagering O O.0 O <tho< th=""> O O O</tho<>		-	0.0	-	0.0
Gambling - Operating/Promoting 0 0.0 0 0.0 Gambling - Equipment Violations 0 0.0 0.0 0.0 Gambling - Sports Tampering 0 0.0 0.0 0.0 Prostitution Offenses (Total) 0 0.0 0.0 0.0 Prostitution Assisting/Promoting 0 0.0 0.0 0.0 Purchasing Prostitution 0 0.0 0.0 0.0 Purchasing Prostitution 0 0.0 0.0 0.0 Human Trafficking Offenses (Total) 0 0.0 0.0 0.0 Commercial Sex Acts 0 0.0 0.0 0.0 Involuntary Servitude 0 0.0 0.0 0.0 Bribery 0 0.0 0.0 0.0 0.0 Weapon Law Violations 0 0.0 0.0 0.0 0.0 Bad Checks 0 0.0 0.0 0.0 0.0 0.0 Durukenness 0 0 0.0 <td< td=""><td>5</td><td></td><td>0.0</td><td></td><td></td></td<>	5		0.0		
Gambling - Equipment Violations 0 0.0 0.0 0.0 Gambling - Sports Tampering 0 0.0 0.0 0.0 0.0 0.0 Prostitution Offenses (Total) 0 0.0 0.0 0.0 0.0 0.0 Prostitution Assisting/Promoting 0 0.0 0.0 0.0 0.0 0.0 Purchasing Prostitution 0 0.0 0.0 0.0 0.0 0.0 0.0 Purchasing Prostitution 0 0.0 0.0 0.0 0.0 0.0 0.0 Purchasing Prostitution 0 0.0	5 5 5 5	-		-	
Gambling - Sports Tampering O<		-		-	
Prostitution Offenses (Total) 0 0.0 0.0 0.0 Prostitution 0 0.0 0.0 0.0 0.0 Prostitution Assisting/Promoting 0 0.0 0.0 0.0 0.0 Purchasing Prostitution 0 0.0 0.0 0.0 0.0 0.0 Human Trafficking Offenses (Total) 0 0.0 0 0.0 0.0 0.0 0.0 Commercial Sex Acts 0 0.0 0 0 0.0		-		-	
Prostitution 0 0.0 0.0 0.0 Prostitution Assisting/Promoting 0 0.0 0.0 0.0 Purchasing Prostitution 0 0.0 0.0 0.0 0.0 Human Trafficking Offenses (Total) 0 0.0 0.0 0.0 0.0 Commercial Sex Acts 0 0.0 0.0 0.0 0.0 0.0 Bribery 0 0.0 0.0 0.0 0.0 0.0 0.0 Weapon Law Violations 0 0.0 0.0 0.0 0.0 0.0 0.0 Bad Checks 0 0.0					
Prostitution Assisting/Promoting 0 0.0 0 0.0 Purchasing Prostitution 0 0.0 0.0 0.0 Human Trafficking Offenses (Total) 0 0.0 0.0 0.0 Commercial Sex Acts 0 0.0 0.0 0.0 0.0 Involuntary Servitude 0 0.0 0 0.0 0.0 Bribery 0 0.0 0 0 0.0 0.0 Weapon Law Violations 0 0.0 0.0 0.0 0.0 Bad Checks 0 0.0 0.0 0.0 0.0 Curfew/Vagrancy 0 0 0.0 0.0 0.0 DUI 0 0 0.0 0.0 0.0 0.0 Drunkenness 0 0 0.0 </td <td></td> <td></td> <td></td> <td></td> <td></td>					
Purchasing Prostitution 0 0.0 0 0 Human Trafficking Offenses (Total) 0 0.0 0 0 0.0 Commercial Sex Acts 0 0.0 0 0 0 0 0.0 Bribery 0 0.0 0				-	
Human Trafficking Offenses (Total) 0 0.0 0 0 0.0 0 0 0.0 0 0 0.0 0 0 0.0 0 0 0.0 0 0 0.0 0 0 0.0 0 <t< td=""><td>• •</td><td>-</td><td></td><td>-</td><td></td></t<>	• •	-		-	
Commercial Sex Acts 0 0.0 0		-		-	
Involuntary Servitude 0 0.0 0 0.0 Bribery 0 0.0 0.0 0 0.0		-		-	
Bribery Weapon Law Violations 0 0.0 0 0.0 <td></td> <td></td> <td></td> <td>-</td> <td></td>				-	
Weapon Law Violations 0 0.0 0 0.0	-				
GROUP B OFFENSESOffensesRate per 1,000Bad Checks00.0Curfew/Vagrancy00.0Disorderly Conduct00.0DUI00.0Drunkenness00.0Family-Non Violent00.0Liquor Law Violations00.0Peeping Tom00.0Trespass00.0All Other Offenses00.0Undergraduate Enrollment3,794Graduate Enrollment0131Faculty Personnel131Faculty Personnel270Security Personnel4	-				
Bad Checks00.0Bad Checks00.0Curfew/Vagrancy00.0Disorderly Conduct00.0DUI00.0Drunkenness00.0Family-Non Violent00.0Liquor Law Violations00.0Peeping Tom00.0Trespass00.0All Other Offenses00.02014 Fall Term Campus PopulationUndergraduate Enrollment3,794Graduate Enrollment0Staff Personnel131Faculty Personnel270Security Personnel4	Weapon Law Violations	0	0.0	0	0.0
Curfew/Vagrancy 0 0.0 Disorderly Conduct 0 0.0 DUI 0 0.0 Drunkenness 0 0.0 Family-Non Violent 0 0.0 Liquor Law Violations 0 0.0 Peeping Tom 0 0.0 Trespass 0 0.0 All Other Offenses 0 0.0 2014 Fall Term Campus Population 0 0.0 Undergraduate Enrollment 3,794 3,794 Graduate Enrollment 0 270 Staff Personnel 131 131 Faculty Personnel 270 270 Security Personnel 4 4	GROUP B OFFENSES	Offe	nses	Rate pe	er 1,000
Disorderly Conduct 0 0.0 DUI 0 0.0 Drunkenness 0 0.0 Family-Non Violent 0 0.0 Liquor Law Violations 0 0.0 Peeping Tom 0 0.0 Trespass 0 0.0 All Other Offenses 0 0.0 2014 Fall Term Campus Population Undergraduate Enrollment 3,794 Graduate Enrollment 0 311 Faculty Personnel 131 Faculty Personnel 270 270 Security Personnel 4 4			0		0.0
DUI 0 0.0 Drunkenness 0 0.0 Family-Non Violent 0 0.0 Liquor Law Violations 0 0.0 Peeping Tom 0 0.0 Trespass 0 0.0 All Other Offenses 0 0.0 2014 Fall Term Campus Population 3,794 Graduate Enrollment 0 3 Staff Personnel 131 131 Faculty Personnel 270 270 Security Personnel 4 4	Curfew/Vagrancy		0		0.0
Drunkenness0Drunkenness0Family-Non Violent0Liquor Law Violations0Peeping Tom0Trespass0All Other Offenses02014 Fall Term Campus PopulationUndergraduate Enrollment3,794Graduate Enrollment0Staff Personnel131Faculty Personnel270Security Personnel4	-		-		0.0
Family-Non Violent00.0Liquor Law Violations00.0Peeping Tom00.0Trespass00.0All Other Offenses00.02014 Fall Term Campus PopulationUndergraduate Enrollment3,794Graduate Enrollment0Staff Personnel131Faculty Personnel270Security Personnel4			-		
Liquor Law Violations0Peeping Tom0Trespass0All Other Offenses02014 Fall Term Campus PopulationUndergraduate EnrollmentUndergraduate Enrollment3,794Graduate Enrollment0Staff Personnel131Faculty Personnel270Security Personnel4					
Peeping Tom00.0Trespass00.0All Other Offenses00.02014 Fall Term Campus PopulationUndergraduate Enrollment3,794Graduate Enrollment0Staff Personnel131Faculty Personnel270Security Personnel4	-		-		
Trespass00.0All Other Offenses00.0 2014 Fall Term Campus Population Undergraduate Enrollment3,794Graduate Enrollment0Staff Personnel131Faculty Personnel270Security Personnel4					
All Other Offenses00.02014 Fall Term Campus PopulationUndergraduate Enrollment3,794Graduate Enrollment0Staff Personnel131Faculty Personnel270Security Personnel4					
2014 Fall Term Campus PopulationUndergraduate Enrollment3,794Graduate Enrollment0Staff Personnel131Faculty Personnel270Security Personnel4	•				
Undergraduate Enrollment3,794Graduate Enrollment0Staff Personnel131Faculty Personnel270Security Personnel4			0		0.0
Graduate Enrollment0Staff Personnel131Faculty Personnel270Security Personnel4					
Staff Personnel131Faculty Personnel270Security Personnel4	, °				3,794
Faculty Personnel270Security Personnel4	Graduate Enrollment				0
Security Personnel 4	Staff Personnel				131
	Faculty Personnel				270
	Security Personnel				4
	Total Campus Population				4,199



Nashville State Community College - 2014

GROUP A OFFENSES	Offense	Rate per 1,000	Cleared	% Cleared
Homicide Offenses (Total)	0	0.0	0	0.0
Murder	0	0.0	0	0.0
Negligent Manslaughter	0	0.0	0	0.0
Kidnapping/Abduction	0	0.0	0	0.0
Sex Offenses (Forcible) (Total)	0	0.0	0	0.0
Forcible Rape	0	0.0	0	0.0
Forcible Sodomy	0	0.0	0	0.0
Sexual Assault W/Object	0	0.0	0	0.0
Forcible Fondling	0	0.0	0	0.0
Robbery	0	0.0	0	0.0
Assault Offenses (Total)	1	0.2	1	100.0
Aggravated Assault	0	0.0	0	0.0
Simple Assault	1	0.2	1	100.0
Intimidation	0	0.0	0	0.0
Stalking	0	0.0	0	0.0
Arson	0	0.0	0	0.0
Extortion/Blackmail	0	0.0	0	0.0
Burglary	0	0.0	0	0.0
Larceny/Theft Offenses (Total)	7	1.1	3	42.9
Theft - Pocket-picking	0	0.0	0	0.0
Theft - Purse Snatching	0	0.0	0	0.0
Theft - Shoplifting	0	0.0	0	0.0
Theft From Building	6	1.0	3	50.0
Theft From Coin Machine	0	0.0	0	0.0
Theft From Motor Vehicle	0	0.0	0	0.0
Theft of Motor Vehicle Parts	1	0.2	0	0.0
Theft - All Other Larceny	0	0.0	0	0.0
Motor Vehicle Theft	0	0.0	0	0.0
Counterfeiting/Forgery	0	0.0	0	0.0
Fraud Offenses (Total)	0	0.0	0	0.0
Fraud - False Pretenses	0	0.0	0	0.0
Fraud - Credit Card/ATM	0	0.0	0	0.0
Fraud - Impersonation	0	0.0	0	0.0
Fraud - Welfare	0	0.0	0	0.0
Fraud - Wire	0	0.0	0	0.0
Embezzlement	0	0.0	0	0.0
Stolen Property Offenses	0	0.0	0	0.0
Destruction/Damage/Vandalism	0	0.0	0	0.0
Drug/Narcotic Violations (Total)	0	0.0	0	0.0
Drug/Narcotic Violations	0	0.0	0	0.0
Drug/Narcotic Equipment Violations	0	0.0	0	0.0

GROUP A OFFENSES	Offense	Rate per 1,000	Cleared	% Cleared
Sex Offenses (Nonforcible) (Total)	0	0.0	0	0.0
Incest	0	0.0	0	0.0
Statutory Rape	0	0.0	0	0.0
Pornography/Obscene Material	0	0.0	0	0.0
Gambling Offenses (Total)	0	0.0	0	0.0
Gambling - Betting/Wagering	0	0.0	0	0.0
Gambling - Operating/Promoting	0	0.0	0	0.0
Gambling - Equipment Violations	0	0.0	0	0.0
Gambling - Sports Tampering	0	0.0	0	0.0
Prostitution Offenses (Total)	0	0.0	0	0.0
Prostitution	0	0.0	0	0.0
Prostitution Assisting/Promoting	0	0.0	0	0.0
Purchasing Prostitution	0	0.0	0 0	0.0
Human Trafficking Offenses (Total)		0.0	_	0.0
Commercial Sex Acts	0	0.0	0	0.0
Involuntary Servitude	0	0.0	0	0.0
Bribery	0	0.0	0	0.0
Weapon Law Violations	0	0.0	0	0.0
GROUP B OFFENSES	Offer	nses	Rate pe	er 1,000
Bad Checks		0		0.0
Curfew/Vagrancy		0		0.0
Disorderly Conduct		2		0.3
DUI		0		0.0
Drunkenness		0		0.0
Family-Non Violent		0		0.0
Liquor Law Violations		0		0.0
Peeping Tom		0		0.0
Trespass All Other Offenses		0 0		0.0 0.0
2014 Fall Term Campus Population	1	0		0.0
				5,740
Undergraduate Enrollment				0.740
Undergraduate Enrollment				
Graduate Enrollment				0
Graduate Enrollment Staff Personnel				0 227
Graduate Enrollment Staff Personnel Faculty Personnel				0 227 177
Graduate Enrollment Staff Personnel				0 227

Northeast State Community College - 2014

GROUP A OFFENSES	Offense	Rate per 1,000	Cleared	% Cleared
Homicide Offenses (Total)	0	0.0	0	0.0
Murder	0	0.0	0	0.0
Negligent Manslaughter	0	0.0	0	0.0
Kidnapping/Abduction	0	0.0	0	0.0
Sex Offenses (Forcible) (Total)	0	0.0	0	0.0
Forcible Rape	0	0.0	0	0.0
Forcible Sodomy	0	0.0	0	0.0
Sexual Assault W/Object	0	0.0	0	0.0
Forcible Fondling	0	0.0	0	0.0
Robbery	0	0.0	0	0.0
Assault Offenses (Total)	0	0.0	0	0.0
Aggravated Assault	0	0.0	0	0.0
Simple Assault	0	0.0	0	0.0
Intimidation	0	0.0	0	0.0
Stalking	0	0.0	0	0.0
Arson	0	0.0	0	0.0
Extortion/Blackmail	0	0.0	0	0.0
Burglary	1	0.2	0	0.0
Larceny/Theft Offenses (Total)	19	4.2	5	26.3
Theft - Pocket-picking	0	0.0	0	0.0
Theft - Purse Snatching	0	0.0	0	0.0
Theft - Shoplifting	1	0.2	0	0.0
Theft From Building	10	2.2	5	50.0
Theft From Coin Machine	7	1.6	0	0.0
Theft From Motor Vehicle	0	0.0	0	0.0
Theft of Motor Vehicle Parts	0	0.0	0	0.0
Theft - All Other Larceny	1	0.2	0	0.0
Motor Vehicle Theft	0	0.0	0	0.0
Counterfeiting/Forgery	0	0.0	0	0.0
Fraud Offenses (Total)	0	0.0	0	0.0
Fraud - False Pretenses	0	0.0	0	0.0
Fraud - Credit Card/ATM	0	0.0	0	0.0
Fraud - Impersonation	0	0.0	0	0.0
Fraud - Welfare	0	0.0	0	0.0
Fraud - Wire	0	0.0	0	0.0
Embezzlement	0	0.0	0	0.0
Stolen Property Offenses	0	0.0	0	0.0
Destruction/Damage/Vandalism	4	0.9	0	0.0
Drug/Narcotic Violations (Total)	0	0.0	0	0.0
Drug/Narcotic Violations	0	0.0	0	0.0
Drug/Narcotic Equipment Violations	0	0.0	0	0.0

GROUP A OFFENSES	Offense	Rate per 1,000	Cleared	% Cleared
Sex Offenses (Nonforcible) (Total)	0	0.0	0	0.0
Incest	0	0.0	0	0.0
Statutory Rape	0	0.0	0	0.0
Pornography/Obscene Material	0	0.0	0	0.0
Gambling Offenses (Total)	0	0.0	0	0.0
Gambling - Betting/Wagering	0	0.0	0	0.0
Gambling - Operating/Promoting	0	0.0	0	0.0
Gambling - Equipment Violations	0	0.0	0	0.0
Gambling - Sports Tampering	0	0.0	0	0.0
Prostitution Offenses (Total)	0	0.0	0	0.0
Prostitution	0	0.0	0	0.0
Prostitution Assisting/Promoting	0	0.0	0	0.0
Purchasing Prostitution	0	0.0	0	0.0
Human Trafficking Offenses (Total)	0	0.0	0	0.0
Commercial Sex Acts	0	0.0	0	0.0
Involuntary Servitude	0	0.0	0	0.0
Bribery	0	0.0	0	0.0
Weapon Law Violations	0	0.0	0	0.0
GROUP B OFFENSES	Offe	nses	Rate pe	er 1,000
Bad Checks		0		0.0
Curfew/Vagrancy		0		0.0
Disorderly Conduct		0		0.0
DUI		0		0.0
Drunkenness		0		0.0
Family-Non Violent		0		0.0
Liquor Law Violations		0		0.0
Peeping Tom		0		0.0
Trespass		0		0.0
All Other Offenses		1		0.2
2014 Fall Term Campus Population				
Undergraduate Enrollment				3,873
Graduate Enrollment				0
Staff Personnel				328
Faculty Personnel				259
Security Personnel				18
Total Campus Population				4,478

Pellissippi State Community College - 2014

GROUP A OFFENSES	Offense	Rate per 1,000	Cleared	% Cleared
Homicide Offenses (Total)	0	0.0	0	0.0
Murder	0	0.0	0	0.0
Negligent Manslaughter	0	0.0	0	0.0
Kidnapping/Abduction	0	0.0	0	0.0
Sex Offenses (Forcible) (Total)	0	0.0	0	0.0
Forcible Rape	0	0.0	0	0.0
Forcible Sodomy	0	0.0	0	0.0
Sexual Assault W/Object	0	0.0	0	0.0
Forcible Fondling	0	0.0	0	0.0
Robbery	0	0.0	0	0.0
Assault Offenses (Total)	11	1.1	2	18.2
Aggravated Assault	2	0.2	1	50.0
Simple Assault	1	0.1	1	100.0
Intimidation	6	0.6	0	0.0
Stalking	2	0.2	0	0.0
Arson	0	0.0	0	0.0
Extortion/Blackmail	0	0.0	0	0.0
Burglary	1	0.1	0	0.0
Larceny/Theft Offenses (Total)	32	3.3	0	0.0
Theft - Pocket-picking	0	0.0	0	0.0
Theft - Purse Snatching	0	0.0	0	0.0
Theft - Shoplifting	1	0.1	0	0.0
Theft From Building	21	2.2	0	0.0
Theft From Coin Machine	0	0.0	0	0.0
Theft From Motor Vehicle	3	0.3	0	0.0
Theft of Motor Vehicle Parts	1	0.1	0	0.0
Theft - All Other Larceny	6	0.6	0	0.0
Motor Vehicle Theft	0	0.0	0	0.0
Counterfeiting/Forgery	0	0.0	0	0.0
Fraud Offenses (Total)	1	0.1	0	0.0
Fraud - False Pretenses	0	0.0	0	0.0
Fraud - Credit Card/ATM	1	0.1	0	0.0
Fraud - Impersonation	0	0.0	0	0.0
Fraud - Welfare	0	0.0	0	0.0
Fraud - Wire	0	0.0	0	0.0
Embezzlement	1	0.1	1	100.0
Stolen Property Offenses	0	0.0	0	0.0
Destruction/Damage/Vandalism	9	0.9	0	0.0
Drug/Narcotic Violations (Total)	1	0.1	0	0.0
Drug/Narcotic Violations	1	0.1	0	0.0
Drug/Narcotic Equipment Violations	0	0.0	0	0.0

GROUP A OFFENSES	Offense	Rate per 1,000	Cleared	% Cleared
Sex Offenses (Nonforcible) (Total)	0	0.0	0	0.0
Incest	0	0.0	0	0.0
Statutory Rape	0	0.0	0	0.0
Pornography/Obscene Material	0	0.0	0	0.0
Gambling Offenses (Total)	0	0.0	0	0.0
Gambling - Betting/Wagering	0	0.0	0	0.0
Gambling - Operating/Promoting	0	0.0	0	0.0
Gambling - Equipment Violations	0	0.0	0	0.0
Gambling - Sports Tampering	0	0.0	0	0.0
Prostitution Offenses (Total)	0	0.0	0	0.0
Prostitution	0	0.0	0	0.0
Prostitution Assisting/Promoting	0	0.0	0	0.0
Purchasing Prostitution	0	0.0	0	0.0
Human Trafficking Offenses (Total)	0	0.0	0	0.0
Commercial Sex Acts	0	0.0	0	0.0
Involuntary Servitude	0	0.0	0	0.0
Bribery	0	0.0	0	0.0
Weapon Law Violations	3	0.3	1	33.3
GROUP B OFFENSES	Offei	nses	Rate pe	er 1,000
Bad Checks		0		0.0
Curfew/Vagrancy		0		0.0
Disorderly Conduct	1			0.1
DUI		0		0.0
Drunkenness		0 1		0.1
Drunkenness Family-Non Violent		0 1 0		0.1 0.0
Drunkenness Family-Non Violent Liquor Law Violations		0 1 0 0		0.1 0.0 0.0
Drunkenness Family-Non Violent Liquor Law Violations Peeping Tom		0 1 0 0		0.1 0.0 0.0 0.0
Drunkenness Family-Non Violent Liquor Law Violations Peeping Tom Trespass		0 1 0 0 0		0.1 0.0 0.0 0.0 0.0
Drunkenness Family-Non Violent Liquor Law Violations Peeping Tom Trespass All Other Offenses		0 1 0 0		0.1 0.0 0.0 0.0
Drunkenness Family-Non Violent Liquor Law Violations Peeping Tom Trespass All Other Offenses 2014 Fall Term Campus Population		0 1 0 0 0		0.1 0.0 0.0 0.0 0.0
Drunkenness Family-Non Violent Liquor Law Violations Peeping Tom Trespass All Other Offenses		0 1 0 0 0		0.1 0.0 0.0 0.0 0.0
Drunkenness Family-Non Violent Liquor Law Violations Peeping Tom Trespass All Other Offenses 2014 Fall Term Campus Population		0 1 0 0 0		0.1 0.0 0.0 0.0 0.0 0.1
Drunkenness Family-Non Violent Liquor Law Violations Peeping Tom Trespass All Other Offenses 2014 Fall Term Campus Population Undergraduate Enrollment		0 1 0 0 0		0.1 0.0 0.0 0.0 0.1 8,409
Drunkenness Family-Non Violent Liquor Law Violations Peeping Tom Trespass All Other Offenses 2014 Fall Term Campus Population Undergraduate Enrollment Graduate Enrollment		0 1 0 0 0		0.1 0.0 0.0 0.0 0.1 8,409 0
Drunkenness Family-Non Violent Liquor Law Violations Peeping Tom Trespass All Other Offenses 2014 Fall Term Campus Population Undergraduate Enrollment Graduate Enrollment Staff Personnel Faculty Personnel		0 1 0 0 0		0.1 0.0 0.0 0.0 0.1 8,409 0 590 562
Drunkenness Family-Non Violent Liquor Law Violations Peeping Tom Trespass All Other Offenses 2014 Fall Term Campus Population Undergraduate Enrollment Graduate Enrollment Staff Personnel		0 1 0 0 0		0.1 0.0 0.0 0.0 0.1 8,409 0 590

Pentecostal Theological Seminary - 2014

GROUP A OFFENSES	Offense	Rate per 1,000	Cleared	% Cleared
Homicide Offenses (Total)	0	0.0	0	0.0
Murder	0	0.0	0	0.0
Negligent Manslaughter	0	0.0	0	0.0
Kidnapping/Abduction	0	0.0	0	0.0
Sex Offenses (Forcible) (Total)	0	0.0	0	0.0
Forcible Rape	0	0.0	0	0.0
Forcible Sodomy	0	0.0	0	0.0
Sexual Assault W/Object	0	0.0	0	0.0
Forcible Fondling	0	0.0	0	0.0
Robbery	1	3.6	0	0.0
Assault Offenses (Total)	0	0.0	0	0.0
Aggravated Assault	0	0.0	0	0.0
Simple Assault	0	0.0	0	0.0
Intimidation	0	0.0	0	0.0
Stalking	0	0.0	0	0.0
Arson	0	0.0	0	0.0
Extortion/Blackmail	0	0.0	0	0.0
Burglary	1	3.6	0	0.0
Larceny/Theft Offenses (Total)	0	0.0	0	0.0
Theft - Pocket-picking	0	0.0	0	0.0
Theft - Purse Snatching	0	0.0	0	0.0
Theft - Shoplifting	0	0.0	0	0.0
Theft From Building	0	0.0	0	0.0
Theft From Coin Machine	0	0.0	0	0.0
Theft From Motor Vehicle	0	0.0	0	0.0
Theft of Motor Vehicle Parts	0	0.0	0	0.0
Theft - All Other Larceny	0	0.0	0	0.0
Motor Vehicle Theft	0	0.0	0	0.0
Counterfeiting/Forgery	0	0.0	0	0.0
Fraud Offenses (Total)	0	0.0	0	0.0
Fraud - False Pretenses	0	0.0	0	0.0
Fraud - Credit Card/ATM	0	0.0	0	0.0
Fraud - Impersonation	0	0.0	0	0.0
Fraud - Welfare	0	0.0	0	0.0
Fraud - Wire	0	0.0	0	0.0
Embezzlement	0	0.0	0	0.0
Stolen Property Offenses	0	0.0	0	0.0
Destruction/Damage/Vandalism	0	0.0	0	0.0
Drug/Narcotic Violations (Total)	0	0.0	0	0.0
Drug/Narcotic Violations	0	0.0	0	0.0
Drug/Narcotic Equipment Violations	0	0.0	0	0.0

GROUP A OFFENSES	Offense	Rate per 1,000	Cleared	% Cleared			
Sex Offenses (Nonforcible) (Total)	0	0.0	0	0.0			
Incest	0	0.0	0	0.0			
Statutory Rape	0	0.0	0	0.0			
Pornography/Obscene Material	0	0.0	0	0.0			
Gambling Offenses (Total)	0	0.0	0	0.0			
Gambling - Betting/Wagering	0	0.0	0	0.0			
Gambling - Operating/Promoting	0	0.0	0	0.0			
Gambling - Equipment Violations	0	0.0	0	0.0			
Gambling - Sports Tampering	0	0.0	0	0.0			
Prostitution Offenses (Total)	0	0.0	0	0.0			
Prostitution	0	0.0	0	0.0			
Prostitution Assisting/Promoting	0	0.0	0	0.0			
Purchasing Prostitution	0	0.0	0	0.0			
Human Trafficking Offenses (Total)	0	0.0	0	0.0			
Commercial Sex Acts	0	0.0	0	0.0			
Involuntary Servitude	0	0.0	0	0.0			
Bribery	0	0.0	0	0.0			
Weapon Law Violations	0	0.0	0	0.0			
GROUP B OFFENSES	Offe	nses	Rate pe	r 1,000			
Bad Checks		0		0.0			
Curfew/Vagrancy		0		0.0			
Disorderly Conduct		0		0.0			
DUI		0		0.0			
Drunkenness		0		0.0			
Family-Non Violent		0		0.0			
Liquor Law Violations		0		0.0			
Peeping Tom		0		0.0			
Trespass		0		0.0			
All Other Offenses 0 0.0							
		0					
2014 Fall Term Campus Population		0					
2014 Fall Term Campus Population Undergraduate Enrollment	1	0		0			
2014 Fall Term Campus Population Undergraduate Enrollment Graduate Enrollment		0		0 237			
2014 Fall Term Campus Population Undergraduate Enrollment Graduate Enrollment Staff Personnel	I	0		0 237 20			
2014 Fall Term Campus Population Undergraduate Enrollment Graduate Enrollment	1	0		0 237			
2014 Fall Term Campus Population Undergraduate Enrollment Graduate Enrollment Staff Personnel	I	0		0 237 20			

Rhodes College - 2014

GROUP A OFFENSES	Offense	Rate per 1,000	Cleared	% Cleared
Homicide Offenses (Total)	0	0.0	0	0.0
Murder	0	0.0	0	0.0
Negligent Manslaughter	0	0.0	0	0.0
Kidnapping/Abduction	1	0.4	1	100.0
Sex Offenses (Forcible) (Total)	17	6.1	11	64.7
Forcible Rape	11	4.0	7	63.6
Forcible Sodomy	1	0.4	1	100.0
Sexual Assault W/Object	0	0.0	0	0.0
Forcible Fondling	5	1.8	3	60.0
Robbery	0	0.0	0	0.0
Assault Offenses (Total)	14	5.0	3	21.4
Aggravated Assault	2	0.7	0	0.0
Simple Assault	7	2.5	1	14.3
Intimidation	0	0.0	0	0.0
Stalking	5	1.8	2	40.0
Arson	0	0.0	0	0.0
Extortion/Blackmail	0	0.0	0	0.0
Burglary	5	1.8	1	20.0
Larceny/Theft Offenses (Total)	54	19.4	7	13.0
Theft - Pocket-picking	0	0.0	0	0.0
Theft - Purse Snatching	0	0.0	0	0.0
Theft - Shoplifting	1	0.4	1	100.0
Theft From Building	36	12.9	5	13.9
Theft From Coin Machine	0	0.0	0	0.0
Theft From Motor Vehicle	0	0.0	0	0.0
Theft of Motor Vehicle Parts	1	0.4	1	100.0
Theft - All Other Larceny	16	5.7	0	0.0
Motor Vehicle Theft	0	0.0	0	0.0
Counterfeiting/Forgery	12	4.3	11	91.7
Fraud Offenses (Total)	0	0.0	0	0.0
Fraud - False Pretenses	0	0.0	0	0.0
Fraud - Credit Card/ATM	0	0.0	0	0.0
Fraud - Impersonation	0	0.0	0	0.0
Fraud - Welfare	0	0.0	0	0.0
Fraud - Wire	0	0.0	0	0.0
Embezzlement	0	0.0	0	0.0
Stolen Property Offenses	0	0.0	0	0.0
Destruction/Damage/Vandalism	8	2.9	2	25.0
Drug/Narcotic Violations (Total)	25	9.0	25	100.0
Drug/Narcotic Violations	15	5.4	15	100.0
Drug/Narcotic Equipment Violations	10	3.6	10	100.0

0 0 0	1,000 0.0 0.0	0 0	Cleared 0.0 0.0		
		0	0.0		
0					
	0.0	0	0.0		
1	0.4	1	100.0		
0	0.0	0	0.0		
0	0.0	0	0.0		
	0.0	-	0.0		
		-	0.0		
			0.0		
0	0.0	0	0.0		
0	0.0	0	0.0		
-		-	0.0		
-			0.0		
0	0.0	0	0.0		
0	0.0	0	0.0		
0	0.0	0	0.0		
0	0.0	0	0.0		
0	0.0	0	0.0		
Offer	nses	Rate pe	r 1,000		
	0		0.0		
	0		0.0		
	2		0.7		
	1		0.4		
	1		0.4		
	0		0.0		
			20.8		
	-		0.0		
	-		0.0		
	0		0.0		
			2,026		
			23		
48					
			214		
			-		
	0 0 0 0 0 0 0 0 0 0 0 0 0 0	0 0.0 0 0.0 1 0.0 0 00000000	0 0.0 0 0 0		

Roane State Community College - 2014

GROUP A OFFENSES	Offense	Rate per 1,000	Cleared	% Cleared
Homicide Offenses (Total)	0	0.0	0	0.0
Murder	0	0.0	0	0.0
Negligent Manslaughter	0	0.0	0	0.0
Kidnapping/Abduction	0	0.0	0	0.0
Sex Offenses (Forcible) (Total)	0	0.0	0	0.0
Forcible Rape	0	0.0	0	0.0
Forcible Sodomy	0	0.0	0	0.0
Sexual Assault W/Object	0	0.0	0	0.0
Forcible Fondling	0	0.0	0	0.0
Robbery	0	0.0	0	0.0
Assault Offenses (Total)	0	0.0	0	0.0
Aggravated Assault	0	0.0	0	0.0
Simple Assault	0	0.0	0	0.0
Intimidation	0	0.0	0	0.0
Stalking	0	0.0	0	0.0
Arson	0	0.0	0	0.0
Extortion/Blackmail	0	0.0	0	0.0
Burglary	0	0.0	0	0.0
Larceny/Theft Offenses (Total)	10	2.4	0	0.0
Theft - Pocket-picking	0	0.0	0	0.0
Theft - Purse Snatching	0	0.0	0	0.0
Theft - Shoplifting	0	0.0	0	0.0
Theft From Building	8	1.9	0	0.0
Theft From Coin Machine	0	0.0	0	0.0
Theft From Motor Vehicle	2	0.5	0	0.0
Theft of Motor Vehicle Parts	0	0.0	0	0.0
Theft - All Other Larceny	0	0.0	0	0.0
Motor Vehicle Theft	0	0.0	0	0.0
Counterfeiting/Forgery	0	0.0	0	0.0
Fraud Offenses (Total)	0	0.0	0	0.0
Fraud - False Pretenses	0	0.0	0	0.0
Fraud - Credit Card/ATM	0	0.0	0	0.0
Fraud - Impersonation	0	0.0	0	0.0
Fraud - Welfare	0	0.0	0	0.0
Fraud - Wire	0	0.0	0	0.0
Embezzlement	0	0.0	0	0.0
Stolen Property Offenses	0	0.0	0	0.0
Destruction/Damage/Vandalism	1	0.2	0	0.0
Drug/Narcotic Violations (Total)	0	0.0	0	0.0
Drug/Narcotic Violations	0	0.0	0	0.0
Drug/Narcotic Equipment Violations	0	0.0	0	0.0

GROUP A OFFENSES	Offense	Rate per 1,000	Cleared	% Cleared			
Sex Offenses (Nonforcible) (Total)	0	0.0	0	0.0			
Incest	0	0.0	0	0.0			
Statutory Rape	0	0.0	0	0.0			
Pornography/Obscene Material	0	0.0	0	0.0			
Gambling Offenses (Total)	0	0.0	0	0.0			
Gambling - Betting/Wagering	0	0.0	0	0.0			
Gambling - Operating/Promoting	0	0.0	0	0.0			
Gambling - Equipment Violations	0	0.0	0	0.0			
Gambling - Sports Tampering	0	0.0	0	0.0			
Prostitution Offenses (Total)	0	0.0	0	0.0			
Prostitution	0	0.0	0	0.0			
Prostitution Assisting/Promoting	0	0.0	0	0.0			
Purchasing Prostitution	0	0.0	0 0	0.0			
Human Trafficking Offenses (Total)		0.0	_	0.0			
Commercial Sex Acts	0	0.0	0	0.0			
Involuntary Servitude	0	0.0	0	0.0			
Bribery	0	0.0	0	0.0			
Weapon Law Violations	0	0.0	0	0.0			
GROUP B OFFENSES	Offe	nses	Rate pe	er 1,000			
Bad Checks		0		0.0			
Curfew/Vagrancy		0		0.0			
Disorderly Conduct		0		0.0			
DUI		0		0.0			
Drunkenness		0		0.0			
Family-Non Violent		0		0.0			
Liquor Law Violations		0		0.0			
Peeping Tom		0		0.0			
Trespass		0		0.0			
All Other Offenses 0 0.0							
		0		0.0			
2014 Fall Term Campus Population		0					
2014 Fall Term Campus Population Undergraduate Enrollment		0		3,504			
2014 Fall Term Campus Population Undergraduate Enrollment Graduate Enrollment		0		3,504 0			
2014 Fall Term Campus Population Undergraduate Enrollment Graduate Enrollment Staff Personnel		0		3,504 0 391			
2014 Fall Term Campus Population Undergraduate Enrollment Graduate Enrollment		0		3,504 0			

Southern Adventist University - 2014

GROUP A OFFENSES	Offense	Rate per 1,000	Cleared	% Cleared
Homicide Offenses (Total)	0	0.0	0	0.0
Murder	0	0.0	0	0.0
Negligent Manslaughter	0	0.0	0	0.0
Kidnapping/Abduction	0	0.0	0	0.0
Sex Offenses (Forcible) (Total)	1	0.4	0	0.0
Forcible Rape	0	0.0	0	0.0
Forcible Sodomy	0	0.0	0	0.0
Sexual Assault W/Object	0	0.0	0	0.0
Forcible Fondling	1	0.4	0	0.0
Robbery	1	0.4	0	0.0
Assault Offenses (Total)	1	0.4	0	0.0
Aggravated Assault	0	0.0	0	0.0
Simple Assault	0	0.0	0	0.0
Intimidation	1	0.4	0	0.0
Stalking	0	0.0	0	0.0
Arson	0	0.0	0	0.0
Extortion/Blackmail	0	0.0	0	0.0
Burglary	0	0.0	0	0.0
Larceny/Theft Offenses (Total)	32	11.4	0	0.0
Theft - Pocket-picking	0	0.0	0	0.0
Theft - Purse Snatching	0	0.0	0	0.0
Theft - Shoplifting	0	0.0	0	0.0
Theft From Building	18	6.4	0	0.0
Theft From Coin Machine	1	0.4	0	0.0
Theft From Motor Vehicle	2	0.7	0	0.0
Theft of Motor Vehicle Parts	0	0.0	0	0.0
Theft - All Other Larceny	11	3.9	0	0.0
Motor Vehicle Theft	0	0.0	0	0.0
Counterfeiting/Forgery	0	0.0	0	0.0
Fraud Offenses (Total)	0	0.0	0	0.0
Fraud - False Pretenses	0	0.0	0	0.0
Fraud - Credit Card/ATM	0	0.0	0	0.0
Fraud - Impersonation	0	0.0	0	0.0
Fraud - Welfare	0	0.0	0	0.0
Fraud - Wire	0	0.0	0	0.0
Embezzlement	0	0.0	0	0.0
Stolen Property Offenses	0	0.0	0	0.0
Destruction/Damage/Vandalism	6	2.1	1	16.7
Drug/Narcotic Violations (Total)	1	0.4	1	100.0
Drug/Narcotic Violations	1	0.4	1	100.0
Drug/Narcotic Equipment Violations	0	0.0	0	0.0

GROUP A OFFENSES	Offense	Rate per 1,000	Cleared	% Cleared	
Sex Offenses (Nonforcible) (Total)	0	0.0	0	0.0	
Incest	0	0.0	0	0.0	
Statutory Rape	0	0.0	0	0.0	
Pornography/Obscene Material	0	0.0	0	0.0	
Gambling Offenses (Total)	0	0.0	0	0.0	
Gambling - Betting/Wagering	0	0.0	0	0.0	
Gambling - Operating/Promoting	0	0.0	0	0.0	
Gambling - Equipment Violations	0	0.0	0	0.0	
Gambling - Sports Tampering	0	0.0	0	0.0	
Prostitution Offenses (Total)	0	0.0	0	0.0	
Prostitution	0	0.0	0	0.0	
Prostitution Assisting/Promoting	0	0.0	0	0.0	
Purchasing Prostitution	0	0.0	0	0.0	
Human Trafficking Offenses (Total)	0	0.0	0	0.0	
Commercial Sex Acts	0	0.0	0	0.0	
Involuntary Servitude	0	0.0	0	0.0	
Bribery	0	0.0	0	0.0	
Weapon Law Violations	0	0.0	0	0.0	
GROUP B OFFENSES	Offei	nses	Rate pe	er 1,000	
Bad Checks		0		0.0	
Curfew/Vagrancy		0		0.0	
Disorderly Conduct		0	0.0		
DUI		0		0.0	
Drunkenness		0		0.0	
Family-Non Violent		0		0.0	
Liquor Law Violations		0		0.0	
Peeping Tom		0		0.0	
Trespass		0		0.0	
All Other Offenses		0		0.0	
2014 Fall Term Campus Population					
Undergraduate Enrollment				2,243	
Graduate Enrollment				265	
Staff Personnel				337	
Faculty Personnel				174	
Security Personnel				8	

Southern College of Optometry - 2014

GROUP A OFFENSES	Offense	Rate per 1,000	Cleared	% Cleared
Homicide Offenses (Total)	0	0.0	0	0.0
Murder	0	0.0	0	0.0
Negligent Manslaughter	0	0.0	0	0.0
Kidnapping/Abduction	0	0.0	0	0.0
Sex Offenses (Forcible) (Total)	0	0.0	0	0.0
Forcible Rape	0	0.0	0	0.0
Forcible Sodomy	0	0.0	0	0.0
Sexual Assault W/Object	0	0.0	0	0.0
Forcible Fondling	0	0.0	0	0.0
Robbery	0	0.0	0	0.0
Assault Offenses (Total)	0	0.0	0	0.0
Aggravated Assault	0	0.0	0	0.0
Simple Assault	0	0.0	0	0.0
Intimidation	0	0.0	0	0.0
Stalking	0	0.0	0	0.0
Arson	0	0.0	0	0.0
Extortion/Blackmail	0	0.0	0	0.0
Burglary	0	0.0	0	0.0
Larceny/Theft Offenses (Total)	0	0.0	0	0.0
Theft - Pocket-picking	0	0.0	0	0.0
Theft - Purse Snatching	0	0.0	0	0.0
Theft - Shoplifting	0	0.0	0	0.0
Theft From Building	0	0.0	0	0.0
Theft From Coin Machine	0	0.0	0	0.0
Theft From Motor Vehicle	0	0.0	0	0.0
Theft of Motor Vehicle Parts	0	0.0	0	0.0
Theft - All Other Larceny	0	0.0	0	0.0
Motor Vehicle Theft	0	0.0	0	0.0
Counterfeiting/Forgery	0	0.0	0	0.0
Fraud Offenses (Total)	0	0.0	0	0.0
Fraud - False Pretenses	0	0.0	0	0.0
Fraud - Credit Card/ATM	0	0.0	0	0.0
Fraud - Impersonation	0	0.0	0	0.0
Fraud - Welfare	0	0.0	0	0.0
Fraud - Wire	0	0.0	0	0.0
Embezzlement	0	0.0	0	0.0
Stolen Property Offenses	0	0.0	0	0.0
Destruction/Damage/Vandalism	0	0.0	0	0.0
Drug/Narcotic Violations (Total)	1	1.4	1	100.0
Drug/Narcotic Violations	1	1.4	1	100.0
Drug/Narcotic Equipment Violations	0	0.0	0	0.0

GROUP A OFFENSES	Offense	Rate per 1,000	Cleared	% Cleared
Sex Offenses (Nonforcible) (Total)	0	,	0	0.0
Incest	0	0.0	0	0.0
Statutory Rape	0	0.0	0	0.0
Pornography/Obscene Material	0	0.0	0	0.0
Gambling Offenses (Total)	0	0.0	0	0.0
Gambling - Betting/Wagering	0	0.0	0	0.0
Gambling - Operating/Promoting	0	0.0	0	0.0
Gambling - Equipment Violations	0	0.0	0	0.0
Gambling - Sports Tampering	0		0	0.0
Prostitution Offenses (Total)	0		0	0.0
Prostitution	0		0	0.0
Prostitution Assisting/Promoting	0		0	0.0
Purchasing Prostitution	0		0	0.0
Human Trafficking Offenses (Total)	0		0	0.0
Commercial Sex Acts	0		0	0.0
Involuntary Servitude	0	0.0	0	0.0
Bribery	0		0	0.0
Weapon Law Violations	0	0.0	0	0.0
GROUP B OFFENSES	Offe	nses	Rate pe	er 1,000
Bad Checks		0		0.0
Curfew/Vagrancy		0		0.0
Disorderly Conduct		0		0.0
DUI		0		0.0
Drunkenness		0		0.0
Family-Non Violent		0		0.0
Liquor Law Violations		0		0.0
Peeping Tom		0		0.0
Trespass		0		0.0
All Other Offenses		0		0.0
2014 Fall Term Campus Population				
Undergraduate Enrollment				0
Graduate Enrollment				527
Staff Personnel				100
Faculty Personnel				80
Security Personnel				12
•				719
Total Campus Population				/19

Southwest Tennessee Community College - 2014

GROUP A OFFENSES	Offense	Rate per 1,000	Cleared	% Cleared
Homicide Offenses (Total)	0	0.0	0	0.0
Murder	0	0.0	0	0.0
Negligent Manslaughter	0	0.0	0	0.0
Kidnapping/Abduction	0	0.0	0	0.0
Sex Offenses (Forcible) (Total)	1	0.1	0	0.0
Forcible Rape	1	0.1	0	0.0
Forcible Sodomy	0	0.0	0	0.0
Sexual Assault W/Object	0	0.0	0	0.0
Forcible Fondling	0	0.0	0	0.0
Robbery	0	0.0	0	0.0
Assault Offenses (Total)	15	1.6	8	53.3
Aggravated Assault	1	0.1	0	0.0
Simple Assault	3	0.3	3	100.0
Intimidation	10	1.0	5	50.0
Stalking	1	0.1	0	0.0
Arson	0	0.0	0	0.0
Extortion/Blackmail	0	0.0	0	0.0
Burglary	0	0.0	0	0.0
Larceny/Theft Offenses (Total)	41	4.3	3	7.3
Theft - Pocket-picking	0	0.0	0	0.0
Theft - Purse Snatching	0	0.0	0	0.0
Theft - Shoplifting	2	0.2	2	100.0
Theft From Building	31	3.2	1	3.2
Theft From Coin Machine	0	0.0	0	0.0
Theft From Motor Vehicle	4	0.4	0	0.0
Theft of Motor Vehicle Parts	2	0.2	0	0.0
Theft - All Other Larceny	2	0.2	0	0.0
Motor Vehicle Theft	0	0.0	0	0.0
Counterfeiting/Forgery	0	0.0	0	0.0
Fraud Offenses (Total)	1	0.1	0	0.0
Fraud - False Pretenses	0	0.0	0	0.0
Fraud - Credit Card/ATM	1	0.1	0	0.0
Fraud - Impersonation	0	0.0	0	0.0
Fraud - Welfare	0	0.0	0	0.0
Fraud - Wire	0	0.0	0	0.0
Embezzlement	0	0.0	0	0.0
Stolen Property Offenses	0	0.0	0	0.0
Destruction/Damage/Vandalism	8	0.8	1	12.5
Drug/Narcotic Violations (Total)	0	0.0	0	0.0
Drug/Narcotic Violations	0	0.0	0	0.0
Drug/Narcotic Equipment Violations	0	0.0	0	0.0

GROUP A OFFENSES	Offense	Rate per 1,000	Cleared	% Cleared
Sex Offenses (Nonforcible) (Total)	0	0.0	0	0.0
Incest	0	0.0	0	0.0
Statutory Rape	0	0.0	0	0.0
Pornography/Obscene Material	0	0.0	0	0.0
Gambling Offenses (Total)	0	0.0	0	0.0
Gambling - Betting/Wagering	0	0.0	0	0.0
Gambling - Operating/Promoting	0	0.0	0	0.0
Gambling - Equipment Violations	0	0.0	0	0.0
Gambling - Sports Tampering	0	0.0	0	0.0
Prostitution Offenses (Total)	0	0.0	0	0.0
Prostitution	0	0.0	0	0.0
Prostitution Assisting/Promoting	0	0.0	0	0.0
Purchasing Prostitution	0	0.0	0 0	0.0
Human Trafficking Offenses (Total)		0.0	_	0.0
Commercial Sex Acts	0	0.0	0	0.0
Involuntary Servitude	0	0.0	0	0.0
Bribery	0	0.0 0.0	0	0.0
Weapon Law Violations			U	0.0
GROUP B OFFENSES	Offe	nses	Rate pe	er 1,000
Bad Checks		0		0.0
Curfew/Vagrancy		0		0.0
Disorderly Conduct		1		0.1
DUI		0		0.0
Drunkenness		0		0.0
Family-Non Violent		0		0.0
Liquor Law Violations		0		0.0
Deening Terr		0		
Peeping Tom		0		0.0
Trespass		1		0.1
Trespass All Other Offenses 2014 Fall Term Campus Population		1		0.1
Trespass All Other Offenses 2014 Fall Term Campus Population Undergraduate Enrollment		1		0.1 0.2 8,434
Trespass All Other Offenses 2014 Fall Term Campus Population Undergraduate Enrollment Graduate Enrollment		1		0.1 0.2 8,434 0
Trespass All Other Offenses 2014 Fall Term Campus Population Undergraduate Enrollment Graduate Enrollment Staff Personnel		1		0.1 0.2 8,434
Trespass All Other Offenses 2014 Fall Term Campus Population Undergraduate Enrollment Graduate Enrollment		1		0.1 0.2 8,434 0 570

Tennessee College of Applied Technology at Athens - 2014

GROUP A OFFENSES	Offense	Rate per 1,000	Cleared	% Cleared
Homicide Offenses (Total)	0	0.0	0	0.0
Murder	0	0.0	0	0.0
Negligent Manslaughter	0	0.0	0	0.0
Kidnapping/Abduction	0	0.0	0	0.0
Sex Offenses (Forcible) (Total)	0	0.0	0	0.0
Forcible Rape	0	0.0	0	0.0
Forcible Sodomy	0	0.0	0	0.0
Sexual Assault W/Object	0	0.0	0	0.0
Forcible Fondling	0	0.0	0	0.0
Robbery	0	0.0	0	0.0
Assault Offenses (Total)	0	0.0	0	0.0
Aggravated Assault	0	0.0	0	0.0
Simple Assault	0	0.0	0	0.0
Intimidation	0	0.0	0	0.0
Stalking	0	0.0	0	0.0
Arson	0	0.0	0	0.0
Extortion/Blackmail	0	0.0	0	0.0
Burglary	0	0.0	0	0.0
Larceny/Theft Offenses (Total)	1	2.2	0	0.0
Theft - Pocket-picking	0	0.0	0	0.0
Theft - Purse Snatching	0	0.0	0	0.0
Theft - Shoplifting	0	0.0	0	0.0
Theft From Building	0	0.0	0	0.0
Theft From Coin Machine	0	0.0	0	0.0
Theft From Motor Vehicle	1	2.2	0	0.0
Theft of Motor Vehicle Parts	0	0.0	0	0.0
Theft - All Other Larceny	0	0.0	0	0.0
Motor Vehicle Theft	1	2.2	1	100.0
Counterfeiting/Forgery	0	0.0	0	0.0
Fraud Offenses (Total)	0	0.0	0	0.0
Fraud - False Pretenses	0	0.0	0	0.0
Fraud - Credit Card/ATM	0	0.0	0	0.0
Fraud - Impersonation	0	0.0	0	0.0
Fraud - Welfare	0	0.0	0	0.0
Fraud - Wire	0	0.0	0	0.0
Embezzlement	0	0.0	0	0.0
Stolen Property Offenses	0	0.0	0	0.0
Destruction/Damage/Vandalism	1	2.2	0	0.0
Drug/Narcotic Violations (Total)	0	0.0	0	0.0
Drug/Narcotic Violations	0	0.0	0	0.0
Drug/Narcotic Equipment Violations	0	0.0	0	0.0

GROUP A OFFENSES	Offense	Rate per 1,000	Cleared	% Cleared
Sex Offenses (Nonforcible) (Total)	0	0.0	0	0.0
Incest	0	0.0	0	0.0
Statutory Rape	0	0.0	0	0.0
Pornography/Obscene Material	0	0.0	0	0.0
Gambling Offenses (Total)	0	0.0	0	0.0
Gambling - Betting/Wagering	0	0.0	0	0.0
Gambling - Operating/Promoting	0	0.0	0	0.0
Gambling - Equipment Violations	0	0.0	0	0.0
Gambling - Sports Tampering	0	0.0	0	0.0
Prostitution Offenses (Total)	0	0.0	0	0.0
Prostitution	0	0.0	0	0.0
Prostitution Assisting/Promoting	0	0.0	0	0.0
Purchasing Prostitution	0	0.0 0.0	0 0	0.0 0.0
Human Trafficking Offenses (Total)				
Commercial Sex Acts	0	0.0	0	0.0
Involuntary Servitude	0	0.0	0	0.0
Bribery	0	0.0	0	0.0
Weapon Law Violations	0	0.0	0	0.0
GROUP B OFFENSES	Offer	nses	Rate pe	r 1,000
Bad Checks		0		0.0
Curfew/Vagrancy		0		0.0
Disorderly Conduct		0		0.0
DUI		0		0.0
Drunkenness		0		0.0
Family-Non Violent		0		0.0
Liquor Law Violations		0		0.0
Peeping Tom		0		0.0
Trespass		0		0.0
•		~		
All Other Offenses		0		0.0
All Other Offenses 2014 Fall Term Campus Population		0		
All Other Offenses		0		421
All Other Offenses 2014 Fall Term Campus Population		0		
All Other Offenses 2014 Fall Term Campus Population Undergraduate Enrollment	<u> </u>	0		421
All Other Offenses 2014 Fall Term Campus Population Undergraduate Enrollment Graduate Enrollment		0		421 0
All Other Offenses 2014 Fall Term Campus Population Undergraduate Enrollment Graduate Enrollment Staff Personnel	<u> </u>	0		421 0 13



Tennessee College of Applied Technology at Covington - 2014

GROUP A OFFENSES	Offense	Rate per 1,000	Cleared	% Cleared
Homicide Offenses (Total)	0	0.0	0	0.0
Murder	0	0.0	0	0.0
Negligent Manslaughter	0	0.0	0	0.0
Kidnapping/Abduction	0	0.0	0	0.0
Sex Offenses (Forcible) (Total)	0	0.0	0	0.0
Forcible Rape	0	0.0	0	0.0
Forcible Sodomy	0	0.0	0	0.0
Sexual Assault W/Object	0	0.0	0	0.0
Forcible Fondling	0	0.0	0	0.0
Robbery	0	0.0	0	0.0
Assault Offenses (Total)	2	9.4	0	0.0
Aggravated Assault	0	0.0	0	0.0
Simple Assault	2	9.4	0	0.0
Intimidation	0	0.0	0	0.0
Stalking	0	0.0	0	0.0
Arson	0	0.0	0	0.0
Extortion/Blackmail	0	0.0	0	0.0
Burglary	0	0.0	0	0.0
Larceny/Theft Offenses (Total)	1	4.7	0	0.0
Theft - Pocket-picking	0	0.0	0	0.0
Theft - Purse Snatching	0	0.0	0	0.0
Theft - Shoplifting	0	0.0	0	0.0
Theft From Building	0	0.0	0	0.0
Theft From Coin Machine	0	0.0	0	0.0
Theft From Motor Vehicle	0	0.0	0	0.0
Theft of Motor Vehicle Parts	1	4.7	0	0.0
Theft - All Other Larceny	0	0.0	0	0.0
Motor Vehicle Theft	0	0.0	0	0.0
Counterfeiting/Forgery	0	0.0	0	0.0
Fraud Offenses (Total)	0	0.0	0	0.0
Fraud - False Pretenses	0	0.0	0	0.0
Fraud - Credit Card/ATM	0	0.0	0	0.0
Fraud - Impersonation	0	0.0	0	0.0
Fraud - Welfare	0	0.0	0	0.0
Fraud - Wire	0	0.0	0	0.0
Embezzlement	0	0.0	0	0.0
Stolen Property Offenses	0	0.0	0	0.0
Destruction/Damage/Vandalism	0	0.0	0	0.0
Drug/Narcotic Violations (Total)	0	0.0	0	0.0
Drug/Narcotic Violations	0	0.0	0	0.0
Drug/Narcotic Equipment Violations	0	0.0	0	0.0

GROUP A OFFENSES	Offense	Rate per 1,000	Cleared	% Cleared
Sex Offenses (Nonforcible) (Total)	0	0.0	0	0.0
Incest	0	0.0	0	0.0
Statutory Rape	0	0.0	0	0.0
Pornography/Obscene Material	0	0.0	0	0.0
Gambling Offenses (Total)	0	0.0	0	0.0
Gambling - Betting/Wagering	0	0.0	0	0.0
Gambling - Operating/Promoting	0	0.0	0	0.0
Gambling - Equipment Violations	0	0.0	0 0	0.0
Gambling - Sports Tampering Prostitution Offenses (Total)	0	0.0	0	0.0 0.0
· · · ·		0.0		
Prostitution Prostitution Assisting/Promoting	0	0.0 0.0	0 0	0.0 0.0
Purchasing Prostitution	0	0.0	0	0.0
Human Trafficking Offenses (Total)	0	0.0	0	0.0 0.0
Commercial Sex Acts	0	0.0	0	0.0
Involuntary Servitude	0	0.0	0	0.0
Bribery	0	0.0	0	0.0
Weapon Law Violations	0	0.0	0	0.0
GROUP B OFFENSES	Offe	nses	Rate pe	er 1,000
Bad Checks		0		0.0
Curfew/Vagrancy		0		0.0
Disorderly Conduct		0		0.0
DUI		0		0.0
Drunkenness		0		0.0
Family-Non Violent		0		0.0
Liquor Law Violations		0		0.0
Peeping Tom		0		0.0
Trespass		0 0		0.0
All Other Offenses 2014 Fall Term Campus Population		0		0.0
				402
Undergraduate Enrollment				193
Graduate Enrollment				0
Staff Personnel				8
Faculty Personnel				11
				0
Security Personnel				0

Tennessee College of Applied Technology at Crossville - 2014

GROUP A OFFENSES	Offense	Rate per 1,000	Cleared	% Cleared
Homicide Offenses (Total)	0	0.0	0	0.0
Murder	0	0.0	0	0.0
Negligent Manslaughter	0	0.0	0	0.0
Kidnapping/Abduction	0	0.0	0	0.0
Sex Offenses (Forcible) (Total)	0	0.0	0	0.0
Forcible Rape	0	0.0	0	0.0
Forcible Sodomy	0	0.0	0	0.0
Sexual Assault W/Object	0	0.0	0	0.0
Forcible Fondling	0	0.0	0	0.0
Robbery	0	0.0	0	0.0
Assault Offenses (Total)	3	9.7	0	0.0
Aggravated Assault	2	6.5	0	0.0
Simple Assault	0	0.0	0	0.0
Intimidation	0	0.0	0	0.0
Stalking	1	3.2	0	0.0
Arson	0	0.0	0	0.0
Extortion/Blackmail	0	0.0	0	0.0
Burglary	0	0.0	0	0.0
Larceny/Theft Offenses (Total)	0	0.0	0	0.0
Theft - Pocket-picking	0	0.0	0	0.0
Theft - Purse Snatching	0	0.0	0	0.0
Theft - Shoplifting	0	0.0	0	0.0
Theft From Building	0	0.0	0	0.0
Theft From Coin Machine	0	0.0	0	0.0
Theft From Motor Vehicle	0	0.0	0	0.0
Theft of Motor Vehicle Parts	0	0.0	0	0.0
Theft - All Other Larceny	0	0.0	0	0.0
Motor Vehicle Theft	0	0.0	0	0.0
Counterfeiting/Forgery	0	0.0	0	0.0
Fraud Offenses (Total)	0	0.0	0	0.0
Fraud - False Pretenses	0	0.0	0	0.0
Fraud - Credit Card/ATM	0	0.0	0	0.0
Fraud - Impersonation	0	0.0	0	0.0
Fraud - Welfare	0	0.0	0	0.0
Fraud - Wire	0	0.0	0	0.0
Embezzlement	0	0.0	0	0.0
Stolen Property Offenses	0	0.0	0	0.0
Destruction/Damage/Vandalism	0	0.0	0	0.0
Drug/Narcotic Violations (Total)	0	0.0	0	0.0
Drug/Narcotic Violations	0	0.0	0	0.0
Drug/Narcotic Equipment Violations	0	0.0	0	0.0

GROUP A OFFENSES	Offense	Rate per 1,000	Cleared	% Cleared
Sex Offenses (Nonforcible) (Total)	0	0.0	0	0.0
Incest	0	0.0	0	0.0
Statutory Rape	0	0.0	0	0.0
Pornography/Obscene Material	0	0.0	0	0.0
Gambling Offenses (Total)	0	0.0	0	0.0
Gambling - Betting/Wagering	0	0.0	0	0.0
Gambling - Operating/Promoting	0	0.0	0	0.0
Gambling - Equipment Violations	0	0.0	0	0.0
Gambling - Sports Tampering	0	0.0	0	0.0
Prostitution Offenses (Total)	0	0.0	0	0.0
Prostitution	0	0.0	0	0.0
Prostitution Assisting/Promoting	0	0.0	0	0.0
Purchasing Prostitution	0	0.0	0	0.0
Human Trafficking Offenses (Total)	0	0.0	0	0.0
Commercial Sex Acts	0	0.0	0	0.0
Involuntary Servitude	0	0.0	0	0.0
Bribery	0	0.0	0	0.0
Weapon Law Violations	0	0.0	0	0.0
GROUP B OFFENSES	Offer	nses	Rate pe	er 1,000
Bad Checks		0		0.0
Curfew/Vagrancy		0		0.0
Disorderly Conduct		0		0.0
DUI		0		0.0
Drunkenness		~ ~		
		0		
Family-Non Violent		0		0.0
Liquor Law Violations		0 0		0.0 0.0
Liquor Law Violations Peeping Tom		0 0 0		0.0 0.0 0.0
Liquor Law Violations Peeping Tom Trespass		0 0 0 0		0.0 0.0 0.0 0.0
Liquor Law Violations Peeping Tom Trespass All Other Offenses		0 0 0		0.0 0.0 0.0 0.0
Liquor Law Violations Peeping Tom Trespass All Other Offenses 2014 Fall Term Campus Population		0 0 0 0		0.0 0.0 0.0 0.0 0.0
Liquor Law Violations Peeping Tom Trespass All Other Offenses		0 0 0 0		0.0 0.0 0.0 0.0 0.0 0.0 268
Liquor Law Violations Peeping Tom Trespass All Other Offenses 2014 Fall Term Campus Population		0 0 0 0		0.0 0.0 0.0 0.0 0.0
Liquor Law Violations Peeping Tom Trespass All Other Offenses 2014 Fall Term Campus Population Undergraduate Enrollment		0 0 0 0		0.0 0.0 0.0 0.0 0.0 268
Liquor Law Violations Peeping Tom Trespass All Other Offenses 2014 Fall Term Campus Population Undergraduate Enrollment Graduate Enrollment		0 0 0 0		0.0 0.0 0.0 0.0 0.0 0.0 268 0 15
Liquor Law Violations Peeping Tom Trespass All Other Offenses 2014 Fall Term Campus Population Undergraduate Enrollment Graduate Enrollment Staff Personnel		0 0 0 0		0.0 0.0 0.0 0.0 0.0 0.0 268 0



Tennessee College of Applied Technology at Crump - 2014

GROUP A OFFENSES	Offense	Rate per 1,000	Cleared	% Cleared
Homicide Offenses (Total)	0	0.0	0	0.0
Murder	0	0.0	0	0.0
Negligent Manslaughter	0	0.0	0	0.0
Kidnapping/Abduction	0	0.0	0	0.0
Sex Offenses (Forcible) (Total)	0	0.0	0	0.0
Forcible Rape	0	0.0	0	0.0
Forcible Sodomy	0	0.0	0	0.0
Sexual Assault W/Object	0	0.0	0	0.0
Forcible Fondling	0	0.0	0	0.0
Robbery	0	0.0	0	0.0
Assault Offenses (Total)	0	0.0	0	0.0
Aggravated Assault	0	0.0	0	0.0
Simple Assault	0	0.0	0	0.0
Intimidation	0	0.0	0	0.0
Stalking	0	0.0	0	0.0
Arson	0	0.0	0	0.0
Extortion/Blackmail	0	0.0	0	0.0
Burglary	0	0.0	0	0.0
Larceny/Theft Offenses (Total)	0	0.0	0	0.0
Theft - Pocket-picking	0	0.0	0	0.0
Theft - Purse Snatching	0	0.0	0	0.0
Theft - Shoplifting	0	0.0	0	0.0
Theft From Building	0	0.0	0	0.0
Theft From Coin Machine	0	0.0	0	0.0
Theft From Motor Vehicle	0	0.0	0	0.0
Theft of Motor Vehicle Parts	0	0.0	0	0.0
Theft - All Other Larceny	0	0.0	0	0.0
Motor Vehicle Theft	0	0.0	0	0.0
Counterfeiting/Forgery	0	0.0	0	0.0
Fraud Offenses (Total)	0	0.0	0	0.0
Fraud - False Pretenses	0	0.0	0	0.0
Fraud - Credit Card/ATM	0	0.0	0	0.0
Fraud - Impersonation	0	0.0	0	0.0
Fraud - Welfare	0	0.0	0	0.0
Fraud - Wire	0	0.0	0	0.0
Embezzlement	0	0.0	0	0.0
Stolen Property Offenses	0	0.0	0	0.0
Destruction/Damage/Vandalism	0	0.0	0	0.0
Drug/Narcotic Violations (Total)	0	0.0	0	0.0
Drug/Narcotic Violations	0	0.0	0	0.0
Drug/Narcotic Equipment Violations	0	0.0	0	0.0

GROUP A OFFENSES	Offense	Rate per 1,000	Cleared	% Cleared
Sex Offenses (Nonforcible) (Total)	0	0.0	0	0.0
Incest	0	0.0	0	0.0
Statutory Rape	0	0.0	0	0.0
Pornography/Obscene Material	0	0.0	0	0.0
Gambling Offenses (Total)	0	0.0	0	0.0
Gambling - Betting/Wagering	0	0.0	0	0.0
Gambling - Operating/Promoting	0	0.0	0	0.0
Gambling - Equipment Violations	0	0.0	0	0.0
Gambling - Sports Tampering	0	0.0	0	0.0
Prostitution Offenses (Total)	0	0.0	0	0.0
Prostitution	0	0.0	0	0.0
Prostitution Assisting/Promoting	0	0.0	0	0.0
Purchasing Prostitution	0	0.0	0	0.0
Human Trafficking Offenses (Total)	0	0.0	0	0.0
Commercial Sex Acts	0	0.0	0	0.0
Involuntary Servitude	0	0.0	0	0.0
Bribery	0	0.0	0	0.0
Weapon Law Violations	0	0.0	0	0.0
GROUP B OFFENSES	Offer	nses	Rate pe	er 1,000
Bad Checks		0		0.0
Curfew/Vagrancy		0		0.0
Disorderly Conduct		0		
Disorderly Conduct DUI		0 0		0.0 0.0
Disorderly Conduct DUI Drunkenness		0 0 0		0.0 0.0
Disorderly Conduct DUI Drunkenness Family-Non Violent		0 0 0 0		0.0 0.0 0.0
Disorderly Conduct DUI Drunkenness Family-Non Violent Liquor Law Violations		0 0 0 0		0.0 0.0 0.0 0.0
Disorderly Conduct DUI Drunkenness Family-Non Violent Liquor Law Violations Peeping Tom		0 0 0 0 0		0.0 0.0 0.0 0.0 0.0
Disorderly Conduct DUI Drunkenness Family-Non Violent Liquor Law Violations Peeping Tom Trespass		0 0 0 0 0 0		0.0 0.0 0.0 0.0 0.0 0.0
Disorderly Conduct DUI Drunkenness Family-Non Violent Liquor Law Violations Peeping Tom Trespass All Other Offenses		0 0 0 0 0		0.0 0.0 0.0 0.0 0.0 0.0
Disorderly Conduct DUI Drunkenness Family-Non Violent Liquor Law Violations Peeping Tom Trespass All Other Offenses 2014 Fall Term Campus Population		0 0 0 0 0 0		0.0 0.0 0.0 0.0 0.0 0.0
Disorderly Conduct DUI Drunkenness Family-Non Violent Liquor Law Violations Peeping Tom Trespass All Other Offenses 2014 Fall Term Campus Population Undergraduate Enrollment		0 0 0 0 0 0		0.0 0.0 0.0 0.0 0.0 0.0 288
Disorderly Conduct DUI Drunkenness Family-Non Violent Liquor Law Violations Peeping Tom Trespass All Other Offenses 2014 Fall Term Campus Population		0 0 0 0 0 0		0.0 0.0 0.0 0.0 0.0 0.0
Disorderly Conduct DUI Drunkenness Family-Non Violent Liquor Law Violations Peeping Tom Trespass All Other Offenses 2014 Fall Term Campus Population Undergraduate Enrollment		0 0 0 0 0 0		0.0 0.0 0.0 0.0 0.0 0.0 288
Disorderly Conduct DUI Drunkenness Family-Non Violent Liquor Law Violations Peeping Tom Trespass All Other Offenses 2014 Fall Term Campus Population Undergraduate Enrollment Graduate Enrollment		0 0 0 0 0 0		0.0 0.0 0.0 0.0 0.0 0.0 0.0 288 0
Disorderly Conduct DUI Drunkenness Family-Non Violent Liquor Law Violations Peeping Tom Trespass All Other Offenses 2014 Fall Term Campus Population Undergraduate Enrollment Graduate Enrollment Staff Personnel		0 0 0 0 0 0		0.0 0.0 0.0 0.0 0.0 0.0 0.0 288 0 9



Tennessee College of Applied Technology at Dickson - 2014

GROUP A OFFENSES	Offense	Rate per 1,000	Cleared	% Cleared
Homicide Offenses (Total)	0	0.0	0	0.0
Murder	0	0.0	0	0.0
Negligent Manslaughter	0	0.0	0	0.0
Kidnapping/Abduction	0	0.0	0	0.0
Sex Offenses (Forcible) (Total)	0	0.0	0	0.0
Forcible Rape	0	0.0	0	0.0
Forcible Sodomy	0	0.0	0	0.0
Sexual Assault W/Object	0	0.0	0	0.0
Forcible Fondling	0	0.0	0	0.0
Robbery	0	0.0	0	0.0
Assault Offenses (Total)	1	2.0	1	100.0
Aggravated Assault	0	0.0	0	0.0
Simple Assault	0	0.0	0	0.0
Intimidation	1	2.0	1	100.0
Stalking	0	0.0	0	0.0
Arson	0	0.0	0	0.0
Extortion/Blackmail	0	0.0	0	0.0
Burglary	0	0.0	0	0.0
Larceny/Theft Offenses (Total)	6	11.9	0	0.0
Theft - Pocket-picking	0	0.0	0	0.0
Theft - Purse Snatching	0	0.0	0	0.0
Theft - Shoplifting	0	0.0	0	0.0
Theft From Building	5	9.9	0	0.0
Theft From Coin Machine	0	0.0	0	0.0
Theft From Motor Vehicle	0	0.0	0	0.0
Theft of Motor Vehicle Parts	0	0.0	0	0.0
Theft - All Other Larceny	1	2.0	0	0.0
Motor Vehicle Theft	0	0.0	0	0.0
Counterfeiting/Forgery	0	0.0	0	0.0
Fraud Offenses (Total)	0	0.0	0	0.0
Fraud - False Pretenses	0	0.0	0	0.0
Fraud - Credit Card/ATM	0	0.0	0	0.0
Fraud - Impersonation	0	0.0	0	0.0
Fraud - Welfare	0	0.0	0	0.0
Fraud - Wire	0	0.0	0	0.0
Embezzlement	0	0.0	0	0.0
Stolen Property Offenses	0	0.0	0	0.0
Destruction/Damage/Vandalism	0	0.0	0	0.0
Drug/Narcotic Violations (Total)	1	2.0	1	100.0
Drug/Narcotic Violations	0	0.0	0	0.0
Drug/Narcotic Equipment Violations	1	2.0	1	100.0

GROUP A OFFENSES	Offense	Rate per 1,000	Cleared	% Cleared
Sex Offenses (Nonforcible) (Total)	0	0.0	0	0.0
Incest	0	0.0	0	0.0
Statutory Rape	0	0.0	0	0.0
Pornography/Obscene Material	0	0.0	0	0.0
Gambling Offenses (Total)	1	2.0	0	0.0
Gambling - Betting/Wagering	1	2.0	0	0.0
Gambling - Operating/Promoting	0	0.0	0	0.0
Gambling - Equipment Violations	0	0.0	0	0.0
Gambling - Sports Tampering	0	0.0	0	0.0 0.0
Prostitution Offenses (Total)	0	0.0	0	
Prostitution	0	0.0	0	0.0
Prostitution Assisting/Promoting	0	0.0 0.0	0 0	0.0 0.0
Purchasing Prostitution Human Trafficking Offenses (Total)	0	0.0 0.0	0	0.0 0.0
Commercial Sex Acts	0	0.0	0	0.0
Involuntary Servitude	0	0.0	0	0.0
Bribery	0	0.0 0.0	0 0	0.0 0.0
Weapon Law Violations	0	0.0	0	0.0
GROUP B OFFENSES	Offe	nses	Rate pe	er 1,000
Bad Checks		0		0.0
Curfew/Vagrancy		0		0.0
Disorderly Conduct		0		0.0
DUI		0		0.0
Drunkenness		0		0.0
Family-Non Violent		0		0.0
Liquor Law Violations		0		0.0
Peeping Tom		0		0.0
Trespass		0		0.0
All Other Offenses		0		0.0
2014 Fall Term Campus Population				
				453
Undergraduate Enrollment				
Undergraduate Enrollment Graduate Enrollment				0
•				0 21
Graduate Enrollment				-
Graduate Enrollment Staff Personnel				21



Tennessee College of Applied Technology at Elizabethton - 2014

GROUP A OFFENSES	Offense	Rate per 1,000	Cleared	% Cleared
Homicide Offenses (Total)	0	0.0	0	0.0
Murder	0	0.0	0	0.0
Negligent Manslaughter	0	0.0	0	0.0
Kidnapping/Abduction	0	0.0	0	0.0
Sex Offenses (Forcible) (Total)	0	0.0	0	0.0
Forcible Rape	0	0.0	0	0.0
Forcible Sodomy	0	0.0	0	0.0
Sexual Assault W/Object	0	0.0	0	0.0
Forcible Fondling	0	0.0	0	0.0
Robbery	0	0.0	0	0.0
Assault Offenses (Total)	0	0.0	0	0.0
Aggravated Assault	0	0.0	0	0.0
Simple Assault	0	0.0	0	0.0
Intimidation	0	0.0	0	0.0
Stalking	0	0.0	0	0.0
Arson	0	0.0	0	0.0
Extortion/Blackmail	0	0.0	0	0.0
Burglary	0	0.0	0	0.0
Larceny/Theft Offenses (Total)	0	0.0	0	0.0
Theft - Pocket-picking	0	0.0	0	0.0
Theft - Purse Snatching	0	0.0	0	0.0
Theft - Shoplifting	0	0.0	0	0.0
Theft From Building	0	0.0	0	0.0
Theft From Coin Machine	0	0.0	0	0.0
Theft From Motor Vehicle	0	0.0	0	0.0
Theft of Motor Vehicle Parts	0	0.0	0	0.0
Theft - All Other Larceny	0	0.0	0	0.0
Motor Vehicle Theft	0	0.0	0	0.0
Counterfeiting/Forgery	0	0.0	0	0.0
Fraud Offenses (Total)	0	0.0	0	0.0
Fraud - False Pretenses	0	0.0	0	0.0
Fraud - Credit Card/ATM	0	0.0	0	0.0
Fraud - Impersonation	0	0.0	0	0.0
Fraud - Welfare	0	0.0	0	0.0
Fraud - Wire	0	0.0	0	0.0
Embezzlement	0	0.0	0	0.0
Stolen Property Offenses	0	0.0	0	0.0
Destruction/Damage/Vandalism	0	0.0	0	0.0
Drug/Narcotic Violations (Total)	0	0.0	0	0.0
Drug/Narcotic Violations	0	0.0	0	0.0
Drug/Narcotic Equipment Violations	0	0.0	0	0.0

GROUP A OFFENSES	Offense	Rate per 1,000	Cleared	% Cleared
Sex Offenses (Nonforcible) (Total)	0	0.0	0	0.0
Incest	0	0.0	0	0.0
Statutory Rape	0	0.0	0	0.0
Pornography/Obscene Material	0	0.0	0	0.0
Gambling Offenses (Total)	0	0.0	0	0.0
Gambling - Betting/Wagering	0	0.0	0	0.0
Gambling - Operating/Promoting	0	0.0	0	0.0
Gambling - Equipment Violations	0	0.0	0	0.0
Gambling - Sports Tampering	0	0.0	0	0.0
Prostitution Offenses (Total)	0	0.0	0	0.0
Prostitution	0	0.0	0	0.0
Prostitution Assisting/Promoting Purchasing Prostitution	0	0.0	0 0	0.0 0.0
Human Trafficking Offenses (Total)	0	0.0 0.0	0	0.0 0.0
Commercial Sex Acts	0	0.0	0	0.0
Involuntary Servitude	0	0.0	0	0.0
Bribery		0.0	0	0.0
Weapon Law Violations	0	0.0	0	0.0
GROUP B OFFENSES	Offe		Rate pe	
Bad Checks		0		0.0
Curfew/Vagrancy		0		0.0
Disorderly Conduct		0		0.0
DUI		0		0.0
Drunkenness		0		0.0
Family-Non Violent		0		0.0
Liquor Law Violations		0		0.0
Peeping Tom		0		0.0
Trespass		0		0.0
All Other Offenses		0		0.0
2014 Fall Term Campus Population				
Undergraduate Enrollment				428
				428 0
Undergraduate Enrollment				-
Undergraduate Enrollment Graduate Enrollment				0
Undergraduate Enrollment Graduate Enrollment Staff Personnel				0 17

Tennessee College of Applied Technology at Harriman - 2014

GROUP A OFFENSES	Offense	Rate per 1,000	Cleared	% Cleared
Homicide Offenses (Total)	0	0.0	0	0.0
Murder	0	0.0	0	0.0
Negligent Manslaughter	0	0.0	0	0.0
Kidnapping/Abduction	0	0.0	0	0.0
Sex Offenses (Forcible) (Total)	0	0.0	0	0.0
Forcible Rape	0	0.0	0	0.0
Forcible Sodomy	0	0.0	0	0.0
Sexual Assault W/Object	0	0.0	0	0.0
Forcible Fondling	0	0.0	0	0.0
Robbery	0	0.0	0	0.0
Assault Offenses (Total)	0	0.0	0	0.0
Aggravated Assault	0	0.0	0	0.0
Simple Assault	0	0.0	0	0.0
Intimidation	0	0.0	0	0.0
Stalking	0	0.0	0	0.0
Arson	0	0.0	0	0.0
Extortion/Blackmail	0	0.0	0	0.0
Burglary	0	0.0	0	0.0
Larceny/Theft Offenses (Total)	0	0.0	0	0.0
Theft - Pocket-picking	0	0.0	0	0.0
Theft - Purse Snatching	0	0.0	0	0.0
Theft - Shoplifting	0	0.0	0	0.0
Theft From Building	0	0.0	0	0.0
Theft From Coin Machine	0	0.0	0	0.0
Theft From Motor Vehicle	0	0.0	0	0.0
Theft of Motor Vehicle Parts	0	0.0	0	0.0
Theft - All Other Larceny	0	0.0	0	0.0
Motor Vehicle Theft	0	0.0	0	0.0
Counterfeiting/Forgery	0	0.0	0	0.0
Fraud Offenses (Total)	0	0.0	0	0.0
Fraud - False Pretenses	0	0.0	0	0.0
Fraud - Credit Card/ATM	0	0.0	0	0.0
Fraud - Impersonation	0	0.0	0	0.0
Fraud - Welfare	0	0.0	0	0.0
Fraud - Wire	0	0.0	0	0.0
Embezzlement	0	0.0	0	0.0
Stolen Property Offenses	0	0.0	0	0.0
Destruction/Damage/Vandalism	0	0.0	0	0.0
Drug/Narcotic Violations (Total)	0	0.0	0	0.0
Drug/Narcotic Violations	0	0.0	0	0.0
Drug/Narcotic Equipment Violations	0	0.0	0	0.0

GROUP A OFFENSES	Offense	Rate per 1,000	Cleared	% Cleared
Sex Offenses (Nonforcible) (Total)	0	0.0	0	0.0
Incest	0	0.0	0	0.0
Statutory Rape	0	0.0	0	0.0
Pornography/Obscene Material	0	0.0	0	0.0
Gambling Offenses (Total)	0	0.0	0	0.0
Gambling - Betting/Wagering	0	0.0	0	0.0
Gambling - Operating/Promoting	0	0.0	0	0.0
Gambling - Equipment Violations	0	0.0	0	0.0
Gambling - Sports Tampering	0	0.0	0	0.0
Prostitution Offenses (Total)	0	0.0	0	0.0
Prostitution	0	0.0	0	0.0
Prostitution Assisting/Promoting	0	0.0	0	0.0
Purchasing Prostitution	0	0.0	0 0	0.0
Human Trafficking Offenses (Total)		0.0		0.0
Commercial Sex Acts	0	0.0	0	0.0
Involuntary Servitude	0	0.0	0	0.0
Bribery	0	0.0	0	0.0
Weapon Law Violations	0	0.0	U	0.0
GROUP B OFFENSES	Offer	nses	Rate pe	er 1,000
Bad Checks		0		0.0
Curfew/Vagrancy		0		0.0
Disorderly Conduct		0		0.0
DUI		0		0.0
Drunkenness		0		0.0
Family-Non Violent		0		0.0
Liquor Law Violations		0		0.0
Peeping Tom		0		0.0
Trespass		0		0.0
Trespass All Other Offenses				0.0 0.0
Trespass All Other Offenses 2014 Fall Term Campus Population		0		0.0
Trespass All Other Offenses 2014 Fall Term Campus Population Undergraduate Enrollment		0		
Trespass All Other Offenses 2014 Fall Term Campus Population		0		0.0
Trespass All Other Offenses 2014 Fall Term Campus Population Undergraduate Enrollment		0		0.0 246
Trespass All Other Offenses 2014 Fall Term Campus Population Undergraduate Enrollment Graduate Enrollment		0		0.0 246 0
Trespass All Other Offenses 2014 Fall Term Campus Population Undergraduate Enrollment Graduate Enrollment Staff Personnel		0		0.0 246 0 10

Tennessee College of Applied Technology at Hartsville - 2014

GROUP A OFFENSES	Offense	Rate per 1,000	Cleared	% Cleared
Homicide Offenses (Total)	0	0.0	0	0.0
Murder	0	0.0	0	0.0
Negligent Manslaughter	0	0.0	0	0.0
Kidnapping/Abduction	0	0.0	0	0.0
Sex Offenses (Forcible) (Total)	0	0.0	0	0.0
Forcible Rape	0	0.0	0	0.0
Forcible Sodomy	0	0.0	0	0.0
Sexual Assault W/Object	0	0.0	0	0.0
Forcible Fondling	0	0.0	0	0.0
Robbery	0	0.0	0	0.0
Assault Offenses (Total)	0	0.0	0	0.0
Aggravated Assault	0	0.0	0	0.0
Simple Assault	0	0.0	0	0.0
Intimidation	0	0.0	0	0.0
Stalking	0	0.0	0	0.0
Arson	0	0.0	0	0.0
Extortion/Blackmail	0	0.0	0	0.0
Burglary	0	0.0	0	0.0
Larceny/Theft Offenses (Total)	0	0.0	0	0.0
Theft - Pocket-picking	0	0.0	0	0.0
Theft - Purse Snatching	0	0.0	0	0.0
Theft - Shoplifting	0	0.0	0	0.0
Theft From Building	0	0.0	0	0.0
Theft From Coin Machine	0	0.0	0	0.0
Theft From Motor Vehicle	0	0.0	0	0.0
Theft of Motor Vehicle Parts	0	0.0	0	0.0
Theft - All Other Larceny	0	0.0	0	0.0
Motor Vehicle Theft	0	0.0	0	0.0
Counterfeiting/Forgery	0	0.0	0	0.0
Fraud Offenses (Total)	0	0.0	0	0.0
Fraud - False Pretenses	0	0.0	0	0.0
Fraud - Credit Card/ATM	0	0.0	0	0.0
Fraud - Impersonation	0	0.0	0	0.0
Fraud - Welfare	0	0.0	0	0.0
Fraud - Wire	0	0.0	0	0.0
Embezzlement	0	0.0	0	0.0
Stolen Property Offenses	0	0.0	0	0.0
Destruction/Damage/Vandalism	0	0.0	0	0.0
Drug/Narcotic Violations (Total)	0	0.0	0	0.0
Drug/Narcotic Violations	0	0.0	0	0.0
Drug/Narcotic Equipment Violations	0	0.0	0	0.0

GROUP A OFFENSES	Offense	Rate per 1,000	Cleared	% Cleared
Sex Offenses (Nonforcible) (Total)	0	0.0	0	0.0
Incest	0	0.0	0	0.0
Statutory Rape	0	0.0	0	0.0
Pornography/Obscene Material	0	0.0	0	0.0
Gambling Offenses (Total)	0	0.0	0	0.0
Gambling - Betting/Wagering	0	0.0	0	0.0
Gambling - Operating/Promoting	0	0.0	0	0.0
Gambling - Equipment Violations	0	0.0	0 0	0.0
Gambling - Sports Tampering	0	0.0	0	0.0 0.0
Prostitution Offenses (Total)		0.0		
Prostitution	0	0.0 0.0	0 0	0.0
Prostitution Assisting/Promoting Purchasing Prostitution	0	0.0	0	0.0 0.0
Human Trafficking Offenses (Total)	0	0.0 0.0	0	0.0 0.0
Commercial Sex Acts	0	0.0	0	0.0
Involuntary Servitude	0	0.0	0	0.0
Bribery	0	0.0	o	0.0
Weapon Law Violations	0	0.0	o	0.0
GROUP B OFFENSES	Offe	nses	Rate pe	er 1,000
Bad Checks		0		0.0
Curfew/Vagrancy		0		0.0
Disorderly Conduct		0		0.0
DUI		0		0.0
Drunkenness				
Drunkenness		0		0.0
Family-Non Violent		0 0		0.0 0.0
Family-Non Violent Liquor Law Violations		0		0.0 0.0
Family-Non Violent Liquor Law Violations Peeping Tom		0 0 0		0.0 0.0 0.0
Family-Non Violent Liquor Law Violations Peeping Tom Trespass		0 0 0 0		0.0 0.0 0.0 0.0
Family-Non Violent Liquor Law Violations Peeping Tom		0 0 0		0.0 0.0 0.0
Family-Non Violent Liquor Law Violations Peeping Tom Trespass		0 0 0 0		0.0 0.0 0.0 0.0
Family-Non Violent Liquor Law Violations Peeping Tom Trespass All Other Offenses		0 0 0 0		0.0 0.0 0.0 0.0
Family-Non Violent Liquor Law Violations Peeping Tom Trespass All Other Offenses 2014 Fall Term Campus Population		0 0 0 0		0.0 0.0 0.0 0.0 0.0
Family-Non Violent Liquor Law Violations Peeping Tom Trespass All Other Offenses 2014 Fall Term Campus Population Undergraduate Enrollment		0 0 0 0		0.0 0.0 0.0 0.0 0.0 440
Family-Non Violent Liquor Law Violations Peeping Tom Trespass All Other Offenses 2014 Fall Term Campus Population Undergraduate Enrollment Graduate Enrollment		0 0 0 0		0.0 0.0 0.0 0.0 0.0 0.0 440
Family-Non Violent Liquor Law Violations Peeping Tom Trespass All Other Offenses 2014 Fall Term Campus Population Undergraduate Enrollment Graduate Enrollment Staff Personnel		0 0 0 0		0.0 0.0 0.0 0.0 0.0 0.0 440 0 11

Tennessee College of Applied Technology at Hohenwald - 2014

GROUP A OFFENSES	Offense	Rate per 1,000	Cleared	% Cleared
Homicide Offenses (Total)	0	0.0	0	0.0
Murder	0	0.0	0	0.0
Negligent Manslaughter	0	0.0	0	0.0
Kidnapping/Abduction	0	0.0	0	0.0
Sex Offenses (Forcible) (Total)	0	0.0	0	0.0
Forcible Rape	0	0.0	0	0.0
Forcible Sodomy	0	0.0	0	0.0
Sexual Assault W/Object	0	0.0	0	0.0
Forcible Fondling	0	0.0	0	0.0
Robbery	0	0.0	0	0.0
Assault Offenses (Total)	0	0.0	0	0.0
Aggravated Assault	0	0.0	0	0.0
Simple Assault	0	0.0	0	0.0
Intimidation	0	0.0	0	0.0
Stalking	0	0.0	0	0.0
Arson	0	0.0	0	0.0
Extortion/Blackmail	0	0.0	0	0.0
Burglary	0	0.0	0	0.0
Larceny/Theft Offenses (Total)	0	0.0	0	0.0
Theft - Pocket-picking	0	0.0	0	0.0
Theft - Purse Snatching	0	0.0	0	0.0
Theft - Shoplifting	0	0.0	0	0.0
Theft From Building	0	0.0	0	0.0
Theft From Coin Machine	0	0.0	0	0.0
Theft From Motor Vehicle	0	0.0	0	0.0
Theft of Motor Vehicle Parts	0	0.0	0	0.0
Theft - All Other Larceny	0	0.0	0	0.0
Motor Vehicle Theft	0	0.0	0	0.0
Counterfeiting/Forgery	0	0.0	0	0.0
Fraud Offenses (Total)	0	0.0	0	0.0
Fraud - False Pretenses	0	0.0	0	0.0
Fraud - Credit Card/ATM	0	0.0	0	0.0
Fraud - Impersonation	0	0.0	0	0.0
Fraud - Welfare	0	0.0	0	0.0
Fraud - Wire	0	0.0	0	0.0
Embezzlement	0	0.0	0	0.0
Stolen Property Offenses	0	0.0	0	0.0
Destruction/Damage/Vandalism	0	0.0	0	0.0
Drug/Narcotic Violations (Total)	0	0.0	0	0.0
Drug/Narcotic Violations	0	0.0	0	0.0
Drug/Narcotic Equipment Violations	0	0.0	0	0.0

GROUP A OFFENSES	Offense	Rate per 1,000	Cleared	% Cleared
Sex Offenses (Nonforcible) (Total)	0	0.0	0	0.0
Incest	0	0.0	0	0.0
Statutory Rape	0	0.0	0	0.0
Pornography/Obscene Material	0	0.0	0	0.0
Gambling Offenses (Total)	0	0.0	0	0.0
Gambling - Betting/Wagering	0	0.0	0	0.0
Gambling - Operating/Promoting	0	0.0	0	0.0
Gambling - Equipment Violations	0	0.0	0 0	0.0
Gambling - Sports Tampering Prostitution Offenses (Total)	0	0.0	0	0.0 0.0
. ,		0.0		
Prostitution Prostitution Assisting/Promoting	0	0.0 0.0	0 0	0.0 0.0
Purchasing Prostitution	0	0.0	0	0.0
Human Trafficking Offenses (Total)	0	0.0	0	0.0
Commercial Sex Acts	0	0.0	0	0.0
Involuntary Servitude	0	0.0	0	0.0
Bribery	0	0.0	0	0.0
Weapon Law Violations	0	0.0	0	0.0
GROUP B OFFENSES	Offe	nses	Rate pe	er 1,000
Bad Checks		0		0.0
Curfew/Vagrancy		0		0.0
Disorderly Conduct		0		0.0
DUI		0		0.0
Drunkenness		0		0.0
Family-Non Violent		0		0.0
Liquor Law Violations		0		0.0
Peeping Tom		0		0.0
Trespass All Other Offenses		0 0		0.0 0.0
2014 Fall Term Campus Population		0		0.0
Undergraduate Enrollment				303
Graduate Enrollment				0
Staff Personnel				9
Faculty Personnel				9 18
Security Personnel				0
Total Campus Population				330
				330

Tennessee College of Applied Technology at Jacksboro - 2014

GROUP A OFFENSES	Offense	Rate per 1,000	Cleared	% Cleared
Homicide Offenses (Total)	0	0.0	0	0.0
Murder	0	0.0	0	0.0
Negligent Manslaughter	0	0.0	0	0.0
Kidnapping/Abduction	0	0.0	0	0.0
Sex Offenses (Forcible) (Total)	0	0.0	0	0.0
Forcible Rape	0	0.0	0	0.0
Forcible Sodomy	0	0.0	0	0.0
Sexual Assault W/Object	0	0.0	0	0.0
Forcible Fondling	0	0.0	0	0.0
Robbery	0	0.0	0	0.0
Assault Offenses (Total)	0	0.0	0	0.0
Aggravated Assault	0	0.0	0	0.0
Simple Assault	0	0.0	0	0.0
Intimidation	0	0.0	0	0.0
Stalking	0	0.0	0	0.0
Arson	0	0.0	0	0.0
Extortion/Blackmail	0	0.0	0	0.0
Burglary	0	0.0	0	0.0
Larceny/Theft Offenses (Total)	0	0.0	0	0.0
Theft - Pocket-picking	0	0.0	0	0.0
Theft - Purse Snatching	0	0.0	0	0.0
Theft - Shoplifting	0	0.0	0	0.0
Theft From Building	0	0.0	0	0.0
Theft From Coin Machine	0	0.0	0	0.0
Theft From Motor Vehicle	0	0.0	0	0.0
Theft of Motor Vehicle Parts	0	0.0	0	0.0
Theft - All Other Larceny	0	0.0	0	0.0
Motor Vehicle Theft	0	0.0	0	0.0
Counterfeiting/Forgery	0	0.0	0	0.0
Fraud Offenses (Total)	0	0.0	0	0.0
Fraud - False Pretenses	0	0.0	0	0.0
Fraud - Credit Card/ATM	0	0.0	0	0.0
Fraud - Impersonation	0	0.0	0	0.0
Fraud - Welfare	0	0.0	0	0.0
Fraud - Wire	0	0.0	0	0.0
Embezzlement	0	0.0	0	0.0
Stolen Property Offenses	0	0.0	0	0.0
Destruction/Damage/Vandalism	0	0.0	0	0.0
Drug/Narcotic Violations (Total)	0	0.0	0	0.0
Drug/Narcotic Violations	0	0.0	0	0.0
Drug/Narcotic Equipment Violations	0	0.0	0	0.0

GROUP A OFFENSES	Offense	Rate per 1,000	Cleared	% Cleared	
Sex Offenses (Nonforcible) (Total)	0	0.0	0	0.0	
Incest	0	0.0	0	0.0	
Statutory Rape	0	0.0	0	0.0	
Pornography/Obscene Material	0	0.0	0	0.0	
Gambling Offenses (Total)	0	0.0	0	0.0	
Gambling - Betting/Wagering	0	0.0	0	0.0	
Gambling - Operating/Promoting	0	0.0	0	0.0	
Gambling - Equipment Violations	0	0.0	0	0.0	
Gambling - Sports Tampering	0	0.0	0	0.0	
Prostitution Offenses (Total)	0	0.0	0	0.0	
Prostitution	0	0.0	0	0.0	
Prostitution Assisting/Promoting	0	0.0	0	0.0	
Purchasing Prostitution	0	0.0	0	0.0	
Human Trafficking Offenses (Total)	0	0.0	0	0.0	
Commercial Sex Acts	0	0.0	0	0.0	
Involuntary Servitude	0	0.0	0	0.0	
Bribery	0	0.0	0	0.0	
Weapon Law Violations	0	0.0	0	0.0	
GROUP B OFFENSES	Offer	nses	Rate pe	Rate per 1,000	
Bad Checks		0		0.0	
Curfew/Vagrancy		0		0.0	
Disorderly Conduct		0		0.0	
DUI		0		0.0	
Drunkenness		0		0.0	
Family-Non Violent		0		0.0 0.0	
Liquor Law Violations		0			
Peeping Tom		0		0.0	
Trespass		0		0.0	
Trespass		0		0.0	
Trespass All Other Offenses		0		0.0	
Trespass All Other Offenses 2014 Fall Term Campus Population		0		0.0 0.0	
Trespass All Other Offenses 2014 Fall Term Campus Population Undergraduate Enrollment		0		0.0 0.0 184	
Trespass All Other Offenses 2014 Fall Term Campus Population Undergraduate Enrollment Graduate Enrollment		0		0.0 0.0 184 0	
Trespass All Other Offenses 2014 Fall Term Campus Population Undergraduate Enrollment Graduate Enrollment Staff Personnel		0		0.0 0.0 184 0 8	

Tennessee College of Applied Technology at Jackson - 2014

GROUP A OFFENSES	Offense	Rate per 1,000	Cleared	% Cleared
Homicide Offenses (Total)	0	0.0	0	0.0
Murder	0	0.0	0	0.0
Negligent Manslaughter	0	0.0	0	0.0
Kidnapping/Abduction	0	0.0	0	0.0
Sex Offenses (Forcible) (Total)	0	0.0	0	0.0
Forcible Rape	0	0.0	0	0.0
Forcible Sodomy	0	0.0	0	0.0
Sexual Assault W/Object	0	0.0	0	0.0
Forcible Fondling	0	0.0	0	0.0
Robbery	0	0.0	0	0.0
Assault Offenses (Total)	0	0.0	0	0.0
Aggravated Assault	0	0.0	0	0.0
Simple Assault	0	0.0	0	0.0
Intimidation	0	0.0	0	0.0
Stalking	0	0.0	0	0.0
Arson	0	0.0	0	0.0
Extortion/Blackmail	0	0.0	0	0.0
Burglary	0	0.0	0	0.0
Larceny/Theft Offenses (Total)	0	0.0	0	0.0
Theft - Pocket-picking	0	0.0	0	0.0
Theft - Purse Snatching	0	0.0	0	0.0
Theft - Shoplifting	0	0.0	0	0.0
Theft From Building	0	0.0	0	0.0
Theft From Coin Machine	0	0.0	0	0.0
Theft From Motor Vehicle	0	0.0	0	0.0
Theft of Motor Vehicle Parts	0	0.0	0	0.0
Theft - All Other Larceny	0	0.0	0	0.0
Motor Vehicle Theft	0	0.0	0	0.0
Counterfeiting/Forgery	0	0.0	0	0.0
Fraud Offenses (Total)	0	0.0	0	0.0
Fraud - False Pretenses	0	0.0	0	0.0
Fraud - Credit Card/ATM	0	0.0	0	0.0
Fraud - Impersonation	0	0.0	0	0.0
Fraud - Welfare	0	0.0	0	0.0
Fraud - Wire	0	0.0	0	0.0
Embezzlement	0	0.0	0	0.0
Stolen Property Offenses	0	0.0	0	0.0
Destruction/Damage/Vandalism	1	1.8	0	0.0
Drug/Narcotic Violations (Total)	0	0.0	0	0.0
Drug/Narcotic Violations	0	0.0	0	0.0
Drug/Narcotic Equipment Violations	0	0.0	0	0.0

GROUP A OFFENSES	Offense	Rate per 1,000	Cleared	% Cleared	
Sex Offenses (Nonforcible) (Total)	0	0.0	0	0.0	
Incest	0	0.0	0	0.0	
Statutory Rape	0	0.0	0	0.0	
Pornography/Obscene Material	0	0.0	0	0.0	
Gambling Offenses (Total)	0	0.0	0	0.0	
Gambling - Betting/Wagering	0	0.0	0	0.0	
Gambling - Operating/Promoting	0	0.0	0	0.0	
Gambling - Equipment Violations	0	0.0	0	0.0	
Gambling - Sports Tampering	0	0.0	0	0.0	
Prostitution Offenses (Total)	0	0.0	0	0.0	
Prostitution	0	0.0	0	0.0	
Prostitution Assisting/Promoting	0	0.0	0	0.0	
Purchasing Prostitution	0	0.0	0	0.0	
Human Trafficking Offenses (Total)	0	0.0	0	0.0	
Commercial Sex Acts	0	0.0	0	0.0	
Involuntary Servitude	0	0.0	0	0.0	
Bribery	0	0.0	0	0.0	
Weapon Law Violations	0	0.0	0	0.0	
GROUP B OFFENSES	Offe	nses	Rate pe	per 1,000	
Bad Checks		0		0.0	
Curfew/Vagrancy		0		0.0	
Disorderly Conduct		0		0.0	
DUI		0		0.0	
Drunkenness		0		0.0	
Family-Non Violent		0		0.0	
Liquor Law Violations		0		0.0	
Peeping Tom		0		0.0	
Trespass		0		0.0	
All Other Offenses		0		0.0	
2014 Fall Term Campus Population					
Undergraduate Enrollment				500	
Graduate Enrollment				0	
Staff Personnel				21	
Faculty Personnel				23	
Security Personnel				0	
				~I	

Tennessee College of Applied Technology at Knoxville - 2014

GROUP A OFFENSES	Offense	Rate per 1,000	Cleared	% Cleared
Homicide Offenses (Total)	0	0.0	0	0.0
Murder	0	0.0	0	0.0
Negligent Manslaughter	0	0.0	0	0.0
Kidnapping/Abduction	0	0.0	0	0.0
Sex Offenses (Forcible) (Total)	0	0.0	0	0.0
Forcible Rape	0	0.0	0	0.0
Forcible Sodomy	0	0.0	0	0.0
Sexual Assault W/Object	0	0.0	0	0.0
Forcible Fondling	0	0.0	0	0.0
Robbery	0	0.0	0	0.0
Assault Offenses (Total)	1	1.4	0	0.0
Aggravated Assault	0	0.0	0	0.0
Simple Assault	1	1.4	0	0.0
Intimidation	0	0.0	0	0.0
Stalking	0	0.0	0	0.0
Arson	0	0.0	0	0.0
Extortion/Blackmail	0	0.0	0	0.0
Burglary	0	0.0	0	0.0
Larceny/Theft Offenses (Total)	4	5.5	0	0.0
Theft - Pocket-picking	0	0.0	0	0.0
Theft - Purse Snatching	0	0.0	0	0.0
Theft - Shoplifting	0	0.0	0	0.0
Theft From Building	1	1.4	0	0.0
Theft From Coin Machine	0	0.0	0	0.0
Theft From Motor Vehicle	0	0.0	0	0.0
Theft of Motor Vehicle Parts	3	4.2	0	0.0
Theft - All Other Larceny	0	0.0	0	0.0
Motor Vehicle Theft	0	0.0	0	0.0
Counterfeiting/Forgery	0	0.0	0	0.0
Fraud Offenses (Total)	0	0.0	0	0.0
Fraud - False Pretenses	0	0.0	0	0.0
Fraud - Credit Card/ATM	0	0.0	0	0.0
Fraud - Impersonation	0	0.0	0	0.0
Fraud - Welfare	0	0.0	0	0.0
Fraud - Wire	0	0.0	0	0.0
Embezzlement	0	0.0	0	0.0
Stolen Property Offenses	0	0.0	0	0.0
Destruction/Damage/Vandalism	0	0.0	0	0.0
Drug/Narcotic Violations (Total)	0	0.0	0	0.0
Drug/Narcotic Violations	0	0.0	0	0.0
Drug/Narcotic Equipment Violations	0	0.0	0	0.0

GROUP A OFFENSES	Offense	Rate per 1,000	Cleared	% Cleared
Sex Offenses (Nonforcible) (Total)	0	0.0	0	0.0
Incest	0	0.0	0	0.0
Statutory Rape	0	0.0	0	0.0
Pornography/Obscene Material	0	0.0	0	0.0
Gambling Offenses (Total)	0	0.0	0	0.0
Gambling - Betting/Wagering	0	0.0	0	0.0
Gambling - Operating/Promoting	0	0.0	0	0.0
Gambling - Equipment Violations	0	0.0	0	0.0
Gambling - Sports Tampering	0	0.0	0	0.0
Prostitution Offenses (Total)	0	0.0	0	0.0
Prostitution	0	0.0	0	0.0
Prostitution Assisting/Promoting	0	0.0	0	0.0
Purchasing Prostitution	0	0.0	0	0.0
Human Trafficking Offenses (Total)	0	0.0	0	0.0
Commercial Sex Acts	0	0.0	0	0.0
Involuntary Servitude	0	0.0	0	0.0
Bribery	0	0.0	0	0.0
Weapon Law Violations	0	0.0	0	0.0
GROUP B OFFENSES	Offe	nses	Rate pe	r 1,000
Bad Checks		0		0.0
Curfew/Vagrancy		0		0.0
Disorderly Conduct		0		0.0
DUI		0		0.0
Drunkenness		0		0.0
Family-Non Violent		0		0.0
Liquor Law Violations		0		0.0
Peeping Tom		0		0.0
Trespass All Other Offenses		0 0		0.0 0.0
				0.0
2014 Fall Term Campus Population		0		
		0		633
2014 Fall Term Campus Population	1	0		
2014 Fall Term Campus Population Undergraduate Enrollment Graduate Enrollment	1	0		0
2014 Fall Term Campus Population Undergraduate Enrollment Graduate Enrollment Staff Personnel	1			
2014 Fall Term Campus Population Undergraduate Enrollment Graduate Enrollment	L			0 24

Tennessee College of Applied Technology at Livingston - 2014

GROUP A OFFENSES	Offense	Rate per 1,000	Cleared	% Cleared
Homicide Offenses (Total)	0	0.0	0	0.0
Murder	0	0.0	0	0.0
Negligent Manslaughter	0	0.0	0	0.0
Kidnapping/Abduction	0	0.0	0	0.0
Sex Offenses (Forcible) (Total)	0	0.0	0	0.0
Forcible Rape	0	0.0	0	0.0
Forcible Sodomy	0	0.0	0	0.0
Sexual Assault W/Object	0	0.0	0	0.0
Forcible Fondling	0	0.0	0	0.0
Robbery	0	0.0	0	0.0
Assault Offenses (Total)	0	0.0	0	0.0
Aggravated Assault	0	0.0	0	0.0
Simple Assault	0	0.0	0	0.0
Intimidation	0	0.0	0	0.0
Stalking	0	0.0	0	0.0
Arson	0	0.0	0	0.0
Extortion/Blackmail	0	0.0	0	0.0
Burglary	0	0.0	0	0.0
Larceny/Theft Offenses (Total)	0	0.0	0	0.0
Theft - Pocket-picking	0	0.0	0	0.0
Theft - Purse Snatching	0	0.0	0	0.0
Theft - Shoplifting	0	0.0	0	0.0
Theft From Building	0	0.0	0	0.0
Theft From Coin Machine	0	0.0	0	0.0
Theft From Motor Vehicle	0	0.0	0	0.0
Theft of Motor Vehicle Parts	0	0.0	0	0.0
Theft - All Other Larceny	0	0.0	0	0.0
Motor Vehicle Theft	0	0.0	0	0.0
Counterfeiting/Forgery	0	0.0	0	0.0
Fraud Offenses (Total)	0	0.0	0	0.0
Fraud - False Pretenses	0	0.0	0	0.0
Fraud - Credit Card/ATM	0	0.0	0	0.0
Fraud - Impersonation	0	0.0	0	0.0
Fraud - Welfare	0	0.0	0	0.0
Fraud - Wire	0	0.0	0	0.0
Embezzlement	0	0.0	0	0.0
Stolen Property Offenses	0	0.0	0	0.0
Destruction/Damage/Vandalism	0	0.0	0	0.0
Drug/Narcotic Violations (Total)	0	0.0	0	0.0
Drug/Narcotic Violations	0	0.0	0	0.0
Drug/Narcotic Equipment Violations	0	0.0	0	0.0

GROUP A OFFENSES	Offense	Rate per 1,000	Cleared	% Cleared
Sex Offenses (Nonforcible) (Total)	0	0.0	0	0.0
Incest	0	0.0	0	0.0
Statutory Rape	0	0.0	0	0.0
Pornography/Obscene Material	0	0.0	0	0.0
Gambling Offenses (Total)	0	0.0	0	0.0
Gambling - Betting/Wagering	0	0.0	0	0.0
Gambling - Operating/Promoting	0	0.0	0	0.0
Gambling - Equipment Violations	0	0.0	0	0.0
Gambling - Sports Tampering	0	0.0	0	0.0
Prostitution Offenses (Total)	0	0.0	0	0.0
Prostitution	0	0.0	0	0.0
Prostitution Assisting/Promoting	0	0.0	0	0.0
Purchasing Prostitution Human Trafficking Offenses (Total)	0	0.0 0.0	0 0	0.0 0.0
Commercial Sex Acts	0	0.0	0 0	0.0
Involuntary Servitude	0	0.0		0.0
Bribery Weapon Law Violations	0	0.0 0.0	0	0.0 0.0
•	-			
GROUP B OFFENSES	Offe	nses	Rate pe	r 1,000
Bad Checks		0		0.0
Curfew/Vagrancy		0		0.0
Disorderly Conduct		0		0.0
DUI		0		0.0
Drunkenness		0		0.0
Family-Non Violent		0		0.0
Liquor Law Violations		0		0.0
Peeping Tom		0 0		0.0 0.0
				0.0
Trespass All Other Offenses				0.0
All Other Offenses 2014 Fall Term Campus Population		0		0.0
All Other Offenses				0.0 245
All Other Offenses 2014 Fall Term Campus Population				
All Other Offenses 2014 Fall Term Campus Population Undergraduate Enrollment				245
All Other Offenses 2014 Fall Term Campus Population Undergraduate Enrollment Graduate Enrollment				245 0
All Other Offenses 2014 Fall Term Campus Population Undergraduate Enrollment Graduate Enrollment Staff Personnel				245 0 11

Tennessee College of Applied Technology at McKenzie - 2014

GROUP A OFFENSES	Offense	Rate per 1,000	Cleared	% Cleared
Homicide Offenses (Total)	0	0.0	0	0.0
Murder	0	0.0	0	0.0
Negligent Manslaughter	0	0.0	0	0.0
Kidnapping/Abduction	0	0.0	0	0.0
Sex Offenses (Forcible) (Total)	0	0.0	0	0.0
Forcible Rape	0	0.0	0	0.0
Forcible Sodomy	0	0.0	0	0.0
Sexual Assault W/Object	0	0.0	0	0.0
Forcible Fondling	0	0.0	0	0.0
Robbery	0	0.0	0	0.0
Assault Offenses (Total)	0	0.0	0	0.0
Aggravated Assault	0	0.0	0	0.0
Simple Assault	0	0.0	0	0.0
Intimidation	0	0.0	0	0.0
Stalking	0	0.0	0	0.0
Arson	0	0.0	0	0.0
Extortion/Blackmail	0	0.0	0	0.0
Burglary	0	0.0	0	0.0
Larceny/Theft Offenses (Total)	0	0.0	0	0.0
Theft - Pocket-picking	0	0.0	0	0.0
Theft - Purse Snatching	0	0.0	0	0.0
Theft - Shoplifting	0	0.0	0	0.0
Theft From Building	0	0.0	0	0.0
Theft From Coin Machine	0	0.0	0	0.0
Theft From Motor Vehicle	0	0.0	0	0.0
Theft of Motor Vehicle Parts	0	0.0	0	0.0
Theft - All Other Larceny	0	0.0	0	0.0
Motor Vehicle Theft	0	0.0	0	0.0
Counterfeiting/Forgery	0	0.0	0	0.0
Fraud Offenses (Total)	0	0.0	0	0.0
Fraud - False Pretenses	0	0.0	0	0.0
Fraud - Credit Card/ATM	0	0.0	0	0.0
Fraud - Impersonation	0	0.0	0	0.0
Fraud - Welfare	0	0.0	0	0.0
Fraud - Wire	0	0.0	0	0.0
Embezzlement	0	0.0	0	0.0
Stolen Property Offenses	0	0.0	0	0.0
Destruction/Damage/Vandalism	0	0.0	0	0.0
Drug/Narcotic Violations (Total)	4	22.1	4	100.0
Drug/Narcotic Violations	2	11.0	2	100.0
Drug/Narcotic Equipment Violations	2	11.0	2	100.0

GROUP A OFFENSES	Offense	Rate per 1,000	Cleared	% Cleared
Sex Offenses (Nonforcible) (Total)	0	0.0	0	0.0
Incest	0	0.0	0	0.0
Statutory Rape	0	0.0	0	0.0
Pornography/Obscene Material	0	0.0	0	0.0
Gambling Offenses (Total)	0	0.0	0	0.0
Gambling - Betting/Wagering	0	0.0	0	0.0
Gambling - Operating/Promoting	0	0.0	0	0.0
Gambling - Equipment Violations	0	0.0	0	0.0
Gambling - Sports Tampering	0	0.0	0	0.0
Prostitution Offenses (Total)	0	0.0	0	0.0
Prostitution	0	0.0	0	0.0
Prostitution Assisting/Promoting	0	0.0	0	0.0
Purchasing Prostitution	0	0.0	0	0.0
Human Trafficking Offenses (Total)	0	0.0	0	0.0
Commercial Sex Acts	0	0.0	0	0.0
Involuntary Servitude	0	0.0		0.0
Bribery	0	0.0	0	0.0
Weapon Law Violations	0	0.0	0	0.0
GROUP B OFFENSES	Offer	nses	Rate pe	er 1,000
Bad Checks		0		0.0
Curfew/Vagrancy		0		0.0
Disorderly Conduct		0		0.0
DUI		0		0.0
		-		0.0
Drunkenness		0		0.0
Family-Non Violent		0		0.0 0.0
Family-Non Violent Liquor Law Violations		0 0 0		0.0 0.0 0.0
Family-Non Violent Liquor Law Violations Peeping Tom		0 0 0 0		0.0 0.0 0.0 0.0
Family-Non Violent Liquor Law Violations Peeping Tom Trespass		0 0 0 0		0.0 0.0 0.0 0.0 0.0
Family-Non Violent Liquor Law Violations Peeping Tom		0 0 0 0		0.0 0.0 0.0 0.0
Family-Non Violent Liquor Law Violations Peeping Tom Trespass		0 0 0 0		0.0 0.0 0.0 0.0 0.0
Family-Non Violent Liquor Law Violations Peeping Tom Trespass All Other Offenses		0 0 0 0		0.0 0.0 0.0 0.0 0.0
Family-Non Violent Liquor Law Violations Peeping Tom Trespass All Other Offenses 2014 Fall Term Campus Population		0 0 0 0		0.0 0.0 0.0 0.0 0.0 0.0
Family-Non Violent Liquor Law Violations Peeping Tom Trespass All Other Offenses 2014 Fall Term Campus Population Undergraduate Enrollment		0 0 0 0		0.0 0.0 0.0 0.0 0.0 0.0 0.0
Family-Non Violent Liquor Law Violations Peeping Tom Trespass All Other Offenses 2014 Fall Term Campus Population Undergraduate Enrollment Graduate Enrollment		0 0 0 0		0.0 0.0 0.0 0.0 0.0 0.0 0.0 160
Family-Non Violent Liquor Law Violations Peeping Tom Trespass All Other Offenses 2014 Fall Term Campus Population Undergraduate Enrollment Graduate Enrollment Staff Personnel		0 0 0 0		0.0 0.0 0.0 0.0 0.0 0.0 0.0 160 0 10

Tennessee College of Applied Technology at McMinnville - 2014

GROUP A OFFENSES	Offense	Rate per 1,000	Cleared	% Cleared
Homicide Offenses (Total)	0	0.0	0	0.0
Murder	0	0.0	0	0.0
Negligent Manslaughter	0	0.0	0	0.0
Kidnapping/Abduction	0	0.0	0	0.0
Sex Offenses (Forcible) (Total)	0	0.0	0	0.0
Forcible Rape	0	0.0	0	0.0
Forcible Sodomy	0	0.0	0	0.0
Sexual Assault W/Object	0	0.0	0	0.0
Forcible Fondling	0	0.0	0	0.0
Robbery	0	0.0	0	0.0
Assault Offenses (Total)	0	0.0	0	0.0
Aggravated Assault	0	0.0	0	0.0
Simple Assault	0	0.0	0	0.0
Intimidation	0	0.0	0	0.0
Stalking	0	0.0	0	0.0
Arson	0	0.0	0	0.0
Extortion/Blackmail	0	0.0	0	0.0
Burglary	0	0.0	0	0.0
Larceny/Theft Offenses (Total)	0	0.0	0	0.0
Theft - Pocket-picking	0	0.0	0	0.0
Theft - Purse Snatching	0	0.0	0	0.0
Theft - Shoplifting	0	0.0	0	0.0
Theft From Building	0	0.0	0	0.0
Theft From Coin Machine	0	0.0	0	0.0
Theft From Motor Vehicle	0	0.0	0	0.0
Theft of Motor Vehicle Parts	0	0.0	0	0.0
Theft - All Other Larceny	0	0.0	0	0.0
Motor Vehicle Theft	0	0.0	0	0.0
Counterfeiting/Forgery	0	0.0	0	0.0
Fraud Offenses (Total)	0	0.0	0	0.0
Fraud - False Pretenses	0	0.0	0	0.0
Fraud - Credit Card/ATM	0	0.0	0	0.0
Fraud - Impersonation	0	0.0	0	0.0
Fraud - Welfare	0	0.0	0	0.0
Fraud - Wire	0	0.0	0	0.0
Embezzlement	0	0.0	0	0.0
Stolen Property Offenses	0	0.0	0	0.0
Destruction/Damage/Vandalism	0	0.0	0	0.0
Drug/Narcotic Violations (Total)	0	0.0	0	0.0
Drug/Narcotic Violations	0	0.0	0	0.0
Drug/Narcotic Equipment Violations	0	0.0	0	0.0

GROUP A OFFENSES	Offense	Rate per 1,000	Cleared	% Cleared	
Sex Offenses (Nonforcible) (Total)	0	0.0	0	0.0	
Incest	0	0.0	0	0.0	
Statutory Rape	0	0.0	0	0.0	
Pornography/Obscene Material	0	0.0	0	0.0	
Gambling Offenses (Total)	0	0.0	0	0.0	
Gambling - Betting/Wagering	0	0.0	0	0.0	
Gambling - Operating/Promoting	0	0.0	0	0.0	
Gambling - Equipment Violations	0	0.0	0	0.0	
Gambling - Sports Tampering	0	0.0	0	0.0	
Prostitution Offenses (Total)	0	0.0	0	0.0	
Prostitution	0	0.0	0	0.0	
Prostitution Assisting/Promoting	0	0.0	0	0.0	
Purchasing Prostitution	0	0.0	0	0.0	
Human Trafficking Offenses (Total)	0	0.0	0	0.0	
Commercial Sex Acts	0	0.0	0	0.0	
Involuntary Servitude	0	0.0	0	0.0	
Bribery	0	0.0	0	0.0	
Weapon Law Violations	0	0.0	0	0.0	
GROUP B OFFENSES	Offer	nses	Rate pe	Rate per 1,000	
Bad Checks		0		0.0	
Curfew/Vagrancy		0		0.0	
Disorderly Conduct		0		0.0	
DUI		0		0.0	
Drunkenness		0		0.0	
Family-Non Violent		0		0.0	
Liquor Law Violations		0		0.0	
Peeping Tom		0		0.0	
Trespass		0		0.0	
All Other Offenses		0		0.0	
2014 Fall Term Campus Population					
2014 Fall Term Campus Population Undergraduate Enrollment				231	
· · ·				231 0	
Undergraduate Enrollment				-	
Undergraduate Enrollment Graduate Enrollment				0	
Undergraduate Enrollment Graduate Enrollment Staff Personnel				0 9	

Tennessee College of Applied Technology at Memphis - 2014

GROUP A OFFENSES	Offense	Rate per 1,000	Cleared	% Cleared
Homicide Offenses (Total)	0	0.0	0	0.0
Murder	0	0.0	0	0.0
Negligent Manslaughter	0	0.0	0	0.0
Kidnapping/Abduction	0	0.0	0	0.0
Sex Offenses (Forcible) (Total)	0	0.0	0	0.0
Forcible Rape	0	0.0	0	0.0
Forcible Sodomy	0	0.0	0	0.0
Sexual Assault W/Object	0	0.0	0	0.0
Forcible Fondling	0	0.0	0	0.0
Robbery	0	0.0	0	0.0
Assault Offenses (Total)	0	0.0	0	0.0
Aggravated Assault	0	0.0	0	0.0
Simple Assault	0	0.0	0	0.0
Intimidation	0	0.0	0	0.0
Stalking	0	0.0	0	0.0
Arson	0	0.0	0	0.0
Extortion/Blackmail	0	0.0	0	0.0
Burglary	0	0.0	0	0.0
Larceny/Theft Offenses (Total)	1	1.0	0	0.0
Theft - Pocket-picking	0	0.0	0	0.0
Theft - Purse Snatching	0	0.0	0	0.0
Theft - Shoplifting	0	0.0	0	0.0
Theft From Building	1	1.0	0	0.0
Theft From Coin Machine	0	0.0	0	0.0
Theft From Motor Vehicle	0	0.0	0	0.0
Theft of Motor Vehicle Parts	0	0.0	0	0.0
Theft - All Other Larceny	0	0.0	0	0.0
Motor Vehicle Theft	0	0.0	0	0.0
Counterfeiting/Forgery	0	0.0	0	0.0
Fraud Offenses (Total)	0	0.0	0	0.0
Fraud - False Pretenses	0	0.0	0	0.0
Fraud - Credit Card/ATM	0	0.0	0	0.0
Fraud - Impersonation	0	0.0	0	0.0
Fraud - Welfare	0	0.0	0	0.0
Fraud - Wire	0	0.0	0	0.0
Embezzlement	0	0.0	0	0.0
Stolen Property Offenses	0	0.0	0	0.0
Destruction/Damage/Vandalism	0	0.0	0	0.0
Drug/Narcotic Violations (Total)	0	0.0	0	0.0
Drug/Narcotic Violations	0	0.0	0	0.0
Drug/Narcotic Equipment Violations	0	0.0	0	0.0

GROUP A OFFENSES	Offense	Rate per 1,000	Cleared	% Cleared
Sex Offenses (Nonforcible) (Total)	0	0.0	0	0.0
Incest	0	0.0	0	0.0
Statutory Rape	0	0.0	0	0.0
Pornography/Obscene Material	0	0.0	0	0.0
Gambling Offenses (Total)	0	0.0	0	0.0
Gambling - Betting/Wagering	0	0.0	0	0.0
Gambling - Operating/Promoting	0	0.0	0	0.0
Gambling - Equipment Violations	0	0.0	0	0.0
Gambling - Sports Tampering	0	0.0	0	0.0
Prostitution Offenses (Total)	0	0.0	0	0.0
Prostitution	0	0.0	0	0.0
Prostitution Assisting/Promoting	0	0.0	0	0.0
Purchasing Prostitution	0	0.0	0	0.0
Human Trafficking Offenses (Total)		0.0	0	0.0
Commercial Sex Acts	0	0.0	0	0.0
Involuntary Servitude	0	0.0	0	0.0
Bribery	0	0.0	0	0.0
Weapon Law Violations	0	0.0	U	0.0
GROUP B OFFENSES	Offe	nses	Rate pe	er 1,000
Bad Checks		0		0.0
Curfew/Vagrancy		0		0.0
Disorderly Conduct		0		0.0
DUI		0		0.0
Drunkenness		0		0.0
Family-Non Violent		0		0.0
Liquor Law Violations		0		0.0
Peeping Tom		0		0.0
				0.0
Trespass		0		
All Other Offenses		0 0		0.0
All Other Offenses 2014 Fall Term Campus Population				0.0
All Other Offenses 2014 Fall Term Campus Population Undergraduate Enrollment				0.0 883
All Other Offenses 2014 Fall Term Campus Population Undergraduate Enrollment Graduate Enrollment				0.0 883 0
All Other Offenses 2014 Fall Term Campus Population Undergraduate Enrollment				0.0 883
All Other Offenses 2014 Fall Term Campus Population Undergraduate Enrollment Graduate Enrollment				0.0 883 0
All Other Offenses 2014 Fall Term Campus Population Undergraduate Enrollment Graduate Enrollment Staff Personnel				0.0 883 0 29

Tennessee College of Applied Technology at Morristown - 2014

GROUP A OFFENSES	Offense	Rate per 1,000	Cleared	% Cleared
Homicide Offenses (Total)	0	0.0	0	0.0
Murder	0	0.0	0	0.0
Negligent Manslaughter	0	0.0	0	0.0
Kidnapping/Abduction	0	0.0	0	0.0
Sex Offenses (Forcible) (Total)	0	0.0	0	0.0
Forcible Rape	0	0.0	0	0.0
Forcible Sodomy	0	0.0	0	0.0
Sexual Assault W/Object	0	0.0	0	0.0
Forcible Fondling	0	0.0	0	0.0
Robbery	0	0.0	0	0.0
Assault Offenses (Total)	0	0.0	0	0.0
Aggravated Assault	0	0.0	0	0.0
Simple Assault	0	0.0	0	0.0
Intimidation	0	0.0	0	0.0
Stalking	0	0.0	0	0.0
Arson	0	0.0	0	0.0
Extortion/Blackmail	0	0.0	0	0.0
Burglary	0	0.0	0	0.0
Larceny/Theft Offenses (Total)	1	1.8	0	0.0
Theft - Pocket-picking	0	0.0	0	0.0
Theft - Purse Snatching	0	0.0	0	0.0
Theft - Shoplifting	0	0.0	0	0.0
Theft From Building	0	0.0	0	0.0
Theft From Coin Machine	0	0.0	0	0.0
Theft From Motor Vehicle	0	0.0	0	0.0
Theft of Motor Vehicle Parts	1	1.8	0	0.0
Theft - All Other Larceny	0	0.0	0	0.0
Motor Vehicle Theft	0	0.0	0	0.0
Counterfeiting/Forgery	0	0.0	0	0.0
Fraud Offenses (Total)	0	0.0	0	0.0
Fraud - False Pretenses	0	0.0	0	0.0
Fraud - Credit Card/ATM	0	0.0	0	0.0
Fraud - Impersonation	0	0.0	0	0.0
Fraud - Welfare	0	0.0	0	0.0
Fraud - Wire	0	0.0	0	0.0
Embezzlement	0	0.0	0	0.0
Stolen Property Offenses	0	0.0	0	0.0
Destruction/Damage/Vandalism	0	0.0	0	0.0
Drug/Narcotic Violations (Total)	0	0.0	0	0.0
Drug/Narcotic Violations	0	0.0	0	0.0
Drug/Narcotic Equipment Violations	0	0.0	0	0.0

GROUP A OFFENSES	Offense	Rate per 1,000	Cleared	% Cleared
Sex Offenses (Nonforcible) (Total)	0	0.0	0	0.0
Incest	0	0.0	0	0.0
Statutory Rape	0	0.0	0	0.0
Pornography/Obscene Material	0	0.0	0	0.0
Gambling Offenses (Total)	0	0.0	0	0.0
Gambling - Betting/Wagering	0	0.0	0	0.0
Gambling - Operating/Promoting	0	0.0	0	0.0
Gambling - Equipment Violations	0	0.0	0	0.0
Gambling - Sports Tampering	0	0.0	0	0.0
Prostitution Offenses (Total)	0	0.0	0	0.0
Prostitution	0	0.0	0	0.0
Prostitution Assisting/Promoting	0	0.0	0	0.0
Purchasing Prostitution	0	0.0	0	0.0
Human Trafficking Offenses (Total)		0.0	0	0.0
Commercial Sex Acts	0	0.0	0	0.0
Involuntary Servitude	0	0.0		0.0
Bribery	0	0.0	0	0.0
Weapon Law Violations	0	0.0	0	0.0
GROUP B OFFENSES	Offe	nses	Rate pe	er 1,000
Bad Checks		0		0.0
Curfew/Vagrancy		0		0.0
Disorderly Conduct		0		0.0
DUI		0		0.0
Drunkenness		0		0.0
Family-Non Violent		0		0.0
Liquor Law Violations		0		0.0
Peeping Tom		0 0		0.0
Peeping Tom Trespass		0 0 0		0.0 0.0
Peeping Tom Trespass All Other Offenses		0 0		0.0
Peeping Tom Trespass All Other Offenses 2014 Fall Term Campus Population		0 0 0		0.0 0.0 0.0
Peeping Tom Trespass All Other Offenses		0 0 0		0.0 0.0
Peeping Tom Trespass All Other Offenses 2014 Fall Term Campus Population		0 0 0		0.0 0.0 0.0
Peeping Tom Trespass All Other Offenses 2014 Fall Term Campus Population Undergraduate Enrollment		0 0 0		0.0 0.0 0.0 516
Peeping Tom Trespass All Other Offenses 2014 Fall Term Campus Population Undergraduate Enrollment Graduate Enrollment		0 0 0		0.0 0.0 0.0 516 0
Peeping Tom Trespass All Other Offenses 2014 Fall Term Campus Population Undergraduate Enrollment Graduate Enrollment Staff Personnel		0 0 0		0.0 0.0 0.0 516 0 17

Tennessee College of Applied Technology at Murfreesboro - 2014

GROUP A OFFENSES	Offense	Rate per 1,000	Cleared	% Cleared
Homicide Offenses (Total)	0	0.0	0	0.0
Murder	0	0.0	0	0.0
Negligent Manslaughter	0	0.0	0	0.0
Kidnapping/Abduction	0	0.0	0	0.0
Sex Offenses (Forcible) (Total)	0	0.0	0	0.0
Forcible Rape	0	0.0	0	0.0
Forcible Sodomy	0	0.0	0	0.0
Sexual Assault W/Object	0	0.0	0	0.0
Forcible Fondling	0	0.0	0	0.0
Robbery	0	0.0	0	0.0
Assault Offenses (Total)	0	0.0	0	0.0
Aggravated Assault	0	0.0	0	0.0
Simple Assault	0	0.0	0	0.0
Intimidation	0	0.0	0	0.0
Stalking	0	0.0	0	0.0
Arson	0	0.0	0	0.0
Extortion/Blackmail	0	0.0	0	0.0
Burglary	0	0.0	0	0.0
Larceny/Theft Offenses (Total)	0	0.0	0	0.0
Theft - Pocket-picking	0	0.0	0	0.0
Theft - Purse Snatching	0	0.0	0	0.0
Theft - Shoplifting	0	0.0	0	0.0
Theft From Building	0	0.0	0	0.0
Theft From Coin Machine	0	0.0	0	0.0
Theft From Motor Vehicle	0	0.0	0	0.0
Theft of Motor Vehicle Parts	0	0.0	0	0.0
Theft - All Other Larceny	0	0.0	0	0.0
Motor Vehicle Theft	0	0.0	0	0.0
Counterfeiting/Forgery	0	0.0	0	0.0
Fraud Offenses (Total)	0	0.0	0	0.0
Fraud - False Pretenses	0	0.0	0	0.0
Fraud - Credit Card/ATM	0	0.0	0	0.0
Fraud - Impersonation	0	0.0	0	0.0
Fraud - Welfare	0	0.0	0	0.0
Fraud - Wire	0	0.0	0	0.0
Embezzlement	0	0.0	0	0.0
Stolen Property Offenses	0	0.0	0	0.0
Destruction/Damage/Vandalism	0	0.0	0	0.0
Drug/Narcotic Violations (Total)	0	0.0	0	0.0
Drug/Narcotic Violations	0	0.0	0	0.0
Drug/Narcotic Equipment Violations	0	0.0	0	0.0

GROUP A OFFENSES	Offense	Rate per 1,000	Cleared	% Cleared
Sex Offenses (Nonforcible) (Total)	0	0.0	0	0.0
Incest	0	0.0	0	0.0
Statutory Rape	0	0.0	0	0.0
Pornography/Obscene Material	0	0.0	0	0.0
Gambling Offenses (Total)	0	0.0	0	0.0
Gambling - Betting/Wagering	0	0.0	0	0.0
Gambling - Operating/Promoting	0	0.0	0	0.0
Gambling - Equipment Violations	0	0.0	0	0.0
Gambling - Sports Tampering	0	0.0	0	0.0
Prostitution Offenses (Total)	0	0.0	0	0.0
Prostitution	0	0.0	0	0.0
Prostitution Assisting/Promoting	0	0.0	0	0.0
Purchasing Prostitution	0	0.0	0	0.0
Human Trafficking Offenses (Total)		0.0	0	0.0
Commercial Sex Acts	0	0.0	0	0.0
Involuntary Servitude	0	0.0	0	0.0
Bribery	0	0.0	0	0.0
Weapon Law Violations	0	0.0	U	0.0
GROUP B OFFENSES	Offer	nses	Rate pe	er 1,000
Bad Checks		0		0.0
Curfew/Vagrancy		0		0.0
Disorderly Conduct		0		0.0
DUI		0		0.0
Drunkenness		0		0.0
Family-Non Violent		0		0.0
Liquor Law Violations		0		0.0
•				
Peeping Tom		0		0.0
Peeping Tom Trespass		0		0.0
Peeping Tom Trespass All Other Offenses				0.0
Peeping Tom Trespass All Other Offenses 2014 Fall Term Campus Population		0		0.0
Peeping Tom Trespass All Other Offenses 2014 Fall Term Campus Population Undergraduate Enrollment		0		0.0 0.0 283
Peeping Tom Trespass All Other Offenses 2014 Fall Term Campus Population		0		0.0
Peeping Tom Trespass All Other Offenses 2014 Fall Term Campus Population Undergraduate Enrollment		0		0.0 0.0 283
Peeping Tom Trespass All Other Offenses 2014 Fall Term Campus Population Undergraduate Enrollment Graduate Enrollment		0		0.0 0.0 283 0
Peeping Tom Trespass All Other Offenses 2014 Fall Term Campus Population Undergraduate Enrollment Graduate Enrollment Staff Personnel		0		0.0 0.0 283 0 14

Tennessee College of Applied Technology at Nashville - 2014

GROUP A OFFENSES	Offense	Rate per 1,000	Cleared	% Cleared
Homicide Offenses (Total)	0	0.0	0	0.0
Murder	0	0.0	0	0.0
Negligent Manslaughter	0	0.0	0	0.0
Kidnapping/Abduction	0	0.0	0	0.0
Sex Offenses (Forcible) (Total)	0	0.0	0	0.0
Forcible Rape	0	0.0	0	0.0
Forcible Sodomy	0	0.0	0	0.0
Sexual Assault W/Object	0	0.0	0	0.0
Forcible Fondling	0	0.0	0	0.0
Robbery	0	0.0	0	0.0
Assault Offenses (Total)	0	0.0	0	0.0
Aggravated Assault	0	0.0	0	0.0
Simple Assault	0	0.0	0	0.0
Intimidation	0	0.0	0	0.0
Stalking	0	0.0	0	0.0
Arson	0	0.0	0	0.0
Extortion/Blackmail	0	0.0	0	0.0
Burglary	0	0.0	0	0.0
Larceny/Theft Offenses (Total)	0	0.0	0	0.0
Theft - Pocket-picking	0	0.0	0	0.0
Theft - Purse Snatching	0	0.0	0	0.0
Theft - Shoplifting	0	0.0	0	0.0
Theft From Building	0	0.0	0	0.0
Theft From Coin Machine	0	0.0	0	0.0
Theft From Motor Vehicle	0	0.0	0	0.0
Theft of Motor Vehicle Parts	0	0.0	0	0.0
Theft - All Other Larceny	0	0.0	0	0.0
Motor Vehicle Theft	0	0.0	0	0.0
Counterfeiting/Forgery	0	0.0	0	0.0
Fraud Offenses (Total)	0	0.0	0	0.0
Fraud - False Pretenses	0	0.0	0	0.0
Fraud - Credit Card/ATM	0	0.0	0	0.0
Fraud - Impersonation	0	0.0	0	0.0
Fraud - Welfare	0	0.0	0	0.0
Fraud - Wire	0	0.0	0	0.0
Embezzlement	0	0.0	0	0.0
Stolen Property Offenses	0	0.0	0	0.0
Destruction/Damage/Vandalism	0	0.0	0	0.0
Drug/Narcotic Violations (Total)	0	0.0	0	0.0
Drug/Narcotic Violations	0	0.0	0	0.0
Drug/Narcotic Equipment Violations	0	0.0	0	0.0

GROUP A OFFENSES	Offense	Rate per 1,000	Cleared	% Cleared
Sex Offenses (Nonforcible) (Total)	0	0.0	0	0.0
Incest	0	0.0	0	0.0
Statutory Rape	0	0.0	0	0.0
Pornography/Obscene Material	0	0.0	0	0.0
Gambling Offenses (Total)	0	0.0	0	0.0
Gambling - Betting/Wagering	0	0.0	0	0.0
Gambling - Operating/Promoting	0	0.0	0	0.0
Gambling - Equipment Violations	0	0.0	0	0.0
Gambling - Sports Tampering	0	0.0	0	0.0
Prostitution Offenses (Total)	0	0.0	0	0.0
Prostitution	0	0.0	0	0.0
Prostitution Assisting/Promoting	0	0.0	0	0.0
Purchasing Prostitution	0	0.0	0	0.0
Human Trafficking Offenses (Total)	0	0.0	0	0.0
Commercial Sex Acts	0	0.0	0	0.0
Involuntary Servitude	0		0	0.0
Bribery	0	0.0	0	0.0
Weapon Law Violations	0	0.0	0	0.0
GROUP B OFFENSES	Offe	nses	Rate pe	r 1,000
Bad Checks		0		0.0
Curfew/Vagrancy		0		0.0
Disorderly Conduct		0		0.0
DUI		0		0.0
Drunkenness		0		0.0
Family-Non Violent		0		0.0
Liquor Law Violations		0		0.0
Peeping Tom		0		0.0
Trespass All Other Offenses		0 0		0.0 0.0
2014 Fall Term Campus Population	1	0		0.0
Undergraduate Enrollment				790
Graduate Enrollment				0
Staff Personnel				23
Faculty Personnel				46
Faculty Personnel Security Personnel				46 2



Tennessee College of Applied Technology at Newbern - 2014

GROUP A OFFENSES	Offense	Rate per 1,000	Cleared	% Cleared
Homicide Offenses (Total)	0	0.0	0	0.0
Murder	0	0.0	0	0.0
Negligent Manslaughter	0	0.0	0	0.0
Kidnapping/Abduction	0	0.0	0	0.0
Sex Offenses (Forcible) (Total)	0	0.0	0	0.0
Forcible Rape	0	0.0	0	0.0
Forcible Sodomy	0	0.0	0	0.0
Sexual Assault W/Object	0	0.0	0	0.0
Forcible Fondling	0	0.0	0	0.0
Robbery	0	0.0	0	0.0
Assault Offenses (Total)	0	0.0	0	0.0
Aggravated Assault	0	0.0	0	0.0
Simple Assault	0	0.0	0	0.0
Intimidation	0	0.0	0	0.0
Stalking	0	0.0	0	0.0
Arson	0	0.0	0	0.0
Extortion/Blackmail	0	0.0	0	0.0
Burglary	0	0.0	0	0.0
Larceny/Theft Offenses (Total)	0	0.0	0	0.0
Theft - Pocket-picking	0	0.0	0	0.0
Theft - Purse Snatching	0	0.0	0	0.0
Theft - Shoplifting	0	0.0	0	0.0
Theft From Building	0	0.0	0	0.0
Theft From Coin Machine	0	0.0	0	0.0
Theft From Motor Vehicle	0	0.0	0	0.0
Theft of Motor Vehicle Parts	0	0.0	0	0.0
Theft - All Other Larceny	0	0.0	0	0.0
Motor Vehicle Theft	0	0.0	0	0.0
Counterfeiting/Forgery	0	0.0	0	0.0
Fraud Offenses (Total)	0	0.0	0	0.0
Fraud - False Pretenses	0	0.0	0	0.0
Fraud - Credit Card/ATM	0	0.0	0	0.0
Fraud - Impersonation	0	0.0	0	0.0
Fraud - Welfare	0	0.0	0	0.0
Fraud - Wire	0	0.0	0	0.0
Embezzlement	0	0.0	0	0.0
Stolen Property Offenses	0	0.0	0	0.0
Destruction/Damage/Vandalism	0	0.0	0	0.0
Drug/Narcotic Violations (Total)	0	0.0	0	0.0
Drug/Narcotic Violations	0	0.0	0	0.0
Drug/Narcotic Equipment Violations	0	0.0	0	0.0

GROUP A OFFENSES	Offense	Rate per 1,000	Cleared	% Cleared
Sex Offenses (Nonforcible) (Total)	0	0.0	0	0.0
Incest	0	0.0	0	0.0
Statutory Rape	0	0.0	0	0.0
Pornography/Obscene Material	0	0.0	0	0.0
Gambling Offenses (Total)	0	0.0	0	0.0
Gambling - Betting/Wagering	0	0.0	0	0.0
Gambling - Operating/Promoting	0	0.0	0	0.0
Gambling - Equipment Violations	0	0.0	0	0.0
Gambling - Sports Tampering	0	0.0	0	0.0
Prostitution Offenses (Total)	0	0.0	0	0.0
Prostitution	0	0.0	0	0.0
Prostitution Assisting/Promoting	0	0.0	0	0.0
Purchasing Prostitution	0	0.0	0	0.0
Human Trafficking Offenses (Total)	0	0.0	0	0.0
Commercial Sex Acts	0	0.0	0	0.0
Involuntary Servitude	0	0.0	0	0.0
Bribery	0	0.0	0	0.0
Weapon Law Violations	0	0.0	0	0.0
GROUP B OFFENSES	Offer	nses	Rate pe	r 1,000
Bad Checks		0		0.0
Curfew/Vagrancy		0		0.0
Disorderly Conduct		0		0.0
DUI		0		0.0
Drunkenness				0.0
		0		
Family-Non Violent		0		0.0
Liquor Law Violations		0 0		0.0 0.0
Liquor Law Violations Peeping Tom		0 0 0		0.0 0.0 0.0
Liquor Law Violations Peeping Tom Trespass		0 0 0 0		0.0 0.0 0.0 0.0
Liquor Law Violations Peeping Tom Trespass All Other Offenses		0 0 0		0.0 0.0 0.0 0.0
Liquor Law Violations Peeping Tom Trespass All Other Offenses 2014 Fall Term Campus Population		0 0 0 0		0.0 0.0 0.0 0.0 0.0
Liquor Law Violations Peeping Tom Trespass All Other Offenses 2014 Fall Term Campus Population Undergraduate Enrollment		0 0 0 0		0.0 0.0 0.0 0.0 0.0 216
Liquor Law Violations Peeping Tom Trespass All Other Offenses 2014 Fall Term Campus Population		0 0 0 0		0.0 0.0 0.0 0.0 0.0
Liquor Law Violations Peeping Tom Trespass All Other Offenses 2014 Fall Term Campus Population Undergraduate Enrollment		0 0 0 0		0.0 0.0 0.0 0.0 0.0 216
Liquor Law Violations Peeping Tom Trespass All Other Offenses 2014 Fall Term Campus Population Undergraduate Enrollment Graduate Enrollment		0 0 0 0		0.0 0.0 0.0 0.0 0.0 216 0
Liquor Law Violations Peeping Tom Trespass All Other Offenses 2014 Fall Term Campus Population Undergraduate Enrollment Graduate Enrollment Staff Personnel		0 0 0 0		0.0 0.0 0.0 0.0 216 0 10

Tennessee College of Applied Technology at Oneida - 2014

GROUP A OFFENSES	Offense	Rate per 1,000	Cleared	% Cleared
Homicide Offenses (Total)	0	0.0	0	0.0
Murder	0	0.0	0	0.0
Negligent Manslaughter	0	0.0	0	0.0
Kidnapping/Abduction	0	0.0	0	0.0
Sex Offenses (Forcible) (Total)	0	0.0	0	0.0
Forcible Rape	0	0.0	0	0.0
Forcible Sodomy	0	0.0	0	0.0
Sexual Assault W/Object	0	0.0	0	0.0
Forcible Fondling	0	0.0	0	0.0
Robbery	0	0.0	0	0.0
Assault Offenses (Total)	0	0.0	0	0.0
Aggravated Assault	0	0.0	0	0.0
Simple Assault	0	0.0	0	0.0
Intimidation	0	0.0	0	0.0
Stalking	0	0.0	0	0.0
Arson	0	0.0	0	0.0
Extortion/Blackmail	0	0.0	0	0.0
Burglary	0	0.0	0	0.0
Larceny/Theft Offenses (Total)	0	0.0	0	0.0
Theft - Pocket-picking	0	0.0	0	0.0
Theft - Purse Snatching	0	0.0	0	0.0
Theft - Shoplifting	0	0.0	0	0.0
Theft From Building	0	0.0	0	0.0
Theft From Coin Machine	0	0.0	0	0.0
Theft From Motor Vehicle	0	0.0	0	0.0
Theft of Motor Vehicle Parts	0	0.0	0	0.0
Theft - All Other Larceny	0	0.0	0	0.0
Motor Vehicle Theft	0	0.0	0	0.0
Counterfeiting/Forgery	0	0.0	0	0.0
Fraud Offenses (Total)	0	0.0	0	0.0
Fraud - False Pretenses	0	0.0	0	0.0
Fraud - Credit Card/ATM	0	0.0	0	0.0
Fraud - Impersonation	0	0.0	0	0.0
Fraud - Welfare	0	0.0	0	0.0
Fraud - Wire	0	0.0	0	0.0
Embezzlement	0	0.0	0	0.0
Stolen Property Offenses	0	0.0	0	0.0
Destruction/Damage/Vandalism	0	0.0	0	0.0
Drug/Narcotic Violations (Total)	0	0.0	0	0.0
Drug/Narcotic Violations	0	0.0	0	0.0
Drug/Narcotic Equipment Violations	0	0.0	0	0.0

GROUP A OFFENSES	Offense	Rate per 1,000	Cleared	% Cleared
Sex Offenses (Nonforcible) (Total)	0	0.0	0	0.0
Incest	0	0.0	0	0.0
Statutory Rape	0	0.0	0	0.0
Pornography/Obscene Material	0	0.0	0	0.0
Gambling Offenses (Total)	0	0.0	0	0.0
Gambling - Betting/Wagering	0	0.0	0	0.0
Gambling - Operating/Promoting	0	0.0	0	0.0
Gambling - Equipment Violations	0	0.0	0	0.0
Gambling - Sports Tampering	0	0.0	0	0.0
Prostitution Offenses (Total)	0	0.0	0	0.0
Prostitution	0	0.0	0	0.0
Prostitution Assisting/Promoting	0	0.0	0	0.0
Purchasing Prostitution	0	0.0	0	0.0
Human Trafficking Offenses (Total)	0		0	0.0
Commercial Sex Acts	0		0	0.0
Involuntary Servitude	0	0.0	0	0.0
Bribery	0	0.0	0	0.0
Weapon Law Violations	0	0.0	0	0.0
GROUP B OFFENSES	Offe	nses	Rate pe	er 1,000
Bad Checks		0		0.0
Curfew/Vagrancy		0		0.0
Disorderly Conduct		0		0.0
DUI		0		0.0
Drunkenness		0		0.0
Family-Non Violent		0		0.0
Liquor Law Violations		0		0.0
Peeping Tom		0		0.0
Trespass		0		0.0
All Other Offenses		0		0.0
2014 Fall Term Campus Population				
Undergraduate Enrollment				277
				0
Graduate Enrollment				
Graduate Enrollment Staff Personnel				12
				12 16
Staff Personnel				

Tennessee College of Applied Technology at Paris - 2014

GROUP A OFFENSES	Offense	Rate per 1,000	Cleared	% Cleared
Homicide Offenses (Total)	0	0.0	0	0.0
Murder	0	0.0	0	0.0
Negligent Manslaughter	0	0.0	0	0.0
Kidnapping/Abduction	0	0.0	0	0.0
Sex Offenses (Forcible) (Total)	0	0.0	0	0.0
Forcible Rape	0	0.0	0	0.0
Forcible Sodomy	0	0.0	0	0.0
Sexual Assault W/Object	0	0.0	0	0.0
Forcible Fondling	0	0.0	0	0.0
Robbery	0	0.0	0	0.0
Assault Offenses (Total)	0	0.0	0	0.0
Aggravated Assault	0	0.0	0	0.0
Simple Assault	0	0.0	0	0.0
Intimidation	0	0.0	0	0.0
Stalking	0	0.0	0	0.0
Arson	0	0.0	0	0.0
Extortion/Blackmail	0	0.0	0	0.0
Burglary	0	0.0	0	0.0
Larceny/Theft Offenses (Total)	0	0.0	0	0.0
Theft - Pocket-picking	0	0.0	0	0.0
Theft - Purse Snatching	0	0.0	0	0.0
Theft - Shoplifting	0	0.0	0	0.0
Theft From Building	0	0.0	0	0.0
Theft From Coin Machine	0	0.0	0	0.0
Theft From Motor Vehicle	0	0.0	0	0.0
Theft of Motor Vehicle Parts	0	0.0	0	0.0
Theft - All Other Larceny	0	0.0	0	0.0
Motor Vehicle Theft	0	0.0	0	0.0
Counterfeiting/Forgery	0	0.0	0	0.0
Fraud Offenses (Total)	0	0.0	0	0.0
Fraud - False Pretenses	0	0.0	0	0.0
Fraud - Credit Card/ATM	0	0.0	0	0.0
Fraud - Impersonation	0	0.0	0	0.0
Fraud - Welfare	0	0.0	0	0.0
Fraud - Wire	0	0.0	0	0.0
Embezzlement	0	0.0	0	0.0
Stolen Property Offenses	0	0.0	0	0.0
Destruction/Damage/Vandalism	0	0.0	0	0.0
Drug/Narcotic Violations (Total)	1	3.0	1	100.0
Drug/Narcotic Violations	1	3.0	1	100.0
Drug/Narcotic Equipment Violations	0	0.0	0	0.0

GROUP A OFFENSES	Offense	Rate per 1,000	Cleared	% Cleared
Sex Offenses (Nonforcible) (Total)	0	0.0	0	0.0
Incest	0	0.0	0	0.0
Statutory Rape	0	0.0	0	0.0
Pornography/Obscene Material	0	0.0	0	0.0
Gambling Offenses (Total)	0	0.0	0	0.0
Gambling - Betting/Wagering	0	0.0	0	0.0
Gambling - Operating/Promoting	0	0.0	0	0.0
Gambling - Equipment Violations	0	0.0	0	0.0
Gambling - Sports Tampering	0	0.0	0	0.0
Prostitution Offenses (Total)	0	0.0	0	0.0
Prostitution	0	0.0	0	0.0
Prostitution Assisting/Promoting	0	0.0	0	0.0
Purchasing Prostitution	0	0.0	0	0.0
Human Trafficking Offenses (Total)	0	0.0	0	0.0
Commercial Sex Acts	0	0.0	0	0.0
Involuntary Servitude	0	0.0	0	0.0
Bribery	0	0.0	0	0.0
Weapon Law Violations	0	0.0	0	0.0
GROUP B OFFENSES	Offer	nses	Rate pe	r 1,000
Bad Checks		0		0.0
Curfew/Vagrancy		0		0.0
Disorderly Conduct		0		0.0
DUI		0		0.0
Drunkenness		0		0.0
Family-Non Violent		0		0.0
Liquor Law Violations		0		0.0
Peeping Tom		0		0.0
Trespass All Other Offenses		0 0		0.0
All Other Orienses		U		0.0
2014 Fall Term Campus Population				
2014 Fall Term Campus Population				207
Undergraduate Enrollment				297
Undergraduate Enrollment Graduate Enrollment				0
Undergraduate Enrollment Graduate Enrollment Staff Personnel				0 15
Undergraduate Enrollment Graduate Enrollment				0
Undergraduate Enrollment Graduate Enrollment Staff Personnel				0 15

Tennessee College of Applied Technology at Pulaski - 2014

GROUP A OFFENSES	Offense	Rate per 1,000	Cleared	% Cleared
Homicide Offenses (Total)	0	0.0	0	0.0
Murder	0	0.0	0	0.0
Negligent Manslaughter	0	0.0	0	0.0
Kidnapping/Abduction	0	0.0	0	0.0
Sex Offenses (Forcible) (Total)	0	0.0	0	0.0
Forcible Rape	0	0.0	0	0.0
Forcible Sodomy	0	0.0	0	0.0
Sexual Assault W/Object	0	0.0	0	0.0
Forcible Fondling	0	0.0	0	0.0
Robbery	0	0.0	0	0.0
Assault Offenses (Total)	0	0.0	0	0.0
Aggravated Assault	0	0.0	0	0.0
Simple Assault	0	0.0	0	0.0
Intimidation	0	0.0	0	0.0
Stalking	0	0.0	0	0.0
Arson	0	0.0	0	0.0
Extortion/Blackmail	0	0.0	0	0.0
Burglary	0	0.0	0	0.0
Larceny/Theft Offenses (Total)	0	0.0	0	0.0
Theft - Pocket-picking	0	0.0	0	0.0
Theft - Purse Snatching	0	0.0	0	0.0
Theft - Shoplifting	0	0.0	0	0.0
Theft From Building	0	0.0	0	0.0
Theft From Coin Machine	0	0.0	0	0.0
Theft From Motor Vehicle	0	0.0	0	0.0
Theft of Motor Vehicle Parts	0	0.0	0	0.0
Theft - All Other Larceny	0	0.0	0	0.0
Motor Vehicle Theft	0	0.0	0	0.0
Counterfeiting/Forgery	0	0.0	0	0.0
Fraud Offenses (Total)	0	0.0	0	0.0
Fraud - False Pretenses	0	0.0	0	0.0
Fraud - Credit Card/ATM	0	0.0	0	0.0
Fraud - Impersonation	0	0.0	0	0.0
Fraud - Welfare	0	0.0	0	0.0
Fraud - Wire	0	0.0	0	0.0
Embezzlement	0	0.0	0	0.0
Stolen Property Offenses	0	0.0	0	0.0
Destruction/Damage/Vandalism	0	0.0	0	0.0
Drug/Narcotic Violations (Total)	0	0.0	0	0.0
Drug/Narcotic Violations	0	0.0	0	0.0
Drug/Narcotic Equipment Violations	0	0.0	0	0.0

GROUP A OFFENSES	Offense	Rate per 1,000	Cleared	% Cleared
Sex Offenses (Nonforcible) (Total)	0	0.0	0	0.0
Incest	0	0.0	0	0.0
Statutory Rape	0	0.0	0	0.0
Pornography/Obscene Material	0	0.0	0	0.0
Gambling Offenses (Total)	0	0.0	0	0.0
Gambling - Betting/Wagering	0	0.0	0	0.0
Gambling - Operating/Promoting	0	0.0	0	0.0
Gambling - Equipment Violations	0	0.0	0	0.0
Gambling - Sports Tampering	0	0.0	0	0.0
Prostitution Offenses (Total)	0	0.0	0	0.0
Prostitution	0	0.0	0	0.0
Prostitution Assisting/Promoting	0	0.0	0	0.0
Purchasing Prostitution	0	0.0	0	0.0
Human Trafficking Offenses (Total)	0	0.0	0	0.0
Commercial Sex Acts	0	0.0	0	0.0
Involuntary Servitude	0	0.0	0	0.0
Bribery	0	0.0	0	0.0
Weapon Law Violations	0	0.0	0	0.0
GROUP B OFFENSES	Offer	nses	Rate per 1,000	
Bad Checks		0		0.0
Curfew/Vagrancy		0		0.0
Disorderly Conduct		0		0.0
DUI		0		0.0
Drunkenness		0		0.0
Family-Non Violent		0		0.0
Liquor Law Violations		0		0.0
Peeping Tom		0		0.0
Trespass				0.0
•		0		
All Other Offenses		0		0.0
•				0.0
All Other Offenses				0.0 635
All Other Offenses 2014 Fall Term Campus Population				
All Other Offenses 2014 Fall Term Campus Population Undergraduate Enrollment				635
All Other Offenses 2014 Fall Term Campus Population Undergraduate Enrollment Graduate Enrollment				635 0
All Other Offenses 2014 Fall Term Campus Population Undergraduate Enrollment Graduate Enrollment Staff Personnel	<u> </u>			635 0 15

Tennessee College of Applied Technology at Ripley - 2014

GROUP A OFFENSES	Offense	Rate per 1,000	Cleared	% Cleared
Homicide Offenses (Total)	0	0.0	0	0.0
Murder	0	0.0	0	0.0
Negligent Manslaughter	0	0.0	0	0.0
Kidnapping/Abduction	0	0.0	0	0.0
Sex Offenses (Forcible) (Total)	0	0.0	0	0.0
Forcible Rape	0	0.0	0	0.0
Forcible Sodomy	0	0.0	0	0.0
Sexual Assault W/Object	0	0.0	0	0.0
Forcible Fondling	0	0.0	0	0.0
Robbery	0	0.0	0	0.0
Assault Offenses (Total)	0	0.0	0	0.0
Aggravated Assault	0	0.0	0	0.0
Simple Assault	0	0.0	0	0.0
Intimidation	0	0.0	0	0.0
Stalking	0	0.0	0	0.0
Arson	0	0.0	0	0.0
Extortion/Blackmail	0	0.0	0	0.0
Burglary	0	0.0	0	0.0
Larceny/Theft Offenses (Total)	1	7.2	0	0.0
Theft - Pocket-picking	0	0.0	0	0.0
Theft - Purse Snatching	0	0.0	0	0.0
Theft - Shoplifting	0	0.0	0	0.0
Theft From Building	1	7.2	0	0.0
Theft From Coin Machine	0	0.0	0	0.0
Theft From Motor Vehicle	0	0.0	0	0.0
Theft of Motor Vehicle Parts	0	0.0	0	0.0
Theft - All Other Larceny	0	0.0	0	0.0
Motor Vehicle Theft	0	0.0	0	0.0
Counterfeiting/Forgery	0	0.0	0	0.0
Fraud Offenses (Total)	0	0.0	0	0.0
Fraud - False Pretenses	0	0.0	0	0.0
Fraud - Credit Card/ATM	0	0.0	0	0.0
Fraud - Impersonation	0	0.0	0	0.0
Fraud - Welfare	0	0.0	0	0.0
Fraud - Wire	0	0.0	0	0.0
Embezzlement	0	0.0	0	0.0
Stolen Property Offenses	0	0.0	0	0.0
Destruction/Damage/Vandalism	0	0.0	0	0.0
Drug/Narcotic Violations (Total)	0	0.0	0	0.0
Drug/Narcotic Violations	0	0.0	0	0.0
Drug/Narcotic Equipment Violations	0	0.0	0	0.0

GROUP A OFFENSES	Offense	Rate per 1,000	Cleared	% Cleared
Sex Offenses (Nonforcible) (Total)	0	0.0	0	0.0
Incest	0	0.0	0	0.0
Statutory Rape	0	0.0	0	0.0
Pornography/Obscene Material	0	0.0	0	0.0
Gambling Offenses (Total)	0	0.0	0	0.0
Gambling - Betting/Wagering	0	0.0	0	0.0
Gambling - Operating/Promoting	0	0.0	0	0.0
Gambling - Equipment Violations	0	0.0	0	0.0
Gambling - Sports Tampering	0	0.0	0	0.0
Prostitution Offenses (Total)	0	0.0	0	0.0
Prostitution	0	0.0	0	0.0
Prostitution Assisting/Promoting	0	0.0	0	0.0
Purchasing Prostitution	0	0.0	0 0	0.0
Human Trafficking Offenses (Total)	0	0.0		0.0
Commercial Sex Acts	0	0.0	0	0.0
Involuntary Servitude	0	0.0		0.0
Bribery	0	0.0	0	0.0
Weapon Law Violations	0	0.0	0	0.0
GROUP B OFFENSES	Offer	nses	Rate pe	er 1,000
Bad Checks		0		0.0
Curfew/Vagrancy		0		0.0
Disorderly Conduct		0		0.0
DUI		0		0.0
Drunkenness		0		0.0
Family-Non Violent		0		0.0
Liquor Law Violations		0		0.0
Peeping Tom		0		0.0
Trespass		0		0.0
All Other Offenses		0		0.0
2014 Fall Term Campus Population				
Undergraduate Enrollment				123
Graduate Enrollment				0
				7
Staff Personnel				
Staff Personnel Faculty Personnel				8
				8 0



Tennessee College of Applied Technology at Shelbyville - 2014

GROUP A OFFENSES	Offense	Rate per 1,000	Cleared	% Cleared
Homicide Offenses (Total)	0	0.0	0	0.0
Murder	0	0.0	0	0.0
Negligent Manslaughter	0	0.0	0	0.0
Kidnapping/Abduction	0	0.0	0	0.0
Sex Offenses (Forcible) (Total)	0	0.0	0	0.0
Forcible Rape	0	0.0	0	0.0
Forcible Sodomy	0	0.0	0	0.0
Sexual Assault W/Object	0	0.0	0	0.0
Forcible Fondling	0	0.0	0	0.0
Robbery	0	0.0	0	0.0
Assault Offenses (Total)	0	0.0	0	0.0
Aggravated Assault	0	0.0	0	0.0
Simple Assault	0	0.0	0	0.0
Intimidation	0	0.0	0	0.0
Stalking	0	0.0	0	0.0
Arson	0	0.0	0	0.0
Extortion/Blackmail	0	0.0	0	0.0
Burglary	0	0.0	0	0.0
Larceny/Theft Offenses (Total)	0	0.0	0	0.0
Theft - Pocket-picking	0	0.0	0	0.0
Theft - Purse Snatching	0	0.0	0	0.0
Theft - Shoplifting	0	0.0	0	0.0
Theft From Building	0	0.0	0	0.0
Theft From Coin Machine	0	0.0	0	0.0
Theft From Motor Vehicle	0	0.0	0	0.0
Theft of Motor Vehicle Parts	0	0.0	0	0.0
Theft - All Other Larceny	0	0.0	0	0.0
Motor Vehicle Theft	0	0.0	0	0.0
Counterfeiting/Forgery	0	0.0	0	0.0
Fraud Offenses (Total)	0	0.0	0	0.0
Fraud - False Pretenses	0	0.0	0	0.0
Fraud - Credit Card/ATM	0	0.0	0	0.0
Fraud - Impersonation	0	0.0	0	0.0
Fraud - Welfare	0	0.0	0	0.0
Fraud - Wire	0	0.0	0	0.0
Embezzlement	0	0.0	0	0.0
Stolen Property Offenses	0	0.0	0	0.0
Destruction/Damage/Vandalism	0	0.0	0	0.0
Drug/Narcotic Violations (Total)	0	0.0	0	0.0
Drug/Narcotic Violations	0	0.0	0	0.0
Drug/Narcotic Equipment Violations	0	0.0	0	0.0

GROUP A OFFENSES	Offense	Rate per 1,000	Cleared	% Cleared
Sex Offenses (Nonforcible) (Total)	0	0.0	0	0.0
Incest	0	0.0	0	0.0
Statutory Rape	0	0.0	0	0.0
Pornography/Obscene Material	0	0.0	0	0.0
Gambling Offenses (Total)	0	0.0	0	0.0
Gambling - Betting/Wagering	0	0.0	0	0.0
Gambling - Operating/Promoting	0	0.0	0	0.0
Gambling - Equipment Violations	0	0.0	0	0.0
Gambling - Sports Tampering	0	0.0	0	0.0
Prostitution Offenses (Total)	0	0.0	0	0.0
Prostitution	0	0.0	0	0.0
Prostitution Assisting/Promoting	0	0.0	0	0.0
Purchasing Prostitution	0	0.0	0 0	0.0
Human Trafficking Offenses (Total)		0.0	_	0.0
Commercial Sex Acts	0	0.0	0	0.0
Involuntary Servitude	0	0.0	0	0.0
Bribery	0	0.0	0	0.0
Weapon Law Violations	0	0.0	0	0.0
GROUP B OFFENSES	Offer	nses	Rate pe	er 1,000
Bad Checks		0		0.0
Curfew/Vagrancy		0		0.0
Disorderly Conduct		0		0.0
DUI		0		0.0
Drunkenness		0		0.0
Family-Non Violent		0		0.0
Liquor Law Violations		0		0.0
Peeping Tom		0		0.0
Trespass		0		0.0
All ()thor ()thoreon		0		
All Other Offenses 2014 Fall Term Campus Population		0		0.0
2014 Fall Term Campus Population		0		595
2014 Fall Term Campus Population Undergraduate Enrollment	1	0		595
2014 Fall Term Campus Population Undergraduate Enrollment Graduate Enrollment	1	0		595 0
2014 Fall Term Campus Population Undergraduate Enrollment Graduate Enrollment Staff Personnel	<u> </u>	0		595 0 9
2014 Fall Term Campus Population Undergraduate Enrollment Graduate Enrollment		0		595 0



Tennessee College of Applied Technology at Whiteville - 2014

GROUP A OFFENSES	Offense	Rate per 1,000	Cleared	% Cleared
Homicide Offenses (Total)	0	0.0	0	0.0
Murder	0	0.0	0	0.0
Negligent Manslaughter	0	0.0	0	0.0
Kidnapping/Abduction	0	0.0	0	0.0
Sex Offenses (Forcible) (Total)	0	0.0	0	0.0
Forcible Rape	0	0.0	0	0.0
Forcible Sodomy	0	0.0	0	0.0
Sexual Assault W/Object	0	0.0	0	0.0
Forcible Fondling	0	0.0	0	0.0
Robbery	0	0.0	0	0.0
Assault Offenses (Total)	2	10.4	1	50.0
Aggravated Assault	0	0.0	0	0.0
Simple Assault	1	5.2	1	100.0
Intimidation	1	5.2	0	0.0
Stalking	0	0.0	0	0.0
Arson	0	0.0	0	0.0
Extortion/Blackmail	0	0.0	0	0.0
Burglary	0	0.0	0	0.0
Larceny/Theft Offenses (Total)	0	0.0	0	0.0
Theft - Pocket-picking	0	0.0	0	0.0
Theft - Purse Snatching	0	0.0	0	0.0
Theft - Shoplifting	0	0.0	0	0.0
Theft From Building	0	0.0	0	0.0
Theft From Coin Machine	0	0.0	0	0.0
Theft From Motor Vehicle	0	0.0	0	0.0
Theft of Motor Vehicle Parts	0	0.0	0	0.0
Theft - All Other Larceny	0	0.0	0	0.0
Motor Vehicle Theft	0	0.0	0	0.0
Counterfeiting/Forgery	0	0.0	0	0.0
Fraud Offenses (Total)	0	0.0	0	0.0
Fraud - False Pretenses	0	0.0	0	0.0
Fraud - Credit Card/ATM	0	0.0	0	0.0
Fraud - Impersonation	0	0.0	0	0.0
Fraud - Welfare	0	0.0	0	0.0
Fraud - Wire	0	0.0	0	0.0
Embezzlement	0	0.0	0	0.0
Stolen Property Offenses	0	0.0	0	0.0
Destruction/Damage/Vandalism	0	0.0	0	0.0
Drug/Narcotic Violations (Total)	0	0.0	0	0.0
Drug/Narcotic Violations	0	0.0	0	0.0
Drug/Narcotic Equipment Violations	0	0.0	0	0.0

GROUP A OFFENSES	Offense	Rate per 1,000	Cleared	% Cleared
Sex Offenses (Nonforcible) (Total)	0	0.0	0	0.0
Incest	0	0.0	0	0.0
Statutory Rape	0	0.0	0	0.0
Pornography/Obscene Material	0	0.0	0	0.0
Gambling Offenses (Total)	0	0.0	0	0.0
Gambling - Betting/Wagering	0	0.0	0	0.0
Gambling - Operating/Promoting	0	0.0	0	0.0
Gambling - Equipment Violations	0	0.0	0	0.0
Gambling - Sports Tampering	0	0.0	0	0.0
Prostitution Offenses (Total)	0	0.0	0	0.0
Prostitution	0	0.0	0	0.0
Prostitution Assisting/Promoting	0	0.0	0	0.0
Purchasing Prostitution	0	0.0	0	0.0
Human Trafficking Offenses (Total)	0	0.0	0	0.0
Commercial Sex Acts	0	0.0	0	0.0
Involuntary Servitude	0		0	0.0
Bribery	0	0.0	0	0.0
Weapon Law Violations	0	0.0	0	0.0
GROUP B OFFENSES	Offe	nses	Rate pe	r 1,000
Bad Checks		0		0.0
Curfew/Vagrancy		0		0.0
Disorderly Conduct		0		0.0
DUI		0		0.0
Drunkenness		0		0.0
Family-Non Violent		0		0.0
Liquor Law Violations		0		0.0
Peeping Tom		0		0.0
Trespass All Other Offenses		0 0		0.0 0.0
2014 Fall Term Campus Population	1	0		0.0
Undergraduate Enrollment				169
				0
Graduate Enrollment				
				8
Graduate Enrollment Staff Personnel Faculty Personnel				8 15
Staff Personnel				-



Tennessee State University - 2014

GROUP A OFFENSES	Offense	Rate per 1,000	Cleared	% Cleared
Homicide Offenses (Total)	0	0.0	0	0.0
Murder	0	0.0	0	0.0
Negligent Manslaughter	0	0.0	0	0.0
Kidnapping/Abduction	0	0.0	0	0.0
Sex Offenses (Forcible) (Total)	3	0.3	1	33.3
Forcible Rape	2	0.2	0	0.0
Forcible Sodomy	0	0.0	0	0.0
Sexual Assault W/Object	1	0.1	1	100.0
Forcible Fondling	0	0.0	0	0.0
Robbery	12	1.1	1	8.3
Assault Offenses (Total)	77	7.1	16	20.8
Aggravated Assault	13	1.2	4	30.8
Simple Assault	55	5.1	11	20.0
Intimidation	8	0.7	1	12.5
Stalking	1	0.1	0	0.0
Arson	0	0.0	0	0.0
Extortion/Blackmail	0	0.0	0	0.0
Burglary	17	1.6	0	0.0
Larceny/Theft Offenses (Total)	106	9.8	1	0.9
Theft - Pocket-picking	2	0.2	0	0.0
Theft - Purse Snatching	0	0.0	0	0.0
Theft - Shoplifting	0	0.0	0	0.0
Theft From Building	84	7.8	1	1.2
Theft From Coin Machine	0	0.0	0	0.0
Theft From Motor Vehicle	13	1.2	0	0.0
Theft of Motor Vehicle Parts	0	0.0	0	0.0
Theft - All Other Larceny	7	0.6	0	0.0
Motor Vehicle Theft	1	0.1	0	0.0
Counterfeiting/Forgery	2	0.2	0	0.0
Fraud Offenses (Total)	7	0.6	0	0.0
Fraud - False Pretenses	3	0.3	0	0.0
Fraud - Credit Card/ATM	2	0.2	0	0.0
Fraud - Impersonation	2	0.2	0	0.0
Fraud - Welfare	0	0.0	0	0.0
Fraud - Wire	0	0.0	0	0.0
Embezzlement	0	0.0	0	0.0
Stolen Property Offenses	0	0.0	0	0.0
Destruction/Damage/Vandalism	20	1.8	0	0.0
Drug/Narcotic Violations (Total)	38	3.5	16	42.1
Drug/Narcotic Violations	27	2.5	10	37.0
Drug/Narcotic Equipment Violations	11	1.0	6	54.5

GROUP A OFFENSES	Offense	Rate per 1,000	Cleared	% Cleared
Sex Offenses (Nonforcible) (Total)	0	0.0	0	0.0
Incest	0	0.0	0	0.0
Statutory Rape	0	0.0	0	0.0
Pornography/Obscene Material	0	0.0	0	0.0
Gambling Offenses (Total)	2	0.2	0	0.0
Gambling - Betting/Wagering	1	0.1	0	0.0
Gambling - Operating/Promoting	0	0.0	0	0.0
Gambling - Equipment Violations	1	0.1	0	0.0
Gambling - Sports Tampering	0	0.0	0	0.0
Prostitution Offenses (Total)	0	0.0	0	0.0
Prostitution	0	0.0	0	0.0
Prostitution Assisting/Promoting	0	0.0	0	0.0
Purchasing Prostitution	0	0.0	0 0	0.0
Human Trafficking Offenses (Total)		0.0	_	0.0
Commercial Sex Acts	0	0.0	0	0.0
Involuntary Servitude	0	0.0	0	0.0
Bribery	0	0.0	0	0.0
Weapon Law Violations	9	0.8	6	66.7
GROUP B OFFENSES	Offer	nses	Rate pe	er 1,000
Bad Checks		0		0.0
Curfew/Vagrancy		0		0.0
Disorderly Conduct		10		0.9
DUI		0		0.0
Drunkenness		3		0.3
Family-Non Violent		0		0.0
Liquor Law Violations		3		0.3
Peeping Tom		0		0.0
Trespass		1 8		0.1
All Other Offenses		1 8		0.7
All Other Offenses 2014 Fall Term Campus Population		-		0.7
All Other Offenses 2014 Fall Term Campus Population Undergraduate Enrollment		-		0.7
All Other Offenses 2014 Fall Term Campus Population Undergraduate Enrollment Graduate Enrollment		-		0.7 7,073 1,916
All Other Offenses 2014 Fall Term Campus Population Undergraduate Enrollment Graduate Enrollment Staff Personnel		-		0.7 7,073 1,916 433
All Other Offenses 2014 Fall Term Campus Population Undergraduate Enrollment Graduate Enrollment		-		0.7 7,073 1,916

Tennessee Technological University - 2014

GROUP A OFFENSES	Offense	Rate per 1,000	Cleared	% Cleared
Homicide Offenses (Total)	0	0.0	0	0.0
Murder	0	0.0	0	0.0
Negligent Manslaughter	0	0.0	0	0.0
Kidnapping/Abduction	0	0.0	0	0.0
Sex Offenses (Forcible) (Total)	2	0.2	1	50.0
Forcible Rape	1	0.1	0	0.0
Forcible Sodomy	0	0.0	0	0.0
Sexual Assault W/Object	0	0.0	0	0.0
Forcible Fondling	1	0.1	1	100.0
Robbery	0	0.0	0	0.0
Assault Offenses (Total)	26	2.3	16	61.5
Aggravated Assault	2	0.2	0	0.0
Simple Assault	2	0.2	2	100.0
Intimidation	21	1.9	13	61.9
Stalking	1	0.1	1	100.0
Arson	2	0.2	1	50.0
Extortion/Blackmail	1	0.1	0	0.0
Burglary	26	2.3	3	11.5
Larceny/Theft Offenses (Total)	49	4.4	5	10.2
Theft - Pocket-picking	0	0.0	0	0.0
Theft - Purse Snatching	0	0.0	0	0.0
Theft - Shoplifting	0	0.0	0	0.0
Theft From Building	19	1.7	3	15.8
Theft From Coin Machine	0	0.0	0	0.0
Theft From Motor Vehicle	7	0.6	0	0.0
Theft of Motor Vehicle Parts	0	0.0	0	0.0
Theft - All Other Larceny	23	2.1	2	8.7
Motor Vehicle Theft	0	0.0	0	0.0
Counterfeiting/Forgery	0	0.0	0	0.0
Fraud Offenses (Total)	7	0.6	1	14.3
Fraud - False Pretenses	4	0.4	0	0.0
Fraud - Credit Card/ATM	3	0.3	1	33.3
Fraud - Impersonation	0	0.0	0	0.0
Fraud - Welfare	0	0.0	0	0.0
Fraud - Wire	0	0.0	0	0.0
Embezzlement	0	0.0	0	0.0
Stolen Property Offenses	0	0.0	0	0.0
Destruction/Damage/Vandalism	34	3.1	2	5.9
Drug/Narcotic Violations (Total)	37	3.3	34	91.9
Drug/Narcotic Violations	22	2.0	21	95.5
Drug/Narcotic Equipment Violations	15	1.4	13	86.7

GROUP A OFFENSES	Offense	Rate per 1,000	Cleared	% Cleared
Sex Offenses (Nonforcible) (Total)	0	0.0	0	0.0
Incest	0	0.0	0	0.0
Statutory Rape	0	0.0	0	0.0
Pornography/Obscene Material	0	0.0	0	0.0
Gambling Offenses (Total)	0	0.0	0	0.0
Gambling - Betting/Wagering	0	0.0	0	0.0
Gambling - Operating/Promoting	0	0.0	0	0.0
Gambling - Equipment Violations	0	0.0	0	0.0
Gambling - Sports Tampering	0	0.0	0	0.0
Prostitution Offenses (Total)	0	0.0	0	0.0
Prostitution	0	0.0	0	0.0
Prostitution Assisting/Promoting	0	0.0	0	0.0
Purchasing Prostitution	0	0.0	0	0.0
Human Trafficking Offenses (Total)		0.0	0	0.0
Commercial Sex Acts	0	0.0	0	0.0
Involuntary Servitude	0	0.0	0	0.0
Bribery	0	0.0	0	0.0
Weapon Law Violations	0	0.0	0	0.0
GROUP B OFFENSES	Offe	nses	Rate pe	r 1,000
Bad Checks		0		0.0
Curfew/Vagrancy		0		0.0
Disorderly Conduct		11		1.0
DUI		8		0.7
Drunkenness		10		0.9
Family-Non Violent		0		0.0
Liquor Law Violations		21		1.9
Peeping Tom		0 3		0.0
				0.3
Trespass				0.2
All Other Offenses 2014 Fall Term Campus Population		2		0.2
All Other Offenses				9,311
All Other Offenses 2014 Fall Term Campus Population				
All Other Offenses 2014 Fall Term Campus Population Undergraduate Enrollment Graduate Enrollment				9,311 579
All Other Offenses 2014 Fall Term Campus Population Undergraduate Enrollment Graduate Enrollment Staff Personnel				9,311
All Other Offenses 2014 Fall Term Campus Population Undergraduate Enrollment Graduate Enrollment				9,311 579 359

Tennessee Temple University - 2014

GROUP A OFFENSES	Offense	Rate per 1,000	Cleared	% Cleared
Homicide Offenses (Total)	0	0.0	0	0.0
Murder	0	0.0	0	0.0
Negligent Manslaughter	0	0.0	0	0.0
Kidnapping/Abduction	0	0.0	0	0.0
Sex Offenses (Forcible) (Total)	0	0.0	0	0.0
Forcible Rape	0	0.0	0	0.0
Forcible Sodomy	0	0.0	0	0.0
Sexual Assault W/Object	0	0.0	0	0.0
Forcible Fondling	0	0.0	0	0.0
Robbery	0	0.0	0	0.0
Assault Offenses (Total)	1	0.9	0	0.0
Aggravated Assault	0	0.0	0	0.0
Simple Assault	0	0.0	0	0.0
Intimidation	1	0.9	0	0.0
Stalking	0	0.0	0	0.0
Arson	0	0.0	0	0.0
Extortion/Blackmail	1	0.9	0	0.0
Burglary	1	0.9	0	0.0
Larceny/Theft Offenses (Total)	0	0.0	0	0.0
Theft - Pocket-picking	0	0.0	0	0.0
Theft - Purse Snatching	0	0.0	0	0.0
Theft - Shoplifting	0	0.0	0	0.0
Theft From Building	0	0.0	0	0.0
Theft From Coin Machine	0	0.0	0	0.0
Theft From Motor Vehicle	0	0.0	0	0.0
Theft of Motor Vehicle Parts	0	0.0	0	0.0
Theft - All Other Larceny	0	0.0	0	0.0
Motor Vehicle Theft	0	0.0	0	0.0
Counterfeiting/Forgery	0	0.0	0	0.0
Fraud Offenses (Total)	0	0.0	0	0.0
Fraud - False Pretenses	0	0.0	0	0.0
Fraud - Credit Card/ATM	0	0.0	0	0.0
Fraud - Impersonation	0	0.0	0	0.0
Fraud - Welfare	0	0.0	0	0.0
Fraud - Wire	0	0.0	0	0.0
Embezzlement	0	0.0	0	0.0
Stolen Property Offenses	0	0.0	0	0.0
Destruction/Damage/Vandalism	1	0.9	0	0.0
Drug/Narcotic Violations (Total)	0	0.0	0	0.0
Drug/Narcotic Violations	0	0.0	0	0.0
Drug/Narcotic Equipment Violations	0	0.0	0	0.0

GROUP A OFFENSES	Offense	Rate per 1,000	Cleared	% Cleared
Sex Offenses (Nonforcible) (Total)	0	0.0	0	0.0
Incest	0	0.0	0	0.0
Statutory Rape	0	0.0	0	0.0
Pornography/Obscene Material	0	0.0	0	0.0
Gambling Offenses (Total)	0	0.0	0	0.0
Gambling - Betting/Wagering	0	0.0	0	0.0
Gambling - Operating/Promoting	0	0.0	0	0.0
Gambling - Equipment Violations	0	0.0	0	0.0
Gambling - Sports Tampering	0	0.0	0	0.0
Prostitution Offenses (Total)	0	0.0	0	0.0
Prostitution	0	0.0	0	0.0
Prostitution Assisting/Promoting	0	0.0	0	0.0
Purchasing Prostitution	0	0.0	0	0.0
Human Trafficking Offenses (Total)	0	0.0	0	0.0
Commercial Sex Acts	0	0.0	0	0.0
Involuntary Servitude	0	0.0	0	0.0
Bribery	0	0.0	0	0.0
Weapon Law Violations	0	0.0	0	0.0
GROUP B OFFENSES	Offe	nses	Rate pe	r 1,000
Bad Checks		0		0.0
Curfew/Vagrancy		0		0.0
Disorderly Conduct		0		0.0
DUI		0		0.0
Drunkenness		0		0.0
Family-Non Violent		0		0.0
Liquor Law Violations		0		0.0
Peeping Tom		0		0.0
Trespass		0		0.0
All ()ther ()thenses		0		
All Other Offenses 2014 Fall Term Campus Population		0		0.0
		0		743
2014 Fall Term Campus Population	<u> </u>	0		
2014 Fall Term Campus Population Undergraduate Enrollment Graduate Enrollment		0		743 267
2014 Fall Term Campus Population Undergraduate Enrollment	<u> </u>	0		743
2014 Fall Term Campus Population Undergraduate Enrollment Graduate Enrollment Staff Personnel		0		743 267 45

Tennessee Wesleyan College - 2014

GROUP A OFFENSES	Offense	Rate per 1,000	Cleared	% Cleared
Homicide Offenses (Total)	0	0.0	0	0.0
Murder	0	0.0	0	0.0
Negligent Manslaughter	0	0.0	0	0.0
Kidnapping/Abduction	0	0.0	0	0.0
Sex Offenses (Forcible) (Total)	0	0.0	0	0.0
Forcible Rape	0	0.0	0	0.0
Forcible Sodomy	0	0.0	0	0.0
Sexual Assault W/Object	0	0.0	0	0.0
Forcible Fondling	0	0.0	0	0.0
Robbery	0	0.0	0	0.0
Assault Offenses (Total)	0	0.0	0	0.0
Aggravated Assault	0	0.0	0	0.0
Simple Assault	0	0.0	0	0.0
Intimidation	0	0.0	0	0.0
Stalking	0	0.0	0	0.0
Arson	0	0.0	0	0.0
Extortion/Blackmail	0	0.0	0	0.0
Burglary	5	4.4	0	0.0
Larceny/Theft Offenses (Total)	6	5.3	0	0.0
Theft - Pocket-picking	0	0.0	0	0.0
Theft - Purse Snatching	0	0.0	0	0.0
Theft - Shoplifting	0	0.0	0	0.0
Theft From Building	4	3.5	0	0.0
Theft From Coin Machine	0	0.0	0	0.0
Theft From Motor Vehicle	2	1.8	0	0.0
Theft of Motor Vehicle Parts	0	0.0	0	0.0
Theft - All Other Larceny	0	0.0	0	0.0
Motor Vehicle Theft	0	0.0	0	0.0
Counterfeiting/Forgery	0	0.0	0	0.0
Fraud Offenses (Total)	0	0.0	0	0.0
Fraud - False Pretenses	0	0.0	0	0.0
Fraud - Credit Card/ATM	0	0.0	0	0.0
Fraud - Impersonation	0	0.0	0	0.0
Fraud - Welfare	0	0.0	0	0.0
Fraud - Wire	0	0.0	0	0.0
Embezzlement	0	0.0	0	0.0
Stolen Property Offenses	0	0.0	0	0.0
Destruction/Damage/Vandalism	2	1.8	0	0.0
Drug/Narcotic Violations (Total)	0	0.0	0	0.0
Drug/Narcotic Violations	0	0.0	0	0.0
Drug/Narcotic Equipment Violations	0	0.0	0	0.0

GROUP A OFFENSES	Offense	Rate per 1,000	Cleared	% Cleared
Sex Offenses (Nonforcible) (Total)	0	0.0	0	0.0
Incest	0	0.0	0	0.0
Statutory Rape	0	0.0	0	0.0
Pornography/Obscene Material	0	0.0	0	0.0
Gambling Offenses (Total)	0	0.0	0	0.0
Gambling - Betting/Wagering	0	0.0	0	0.0
Gambling - Operating/Promoting	0	0.0	0	0.0
Gambling - Equipment Violations	0	0.0	0	0.0
Gambling - Sports Tampering	0	0.0	0	0.0
Prostitution Offenses (Total)	0	0.0	0	0.0
Prostitution	0	0.0	0	0.0
Prostitution Assisting/Promoting	0	0.0	0	0.0
Purchasing Prostitution	0	0.0	0	0.0
Human Trafficking Offenses (Total)	0	0.0	0	0.0
Commercial Sex Acts	0	0.0	0	0.0
Involuntary Servitude	0	0.0		0.0
Bribery	0	0.0	0	0.0
Weapon Law Violations	0	0.0	0	0.0
GROUP B OFFENSES	Offer	nses	Rate pe	er 1,000
Bad Checks		0		0.0
Curfew/Vagrancy		0		0.0
Disorderly Conduct		0		0.0
DUI		0		0.0
Drunkenness		0		0.0
Family-Non Violent		0		0.0
Liquor Law Violations		17		15.0
Peeping Tom		0		0.0
Trespass		0		0.0
All Other Offenses		0		0.0
2014 Fall Term Campus Population				
Undergraduate Enrollment				965
Graduate Enrollment				8
Staff Personnel				83
Faculty Personnel				69
Security Personnel				5



Trevecca Nazarene University - 2014

GROUP A OFFENSES	Offense	Rate per 1,000	Cleared	% Cleared
Homicide Offenses (Total)	0	0.0	0	0.0
Murder	0	0.0	0	0.0
Negligent Manslaughter	0	0.0	0	0.0
Kidnapping/Abduction	0	0.0	0	0.0
Sex Offenses (Forcible) (Total)	0	0.0	0	0.0
Forcible Rape	0	0.0	0	0.0
Forcible Sodomy	0	0.0	0	0.0
Sexual Assault W/Object	0	0.0	0	0.0
Forcible Fondling	0	0.0	0	0.0
Robbery	0	0.0	0	0.0
Assault Offenses (Total)	0	0.0	0	0.0
Aggravated Assault	0	0.0	0	0.0
Simple Assault	0	0.0	0	0.0
Intimidation	0	0.0	0	0.0
Stalking	0	0.0	0	0.0
Arson	0	0.0	0	0.0
Extortion/Blackmail	0	0.0	0	0.0
Burglary	4	1.5	0	0.0
Larceny/Theft Offenses (Total)	7	2.7	0	0.0
Theft - Pocket-picking	0	0.0	0	0.0
Theft - Purse Snatching	0	0.0	0	0.0
Theft - Shoplifting	0	0.0	0	0.0
Theft From Building	6	2.3	0	0.0
Theft From Coin Machine	0	0.0	0	0.0
Theft From Motor Vehicle	0	0.0	0	0.0
Theft of Motor Vehicle Parts	0	0.0	0	0.0
Theft - All Other Larceny	1	0.4	0	0.0
Motor Vehicle Theft	0	0.0	0	0.0
Counterfeiting/Forgery	0	0.0	0	0.0
Fraud Offenses (Total)	0	0.0	0	0.0
Fraud - False Pretenses	0	0.0	0	0.0
Fraud - Credit Card/ATM	0	0.0	0	0.0
Fraud - Impersonation	0	0.0	0	0.0
Fraud - Welfare	0	0.0	0	0.0
Fraud - Wire	0	0.0	0	0.0
Embezzlement	0	0.0	0	0.0
Stolen Property Offenses	0	0.0	0	0.0
Destruction/Damage/Vandalism	0	0.0	0	0.0
Drug/Narcotic Violations (Total)	0	0.0	0	0.0
Drug/Narcotic Violations	0	0.0	0	0.0
Drug/Narcotic Equipment Violations	0	0.0	0	0.0

GROUP A OFFENSES	Offense	Rate per 1,000	Cleared	% Cleared
Sex Offenses (Nonforcible) (Total)	0	0.0	0	0.0
Incest	0	0.0	0	0.0
Statutory Rape	0	0.0	0	0.0
Pornography/Obscene Material	0	0.0	0	0.0
Gambling Offenses (Total)	0	0.0	0	0.0
Gambling - Betting/Wagering	0	0.0	0	0.0
Gambling - Operating/Promoting	0	0.0	0	0.0
Gambling - Equipment Violations	0	0.0	0 0	0.0
Gambling - Sports Tampering	0 0	0.0 0.0	0	0.0 0.0
Prostitution Offenses (Total)				
Prostitution	0	0.0	0	0.0
Prostitution Assisting/Promoting Purchasing Prostitution	0	0.0 0.0	0 0	0.0 0.0
Human Trafficking Offenses (Total)	0	0.0 0.0	0	0.0 0.0
Commercial Sex Acts	0	0.0	0	0.0
Involuntary Servitude	0	0.0	0	0.0
Bribery	0	0.0 0.0	0 0	0.0 0.0
Weapon Law Violations	0	0.0	0	0.0
	-		-	
GROUP B OFFENSES	Offe	nses	Rate pe	er 1,000
Bad Checks		0		0.0
Curfew/Vagrancy		0		0.0
Disorderly Conduct		0		0.0
DUI		0		0.0
Drunkenness		0		0.0
Family-Non Violent Liguor Law Violations		0 0		0.0 0.0
Peeping Tom		0		0.0
Trespass		0		0.0
All Other Offenses		0		0.0
2014 Fall Term Campus Population				
2014 Full Term Gampus Fopulation				
Undergraduate Enrollment				1,389
· · ·				1,389 827
Undergraduate Enrollment				
Undergraduate Enrollment Graduate Enrollment				827
Undergraduate Enrollment Graduate Enrollment Staff Personnel				827 179

Tusculum College - 2014

GROUP A OFFENSES	Offense	Rate per 1,000	Cleared	% Cleared
Homicide Offenses (Total)	0	0.0	0	0.0
Murder	0	0.0	0	0.0
Negligent Manslaughter	0	0.0	0	0.0
Kidnapping/Abduction	0	0.0	0	0.0
Sex Offenses (Forcible) (Total)	2	0.9	2	100.0
Forcible Rape	1	0.5	1	100.0
Forcible Sodomy	0	0.0	0	0.0
Sexual Assault W/Object	0	0.0	0	0.0
Forcible Fondling	1	0.5	1	100.0
Robbery	0	0.0	0	0.0
Assault Offenses (Total)	7	3.2	7	100.0
Aggravated Assault	0	0.0	0	0.0
Simple Assault	5	2.3	5	100.0
Intimidation	1	0.5	1	100.0
Stalking	1	0.5	1	100.0
Arson	0	0.0	0	0.0
Extortion/Blackmail	0	0.0	0	0.0
Burglary	1	0.5	0	0.0
Larceny/Theft Offenses (Total)	27	12.5	6	22.2
Theft - Pocket-picking	0	0.0	0	0.0
Theft - Purse Snatching	0	0.0	0	0.0
Theft - Shoplifting	0	0.0	0	0.0
Theft From Building	21	9.7	5	23.8
Theft From Coin Machine	0	0.0	0	0.0
Theft From Motor Vehicle	3	1.4	0	0.0
Theft of Motor Vehicle Parts	1	0.5	0	0.0
Theft - All Other Larceny	2	0.9	1	50.0
Motor Vehicle Theft	1	0.5	0	0.0
Counterfeiting/Forgery	1	0.5	1	100.0
Fraud Offenses (Total)	0	0.0	0	0.0
Fraud - False Pretenses	0	0.0	0	0.0
Fraud - Credit Card/ATM	0	0.0	0	0.0
Fraud - Impersonation	0	0.0	0	0.0
Fraud - Welfare	0	0.0	0	0.0
Fraud - Wire	0	0.0	0	0.0
Embezzlement	0	0.0	0	0.0
Stolen Property Offenses	0	0.0	0	0.0
Destruction/Damage/Vandalism	12	5.5	5	41.7
Drug/Narcotic Violations (Total)	14	6.5	14	100.0
Drug/Narcotic Violations	8	3.7	8	100.0
Drug/Narcotic Equipment Violations	6	2.8	6	100.0

GROUP A OFFENSES	Offense	Rate per 1,000	Cleared	% Cleared
Sex Offenses (Nonforcible) (Total)	0	0.0	0	0.0
Incest	0	0.0	0	0.0
Statutory Rape	0	0.0	0	0.0
Pornography/Obscene Material	0	0.0	0	0.0
Gambling Offenses (Total)	0	0.0	0	0.0
Gambling - Betting/Wagering	0	0.0	0	0.0
Gambling - Operating/Promoting	0	0.0	0	0.0
Gambling - Equipment Violations	0	0.0	0	0.0
Gambling - Sports Tampering	0	0.0	0	0.0
Prostitution Offenses (Total)	0	0.0	0	0.0
Prostitution	0	0.0	0	0.0
Prostitution Assisting/Promoting	0	0.0	0	0.0
Purchasing Prostitution	0	0.0	0	0.0
Human Trafficking Offenses (Total)	0	0.0	0	0.0
Commercial Sex Acts	0	0.0	0	0.0
Involuntary Servitude	0	0.0	0	0.0
Bribery	0	0.0	0	0.0
Weapon Law Violations	0	0.0	0	0.0
GROUP B OFFENSES	Offer	nses	Rate pe	er 1,000
Bad Checks		0		0.0
Curfew/Vagrancy		0		0.0
Disorderly Conduct		2		0.9
DUI		0		0.0
Drunkenness		0		0.0
Family-Non Violent		0		0.0
Liquor Law Violations		8		3.7
Deening Tem				0.0
Peeping Tom		0		
Trespass		2		0.9
		-		
Trespass		2		0.9
Trespass All Other Offenses		2		0.9
Trespass All Other Offenses 2014 Fall Term Campus Population		2		0.9 1.8
Trespass All Other Offenses 2014 Fall Term Campus Population Undergraduate Enrollment		2		0.9 1.8 1,654
Trespass All Other Offenses 2014 Fall Term Campus Population Undergraduate Enrollment Graduate Enrollment		2		0.9 1.8 1,654 133
Trespass All Other Offenses 2014 Fall Term Campus Population Undergraduate Enrollment Graduate Enrollment Staff Personnel		2		0.9 1.8 1,654 133 268



Union University - 2014

GROUP A OFFENSES	Offense	Rate per 1,000	Cleared	% Cleared
Homicide Offenses (Total)	1	0.3	1	100.0
Murder	1	0.3	1	100.0
Negligent Manslaughter	0	0.0	0	0.0
Kidnapping/Abduction	0	0.0	0	0.0
Sex Offenses (Forcible) (Total)	0	0.0	0	0.0
Forcible Rape	0	0.0	0	0.0
Forcible Sodomy	0	0.0	0	0.0
Sexual Assault W/Object	0	0.0	0	0.0
Forcible Fondling	0	0.0	0	0.0
Robbery	0	0.0	0	0.0
Assault Offenses (Total)	0	0.0	0	0.0
Aggravated Assault	0	0.0	0	0.0
Simple Assault	0	0.0	0	0.0
Intimidation	0	0.0	0	0.0
Stalking	0	0.0	0	0.0
Arson	0	0.0	0	0.0
Extortion/Blackmail	0	0.0	0	0.0
Burglary	0	0.0	0	0.0
Larceny/Theft Offenses (Total)	2	0.5	0	0.0
Theft - Pocket-picking	0	0.0	0	0.0
Theft - Purse Snatching	0	0.0	0	0.0
Theft - Shoplifting	0	0.0	0	0.0
Theft From Building	0	0.0	0	0.0
Theft From Coin Machine	0	0.0	0	0.0
Theft From Motor Vehicle	0	0.0	0	0.0
Theft of Motor Vehicle Parts	1	0.3	0	0.0
Theft - All Other Larceny	1	0.3	0	0.0
Motor Vehicle Theft	0	0.0	0	0.0
Counterfeiting/Forgery	0	0.0	0	0.0
Fraud Offenses (Total)	0	0.0	0	0.0
Fraud - False Pretenses	0	0.0	0	0.0
Fraud - Credit Card/ATM	0	0.0	0	0.0
Fraud - Impersonation	0	0.0	0	0.0
Fraud - Welfare	0	0.0	0	0.0
Fraud - Wire	0	0.0	0	0.0
Embezzlement	0	0.0	0	0.0
Stolen Property Offenses	0	0.0	0	0.0
Destruction/Damage/Vandalism	1	0.3	0	0.0
Drug/Narcotic Violations (Total)	0	0.0	0	0.0
Drug/Narcotic Violations	0	0.0	0	0.0
Drug/Narcotic Equipment Violations	0	0.0	0	0.0

GROUP A OFFENSES	Offense	Rate per 1,000	Cleared	% Cleared
Sex Offenses (Nonforcible) (Total)	0	0.0	0	0.0
Incest	0	0.0	0	0.0
Statutory Rape	0	0.0	0	0.0
Pornography/Obscene Material	0	0.0	0	0.0
Gambling Offenses (Total)	0	0.0	0	0.0
Gambling - Betting/Wagering	0	0.0	0	0.0
Gambling - Operating/Promoting	0	0.0	0	0.0
Gambling - Equipment Violations	0	0.0	0	0.0
Gambling - Sports Tampering	0	0.0	0	0.0
Prostitution Offenses (Total)	0	0.0	0	0.0
Prostitution	0	0.0	0	0.0
Prostitution Assisting/Promoting	0	0.0	0	0.0
Purchasing Prostitution Human Trafficking Offenses (Total)	0	0.0 0.0	0 0	0.0 0.0
Commercial Sex Acts				
Involuntary Servitude	0	0.0 0.0	0 0	0.0 0.0
Bribery	0	0.0 0.0	0	0.0 0.0
Weapon Law Violations	1	0.0	0	0.0
-	· ·		-	
GROUP B OFFENSES	Offe	nses	Rate pe	er 1,000
Bad Checks		0		0.0
Curfew/Vagrancy		0		0.0
Disorderly Conduct		0		0.0
DUI		1		0.3
Drunkenness		0		0.0
Family-Non Violent		0		0.0
Liquor Law Violations		3		0.8
Peeping Tom Trespass		0		0.0
All Other Offenses		0 0		0.0 0.0
	I	0		0.0
2014 Fall Term Campus Population				
Undergraduate Enrollment				2,353
Graduate Enrollment				1,103
Staff Personnel				248
Faculty Personnel				241
Security Personnel				12
				3,957



University of Memphis - 2014

GROUP A OFFENSES	Offense	Rate per 1,000	Cleared	% Cleared
Homicide Offenses (Total)	0	0.0	0	0.0
Murder	0	0.0	0	0.0
Negligent Manslaughter	0	0.0	0	0.0
Kidnapping/Abduction	0	0.0	0	0.0
Sex Offenses (Forcible) (Total)	2	0.1	2	100.0
Forcible Rape	0	0.0	0	0.0
Forcible Sodomy	0	0.0	0	0.0
Sexual Assault W/Object	1	0.0	1	100.0
Forcible Fondling	1	0.0	1	100.0
Robbery	2	0.1	1	50.0
Assault Offenses (Total)	34	1.4	22	64.7
Aggravated Assault	3	0.1	2	66.7
Simple Assault	25	1.1	20	80.0
Intimidation	6	0.3	0	0.0
Stalking	0	0.0	0	0.0
Arson	1	0.0	0	0.0
Extortion/Blackmail	0	0.0	0	0.0
Burglary	38	1.6	1	2.6
Larceny/Theft Offenses (Total)	160	6.8	13	8.1
Theft - Pocket-picking	0	0.0	0	0.0
Theft - Purse Snatching	0	0.0	0	0.0
Theft - Shoplifting	6	0.3	3	50.0
Theft From Building	75	3.2	6	8.0
Theft From Coin Machine	1	0.0	0	0.0
Theft From Motor Vehicle	18	0.8	0	0.0
Theft of Motor Vehicle Parts	27	1.1	2	7.4
Theft - All Other Larceny	33	1.4	2	6.1
Motor Vehicle Theft	3	0.1	1	33.3
Counterfeiting/Forgery	0	0.0	0	0.0
Fraud Offenses (Total)	6	0.3	3	50.0
Fraud - False Pretenses	3	0.1	3	100.0
Fraud - Credit Card/ATM	2	0.1	0	0.0
Fraud - Impersonation	0	0.0	0	0.0
Fraud - Welfare	0	0.0	0	0.0
Fraud - Wire	1	0.0	0	0.0
Embezzlement	2	0.1	1	50.0
Stolen Property Offenses	1	0.0	1	100.0
Destruction/Damage/Vandalism	38	1.6	4	10.5
Drug/Narcotic Violations (Total)	20	0.8	16	80.0
Drug/Narcotic Violations	13	0.6	11	84.6
Drug/Narcotic Equipment Violations	7	0.3	5	71.4

GROUP A OFFENSES	Offense	Rate per 1,000	Cleared	% Cleared
Sex Offenses (Nonforcible) (Total)	0	0.0	0	0.0
Incest	0	0.0	0	0.0
Statutory Rape	0	0.0	0	0.0
Pornography/Obscene Material	0	0.0	0	0.0
Gambling Offenses (Total)	0	0.0	0	0.0
Gambling - Betting/Wagering	0	0.0	0	0.0
Gambling - Operating/Promoting	0	0.0	0	0.0
Gambling - Equipment Violations	0	0.0	0	0.0
Gambling - Sports Tampering	0	0.0	0	0.0
Prostitution Offenses (Total)	0	0.0	0	0.0
Prostitution	0	0.0	0	0.0
Prostitution Assisting/Promoting	0	0.0	0	0.0
Purchasing Prostitution	0	0.0	0	0.0
Human Trafficking Offenses (Total)	0	0.0	0	0.0
Commercial Sex Acts	0	0.0	0	0.0
Involuntary Servitude	0	0.0	0	0.0
Bribery	0	0.0	0	0.0
Weapon Law Violations	5	0.2	4	80.0
GROUP B OFFENSES	Offe	nses	Rate per 1,000	
Bad Checks		0		0.0
Curfew/Vagrancy		0		0.0
Disorderly Conduct		0		0.0
DUI		2		0.1
Drunkenness		4		0.2
Family-Non Violent		0		0.0
Liquor Law Violations		2		0.1
Peeping Tom		0		0.0
Trespass		21		0.9
All Other Offenses		2		0.1
2014 Fall Term Campus Population	I	2		
2014 Fall Term Campus Population Undergraduate Enrollment		2		15,471
2014 Fall Term Campus Population		2		
2014 Fall Term Campus Population Undergraduate Enrollment		2		15,471
2014 Fall Term Campus Population Undergraduate Enrollment Graduate Enrollment		2		15,471 3,315
2014 Fall Term Campus Population Undergraduate Enrollment Graduate Enrollment Staff Personnel		2		15,471 3,315 3,207

University of Tennessee at Chattanooga - 2014

GROUP A OFFENSES	Offense	Rate per 1,000	Cleared	% Cleared
Homicide Offenses (Total)	0	0.0	0	0.0
Murder	0	0.0	0	0.0
Negligent Manslaughter	0	0.0	0	0.0
Kidnapping/Abduction	0	0.0	0	0.0
Sex Offenses (Forcible) (Total)	0	0.0	0	0.0
Forcible Rape	0	0.0	0	0.0
Forcible Sodomy	0	0.0	0	0.0
Sexual Assault W/Object	0	0.0	0	0.0
Forcible Fondling	0	0.0	0	0.0
Robbery	0	0.0	0	0.0
Assault Offenses (Total)	15	1.3	7	46.7
Aggravated Assault	1	0.1	1	100.0
Simple Assault	9	0.8	4	44.4
Intimidation	5	0.4	2	40.0
Stalking	0	0.0	0	0.0
Arson	0	0.0	0	0.0
Extortion/Blackmail	0	0.0	0	0.0
Burglary	10	0.8	0	0.0
Larceny/Theft Offenses (Total)	115	9.6	4	3.5
Theft - Pocket-picking	0	0.0	0	0.0
Theft - Purse Snatching	0	0.0	0	0.0
Theft - Shoplifting	0	0.0	0	0.0
Theft From Building	39	3.3	0	0.0
Theft From Coin Machine	2	0.2	0	0.0
Theft From Motor Vehicle	37	3.1	3	8.1
Theft of Motor Vehicle Parts	1	0.1	0	0.0
Theft - All Other Larceny	36	3.0	1	2.8
Motor Vehicle Theft	9	0.8	0	0.0
Counterfeiting/Forgery	9	0.8	2	22.2
Fraud Offenses (Total)	6	0.5	1	16.7
Fraud - False Pretenses	3	0.3	1	33.3
Fraud - Credit Card/ATM	3	0.3	0	0.0
Fraud - Impersonation	0	0.0	0	0.0
Fraud - Welfare	0	0.0	0	0.0
Fraud - Wire	0	0.0	0	0.0
Embezzlement	0	0.0	0	0.0
Stolen Property Offenses	0	0.0	0	0.0
Destruction/Damage/Vandalism	37	3.1	2	5.4
Drug/Narcotic Violations (Total)	92	7.7	90	97.8
Drug/Narcotic Violations	49	4.1	47	95.9
Drug/Narcotic Equipment Violations	43	3.6	43	100.0

GROUP A OFFENSES	Offense	Rate per 1,000	Cleared	% Cleared
Sex Offenses (Nonforcible) (Total)	0	0.0	0	0.0
Incest	0	0.0	0	0.0
Statutory Rape	0	0.0	0	0.0
Pornography/Obscene Material	0	0.0	0	0.0
Gambling Offenses (Total)	0	0.0	0	0.0
Gambling - Betting/Wagering	0	0.0	0	0.0
Gambling - Operating/Promoting	0	0.0	0	0.0
Gambling - Equipment Violations	0	0.0	0	0.0
Gambling - Sports Tampering	0	0.0	0	0.0
Prostitution Offenses (Total)	0	0.0	0	0.0
Prostitution	0	0.0	0	0.0
Prostitution Assisting/Promoting	0	0.0	0	0.0
Purchasing Prostitution	0	0.0	0 0	0.0
Human Trafficking Offenses (Total)		0.0		0.0
Commercial Sex Acts	0	0.0	0	0.0
Involuntary Servitude	0	0.0	0	0.0
Bribery	0	0.0 0.0	0	0.0
Weapon Law Violations			U	0.0
GROUP B OFFENSES	Offe	nses	Rate pe	er 1,000
Bad Checks		0		0.0
Curfew/Vagrancy		0		0.0
Disorderly Conduct		1		0.1
DUI		1		0.1
Drunkenness		7		0.6
Family-Non Violent		0		0.0
Liquor Law Violations		67		5.6
Peeping Tom		0		0.0 0.3
Trespass		4		0.3 0.5
All Other Offenses		6		
All Other Offenses 2014 Fall Term Campus Population		6		0.0
		6		9,177
2014 Fall Term Campus Population	<u> </u>	6		
2014 Fall Term Campus Population Undergraduate Enrollment Graduate Enrollment		6		9,177 903
2014 Fall Term Campus Population Undergraduate Enrollment Graduate Enrollment Staff Personnel	<u> </u>	6		9,177
2014 Fall Term Campus Population Undergraduate Enrollment Graduate Enrollment		6		9,177 903 995

University of Tennessee at Knoxville - 2014

GROUP A OFFENSES	Offense	Rate per 1,000	Cleared	% Cleared
Homicide Offenses (Total)	0	0.0	0	0.0
Murder	0	0.0	0	0.0
Negligent Manslaughter	0	0.0	0	0.0
Kidnapping/Abduction	0	0.0	0	0.0
Sex Offenses (Forcible) (Total)	6	0.2	2	33.3
Forcible Rape	2	0.1	0	0.0
Forcible Sodomy	1	0.0	1	100.0
Sexual Assault W/Object	1	0.0	0	0.0
Forcible Fondling	2	0.1	1	50.0
Robbery	2	0.1	1	50.0
Assault Offenses (Total)	48	1.4	31	64.6
Aggravated Assault	3	0.1	2	66.7
Simple Assault	24	0.7	23	95.8
Intimidation	10	0.3	0	0.0
Stalking	11	0.3	6	54.5
Arson	0	0.0	0	0.0
Extortion/Blackmail	0	0.0	0	0.0
Burglary	17	0.5	0	0.0
Larceny/Theft Offenses (Total)	217	6.4	13	6.0
Theft - Pocket-picking	2	0.1	0	0.0
Theft - Purse Snatching	0	0.0	0	0.0
Theft - Shoplifting	3	0.1	3	100.0
Theft From Building	101	3.0	5	5.0
Theft From Coin Machine	2	0.1	0	0.0
Theft From Motor Vehicle	40	1.2	3	7.5
Theft of Motor Vehicle Parts	5	0.1	0	0.0
Theft - All Other Larceny	64	1.9	2	3.1
Motor Vehicle Theft	17	0.5	1	5.9
Counterfeiting/Forgery	2	0.1	2	100.0
Fraud Offenses (Total)	36	1.1	28	77.8
Fraud - False Pretenses	30	0.9	25	83.3
Fraud - Credit Card/ATM	2	0.1	1	50.0
Fraud - Impersonation	4	0.1	2	50.0
Fraud - Welfare	0	0.0	0	0.0
Fraud - Wire	0	0.0	0	0.0
Embezzlement	0	0.0	0	0.0
Stolen Property Offenses	0	0.0	0	0.0
Destruction/Damage/Vandalism	88	2.6	11	12.5
Drug/Narcotic Violations (Total)	226	6.6	199	88.1
Drug/Narcotic Violations	119	3.5	105	88.2
Drug/Narcotic Equipment Violations	107	3.1	94	87.9

GROUP A OFFENSES	Offense	Rate per 1,000	Cleared	% Cleared
Sex Offenses (Nonforcible) (Total)	0	0.0	0	0.0
Incest	0	0.0	0	0.0
Statutory Rape	0	0.0	0	0.0
Pornography/Obscene Material	0	0.0	0	0.0
Gambling Offenses (Total)	0	0.0	0	0.0
Gambling - Betting/Wagering	0	0.0	0	0.0
Gambling - Operating/Promoting	0	0.0	0	0.0
Gambling - Equipment Violations	0	0.0	0	0.0
Gambling - Sports Tampering	0	0.0	0	0.0
Prostitution Offenses (Total)	0	0.0	0	0.0
Prostitution	0	0.0	0	0.0
Prostitution Assisting/Promoting	0	0.0	0	0.0
Purchasing Prostitution	0	0.0	0	0.0
Human Trafficking Offenses (Total)	0	0.0	0	0.0
Commercial Sex Acts	0	0.0	0	0.0
Involuntary Servitude	0	0.0	0	0.0
Bribery	0	0.0	0	0.0
Weapon Law Violations	8	0.2	8	100.0
GROUP B OFFENSES	Offer	nses	Rate pe	er 1,000
Bad Checks		0		0.0
Curfew/Vagrancy		5		0.1
Disorderly Conduct		2		0.1
DUI		37		1.1
		-		
Drunkenness		110		3.2
Family-Non Violent		110 2		0.1
Family-Non Violent Liquor Law Violations		110 2 154		0.1 4.5
Family-Non Violent Liquor Law Violations Peeping Tom		110 2 154 0		0.1 4.5 0.0
Family-Non Violent Liquor Law Violations Peeping Tom Trespass		110 2 154 0 41		0.1 4.5 0.0 1.2
Family-Non Violent Liquor Law Violations Peeping Tom Trespass All Other Offenses		110 2 154 0		0.1 4.5 0.0
Family-Non Violent Liquor Law Violations Peeping Tom Trespass All Other Offenses 2014 Fall Term Campus Population		110 2 154 0 41		0.1 4.5 0.0 1.2 0.9
Family-Non Violent Liquor Law Violations Peeping Tom Trespass All Other Offenses 2014 Fall Term Campus Population Undergraduate Enrollment		110 2 154 0 41		0.1 4.5 0.0 1.2 0.9 20,139
Family-Non Violent Liquor Law Violations Peeping Tom Trespass All Other Offenses 2014 Fall Term Campus Population		110 2 154 0 41		0.1 4.5 0.0 1.2 0.9
Family-Non Violent Liquor Law Violations Peeping Tom Trespass All Other Offenses 2014 Fall Term Campus Population Undergraduate Enrollment		110 2 154 0 41		0.1 4.5 0.0 1.2 0.9 20,139
Family-Non Violent Liquor Law Violations Peeping Tom Trespass All Other Offenses 2014 Fall Term Campus Population Undergraduate Enrollment Graduate Enrollment		110 2 154 0 41		0.1 4.5 0.0 1.2 0.9 20,139 3,801
Family-Non Violent Liquor Law Violations Peeping Tom Trespass All Other Offenses 2014 Fall Term Campus Population Undergraduate Enrollment Graduate Enrollment Staff Personnel		110 2 154 0 41		0.1 4.5 0.0 1.2 0.9 20,139 3,801 7,737

University of Tennessee at Martin - 2014

GROUP A OFFENSES	Offense	Rate per 1,000	Cleared	% Cleared
Homicide Offenses (Total)	0	0.0	0	0.0
Murder	0	0.0	0	0.0
Negligent Manslaughter	0	0.0	0	0.0
Kidnapping/Abduction	0	0.0	0	0.0
Sex Offenses (Forcible) (Total)	3	0.4	3	100.0
Forcible Rape	2	0.3	2	100.0
Forcible Sodomy	0	0.0	0	0.0
Sexual Assault W/Object	0	0.0	0	0.0
Forcible Fondling	1	0.1	1	100.0
Robbery	0	0.0	0	0.0
Assault Offenses (Total)	14	1.9	13	92.9
Aggravated Assault	3	0.4	3	100.0
Simple Assault	8	1.1	7	87.5
Intimidation	2	0.3	2	100.0
Stalking	1	0.1	1	100.0
Arson	0	0.0	0	0.0
Extortion/Blackmail	0	0.0	0	0.0
Burglary	6	0.8	1	16.7
Larceny/Theft Offenses (Total)	28	3.7	5	17.9
Theft - Pocket-picking	0	0.0	0	0.0
Theft - Purse Snatching	0	0.0	0	0.0
Theft - Shoplifting	0	0.0	0	0.0
Theft From Building	10	1.3	4	40.0
Theft From Coin Machine	2	0.3	0	0.0
Theft From Motor Vehicle	8	1.1	0	0.0
Theft of Motor Vehicle Parts	1	0.1	1	100.0
Theft - All Other Larceny	7	0.9	0	0.0
Motor Vehicle Theft	1	0.1	1	100.0
Counterfeiting/Forgery	0	0.0	0	0.0
Fraud Offenses (Total)	2	0.3	2	100.0
Fraud - False Pretenses	0	0.0	0	0.0
Fraud - Credit Card/ATM	1	0.1	1	100.0
Fraud - Impersonation	1	0.1	1	100.0
Fraud - Welfare	0	0.0	0	0.0
Fraud - Wire	0	0.0	0	0.0
Embezzlement	0	0.0	0	0.0
Stolen Property Offenses	1	0.1	1	100.0
Destruction/Damage/Vandalism	17	2.3	4	23.5
Drug/Narcotic Violations (Total)	14	1.9	13	92.9
Drug/Narcotic Violations	9	1.2	8	88.9
Drug/Narcotic Equipment Violations	5	0.7	5	100.0

GROUP A OFFENSES	Offense	Rate per 1,000	Cleared	% Cleared
Sex Offenses (Nonforcible) (Total)	0	0.0	0	0.0
Incest	0	0.0	0	0.0
Statutory Rape	0	0.0	0	0.0
Pornography/Obscene Material	0	0.0	0	0.0
Gambling Offenses (Total)	0	0.0	0	0.0
Gambling - Betting/Wagering	0	0.0	0	0.0
Gambling - Operating/Promoting	0	0.0	0	0.0
Gambling - Equipment Violations	0	0.0	0	0.0
Gambling - Sports Tampering	0	0.0	0	0.0
Prostitution Offenses (Total)	0	0.0	0	0.0
Prostitution	0	0.0	0	0.0
Prostitution Assisting/Promoting	0	0.0	0	0.0
Purchasing Prostitution Human Trafficking Offenses (Total)	0 0	0.0 0.0	0	0.0 0.0
Commercial Sex Acts	0	0.0	0	0.0
Involuntary Servitude	0	0.0	0	0.0
Bribery	l o	0.0 0.0	0 0	0.0 0.0
Weapon Law Violations	1	0.0	1	100.0
•	-	-	•	
GROUP B OFFENSES	Offei	nses	Rate pe	er 1,000
Bad Checks		0		0.0
Curfew/Vagrancy		0		0.0
Disorderly Conduct		0		0.0
DUI		9		1.2
Drunkenness		9		1.2
		4		0.4
Family-Non Violent		1		0.1
Liquor Law Violations		77		10.2
Liquor Law Violations Peeping Tom		77 0		10.2 0.0
Liquor Law Violations		77		10.2
Liquor Law Violations Peeping Tom Trespass		77 0 0		10.2 0.0 0.0
Liquor Law Violations Peeping Tom Trespass All Other Offenses		77 0 0		10.2 0.0 0.0
Liquor Law Violations Peeping Tom Trespass All Other Offenses 2014 Fall Term Campus Population		77 0 0		10.2 0.0 0.0 0.0
Liquor Law Violations Peeping Tom Trespass All Other Offenses 2014 Fall Term Campus Population Undergraduate Enrollment		77 0 0		10.2 0.0 0.0 0.0 6,358
Liquor Law Violations Peeping Tom Trespass All Other Offenses 2014 Fall Term Campus Population Undergraduate Enrollment Graduate Enrollment		77 0 0		10.2 0.0 0.0 0.0 6,358 257
Liquor Law Violations Peeping Tom Trespass All Other Offenses 2014 Fall Term Campus Population Undergraduate Enrollment Graduate Enrollment Staff Personnel		77 0 0		10.2 0.0 0.0 6,358 257 576

University of Tennessee Health Sciences Center - 2014

GROUP A OFFENSES	Offense	Rate per 1,000	Cleared	% Cleared
Homicide Offenses (Total)	0	0.0	0	0.0
Murder	0	0.0	0	0.0
Negligent Manslaughter	0	0.0	0	0.0
Kidnapping/Abduction	0	0.0	0	0.0
Sex Offenses (Forcible) (Total)	0	0.0	0	0.0
Forcible Rape	0	0.0	0	0.0
Forcible Sodomy	0	0.0	0	0.0
Sexual Assault W/Object	0	0.0	0	0.0
Forcible Fondling	0	0.0	0	0.0
Robbery	0	0.0	0	0.0
Assault Offenses (Total)	7	1.0	4	57.1
Aggravated Assault	0	0.0	0	0.0
Simple Assault	3	0.4	3	100.0
Intimidation	4	0.6	1	25.0
Stalking	0	0.0	0	0.0
Arson	0	0.0	0	0.0
Extortion/Blackmail	0	0.0	0	0.0
Burglary	2	0.3	0	0.0
Larceny/Theft Offenses (Total)	25	3.6	3	12.0
Theft - Pocket-picking	0	0.0	0	0.0
Theft - Purse Snatching	0	0.0	0	0.0
Theft - Shoplifting	0	0.0	0	0.0
Theft From Building	16	2.3	3	18.8
Theft From Coin Machine	0	0.0	0	0.0
Theft From Motor Vehicle	0	0.0	0	0.0
Theft of Motor Vehicle Parts	0	0.0	0	0.0
Theft - All Other Larceny	9	1.3	0	0.0
Motor Vehicle Theft	0	0.0	0	0.0
Counterfeiting/Forgery	0	0.0	0	0.0
Fraud Offenses (Total)	1	0.1	1	100.0
Fraud - False Pretenses	1	0.1	1	100.0
Fraud - Credit Card/ATM	0	0.0	0	0.0
Fraud - Impersonation	0	0.0	0	0.0
Fraud - Welfare	0	0.0	0	0.0
Fraud - Wire	0	0.0	0	0.0
Embezzlement	0	0.0	0	0.0
Stolen Property Offenses	0	0.0	0	0.0
Destruction/Damage/Vandalism	4	0.6	1	25.0
Drug/Narcotic Violations (Total)	0	0.0	0	0.0
Drug/Narcotic Violations	0	0.0	0	0.0
Drug/Narcotic Equipment Violations	0	0.0	0	0.0

GROUP A OFFENSES	Offense	Rate per 1,000	Cleared	% Cleared
Sex Offenses (Nonforcible) (Total)	0	0.0	0	0.0
Incest	0	0.0	0	0.0
Statutory Rape	0	0.0	0	0.0
Pornography/Obscene Material	0	0.0	0	0.0
Gambling Offenses (Total)	0	0.0	0	0.0
Gambling - Betting/Wagering	0	0.0	0	0.0
Gambling - Operating/Promoting	0	0.0	0	0.0
Gambling - Equipment Violations	0	0.0	0	0.0
Gambling - Sports Tampering	0	0.0	0	0.0
Prostitution Offenses (Total)	0	0.0	0	0.0
Prostitution	0	0.0	0	0.0
Prostitution Assisting/Promoting	0	0.0	0	0.0
Purchasing Prostitution	0	0.0	0	0.0
Human Trafficking Offenses (Total)		0.0	0	0.0
Commercial Sex Acts	0	0.0	0	0.0
Involuntary Servitude	0	0.0	0	0.0
Bribery	0	0.0	0 1	0.0
Weapon Law Violations	1	0.1	1	100.0
GROUP B OFFENSES	Offe	nses	Rate per 1,000	
Bad Checks		0		0.0
Curfew/Vagrancy		0		0.0
Disorderly Conduct		0		0.0
DUI		0		0.0
Drunkenness		2		0.3
Family-Non Violent		0		0.0
Liquor Law Violations		0		0.0
Peeping Tom		0		0.0
Trespass		1		0.1
All Other Offenses		0		0.0
2014 Fall Term Campus Population				
2014 Fall Term Campus Population Undergraduate Enrollment				212
· ·				212 2,764
Undergraduate Enrollment				
Undergraduate Enrollment Graduate Enrollment Staff Personnel				2,764 2,347
Undergraduate Enrollment Graduate Enrollment				2,764



University of Tennessee Space Institute - 2014

GROUP A OFFENSES	Offense	Rate per 1,000	Cleared	% Cleared
Homicide Offenses (Total)	0	0.0	0	0.0
Murder	0	0.0	0	0.0
Negligent Manslaughter	0	0.0	0	0.0
Kidnapping/Abduction	0	0.0	0	0.0
Sex Offenses (Forcible) (Total)	0	0.0	0	0.0
Forcible Rape	0	0.0	0	0.0
Forcible Sodomy	0	0.0	0	0.0
Sexual Assault W/Object	0	0.0	0	0.0
Forcible Fondling	0	0.0	0	0.0
Robbery	0	0.0	0	0.0
Assault Offenses (Total)	0	0.0	0	0.0
Aggravated Assault	0	0.0	0	0.0
Simple Assault	0	0.0	0	0.0
Intimidation	0	0.0	0	0.0
Stalking	0	0.0	0	0.0
Arson	0	0.0	0	0.0
Extortion/Blackmail	0	0.0	0	0.0
Burglary	0	0.0	0	0.0
Larceny/Theft Offenses (Total)	0	0.0	0	0.0
Theft - Pocket-picking	0	0.0	0	0.0
Theft - Purse Snatching	0	0.0	0	0.0
Theft - Shoplifting	0	0.0	0	0.0
Theft From Building	0	0.0	0	0.0
Theft From Coin Machine	0	0.0	0	0.0
Theft From Motor Vehicle	0	0.0	0	0.0
Theft of Motor Vehicle Parts	0	0.0	0	0.0
Theft - All Other Larceny	0	0.0	0	0.0
Motor Vehicle Theft	0	0.0	0	0.0
Counterfeiting/Forgery	0	0.0	0	0.0
Fraud Offenses (Total)	0	0.0	0	0.0
Fraud - False Pretenses	0	0.0	0	0.0
Fraud - Credit Card/ATM	0	0.0	0	0.0
Fraud - Impersonation	0	0.0	0	0.0
Fraud - Welfare	0	0.0	0	0.0
Fraud - Wire	0	0.0	0	0.0
Embezzlement	0	0.0	0	0.0
Stolen Property Offenses	0	0.0	0	0.0
Destruction/Damage/Vandalism	0	0.0	0	0.0
Drug/Narcotic Violations (Total)	0	0.0	0	0.0
Drug/Narcotic Violations	0	0.0	0	0.0
Drug/Narcotic Equipment Violations	0	0.0	0	0.0

GROUP A OFFENSES	Offense	Rate per 1,000	Cleared	% Cleared
Sex Offenses (Nonforcible) (Total)	0	0.0	0	0.0
Incest	0	0.0	0	0.0
Statutory Rape	0	0.0	0	0.0
Pornography/Obscene Material	0	0.0	0	0.0
Gambling Offenses (Total)	0	0.0	0	0.0
Gambling - Betting/Wagering	0	0.0	0	0.0
Gambling - Operating/Promoting	0	0.0	0	0.0
Gambling - Equipment Violations	0	0.0	0	0.0
Gambling - Sports Tampering	0	0.0	0	0.0
Prostitution Offenses (Total)	0	0.0	0	0.0
Prostitution	0	0.0	0	0.0
Prostitution Assisting/Promoting	0	0.0	0	0.0
Purchasing Prostitution	0	0.0	0	0.0
Human Trafficking Offenses (Total)	0	0.0	0	0.0
Commercial Sex Acts	0	0.0	0	0.0
Involuntary Servitude	0	0.0	0	0.0
Bribery	0	0.0	0	0.0
Weapon Law Violations	0	0.0	0	0.0
GROUP B OFFENSES	Offe	nses	Rate pe	r 1,000
Bad Checks		0		0.0
Curfew/Vagrancy		0		0.0
Disorderly Conduct		0		0.0
DUI		0		0.0
Drunkenness		0		0.0
Family-Non Violent		0		0.0
Liquor Law Violations				0.0
•		0		
Peeping Tom		0		0.0
Peeping Tom Trespass		0 0		0.0 0.0
Peeping Tom Trespass All Other Offenses		0		0.0 0.0
Peeping Tom Trespass All Other Offenses 2014 Fall Term Campus Population		0 0		0.0 0.0 0.0
Peeping Tom Trespass All Other Offenses		0 0		0.0 0.0
Peeping Tom Trespass All Other Offenses 2014 Fall Term Campus Population		0 0		0.0 0.0 0.0
Peeping Tom Trespass All Other Offenses 2014 Fall Term Campus Population Undergraduate Enrollment		0 0		0.0 0.0 0.0
Peeping Tom Trespass All Other Offenses 2014 Fall Term Campus Population Undergraduate Enrollment Graduate Enrollment		0 0		0.0 0.0 0.0 0.0 91
Peeping Tom Trespass All Other Offenses 2014 Fall Term Campus Population Undergraduate Enrollment Graduate Enrollment Staff Personnel		0 0		0.0 0.0 0.0 0 91 83



University of the South - 2014

GROUP A OFFENSES	Offense	Rate per 1,000	Cleared	% Cleared
Homicide Offenses (Total)	0	0.0	0	0.0
Murder	0	0.0	0	0.0
Negligent Manslaughter	0	0.0	0	0.0
Kidnapping/Abduction	0	0.0	0	0.0
Sex Offenses (Forcible) (Total)	8	3.1	2	25.0
Forcible Rape	3	1.2	1	33.3
Forcible Sodomy	0	0.0	0	0.0
Sexual Assault W/Object	0	0.0	0	0.0
Forcible Fondling	5	2.0	1	20.0
Robbery	0	0.0	0	0.0
Assault Offenses (Total)	13	5.1	6	46.2
Aggravated Assault	1	0.4	0	0.0
Simple Assault	8	3.1	5	62.5
Intimidation	4	1.6	1	25.0
Stalking	0	0.0	0	0.0
Arson	0	0.0	0	0.0
Extortion/Blackmail	0	0.0	0	0.0
Burglary	10	3.9	1	10.0
Larceny/Theft Offenses (Total)	51	20.1	4	7.8
Theft - Pocket-picking	0	0.0	0	0.0
Theft - Purse Snatching	0	0.0	0	0.0
Theft - Shoplifting	0	0.0	0	0.0
Theft From Building	28	11.0	1	3.6
Theft From Coin Machine	1	0.4	0	0.0
Theft From Motor Vehicle	1	0.4	0	0.0
Theft of Motor Vehicle Parts	1	0.4	0	0.0
Theft - All Other Larceny	20	7.9	3	15.0
Motor Vehicle Theft	0	0.0	0	0.0
Counterfeiting/Forgery	0	0.0	0	0.0
Fraud Offenses (Total)	6	2.4	3	50.0
Fraud - False Pretenses	2	0.8	1	50.0
Fraud - Credit Card/ATM	1	0.4	0	0.0
Fraud - Impersonation	3	1.2	2	66.7
Fraud - Welfare	0	0.0	0	0.0
Fraud - Wire	0	0.0	0	0.0
Embezzlement	0	0.0	0	0.0
Stolen Property Offenses	0	0.0	0	0.0
Destruction/Damage/Vandalism	52	20.5	9	17.3
Drug/Narcotic Violations (Total)	96	37.8	70	72.9
Drug/Narcotic Violations	50	19.7	36	72.0
Drug/Narcotic Equipment Violations	46	18.1	34	73.9

GROUP A OFFENSES	Offense	Rate per 1,000	Cleared	% Cleared
Sex Offenses (Nonforcible) (Total)	0	0.0	0	0.0
Incest	0	0.0	0	0.0
Statutory Rape	0	0.0	0	0.0
Pornography/Obscene Material	1	0.4	0	0.0
Gambling Offenses (Total)	1	0.4	1	100.0
Gambling - Betting/Wagering	1	0.4	1	100.0
Gambling - Operating/Promoting	0	0.0	0	0.0
Gambling - Equipment Violations	0	0.0	0 0	0.0 0.0
Gambling - Sports Tampering Prostitution Offenses (Total)	0 0	0.0 0.0	0	0.0 0.0
Prostitution Prostitution Assisting/Promoting	0 0	0.0 0.0	0 0	0.0 0.0
Purchasing Prostitution	0	0.0	0	0.0
Human Trafficking Offenses (Total)	0	0.0	0	0.0
Commercial Sex Acts	0	0.0	0	0.0
Involuntary Servitude	0	0.0	0	0.0
Bribery	o o	0.0	0	0.0
Weapon Law Violations	5	2.0	3	60.0
GROUP B OFFENSES	Offer		Rate pe	
Bad Checks		0		0.0
Curfew/Vagrancy		0 0		0.0 0.0
Disorderly Conduct		11		0.0 4.3
DUI		4		4.5 1.6
Drunkenness		2		0.8
Family-Non Violent		0		0.0
Liguor Law Violations		155		61.0
Peeping Tom		0		0.0
Trespass		3		1.2
All Other Offenses		7		2.8
2014 Fall Term Campus Population				
Undergraduate Enrollment				1,648
Graduate Enrollment				79
Staff Personnel				610
Faculty Personnel				177
Security Personnel				27

Vanderbilt University - 2014

GROUP A OFFENSES	Offense	Rate per 1,000	Cleared	% Cleared
Homicide Offenses (Total)	0	0.0	0	0.0
Murder	0	0.0	0	0.0
Negligent Manslaughter	0	0.0	0	0.0
Kidnapping/Abduction	3	0.1	3	100.0
Sex Offenses (Forcible) (Total)	22	0.6	3	13.6
Forcible Rape	13	0.4	1	7.7
Forcible Sodomy	0	0.0	0	0.0
Sexual Assault W/Object	2	0.1	0	0.0
Forcible Fondling	7	0.2	2	28.6
Robbery	1	0.0	0	0.0
Assault Offenses (Total)	124	3.4	89	71.8
Aggravated Assault	11	0.3	11	100.0
Simple Assault	67	1.9	52	77.6
Intimidation	37	1.0	26	70.3
Stalking	9	0.2	0	0.0
Arson	1	0.0	0	0.0
Extortion/Blackmail	0	0.0	0	0.0
Burglary	9	0.2	3	33.3
Larceny/Theft Offenses (Total)	389	10.8	70	18.0
Theft - Pocket-picking	2	0.1	0	0.0
Theft - Purse Snatching	0	0.0	0	0.0
Theft - Shoplifting	36	1.0	22	61.1
Theft From Building	244	6.8	31	12.7
Theft From Coin Machine	0	0.0	0	0.0
Theft From Motor Vehicle	34	0.9	2	5.9
Theft of Motor Vehicle Parts	7	0.2	0	0.0
Theft - All Other Larceny	66	1.8	15	22.7
Motor Vehicle Theft	6	0.2	4	66.7
Counterfeiting/Forgery	6	0.2	0	0.0
Fraud Offenses (Total)	35	1.0	14	40.0
Fraud - False Pretenses	23	0.6	7	30.4
Fraud - Credit Card/ATM	4	0.1	1	25.0
Fraud - Impersonation	7	0.2	6	85.7
Fraud - Welfare	0	0.0	0	0.0
Fraud - Wire	1	0.0	0	0.0
Embezzlement	9	0.2	8	88.9
Stolen Property Offenses	0	0.0	0	0.0
Destruction/Damage/Vandalism	89	2.5	22	24.7
Drug/Narcotic Violations (Total)	121	3.4	102	84.3
Drug/Narcotic Violations	93	2.6	77	82.8
Drug/Narcotic Equipment Violations	28	0.8	25	89.3

GROUP A OFFENSES	Offense	Rate per 1,000	Cleared	% Cleared
Sex Offenses (Nonforcible) (Total)	0	0.0	0	0.0
Incest	0	0.0	0	0.0
Statutory Rape	0	0.0	0	0.0
Pornography/Obscene Material	0	0.0	0	0.0
Gambling Offenses (Total)	0	0.0	0	0.0
Gambling - Betting/Wagering	0	0.0	0	0.0
Gambling - Operating/Promoting	0	0.0	0	0.0
Gambling - Equipment Violations	0	0.0	0	0.0
Gambling - Sports Tampering	0	0.0	0	0.0
Prostitution Offenses (Total)	0	0.0	0	0.0
Prostitution	0	0.0	0	0.0
Prostitution Assisting/Promoting	0	0.0	0	0.0
Purchasing Prostitution	0	0.0	0	0.0
Human Trafficking Offenses (Total)	0	0.0	0	0.0
Commercial Sex Acts	0	0.0	0	0.0
Involuntary Servitude	0	0.0	0	0.0
Bribery	0	0.0	0	0.0
Weapon Law Violations	2	0.1	2	100.0
GROUP B OFFENSES	Offe	nses	Rate per 1,000	
Bad Checks		0		0.0
Curfew/Vagrancy		0		0.0
Disorderly Conduct		10		0.3
DUI		8		0.2
Drunkenness		62		1.7
Family-Non Violent		1		0.0
Liquor Law Violations		33		0.9
Peeping Tom		0		0.0
Trespass		60		1.7
All Other Offenses		8		0.2
2014 Fall Term Campus Population				
				6,778
Undergraduate Enrollment				
Undergraduate Enrollment Graduate Enrollment				5,094
•				5,094 19,627
Graduate Enrollment				,
Graduate Enrollment Staff Personnel				19,627



Volunteer State Community College - 2014

GROUP A OFFENSES	Offense	Rate per 1,000	Cleared	% Cleared
Homicide Offenses (Total)	0	0.0	0	0.0
Murder	0	0.0	0	0.0
Negligent Manslaughter	0	0.0	0	0.0
Kidnapping/Abduction	0	0.0	0	0.0
Sex Offenses (Forcible) (Total)	0	0.0	0	0.0
Forcible Rape	0	0.0	0	0.0
Forcible Sodomy	0	0.0	0	0.0
Sexual Assault W/Object	0	0.0	0	0.0
Forcible Fondling	0	0.0	0	0.0
Robbery	0	0.0	0	0.0
Assault Offenses (Total)	4	0.6	3	75.0
Aggravated Assault	0	0.0	0	0.0
Simple Assault	0	0.0	0	0.0
Intimidation	3	0.4	3	100.0
Stalking	1	0.1	0	0.0
Arson	0	0.0	0	0.0
Extortion/Blackmail	0	0.0	0	0.0
Burglary	0	0.0	0	0.0
Larceny/Theft Offenses (Total)	11	1.6	2	18.2
Theft - Pocket-picking	0	0.0	0	0.0
Theft - Purse Snatching	0	0.0	0	0.0
Theft - Shoplifting	0	0.0	0	0.0
Theft From Building	9	1.3	2	22.2
Theft From Coin Machine	0	0.0	0	0.0
Theft From Motor Vehicle	1	0.1	0	0.0
Theft of Motor Vehicle Parts	1	0.1	0	0.0
Theft - All Other Larceny	0	0.0	0	0.0
Motor Vehicle Theft	0	0.0	0	0.0
Counterfeiting/Forgery	0	0.0	0	0.0
Fraud Offenses (Total)	0	0.0	0	0.0
Fraud - False Pretenses	0	0.0	0	0.0
Fraud - Credit Card/ATM	0	0.0	0	0.0
Fraud - Impersonation	0	0.0	0	0.0
Fraud - Welfare	0	0.0	0	0.0
Fraud - Wire	0	0.0	0	0.0
Embezzlement	0	0.0	0	0.0
Stolen Property Offenses	0	0.0	0	0.0
Destruction/Damage/Vandalism	6	0.9	0	0.0
Drug/Narcotic Violations (Total)	2	0.3	2	100.0
Drug/Narcotic Violations	2	0.3	2	100.0
Drug/Narcotic Equipment Violations	0	0.0	0	0.0

GROUP A OFFENSES	Offense	Rate per 1,000	Cleared	% Cleared
Sex Offenses (Nonforcible) (Total)	0	0.0	0	0.0
Incest	0	0.0	0	0.0
Statutory Rape	0	0.0	0	0.0
Pornography/Obscene Material	0	0.0	0	0.0
Gambling Offenses (Total)	0	0.0	0	0.0
Gambling - Betting/Wagering	0	0.0	0	0.0
Gambling - Operating/Promoting	0	0.0	0	0.0
Gambling - Equipment Violations	0	0.0	0	0.0
Gambling - Sports Tampering	0	0.0	0	0.0
Prostitution Offenses (Total)	0	0.0	0	0.0
Prostitution	0	0.0	0	0.0
Prostitution Assisting/Promoting	0	0.0	0	0.0
Purchasing Prostitution	0	0.0	0 0	0.0
Human Trafficking Offenses (Total)	0	0.0	-	0.0
Commercial Sex Acts	0	0.0	0	0.0
Involuntary Servitude	0	0.0	0	0.0
Bribery	0	0.0	0	0.0
Weapon Law Violations	0	0.0	0	0.0
GROUP B OFFENSES	Offer	nses	Rate pe	r 1,000
Bad Checks		0		0.0
Curfew/Vagrancy		0		0.0
Disorderly Conduct		2		0.3
DUI		1		0.1
Drunkenness		0		0.0
Family-Non Violent		0		0.0
Liquor Law Violations		0		0.0
Peeping Tom		0		0.0
		-		
Trespass		0		0.0
Trespass All Other Offenses		0 1		0.0 0.1
Trespass All Other Offenses 2014 Fall Term Campus Population				0.1
Trespass All Other Offenses 2014 Fall Term Campus Population Undergraduate Enrollment				
Trespass All Other Offenses 2014 Fall Term Campus Population				0.1
Trespass All Other Offenses 2014 Fall Term Campus Population Undergraduate Enrollment				0.1 6,264
Trespass All Other Offenses 2014 Fall Term Campus Population Undergraduate Enrollment Graduate Enrollment				0.1 6,264 0
Trespass All Other Offenses 2014 Fall Term Campus Population Undergraduate Enrollment Graduate Enrollment Staff Personnel				0.1 6,264 0 388

Walters State Community College - 2014

GROUP A OFFENSES	Offense	Rate per 1,000	Cleared	% Cleared
Homicide Offenses (Total)	0	0.0	0	0.0
Murder	0	0.0	0	0.0
Negligent Manslaughter	0	0.0	0	0.0
Kidnapping/Abduction	0	0.0	0	0.0
Sex Offenses (Forcible) (Total)	0	0.0	0	0.0
Forcible Rape	0	0.0	0	0.0
Forcible Sodomy	0	0.0	0	0.0
Sexual Assault W/Object	0	0.0	0	0.0
Forcible Fondling	0	0.0	0	0.0
Robbery	0	0.0	0	0.0
Assault Offenses (Total)	1	0.2	0	0.0
Aggravated Assault	0	0.0	0	0.0
Simple Assault	1	0.2	0	0.0
Intimidation	0	0.0	0	0.0
Stalking	0	0.0	0	0.0
Arson	0	0.0	0	0.0
Extortion/Blackmail	0	0.0	0	0.0
Burglary	0	0.0	0	0.0
Larceny/Theft Offenses (Total)	4	0.7	0	0.0
Theft - Pocket-picking	0	0.0	0	0.0
Theft - Purse Snatching	0	0.0	0	0.0
Theft - Shoplifting	0	0.0	0	0.0
Theft From Building	3	0.5	0	0.0
Theft From Coin Machine	0	0.0	0	0.0
Theft From Motor Vehicle	1	0.2	0	0.0
Theft of Motor Vehicle Parts	0	0.0	0	0.0
Theft - All Other Larceny	0	0.0	0	0.0
Motor Vehicle Theft	0	0.0	0	0.0
Counterfeiting/Forgery	0	0.0	0	0.0
Fraud Offenses (Total)	0	0.0	0	0.0
Fraud - False Pretenses	0	0.0	0	0.0
Fraud - Credit Card/ATM	0	0.0	0	0.0
Fraud - Impersonation	0	0.0	0	0.0
Fraud - Welfare	0	0.0	0	0.0
Fraud - Wire	0	0.0	0	0.0
Embezzlement	0	0.0	0	0.0
Stolen Property Offenses	0	0.0	0	0.0
Destruction/Damage/Vandalism	1	0.2	1	100.0
Drug/Narcotic Violations (Total)	0	0.0	0	0.0
Drug/Narcotic Violations	0	0.0	0	0.0
Drug/Narcotic Equipment Violations	0	0.0	0	0.0

GROUP A OFFENSES	Offense	Rate per 1,000	Cleared	% Cleared
Sex Offenses (Nonforcible) (Total)	0	0.0	0	0.0
Incest	0	0.0	0	0.0
Statutory Rape	0	0.0	0	0.0
Pornography/Obscene Material	1	0.2	0	0.0
Gambling Offenses (Total)	0	0.0	0	0.0
Gambling - Betting/Wagering	0	0.0	0	0.0
Gambling - Operating/Promoting	0	0.0	0	0.0
Gambling - Equipment Violations	0	0.0	0	0.0
Gambling - Sports Tampering	0	0.0	0	0.0
Prostitution Offenses (Total)	0	0.0	0	0.0
Prostitution	0	0.0	0	0.0
Prostitution Assisting/Promoting	0	0.0	0	0.0
Purchasing Prostitution	0	0.0	0 0	0.0
Human Trafficking Offenses (Total)		0.0	_	0.0
Commercial Sex Acts	0	0.0	0	0.0
Involuntary Servitude	0	0.0	0	0.0
Bribery	0	0.0	0	0.0
Weapon Law Violations	0	0.0	0	0.0
GROUP B OFFENSES	Offe	nses	Rate pe	er 1,000
Bad Checks		0		0.0
Curfew/Vagrancy		0		0.0
Disorderly Conduct		0		0.0
DUI		0		0.0
Drunkenness		1		0.2
Family-Non Violent		0		0.0
Liquor Law Violations		0		0.0
Peeping Tom		0		0.0
Trespass All Other Offenses		0 0		0.0 0.0
2014 Fall Term Campus Population	I	0		0.0
Undergraduate Enrollment				5,013
				0,010
Graduate Enrollment				0
Graduate Enrollment				201
Staff Personnel				281 246
Staff Personnel Faculty Personnel				246
Staff Personnel				-

Welch College - 2014

GROUP A OFFENSES	Offense	Rate per 1,000	Cleared	% Cleared
Homicide Offenses (Total)	0	0.0	0	0.0
Murder	0	0.0	0	0.0
Negligent Manslaughter	0	0.0	0	0.0
Kidnapping/Abduction	0	0.0	0	0.0
Sex Offenses (Forcible) (Total)	0	0.0	0	0.0
Forcible Rape	0	0.0	0	0.0
Forcible Sodomy	0	0.0	0	0.0
Sexual Assault W/Object	0	0.0	0	0.0
Forcible Fondling	0	0.0	0	0.0
Robbery	0	0.0	0	0.0
Assault Offenses (Total)	0	0.0	0	0.0
Aggravated Assault	0	0.0	0	0.0
Simple Assault	0	0.0	0	0.0
Intimidation	0	0.0	0	0.0
Stalking	0	0.0	0	0.0
Arson	0	0.0	0	0.0
Extortion/Blackmail	0	0.0	0	0.0
Burglary	0	0.0	0	0.0
Larceny/Theft Offenses (Total)	0	0.0	0	0.0
Theft - Pocket-picking	0	0.0	0	0.0
Theft - Purse Snatching	0	0.0	0	0.0
Theft - Shoplifting	0	0.0	0	0.0
Theft From Building	0	0.0	0	0.0
Theft From Coin Machine	0	0.0	0	0.0
Theft From Motor Vehicle	0	0.0	0	0.0
Theft of Motor Vehicle Parts	0	0.0	0	0.0
Theft - All Other Larceny	0	0.0	0	0.0
Motor Vehicle Theft	0	0.0	0	0.0
Counterfeiting/Forgery	0	0.0	0	0.0
Fraud Offenses (Total)	0	0.0	0	0.0
Fraud - False Pretenses	0	0.0	0	0.0
Fraud - Credit Card/ATM	0	0.0	0	0.0
Fraud - Impersonation	0	0.0	0	0.0
Fraud - Welfare	0	0.0	0	0.0
Fraud - Wire	0	0.0	0	0.0
Embezzlement	0	0.0	0	0.0
Stolen Property Offenses	0	0.0	0	0.0
Destruction/Damage/Vandalism	0	0.0	0	0.0
Drug/Narcotic Violations (Total)	0	0.0	0	0.0
Drug/Narcotic Violations	0	0.0	0	0.0
Drug/Narcotic Equipment Violations	0	0.0	0	0.0

GROUP A OFFENSES	Offense	Rate per 1,000	Cleared	% Cleared
Sex Offenses (Nonforcible) (Total)	0	0.0	0	0.0
Incest	0	0.0	0	0.0
Statutory Rape	0	0.0	0	0.0
Pornography/Obscene Material	0	0.0	0	0.0
Gambling Offenses (Total)	0	0.0	0	0.0
Gambling - Betting/Wagering	0	0.0	0	0.0
Gambling - Operating/Promoting	0	0.0	0	0.0
Gambling - Equipment Violations	0	0.0	0	0.0
Gambling - Sports Tampering	0	0.0	0	0.0
Prostitution Offenses (Total)	0	0.0	0	0.0
Prostitution	0	0.0	0	0.0
Prostitution Assisting/Promoting	0	0.0	0	0.0
Purchasing Prostitution	0	0.0	0	0.0
Human Trafficking Offenses (Total)	0	0.0	0	0.0
Commercial Sex Acts	0	0.0	0	0.0
Involuntary Servitude	0	0.0		0.0
Bribery	0	0.0	0	0.0
Weapon Law Violations	0	0.0	0	0.0
GROUP B OFFENSES	Offer	nses	Rate pe	r 1,000
Bad Checks		0		0.0
Curfew/Vagrancy		0		0.0
Disorderly Conduct		0		0.0
DUI		0		0.0
Drunkenness		0		0.0
Family-Non Violent		0		0.0
Liquor Law Violations		0		0.0
Peeping Tom		0		0.0
				0.0
Trespass		0		
All Other Offenses		0 0		0.0
All Other Offenses 2014 Fall Term Campus Population				0.0
All Other Offenses 2014 Fall Term Campus Population Undergraduate Enrollment				0.0
All Other Offenses 2014 Fall Term Campus Population				0.0
All Other Offenses 2014 Fall Term Campus Population Undergraduate Enrollment				0.0
All Other Offenses 2014 Fall Term Campus Population Undergraduate Enrollment Graduate Enrollment				0.0 300 0
All Other Offenses 2014 Fall Term Campus Population Undergraduate Enrollment Graduate Enrollment Staff Personnel				0.0 300 0 42

OFF-CAMPUS INSTITUTIONS



Crimes Against College Students as Reported by Local Agencies Austin Peay State University - 2014

GROUP A OFFENSES	Total # of Incidents	Total # of Clearances
Arson	1	1
Assault	27	16
Aggravated Assault	7	5
Simple Assault	18	11
Intimidation	2	0
Stalking	0	0
Bribery	0	0
Burglary	16	3
Counterfeiting/Forgery	1	0
Destruction/Damage/Vandalism	18	2
Drug/Narcotic Offenses	2	2
Drug/Narcotic Violations	1	1
Drug/Narcotic Equipment Violations	1	1
Embezzlement	0	0
Extortion/Blackmail	0	0
Fraud Offenses	9	0
Fraud - False Pretenses	4	0
Fraud - Credit Card/ATM	2	0
Fraud - Impersonation	3	0
Fraud - Welfare	0	0
Fraud - Wire	0	0
Gambling Offenses	0	0
Gambling - Betting/Wagering	0	0
Gambling - Operating/Promoting	0	0
Gambling - Equipment Violations	0	0
Gambling - Sports Tampering	0	0
Homicide Offenses	0	0
Murder	0	0
Negligent Manslaughter	0	0
Motor Vehicle Theft	2	1
Pornography/Obscene Material	0	0
Robbery	1	0
Stolen Property Offenses	0	0
Weapon Law Violations	0	0
Kidnapping/Abduction	1	1

GROUP A OFFENSES	Total # of	Total # of
	Incidents	Clearances
Larceny/Theft Offenses	39	3
Theft - Pocket-picking	0	0
Theft - Purse Snatching	0	0
Theft - Shoplifting	0	0
Theft From Building	10	2
Theft From Coin Machine	0	0
Theft From Motor Vehicle	16	0
Theft of Motor Vehicle Parts	2	0
Theft - All Other Larceny	11	1
Prostitution Offenses	0	0
Prostitution	0	0
Prostitution Assisting/Promoting	0	0
Purchasing Prostitution	0	0
Sex Offenses, Forcible	1	0
Forcible Rape	1	0
Forcible Sodomy	0	0
Sexual Assault W/Object	0	0
Forcible Fondling	0	0
Sex Offenses, Non Forcible	0	0
Incest	0	0
Statutory Rape	0	0
Human Trafficking Offenses	0	0
Commercial Sex Acts	0	0
Involuntary Servitude	0	0

Reporting Agency: Clarksville Police Department



Crimes Against College Students as Reported by Local Agencies Carson Newman University - 2014

GROUP A OFFENSES	Total # of Incidents	Total # of Clearances
Arson	0	0
Assault	0	0
Aggravated Assault	0	0
Simple Assault	0	0
Intimidation	0	0
Stalking	0	0
Bribery	0	0
Burglary	0	0
Counterfeiting/Forgery	0	0
Destruction/Damage/Vandalism	1	1
Drug/Narcotic Offenses	0	0
Drug/Narcotic Violations	0	0
Drug/Narcotic Equipment Violations	0	0
Embezzlement	0	0
Extortion/Blackmail	0	0
Fraud Offenses	0	0
Fraud - False Pretenses	0	0
Fraud - Credit Card/ATM	0	0
Fraud - Impersonation	0	0
Fraud - Welfare	0	0
Fraud - Wire	0	0
Gambling Offenses	0	0
Gambling - Betting/Wagering	0	0
Gambling - Operating/Promoting	0	0
Gambling - Equipment Violations	0	0
Gambling - Sports Tampering	0	0
Homicide Offenses	0	0
Murder	0	0
Negligent Manslaughter	0	0
Motor Vehicle Theft	0	0
Pornography/Obscene Material	0	0
Robbery	0	0
Stolen Property Offenses	0	0
Weapon Law Violations	0	0
Kidnapping/Abduction	0	0

GROUP A OFFENSES	Total # of	Total # of
	Incidents	Clearances
Larceny/Theft Offenses	0	0
Theft - Pocket-picking	0	0
Theft - Purse Snatching	0	0
Theft - Shoplifting	0	0
Theft From Building	0	0
Theft From Coin Machine	0	0
Theft From Motor Vehicle	0	0
Theft of Motor Vehicle Parts	0	0
Theft - All Other Larceny	0	0
Prostitution Offenses	0	0
Prostitution	0	0
Prostitution Assisting/Promoting	0	0
Purchasing Prostitution	0	0
Sex Offenses, Forcible	0	0
Forcible Rape	0	0
Forcible Sodomy	0	0
Sexual Assault W/Object	0	0
Forcible Fondling	0	0
Sex Offenses, Non Forcible	0	0
Incest	0	0
Statutory Rape	0	0
Human Trafficking Offenses	0	0
Commercial Sex Acts	0	0
Involuntary Servitude	0	0

Reporting Agency: Jefferson City Police Department



Crimes Against College Students as Reported by Local Agencies Chattanooga State Community College - 2014

GROUP A OFFENSES	Total # of Incidents	Total # of Clearances
Arson	0	0
Assault	1	0
Aggravated Assault	0	0
Simple Assault	1	0
Intimidation	0	0
Stalking	0	0
Bribery	0	0
Burglary	0	0
Counterfeiting/Forgery	0	0
Destruction/Damage/Vandalism	0	0
Drug/Narcotic Offenses	0	0
Drug/Narcotic Violations	0	0
Drug/Narcotic Equipment Violations	0	0
Embezzlement	0	0
Extortion/Blackmail	0	0
Fraud Offenses	0	0
Fraud - False Pretenses	0	0
Fraud - Credit Card/ATM	0	0
Fraud - Impersonation	0	0
Fraud - Welfare	0	0
Fraud - Wire	0	0
Gambling Offenses	0	0
Gambling - Betting/Wagering	0	0
Gambling - Operating/Promoting	0	0
Gambling - Equipment Violations	0	0
Gambling - Sports Tampering	0	0
Homicide Offenses	0	0
Murder	0	0
Negligent Manslaughter	0	0
Motor Vehicle Theft	0	0
Pornography/Obscene Material	0	0
Robbery	0	0
Stolen Property Offenses	0	0
Weapon Law Violations	0	0
Kidnapping/Abduction	0	0

GROUP A OFFENSES	Total # of	Total # of
	Incidents	Clearances
Larceny/Theft Offenses	0	o
Theft - Pocket-picking	0	0
Theft - Purse Snatching	0	0
Theft - Shoplifting	0	0
Theft From Building	0	0
Theft From Coin Machine	0	0
Theft From Motor Vehicle	0	0
Theft of Motor Vehicle Parts	0	0
Theft - All Other Larceny	0	0
Prostitution Offenses	0	0
Prostitution	0	0
Prostitution Assisting/Promoting	0	0
Purchasing Prostitution	0	0
Sex Offenses, Forcible	0	0
Forcible Rape	0	0
Forcible Sodomy	0	0
Sexual Assault W/Object	0	0
Forcible Fondling	0	0
Sex Offenses, Non Forcible	0	0
Incest	0	0
Statutory Rape	0	0
Human Trafficking Offenses	0	0
Commercial Sex Acts	0	0
Involuntary Servitude	0	0

Reporting Agency: Red Bank Police Department



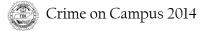
Crimes Against College Students as Reported by Local Agencies Christian Brothers University - Campus Police and Safety - 2014

GROUP A OFFENSES	Total # of Incidents	Total # of Clearances
Arson	0	01001011000
Assault	12	3
Aggravated Assault	1	0
Simple Assault	6	3
Intimidation	4	0
Stalking	1	0
Bribery	0	0
Burglary	2	0
Counterfeiting/Forgery	0	0
Destruction/Damage/Vandalism	5	0
Drug/Narcotic Offenses	0	0
Drug/Narcotic Violations	0	0
Drug/Narcotic Equipment Violations	0	0
Embezzlement	0	0
Extortion/Blackmail	0	0
Fraud Offenses	3	0
Fraud - False Pretenses	2	0
Fraud - Credit Card/ATM	1	0
Fraud - Impersonation	0	0
Fraud - Welfare	0	0
Fraud - Wire	0	0
Gambling Offenses	0	0
Gambling - Betting/Wagering	0	0
Gambling - Operating/Promoting	0	0
Gambling - Equipment Violations	0	0
Gambling - Sports Tampering	0	0
Homicide Offenses	0	0
Murder	0	0
Negligent Manslaughter	0	0
Motor Vehicle Theft	1	0
Pornography/Obscene Material	0	0
Robbery	1	0
Stolen Property Offenses	0	0
Weapon Law Violations	0	0
Kidnapping/Abduction	1	1

GROUP A OFFENSES	Total # of	Total # of
	Incidents	Clearances
Larceny/Theft Offenses	10	1
Theft - Pocket-picking	0	0
Theft - Purse Snatching	0	0
Theft - Shoplifting	0	0
Theft From Building	2	0
Theft From Coin Machine	0	0
Theft From Motor Vehicle	2	0
Theft of Motor Vehicle Parts	5	0
Theft - All Other Larceny	1	1
Prostitution Offenses	0	0
Prostitution	0	0
Prostitution Assisting/Promoting	0	0
Purchasing Prostitution	0	0
Sex Offenses, Forcible	0	0
Forcible Rape	0	0
Forcible Sodomy	0	0
Sexual Assault W/Object	0	0
Forcible Fondling	0	0
Sex Offenses, Non Forcible	0	0
Incest	0	0
Statutory Rape	0	0
Human Trafficking Offenses	0	0
Commercial Sex Acts	0	0
Involuntary Servitude	0	0

Reporting Agency: Shelby County Sheriff's Office

Memphis Police Department



Crimes Against College Students as Reported by Local Agencies Columbia State Community College - 2014

GROUP A OFFENSES	Total # of Incidents	Total # of Clearances
Arson	0	0
Assault	0	0
Aggravated Assault	0	0
Simple Assault	0	0
Intimidation	0	0
Stalking	0	0
Bribery	0	0
Burglary	1	0
Counterfeiting/Forgery	0	0
Destruction/Damage/Vandalism	0	0
Drug/Narcotic Offenses	0	0
Drug/Narcotic Violations	0	0
Drug/Narcotic Equipment Violations	0	0
Embezzlement	0	0
Extortion/Blackmail	0	0
Fraud Offenses	0	0
Fraud - False Pretenses	0	0
Fraud - Credit Card/ATM	0	0
Fraud - Impersonation	0	0
Fraud - Welfare	0	0
Fraud - Wire	0	0
Gambling Offenses	0	0
Gambling - Betting/Wagering	0	0
Gambling - Operating/Promoting	0	0
Gambling - Equipment Violations	0	0
Gambling - Sports Tampering	0	0
Homicide Offenses	0	0
Murder	0	0
Negligent Manslaughter	0	0
Motor Vehicle Theft	0	0
Pornography/Obscene Material	0	0
Robbery	0	0
Stolen Property Offenses	0	0
Weapon Law Violations	0	0
Kidnapping/Abduction	0	0

GROUP A OFFENSES	Total # of	Total # of
	Incidents	Clearances
Larceny/Theft Offenses	0	0
Theft - Pocket-picking	0	0
Theft - Purse Snatching	0	0
Theft - Shoplifting	0	0
Theft From Building	0	0
Theft From Coin Machine	0	0
Theft From Motor Vehicle	0	0
Theft of Motor Vehicle Parts	0	0
Theft - All Other Larceny	0	0
Prostitution Offenses	0	0
Prostitution	0	0
Prostitution Assisting/Promoting	0	0
Purchasing Prostitution	0	0
Sex Offenses, Forcible	0	0
Forcible Rape	0	0
Forcible Sodomy	0	0
Sexual Assault W/Object	0	0
Forcible Fondling	0	0
Sex Offenses, Non Forcible	0	0
Incest	0	0
Statutory Rape	0	0
Human Trafficking Offenses	0	0
Commercial Sex Acts	0	0
Involuntary Servitude	0	0

Reporting Agency: Columbia Police Department



Crimes Against College Students as Reported by Local Agencies Daymar Institute of Clarksville - 2014

GROUP A OFFENSES	Total # of Incidents	Total # of Clearances
Arson	0	0
Assault	1	1
Aggravated Assault	1	1
Simple Assault	0	0
Intimidation	0	0
Stalking	0	0
Bribery	0	0
Burglary	0	0
Counterfeiting/Forgery	0	0
Destruction/Damage/Vandalism	0	0
Drug/Narcotic Offenses	0	0
Drug/Narcotic Violations	0	0
Drug/Narcotic Equipment Violations	0	0
Embezzlement	0	0
Extortion/Blackmail	0	0
Fraud Offenses	2	0
Fraud - False Pretenses	2	0
Fraud - Credit Card/ATM	0	0
Fraud - Impersonation	0	0
Fraud - Welfare	0	0
Fraud - Wire	0	0
Gambling Offenses	0	0
Gambling - Betting/Wagering	0	0
Gambling - Operating/Promoting	0	0
Gambling - Equipment Violations	0	0
Gambling - Sports Tampering	0	0
Homicide Offenses	0	0
Murder	0	0
Negligent Manslaughter	0	0
Motor Vehicle Theft	0	0
Pornography/Obscene Material	0	0
Robbery	0	0
Stolen Property Offenses	0	0
Weapon Law Violations	0	0
Kidnapping/Abduction	0	0

GROUP A OFFENSES	Total # of	Total # of
	Incidents	Clearances
Larceny/Theft Offenses	3	0
Theft - Pocket-picking	0	0
Theft - Purse Snatching	0	0
Theft - Shoplifting	0	0
Theft From Building	0	0
Theft From Coin Machine	0	0
Theft From Motor Vehicle	2	0
Theft of Motor Vehicle Parts	0	0
Theft - All Other Larceny	1	0
Prostitution Offenses	0	0
Prostitution	0	0
Prostitution Assisting/Promoting	0	0
Purchasing Prostitution	0	0
Sex Offenses, Forcible	0	0
Forcible Rape	0	0
Forcible Sodomy	0	0
Sexual Assault W/Object	0	0
Forcible Fondling	0	0
Sex Offenses, Non Forcible	0	0
Incest	0	0
Statutory Rape	0	0
Human Trafficking Offenses	0	0
Commercial Sex Acts	0	0
Involuntary Servitude	0	0

Reporting Agency: Clarksville Police Department



Crimes Against College Students as Reported by Local Agencies Dyersburg State Community College - 2014

GROUP A OFFENSES	Total # of Incidents	Total # of Clearances
Arson	0	0
Assault	0	0
Aggravated Assault	0	0
Simple Assault	0	0
Intimidation	0	0
Stalking	0	0
Bribery	0	0
Burglary	0	0
Counterfeiting/Forgery	0	0
Destruction/Damage/Vandalism	1	0
Drug/Narcotic Offenses	0	0
Drug/Narcotic Violations	0	0
Drug/Narcotic Equipment Violations	0	0
Embezzlement	0	0
Extortion/Blackmail	0	0
Fraud Offenses	0	0
Fraud - False Pretenses	0	0
Fraud - Credit Card/ATM	0	0
Fraud - Impersonation	0	0
Fraud - Welfare	0	0
Fraud - Wire	0	0
Gambling Offenses	0	0
Gambling - Betting/Wagering	0	0
Gambling - Operating/Promoting	0	0
Gambling - Equipment Violations	0	0
Gambling - Sports Tampering	0	0
Homicide Offenses	0	0
Murder	0	0
Negligent Manslaughter	0	0
Motor Vehicle Theft	0	0
Pornography/Obscene Material	0	0
Robbery	0	0
Stolen Property Offenses	0	0
Weapon Law Violations	0	0
Kidnapping/Abduction	0	0

GROUP A OFFENSES	Total # of	Total # of
	Incidents	Clearances
Larceny/Theft Offenses	1	0
Theft - Pocket-picking	0	0
Theft - Purse Snatching	0	0
Theft - Shoplifting	0	0
Theft From Building	0	0
Theft From Coin Machine	0	0
Theft From Motor Vehicle	0	0
Theft of Motor Vehicle Parts	1	0
Theft - All Other Larceny	0	0
Prostitution Offenses	0	0
Prostitution	0	0
Prostitution Assisting/Promoting	0	0
Purchasing Prostitution	0	0
Sex Offenses, Forcible	0	0
Forcible Rape	0	0
Forcible Sodomy	0	0
Sexual Assault W/Object	0	0
Forcible Fondling	0	0
Sex Offenses, Non Forcible	0	0
Incest	0	0
Statutory Rape	0	0
Human Trafficking Offenses	0	0
Commercial Sex Acts	0	0
Involuntary Servitude	0	0

Reporting Agency: Covington Police Department



Crimes Against College Students as Reported by Local Agencies East Tennessee State University - 2014

GROUP A OFFENSES	Total # of Incidents	Total # of Clearances
Arson	0	0
Assault	22	18
Aggravated Assault	1	1
Simple Assault	16	12
Intimidation	3	3
Stalking	2	2
Bribery	0	0
Burglary	22	9
Counterfeiting/Forgery	1	1
Destruction/Damage/Vandalism	22	6
Drug/Narcotic Offenses	1	1
Drug/Narcotic Violations	1	1
Drug/Narcotic Equipment Violations	0	0
Embezzlement	0	0
Extortion/Blackmail	0	0
Fraud Offenses	6	3
Fraud - False Pretenses	2	1
Fraud - Credit Card/ATM	1	0
Fraud - Impersonation	3	2
Fraud - Welfare	0	0
Fraud - Wire	0	0
Gambling Offenses	0	0
Gambling - Betting/Wagering	0	0
Gambling - Operating/Promoting	0	0
Gambling - Equipment Violations	0	0
Gambling - Sports Tampering	0	0
Homicide Offenses	1	1
Murder	1	1
Negligent Manslaughter	0	0
Motor Vehicle Theft	4	2
Pornography/Obscene Material	0	0
Robbery	0	0
Stolen Property Offenses	1	1
Weapon Law Violations	1	1
Kidnapping/Abduction	0	0

GROUP A OFFENSES	Total # of	Total # of
	Incidents	Clearances
Larceny/Theft Offenses	55	10
Theft - Pocket-picking	0	0
Theft - Purse Snatching	0	0
Theft - Shoplifting	0	0
Theft From Building	12	3
Theft From Coin Machine	0	0
Theft From Motor Vehicle	28	6
Theft of Motor Vehicle Parts	7	0
Theft - All Other Larceny	8	1
Prostitution Offenses	0	0
Prostitution	0	0
Prostitution Assisting/Promoting	0	0
Purchasing Prostitution	0	0
Sex Offenses, Forcible	3	3
Forcible Rape	3	3
Forcible Sodomy	0	0
Sexual Assault W/Object	0	0
Forcible Fondling	0	0
Sex Offenses, Non Forcible	1	1
Incest	0	0
Statutory Rape	1	1
Human Trafficking Offenses	0	0
Commercial Sex Acts	0	0
Involuntary Servitude	0	0

Reporting Agency: Washington County Sheriff's Office

Johnson City Police Department



Crimes Against College Students as Reported by Local Agencies East Tennessee State University - 2014

GROUP A OFFENSES	Total # of Incidents	Total # of Clearances
Arson	0	0
Assault	6	5
Aggravated Assault	0	0
Simple Assault	4	3
Intimidation	2	2
Stalking	0	0
Bribery	0	0
Burglary	0	0
Counterfeiting/Forgery	1	1
Destruction/Damage/Vandalism	1	1
Drug/Narcotic Offenses	0	0
Drug/Narcotic Violations	0	0
Drug/Narcotic Equipment Violations	0	0
Embezzlement	0	0
Extortion/Blackmail	0	0
Fraud Offenses	3	0
Fraud - False Pretenses	0	0
Fraud - Credit Card/ATM	3	0
Fraud - Impersonation	0	0
Fraud - Welfare	0	0
Fraud - Wire	0	0
Gambling Offenses	0	0
Gambling - Betting/Wagering	0	0
Gambling - Operating/Promoting	0	0
Gambling - Equipment Violations	0	0
Gambling - Sports Tampering	0	0
Homicide Offenses	0	0
Murder	0	0
Negligent Manslaughter	0	0
Motor Vehicle Theft	2	2
Pornography/Obscene Material	0	0
Robbery	0	0
Stolen Property Offenses	0	0
Weapon Law Violations	0	0
Kidnapping/Abduction	0	0

GROUP A OFFENSES	Total # of	Total # of
	Incidents	Clearances
Larceny/Theft Offenses		3 1
Theft - Pocket-picking		0 0
Theft - Purse Snatching		0 0
Theft - Shoplifting		0 0
Theft From Building		2 1
Theft From Coin Machine		0 0
Theft From Motor Vehicle		0 0
Theft of Motor Vehicle Parts		0 0
Theft - All Other Larceny		1 0
Prostitution Offenses		0 0
Prostitution		0 0
Prostitution Assisting/Promoting		0 0
Purchasing Prostitution		0 0
Sex Offenses, Forcible		0 0
Forcible Rape		0 0
Forcible Sodomy		0 0
Sexual Assault W/Object		0 0
Forcible Fondling		0 0
Sex Offenses, Non Forcible		0 0
Incest		0 0
Statutory Rape		0 0
Human Trafficking Offenses		0 0
Commercial Sex Acts		0 0
Involuntary Servitude		0 0

Reporting Agency: Sullivan County Sheriff's Office

Kingsport Police Department



Crimes Against College Students as Reported by Local Agencies Harding School of Theology - 2014

GROUP A OFFENSES	Total # of Incidents	Total # of Clearances
Arson	0	0
Assault	0	0
Aggravated Assault	0	0
Simple Assault	0	0
Intimidation	0	0
Stalking	0	0
Bribery	0	0
Burglary	0	0
Counterfeiting/Forgery	0	0
Destruction/Damage/Vandalism	0	0
Drug/Narcotic Offenses	0	0
Drug/Narcotic Violations	0	0
Drug/Narcotic Equipment Violations	0	0
Embezzlement	0	0
Extortion/Blackmail	0	0
Fraud Offenses	0	0
Fraud - False Pretenses	0	0
Fraud - Credit Card/ATM	0	0
Fraud - Impersonation	0	0
Fraud - Welfare	0	0
Fraud - Wire	0	0
Gambling Offenses	0	0
Gambling - Betting/Wagering	0	0
Gambling - Operating/Promoting	0	0
Gambling - Equipment Violations	0	0
Gambling - Sports Tampering	0	0
Homicide Offenses	0	0
Murder	0	0
Negligent Manslaughter	0	0
Motor Vehicle Theft	0	0
Pornography/Obscene Material	0	0
Robbery	0	0
Stolen Property Offenses	0	0
Weapon Law Violations	0	0
Kidnapping/Abduction	0	0

GROUP A OFFENSES	Total # of	Total # of
	Incidents	Clearances
Larceny/Theft Offenses	0	0
Theft - Pocket-picking	0	0
Theft - Purse Snatching	0	0
Theft - Shoplifting	0	0
Theft From Building	0	0
Theft From Coin Machine	0	0
Theft From Motor Vehicle	0	0
Theft of Motor Vehicle Parts	0	0
Theft - All Other Larceny	0	0
Prostitution Offenses	0	0
Prostitution	0	0
Prostitution Assisting/Promoting	0	0
Purchasing Prostitution	0	0
Sex Offenses, Forcible	0	0
Forcible Rape	0	0
Forcible Sodomy	0	0
Sexual Assault W/Object	0	0
Forcible Fondling	0	0
Sex Offenses, Non Forcible	1	0
Incest	0	0
Statutory Rape	1	0
Human Trafficking Offenses	0	0
Commercial Sex Acts	0	0
Involuntary Servitude	0	0

Reporting Agency: Sumner County Sheriff's Office




Crimes Against College Students as Reported by Local Agencies Harding School of Theology - 2014

GROUP A OFFENSES	Total # of Incidents	Total # of Clearances
Arson	0	0
Assault	4	0
Aggravated Assault	0	0
Simple Assault	3	0
Intimidation	1	0
Stalking	0	0
Bribery	0	0
Burglary	0	0
Counterfeiting/Forgery	0	0
Destruction/Damage/Vandalism	0	0
Drug/Narcotic Offenses	0	0
Drug/Narcotic Violations	0	0
Drug/Narcotic Equipment Violations	0	0
Embezzlement	0	0
Extortion/Blackmail	0	0
Fraud Offenses	0	0
Fraud - False Pretenses	0	0
Fraud - Credit Card/ATM	0	0
Fraud - Impersonation	0	0
Fraud - Welfare	0	0
Fraud - Wire	0	0
Gambling Offenses	0	0
Gambling - Betting/Wagering	0	0
Gambling - Operating/Promoting	0	0
Gambling - Equipment Violations	0	0
Gambling - Sports Tampering	0	0
Homicide Offenses	0	0
Murder	0	0
Negligent Manslaughter	0	0
Motor Vehicle Theft	0	0
Pornography/Obscene Material	0	0
Robbery	0	0
Stolen Property Offenses	0	0
Weapon Law Violations	0	0
Kidnapping/Abduction	0	0

GROUP A OFFENSES	Total # of	Total # of
	Incidents	Clearances
Larceny/Theft Offenses	0	0
Theft - Pocket-picking	0	0
Theft - Purse Snatching	0	0
Theft - Shoplifting	0	0
Theft From Building	0	0
Theft From Coin Machine	0	0
Theft From Motor Vehicle	0	0
Theft of Motor Vehicle Parts	0	0
Theft - All Other Larceny	0	0
Prostitution Offenses	0	0
Prostitution	0	0
Prostitution Assisting/Promoting	0	0
Purchasing Prostitution	0	0
Sex Offenses, Forcible	0	0
Forcible Rape	0	0
Forcible Sodomy	0	0
Sexual Assault W/Object	0	0
Forcible Fondling	0	0
Sex Offenses, Non Forcible	0	0
Incest	0	0
Statutory Rape	0	0
Human Trafficking Offenses	0	0
Commercial Sex Acts	0	0
Involuntary Servitude	0	0

Reporting Agency: Shelby County Sheriff's Office

Memphis Police Department




Crimes Against College Students as Reported by Local Agencies ITT Technical Institute Memphis - 2014

GROUP A OFFENSES	Total # of Incidents	Total # of Clearances
Arson	0	0
Assault	5	1
Aggravated Assault	1	1
Simple Assault	2	0
Intimidation	2	0
Stalking	0	0
Bribery	0	0
Burglary	3	0
Counterfeiting/Forgery	0	0
Destruction/Damage/Vandalism	0	0
Drug/Narcotic Offenses	0	0
Drug/Narcotic Violations	0	0
Drug/Narcotic Equipment Violations	0	0
Embezzlement	0	0
Extortion/Blackmail	0	0
Fraud Offenses	1	0
Fraud - False Pretenses	0	0
Fraud - Credit Card/ATM	0	0
Fraud - Impersonation	1	0
Fraud - Welfare	0	0
Fraud - Wire	0	0
Gambling Offenses	0	0
Gambling - Betting/Wagering	0	0
Gambling - Operating/Promoting	0	0
Gambling - Equipment Violations	0	0
Gambling - Sports Tampering	0	0
Homicide Offenses	0	0
Murder	0	0
Negligent Manslaughter	0	0
Motor Vehicle Theft	0	0
Pornography/Obscene Material	0	0
Robbery	0	0
Stolen Property Offenses	0	0
Weapon Law Violations	0	0
Kidnapping/Abduction	0	0

GROUP A OFFENSES	Total # of	Total # of
	Incidents	Clearances
Larceny/Theft Offenses	5	1
Theft - Pocket-picking	1	0
Theft - Purse Snatching	0	0
Theft - Shoplifting	0	0
Theft From Building	0	0
Theft From Coin Machine	0	0
Theft From Motor Vehicle	3	1
Theft of Motor Vehicle Parts	1	0
Theft - All Other Larceny	0	0
Prostitution Offenses	0	0
Prostitution	0	0
Prostitution Assisting/Promoting	0	0
Purchasing Prostitution	0	0
Sex Offenses, Forcible	0	0
Forcible Rape	0	0
Forcible Sodomy	0	0
Sexual Assault W/Object	0	0
Forcible Fondling	0	0
Sex Offenses, Non Forcible	0	0
Incest	0	0
Statutory Rape	0	0
Human Trafficking Offenses	0	0
Commercial Sex Acts	0	0
Involuntary Servitude	0	0

Reporting Agency: Shelby County Sheriff's Office

Memphis Police Department



Crimes Against College Students as Reported by Local Agencies Jackson State Community College - 2014

GROUP A OFFENSES	Total # of Incidents	Total # of Clearances
Arson	0	0
Assault	0	0
Aggravated Assault	0	0
Simple Assault	0	0
Intimidation	0	0
Stalking	0	0
Bribery	0	o
Burglary	0	o
Counterfeiting/Forgery	0	o
Destruction/Damage/Vandalism	0	o
Drug/Narcotic Offenses	0	0
Drug/Narcotic Violations	0	0
Drug/Narcotic Equipment Violations	0	0
Embezzlement	0	0
Extortion/Blackmail	0	o
Fraud Offenses	0	0
Fraud - False Pretenses	0	0
Fraud - Credit Card/ATM	0	0
Fraud - Impersonation	0	0
Fraud - Welfare	0	0
Fraud - Wire	0	0
Gambling Offenses	0	0
Gambling - Betting/Wagering	0	0
Gambling - Operating/Promoting	0	0
Gambling - Equipment Violations	0	0
Gambling - Sports Tampering	0	0
Homicide Offenses	0	0
Murder	0	0
Negligent Manslaughter	0	0
Motor Vehicle Theft	0	0
Pornography/Obscene Material	0	0
Robbery	0	0
Stolen Property Offenses	0	0
Weapon Law Violations	0	0
Kidnapping/Abduction	0	0

GROUP A OFFENSES	Total # of	Total # of
	Incidents	Clearances
Larceny/Theft Offenses	0	0
Theft - Pocket-picking	0	0
Theft - Purse Snatching	0	0
Theft - Shoplifting	0	0
Theft From Building	0	0
Theft From Coin Machine	0	0
Theft From Motor Vehicle	0	0
Theft of Motor Vehicle Parts	0	0
Theft - All Other Larceny	0	0
Prostitution Offenses	0	0
Prostitution	0	0
Prostitution Assisting/Promoting	0	0
Purchasing Prostitution	0	0
Sex Offenses, Forcible	1	1
Forcible Rape	1	1
Forcible Sodomy	0	0
Sexual Assault W/Object	0	0
Forcible Fondling	0	0
Sex Offenses, Non Forcible	0	0
Incest	0	0
Statutory Rape	0	0
Human Trafficking Offenses	0	0
Commercial Sex Acts	0	0
Involuntary Servitude	0	0

Reporting Agency: McKenzie Police Department

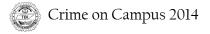


Crimes Against College Students as Reported by Local Agencies Johnson University - 2014

GROUP A OFFENSES	Total # of Incidents	Total # of Clearances
Arson	0	0
Assault	0	0
Aggravated Assault	0	0
Simple Assault	0	0
Intimidation	0	0
Stalking	0	0
Bribery	0	0
Burglary	0	0
Counterfeiting/Forgery	0	0
Destruction/Damage/Vandalism	0	0
Drug/Narcotic Offenses	0	0
Drug/Narcotic Violations	0	0
Drug/Narcotic Equipment Violations	0	0
Embezzlement	0	0
Extortion/Blackmail	0	0
Fraud Offenses	0	0
Fraud - False Pretenses	0	0
Fraud - Credit Card/ATM	0	0
Fraud - Impersonation	0	0
Fraud - Welfare	0	0
Fraud - Wire	0	0
Gambling Offenses	0	0
Gambling - Betting/Wagering	0	0
Gambling - Operating/Promoting	0	0
Gambling - Equipment Violations	0	0
Gambling - Sports Tampering	0	0
Homicide Offenses	0	0
Murder	0	0
Negligent Manslaughter	0	0
Motor Vehicle Theft	0	0
Pornography/Obscene Material	0	0
Robbery	0	0
Stolen Property Offenses	0	0
Weapon Law Violations	0	0
Kidnapping/Abduction	0	0

GROUP A OFFENSES	Total # of	Total # of
	Incidents	Clearances
Larceny/Theft Offenses	2	0
Theft - Pocket-picking	0	0
Theft - Purse Snatching	0	0
Theft - Shoplifting	0	0
Theft From Building	1	0
Theft From Coin Machine	0	0
Theft From Motor Vehicle	1	0
Theft of Motor Vehicle Parts	0	0
Theft - All Other Larceny	0	0
Prostitution Offenses	0	0
Prostitution	0	0
Prostitution Assisting/Promoting	0	0
Purchasing Prostitution	0	0
Sex Offenses, Forcible	0	0
Forcible Rape	0	0
Forcible Sodomy	0	0
Sexual Assault W/Object	0	0
Forcible Fondling	0	0
Sex Offenses, Non Forcible	0	0
Incest	0	0
Statutory Rape	0	0
Human Trafficking Offenses	0	0
Commercial Sex Acts	0	0
Involuntary Servitude	0	0

Reporting Agency: Knoxville Police Department



Crimes Against College Students as Reported by Local Agencies

King University - 2014

GROUP A OFFENSES	Total # of	Total # of
	Incidents	Clearances
Arson	0	0
Assault	3	2
Aggravated Assault	0	0
Simple Assault	3	2
Intimidation	0	0
Stalking	0	0
Bribery	0	0
Burglary	0	0
Counterfeiting/Forgery	0	0
Destruction/Damage/Vandalism	0	0
Drug/Narcotic Offenses	0	0
Drug/Narcotic Violations	0	0
Drug/Narcotic Equipment Violations	0	0
Embezzlement	0	0
Extortion/Blackmail	0	0
Fraud Offenses	0	0
Fraud - False Pretenses	0	0
Fraud - Credit Card/ATM	0	0
Fraud - Impersonation	0	0
Fraud - Welfare	0	0
Fraud - Wire	0	0
Gambling Offenses	0	0
Gambling - Betting/Wagering	0	0
Gambling - Operating/Promoting	0	0
Gambling - Equipment Violations	0	0
Gambling - Sports Tampering	0	0
Homicide Offenses	0	0
Murder	0	0
Negligent Manslaughter	0	0
Motor Vehicle Theft	0	0
Pornography/Obscene Material	0	0
Robbery	0	0
Stolen Property Offenses	0	0
Weapon Law Violations	0	0
Kidnapping/Abduction	0	0

GROUP A OFFENSES	Total # of	Total # of
	Incidents	Clearances
Larceny/Theft Offenses	3	0
Theft - Pocket-picking	0	0
Theft - Purse Snatching	0	0
Theft - Shoplifting	0	0
Theft From Building	2	0
Theft From Coin Machine	0	0
Theft From Motor Vehicle	1	0
Theft of Motor Vehicle Parts	0	0
Theft - All Other Larceny	0	0
Prostitution Offenses	0	0
Prostitution	0	0
Prostitution Assisting/Promoting	0	0
Purchasing Prostitution	0	0
Sex Offenses, Forcible	0	0
Forcible Rape	0	0
Forcible Sodomy	0	0
Sexual Assault W/Object	0	0
Forcible Fondling	0	0
Sex Offenses, Non Forcible	0	0
Incest	0	0
Statutory Rape	0	0
Human Trafficking Offenses	0	0
Commercial Sex Acts	0	0
Involuntary Servitude	0	0

Reporting Agency: Bristol Police Department



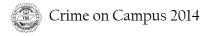
Crimes Against College Students as Reported by Local Agencies

Knoxville College - 2014

GROUP A OFFENSES	Total # of	Total # of
Arcon		Clearances
Arson Assault	0	0
	0	0
Aggravated Assault		-
Simple Assault Intimidation	0	0
Stalking		
Bribery	0	0 0
Burglary	0	0
Counterfeiting/Forgery	0	0
Destruction/Damage/Vandalism	0	0
Drug/Narcotic Offenses	0	0
Drug/Narcotic Violations	0	0
Drug/Narcotic Equipment Violations	0	0
Embezzlement	Ő	0
Extortion/Blackmail	o o	0
Fraud Offenses	0	0
Fraud - False Pretenses	0	0
Fraud - Credit Card/ATM	0	0
Fraud - Impersonation	0	0
Fraud - Welfare	0	0
Fraud - Wire	0	0
Gambling Offenses	0	0
Gambling - Betting/Wagering	0	0
Gambling - Operating/Promoting	0	0
Gambling - Equipment Violations	0	0
Gambling - Sports Tampering	0	0
Homicide Offenses	0	0
Murder	0	0
Negligent Manslaughter	0	0
Motor Vehicle Theft	0	0
Pornography/Obscene Material	0	0
Robbery	0	0
Stolen Property Offenses	0	0
Weapon Law Violations	0	0
Kidnapping/Abduction	0	0

GROUP A OFFENSES	Total # of	Total # of
	Incidents	Clearances
Larceny/Theft Offenses	1	0
Theft - Pocket-picking	C	0
Theft - Purse Snatching	C	0
Theft - Shoplifting	C	0
Theft From Building	C	0
Theft From Coin Machine	C	0
Theft From Motor Vehicle	1	0
Theft of Motor Vehicle Parts	C	0
Theft - All Other Larceny	C	0
Prostitution Offenses	0	0
Prostitution	C	0
Prostitution Assisting/Promoting	C	0
Purchasing Prostitution	C	0
Sex Offenses, Forcible	0	0
Forcible Rape	C	0
Forcible Sodomy	C	0
Sexual Assault W/Object	C	0
Forcible Fondling	C	0
Sex Offenses, Non Forcible	0	0
Incest	C	0
Statutory Rape	C	0
Human Trafficking Offenses	0	0
Commercial Sex Acts	C	0
Involuntary Servitude	C	0

Reporting Agency: Etowah Police Department




Crimes Against College Students as Reported by Local Agencies ITT Technical Institute Memphis - 2014

GROUP A OFFENSES	Total # of Incidents	Total # of Clearances
Arson	0	0
Assault	5	1
Aggravated Assault	1	1
Simple Assault	2	0
Intimidation	2	0
Stalking	0	0
Bribery	0	0
Burglary	3	0
Counterfeiting/Forgery	0	0
Destruction/Damage/Vandalism	0	0
Drug/Narcotic Offenses	0	0
Drug/Narcotic Violations	0	0
Drug/Narcotic Equipment Violations	0	0
Embezzlement	0	0
Extortion/Blackmail	0	0
Fraud Offenses	1	0
Fraud - False Pretenses	0	0
Fraud - Credit Card/ATM	0	0
Fraud - Impersonation	1	0
Fraud - Welfare	0	0
Fraud - Wire	0	0
Gambling Offenses	0	0
Gambling - Betting/Wagering	0	0
Gambling - Operating/Promoting	0	0
Gambling - Equipment Violations	0	0
Gambling - Sports Tampering	0	0
Homicide Offenses	0	0
Murder	0	0
Negligent Manslaughter	0	0
Motor Vehicle Theft	0	0
Pornography/Obscene Material	0	0
Robbery	0	0
Stolen Property Offenses	0	0
Weapon Law Violations	0	0
Kidnapping/Abduction	0	0

GROUP A OFFENSES	Total # of	Total # of
	Incidents	Clearances
Larceny/Theft Offenses	5	i 1
Theft - Pocket-picking	1	0
Theft - Purse Snatching	0	0
Theft - Shoplifting	C	0 0
Theft From Building	C	0
Theft From Coin Machine	C	0 0
Theft From Motor Vehicle	3	3 1
Theft of Motor Vehicle Parts	1	0
Theft - All Other Larceny	C	0
Prostitution Offenses	()	0 0
Prostitution	C	0
Prostitution Assisting/Promoting	C	0
Purchasing Prostitution	C	0 0
Sex Offenses, Forcible	0	0 0
Forcible Rape	(0 0
Forcible Sodomy	C	0
Sexual Assault W/Object	C	0 0
Forcible Fondling	C	0
Sex Offenses, Non Forcible	0	0 0
Incest	C	0
Statutory Rape	C	0
Human Trafficking Offenses	0	0 0
Commercial Sex Acts	0	0 0
Involuntary Servitude	C	0 0

Reporting Agency: Shelby County Sheriff's Office

Memphis Police Department



Crimes Against College Students as Reported by Local Agencies Lincoln Memorial University - 2014

GROUP A OFFENSES	Total # of Incidents	Total # of Clearances
Arson	0	0
Assault	0	0
Aggravated Assault	0	0
Simple Assault	0	0
Intimidation	0	0
Stalking	0	0
Bribery	0	0
Burglary	1	0
Counterfeiting/Forgery	0	0
Destruction/Damage/Vandalism	0	0
Drug/Narcotic Offenses	0	0
Drug/Narcotic Violations	0	0
Drug/Narcotic Equipment Violations	0	0
Embezzlement	0	0
Extortion/Blackmail	0	0
Fraud Offenses	0	0
Fraud - False Pretenses	0	0
Fraud - Credit Card/ATM	0	0
Fraud - Impersonation	0	0
Fraud - Welfare	0	0
Fraud - Wire	0	0
Gambling Offenses	0	0
Gambling - Betting/Wagering	0	0
Gambling - Operating/Promoting	0	0
Gambling - Equipment Violations	0	0
Gambling - Sports Tampering	0	0
Homicide Offenses	0	0
Murder	0	0
Negligent Manslaughter	0	0
Motor Vehicle Theft	0	0
Pornography/Obscene Material	0	0
Robbery	0	0
Stolen Property Offenses	0	0
Weapon Law Violations	0	0
Kidnapping/Abduction	0	0

GROUP A OFFENSES	Total # of	Total # of
	Incidents	Clearances
Larceny/Theft Offenses	0	0
Theft - Pocket-picking	0	0
Theft - Purse Snatching	0	0
Theft - Shoplifting	0	0
Theft From Building	0	0
Theft From Coin Machine	0	0
Theft From Motor Vehicle	0	0
Theft of Motor Vehicle Parts	0	0
Theft - All Other Larceny	0	0
Prostitution Offenses	0	0
Prostitution	0	0
Prostitution Assisting/Promoting	0	0
Purchasing Prostitution	0	0
Sex Offenses, Forcible	0	0
Forcible Rape	0	0
Forcible Sodomy	0	0
Sexual Assault W/Object	0	0
Forcible Fondling	0	0
Sex Offenses, Non Forcible	0	0
Incest	0	0
Statutory Rape	0	0
Human Trafficking Offenses	0	0
Commercial Sex Acts	0	0
Involuntary Servitude	0	0

Reporting Agency: Sullivan County Sheriff's Office




Crimes Against College Students as Reported by Local Agencies Memphis College of Art - 2014

GROUP A OFFENSES	Total # of Incidents	Total # of Clearances
Arson	0	01001011000
Assault	3	0
Aggravated Assault	0	0
Simple Assault	1	0
Intimidation	1	0
Stalking	1	0
Bribery	0	o
Burglary	3	o
Counterfeiting/Forgery	0	0
Destruction/Damage/Vandalism	1	0
Drug/Narcotic Offenses	0	0
Drug/Narcotic Violations	0	0
Drug/Narcotic Equipment Violations	0	0
Embezzlement	0	0
Extortion/Blackmail	0	0
Fraud Offenses	2	0
Fraud - False Pretenses	1	0
Fraud - Credit Card/ATM	1	0
Fraud - Impersonation	0	0
Fraud - Welfare	0	0
Fraud - Wire	0	0
Gambling Offenses	0	0
Gambling - Betting/Wagering	0	0
Gambling - Operating/Promoting	0	0
Gambling - Equipment Violations	0	0
Gambling - Sports Tampering	0	0
Homicide Offenses	0	0
Murder	0	0
Negligent Manslaughter	0	0
Motor Vehicle Theft	1	0
Pornography/Obscene Material	0	0
Robbery	0	0
Stolen Property Offenses	0	0
Weapon Law Violations	0	0
Kidnapping/Abduction	0	0

GROUP A OFFENSES	Total # of	Total # of
	Incidents	Clearances
Larceny/Theft Offenses	4	0
Theft - Pocket-picking	C	0
Theft - Purse Snatching	C	0
Theft - Shoplifting	C	0
Theft From Building	1	0
Theft From Coin Machine	0	0 0
Theft From Motor Vehicle	2	2 0
Theft of Motor Vehicle Parts	1	0
Theft - All Other Larceny	C	0
Prostitution Offenses	0	0 0
Prostitution	C	0
Prostitution Assisting/Promoting	C	0
Purchasing Prostitution	C	0 0
Sex Offenses, Forcible	0	0 0
Forcible Rape	0	0 0
Forcible Sodomy	C	0
Sexual Assault W/Object	C	0
Forcible Fondling	C	0
Sex Offenses, Non Forcible	() (0 0
Incest	0	0 0
Statutory Rape	C	0
Human Trafficking Offenses	() (0 0
Commercial Sex Acts	0	0 0
Involuntary Servitude	C	0 0

Reporting Agency: Memphis Police Department



Crimes Against College Students as Reported by Local Agencies Mid-America Baptist Theological Seminary - 2014

GROUP A OFFENSES	Total # of	Total # of
A	Incidents	Clearances
Arson Assault	0	0
	0	0 0
Aggravated Assault		-
Simple Assault Intimidation	1	0 0
Stalking	0	0
Bribery	0	0
Burglary	1	0
Counterfeiting/Forgery	0	0
Destruction/Damage/Vandalism	ő	o
Drug/Narcotic Offenses	0	0
Drug/Narcotic Violations	0	0
Drug/Narcotic Equipment Violations	0	0
Embezzlement	Ő	Ő
Extortion/Blackmail	0	0
Fraud Offenses	0	0
Fraud - False Pretenses	0	0
Fraud - Credit Card/ATM	0	0
Fraud - Impersonation	0	0
Fraud - Welfare	0	0
Fraud - Wire	0	0
Gambling Offenses	0	0
Gambling - Betting/Wagering	0	0
Gambling - Operating/Promoting	0	0
Gambling - Equipment Violations	0	0
Gambling - Sports Tampering	0	0
Homicide Offenses	0	0
Murder	0	0
Negligent Manslaughter	0	0
Motor Vehicle Theft	1	0
Pornography/Obscene Material	0	0
Robbery	0	0
Stolen Property Offenses	0	0
Weapon Law Violations	0	0
Kidnapping/Abduction	0	0

GROUP A OFFENSES	Total # of	Total # of
	Incidents	Clearances
Larceny/Theft Offenses	0	0
Theft - Pocket-picking	0	0
Theft - Purse Snatching	0	0
Theft - Shoplifting	0	0
Theft From Building	0	0
Theft From Coin Machine	0	0
Theft From Motor Vehicle	0	0
Theft of Motor Vehicle Parts	0	0
Theft - All Other Larceny	0	0
Prostitution Offenses	0	0
Prostitution	0	0
Prostitution Assisting/Promoting	0	0
Purchasing Prostitution	0	0
Sex Offenses, Forcible	0	0
Forcible Rape	0	0
Forcible Sodomy	0	0
Sexual Assault W/Object	0	0
Forcible Fondling	0	0
Sex Offenses, Non Forcible	0	0
Incest	0	0
Statutory Rape	0	0
Human Trafficking Offenses	0	0
Commercial Sex Acts	0	0
Involuntary Servitude	0	0

Reporting Agency: Memphis Police Department



Crimes Against College Students as Reported by Local Agencies Middle Tennessee School of Anesthesia - 2014

GROUP A OFFENSES	Total # of Incidents	Total # of Clearances
Arson	0	0
Assault	0	0
Aggravated Assault	0	0
Simple Assault	0	0
Intimidation	0	0
Stalking	0	0
Bribery	0	0
Burglary	0	0
Counterfeiting/Forgery	0	0
Destruction/Damage/Vandalism	0	0
Drug/Narcotic Offenses	0	0
Drug/Narcotic Violations	0	0
Drug/Narcotic Equipment Violations	0	0
Embezzlement	0	0
Extortion/Blackmail	0	0
Fraud Offenses	0	0
Fraud - False Pretenses	0	0
Fraud - Credit Card/ATM	0	0
Fraud - Impersonation	0	0
Fraud - Welfare	0	0
Fraud - Wire	0	0
Gambling Offenses	0	0
Gambling - Betting/Wagering	0	0
Gambling - Operating/Promoting	0	0
Gambling - Equipment Violations	0	0
Gambling - Sports Tampering	0	0
Homicide Offenses	0	0
Murder	0	0
Negligent Manslaughter	0	0
Motor Vehicle Theft	0	0
Pornography/Obscene Material	0	0
Robbery	0	0
Stolen Property Offenses	0	0
Weapon Law Violations	0	0
Kidnapping/Abduction	0	0

GROUP A OFFENSES	Total # of	Total # of
	Incidents	Clearances
Larceny/Theft Offenses	1	0
Theft - Pocket-picking	0	0
Theft - Purse Snatching	0	0
Theft - Shoplifting	0	0
Theft From Building	0	0
Theft From Coin Machine	0	0
Theft From Motor Vehicle	1	0
Theft of Motor Vehicle Parts	0	0
Theft - All Other Larceny	0	0
Prostitution Offenses	0	0
Prostitution	0	0
Prostitution Assisting/Promoting	0	0
Purchasing Prostitution	0	0
Sex Offenses, Forcible	0	0
Forcible Rape	0	0
Forcible Sodomy	0	0
Sexual Assault W/Object	0	0
Forcible Fondling	0	0
Sex Offenses, Non Forcible	0	0
Incest	0	0
Statutory Rape	0	0
Human Trafficking Offenses	0	0
Commercial Sex Acts	0	0
Involuntary Servitude	0	0

Reporting Agency: Murfreesboro Police Department




Crimes Against College Students as Reported by Local Agencies Middle Tennessee State University - 2014

GROUP A OFFENSES	Total # of Incidents	Total # of Clearances
Arson	0	0
Assault	0	0
Aggravated Assault	0	0
Simple Assault	0	0
Intimidation	0	0
Stalking	0	0
Bribery	0	0
Burglary	0	0
Counterfeiting/Forgery	0	0
Destruction/Damage/Vandalism	1	0
Drug/Narcotic Offenses	0	0
Drug/Narcotic Violations	0	0
Drug/Narcotic Equipment Violations	0	0
Embezzlement	0	0
Extortion/Blackmail	0	0
Fraud Offenses	0	0
Fraud - False Pretenses	0	0
Fraud - Credit Card/ATM	0	0
Fraud - Impersonation	0	0
Fraud - Welfare	0	0
Fraud - Wire	0	0
Gambling Offenses	0	0
Gambling - Betting/Wagering	0	0
Gambling - Operating/Promoting	0	0
Gambling - Equipment Violations	0	0
Gambling - Sports Tampering	0	0
Homicide Offenses	0	0
Murder	0	0
Negligent Manslaughter	0	0
Motor Vehicle Theft	0	0
Pornography/Obscene Material	0	0
Robbery	0	0
Stolen Property Offenses	0	0
Weapon Law Violations	0	0
Kidnapping/Abduction	0	0

GROUP A OFFENSES	Total # of	Total # of
	Incidents	Clearances
Larceny/Theft Offenses	1	0
Theft - Pocket-picking	0	0
Theft - Purse Snatching	0	0
Theft - Shoplifting	0	0
Theft From Building	0	0
Theft From Coin Machine	0	0
Theft From Motor Vehicle	1	0
Theft of Motor Vehicle Parts	0	0
Theft - All Other Larceny	0	0
Prostitution Offenses	0	0
Prostitution	0	0
Prostitution Assisting/Promoting	0	0
Purchasing Prostitution	0	0
Sex Offenses, Forcible	0	0
Forcible Rape	0	0
Forcible Sodomy	0	0
Sexual Assault W/Object	0	0
Forcible Fondling	0	0
Sex Offenses, Non Forcible	0	0
Incest	0	0
Statutory Rape	0	0
Human Trafficking Offenses	0	0
Commercial Sex Acts	0	0
Involuntary Servitude	0	0

Reporting Agency: Murfreesboro Police Department



Crimes Against College Students as Reported by Local Agencies Miller-Motte Technical College - 2014

GROUP A OFFENSES	Total # of Incidents	Total # of Clearances
Arson	0	0
Assault	5	3
Aggravated Assault	0	0
Simple Assault	4	3
Intimidation	1	0
Stalking	0	0
Bribery	0	0
Burglary	0	0
Counterfeiting/Forgery	0	0
Destruction/Damage/Vandalism	0	0
Drug/Narcotic Offenses	0	0
Drug/Narcotic Violations	0	0
Drug/Narcotic Equipment Violations	0	0
Embezzlement	0	0
Extortion/Blackmail	0	0
Fraud Offenses	1	1
Fraud - False Pretenses	0	0
Fraud - Credit Card/ATM	0	0
Fraud - Impersonation	1	1
Fraud - Welfare	0	0
Fraud - Wire	0	0
Gambling Offenses	0	0
Gambling - Betting/Wagering	0	0
Gambling - Operating/Promoting	0	0
Gambling - Equipment Violations	0	0
Gambling - Sports Tampering	0	0
Homicide Offenses	0	0
Murder	0	0
Negligent Manslaughter	0	0
Motor Vehicle Theft	0	0
Pornography/Obscene Material	0	0
Robbery	0	0
Stolen Property Offenses	0	0
Weapon Law Violations	0	0
Kidnapping/Abduction	0	0

GROUP A OFFENSES	Total # of	Total # of
	Incidents	Clearances
Larceny/Theft Offenses	0	0
Theft - Pocket-picking	0	0
Theft - Purse Snatching	0	0
Theft - Shoplifting	0	0
Theft From Building	0	0
Theft From Coin Machine	0	0
Theft From Motor Vehicle	0	0
Theft of Motor Vehicle Parts	0	0
Theft - All Other Larceny	0	0
Prostitution Offenses	0	0
Prostitution	0	0
Prostitution Assisting/Promoting	0	0
Purchasing Prostitution	0	0
Sex Offenses, Forcible	0	0
Forcible Rape	0	0
Forcible Sodomy	0	0
Sexual Assault W/Object	0	0
Forcible Fondling	0	0
Sex Offenses, Non Forcible	0	0
Incest	0	0
Statutory Rape	0	0
Human Trafficking Offenses	0	0
Commercial Sex Acts	0	0
Involuntary Servitude	0	0

Reporting Agency: Clarksville Police Department

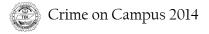


Crimes Against College Students as Reported by Local Agencies Nashville Auto Diesel College - 2014

GROUP A OFFENSES	Total # of Incidents	Total # of Clearances
Arson	0	0100101003
Assault	1	1
Aggravated Assault	0	0
Simple Assault	1	1
Intimidation	0	0
Stalking	0	0
Bribery	0	0
Burglary	0	0
Counterfeiting/Forgery	0	0
Destruction/Damage/Vandalism	0	0
Drug/Narcotic Offenses	0	0
Drug/Narcotic Violations	0	0
Drug/Narcotic Equipment Violations	0	0
Embezzlement	0	0
Extortion/Blackmail	0	0
Fraud Offenses	0	0
Fraud - False Pretenses	0	0
Fraud - Credit Card/ATM	0	0
Fraud - Impersonation	0	0
Fraud - Welfare	0	0
Fraud - Wire	0	0
Gambling Offenses	0	0
Gambling - Betting/Wagering	0	0
Gambling - Operating/Promoting	0	0
Gambling - Equipment Violations	0	0
Gambling - Sports Tampering	0	0
Homicide Offenses	0	0
Murder	0	0
Negligent Manslaughter	0	0
Motor Vehicle Theft	0	0
Pornography/Obscene Material	0	0
Robbery	0	0
Stolen Property Offenses	0	0
Weapon Law Violations	0	0
Kidnapping/Abduction	0	0

GROUP A OFFENSES	Total # of	Total # of
	Incidents	Clearances
Larceny/Theft Offenses	0	0
Theft - Pocket-picking	0	0
Theft - Purse Snatching	0	0
Theft - Shoplifting	0	0
Theft From Building	0	0
Theft From Coin Machine	0	0
Theft From Motor Vehicle	0	0
Theft of Motor Vehicle Parts	0	0
Theft - All Other Larceny	0	0
Prostitution Offenses	0	0
Prostitution	0	0
Prostitution Assisting/Promoting	0	0
Purchasing Prostitution	0	0
Sex Offenses, Forcible	0	0
Forcible Rape	0	0
Forcible Sodomy	0	0
Sexual Assault W/Object	0	0
Forcible Fondling	0	0
Sex Offenses, Non Forcible	0	0
Incest	0	0
Statutory Rape	0	0
Human Trafficking Offenses	0	o
Commercial Sex Acts	0	0
Involuntary Servitude	0	0

Reporting Agency: Jefferson County Sheriff's Office



Crimes Against College Students as Reported by Local Agencies Nashville Auto Diesel College - 2014

GROUP A OFFENSES	Total # of Incidents	Total # of Clearances
Arson	0	Clearances 0
Assault	1	1
Aggravated Assault	0	0
Simple Assault	1	1
Intimidation	0	0
Stalking	0	0
Bribery	0	o
Burglary	0	0
Counterfeiting/Forgery	0	o
Destruction/Damage/Vandalism	0	o
Drug/Narcotic Offenses	1	1
Drug/Narcotic Violations	1	1
Drug/Narcotic Equipment Violations	0	0
Embezzlement	0	0
Extortion/Blackmail	0	o
Fraud Offenses	0	0
Fraud - False Pretenses	0	0
Fraud - Credit Card/ATM	0	0
Fraud - Impersonation	0	0
Fraud - Welfare	0	0
Fraud - Wire	0	0
Gambling Offenses	0	0
Gambling - Betting/Wagering	0	0
Gambling - Operating/Promoting	0	0
Gambling - Equipment Violations	0	0
Gambling - Sports Tampering	0	0
Homicide Offenses	0	0
Murder	0	0
Negligent Manslaughter	0	0
Motor Vehicle Theft	0	0
Pornography/Obscene Material	0	0
Robbery	0	0
Stolen Property Offenses	0	0
Weapon Law Violations	0	0
Kidnapping/Abduction	0	0

GROUP A OFFENSES	Total # of	Total # of
	Incidents	Clearances
Larceny/Theft Offenses	0	0
Theft - Pocket-picking	0	0
Theft - Purse Snatching	0	0
Theft - Shoplifting	0	0
Theft From Building	0	0
Theft From Coin Machine	0	0
Theft From Motor Vehicle	0	0
Theft of Motor Vehicle Parts	0	0
Theft - All Other Larceny	0	0
Prostitution Offenses	0	0
Prostitution	0	0
Prostitution Assisting/Promoting	0	0
Purchasing Prostitution	0	0
Sex Offenses, Forcible	0	0
Forcible Rape	0	0
Forcible Sodomy	0	0
Sexual Assault W/Object	0	0
Forcible Fondling	0	0
Sex Offenses, Non Forcible	0	0
Incest	0	0
Statutory Rape	0	0
Human Trafficking Offenses	0	0
Commercial Sex Acts	0	0
Involuntary Servitude	0	0

Reporting Agency: Cookeville Police Department



Crimes Against College Students as Reported by Local Agencies Nashville Auto Diesel College - 2014

GROUP A OFFENSES	Total # of Incidents	Total # of Clearances
Arson	0	0100101003
Assault	1	1
Aggravated Assault	0	0
Simple Assault	1	1
Intimidation	0	0
Stalking	0	0
Bribery	0	0
Burglary	0	0
Counterfeiting/Forgery	0	0
Destruction/Damage/Vandalism	0	0
Drug/Narcotic Offenses	0	0
Drug/Narcotic Violations	0	0
Drug/Narcotic Equipment Violations	0	0
Embezzlement	0	0
Extortion/Blackmail	0	0
Fraud Offenses	0	0
Fraud - False Pretenses	0	0
Fraud - Credit Card/ATM	0	0
Fraud - Impersonation	0	0
Fraud - Welfare	0	0
Fraud - Wire	0	0
Gambling Offenses	0	0
Gambling - Betting/Wagering	0	0
Gambling - Operating/Promoting	0	0
Gambling - Equipment Violations	0	0
Gambling - Sports Tampering	0	0
Homicide Offenses	0	0
Murder	0	0
Negligent Manslaughter	0	0
Motor Vehicle Theft	0	0
Pornography/Obscene Material	0	0
Robbery	0	0
Stolen Property Offenses	0	0
Weapon Law Violations	0	0
Kidnapping/Abduction	0	0

GROUP A OFFENSES	Total # of	Total # of
	Incidents	Clearances
Larceny/Theft Offenses	0	0
Theft - Pocket-picking	0	0
Theft - Purse Snatching	0	0
Theft - Shoplifting	0	0
Theft From Building	0	0
Theft From Coin Machine	0	0
Theft From Motor Vehicle	0	0
Theft of Motor Vehicle Parts	0	0
Theft - All Other Larceny	0	0
Prostitution Offenses	0	0
Prostitution	0	0
Prostitution Assisting/Promoting	0	0
Purchasing Prostitution	0	0
Sex Offenses, Forcible	0	0
Forcible Rape	0	0
Forcible Sodomy	0	0
Sexual Assault W/Object	0	0
Forcible Fondling	0	0
Sex Offenses, Non Forcible	0	0
Incest	0	0
Statutory Rape	0	0
Human Trafficking Offenses	0	o
Commercial Sex Acts	0	0
Involuntary Servitude	0	0

Reporting Agency: Pulaski Police Department



Crimes Against College Students as Reported by Local Agencies Northeast State Community College - 2014

GROUP A OFFENSES	Total # of Incidents	Total # of Clearances
Arson	0	0
Assault	3	3
Aggravated Assault	0	0
Simple Assault	3	3
Intimidation	0	0
Stalking	0	0
Bribery	0	0
Burglary	0	0
Counterfeiting/Forgery	0	0
Destruction/Damage/Vandalism	0	0
Drug/Narcotic Offenses	0	0
Drug/Narcotic Violations	0	0
Drug/Narcotic Equipment Violations	0	0
Embezzlement	0	0
Extortion/Blackmail	0	0
Fraud Offenses	0	0
Fraud - False Pretenses	0	0
Fraud - Credit Card/ATM	0	0
Fraud - Impersonation	0	0
Fraud - Welfare	0	0
Fraud - Wire	0	0
Gambling Offenses	0	0
Gambling - Betting/Wagering	0	0
Gambling - Operating/Promoting	0	0
Gambling - Equipment Violations	0	0
Gambling - Sports Tampering	0	0
Homicide Offenses	0	0
Murder	0	0
Negligent Manslaughter	0	0
Motor Vehicle Theft	0	0
Pornography/Obscene Material	0	0
Robbery	1	1
Stolen Property Offenses	0	0
Weapon Law Violations	0	0
Kidnapping/Abduction	0	0

GROUP A OFFENSES	Total # of	Total # of
	Incidents	Clearances
Larceny/Theft Offenses	3	0
Theft - Pocket-picking	(0 0
Theft - Purse Snatching	(0 0
Theft - Shoplifting	(0
Theft From Building	2	2 0
Theft From Coin Machine	(0 0
Theft From Motor Vehicle	(0 0
Theft of Motor Vehicle Parts	1	0
Theft - All Other Larceny	(0
Prostitution Offenses	(0 0
Prostitution	(0 0
Prostitution Assisting/Promoting	(0 0
Purchasing Prostitution	(0 0
Sex Offenses, Forcible	2	2 2
Forcible Rape	(0 0
Forcible Sodomy	(0 0
Sexual Assault W/Object	(0 0
Forcible Fondling	2	2 2
Sex Offenses, Non Forcible	(0 0
Incest	(0 0
Statutory Rape	(0 0
Human Trafficking Offenses		0 0
Commercial Sex Acts	(0 0
Involuntary Servitude	(0 0

Reporting Agency: Sullivan County Sheriff's Office

Bristol Police Department



Crimes Against College Students as Reported by Local Agencies

Rhodes College - 2014

GROUP A OFFENSES	Total # of	Total # of
A	Incidents	Clearances
Arson Assault	0	0
	3	2 0
Aggravated Assault	_	
Simple Assault Intimidation	1	1
Stalking	0	0
Bribery	0	0
Burglary	8	1
Counterfeiting/Forgery	0	0
Destruction/Damage/Vandalism	1	0
Drug/Narcotic Offenses	1	1
Drug/Narcotic Violations	0	0
Drug/Narcotic Equipment Violations	1	1
Embezzlement	Ó	Ó
Extortion/Blackmail	o o	ő
Fraud Offenses	1	Ő
Fraud - False Pretenses	0	0
Fraud - Credit Card/ATM	0	0
Fraud - Impersonation	1	0
Fraud - Welfare	0	0
Fraud - Wire	0	0
Gambling Offenses	0	o
Gambling - Betting/Wagering	0	0
Gambling - Operating/Promoting	0	0
Gambling - Equipment Violations	0	0
Gambling - Sports Tampering	0	0
Homicide Offenses	0	0
Murder	0	0
Negligent Manslaughter	0	0
Motor Vehicle Theft	4	0
Pornography/Obscene Material	0	0
Robbery	3	0
Stolen Property Offenses	0	0
Weapon Law Violations	1	1
Kidnapping/Abduction	0	0

GROUP A OFFENSES	Total # of	Total # of
	Incidents	Clearances
Larceny/Theft Offenses	20	1
Theft - Pocket-picking	0	0
Theft - Purse Snatching	0	0
Theft - Shoplifting	0	0
Theft From Building	3	0
Theft From Coin Machine	0	0
Theft From Motor Vehicle	9	1
Theft of Motor Vehicle Parts	5	0
Theft - All Other Larceny	3	0
Prostitution Offenses	0	0
Prostitution	0	0
Prostitution Assisting/Promoting	0	0
Purchasing Prostitution	0	0
Sex Offenses, Forcible	1	0
Forcible Rape	1	0
Forcible Sodomy	0	0
Sexual Assault W/Object	0	0
Forcible Fondling	0	0
Sex Offenses, Non Forcible	0	0
Incest	0	0
Statutory Rape	0	0
Human Trafficking Offenses	0	0
Commercial Sex Acts	0	0
Involuntary Servitude	0	0

Reporting Agency: Shelby County Sheriff's Office

Memphis Police Department



Crimes Against College Students as Reported by Local Agencies Roane State Community College - 2014

GROUP A OFFENSES	Total # of Incidents	Total # of Clearances
Arson	0	0
Assault	1	0
Aggravated Assault	0	0
Simple Assault	0	0
Intimidation	1	0
Stalking	0	0
Bribery	0	o
Burglary	1	0
Counterfeiting/Forgery	0	0
Destruction/Damage/Vandalism	1	1
Drug/Narcotic Offenses	0	0
Drug/Narcotic Violations	0	0
Drug/Narcotic Equipment Violations	0	0
Embezzlement	0	0
Extortion/Blackmail	0	0
Fraud Offenses	0	0
Fraud - False Pretenses	0	0
Fraud - Credit Card/ATM	0	0
Fraud - Impersonation	0	0
Fraud - Welfare	0	0
Fraud - Wire	0	0
Gambling Offenses	0	0
Gambling - Betting/Wagering	0	0
Gambling - Operating/Promoting	0	0
Gambling - Equipment Violations	0	0
Gambling - Sports Tampering	0	0
Homicide Offenses	0	0
Murder	0	0
Negligent Manslaughter	0	0
Motor Vehicle Theft	0	0
Pornography/Obscene Material	0	0
Robbery	0	0
Stolen Property Offenses	0	0
Weapon Law Violations	0	0
Kidnapping/Abduction	0	0

GROUP A OFFENSES	Total # of	Total # of
	Incidents	Clearances
Larceny/Theft Offenses	1	0
Theft - Pocket-picking	0	0
Theft - Purse Snatching	0	0
Theft - Shoplifting	0	0
Theft From Building	0	0
Theft From Coin Machine	0	0
Theft From Motor Vehicle	0	0
Theft of Motor Vehicle Parts	0	0
Theft - All Other Larceny	1	0
Prostitution Offenses	0	0
Prostitution	0	0
Prostitution Assisting/Promoting	0	0
Purchasing Prostitution	0	0
Sex Offenses, Forcible	0	0
Forcible Rape	0	0
Forcible Sodomy	0	0
Sexual Assault W/Object	0	0
Forcible Fondling	0	0
Sex Offenses, Non Forcible	0	0
Incest	0	0
Statutory Rape	0	0
Human Trafficking Offenses	0	0
Commercial Sex Acts	0	0
Involuntary Servitude	0	0

Reporting Agency: Rockwood Police Department



Crimes Against College Students as Reported by Local Agencies Roane State Community College - 2014

GROUP A OFFENSES	Total # of Incidents	Total # of Clearances
Arson	0	0
Assault	0	0
Aggravated Assault	0	0
Simple Assault	0	0
Intimidation	0	0
Stalking	0	0
Bribery	0	0
Burglary	0	0
Counterfeiting/Forgery	0	0
Destruction/Damage/Vandalism	0	0
Drug/Narcotic Offenses	0	0
Drug/Narcotic Violations	0	0
Drug/Narcotic Equipment Violations	0	0
Embezzlement	0	0
Extortion/Blackmail	0	0
Fraud Offenses	0	0
Fraud - False Pretenses	0	0
Fraud - Credit Card/ATM	0	0
Fraud - Impersonation	0	0
Fraud - Welfare	0	0
Fraud - Wire	0	0
Gambling Offenses	0	0
Gambling - Betting/Wagering	0	0
Gambling - Operating/Promoting	0	0
Gambling - Equipment Violations	0	0
Gambling - Sports Tampering	0	0
Homicide Offenses	0	0
Murder	0	0
Negligent Manslaughter	0	0
Motor Vehicle Theft	0	0
Pornography/Obscene Material	0	0
Robbery	0	0
Stolen Property Offenses	0	0
Weapon Law Violations	0	0
Kidnapping/Abduction	0	0

GROUP A OFFENSES	Total # of	Total # of
	Incidents	Clearances
Larceny/Theft Offenses	0	0
Theft - Pocket-picking	0	0
Theft - Purse Snatching	0	0
Theft - Shoplifting	0	0
Theft From Building	0	0
Theft From Coin Machine	0	0
Theft From Motor Vehicle	0	0
Theft of Motor Vehicle Parts	0	0
Theft - All Other Larceny	0	0
Prostitution Offenses	0	0
Prostitution	0	0
Prostitution Assisting/Promoting	0	0
Purchasing Prostitution	0	0
Sex Offenses, Forcible	1	1
Forcible Rape	0	0
Forcible Sodomy	0	0
Sexual Assault W/Object	1	1
Forcible Fondling	0	0
Sex Offenses, Non Forcible	0	0
Incest	0	0
Statutory Rape	0	0
Human Trafficking Offenses	0	0
Commercial Sex Acts	0	0
Involuntary Servitude	0	0

Reporting Agency: Knox County Sheriff's Office



Crimes Against College Students as Reported by Local Agencies Southern College of Optometry - 2014

GROUP A OFFENSES	Total # of	Total # of
Arson	Incidents 0	Clearances
Assault	1	0
Aggravated Assault	0	0
Simple Assault	1	0
Intimidation	0	0
Stalking	0	0
Bribery	Ő	Ő
Burglary	1	Ő
Counterfeiting/Forgery	0	0
Destruction/Damage/Vandalism	1	o
Drug/Narcotic Offenses	0	0
Drug/Narcotic Violations	0	0
Drug/Narcotic Equipment Violations	0	0
Embezzlement	0	0
Extortion/Blackmail	0	0
Fraud Offenses	2	1
Fraud - False Pretenses	0	0
Fraud - Credit Card/ATM	1	0
Fraud - Impersonation	0	0
Fraud - Welfare	0	0
Fraud - Wire	1	1
Gambling Offenses	0	0
Gambling - Betting/Wagering	0	0
Gambling - Operating/Promoting	0	0
Gambling - Equipment Violations	0	0
Gambling - Sports Tampering	0	0
Homicide Offenses	0	0
Murder	0	0
Negligent Manslaughter	0	0
Motor Vehicle Theft	0	0
Pornography/Obscene Material	0	0
Robbery	0	0
Stolen Property Offenses	0	0
Weapon Law Violations	0	0
Kidnapping/Abduction	0	0

GROUP A OFFENSES	Total # of	Total # of
	Incidents	Clearances
Larceny/Theft Offenses	7	0
Theft - Pocket-picking	0	0
Theft - Purse Snatching	0	0
Theft - Shoplifting	0	0
Theft From Building	0	0
Theft From Coin Machine	0	0
Theft From Motor Vehicle	5	0
Theft of Motor Vehicle Parts	2	0
Theft - All Other Larceny	0	0
Prostitution Offenses	0	0
Prostitution	0	0
Prostitution Assisting/Promoting	0	0
Purchasing Prostitution	0	0
Sex Offenses, Forcible	0	0
Forcible Rape	0	0
Forcible Sodomy	0	0
Sexual Assault W/Object	0	0
Forcible Fondling	0	0
Sex Offenses, Non Forcible	0	0
Incest	0	0
Statutory Rape	0	0
Human Trafficking Offenses	0	0
Commercial Sex Acts	0	0
Involuntary Servitude	0	0

Reporting Agency: Memphis Police Department



Crimes Against College Students as Reported by Local Agencies Southwest Tennessee Community College - 2014

GROUP A OFFENSES	Total # of Incidents	Total # of Clearances
Arson	0	Clearances 0
Assault	55	15
Aggravated Assault	8	4
Simple Assault	38	7
Intimidation	8	4
Stalking	1	0
Bribery	0	Ő
Burglary	23	1
Counterfeiting/Forgery	1	0
Destruction/Damage/Vandalism	22	3
Drug/Narcotic Offenses	1	0
Drug/Narcotic Violations	1	0
Drug/Narcotic Equipment Violations	0	0
Embezzlement	0	0
Extortion/Blackmail	0	0
Fraud Offenses	23	0
Fraud - False Pretenses	4	0
Fraud - Credit Card/ATM	12	0
Fraud - Impersonation	7	0
Fraud - Welfare	0	0
Fraud - Wire	0	0
Gambling Offenses	0	0
Gambling - Betting/Wagering	0	0
Gambling - Operating/Promoting	0	0
Gambling - Equipment Violations	0	0
Gambling - Sports Tampering	0	0
Homicide Offenses	0	0
Murder	0	0
Negligent Manslaughter	0	0
Motor Vehicle Theft	6	0
Pornography/Obscene Material	0	0
Robbery	11	4
Stolen Property Offenses	0	0
Weapon Law Violations	0	0
Kidnapping/Abduction	1	0

GROUP A OFFENSES	Total # of	Total # of
	Incidents	Clearances
Larceny/Theft Offenses	55	0
Theft - Pocket-picking	0	0
Theft - Purse Snatching	0	0
Theft - Shoplifting	0	0
Theft From Building	5	0
Theft From Coin Machine	0	0
Theft From Motor Vehicle	25	0
Theft of Motor Vehicle Parts	14	0
Theft - All Other Larceny	11	0
Prostitution Offenses	0	0
Prostitution	0	0
Prostitution Assisting/Promoting	0	0
Purchasing Prostitution	0	0
Sex Offenses, Forcible	2	1
Forcible Rape	1	1
Forcible Sodomy	0	0
Sexual Assault W/Object	1	0
Forcible Fondling	0	0
Sex Offenses, Non Forcible	0	0
Incest	0	0
Statutory Rape	0	0
Human Trafficking Offenses	0	0
Commercial Sex Acts	0	0
Involuntary Servitude	0	0

Reporting Agency: Shelby County Sheriff's Office

Memphis Police Department Millington Police Department




Crimes Against College Students as Reported by Local Agencies Tennessee College of Applied Technology at Knoxville - 2014

GROUP A OFFENSES	Total # of Incidents	Total # of Clearances
Arson	0	0
Assault	1	0
Aggravated Assault	0	0
Simple Assault	0	0
Intimidation	1	0
Stalking	0	0
Bribery	0	0
Burglary	0	0
Counterfeiting/Forgery	0	0
Destruction/Damage/Vandalism	0	0
Drug/Narcotic Offenses	0	0
Drug/Narcotic Violations	0	0
Drug/Narcotic Equipment Violations	0	0
Embezzlement	0	0
Extortion/Blackmail	0	0
Fraud Offenses	1	0
Fraud - False Pretenses	0	0
Fraud - Credit Card/ATM	1	0
Fraud - Impersonation	0	0
Fraud - Welfare	0	0
Fraud - Wire	0	0
Gambling Offenses	0	0
Gambling - Betting/Wagering	0	0
Gambling - Operating/Promoting	0	0
Gambling - Equipment Violations	0	0
Gambling - Sports Tampering	0	0
Homicide Offenses	0	0
Murder	0	0
Negligent Manslaughter	0	0
Motor Vehicle Theft	0	0
Pornography/Obscene Material	0	0
Robbery	0	0
Stolen Property Offenses	0	0
Weapon Law Violations	0	0
Kidnapping/Abduction	0	0

GROUP A OFFENSES	Total # of	Total # of
	Incidents	Clearances
Larceny/Theft Offenses	3	1
Theft - Pocket-picking	0	0
Theft - Purse Snatching	0	0
Theft - Shoplifting	0	0
Theft From Building	0	0
Theft From Coin Machine	0	0
Theft From Motor Vehicle	2	0
Theft of Motor Vehicle Parts	0	0
Theft - All Other Larceny	1	1
Prostitution Offenses	0	0
Prostitution	0	0
Prostitution Assisting/Promoting	0	0
Purchasing Prostitution	0	0
Sex Offenses, Forcible	0	0
Forcible Rape	0	0
Forcible Sodomy	0	0
Sexual Assault W/Object	0	0
Forcible Fondling	0	0
Sex Offenses, Non Forcible	0	0
Incest	0	0
Statutory Rape	0	0
Human Trafficking Offenses	0	0
Commercial Sex Acts	0	0
Involuntary Servitude	0	0

Reporting Agency: Knoxville Police Department



Crimes Against College Students as Reported by Local Agencies Tennessee College of Applied Technology at Memphis - 2014

GROUP A OFFENSES	Total # of Incidents	Total # of Clearances
Arson	0	0
Assault	12	4
Aggravated Assault	3	2
Simple Assault	7	2
Intimidation	2	0
Stalking	0	0
Bribery	0	0
Burglary	1	0
Counterfeiting/Forgery	0	0
Destruction/Damage/Vandalism	1	0
Drug/Narcotic Offenses	0	0
Drug/Narcotic Violations	0	0
Drug/Narcotic Equipment Violations	0	0
Embezzlement	0	0
Extortion/Blackmail	0	0
Fraud Offenses	0	0
Fraud - False Pretenses	0	0
Fraud - Credit Card/ATM	0	0
Fraud - Impersonation	0	0
Fraud - Welfare	0	0
Fraud - Wire	0	0
Gambling Offenses	0	0
Gambling - Betting/Wagering	0	0
Gambling - Operating/Promoting	0	0
Gambling - Equipment Violations	0	0
Gambling - Sports Tampering	0	0
Homicide Offenses	0	0
Murder	0	0
Negligent Manslaughter	0	0
Motor Vehicle Theft	1	0
Pornography/Obscene Material	0	0
Robbery	1	0
Stolen Property Offenses	0	0
Weapon Law Violations	0	0
Kidnapping/Abduction	0	0

GROUP A OFFENSES	Total # of	Total # of
	Incidents	Clearances
Larceny/Theft Offenses	9	0
Theft - Pocket-picking	0	0
Theft - Purse Snatching	0	0
Theft - Shoplifting	0	0
Theft From Building	0	0
Theft From Coin Machine	0	0
Theft From Motor Vehicle	6	0
Theft of Motor Vehicle Parts	2	0
Theft - All Other Larceny	1	0
Prostitution Offenses	0	0
Prostitution	0	0
Prostitution Assisting/Promoting	0	0
Purchasing Prostitution	0	0
Sex Offenses, Forcible	0	0
Forcible Rape	0	0
Forcible Sodomy	0	0
Sexual Assault W/Object	0	0
Forcible Fondling	0	0
Sex Offenses, Non Forcible	0	0
Incest	0	0
Statutory Rape	0	0
Human Trafficking Offenses	0	0
Commercial Sex Acts	0	0
Involuntary Servitude	0	0

Reporting Agency: Shelby County Sheriff's Office


Memphis Police Department



Crimes Against College Students as Reported by Local Agencies Tennessee College of Applied Technology at Morristown - 2014

GROUP A OFFENSES	Total # of Incidents	Total # of Clearances
Arson	0	0
Assault	0	0
Aggravated Assault	0	0
Simple Assault	0	0
Intimidation	0	0
Stalking	0	0
Bribery	0	0
Burglary	0	0
Counterfeiting/Forgery	0	0
Destruction/Damage/Vandalism	0	0
Drug/Narcotic Offenses	0	0
Drug/Narcotic Violations	0	0
Drug/Narcotic Equipment Violations	0	0
Embezzlement	0	0
Extortion/Blackmail	0	0
Fraud Offenses	0	0
Fraud - False Pretenses	0	0
Fraud - Credit Card/ATM	0	0
Fraud - Impersonation	0	0
Fraud - Welfare	0	0
Fraud - Wire	0	0
Gambling Offenses	0	0
Gambling - Betting/Wagering	0	0
Gambling - Operating/Promoting	0	0
Gambling - Equipment Violations	0	0
Gambling - Sports Tampering	0	0
Homicide Offenses	0	0
Murder	0	0
Negligent Manslaughter	0	0
Motor Vehicle Theft	0	0
Pornography/Obscene Material	0	0
Robbery	0	0
Stolen Property Offenses	0	0
Weapon Law Violations	0	0
Kidnapping/Abduction	0	0


GROUP A OFFENSES	Total # of	Total # of
	Incidents	Clearances
Larceny/Theft Offenses		2 1
Theft - Pocket-picking	(0 0
Theft - Purse Snatching	(0 0
Theft - Shoplifting	(0 0
Theft From Building	:	2 1
Theft From Coin Machine	(0 0
Theft From Motor Vehicle	(0 0
Theft of Motor Vehicle Parts	(0 0
Theft - All Other Larceny	(0 0
Prostitution Offenses		0 0
Prostitution	(0 0
Prostitution Assisting/Promoting	(0 0
Purchasing Prostitution	(0 0
Sex Offenses, Forcible		0 0
Forcible Rape	(0 0
Forcible Sodomy	(0 0
Sexual Assault W/Object	(0 0
Forcible Fondling	(0 0
Sex Offenses, Non Forcible		o c
Incest	(0 0
Statutory Rape	(0 0
Human Trafficking Offenses		0 0
Commercial Sex Acts	(0 0
Involuntary Servitude	(0 0



Crimes Against College Students as Reported by Local Agencies Tennessee Technological University - 2014

GROUP A OFFENSES	Total # of Incidents	Total # of Clearances
Arson	0	0
Assault	0	0
Aggravated Assault	0	0
Simple Assault	0	0
Intimidation	0	0
Stalking	0	0
Bribery	0	0
Burglary	0	0
Counterfeiting/Forgery	0	0
Destruction/Damage/Vandalism	0	0
Drug/Narcotic Offenses	0	0
Drug/Narcotic Violations	0	0
Drug/Narcotic Equipment Violations	0	0
Embezzlement	0	0
Extortion/Blackmail	0	0
Fraud Offenses	0	0
Fraud - False Pretenses	0	0
Fraud - Credit Card/ATM	0	0
Fraud - Impersonation	0	0
Fraud - Welfare	0	0
Fraud - Wire	0	0
Gambling Offenses	0	0
Gambling - Betting/Wagering	0	0
Gambling - Operating/Promoting	0	0
Gambling - Equipment Violations	0	0
Gambling - Sports Tampering	0	0
Homicide Offenses	0	0
Murder	0	0
Negligent Manslaughter	0	0
Motor Vehicle Theft	0	0
Pornography/Obscene Material	0	0
Robbery	0	0
Stolen Property Offenses	0	0
Weapon Law Violations	0	0
Kidnapping/Abduction	0	0

GROUP A OFFENSES	Total # of	Total # of
	Incidents	Clearances
Larceny/Theft Offenses	1	0
Theft - Pocket-picking	0	0
Theft - Purse Snatching	0	0
Theft - Shoplifting	0	0
Theft From Building	1	0
Theft From Coin Machine	0	0
Theft From Motor Vehicle	0	0
Theft of Motor Vehicle Parts	0	0
Theft - All Other Larceny	0	0
Prostitution Offenses	0	0
Prostitution	0	0
Prostitution Assisting/Promoting	0	0
Purchasing Prostitution	0	0
Sex Offenses, Forcible	0	0
Forcible Rape	0	0
Forcible Sodomy	0	0
Sexual Assault W/Object	0	0
Forcible Fondling	0	0
Sex Offenses, Non Forcible	0	0
Incest	0	0
Statutory Rape	0	0
Human Trafficking Offenses	0	0
Commercial Sex Acts	0	0
Involuntary Servitude	0	0



Crimes Against College Students as Reported by Local Agencies

Tusculum College - 2014

GROUP A OFFENSES	Total # of	Total # of
•	Incidents	Clearances
Arson	0	0
Assault	0	0
Aggravated Assault	0	0
Simple Assault	0	0
Intimidation	0	0
Stalking	0	0
Bribery	0	0
Burglary	0	0
Counterfeiting/Forgery	0	0
Destruction/Damage/Vandalism	0	0
Drug/Narcotic Offenses	0	0
Drug/Narcotic Violations	0	0
Drug/Narcotic Equipment Violations	0	0
Embezzlement	0	0
Extortion/Blackmail	0	0
Fraud Offenses	0	0
Fraud - False Pretenses	0	0
Fraud - Credit Card/ATM	0	0
Fraud - Impersonation	0	0
Fraud - Welfare	0	0
Fraud - Wire	0	0
Gambling Offenses	0	0
Gambling - Betting/Wagering	0	0
Gambling - Operating/Promoting	0	0
Gambling - Equipment Violations	0	0
Gambling - Sports Tampering	0	0
Homicide Offenses	0	0
Murder	0	0
Negligent Manslaughter	0	0
Motor Vehicle Theft	0	0
Pornography/Obscene Material	0	0
Robbery	0	0
Stolen Property Offenses	0	0
Weapon Law Violations	0	0
Kidnapping/Abduction	0	0

GROUP A OFFENSES	Total # of	Total # of
	Incidents	Clearances
Larceny/Theft Offenses	1	0
Theft - Pocket-picking	0	0
Theft - Purse Snatching	0	0
Theft - Shoplifting	0	0
Theft From Building	1	0
Theft From Coin Machine	0	0
Theft From Motor Vehicle	0	0
Theft of Motor Vehicle Parts	0	0
Theft - All Other Larceny	0	0
Prostitution Offenses	0	0
Prostitution	0	0
Prostitution Assisting/Promoting	0	0
Purchasing Prostitution	0	0
Sex Offenses, Forcible	0	0
Forcible Rape	0	0
Forcible Sodomy	0	0
Sexual Assault W/Object	0	0
Forcible Fondling	0	0
Sex Offenses, Non Forcible	0	0
Incest	0	0
Statutory Rape	0	0
Human Trafficking Offenses	0	0
Commercial Sex Acts	0	0
Involuntary Servitude	0	0



Crimes Against College Students as Reported by Local Agencies

Tusculum College - 2014

GROUP A OFFENSES	Total # of	Total # of
-	Incidents	Clearances
Arson	0	0
Assault	1	1
Aggravated Assault	0	0
Simple Assault	0	0
Intimidation	1	1
Stalking	0	0
Bribery	0	0
Burglary	0	0
Counterfeiting/Forgery	0	0
Destruction/Damage/Vandalism	2	1
Drug/Narcotic Offenses	0	0
Drug/Narcotic Violations	0	0
Drug/Narcotic Equipment Violations	0	0
Embezzlement	0	0
Extortion/Blackmail	0	0
Fraud Offenses	0	0
Fraud - False Pretenses	0	0
Fraud - Credit Card/ATM	0	0
Fraud - Impersonation	0	0
Fraud - Welfare	0	0
Fraud - Wire	0	0
Gambling Offenses	0	0
Gambling - Betting/Wagering	0	0
Gambling - Operating/Promoting	0	0
Gambling - Equipment Violations	0	0
Gambling - Sports Tampering	0	0
Homicide Offenses	0	0
Murder	0	0
Negligent Manslaughter	0	0
Motor Vehicle Theft	0	0
Pornography/Obscene Material	0	0
Robbery	0	0
Stolen Property Offenses	0	0
Weapon Law Violations	0	0
Kidnapping/Abduction	0	0

GROUP A OFFENSES	Total # of	Total # of
	Incidents	Clearances
Larceny/Theft Offenses	1	O
Theft - Pocket-picking	0	0
Theft - Purse Snatching	0	0
Theft - Shoplifting	0	0
Theft From Building	0	0
Theft From Coin Machine	0	0
Theft From Motor Vehicle	0	0
Theft of Motor Vehicle Parts	0	0
Theft - All Other Larceny	1	0
Prostitution Offenses	0	O
Prostitution	0	0
Prostitution Assisting/Promoting	0	0
Purchasing Prostitution	0	0
Sex Offenses, Forcible	0	0
Forcible Rape	0	0
Forcible Sodomy	0	0
Sexual Assault W/Object	0	0
Forcible Fondling	0	0
Sex Offenses, Non Forcible	0	0
Incest	0	0
Statutory Rape	0	0
Human Trafficking Offenses	0	0
Commercial Sex Acts	0	0
Involuntary Servitude	0	0

Reporting Agency: Greeneville Police Department



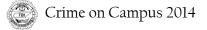
Crimes Against College Students as Reported by Local Agencies University of Memphis - 2014

GROUP A OFFENSES	Total # of Incidents	Total # of Clearances
Arson	0	Clearances 0
Assault	91	30
Aggravated Assault	11	5
Simple Assault	56	19
Intimidation	20	6
Stalking	4	0
Bribery	0	Ő
Burglary	51	2
Counterfeiting/Forgery	3	0
Destruction/Damage/Vandalism	42	4
Drug/Narcotic Offenses	3	3
Drug/Narcotic Violations	2	2
Drug/Narcotic Equipment Violations	1	1
Embezzlement	0	0
Extortion/Blackmail	0	0
Fraud Offenses	27	1
Fraud - False Pretenses	2	0
Fraud - Credit Card/ATM	20	1
Fraud - Impersonation	5	0
Fraud - Welfare	0	0
Fraud - Wire	0	0
Gambling Offenses	0	0
Gambling - Betting/Wagering	0	0
Gambling - Operating/Promoting	0	0
Gambling - Equipment Violations	0	0
Gambling - Sports Tampering	0	0
Homicide Offenses	0	0
Murder	0	0
Negligent Manslaughter	0	0
Motor Vehicle Theft	12	0
Pornography/Obscene Material	0	0
Robbery	29	8
Stolen Property Offenses	0	0
Weapon Law Violations	1	1
Kidnapping/Abduction	1	0

GROUP A OFFENSES	Total # of	Total # of
	Incidents	Clearances
Larceny/Theft Offenses	139	9
Theft - Pocket-picking	1	0
Theft - Purse Snatching	1	0
Theft - Shoplifting	1	0
Theft From Building	22	1
Theft From Coin Machine	0	0
Theft From Motor Vehicle	72	5
Theft of Motor Vehicle Parts	25	0
Theft - All Other Larceny	17	3
Prostitution Offenses	0	0
Prostitution	0	0
Prostitution Assisting/Promoting	0	0
Purchasing Prostitution	0	0
Sex Offenses, Forcible	4	1
Forcible Rape	3	1
Forcible Sodomy	1	0
Sexual Assault W/Object	0	0
Forcible Fondling	0	0
Sex Offenses, Non Forcible	0	0
Incest	0	0
Statutory Rape	0	0
Human Trafficking Offenses	0	0
Commercial Sex Acts	0	0
Involuntary Servitude	0	0

Reporting Agency: Shelby County Sheriff's Office

Memphis Police Department Millington Police Department



Crimes Against College Students as Reported by Local Agencies University of Tennessee at Chattanooga - 2014

GROUP A OFFENSES	Total # of Incidents	Total # of Clearances
Arson	0	0
Assault	2	1
Aggravated Assault	0	0
Simple Assault	2	1
Intimidation	0	0
Stalking	0	0
Bribery	0	0
Burglary	2	0
Counterfeiting/Forgery	0	0
Destruction/Damage/Vandalism	1	0
Drug/Narcotic Offenses	0	0
Drug/Narcotic Violations	0	0
Drug/Narcotic Equipment Violations	0	0
Embezzlement	0	0
Extortion/Blackmail	0	0
Fraud Offenses	1	0
Fraud - False Pretenses	0	0
Fraud - Credit Card/ATM	1	0
Fraud - Impersonation	0	0
Fraud - Welfare	0	0
Fraud - Wire	0	0
Gambling Offenses	0	0
Gambling - Betting/Wagering	0	0
Gambling - Operating/Promoting	0	0
Gambling - Equipment Violations	0	0
Gambling - Sports Tampering	0	0
Homicide Offenses	0	0
Murder	0	0
Negligent Manslaughter	0	0
Motor Vehicle Theft	0	0
Pornography/Obscene Material	0	0
Robbery	0	0
Stolen Property Offenses	0	0
Weapon Law Violations	0	0
Kidnapping/Abduction	0	0

GROUP A OFFENSES	Total # of Incidents	Total # of Clearances
Larceny/Theft Offenses	incidents	
•	4	-
Theft - Pocket-picking		
Theft - Purse Snatching	0	
Theft - Shoplifting	0	-
Theft From Building	0	
Theft From Coin Machine	C	-
Theft From Motor Vehicle	2	-
Theft of Motor Vehicle Parts	C	0
Theft - All Other Larceny	C	0
Prostitution Offenses	0	0 0
Prostitution	C	0 0
Prostitution Assisting/Promoting	0	0
Purchasing Prostitution	C	0 0
Sex Offenses, Forcible	1	1
Forcible Rape	1	1
Forcible Sodomy	C	0 0
Sexual Assault W/Object	C	0 0
Forcible Fondling	C	0 0
Sex Offenses, Non Forcible	0	o l
Incest	C	0 0
Statutory Rape	C	0 0
Human Trafficking Offenses	0	o l
Commercial Sex Acts	C	0 0
Involuntary Servitude	0	0 0

Reporting Agency: Chattanooga Police Department

Red Bank Police Department



Crimes Against College Students as Reported by Local Agencies University of Tennessee at Knoxville - 2014

GROUP A OFFENSES	Total # of Incidents	Total # of Clearances
Arson	0	Clearances 0
Assault	32	17
Aggravated Assault	11	7
Simple Assault	16	8
Intimidation	5	2
Stalking	0	0
Bribery	0	0
Burglary	40	8
Counterfeiting/Forgery	0	0
Destruction/Damage/Vandalism	53	8
Drug/Narcotic Offenses	2	2
Drug/Narcotic Violations	2	2
Drug/Narcotic Equipment Violations	0	0
Embezzlement	0	0
Extortion/Blackmail	0	0
Fraud Offenses	4	1
Fraud - False Pretenses	0	0
Fraud - Credit Card/ATM	4	1
Fraud - Impersonation	0	0
Fraud - Welfare	0	0
Fraud - Wire	0	0
Gambling Offenses	0	0
Gambling - Betting/Wagering	0	0
Gambling - Operating/Promoting	0	0
Gambling - Equipment Violations	0	0
Gambling - Sports Tampering	0	0
Homicide Offenses	0	0
Murder	0	0
Negligent Manslaughter	0	0
Motor Vehicle Theft	12	3
Pornography/Obscene Material	0	0
Robbery	5	0
Stolen Property Offenses	0	0
Weapon Law Violations	1	1
Kidnapping/Abduction	0	0

GROUP A OFFENSES	Total # of	Total # of
	Incidents	Clearances
Larceny/Theft Offenses	127	13
Theft - Pocket-picking	0	0
Theft - Purse Snatching	1	1
Theft - Shoplifting	0	0
Theft From Building	19	1
Theft From Coin Machine	0	0
Theft From Motor Vehicle	62	4
Theft of Motor Vehicle Parts	10	0
Theft - All Other Larceny	35	7
Prostitution Offenses	0	0
Prostitution	0	0
Prostitution Assisting/Promoting	0	0
Purchasing Prostitution	0	0
Sex Offenses, Forcible	9	6
Forcible Rape	9	6
Forcible Sodomy	0	0
Sexual Assault W/Object	0	0
Forcible Fondling	0	0
Sex Offenses, Non Forcible	0	0
Incest	0	0
Statutory Rape	0	0
Human Trafficking Offenses	0	0
Commercial Sex Acts	0	0
Involuntary Servitude	0	0

Reporting Agency: Knoxville Police Department



Crimes Against College Students as Reported by Local Agencies University of Tennessee Health Sciences Center - 2014

GROUP A OFFENSES	Total # of Incidents	Total # of Clearances
Arson	0	0
Assault	2	0
Aggravated Assault	0	0
Simple Assault	2	0
Intimidation	0	0
Stalking	0	0
Bribery	0	0
Burglary	12	0
Counterfeiting/Forgery	0	0
Destruction/Damage/Vandalism	5	0
Drug/Narcotic Offenses	0	0
Drug/Narcotic Violations	0	0
Drug/Narcotic Equipment Violations	0	0
Embezzlement	0	0
Extortion/Blackmail	0	0
Fraud Offenses	1	0
Fraud - False Pretenses	0	0
Fraud - Credit Card/ATM	0	0
Fraud - Impersonation	1	0
Fraud - Welfare	0	0
Fraud - Wire	0	0
Gambling Offenses	0	0
Gambling - Betting/Wagering	0	0
Gambling - Operating/Promoting	0	0
Gambling - Equipment Violations	0	0
Gambling - Sports Tampering	0	0
Homicide Offenses	0	0
Murder	0	0
Negligent Manslaughter	0	0
Motor Vehicle Theft	2	0
Pornography/Obscene Material	0	0
Robbery	1	0
Stolen Property Offenses	0	0
Weapon Law Violations	0	0
Kidnapping/Abduction	0	0

GROUP A OFFENSES	Total # of	Total # of
	Incidents	Clearances
Larceny/Theft Offenses	19	0
Theft - Pocket-picking	0	0
Theft - Purse Snatching	0	0
Theft - Shoplifting	0	0
Theft From Building	3	0
Theft From Coin Machine	0	0
Theft From Motor Vehicle	13	0
Theft of Motor Vehicle Parts	2	0
Theft - All Other Larceny	1	0
Prostitution Offenses	0	0
Prostitution	0	0
Prostitution Assisting/Promoting	0	0
Purchasing Prostitution	0	0
Sex Offenses, Forcible	0	0
Forcible Rape	0	0
Forcible Sodomy	0	0
Sexual Assault W/Object	0	0
Forcible Fondling	0	0
Sex Offenses, Non Forcible	0	0
Incest	0	0
Statutory Rape	0	0
Human Trafficking Offenses	0	0
Commercial Sex Acts	0	0
Involuntary Servitude	0	0

Reporting Agency: Shelby County Sheriff's Office

Memphis Police Department




Crimes Against College Students as Reported by Local Agencies Victory University - 2014

GROUP A OFFENSES	Total # of Incidents	Total # of Clearances
Arson	0	0
Assault	1	1
Aggravated Assault	1	1
Simple Assault	0	0
Intimidation	0	0
Stalking	0	0
Bribery	0	o
Burglary	0	0
Counterfeiting/Forgery	0	0
Destruction/Damage/Vandalism	0	0
Drug/Narcotic Offenses	0	0
Drug/Narcotic Violations	0	0
Drug/Narcotic Equipment Violations	0	0
Embezzlement	0	0
Extortion/Blackmail	0	0
Fraud Offenses	0	0
Fraud - False Pretenses	0	0
Fraud - Credit Card/ATM	0	0
Fraud - Impersonation	0	0
Fraud - Welfare	0	0
Fraud - Wire	0	0
Gambling Offenses	0	0
Gambling - Betting/Wagering	0	0
Gambling - Operating/Promoting	0	0
Gambling - Equipment Violations	0	0
Gambling - Sports Tampering	0	0
Homicide Offenses	0	0
Murder	0	0
Negligent Manslaughter	0	0
Motor Vehicle Theft	0	0
Pornography/Obscene Material	0	0
Robbery	0	0
Stolen Property Offenses	0	0
Weapon Law Violations	0	0
Kidnapping/Abduction	0	0

GROUP A OFFENSES	Total # of	Total # of
	Incidents	Clearances
Larceny/Theft Offenses	1	0
Theft - Pocket-picking	0	0
Theft - Purse Snatching	0	0
Theft - Shoplifting	0	0
Theft From Building	0	0
Theft From Coin Machine	0	0
Theft From Motor Vehicle	1	0
Theft of Motor Vehicle Parts	0	0
Theft - All Other Larceny	0	0
Prostitution Offenses	0	0
Prostitution	0	0
Prostitution Assisting/Promoting	0	0
Purchasing Prostitution	0	0
Sex Offenses, Forcible	0	0
Forcible Rape	0	0
Forcible Sodomy	0	0
Sexual Assault W/Object	0	0
Forcible Fondling	0	0
Sex Offenses, Non Forcible	0	0
Incest	0	0
Statutory Rape	0	0
Human Trafficking Offenses	0	0
Commercial Sex Acts	0	0
Involuntary Servitude	0	0

Reporting Agency: Memphis Police Department



Crimes Against College Students as Reported by Local Agencies Volunteer State Community College - 2014

GROUP A OFFENSES	Total # of Incidents	Total # of Clearances
Arson	0	0
Assault	1	0
Aggravated Assault	0	0
Simple Assault	0	0
Intimidation	1	0
Stalking	0	0
Bribery	0	0
Burglary	0	0
Counterfeiting/Forgery	0	0
Destruction/Damage/Vandalism	0	0
Drug/Narcotic Offenses	0	0
Drug/Narcotic Violations	0	0
Drug/Narcotic Equipment Violations	0	0
Embezzlement	0	0
Extortion/Blackmail	0	0
Fraud Offenses	0	0
Fraud - False Pretenses	0	0
Fraud - Credit Card/ATM	0	0
Fraud - Impersonation	0	0
Fraud - Welfare	0	0
Fraud - Wire	0	0
Gambling Offenses	0	0
Gambling - Betting/Wagering	0	0
Gambling - Operating/Promoting	0	0
Gambling - Equipment Violations	0	0
Gambling - Sports Tampering	0	0
Homicide Offenses	0	0
Murder	0	0
Negligent Manslaughter	0	0
Motor Vehicle Theft	0	0
Pornography/Obscene Material	0	0
Robbery	0	0
Stolen Property Offenses	0	0
Weapon Law Violations	0	0
Kidnapping/Abduction	0	0

GROUP A OFFENSES	Total # of	Total # of
	Incidents	Clearances
Larceny/Theft Offenses	1	1
Theft - Pocket-picking	0	0
Theft - Purse Snatching	0	0
Theft - Shoplifting	0	0
Theft From Building	0	0
Theft From Coin Machine	0	0
Theft From Motor Vehicle	0	0
Theft of Motor Vehicle Parts	0	0
Theft - All Other Larceny	1	1
Prostitution Offenses	0	0
Prostitution	0	0
Prostitution Assisting/Promoting	0	0
Purchasing Prostitution	0	0
Sex Offenses, Forcible	0	0
Forcible Rape	0	0
Forcible Sodomy	0	0
Sexual Assault W/Object	0	0
Forcible Fondling	0	0
Sex Offenses, Non Forcible	0	0
Incest	0	0
Statutory Rape	0	0
Human Trafficking Offenses	0	0
Commercial Sex Acts	0	0
Involuntary Servitude	0	0

Reporting Agency: Sumner County Sheriff's Office



Crimes Against College Students as Reported by Local Agencies Walters State Community College - 2014

GROUP A OFFENSES	Total # of Incidents	Total # of Clearances
Arson	0	0
Assault	0	0
Aggravated Assault	0	0
Simple Assault	0	0
Intimidation	0	0
Stalking	0	0
Bribery	0	0
Burglary	0	0
Counterfeiting/Forgery	0	0
Destruction/Damage/Vandalism	0	0
Drug/Narcotic Offenses	0	0
Drug/Narcotic Violations	0	0
Drug/Narcotic Equipment Violations	0	0
Embezzlement	0	0
Extortion/Blackmail	0	0
Fraud Offenses	1	1
Fraud - False Pretenses	0	0
Fraud - Credit Card/ATM	1	1
Fraud - Impersonation	0	0
Fraud - Welfare	0	0
Fraud - Wire	0	0
Gambling Offenses	0	0
Gambling - Betting/Wagering	0	0
Gambling - Operating/Promoting	0	0
Gambling - Equipment Violations	0	0
Gambling - Sports Tampering	0	0
Homicide Offenses	0	0
Murder	0	0
Negligent Manslaughter	0	0
Motor Vehicle Theft	0	0
Pornography/Obscene Material	0	0
Robbery	0	0
Stolen Property Offenses	0	0
Weapon Law Violations	0	0
Kidnapping/Abduction	0	0

GROUP A OFFENSES	Total # of	Total # of
	Incidents	Clearances
Larceny/Theft Offenses	3	1
Theft - Pocket-picking	0	0
Theft - Purse Snatching	0	0
Theft - Shoplifting	0	0
Theft From Building	3	1
Theft From Coin Machine	0	0
Theft From Motor Vehicle	0	0
Theft of Motor Vehicle Parts	0	0
Theft - All Other Larceny	0	0
Prostitution Offenses	0	0
Prostitution	0	0
Prostitution Assisting/Promoting	0	0
Purchasing Prostitution	0	0
Sex Offenses, Forcible	0	0
Forcible Rape	0	0
Forcible Sodomy	0	0
Sexual Assault W/Object	0	0
Forcible Fondling	0	0
Sex Offenses, Non Forcible	0	0
Incest	0	0
Statutory Rape	0	0
Human Trafficking Offenses	0	0
Commercial Sex Acts	0	0
Involuntary Servitude	0	0



Crimes Against College Students as Reported by Local Agencies Walters State Community College - 2014

GROUP A OFFENSES	Total # of Incidents	Total # of Clearances
Arson	0	0
Assault	2	0
Aggravated Assault	0	0
Simple Assault	1	0
Intimidation	1	0
Stalking	0	0
Bribery	0	0
Burglary	1	0
Counterfeiting/Forgery	0	0
Destruction/Damage/Vandalism	1	1
Drug/Narcotic Offenses	0	0
Drug/Narcotic Violations	0	0
Drug/Narcotic Equipment Violations	0	0
Embezzlement	0	0
Extortion/Blackmail	0	0
Fraud Offenses	0	0
Fraud - False Pretenses	0	0
Fraud - Credit Card/ATM	0	0
Fraud - Impersonation	0	0
Fraud - Welfare	0	0
Fraud - Wire	0	0
Gambling Offenses	0	0
Gambling - Betting/Wagering	0	0
Gambling - Operating/Promoting	0	0
Gambling - Equipment Violations	0	0
Gambling - Sports Tampering	0	0
Homicide Offenses	0	0
Murder	0	0
Negligent Manslaughter	0	0
Motor Vehicle Theft	0	0
Pornography/Obscene Material	0	0
Robbery	0	0
Stolen Property Offenses	0	0
Weapon Law Violations	0	0
Kidnapping/Abduction	0	0

GROUP A OFFENSES	Total # of	Total # of
	Incidents	Clearances
Larceny/Theft Offenses	0	0
Theft - Pocket-picking	0	0
Theft - Purse Snatching	0	0
Theft - Shoplifting	0	0
Theft From Building	0	0
Theft From Coin Machine	0	0
Theft From Motor Vehicle	0	0
Theft of Motor Vehicle Parts	0	0
Theft - All Other Larceny	0	0
Prostitution Offenses	0	0
Prostitution	0	0
Prostitution Assisting/Promoting	0	0
Purchasing Prostitution	0	0
Sex Offenses, Forcible	0	0
Forcible Rape	0	0
Forcible Sodomy	0	0
Sexual Assault W/Object	0	0
Forcible Fondling	0	0
Sex Offenses, Non Forcible	0	0
Incest	0	0
Statutory Rape	0	0
Human Trafficking Offenses	0	0
Commercial Sex Acts	0	0
Involuntary Servitude	0	0

Reporting Agency: Greeneville Police Department



INDEPENDENT Reporting Colleges

2014 CRIME ON CAMPUS

All Saints Bible College 2014

All Sallits Dible V		On				
Offense	Year	Campus Property	*Residential Facilities	Non Campus Property	Public Property	Optional Total
Murder / Non- Negligent						
Manslaughter	2014	0	0	0	0	0
Negligent Manslaughter	2014	0	0	0	0	0
Sex Offenses, Forcible	2014	0	0	0	0	0
Sex Offenses, Non-Forcible	2014	0	0	0	0	0
Robbery	2014	0	0	0	0	0
Aggravated Assault	2014	0	0	0	0	0
Burglary	2014	0	0	0	0	0
Motor Vehicle Theft	2014	0	0	0	0	0
Arson	2014	0	0	0	0	0
Liquor Law Arrests	2014	0	0	0	0	0
Liquor Law Violations Referred For Disciplinary						
Action Drug Law Arrests	2014	0	0	0	0	0
Drug Law Violations Referred For Disciplinary	2014	0	0	0	0	0
Action Illegal Weapons Possession	2014	0	0	0	0	0
Arrests Illegal Weapons Possession Violations Referred For	2014	0	0	0	0	0
Disciplinary Action	2014		0	0	0	0
* Crime in The	Kesiden	tial Facilitie	s Column Are I	ncluded In The C	on-Campus C	ategory.



Argosy - Nashville 2014

Offense	Year	On Campus Property	*Residential Facilities	Non Campus Property	Public Property	Optional Total
Murder / Non- Negligent Manslaughter	2014	0	0	0	0	0
Negligent Manslaughter	2014	0	0	0	0	0
Sex Offenses, Forcible	2014	0	0	0	0	0
Sex Offenses, Non-Forcible	2014	0	0	0	0	0
Robbery	2014	0	0	0	0	0
Aggravated Assault	2014	0	0	0	0	0
Burglary	2014	0	0	0	0	0
Motor Vehicle Theft	2014	0	0	0	0	0
Arson	2014	0	0	0	0	0
Liquor Law Arrests	2014	0	0	0	0	0
Liquor Law Violations Referred For Disciplinary Action	2014	0	0	0	0	0
Drug Law Arrests	2014	0	0	0	0	0
Drug Law Violations Referred For Disciplinary Action	2014	0	0	0	0	0
Illegal Weapons Possession Arrests	2014	0	0	0	0	0
Illegal Weapons Possession Violations Referred For Disciplinary						
Action	2014 Bosidon	0 tial Eacilitia	0 S Column Aro I	0 ncluded In The C	0 Da-Campus C	0



Offense	Year	On Campus Property	*Residential Facilities	Non Campus Property	Public Property	Optional Total
Murder / Non- Negligent Manslaughter	2014	0	0	0	0	0
Negligent Manslaughter	2014	0	0	0	0	0
Sex Offenses, Forcible	2014	0	0	0	0	0
Sex Offenses, Non-Forcible	2014	0	0	0	0	0
Robbery	2014	1	1	0	0	1
Aggravated Assault	2014	0	0	0	0	0
Burglary	2014	0	0	0	0	0
Motor Vehicle Theft	2014	0	0	0	0	0
Arson	2014	0	0	0	0	0
Liquor Law Arrests	2014	0	0	0	0	0
Liquor Law Violations Referred For Disciplinary Action	2014	15	15	0	0	15
Drug Law Arrests	2014	0	0	0	0	0
Drug Law Violations Referred For Disciplinary Action	2014	18	18	0	0	18
Illegal Weapons Possession Arrests	2014	0	0	0	0	0
Illegal Weapons Possession Violations Referred For Disciplinary Action	2014	0	0	0	0	0
		tial Facilitie	s Column Are I	ncluded In The C)n-Campus C	ategory.

Art Institute of Tennessee - Nashville 2014



Belhaven University 2014

Offense	Year	On Campus Property	*Residential Facilities	Non Campus Property	Public Property	Optional Total
Murder / Non- Negligent Manslaughter	0044				0	2
Negligent	2014	0	0	0	0	0
Manslaughter	2014	0	0	0	0	0
Sex Offenses, Forcible	2014	0	0	0	0	0
Sex Offenses, Non-Forcible	2014	0	0	0	0	0
Robbery	2014	0	0	0	0	0
Aggravated Assault	2014	0	0	0	0	0
Burglary	2014	0	0	0	0	0
Motor Vehicle Theft	2014	0	0	0	0	0
Arson	2014	0	0	0	0	0
Liquor Law Arrests	2014	0	0	0	0	0
Liquor Law Violations Referred For Disciplinary						
Action Drug Law Arrests	2014	0	0	0	0	0
Drug Law Violations Referred For Disciplinary	2014	0	0	0	0	0
Action Illegal Weapons Possession	2014	0	0	0	0	0
Arrests Illegal Weapons Possession Violations Referred For Disciplinary	2014	0	0	0	0	0
Action	2014	0	0	0	0	0
* Crime in The	Residen	tial Facilitie	s Column Are I	ncluded In The C	on-Campus C	ategory.



Offense	Year	On Campus Property	*Residential Facilities	Non Campus Property	Public Property	Optional Total
Murder / Non- Negligent Manslaughter	2014	0	0	0	0	0
Negligent Manslaughter	2014	0	0	0	0	0
Sex Offenses, Forcible	2014	0	0	0	0	0
Sex Offenses, Non-Forcible	2014	0	0	0	0	0
Robbery	2014	0	0	0	0	0
Aggravated Assault	2014	0	0	0	0	0
Burglary	2014	0	0	0	0	0
Motor Vehicle Theft	2014	0	0	0	0	0
Arson	2014	0	0	0	0	0
Liquor Law Arrests	2014	0	0	0	0	0
Liquor Law Violations Referred For Disciplinary Action	2014	0	0	0	0	0
Drug Law Arrests	2014	0	0	0	0	0
Drug Law Violations Referred For Disciplinary Action	2014	0	0	0	0	0
Illegal Weapons Possession Arrests	2014	0	0	0	0	0
Illegal Weapons Possession Violations Referred For Disciplinary Action	2014	0	0	0	0	0
				ncluded In The C		

Chattanooga College Medical, Dental and Technical Careers 2014



Offense	Year	On Campus Property	*Residential Facilities	Non Campus Property	Public Property	Optional Total
Murder / Non- Negligent Manslaughter	2014	0	0	0	0	0
Negligent Manslaughter	2014	0	0	0	0	0
Sex Offenses, Forcible	2014	0	0	0	0	0
Sex Offenses, Non-Forcible	2014	0	0	0	0	0
Robbery	2014	0	0	0	0	0
Aggravated Assault	2014	0	0	0	0	0
Burglary	2014	0	0	0	0	0
Motor Vehicle Theft	2014	0	0	0	0	0
Arson	2014	0	0	0	0	0
Liquor Law Arrests	2014	0	0	0	0	0
Liquor Law Violations Referred For Disciplinary Action	2014	0	0	0	0	0
Drug Law Arrests	2014	0	0	0	0	0
Drug Law Violations Referred For Disciplinary Action	2014	0	0	0	0	0
Illegal Weapons Possession Arrests	2014	0	0	0	0	0
Illegal Weapons Possession Violations Referred For Disciplinary Action	2014	0	0	0	0	0
				ncluded In The C		ategory.

Embry-Riddle Aeronautical University - Memphis 2014



Offense	Year	On Campus Property	*Residential Facilities	Non Campus Property	Public Property	Optional Total
Murder / Non- Negligent Manslaughter	2014	0	0	0	0	0
Negligent Manslaughter	2014	0	0	0	0	0
Sex Offenses, Forcible	2014	0	0	0	0	0
Sex Offenses, Non-Forcible	2014	0	0	0	0	0
Robbery	2014	0	0	0	0	0
Aggravated Assault	2014	0	0	0	0	0
Burglary	2014	0	0	0	0	0
Motor Vehicle Theft	2014	0	0	0	0	0
Arson	2014	0	0	0	0	0
Liquor Law Arrests	2014	0	0	0	0	0
Liquor Law Violations Referred For Disciplinary Action	2014	0	0	0	0	0
Drug Law Arrests	2014	0	0	0	0	0
Drug Law Violations Referred For Disciplinary Action	2014	0	0	0	0	0
Illegal Weapons Possession Arrests	2014	0	0	0	0	0
Illegal Weapons Possession Violations Referred For Disciplinary Action	2014	0	0	0	0	0
* Crime In The	Residen	tial Facilities	s Column Are l	ncluded In The C	on-Campus C	ategory.

Fountainhead College of Technology 2014



Franklin Academy 2014

Offense	Year	+ On Campus Property	*Residential Facilities	Non Campus Property	Public Property	Optional Total
Murder / Non- Negligent Manslaughter	2014	0	0	0	0	0
Negligent Manslaughter	2014	0	0	0	0	0
Sex Offenses, Forcible	2014	0	0	0	0	0
Sex Offenses, Non-Forcible	2014	0	0	0	0	0
Robbery	2014	0	0	0	0	0
Aggravated Assault	2014	0	0	0	0	0
Burglary	2014	0	0	0	0	0
Motor Vehicle Theft	2014	0	0	0	0	0
Arson	2014	0	0	0	0	0
Liquor Law Arrests	2014	0	0	0	0	0
Liquor Law Violations Referred For Disciplinary Action	2014	0	0	0	0	0
Drug Law Arrests	2014	0	0	0	0	0
Drug Law Violations Referred For Disciplinary Action	2014	0	0	0	0	0
Illegal Weapons Possession Arrests	2014	0	0	0	0	0
Illegal Weapons Possession Violations Referred For Disciplinary						
Action	2014 Residen	0 tial Eacilitie	0 s Column Are I	0 ncluded In The C	0 Dn-Campus C	0



ITT-Chattanooga 2014

Offense	Year	On Campus Property	*Residential Facilities	Non Campus Property	Public Property	Optional Total
Murder / Non- Negligent Manslaughter	2014	0	0	0	0	0
Negligent Manslaughter	2014	0	0	0	0	0
Sex Offenses, Forcible	2014	0	0	0	0	0
Sex Offenses, Non-Forcible	2014	0	0	0	0	0
Robbery	2014	0	0	0	0	0
Aggravated Assault	2014	0	0	0	65	65
Burglary	2014	0	0	0	0	0
Motor Vehicle Theft	2014	0	0	0	11	11
Arson	2014	0	0	0	0	0
Liquor Law Arrests	2014	0	0	0	0	0
Liquor Law Violations Referred For Disciplinary Action	2014	0	0	0	0	0
Drug Law Arrests	2014	0	0	0	6	6
Drug Law Violations Referred For Disciplinary Action	2014	0	0	0	0	0
Illegal Weapons Possession Arrests	2014	0	0	0	2	2
Illegal Weapons Possession Violations Referred For Disciplinary						
Action	2014 Posidon	0 tial Eacilitio	0 s Column Are I	0 ncluded In The C	0 Dr-Campus C	0
Crime in The	residen		s column Are I		n-campus C	alegory.



ITT- Cordova 2014

Offense	Year	On Campus Property	*Residential Facilities	Non Campus Property	Public Property	Optional Total
Murder / Non- Negligent Manslaughter	2014	0	0	0	0	0
Negligent Manslaughter	2014	0	0	0	0	0
Sex Offenses, Forcible	2014	0	0	0	0	0
Sex Offenses, Non-Forcible	2014	0	0	0	0	0
Robbery	2014	0	0	0	0	0
Aggravated Assault	2014	0	0	0	0	0
Burglary	2014	0	0	0	0	0
Motor Vehicle Theft	2014	0	0	0	0	0
Arson	2014	0	0	0	0	0
Liquor Law Arrests	2014	0	0	0	0	0
Liquor Law Violations Referred For Disciplinary Action	2014	0	0	0	0	0
Drug Law Arrests	2014	0	0	0	0	0
Drug Law Violations Referred For Disciplinary Action	2014	0	0	0	0	0
Illegal Weapons Possession Arrests	2014	0	0	0	0	0
Illegal Weapons Possession Violations Referred For Disciplinary		-	-			-
Action	2014 Residen	0 tial Equilitie	0 Column Aro I	0 ncluded In The C	0	0



ITT - Johnson City 2014

Offense	Year	On Campus Property	*Residential Facilities	Non Campus Property	Public Property	Optional Total
Murder / Non- Negligent Manslaughter	2014	0	0	0	0	0
Negligent Manslaughter	2014	0	0	0	0	0
Sex Offenses, Forcible	2014	0	0	0	0	0
Sex Offenses, Non-Forcible	2014	0	0	0	0	0
Robbery	2014	0	0	0	0	0
Aggravated Assault	2014	0	0	0	0	0
Burglary	2014	0	0	0	0	0
Motor Vehicle Theft	2014	0	0	0	0	0
Arson	2014	0	0	0	0	0
Liquor Law Arrests	2014	0	0	0	0	0
Liquor Law Violations Referred For Disciplinary Action	2014	0	0	0	0	0
Drug Law Arrests	2014	0	0	0	0	0
Drug Law Violations Referred For Disciplinary Action	2014	0	0	0	0	0
Illegal Weapons Possession Arrests	2014	0	0	0	0	0
Illegal Weapons Possession Violations Referred For Disciplinary	2017				0	
Action	2014	0	0	0	0	0
[•] Crime in The	Residen	tial Facilitie	s Column Are I	ncluded In The C	on-Campus C	ategory.



ITT- Knoxville 2014

Offense	Year	On Campus Property	*Residential Facilities	Non Campus Property	Public Property	Optional Total
Murder / Non- Negligent Manslaughter	2014	0	0	0	0	0
Negligent Manslaughter	2014	0	0	0	0	0
Sex Offenses, Forcible	2014	0	0	0	0	0
Sex Offenses, Non-Forcible	2014	0	0	0	0	0
Robbery	2014	0	0	0	0	0
Aggravated Assault	2014	0	0	0	0	0
Burglary	2014	0	0	0	0	0
Motor Vehicle Theft	2014	0	0	0	1	1
Arson	2014	0	0	0	0	0
Liquor Law Arrests	2014	0	0	0	0	0
Liquor Law Violations Referred For Disciplinary Action	2014	0	0	0	0	0
Drug Law Arrests	2014	0	0	0	1	1
Drug Law Violations Referred For Disciplinary Action	2014	0	0	0	0	0
Illegal Weapons Possession Arrests	2014	0	0	0	0	0
Illegal Weapons Possession Violations Referred For Disciplinary						
Action * Crime In The	2014 Bosidon	0 tial Eacilitia	0 Column Aro I	0 naludad In The C	0	0



ITT - Nashville 2014

Offense	Year	On Campus Property	*Residential Facilities	Non Campus Property	Public Property	Optional Total
Murder / Non- Negligent Manslaughter	2014	0	0	0	0	0
Negligent Manslaughter	2014	0	0	0	0	0
Sex Offenses, Forcible	2014	0	0	0	0	0
Sex Offenses, Non-Forcible	2014	0	0	0	0	0
Robbery	2014	0	0	0	0	0
Aggravated Assault	2014	0	0	0	0	0
Burglary	2014	0	0	0	0	0
Motor Vehicle Theft	2014	0	0	0	0	0
Arson	2014	0	0	0	0	0
Liquor Law Arrests	2014	0	0	0	0	0
Liquor Law Violations Referred For Disciplinary Action	2014	0	0	0	0	0
Drug Law Arrests	2014	0	0	0	0	0
Drug Law Violations Referred For Disciplinary Action	2014	0	0	0	0	0
Illegal Weapons Possession Arrests	2014	0	0	0	0	0
Illegal Weapons Possession Violations Referred For Disciplinary						
Action	2014 Residen	0 tial Facilitie	0 s Column Are I	0 ncluded In The C	0)n-Campus C	0 ategory



Knoxville College - 2014

Offense	Year	On Campus Property	*Residential Facilities	Non Campus Property	Public Property	Optional Total
Murder / Non- Negligent Manslaughter	2014		0	0	0	0
Negligent	2014	0	0	0	0	0
Manslaughter	2014	0	0	0	0	0
Sex Offenses, Forcible	2014	0	0	0	0	0
Sex Offenses, Non-Forcible	2014	0	0	0	0	0
Robbery	2014	0	0	0	0	0
Aggravated Assault	2014	0	0	0	0	0
Burglary	2014	0	0	0	0	0
Motor Vehicle Theft	2014	0	0	0	0	0
Arson	2014	0	0	0	0	0
Liquor Law Arrests	2014	0	0	0	0	0
Liquor Law Violations Referred For Disciplinary	204.4	0	0	0	0	
Action Drug Law Arrests	2014	0	0	0	0	0
	2014	0	0	0	0	0
Drug Law Violations Referred For Disciplinary						
Action Illegal Weapons	2014	0	0	0	0	0
Possession Arrests	2014	0	0	0	0	0
Illegal Weapons Possession Violations Referred For	2014	0	0	0	0	0
Disciplinary Action	2014	0	0	0	0	0
* Crime In The	Residen	tial Facilitie	s Column Are I	ncluded In The C)n-Campus C	ategory.



Offense	Year	On Campus Property	*Residential Facilities	Non Campus Property	Public Property	Optional Total
Murder / Non- Negligent Manslaughter	2014	0	0	0	0	0
Negligent Manslaughter	2014	0	0	0	0	0
Sex Offenses, Forcible	2014	0	0	0	0	0
Sex Offenses, Non-Forcible	2014	0	0	0	0	0
Robbery	2014	0	0	0	0	0
Aggravated Assault	2014	0	0	0	0	0
Burglary	2014	0	0	0	0	0
Motor Vehicle Theft	2014	0	0	0	0	0
Arson	2014	0	0	0	0	0
Liquor Law Arrests	2014	0	0	0	0	0
Liquor Law Violations Referred For Disciplinary Action	2014	0	0	0	0	0
Drug Law Arrests	2014	0	0	0	0	0
Drug Law Violations Referred For Disciplinary Action	2014	0	0	0	0	0
Illegal Weapons Possession Arrests	2014	0	0	0	0	0
Illegal Weapons Possession Violations Referred For Disciplinary Action	2014	0	0	0	0	0
* Crime In The	Residen	tial Facilitie	s Column Are I	ncluded In The C	On-Campus C	ategory.

L'École Culinaire - Memphis 2014



Incom Conege (
Offense	Year	On Campus Property	*Residential Facilities	Non Campus Property	Public Property	Optional Total		
Murder / Non-								
Negligent								
Manslaughter	2014	0	0	0	0	0		
Negligent								
Manslaughter	2014	0	0	0	0	0		
Sex Offenses,								
Forcible	2014	0	0	0	0	0		
Sex Offenses,								
Non-Forcible	2014	0	0	0	0	0		
	2014	0	0	0	0	0		
Robbery	2014	4	4	0	0	4		
Aggravated		4						
Assault	2014	-	4	0	0	4		
Burglary								
Burgiary	2014	0	0	0	0	0		
Motor Vehicle								
Theft	2014	0	0	0	0	0		
	2014			0	0	Ŭ		
Arson	2014	0	0	0	0	0		
Liquor Law								
Arrests								
	2014	0	0	0	0	0		
Liquor Law Violations								
Referred For								
Disciplinary								
Action	2014	36	36	0	0	36		
Drug Low Arrocto								
Drug Law Arrests	2014	2	2	0	0	2		
Drug Law	2014	۷	۷	0	U	۷		
Violations								
Referred For								
Disciplinary Action	2014	20	20	0	0	20		
Action Illegal Weapons	2014	28	28	0	0	28		
Possession								
Arrests	2014	3	3	0	0	3		
Illegal Weapons		-	_	-	-	_		
Possession								
Violations Referred For								
Disciplinary								
Action	2014	0	0	0	0	0		
* Crime In The	Residen	tial Facilitie	s Column Are I	ncluded In The C	Dn-Campus C	ategory.		
* Crime In The Residential Facilities Column Are Included In The On-Campus Category.								

Lincoln College of Technology - 2014



MedVance Institute - Cookeville 2014

Offense	Year	On Campus Property	*Residential Facilities	Non Campus Property	Public Property	Optional Total
Murder / Non- Negligent Manslaughter	2014	0	0	0	0	0
Negligent Manslaughter	2014	0	0	0	0	0
Sex Offenses, Forcible	2014	0	0	0	0	0
Sex Offenses, Non-Forcible	2014	0	0	0	0	0
Robbery	2014	0	0	0	0	0
Aggravated Assault	2014	0	0	0	0	0
Burglary	2014	0	0	0	0	0
Motor Vehicle Theft	2014	1	0	0	0	1
Arson	2014	0	0	0	0	0
Liquor Law Arrests	2014	0	0	0	0	0
Liquor Law Violations Referred For Disciplinary Action	2014	0	0	0	0	0
Drug Law Arrests	2014	0	0	0	0	0
Drug Law Violations Referred For Disciplinary Action	2014	0	0	0	0	0
Illegal Weapons Possession Arrests	2014	0	0	0	0	0
Illegal Weapons Possession Violations Referred For Disciplinary	2017					
Action	2014 Regiden	0 tial Equilities		0 naludad In The C	0	0
" Crime in The	Residen		s Column Are I	ncluded In The C	on-Campus C	ategory.



Offense	Year	On Campus Property	*Residential Facilities	Non Campus Property	Public Property	Optional Total
Murder / Non- Negligent Manslaughter	2014	0	0	0	0	0
Negligent Manslaughter	2014	0	0	0	0	0
Sex Offenses, Forcible	2014	0	0	0	0	0
Sex Offenses, Non-Forcible	2014	0	0	0	0	0
Robbery	2014	0	0	0	0	0
Aggravated Assault	2014	0	0	0	0	0
Burglary	2014	0	0	0	0	0
Motor Vehicle Theft	2014	0	0	0	0	0
Arson	2014	0	0	0	0	0
Liquor Law Arrests	2014	0	0	0	0	0
Liquor Law Violations Referred For Disciplinary Action	2014	0	0	0	0	0
Drug Law Arrests	2014	0	0	0	0	0
Drug Law Violations Referred For Disciplinary Action	2014	0	0	0	0	0
Illegal Weapons Possession Arrests	2014	0	0	0	0	0
Illegal Weapons Possession Violations Referred For Disciplinary Action	2014	0	0	0	0	0
* Crime In The	Residen	tial Facilitie	s Column Are I	ncluded In The C	n-Campus C	ategory.

Memphis Theological Seminary 2014



On the Community 2014							
Offense	Year	Campus Property	*Residential Facilities	Non Campus Property	Public Property	Optional Total	
Murder / Non- Negligent							
Manslaughter	2014	0	0	0	0	0	
Negligent Manslaughter	2014	0	0	0	0	0	
Sex Offenses, Forcible	2014	0	0	0	0	0	
Sex Offenses, Non-Forcible	2014	0	0	0	0	0	
Robbery	2014	0	0	0	0	0	
Aggravated Assault	2014	0	0	0	0	0	
Burglary	2014	0	0	0	0	0	
Motor Vehicle Theft	2014	0	0	0	0	0	
Arson	2014	0	0	0	0	0	
Liquor Law Arrests	2014	0	0	0	0	0	
Liquor Law Violations Referred For Disciplinary Action	2014	0	0	0	0	0	
Drug Law Arrests	2014	0	0	0	0	0	
Drug Law Violations Referred For Disciplinary Action	2014	0	0	0	0	0	
Illegal Weapons Possession Arrests	2014	0	0	0	0	0	
Illegal Weapons Possession Violations Referred For Disciplinary	2017	0		0			
Action	2014	0	0	0	0	0	
* Crime In The	Residen	tial Facilitie	s Column Are I	ncluded In The C	On-Campus C	ategory.	

Mid-American Baptist Theological Seminary 2014



Offense	Year	On Campus Property	*Residential Facilities	Non Campus Property	Public Property	Optional Total
Murder / Non- Negligent Manslaughter	2014	0	0	0	0	0
Negligent Manslaughter	2014	0	0	0	0	0
Sex Offenses, Forcible	2014	0	0	0	0	0
Sex Offenses, Non-Forcible	2014	0	0	0	0	0
Robbery	2014	0	0	0	0	0
Aggravated Assault	2014	0	0	0	0	0
Burglary	2014	0	0	0	0	0
Motor Vehicle Theft	2014	0	0	0	0	0
Arson	2014	0	0	0	0	0
Liquor Law Arrests	2014	0	0	0	0	0
Liquor Law Violations Referred For Disciplinary Action	2014	0	0	0	0	0
Drug Law Arrests	2014	0	0	0	0	0
Drug Law Violations Referred For Disciplinary Action	2014	0	0	0	0	0
Illegal Weapons Possession Arrests	2014	0	0	0	0	0
Illegal Weapons Possession Violations Referred For Disciplinary	2014	0	0	0	0	0
Action * Crime In The	2014 Residen	0 tial Facilitie		ncluded In The C	0)n-Campus C	

Middle Tennessee School of Anesthesia 2014



Offense	Year	On Campus Property	*Residential Facilities	Non Campus Property	Public Property	Optional Total
Murder / Non- Negligent Manslaughter	2014	0	0	0	0	0
Negligent Manslaughter	2014	0	0	0	0	0
Sex Offenses, Forcible	2014	0	0	0	0	0
Sex Offenses, Non-Forcible	2014	0	0	0	0	0
Robbery	2014	0	0	0	0	0
Aggravated Assault	2014	0	0	0	0	0
Burglary	2014	0	0	0	0	0
Motor Vehicle Theft	2014	0	0	0	0	0
Arson	2014	0	0	0	0	0
Liquor Law Arrests	2014	0	0	0	0	0
Liquor Law Violations Referred For Disciplinary Action	2014	0	0	0	0	0
Drug Law Arrests	2014	0	0	0	0	0
Drug Law Violations Referred For Disciplinary Action	2014	0	0	0	0	0
Illegal Weapons Possession Arrests	2014	0	0	0	0	0
Illegal Weapons Possession Violations Referred For Disciplinary Action	2014	0	0	0	0	0
				ncluded In The C		-

Miller-Motte Technical College - Chattanooga 2014



Offense	Year	On Campus Property	*Residential Facilities	Non Campus Property	Public Property	Optional Total
Murder / Non- Negligent Manslaughter	2014	0	0	0	0	0
Negligent Manslaughter	2014	0	0	0	0	0
Sex Offenses, Forcible	2014	0	0	0	0	0
Sex Offenses, Non-Forcible	2014	0	0	0	0	0
Robbery	2014	0	0	0	0	0
Aggravated Assault	2014	0	0	0	0	0
Burglary	2014	0	0	0	0	0
Motor Vehicle Theft	2014	0	0	0	0	0
Arson	2014	0	0	0	0	0
Liquor Law Arrests	2014	0	0	0	0	0
Liquor Law Violations Referred For Disciplinary Action	2014	0	0	0	0	0
Drug Law Arrests	2014	0	0	0	0	0
Drug Law Violations Referred For Disciplinary Action	2014	0	0	0	0	0
Illegal Weapons Possession Arrests	2014	0	0	0	0	0
Illegal Weapons Possession Violations Referred For Disciplinary Action	2014	0	0	0	0	0
				ncluded In The C	-	-

Miller-Motte Technical College-Clarksville 2014



Offense	Year	On Campus Property	*Residential Facilities	Non Campus Property	Public Property	Optional Total
Murder / Non- Negligent Manslaughter	2014	0	0	0	0	0
Negligent Manslaughter	2014	0	0	0	0	0
Sex Offenses, Forcible	2014	0	0	0	0	0
Sex Offenses, Non-Forcible	2014	0	0	0	0	0
Robbery	2014	0	0	0	0	0
Aggravated Assault	2014	0	0	0	0	0
Burglary	2014	0	0	0	0	0
Motor Vehicle Theft	2014	0	0	0	0	0
Arson	2014	0	0	0	0	0
Liquor Law Arrests	2014	0	0	0	0	0
Liquor Law Violations Referred For Disciplinary Action	2014	0	0	0	0	0
Drug Law Arrests	2014	0	0	0	0	0
Drug Law Violations Referred For Disciplinary Action	2014	0	0	0	0	0
Illegal Weapons Possession Arrests	2014	0	0	0	0	0
Illegal Weapons Possession Violations Referred For Disciplinary Action	2014	0	0	0	0	0
	Residen	tial Facilitie	s Column Are I	ncluded In The C	On-Campus C	ategory.

Nashville College of Medical Careers 2014



Offense	Year	On Campus Property	*Residential Facilities	Non Campus Property	Public Property	Optional Total
Murder / Non- Negligent Manslaughter	2014	0	0	0	0	0
Negligent Manslaughter	2014	0	0	0	0	0
Sex Offenses, Forcible	2014	0	0	0	0	0
Sex Offenses, Non-Forcible	2014	0	0	0	0	0
Robbery	2014	0	0	0	0	0
Aggravated Assault	2014	0	0	0	0	0
Burglary	2014	0	0	0	0	0
Motor Vehicle Theft	2014	0	0	0	0	0
Arson	2014	0	0	0	0	0
Liquor Law Arrests	2014	0	0	0	0	0
Liquor Law Violations Referred For Disciplinary Action	2014	0	0	0	0	0
Drug Law Arrests	2014	0	0	0	0	0
Drug Law Violations Referred For Disciplinary Action	2014	0	0	0	0	0
Illegal Weapons Possession Arrests	2014	0	0	0	0	0
Illegal Weapons Possession Violations Referred For Disciplinary Action	2014	0	0	0	0	0
				ncluded In The C		

National College of Business & Technology - Bartlett 2014



Offense	Year	On Campus Property	*Residential Facilities	Non Campus Property	Public Property	Optional Total
Murder / Non- Negligent Manslaughter	2014	0	0	0	0	0
Negligent Manslaughter	2014	0	0	0	0	0
Sex Offenses, Forcible	2014	0	0	0	0	0
Sex Offenses, Non-Forcible	2014	0	0	0	0	0
Robbery	2014	0	0	0	0	0
Aggravated Assault	2014	0	0	0	0	0
Burglary	2014	0	0	0	0	0
Motor Vehicle Theft	2014	0	0	0	0	0
Arson	2014	0	0	0	0	0
Liquor Law Arrests	2014	0	0	0	0	0
Liquor Law Violations Referred For Disciplinary Action	2014	0	0	0	0	0
Drug Law Arrests	2014	0	0	0	0	0
Drug Law Violations Referred For Disciplinary Action	2014	0	0	0	0	0
Illegal Weapons Possession Arrests	2014	0	0	0	0	0
Illegal Weapons Possession Violations Referred For Disciplinary Action	2014	0	0	0	0	0
				ncluded In The C		

National College of Business & Technology - Bristol 2014



Offense	Year	On Campus Property	*Residential Facilities	Non Campus Property	Public Property	Optional Total
Murder / Non- Negligent Manslaughter	2014	0	0	0	0	0
Negligent Manslaughter	2014	0	0	0	0	0
Sex Offenses, Forcible	2014	0	0	0	0	0
Sex Offenses, Non-Forcible	2014	0	0	0	0	0
Robbery	2014	0	0	0	0	0
Aggravated Assault	2014	0	0	0	0	0
Burglary	2014	0	0	0	0	0
Motor Vehicle Theft	2014	0	0	0	0	0
Arson	2014	0	0	0	0	0
Liquor Law Arrests	2014	0	0	0	0	0
Liquor Law Violations Referred For Disciplinary Action	2014	0	0	0	0	0
Drug Law Arrests	2014	0	0	0	0	0
Drug Law Violations Referred For Disciplinary Action	2014	0	0	0	0	0
Illegal Weapons Possession Arrests	2014	0	0	0	0	0
Illegal Weapons Possession Violations Referred For Disciplinary Action	2014	0	0	0	0	0
				ncluded In The C		

National College of Business & Technology - Knoxville 2014



Offense	Year	On Campus Property	*Residential Facilities	Non Campus Property	Public Property	Optional Total
Murder / Non- Negligent Manslaughter	2014	0	0	0	0	0
Negligent Manslaughter	2014	0	0	0	0	0
Sex Offenses, Forcible	2014	0	0	0	0	0
Sex Offenses, Non-Forcible	2014	0	0	0	0	0
Robbery	2014	0	0	0	0	0
Aggravated Assault	2014	0	0	0	0	0
Burglary	2014	0	0	0	0	0
Motor Vehicle Theft	2014	0	0	0	0	0
Arson	2014	0	0	0	0	0
Liquor Law Arrests	2014	0	0	0	0	0
Liquor Law Violations Referred For Disciplinary Action	2014	0	0	0	0	0
Drug Law Arrests	2014	0	0	0	0	0
Drug Law Violations Referred For Disciplinary Action	2014	0	0	0	0	0
Illegal Weapons Possession Arrests	2014	0	0	0	0	0
Illegal Weapons Possession Violations Referred For Disciplinary Action	2014	0	0	0	0	0
				ncluded In The C		

National College of Business & Technology - Madison 2014



Offense	Year	On Campus Property	*Residential Facilities	Non Campus Property	Public Property	Optional Total
Murder / Non- Negligent Manslaughter	2014	0	0	0	0	0
Negligent Manslaughter	2014	0	0	0	0	0
Sex Offenses, Forcible	2014	0	0	0	0	0
Sex Offenses, Non-Forcible	2014	0	0	0	0	0
Robbery	2014	0	0	0	0	0
Aggravated Assault	2014	0	0	0	0	0
Burglary	2014	0	0	0	0	0
Motor Vehicle Theft	2014	0	0	0	0	0
Arson	2014	0	0	0	0	0
Liquor Law Arrests	2014	0	0	0	0	0
Liquor Law Violations Referred For Disciplinary Action	2014	0	0	0	0	0
Drug Law Arrests	2014	0	0	0	0	0
Drug Law Violations Referred For Disciplinary Action	2014	0	0	0	0	0
Illegal Weapons Possession Arrests	2014	0	0	0	0	0
Illegal Weapons Possession Violations Referred For Disciplinary Action	2014	0	0	0	0	0
				ncluded In The C		

National College of Business & Technology - Nashville 2014



On *Residential Non Campus Public Optional Campus Offense Year Facilities Property Property Total Property Murder / Non-Negligent Manslaughter Negligent Manslaughter Sex Offenses, Forcible Sex Offenses, **Non-Forcible** Robbery Aggravated Assault Burglary **Motor Vehicle** Theft Arson Liquor Law Arrests Liquor Law Violations **Referred For** Disciplinary Action **Drug Law Arrests** Drug Law Violations **Referred For** Disciplinary Action **Illegal Weapons** Possession Arrests **Illegal Weapons** Possession Violations **Referred For** Disciplinary Action * Crime In The Residential Facilities Column Are Included In The On-Campus Category.

National College of Business and Technology - Memphis 2014



North Central Institute 2014

Offense	Year	On Campus Property	*Residential Facilities	Non Campus Property	Public Property	Optional Total		
Murder / Non-								
Negligent								
Manslaughter	2014	0	0	0	0	0		
Negligent								
Manslaughter	2014	0	0	0	0	0		
Sex Offenses,								
Forcible	2014	0	0	0	0	0		
Sex Offenses,								
Non-Forcible	2014	0	0	0	0	0		
-	2014	0	0	0	0	0		
Robbery	2014	0	0	0	0	0		
Aggravated								
Assault	2014	0	0	0	0	0		
Burglary								
Burgiary	2014	0	0	0	0	0		
Motor Vehicle								
Theft	2014	0	0	0	0	0		
	2011							
Arson	2014	0	0	0	0	0		
Liquor Law								
Arrests	0044	<u> </u>		0	0	2		
Liquor Law	2014	0	0	0	0	0		
Violations								
Referred For								
Disciplinary		_			-			
Action	2014	0	0	0	0	0		
Drug Law Arrests								
Drug Law Allesis	2014	0	0	0	0	0		
Drug Law			, v	<u> </u>	~			
Violations								
Referred For								
Disciplinary Action	2014	0	0	0	0	0		
Illegal Weapons	2017		Ŭ	~ ~ ~	v			
Possession								
Arrests	2014	0	0	0	0	0		
Illegal Weapons								
Possession Violations								
Referred For								
Disciplinary								
Action	2014	0	0	0	0	0		
* Crime In The	Residen	tial Facilitie	s Column Are I	ncluded In The C	on-Campus C	ategory.		



Nossi College of Art 2014

Offense	Year	On Campus Property	*Residential Facilities	Non Campus Property	Public Property	Optional Total
Murder / Non- Negligent Manslaughter	2014	0	0	0	0	0
Negligent Manslaughter	2014	0	0	0	0	0
Sex Offenses, Forcible	2014	0	0	0	0	0
Sex Offenses, Non-Forcible	2014	0	0	0	0	0
Robbery	2014	0	0	0	0	0
Aggravated Assault	2014	0	0	0	0	0
Burglary	2014	0	0	0	0	0
Motor Vehicle Theft	2014	0	0	0	0	0
Arson	2014	0	0	0	0	0
Liquor Law Arrests	2014	0	0	0	0	0
Liquor Law Violations Referred For Disciplinary Action	2014	0	0	0	0	0
Drug Law Arrests	2014	0	0	0	0	0
Drug Law Violations Referred For Disciplinary Action	2014	0	0	0	0	0
Illegal Weapons Possession Arrests	2014	0	0	0	0	0
Illegal Weapons Possession Violations Referred For Disciplinary		~		~	~	
Action	2014 Regiden	0 tial Equilitia	0 Column Aro I	0 noludod In The C	0	0
[^] Crime in The	Residen	tial Facilitie	s Column Are I	ncluded In The C	on-Campus C	ategory.



O'More College of Design 2014

Offense	Year	On Campus Property	*Residential Facilities	Non Campus Property	Public Property	Optional Total
Murder / Non- Negligent Manslaughter	2014	0	0	0	0	0
Negligent Manslaughter	2014	0	0	0	0	0
Sex Offenses, Forcible	2014	0	0	0	0	0
Sex Offenses, Non-Forcible	2014	0	0	0	0	0
Robbery	2014	0	0	0	0	0
Aggravated Assault	2014	0	0	0	0	0
Burglary	2014	0	0	0	0	0
Motor Vehicle Theft	2014	0	0	0	0	0
Arson	2014	0	0	0	0	0
Liquor Law Arrests	2014	0	0	0	0	0
Liquor Law Violations Referred For Disciplinary Action	2014	0	0	0	0	0
Drug Law Arrests	2014	0	0	0	0	0
Drug Law Violations Referred For Disciplinary Action	2014	0	0	0	0	0
Illegal Weapons Possession Arrests	2014	0	0	0	0	0
Illegal Weapons Possession Violations Referred For Disciplinary						
Action	2014 Residen	0 tial Eacilitie	0 s Column Are I	0 ncluded In The C	0 Dn-Campus C	0
	Residen		s Column Are I		m-campus C	alegory.



Remington College-Memphis 2014

Constant Cone		On				
Offense	Year	Campus Property	*Residential Facilities	Non Campus Property	Public Property	Optional Total
Murder / Non- Negligent						
Manslaughter	2014	0	0	0	0	0
Negligent Manslaughter	2014	0	0	0	0	0
Sex Offenses, Forcible	2014	0	0	0	0	0
Sex Offenses, Non-Forcible	2014	0	0	0	0	0
Robbery	2014	0	0	0	0	0
Aggravated Assault	2014	0	0	0	0	0
Burglary	2014	0	0	0	0	0
Motor Vehicle Theft	2014	0	0	0	0	0
Arson	2014	0	0	0	0	0
Liquor Law Arrests	2014	0	0	0	0	0
Liquor Law Violations Referred For Disciplinary						
Action	2014	0	0	0	0	0
Drug Law Arrests	2014	0	0	0	0	0
Drug Law Violations Referred For Disciplinary						
Action	2014	0	0	0	0	0
Illegal Weapons Possession Arrests	2014	0	0	0	0	0
Illegal Weapons Possession Violations Referred For		~			~	
Disciplinary Action	2014	0	0	0	0	0
* Crime In The	Residen	tial Facilitie	s Column Are I	ncluded In The C	on-Campus C	ategory.



Offense	Year	On Campus Property	*Residential Facilities	Non Campus Property	Public Property	Optional Total
Murder / Non- Negligent Manslaughter	2014	0	0	0	0	0
Negligent Manslaughter	2014	0	0	0	0	0
Sex Offenses, Forcible	2014	0	0	0	0	0
Sex Offenses, Non-Forcible	2014	0	0	0	0	0
Robbery	2014	0	0	0	0	0
Aggravated Assault	2014	0	0	0	0	0
Burglary	2014	0	0	0	0	0
Motor Vehicle Theft	2014	0	0	0	0	0
Arson	2014	0	0	0	0	0
Liquor Law Arrests	2014	0	0	0	0	0
Liquor Law Violations Referred For Disciplinary Action	2014	0	0	0	0	0
Drug Law Arrests	2014	0	0	0	0	0
Drug Law Violations Referred For Disciplinary Action	2014	0	0	0	0	0
Illegal Weapons Possession Arrests	2014	0	0	0	0	0
Illegal Weapons Possession Violations Referred For Disciplinary Action	2014	0	0	0	0	0
				ncluded In The C		

Remington College - Nashville Campus 2014



Richmont Graduate University 2014

Offense	Year	On Campus	*Residential	Non Campus	Public	Optional
onense	rear	Property	Facilities	Property	Property	Total
Murder / Non-						
Negligent Manslaughter	2014	0	0	0	0	0
Negligent Manslaughter	2014	0	0	0	0	0
	2014	0	0	0	0	0
Sex Offenses, Forcible	2014	0	0	0	0	0
Sex Offenses, Non-Forcible	2014	0	0	0	0	0
Robbery	2014	0	0	0	0	0
Aggravated Assault	2014	0	0	0	0	0
Burglary	2014	4	0	0	0	4
Motor Vehicle Theft	2014	0	0	0	0	0
Arson	2014	0	0	0	0	0
Liquor Law Arrests	2014	0	0	0	0	0
Liquor Law Violations Referred For Disciplinary	0044	0	0	0	0	
Action Drug Law Arrests	2014	0	0	0	0	0
Drug Law Arrests	2014	0	0	0	0	0
Drug Law Violations Referred For Disciplinary						
Action	2014	0	0	0	0	0
Illegal Weapons Possession Arrests	004.4	~			~	
Arrests Illegal Weapons	2014	0	0	0	0	0
Possession Violations Referred For						
Disciplinary Action	2014	0	0	0	0	0
* Crime In The	Residen	tial Facilitie	s Column Are I	ncluded In The C	On-Campus C	ategory.



South College 2014

Offense	Year	On Campus Property	*Residential Facilities	Non Campus Property	Public Property	Optional Total
Murder / Non- Negligent Manslaughter	2014	0	0	0	0	0
Negligent Manslaughter	2014	0	0	0	0	0
Sex Offenses, Forcible	2014	0	0	0	0	0
Sex Offenses, Non-Forcible	2014	0	0	0	0	0
Robbery	2014	0	0	0	0	0
Aggravated Assault	2014	0	0	0	0	0
Burglary	2014	0	0	0	0	0
Motor Vehicle Theft	2014	0	0	0	0	0
Arson	2014	0	0	0	0	0
Liquor Law Arrests	2014	0	0	0	0	0
Liquor Law Violations Referred For Disciplinary Action	2014	0	0	0	0	0
Drug Law Arrests	2014	0	0	0	0	0
Drug Law Violations Referred For Disciplinary Action	2014	0	0	0	0	0
Illegal Weapons Possession Arrests	2014	0	0	0	0	0
Illegal Weapons Possession Violations Referred For Disciplinary						
Action	2014	0	0	0 ncluded In The C	0	0



Strayer University - Nashville 2014

Offense	Year	On Campus Property	*Residential Facilities	Non Campus Property	Public Property	Optional Total
Murder / Non- Negligent Manslaughter	2014	0	0	0	0	0
Negligent Manslaughter	2014	0	0	0	0	0
Sex Offenses, Forcible	2014	0	0	0	0	0
Sex Offenses, Non-Forcible	2014	0	0	0	0	0
Robbery	2014	0	0	0	0	0
Aggravated Assault	2014	0	0	0	0	0
Burglary	2014	0	0	0	0	0
Motor Vehicle Theft	2014	0	0	0	0	0
Arson	2014	0	0	0	0	0
Liquor Law Arrests	2014	0	0	0	0	0
Liquor Law Violations Referred For Disciplinary Action	2014	0	0	0	0	0
Drug Law Arrests	2014	0	0	0	0	0
Drug Law Violations Referred For Disciplinary Action	2014	0	0	0	0	0
Illegal Weapons Possession Arrests	2014	0	0	0	0	0
Illegal Weapons Possession Violations Referred For Disciplinary	2014	0	0	0	0	0
Action	2014 Residen	0 tial Eacilitio	0 S Column Aro I	0 neluded in The C	0 Dr. Campus C	0
Crime in The	Residen			ncluded In The C	n-campus C	alegory.



Offense	Year	On Campus Property	*Residential Facilities	Non Campus Property	Public Property	Optional Total
Murder / Non- Negligent Manslaughter	2014	0	0	0	0	0
Negligent Manslaughter	2014	0	0	0	0	0
Sex Offenses, Forcible	2014	0	0	0	0	0
Sex Offenses, Non-Forcible	2014	0	0	0	0	0
Robbery	2014	0	0	0	0	0
Aggravated Assault	2014	0	0	0	0	0
Burglary	2014	0	0	0	0	0
Motor Vehicle Theft	2014	0	0	0	0	0
Arson	2014	0	0	0	0	0
Liquor Law Arrests	2014	0	0	0	0	0
Liquor Law Violations Referred For Disciplinary Action	2014	0	0	0	0	0
Drug Law Arrests	2014	0	0	0	0	0
Drug Law Violations Referred For Disciplinary Action	2014	0	0	0	0	0
Illegal Weapons Possession Arrests	2014	0	0	0	0	0
Illegal Weapons Possession Violations Referred For Disciplinary	2014	0	0		0	0
Action * Crime In The	2014 Residen	0 tial Facilitie	0 s Column Are I	0 ncluded In The C	0)n-Campus C	0 ategory.

Strayer University - Knoxville Campus 2014



Offense	Year	On Campus Property	*Residential Facilities	Non Campus Property	Public Property	Optional Total
Murder / Non- Negligent Manslaughter	2014	0	0	0	0	0
Negligent Manslaughter	2014	0	0	0	0	0
Sex Offenses, Forcible	2014	0	0	0	0	0
Sex Offenses, Non-Forcible	2014	0	0	0	0	0
Robbery	2014	0	0	0	0	0
Aggravated Assault	2014	0	0	0	0	0
Burglary	2014	0	0	0	0	0
Motor Vehicle Theft	2014	0	0	0	0	0
Arson	2014	0	0	0	0	0
Liquor Law Arrests	2014	0	0	0	0	0
Liquor Law Violations Referred For Disciplinary Action	2014	0	0	0	0	0
Drug Law Arrests	2014	0	0	0	0	0
Drug Law Violations Referred For Disciplinary Action	2014	0	0	0	0	0
Illegal Weapons Possession Arrests	2014	0	0	0	0	0
Illegal Weapons Possession Violations Referred For Disciplinary Action	2014	0	0	0	0	0
				ncluded In The C	On-Campus C	ategory.

Strayer University - Shelby Campus 2014



Offense	Year	On Campus Property	*Residential Facilities	Non Campus Property	Public Property	Optional Total
Murder / Non- Negligent Manslaughter	2014	0	0	0	0	0
Negligent Manslaughter	2014	0	0	0	0	0
Sex Offenses, Forcible	2014	0	0	0	0	0
Sex Offenses, Non-Forcible	2014	0	0	0	0	0
Robbery	2014	0	0	0	0	0
Aggravated Assault	2014	0	0	0	0	0
Burglary	2014	0	0	0	0	0
Motor Vehicle Theft	2014	0	0	0	0	0
Arson	2014	0	0	0	0	0
Liquor Law Arrests	2014	0	0	0	0	0
Liquor Law Violations Referred For Disciplinary Action	2014	0	0	0	0	0
Drug Law Arrests	2014	0	0	0	0	0
Drug Law Violations Referred For Disciplinary Action	2014	0	0	0	0	0
Illegal Weapons Possession Arrests	2014	0	0	0	0	0
Illegal Weapons Possession Violations Referred For Disciplinary Action	2014	0	0	0	0	0
				ncluded In The C	Dn-Campus C	ategory.

Strayer University - Thousand Oaks Campus 2014



Offense	Year	On Campus Property	*Residential Facilities	Non Campus Property	Public Property	Optional Total
Murder / Non- Negligent Manslaughter	2014	0	0	0	0	0
Negligent Manslaughter	2014	0	0	0	0	0
Sex Offenses, Forcible	2014	0	0	0	0	0
Sex Offenses, Non-Forcible	2014	0	0	0	0	0
Robbery	2014	0	0	0	0	0
Aggravated Assault	2014	0	0	0	0	0
Burglary	2014	0	0	0	0	0
Motor Vehicle Theft	2014	0	0	0	0	0
Arson	2014	0	0	0	0	0
Liquor Law Arrests	2014	0	0	0	0	0
Liquor Law Violations Referred For Disciplinary Action	2014	0	0	0	0	0
Drug Law Arrests	2014	0	0	0	0	0
Drug Law Violations Referred For Disciplinary Action	2014	0	0	0	0	0
Illegal Weapons Possession Arrests	2014	0	0	0	0	0
Illegal Weapons Possession Violations Referred For Disciplinary Action	2014	0	0	0	0	0
* Crime In The	Residen	tial Facilitie	s Column Are I	ncluded In The C	On-Campus C	ategory.

University of Phoenix - Chattanooga 2014



Offense	Year	On Campus Property	*Residential Facilities	Non Campus Property	Public Property	Optional Total
Murder / Non- Negligent Manslaughter	2014	0	0	0	0	0
Negligent Manslaughter	2014	0	0	0	0	0
Sex Offenses, Forcible	2014	0	0	0	0	0
Sex Offenses, Non-Forcible	2014	0	0	0	0	0
Robbery	2014	0	0	0	0	0
Aggravated Assault	2014	0	0	0	0	0
Burglary	2014	0	0	0	0	0
Motor Vehicle Theft	2014	0	0	0	0	0
Arson	2014	0	0	0	0	0
Liquor Law Arrests	2014	0	0	0	0	0
Liquor Law Violations Referred For Disciplinary Action	2014	0	0	0	0	0
Drug Law Arrests	2014	0	0	0	0	0
Drug Law Violations Referred For Disciplinary Action	2014	0	0	0	0	0
Illegal Weapons Possession Arrests	2014	0	0	0	0	0
Illegal Weapons Possession Violations Referred For Disciplinary Action	2014	0	0	0	0	0
				ncluded In The C	On-Campus C	ategory.

University of Phoenix - Clarksville 2014



On *Residential **Non Campus** Public Optional Offense Year Campus . Total Facilities Property Property Property Murder / Non-Negligent Manslaughter Negligent Manslaughter Sex Offenses, Forcible Sex Offenses, **Non-Forcible** Robbery Aggravated Assault Burglary **Motor Vehicle** Theft Arson Liquor Law Arrests Liquor Law Violations **Referred For** Disciplinary Action **Drug Law Arrests** Drug Law Violations **Referred For** Disciplinary Action **Illegal Weapons** Possession Arrests **Illegal Weapons** Possession Violations **Referred For** Disciplinary Action * Crime In The Residential Facilities Column Are Included In The On-Campus Category.

University of Phoenix - Knoxville 2014



On *Residential Non Campus Public Optional Campus Offense Year . Total Facilities Property Property Property Murder / Non-Negligent Manslaughter Negligent Manslaughter Sex Offenses, Forcible Sex Offenses, **Non-Forcible** Robbery Aggravated Assault Burglary **Motor Vehicle** Theft Arson Liquor Law Arrests Liquor Law Violations **Referred For** Disciplinary Action **Drug Law Arrests** Drug Law Violations **Referred For** Disciplinary Action **Illegal Weapons** Possession Arrests **Illegal Weapons** Possession Violations **Referred For** Disciplinary Action * Crime In The Residential Facilities Column Are Included In The On-Campus Category.

University of Phoenix - Memphis 2014



Offense	Year	On Campus Property	*Residential Facilities	Non Campus Property	Public Property	Optional Total
Murder / Non- Negligent Manslaughter	2014	0	0	0	0	0
Negligent Manslaughter	2014	0	0	0	0	0
Sex Offenses, Forcible	2014	0	0	0	0	0
Sex Offenses, Non-Forcible	2014	0	0	0	0	0
Robbery	2014	0	0	0	0	0
Aggravated Assault	2014	0	0	0	0	0
Burglary	2014	0	0	0	0	0
Motor Vehicle Theft	2014	0	0	0	0	0
Arson	2014	0	0	0	0	0
Liquor Law Arrests	2014	0	0	0	0	0
Liquor Law Violations Referred For Disciplinary Action	2014	0	0	0	0	0
Drug Law Arrests	2014	0	0	0	0	0
Drug Law Violations Referred For Disciplinary Action	2014	0	0	0	0	0
Illegal Weapons Possession Arrests	2014	0	0	0	0	0
Illegal Weapons Possession Violations Referred For Disciplinary Action	2014	0	0	0 ncluded In The C	0	0

University of Phoenix - Murfreesboro 2014



On *Residential Non Campus Public Optional Campus Offense Year . Total Facilities Property Property Property Murder / Non-Negligent Manslaughter Negligent Manslaughter Sex Offenses, Forcible Sex Offenses, **Non-Forcible** Robbery Aggravated Assault Burglary **Motor Vehicle** Theft Arson Liquor Law Arrests Liquor Law Violations **Referred For** Disciplinary Action **Drug Law Arrests** Drug Law Violations **Referred For** Disciplinary Action **Illegal Weapons** Possession Arrests **Illegal Weapons** Possession Violations **Referred For** Disciplinary Action * Crime In The Residential Facilities Column Are Included In The On-Campus Category.

University of Phoenix - Nashville 2014



Vatterott Career College 2014

OffenseYearCampus PropertyProperty PropertyPublic PropertyOptional PropertyMurder / Non- Negligent Manslaughter201400000Negligent Manslaughter2014000000Negligent Manslaughter20140000000Sex Offenses, Forcible20140000000Sex Offenses, Forcible20140000000Robbery201400000000Aggravated Assaut201400000000Burglary Action2014000000000Liquor Law Violations Refered For Disciplinary Action201400000000Drug Law Arrests Possession Violations Refered For Disciplinary Action201400000000Ilegal Weapons Possession Violations Refered For Disciplinary Action201400000000000000000000000000000000000000<	alleroll Career		On			_	
Negligent Manslaughter Manslaughter 2014 0 0 0 0 0 Negligent Manslaughter 2014 0 0 0 0 0 0 Sex Offenses, Forcible 2014 0 0 0 0 0 0 Sex Offenses, Non-Forcible 2014 0 0 0 0 0 Robbery 2014 0 0 0 0 0 0 Aggravated Assault 2014 0 0 0 0 0 0 Burglary 2014 0 0 0 0 0 0 Motor Vehicle Theft 2014 0 0 0 0 0 0 Liquor Law Arrests 2014 0 <th>Offense</th> <th>Year</th> <th>Campus</th> <th>*Residential Facilities</th> <th>Non Campus Property</th> <th>Public Property</th> <th>Optional Total</th>	Offense	Year	Campus	*Residential Facilities	Non Campus Property	Public Property	Optional Total
Manslaughter Manslaughter Manslaughter 2014 0 0 0 0 0 0 Negligent Manslaughter Sex Offenses, Forcible 2014 0 0 0 0 0 0 Sex Offenses, Forcible 2014 0 0 0 0 0 0 Sex Offenses, Forcible 2014 0 0 0 0 0 0 Robbery 2014 0 0 0 0 0 0 Robbery 2014 0 0 0 0 0 0 0 Motor Vehicle Theft 2014 0 0 0 0 0 0 0 Liquor Law Arrests 2014 0 0 0 0 0 0 0 Drug Law Arrests Referred For Disciplinary Action 2014 0 0 0 0 0 0 0 Drug Law Arrests Possession Violations Referred For Disciplinary 2014 0 0 0 0<							
Manislaughter 2014 0 0 0 0 0 Sex Offenses, Forcible 2014 0 0 0 0 0 0 Sex Offenses, Non-Forcible 2014 0 0 0 0 0 0 Robbery 2014 0 0 0 0 0 0 Aggravated Assault 2014 0 0 0 0 0 0 Burglary 2014 0 0 0 0 0 0 Motor Vehicle Theft 2014 0 0 0 0 0 0 Arrests 2014 0 0 0 0 0 0 0 0 Liquor Law Violations Referred For Disciplinary Action 2014 0		2014	0	0	0	0	0
Sex Offenses, Forcible 2014 0 0 0 0 0 0 Sex Offenses, Non-Forcible 2014 0 0 0 0 0 0 Robbery 2014 0 0 0 0 0 0 Robbery 2014 0 0 0 0 0 0 Aggravated Assault 2014 0 0 0 0 0 0 Motor Vehicle Theft 2014 0 0 0 0 0 0 Liquor Law Violations Referred For Disciplinary Action 2014 0 0 0 0 0 0 Drug Law Arrests Posession Arrests 2014 0 0 0 0 0 0 Illegal Weapons Referred For Disciplinary Action 2014 0 </th <td></td> <td>2014</td> <td>0</td> <td>0</td> <td>0</td> <td>0</td> <td>0</td>		2014	0	0	0	0	0
Forcible201400000Sex Offenses, Non-Forcible2014000000Robbery2014000000Aggravated Assault2014000000Burglary Pose2014000000Motor Vehicle Theft2014000000Motor Vehicle Theft2014000000Arson Violations Referred For Disciplinary Action201400000Drug Law Violations Referred For Disciplinary Action201400000Drug Law Violations Referred For Disciplinary Action2014000000Illegal Weapons Referred For Disciplinary Action2014000000Illegal Weapons Referred For Disciplinary2014000000Illegal Weapons Referred For Disciplinary2014000000Illegal Weapons Referred For Disciplinary2014000000		2014	0	0	0	0	0
Non-Forcible201400000Robbery201400000Aggravated Assault201400000Burglary201400000Burglary201400000Motor Vehicle Theft201400000Motor Vehicle Theft201400000Arson2014000000Liquor Law Violations Referred For Disciplinary Action20140000Drug Law Arrests Violations Referred For Disciplinary Action201400000Ilegal Weapons Possession Violations Referred For Disciplinary Action201400000Ilegal Weapons Possession Violations Referred For Disciplinary Action201400000Ilegal Weapons Possession Violations Referred For Disciplinary2014000000Ilegal Weapons Referred For Disciplinary20140000000Ilegal Weapons Referred For Disciplinary20140000000Ilegal Weapons Referred For Disciplinary20140000000Ilegal Wea		2014	0	0	0	0	0
Aggravated Assault 2014 0 0 0 0 0 0 0 Burglary 2014 0 0 0 0 0 0 0 Burglary 2014 0 0 0 0 0 0 0 Motor Vehicle Theft 2014 0 0 0 0 0 0 0 Arson 2014 0 0 0 0 0 0 0 Liquor Law Violations Referred For Disciplinary Action 2014 0 0 0 0 0 0 0 0 Drug Law Violations Referred For Disciplinary Action 2014 0 0 0 0 0 0 0 Drug Law Violations Referred For Disciplinary 2014 0 0 0 0 0 0 0 0 Illegal Weapons Possession Violations Referred For Disciplinary 2014 0 0 0 0 0 0 0 0 <td></td> <td>2014</td> <td>0</td> <td>0</td> <td>0</td> <td>0</td> <td>0</td>		2014	0	0	0	0	0
Assault201400000Burglary2014000000Motor Vehicle Theft2014000000Arson2014000000Liquor Law Arrests201400000Liquor Law Arrests201400000Disciplinary Action201400000Drug Law Violations Referred For Disciplinary Action201400000Drug Law Violations Referred For Disciplinary Action201400000Drug Law Violations Referred For Disciplinary Action201400000Drug Law Violations Referred For Disciplinary Action201400000Illegal Weapons Possession Violations Referred For Disciplinary201400000Illegal Weapons Referred For Disciplinary2014000000Illegal Weapons Referred For Disciplinary2014000000Illegal Weapons Referred For Disciplinary2014000000Illegal Weapons Referred For Disciplinary2014000000Illegal	Robbery	2014	0	0	0	0	0
Motor Vehicle Theft2014000000Arson2014000000Liquor Law Arrests2014000000Liquor Law Violations Referred For Disciplinary Action201400000Drug Law Violations Referred For Disciplinary Action201400000Drug Law Violations Referred For Disciplinary Action201400000Drug Law Violations Referred For Disciplinary Action201400000Drug Law Violations Referred For Disciplinary Action201400000Illegal Weapons Possession Violations Referred For Disciplinary201400000Illegal Weapons Referred For Disciplinary2014000000Illegal Weapons Rossession Violations Referred For Disciplinary201400000Illegal Weapons Referred For Disciplinary2014000000		2014	0	0	0	0	0
Theft201400000Arson2014000000Liquor Law Arrests2014000000Liquor Law Violations Referred For Disciplinary Action201400000Drug Law Arrests Violations Referred For Disciplinary Action201400000Drug Law Arrests Possession Violations Referred For Disciplinary Action201400000Drug Law Violations Referred For Disciplinary Action2014000000Drug Law Violations Referred For Disciplinary Action2014000000Illegal Weapons Possession Violations Referred For Disciplinary2014000000Illegal Weapons Referred For Disciplinary20140000000Illegal Weapons Referred For Disciplinary20140000000Illegal Weapons Referred For Disciplinary20140000000Illegal Weapons Referred For Disciplinary20140000000Illegal Weapons Referred For Disciplinary20140000000Illegal Weapons <b< th=""><td>Burglary</td><td>2014</td><td>0</td><td>0</td><td>0</td><td>0</td><td>0</td></b<>	Burglary	2014	0	0	0	0	0
Liquor Law Arrests201400000Liquor Law Violations Referred For Disciplinary Action201400000Drug Law Arrests Violations Referred For Disciplinary Action2014000000Drug Law Arrests Possession Arrests20140000000Illegal Weapons Possession Violations Referred For Disciplinary2014000000Illegal Weapons Possession Violations Referred For Disciplinary2014000000Illegal Weapons Referred For Disciplinary20140000000Illegal Weapons Referred For Disciplinary20140000000Illegal Weapons Referred For Disciplinary20140000000		2014	0	0	0	0	0
Árrests201400000Liquor Law Violations Referred For Disciplinary ActionImage: Constraint of the second seco	Arson		0	0	0	0	0
Violations Referred For Disciplinary Action20140000Drug Law Arrests 2014201400000Drug Law Violations Referred For Disciplinary Action201400000Drug Law Violations Referred For Disciplinary Action201400000Disciplinary Possession Arrests2014000000Illegal Weapons Possession Violations Referred For Disciplinary201400000Illegal Weapons Referred For Disciplinary2014000000Illegal Weapons Referred For Disciplinary2014000000		2014	0	0	0	0	0
Drug Law Arrests 2014201400000Drug Law Violations Referred For Disciplinary Action201400000Illegal Weapons Possession Arrests2014000000Illegal Weapons Possession Violations Referred For Disciplinary201400000	Violations Referred For Disciplinary						
201400000Drug Law Violations Referred For Disciplinary ActionImage: Second Secon	Action	2014	0	0	0	0	0
Drug Law Violations Referred For Disciplinary Action201400000Illegal Weapons Possession Arrests2014000000Illegal Weapons Possession Violations Referred For Disciplinary201400000	Drug Law Arrests	2014	0	0	0	0	0
Illegal Weapons Possession Arrests 2014 0 0 0 0 0 Illegal Weapons Possession Violations Referred For Disciplinary 2014 0 0 0 0 0	Violations Referred For Disciplinary						
Possession Arrests201400000Illegal Weapons Possession Violations Referred For DisciplinaryImage: Comparison of the second s		2014	0	0	0	0	0
Illegal Weapons Constrained Possession Violations Referred For Disciplinary	Possession	0044	~			~	
Possession Violations Referred For Disciplinary		2014	0	0	0	0	0
	Possession Violations						
	Disciplinary Action	2014	0	0	0	0	0
* Crime In The Residential Facilities Column Are Included In The On-Campus Category.	* Crime In The	Residen	tial Facilitie	s Column Are I	ncluded In The C	On-Campus C	ategory.



alei oli Career	erott Career Conege - Memphis Dividend 2014						
Offense	Year	On Campus Property	*Residential Facilities	Non Campus Property	Public Property	Optional Total	
Murder / Non- Negligent Manslaughter	2014	0	0	0	0	0	
Negligent Manslaughter	2014	0	0	0	0	0	
Sex Offenses, Forcible	2014	0	0	0	0	0	
Sex Offenses, Non-Forcible	2014	0	0	0	0	0	
Robbery	2014	0	0	0	0	0	
Aggravated Assault	2014	0	0	0	0	0	
Burglary	2014	0	0	0	0	0	
Motor Vehicle Theft	2014	0	0	0	0	0	
Arson	2014	0	0	0	0	0	
Liquor Law Arrests	2014	0	0	0	0	0	
Liquor Law Violations Referred For Disciplinary Action	2014	0	0	0	0	0	
Drug Law Arrests	2014	0	0	0	0	0	
Drug Law Violations Referred For Disciplinary Action	2014	0	0	0	0	0	
Illegal Weapons Possession Arrests	2014	0	0	0	0	0	
Illegal Weapons Possession Violations Referred For Disciplinary							
Action	2014 Residen	0 tial Eacilitie	0 s Column Are I	0 ncluded In The C	0 Dn-Campus C	0 ategory	
Crime in the	ivesingu		S COlumn Are I		-Campus C	aleguiy.	

Vaterott Career College - Memphis Dividend 2014



Offense	Year	On Campus Property	*Residential Facilities	Non Campus Property	Public Property	Optional Total
Murder / Non- Negligent Manslaughter	2014	0	0	0	0	0
Negligent Manslaughter	2014	0	0	0	0	0
Sex Offenses, Forcible	2014	0	0	0	0	0
Sex Offenses, Non-Forcible	2014	0	0	0	0	0
Robbery	2014	0	0	0	0	0
Aggravated Assault	2014	0	0	0	0	0
Burglary	2014	0	0	0	0	0
Motor Vehicle Theft	2014	0	0	0	0	0
Arson	2014	0	0	0	0	0
Liquor Law Arrests	2014	0	0	0	0	0
Liquor Law Violations Referred For Disciplinary Action	2014	0	0	0	0	0
Drug Law Arrests	2014	0	0	0	0	0
Drug Law Violations Referred For Disciplinary Action	2014	0	0	0	0	0
Illegal Weapons Possession Arrests	2014	0	0	0	0	0
Illegal Weapons Possession Violations Referred For Disciplinary Action	2014	0	0	0	0	0
				ncluded In The C	-	-

Visible School – Music and Worship Arts 2014



Offense	Year	On Campus Property	*Residential Facilities	Non Campus Property	Public Property	Optional Total
Murder / Non- Negligent		Property				
Manslaughter	2014	0	0	0	0	0
Negligent Manslaughter	2014	0	0	0	0	0
Sex Offenses, Forcible	2014	0	0	0	0	0
Sex Offenses, Non-Forcible	2014	0	0	0	0	0
Robbery	2014	0	0	0	0	0
Aggravated Assault	2014	0	0	0	0	0
Burglary	2014	0	0	0	0	0
Motor Vehicle Theft	2014	0	0	0	0	0
Arson	2014	0	0	0	0	0
Liquor Law Arrests	2014	0	0	0	0	0
Liquor Law Violations Referred For Disciplinary Action	2014	0	0	0	0	0
Drug Law Arrests	2014				0	0
Drug Law Violations Referred For Disciplinary		0	0	0		
Action Illegal Weapons Possession	2014	0	0	0	0	0
Arrests Illegal Weapons Possession Violations Referred For Disciplinary	2014	0	0	0	0	0
Disciplinary Action	2014	0	0	0	0	0
* Crime In The Residential Facilities Column Are Included In The On-Campus Category.						

West Tennessee Business College 2014



Institutions Eligible to Report Crime Statistics via Short Form

All Saints Bible College American Baptist College Anthem Career College- Memphis Anthem Career College- Nashville Argosy- Nashville Art Institute of Tennessee- Nashville Belhaven University Chattanooga College Medical, Dental and Technical Careers ConCorde College Embry- Riddle Aeronautical University- Memphis Fortis Institute- Cookeville Fortis Institute- Nashville Fountainhead College of Technology Franklin Academy ITT Technical Institute- Chattanooga ITT Technical Institute- Cordova ITT Technical Institute- Johnson City ITT Technical Institute- Knoxville ITT Technical Institute- Nashville Knoxville College L'École Culinaire – Memphis Lincoln College of Technology MedVance Institute- Cookeville Memphis Theological Seminary Mid-American Baptist Theological Seminary Middle Tennessee School of Anesthesia Miller-Motte Technical College- Chattanooga Miller-Motte Technical College- Clarksville Miller-Motte Technical College- Goodlettsville

Nashville College of Medical Careers National College of Business & Technology- Bartlett National College of Business & Technology- Bristol National College of Business & Technology- Knoxville National College of Business & Technology- Madison National College of Business & Technology- Memphis National College of Business & Technology- Nashville North Central Institute Nossi College of Art O'More College of Design Remington College- Memphis Campus Remington College- Nashville Campus Richmont Graduate University South College Strayer University- Knoxville Campus Strayer University- Memphis- Shelby Oaks Campus Strayer University- Memphis- Thousand Oaks Campus Strayer University- Nashville Campus University of Phoenix- Chattanooga University of Phoenix- Clarksville University of Phoenix- Franklin University of Phoenix- Knoxville University of Phoenix- Memphis University of Phoenix- Murfreesboro University of Phoenix- Nashville Vatterott Career College- Memphis Appling Farms Vatterott Career College- Memphis Dividend Visible School- Music and Worships Arts College West Tennessee Business School



TIBRS Group A Offense Definitions

Arson – To unlawfully and intentionally damage, or attempt to damage, any real or personal property by fire or incendiary device.

Assault Offenses – An unlawful attack by one person on another.

Aggravated Assault – An unlawful attack by one person upon another wherein the offender uses a weapon or displays it in a threatening manner, or the victim suffers obvious severe or aggravated bodily injury involving apparent broken bones, loss of teeth, possible internal injury, severe laceration or loss of consciousness.

Simple Assault – An unlawful physical attack by one person upon another where neither the offender displays a weapon, nor the victim suffers obvious severe or aggravated bodily injury involving apparent broken bones, loss of teeth, possible internal injury, severe laceration or loss of consciousness.

Intimidation – To unlawfully place another person in reasonable fear of bodily harm through the use of threatening words and/or other conduct, but without displaying a weapon or subjecting the victim to actual physical attack.

Stalking - To intentionally and repeatedly follow or harass another person in such a manner as would cause that person to be in reasonable fear of being assaulted, suffering bodily injury or death.

Bribery – The offering, giving, receiving or soliciting of anything of value (i.e., a bribe, gratuity or kickback) to sway the judgment or action of a person in a position of trust or influence.

Burglary/Breaking and Entering – The unlawful entry into a building or other structure with the intent to commit a felony or a theft.

Counterfeiting/Forgery – The altering, copying or imitation of something, without authority or right, with the intent to deceive or defraud by passing the copy or thing altered or imitated as that which is original or genuine; or the selling, buying or possession of an altered, copied or imitated thing with the intent to deceive or defraud.

Destruction/Damage/Vandalism of Property – To willfully or maliciously destroy, damage, deface or otherwise injure real or personal property without the consent of the owner or the person having custody or control of it.

Drug/Narcotic Offenses - The violation of laws prohibiting the production, distribution, and/or use of certain controlled substances and the equipment or devices utilized in their preparation and/or use.

Drug/Narcotic Violations – The unlawful cultivation, manufacture, distribution, sale, purchase, use, possession, transportation or importation of any controlled drug or narcotic substance.



Drug/Narcotic Offenses (continued)

Drug Equipment Violations – The unlawful manufacture, sale, purchase, possession or transportation of equipment or devices utilized in preparing and/or using drugs or narcotics.

Embezzlement – The unlawful misappropriation by an offender to his/her own use or purpose of money, property, or some other thing of value entrusted to his/her care, custody or control.

Extortion/Blackmail – To unlawfully obtain money, property, or any other thing of value, either tangible or intangible, through the use or threat of force, misuse of authority, threat of criminal prosecution, threat of destruction of reputation or social standing or though other coercive means.

Fraud Offenses – The intentional perversion of the truth for the purpose of inducing another person or other entity in reliance upon it to part with something of value or surrender a legal right.

False Pretenses/Swindle/Confidence Game – The intentional misrepresentation of existing facts or conditions, or the use of some other deceptive scheme or device to obtain money, goods, or other things of value.

Credit Card/Automatic Teller Machine Fraud – The unlawful use of a credit or debit card or automatic teller machine for fraudulent purposes.

Impersonation – Falsely representing one's identity or position, and acting in the character or position thus unlawfully assumed, to deceive others and thereby gain a profit or advantage, enjoy some right or privilege, or subject another person or entity to an expense, charge, or liability which would not have otherwise been incurred.

Welfare Fraud – The use of deceitful statements, practices or devices to unlawfully obtain welfare benefits.

Wire Fraud – The use of an electric or electronic communications facility to intentionally transmit a false and/or deceptive message in furtherance of a fraudulent activity.

Gambling Offenses – To unlawfully bet or wager money or something else of value; assist, promote or operate a game of chance for money or some other stake; possess or transmit wagering information; manufacture, sell, purchase, possess or transport gambling equipment, devices or goods; or tamper with the outcome of a sporting event or contest to gain a gambling advantage.

Betting/Wagering – To unlawfully stake money or something else of value on the happening of an uncertain event or on the ascertainment of a fact in dispute.

Operating/Promoting/Assisting Gambling – To unlawfully operate, promote or assist in the operation of a game of chance, lottery or other gambling activity.

Gambling Equipment Violations – To unlawfully manufacture, sell, buy, possess or transport equipment, devices and/or goods used for gambling purposes.

Sports Tampering – To unlawfully alter, meddle in or otherwise interfere with a sporting contest or event for the purpose of gaining a gambling advantage.



Homicide Offenses – The killing of one human being by another.

Murder and Nonnegligent Manslaughter – The willful (<u>nonnegligent</u>) killing of one human being by another.

Negligent Manslaughter – The killing of another person through negligence.

Justifiable Homicide – The killing of a perpetrator of a serious criminal offense by a peace officer in the line of duty; or the killing, during the commission of a serious criminal offense, of the perpetrator by a private individual.

* Justifiable homicide is not an actual offense, is not considered a crime and is not included in an agency's crime counts.

Human Trafficking Offenses

Commercial Sex Acts – Inducing a person by force, fraud, or coercion to participate in commercial sex acts, or in which the person induced to perform such act(s) has not attained 18 years of age.

Involuntary Servitude – The obtaining of a person(s) through recruitment, harboring, transportation, or provision, and subjecting such person(s) by force, fraud, or coercion into involuntary servitude, peonage, debt bondage, or slavery (not to include commercial sex acts).

Kidnapping/Abduction – The unlawful seizure, transportation, and/or detention of a person against his/her will, or of a minor without the consent of his/her custodial parent(s) or legal guardian.

Larceny/Theft Offenses – The unlawful taking, carrying, leading or riding away of property from the possession, or constructive possession, of another person.

Pocket-Picking – The theft of articles from another person's physical possession by stealth where the victim does not become immediately aware of the theft.

Purse Snatching – The grabbing or snatching of a purse, handbag, etc., from the physical possession of another person.

Shoplifting – The theft, by someone other than an employee of the victim, of goods or merchandise exposed for sale.

Theft from Building – A theft from within a building which is either open to the general public or of which the offender has legal access.

Theft from Coin-Operated Machine or Device – A theft from a machine or device which is operated or activated by the use of coins.

Theft from Motor Vehicle – The theft of articles from a motor vehicle, whether locked or unlocked.

Theft of Motor Vehicle Parts or Accessories – The theft of any part or accessory affixed to the interior or exterior of a motor vehicle in a manner which would make the item an attachment of the vehicle or necessary for its operation.



Larceny/Theft Offenses (continued)

All Other Larceny – All thefts which do not fit any of the definitions of the specific subcategories of Larceny/Theft listed above.

Motor Vehicle Theft – The theft of a motor vehicle.

Pornography/Obscene Material – The violation of laws or ordinances prohibiting the manufacture, publishing, sale, purchase or possession of sexually explicit material, e.g., literature, photographs, etc.

Prostitution Offenses - To unlawfully engage in or promote sexual activities for profit.

Prostitution – To unlawfully engage in sexual relations for profit.

Assisting or Promoting Prostitution – To solicit customers or transport persons for prostitution purposes; to own, manage or operate a dwelling or other establishment for the purpose of providing a place where prostitution is performed; or to otherwise assist or promote prostitution.

Purchasing Prostitution – To purchase, or trade, anything of value for commercial sex acts.

Robbery – The taking, or attempting to take, anything of value under confrontational circumstances from the control, custody or care of another person by force or threat of force or violence, and/or by putting the victim in fear of immediate harm.

Sex Offenses, Non-consensual – Any sexual act directed against another person, without the consent of the victim, including instances where the victim is incapable of giving consent.

Rape – The carnal knowledge of a person, without the consent of the victim, including instances where the victim is incapable of giving consent because of his/her age or because of his/her temporary or permanent mental or physical incapacity.

Sodomy – Oral or anal sexual intercourse with another person, without the consent of the victim, including instances where the victim is incapable of giving consent because of his/her age or because of his/her temporary or permanent mental or physical incapacity.

Sexual Assault With An Object – To use an object or instrument to unlawfully penetrate, however slightly, the genital or anal opening of the body of another person, without the consent of the victim, including instances where the victim is incapable of giving consent because of his/her age or because of his/her temporary or permanent mental or physical incapacity.

Fondling – The touching of the private body parts of another person for the purpose of sexual gratification or any other reason, without the consent of the victim, including instances where the victim is incapable of giving consent because of his/her age or because of his/her temporary or permanent mental or physical incapacity.

Sex Offenses, Consensual – Unlawful, consensual sexual intercourse.

Crime on Campus 2014

Incest – Consensual sexual intercourse between persons who are related to each other within the degrees wherein marriage is prohibited by law.

Sex Offenses, Consensual (continued)

Statutory Rape – Consensual sexual intercourse with a person who is under the statutory age of consent. Note: By Tennessee Statute the victim must be between ages 13-17 and the offender must be at least four years older for an offense to be classified as Statutory Rape.

Stolen Property Offense – Receiving, buying, selling, possessing, concealing or transporting any property with the knowledge that it has been unlawfully taken, as by burglary, embezzlement, fraud, larceny, robbery, etc.

Weapon Law Violations – The violation of laws or ordinances prohibiting the manufacture, sale, purchase, transportation, possession, concealment or use of firearms, cutting instruments, explosives, incendiary devices or other deadly weapons. This category includes violations such as the manufacture, sale or possession of deadly weapons; carrying deadly weapons, concealed or openly; using, manufacturing, etc., silencers; and furnishing deadly weapons to minors.

TIBRS Group B Offense Definitions

There are ten Group B offense categories and they encompass all of the crimes which are not Group A offenses, with the exception of most traffic offenses which TIBRS does not collect information on.

Bad Checks – Knowingly and intentionally writing and/or negotiating checks drawn against insufficient or nonexistent funds.

Curfew/Loitering/Vagrancy Violations – The violation of a court order, regulation, ordinance or law requiring the withdrawal of persons from the streets or other specified areas; prohibiting persons from remaining in an area or place in an idle or aimless manner; or prohibiting persons from going from place to place without visible means of support.

Disorderly Conduct – Any behavior that tends to disturb the public peace or decorum, scandalize the community or shock the public sense of morality.

Driving Under the Influence – Driving or operating a motor vehicle or common carrier while mentally or physically impaired as the result of consuming an alcoholic beverage or using a drug or narcotic.

Drunkenness – To drink alcoholic beverages to the extent that one's mental faculties and physical coordination are substantially impaired.

Family Offense, Nonviolent – Unlawful, nonviolent acts by a family member (or legal guardian) which threaten the physical, mental or economic well-being or morals of another family member and which are not classifiable as other offenses, such as Assault, Incest, Statutory Rape, etc.

Liquor Law Violations – The violation of laws or ordinances prohibiting the manufacture, sale, purchase, transportation, possession or use of alcoholic beverages.



Group B Offense Definitions (continued)

Peeping Tom – To secretly look though a window, doorway, keyhole or other aperture for the purpose of voyeurism.

Trespass of Real Property – To unlawfully enter land, a dwelling or other real property.

All Other Offenses – All crimes which are not Group A offenses and not included in one of the specifically named Group B crime categories listed above.

Includes: Contempt of Court, Failure to Appear, Violation of Probation / Parole.

Units of Count – Offense

The units of count principles are based upon FBI practices and conform to national standards for counting offenses.

Crimes Against Persons – Homicide, Assaults, Sex Offenses (nonconsensual and consensual), Kidnapping. Each victim equals one offense. Example – an incident involving an aggravated assault with two victims will be counted as two aggravated assaults.

Crimes Against Property – Each offense counts as one occurrence with the exception of Motor Vehicle Theft which is the count of the number of vehicles stolen.

Crimes Against Society – Each offense counts as one occurrence. Example – one drug narcotic violation counts as one offense.

Units of Count - Clearances

The units of count for clearances are based upon FBI practices and conform to national standards for counting clearances. Example – one arrest or exceptional clearance will clear all offenses in the incident.

Updated statistics may be found at http://www.tbi.tn.gov/tn_crime_stats/crime_stats_online.shtml by clicking on the link on that page.

