

TENNESSEE BUREAU OF INVESTIGATION



Bill Haslam Governor 901 R.S. Gass Boulevard Nashville, Tennessee 37216-2639 (615) 744-4000 TDD (615) 744-4001



Mark Gwyn Director

April 17, 2013

Ladies and Gentlemen:

I am pleased to present to you the 2012 Crime in Tennessee report. The Tennessee Bureau of Investigation's Crime Statistics Unit, housed within the Information Systems Division, compiles and publishes this report based upon crime statistics submitted by all law enforcement agencies across the state. The crimes are reported to the Tennessee Incident Based Reporting System (TIBRS), which is the state's version of the FBI's National Incident Based Reporting System (NIBRS).

Incident based reporting views a crime and all of its components as an "incident." Information about the crime, including details about the offense, victim, offender, property, arrestees and the relationship between the people involved, are reported. Because of the extent of detailed data collected, the TIBRS program provides an even more accurate depiction of crime in each community than the Uniform Crime Report (UCR) published by the FBI.

The TIBRS program is a model for the nation and is successful because of the continued cooperation by Tennessee's law enforcement community. The TBI provides TIBRS training to commissioned and non-commissioned law enforcement personnel across the state. TBI is committed to this effort and will continue to provide the training and technical assistance necessary to collect the most accurate and comprehensive crime statistics for Tennessee and its citizens.

As always, we strongly discourage ranking of law enforcement agencies according to the statistics. There are too many demographic, socio-economic and other factors out of the control of law enforcement that contribute to the nature of the crimes committed. Crime varies from place to place, and ranking the agencies based solely on numbers would not be fair to the agencies or their communities.

I would like to thank all participating law enforcement agencies for their hard work and contributions to making this report a thorough and accurate picture of crime in Tennessee. It is only with their support that the state continues to maintain such a successful program.

Sincerely

Mark Gwyn Director



Introduction

Who reports?

All law enforcement agencies as well as colleges and universities are mandated to report crime statistics monthly to the TBI. The enclosed reports for the following agencies do not contain complete data for 2012 which is noted on each of their pages. This report is based upon a "snapshot" of the database as of March 12, 2013. As the agencies update their 2012 data, the changes will be reflected at www.tncrimeonline.com

2012 Footnotes

Sheriffs' Offices	Police Departments (cont.)

Cheatham County Calhoun PD Obion PD

Hawkins County Chattanooga PD Somerville PD

Pickett County City of Dickson Park Ranger Division South Pittsburg PD

Scott CountyCovington PDSunbright PDPolice DepartmentsHenning PDTrenton PDBenton PDKingston Springs PDWhitwell PD

Bruceton PD

What is incident based reporting?

Incident based reporting views a crime and all of its components as an "incident". In order to obtain important information, facts recorded and preserved about the incident are organized into specific categories or segments. The vehicle used for recording these facts is a "data element". Data elements provide information about crime and its involvement with victims, offenders, property, arrestees, etc.

What is TIBRS?

The Tennessee Incident Based Reporting System (TIBRS) program is an incident based reporting system designed to collect information on every single crime occurrence and on each offense and arrest within the occurrence. The most significant difference between TIBRS and traditional Uniform Crime Reporting (UCR) system is the degree of detail in reporting. TIBRS collects information on 22 crime categories made up of 47 specific offenses (Group A Offenses) compared to the UCR Summary reporting system that collects only 8 Part 1 Offenses. Additionally, arrests are reported for 11 Group B offense categories in TIBRS. Under the UCR Summary system, only the most serious offense was



reported. In TIBRS up to 10 offenses can be reported within the same incident and each offense is counted as a crime. Because of the differences between UCR summary data and TIBRS data, any cross comparisons would provide inaccurate results in trend analysis.

Pitfalls of Ranking

In the past, crime data has been used to compile rankings of individual jurisdictions and institutions of higher learning. These crude and/or incomplete analyses have often created misleading perceptions which adversely affect geographic entities and their residents. The FBI has a long standing policy against ranking cities, counties, states and universities/colleges on the basis of crime data alone and the TBI concurs.

Local agencies should not be ranked because there are many factors that cause the nature and type of crime to vary from place to place. TIBRS statistics include only jurisdictional figures along with reported crime, clearance or arrest data. Rankings ignore the uniqueness of each locale. All jurisdictions are affected in some degree by:

- Population density and degree of urbanization of the locality and surrounding area;
- Variations in composition of the population;
- Number of residents vs. the "policing population" i.e., residents plus daily commuters, transients, tourists, shoppers, etc.:
- Economic conditions;
- Modes of transportation and highway systems;
- Cultural conditions;
- Family conditions with respect to divorce and family cohesiveness;
- Climate:
- Effective strength of law enforcement;
- Administrative and investigative emphases of law enforcement; and/or
- Policies of other components of the criminal justice system, i.e., prosecutorial, judicial, correctional, and probational.

The attitudes of a jurisdiction's citizenry toward crime and the crime reporting practices of its residents are known to have an effect on the number of crimes coming to the attention of law enforcement.

Because of concerns regarding the proper use of TIBRS data, the TBI has the following policies:

- The TBI will not analyze, interpret, or publish crime statistics based solely on a single dimension of interagency ranking;
- The TBI will not furnish agency-based crime statistics to data users in a ranked format; and
- When providing/using agency-oriented statistics, the TBI cautions and, in fact, strongly discourages data users against using rankings to evaluate locales or the effectiveness of their law enforcement departments.



Crime Rates

Crime rates in *Crime in Tennessee* reflect all 22 Group A Offense Categories. Crime rates in the FBI's *Crime in the United States* are only based upon 8 Index Offenses. The crime rates in the TIBRS publications will be a more accurate reflection of the crime occurrences in the state.

Crime Rate = Number of Offenses X 100,000
Population

Population Estimates

The population data is from the 2011 U.S. Census information.

Trends

The 2012 Crime in Tennessee is based solely upon incident data. Data submitted by the TBI to the FBI is converted from incident based statistics to the summary system of reporting. In the FBI data, only the most serious of the eight Index crimes are reported. The number of victims is counted if the most serious offense is homicide, assault, kidnapping, or rape. We strongly discourage attempting to compare the TIBRS data for 2012 to any data previously released by the FBI in the Crime in the United States publications. The data sets are not comparable due to the number of types of crimes reported and the reporting of all offenses in an incident in the TIBRS program. Trend information for the state is included in the statewide section of the report.

Crime Counts

All crimes reported in Crime in Tennessee are based upon offenses that occurred in 2012. If a person was arrested in 2012 for a crime that occurred in a previous year, the arrest statistics will not be included in the 2012 counts.

Differences between TIBRS and FBI released data

TIBRS collects information on up to 10 offenses occurring in the same incident. Information is collected on the offense circumstances, victims, offenders, arrestees, and property. There are 22 Group A offense categories with 47 separate offenses. Group B offenses which include DUI, Drunkenness, and Bad Checks provide arrest information only.

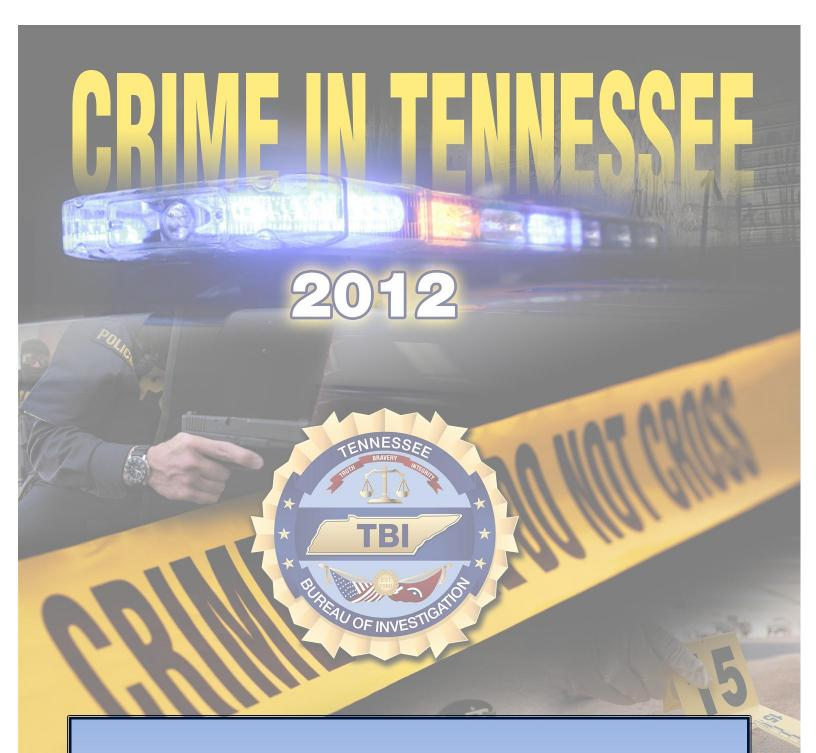
The FBI summary system applies a hierarchal rule and only collects information on the most serious offense in an incident and ignores other offenses. Information is only reported on 8 Index Crimes. Only arrest information is reported for other offenses including drugs, forgeries and frauds.



Quick Facts - 2012

- A total of 566,601 Group A offenses were reported for 2012— a decrease of 2.8% from 2011
- 57.0% were Crimes Against Property
- 28.5% were Crimes Against Persons
- 14.5% were Crimes Against Society
- Group A offenses were cleared by arrest or exceptional means 37.2% of the time
- The crime rate per 100,000 for Group A offenses was 8,848.5
- The total arrest rate per 100,000 was 6061.2
- Juveniles comprised 8.2% of the total arrests
- Domestic violence offenses made up 51.0% of all Crimes Against Persons
- A total of 29,093 persons were arrested for DUI including 162 juveniles
- Crimes Against Persons decreased 0.9%
- Crimes Against Property decreased 5.8%
- Crimes Against Society increased 6.3%
- Reported methamphetamine clandestine labs decreased by 0.8% from 2011
- Reported murders increased 1.6%





STATEWIDE REPORTS

Tennessee Statewide - 2012

2011 Population Estimate	6,403,353
Offense Overview	
Offense Total	566,601
Number Cleared	210,960
Percent Cleared	37.23 %
Group A Crimes per 100,000 population	8,848.5
Arrest Overview	
Total Arrests	388,119
Adult Arrests	356,370
Juvenile Arrests	31,749
Unknown Age	10
Arrests per 100,000 population	6,061.2
Average number offenses/incident	1.15

Domestic Violence Victims		
Offense	Reported	Cleared
Murder	80	67
Aggravated Assault	11,802	8,165
Simple Assault	56,043	33,344
Intimidation	11,051	3,567
Stalking	804	273
Forcible Rape	556	237
Forcible Sodomy	180	76
Sexual Assault W/Object	95	38
Forcible Fondling	671	251
Incest	53	28
Statutory Rape	215	114
Kidnapping/Abduction	832	411
Total	82,382	46,571

TIBRS Group B Arrests		
Offense	Adult	Juvenile
Bad Checks	4,153	3
Curfew/Vagrancy	14	1,700
Disorderly Conduct	8,677	2,996
DUI	28,931	162
Drunkenness	21,572	317
Family-Non Violent	2,980	51
Liquor Law Violations	7,376	1,166
Peeping Tom	6	1
Runaway	1	1,390
Trespass	9,426	1,017
All Other Offenses	122,867	4,389
Total Group B	206,003	13,192

	Offer	ises	Arrests	
TIBRS Group A Offenses	Reported	Cleared	Adult	Juvenile
Crimes Against Persons				
Murder	390	234	253	5
Negligent Manslaughter	20	17	21	3
Kidnapping/Abduction	1,308	617	435	11
Forcible Rape	1,943	655	283	97
Forcible Sodomy	473	148	19	18
Sexual Assault W/Object	250	77	25	4
Forcible Fondling	2,359	865	315	119
Incest	54	28	17	4
Statutory Rape	601	303	244	3
Aggravated Assault	30,818	17,210	13,379	1,255
Simple Assault	92,077	47,166	25,968	4,787
Intimidation	29,727	6,688	2,893	450
Stalking	1,631	468	275	5
Crimes Against Property				
Arson	1,215	234	143	77
Bribery	25	17	14	0
Burglary	55,765	6,761	5,923	1,051
Counterfeiting/Forgery	8,022	2,629	1,972	32
Destruction/Damage/Vandalism	58,381	8,991	3,438	
Embezzlement	2,358	1,072	715	10
Extortion/Blackmail	101	43	26	1
Fraud - False Pretenses	9,780	2,962	1,565	23
Fraud - Credit Card/ATM	8,268	1,496	744	24
Fraud - Impersonation	5,462	2,154	1,599	77
Fraud - Welfare	295	113	98	0
Fraud - Wire	668	36	13	1
Motor Vehicle Theft	13,217	2,578	1,811	278
Robbery	8,135	1,978	1,756	412
Stolen Property Offenses	866	673	683	69
Theft - Pocket-picking	458	49	124	29
Theft - Purse Snatching	318	68	41	6
Theft - Shoplifting	31,868	21,011	20,615	3,265
Theft From Building	32,042	5,585	2,970	436
Theft From Coin Machine	663	75	73	21
Theft From Motor Vehicle	29,624	2,318	1,578	310
Theft of Motor Vehicle Parts	14,329	517	384	24
Theft - All Other Larceny	40,853	5,163	4,878	502
Crimes Against Society				
Drug/Narcotic Violations	48,727	40,832	40,155	2,862
Drug/Narcotic Equipment Violations	24,344	21,434	9,728	452
Gambling - Betting/Wagering	67	60	162	43
Gambling - Operating/Promoting	49	35	23	3
Gambling - Equipment Violations	106	75	32	8
Gambling - Sports Tampering	3	2	0	0
Pornography/Obscene Material	458	192	85	44
Prostitution	2,035	1,624	1,689	4
Prostitution Assisting/Promoting	115	104	88	1
Weapon Law Violations	6,333	5,603	3,115	563
Total Group A Offenses	566,601	210,960	150,367	18,557
	1,	= : 3,556	,	



Crimes Against Persons in Tennessee 2012

Data Represents Each Offense Within A Reported Incident

Offense Total161,651% of Total Statewide Offenses28.5 %Offense Cleared74,476% of Offenses Cleared46.1 %

Crimes Against Persons Offenses

Murder Forcible Sex Offenses Assault Offenses

Negligent Manslaughter Forcible Rape Aggravated Assault

Kidnapping/Abduction Forcible Sodomy Simple Assault

Incest Sexual Assault w/Object Intimidation

Statutory Rape Forcible Fondling Stalking

- * 51.0% of Crimes Against Persons were domestic.
- * Reported Aggravated Assault offenses increased by 7.7%.
- * A total of 55.1% of Murder victims knew the offender.

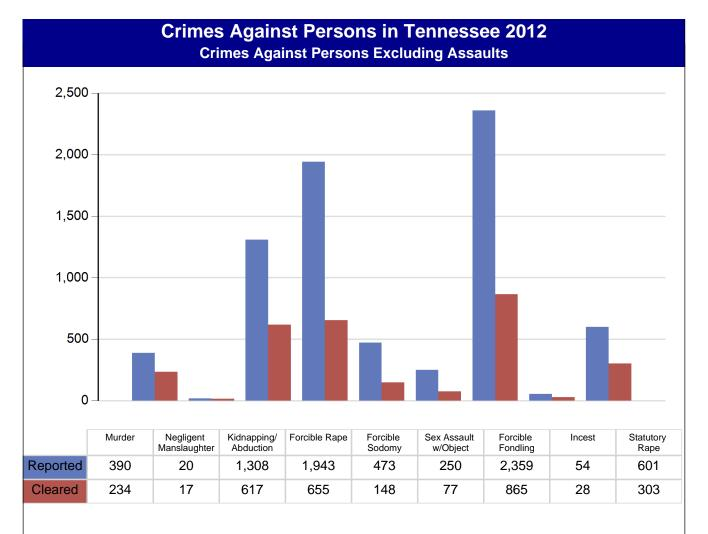
Arrestee Demographics - Crimes Against Persons

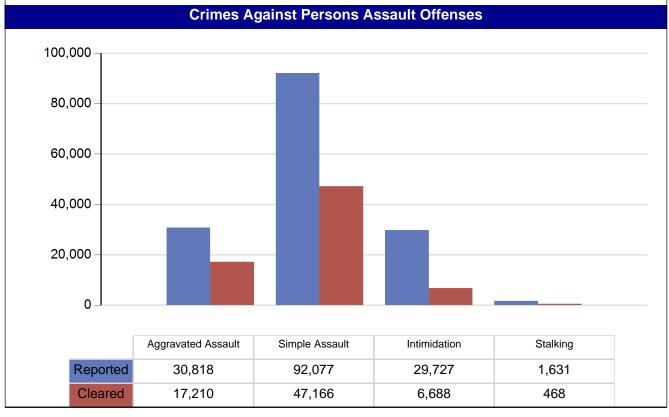
Sex		Race	
Male	72.1 %	African American	39.4 %
Female	27.9 %	Asian/Pacific Islander	0.5 %
		Native American/Alaskan Native	0.2 %
		Unknown	0.2 %
		White	59.8 %

Percentage of Total Crime Against Persons by Offense Type

Murder	0.24 %	Incest	0.03 %
Negligent Manslaughter	0.01 %	Statutory Rape	0.37 %
Kidnapping/Abduction	0.81 %	Aggravated Assault	19.06 %
Forcible Rape	1.20 %	Simple Assault	56.96 %
Forcible Sodomy	0.29 %	Intimidation	18.39 %
Sexual Assault W/Object	0.15 %	Stalking	1.01 %
Forcible Fondling	1.46 %		









Crimes Against Property in Tennessee 2012

Data Represents Each Offense Within A Reported Incident

Offense Total 322,713
% of Total Statewide Offenses 57.0 %
Offense Cleared 66,523
% of Offenses Cleared 20.6 %

Crimes Against Property Offenses

Arson	Fraud Offenses	Theft Offenses
Bribery	False Pretenses	Pocket Picking
Burglary	Credit Card ATM	Purse Snatching
Counterfeiting/Forgery	Impersonation	Shoplifting
Destruction/Damage/Vandalism	Welfare	From Building
Embezzlement	Wire	Coin Machine
Extortion/Blackmail	Motor Vehicle Theft	From Motor Vehicle
Robbery	Stolen Property Offenses	Motor Vehicle Parts

- * 50.3% of reported Robbery offenses involved a handgun and the most frequent location was Residence/Home at 28.4%.
- * 33.7% of reported Motor Vehicle Theft offenses occurred between the hours of 6:00 pm and midnight.
- * Total reported burglary offenses decreased 11.0% from 2011 to 2012.

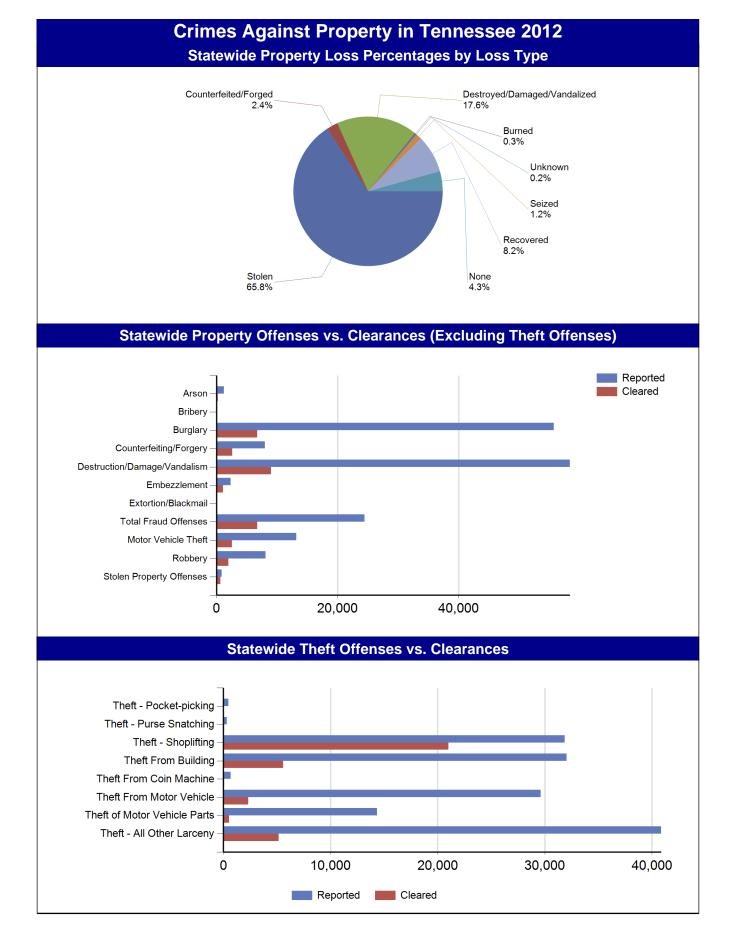
Arrestee Demographics for Property Offenses

Sex		Race	
Male	62.9 %	African American	32.3 %
Female	37.1 %	Asian/Pacific Islander	0.4 %
		Native American/Alaskan Native	0.1 %
		Unknown	0.4 %
		White	66.8 %

Percentage of Total Crime Against Property by Offense Type

Arson	0.38 %	Extortion/Blackmail	0.03 %
Bribery	0.01 %	Motor Vehicle Theft	4.10 %
Burglary	17.28 %	Robbery	2.52 %
Counterfeiting/Forgery	2.49 %	Stolen Property Offenses	0.27 %
Destruction/Damage/Vandalism	18.09 %	Fraud Offenses	7.58 %
Embezzlement	0.73 %	Theft Offenses	46.53 %







Crimes Against Society in Tennessee 2012

Data Represents Each Offense Within A Reported Incident

Offense Total82,237% of Total Statewide Offenses14.5 %Offense Cleared69,961% of Offenses Cleared85.1 %

Crimes Against Society Offenses

Drug/Narcotic Violations

Drug/Narcotic Equipment Violations

Pornography/Obscene Materials

Prostitution

Gambling Offenses:

Betting/Wagering

Operating/Promoting

Fauipment Violation

Assisting/Promoting Prostitution Equipment Violation
Sports Tampering

Weapon Law Violations

- * The reported total of Crimes Against Society offenses increased 6.3% from 2011 to 2012.
- * 18 24 year olds accounted for 34.7% of all Drug/Narcotic Violations arrests.
- * The most frequent location for reported Drug/Narcotic Violations was Highway/Road/Alley at 48.2% and 61.2% of all Weapon Law Violations involved a handgun.

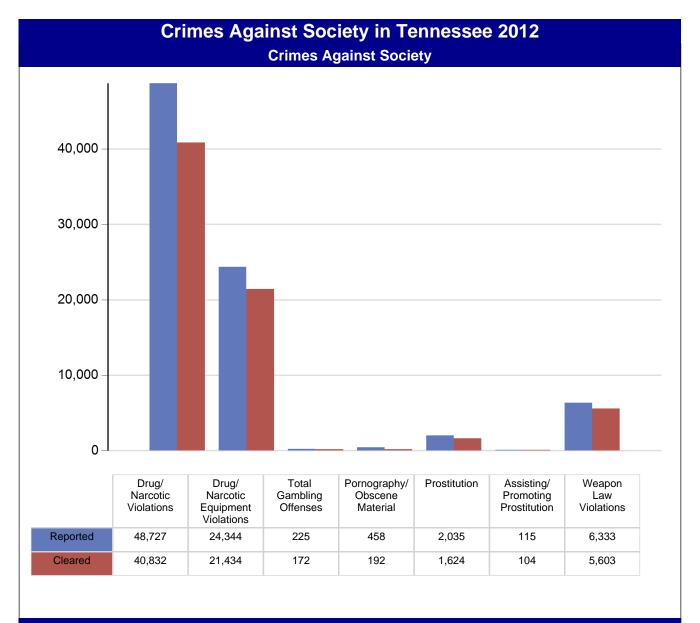
Arrestee Demographics for Crimes Against Society Offenses

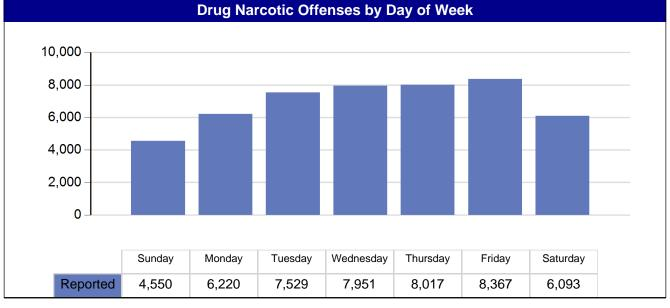
Sex		Race	
Male	75.6 %	African American	37.0 %
Female	24.4 %	Asian/Pacific Islander	0.4 %
		Native American/Alaskan Native	0.1 %
		Unknown	0.5 %
		White	62.0 %

Percentage of Total Crimes Against Society by Offense Type

Drug/Narcotic Violations	59.25 %	Betting/Wagering	0.08 %
Drug/Narcotic Equipment Violations	29.60 %	Operating/Promoting	0.06 %
Pornography/Obscene Material	0.56 %	Equipment Violations	0.13 %
Prostitution	2.47 %	Sports Tampering	0.00 %
Assisting/Promoting Prostitution	0.14 %		
Weapon Law Violations	7.70 %		

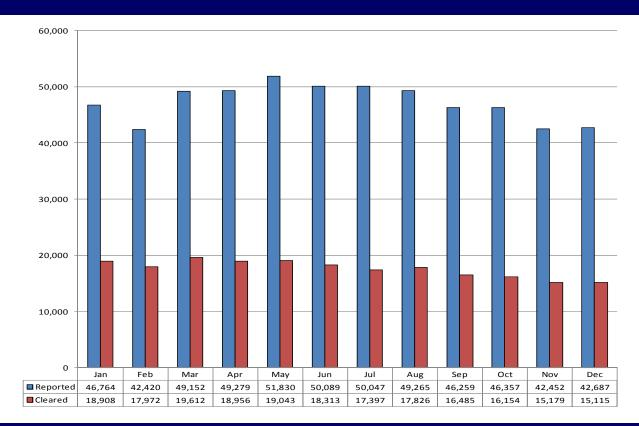




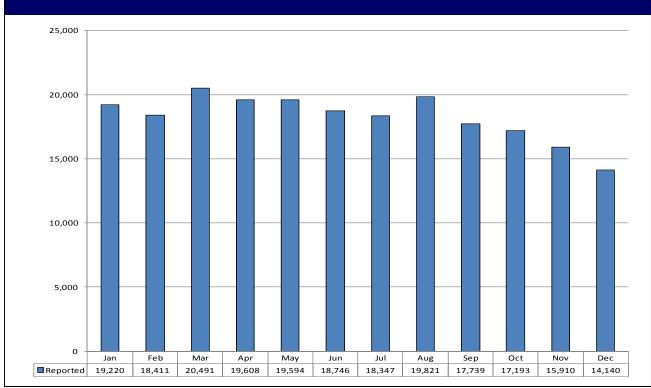




Group A Offenses vs. Clearances by Month



Group B Arrests by Month





Crime in Tennessee 2012

Offenses and Weapon Used										
	Firearm (typ	e not stated)	Hand	dgun	Rifle)				
	Non -		Non -		Non -					
	Automatic	Automatic	Automatic	Automatic	Automatic	Automatic				
Murder	50	8	180	7	5	1				
Negligent Manslaughter	2	0	5	0	1	0				
Kidnapping/Abduction	21	1	173	6	8	1				
Forcible Rape	7	0	57	1	1	0				
Forcible Sodomy	1	0	13	0	0	0				
Sexual Assault with an Object	0	0	4	0	0	0				
Forcible Fondling	1	0	17	0	0	0				
Robbery	215	20	4,005	89	60	4				
Aggravated Assault	1,038	90	6,692	226	414	16				
Simple Assault	1	0	1	0	0	0				
Extortion/Blackmail	0	0	1	0	0	0				
Weapon Law Violation	409	58	3,649	227	281	30				
TOTAL	1,745	177	14,797	556	770	52				

Offenses and Weapon Used										
	Sho	tgun	Other F	irearm						
	Non -		Non -		Knife/Cutting	Blunt				
	Automatic	Automatic	Automatic	Automatic	Instrument	Object				
Murder	5	1	1	0	41	23				
Negligent Manslaughter	0	0	0	0	1	0				
Kidnapping/Abduction	8	0	4	0	97	52				
Forcible Rape	2	0	0	0	54	15				
Forcible Sodomy	1	0	0	0	12	4				
Sexual Assault with an Object	0	0	0	0	6	4				
Forcible Fondling	0	0	0	0	11	4				
Robbery	107	0	21	0	504	285				
Aggravated Assault	655	26	315	1	5,985	5,016				
Simple Assault	0	0	0	0	1	0				
Extortion/Blackmail	0	0	0	0	0	0				
Weapon Law Violation	308	13	90	0	949	321				
TOTAL	1,086	40	431	1	7,661	5,724				

Note: up to three weapons may be chosen with an offense.



Offe	Offenses and Weapon Used											
	Motor	Personal	_		Fire/Incen-							
	Vehicle	Weapon	Poison	Explosives	diary Device							
Murder	1	35	0	0	4							
Negligent Manslaughter	2	1	0	0	0							
Kidnapping/Abduction	32	599	0	0	2							
Forcible Rape	6	1,358	2	0	0							
Forcible Sodomy	2	306	0	0	0							
Sexual Assault with an Object	1	187	0	0	0							
Forcible Fondling	1	1,804	0	0	0							
Robbery	22	2,634	4	7	0							
Aggravated Assault	2,870	6,417	22	28	99							
Simple Assault	1	84,974	0	0	0							
Extortion/Blackmail	0	28	0	0	0							
Weapon Law Violation	8	39	16	25	8							
Total	2,946	98,382	44	60	113							

Offenses and Weapon Used									
	Drugs/								
	Narcotics	Asphyxiation	Other	Unknown	None				
Murder	3	7	24	17	0				
Negligent Manslaughter	3	0	5	0	0				
Kidnapping/Abduction	3	18	65	45	425				
Forcible Rape	15	12	57	86	353				
Forcible Sodomy	0	1	18	24	111				
Sexual Assault with an Object	0	1	20	11	32				
Forcible Fondling	2	1	33	51	465				
Robbery	2	9	335	197	245				
Aggravated Assault	132	488	4,194	335	40				
Simple Assault	0	0	4,930	864	2,452				
Extortion/Blackmail	0	0	24	3	46				
Weapon Law Violation	35	0	271	10	35				
Total	195	537	9,976	1,643	4,204				

Note: up to three weapons may be chosen with an offense.



Offend	er Sus	pecte	d of l	Jsing	
	Total	•		Computer	Not
	Offenses	Alcohol	Drugs	Equipment	Applicable
Crimes Against Persons					
Murder	390	23	7	1	360
Negligent Manslaughter	20	0	1	0	19
Kidnapping/Abduction	1,308	105	53	0	1,179
Forcible Rape	1,943	270	101	2	1,632
Forcible Sodomy	473	26	17	0	439
Sexual Assault w/Object	250	21	5	0	229
Forcible Fondling	2,359	136	29	1	2,210
Incest	54	0	0	0	54
Statutory Rape	601	33	20	3	557
Aggravated Assault	30,818	4,207	999	4	26,038
Simple Assault	92,077	13,511	2,045	24	77,494
Intimidation	29,727	1,572	499	173	27,690
Stalking	1,631	50	20	10	1,561
Crimes Against Property					
Arson	1,215	43	9	0	1,167
Bribery	25	2	0	0	23
Burglary	55,765	393	313	42	55,073
Counterfeiting/Forgery	8,022	61	240	98	7,635
Destruction/Damage/Vandalism	58,381	1,987	513	5	56,077
Embezzlement	2,358	2	21	12	2,324
Extortion/Blackmail	101	2	6	3	90
Fraud - False Pretenses	9,780	119	311	164	9,195
Fraud - Credit Card/ATM	8,268	14	35	267	7,953
Fraud - Impersonation	5,462	169	243	108	4,960
Fraud - Welfare	295	0	5	2	288
Fraud - Wire	668	0	9	75	584
Motor Vehicle Theft	13,217	150	107	4	12,984
Robbery	8,135	150	140	2	7,864
Stolen Property Offense	866	34	68	2	769
Theft - Pocket Picking	458	6	3	0	450
Theft - Purse Snatching	318	4	3	1	310
Theft - Shoplifting	31,868	655	406	9	30,851
Theft from Building	32,042	297	580	34	31,196
Theft from Coin Machine	663	2	1	0	660
Theft from Motor Vehicle	29,624	118	134	7	29,387
Theft of Motor Vehicle Parts	14,329	23	25	3	14,285
Theft - All Other Larceny	40,853	235	292	53	40,305
Crimes Against Society					
Drug/Narcotic Violations	48,727	2,950	29,372	44	18,727
Drug/Narcotic Equipment Violations	24,344	1,496	13,091	24	10,911
Gambling-Betting/Wagering	67	2	6	0	59
Gambling-Operating/Promoting	49	2	6	0	42
Gambling-Equipment Violation	106	0	26	1	80
Gambling-Sports Tampering	3	1	1	0	2
Pornography/Obscene Materials	458	4	3	101	352
Prostitution	2,035	31	113	62	1,836
Prostitution-Assisting/Promoting	115	6	8	1	101
Weapon Law Violations	6,333	940	1,085	7	4,453
Total Group A Offenses	566,601	29,852	50,971	1,349	490,455

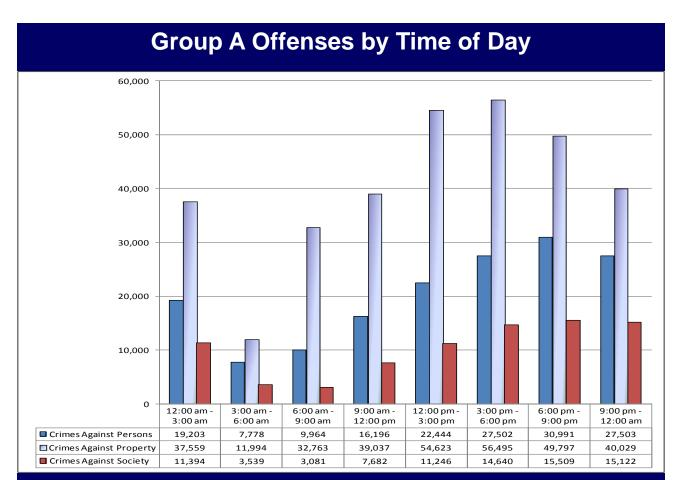
Note: More than one category may be chosen for each offense so number will not equal the total offense counts.



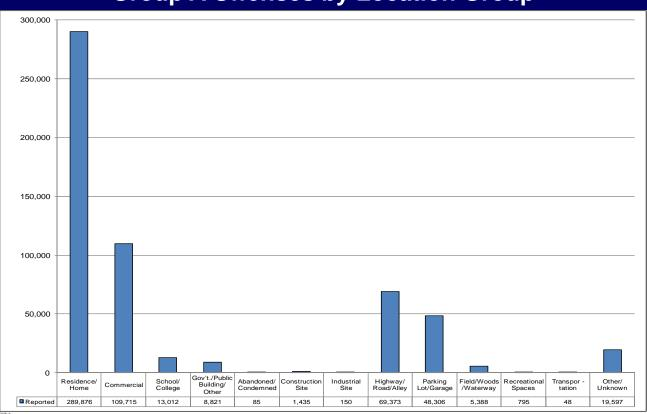
C	Offen	ses	by T	ime	of D	ay			
		12 AM -	3 AM -	6 A M -	9 A M -	12 PM -	3 PM -	6 PM -	9 PM -
	Total	3 A M	6 AM	9 A M	12 P M	3 P M	6 P M	9 P M	12 A M
Crimes Against Persons							1		
Murder	390	76	34	22	39	36	45	57	81
Negligent Manslaughter	20	0	2	3	2	5	0	3	5
Kidnapping/Abduction	1,308	179	76	99	141	171	215	233	194
Forcible Rape	1,938	418	197	125	165	219	229	257	328
Forcible Sodomy	469	65	31	68	47	76	61	71	50
Sexual Assault w/Object	250	62	8	25	22	42	31	28	32
Forcible Fondling	2,354	317	85	301	318	450	359	296	228
Incest	54	6	1	9	5	5	12	11	5
Statutory Rape	596	131	21	47	65	98	86	77	71
Aggravated Assault	30,812	4,367	1,833	1,381	2,395	3,481	5,048	6,231	6,076
Simple Assault	92,055 29,709	11,140	4,734	5,309	8,923	12,368	15,483	17,822	16,276
Intimidation Stalking	1,626	2,262 180	703 53	2,379 196	3,886 188	5,208 285	5,695 238	5,615 290	3,961 196
Crimes Against Property	1,020	100	55	170	100	200	230	270	170
Arson	1,215	268	159	84	76	91	133	172	232
Bribery	25	1	0	0	5	6	7	5	1
Burglary	55,714	5,260	2,528	8,608	7,965	9,134	9,326	7,447	5,446
Counterfeiting/Forgery	7,995	1,075	120	1,088	1,235	1,894	1,397	760	426
Destruction/Damage/Vandalism	58,334	8,131	3,119	4,943	5,786	7,127	8,882	9,908	10,438
Embezzlement	2,342	234	22	358	380	481	402	275	190
Extortion/Blackmail	101	12	3	13	16	19	15	11	12
Fraud - False Pretenses	9,744	1,272	147	1,202	1,698	2,415	1,676	879	455
Fraud - Credit Card/ATM	8,220	1,687	231	1,049	1,230	1,723	1,146	743	411
Fraud - Impersonation	5,449	977	117	674	790	1,101	860	550	380
Fraud - Welfare	292	3	0	258	4	15	7	3	2
Fraud - Wire	665	111	12	114	116	148	104	41	19
Motor Vehicle Theft	13,206	1,904	763	1,301	1,192	1,757	1,832	2,070	2,387
Robbery	8,135	1,246	610	342	575	778	1,000	1,571	2,013
Stolen Property Offense	866	108	45	69	101	172	153	127	91
Theft - Pocket Picking	458	83	16	23	53	78	80	69	56
Theft - Purse Snatching	318	32	15	9	34	68	61	59	40
Theft - Shoplifting	31,862	1,226	516	677	3,041	7,556	9,385	7,163	2,298
Theft from Building	31,979	3,511	775	3,705	4,815	6,587	5,587	4,157	2,842
Theft from Coin Machine	663	126	45	58	66	72	83	95	118
Theft from Motor Vehicle	29,601	3,883	1,255	2,165	2,863	3,594	4,271	5,549	6,021
Theft of Motor Vehicle Parts	14,323	2,030	493	1,477	1,466	1,880	2,279	2,322	2,376
Theft - All Other Larceny	40,790	4,379	1,003	4,546	5,530	7,927	7,809	5,821	3,775
Crimes Against Society	40.740	(4(0	1 001	4.755	4 (10	/ OOF	0.010	0.177	0.700
Drug/Narcotic Violations	48,713	6,460	1,981	1,755	4,613	6,985	9,019	9,177	8,723
Drug/Narcotic Equipment Violations	24,336	3,734	1,118	898	2,234	3,113	4,215	4,433	4,591
Gambling-Betting/Wagering	67	4	0	3	6	9	21	17	7
Gambling-Operating/Promoting Gambling-Equipment Violation	49 106	3	1 1	1	9 23	16 14	5 14	12	2 11
Gambling-Equipment violation Gambling-Sports Tampering	106 3	8	0	5 2	23 1	0	0	30 0	0
Pornography/Obscene Materials			9	57		91	72	52	43
Prostitution	456 2,035	69 121	21	57 17	63 96	256	289	637	598
Prostitution Prostitution-Assisting/Promoting	2,035	121	4	6	96 5	256 7	289 24	28	23
Weapon Law Violations	6,333	977	404	337	632	755	981	1,123	1,124
Total Group A Offenses	566,091	68,156	23,311	45,808	62,915	88,313	98,637	96,297	82,654

Note: A total of 510 incidents did not have time of day reported.





Group A Offenses by Location Group





Crime in Tennessee 2012

	Of	fense	Loca	tion			
	Grand	Transport.	Financial		Religious	Office	Construction
	Total	Terminal	Institution	Bar	Facility	Building	Site
Crimes Against Persons							
Murder	390	0	1	13	1	2	2
Negligent Manslaughter	20	0	0	0	0	0	0
Kidnapping/Abduction	1,308	3	2	7	2	4	0
Forcible Rape	1,943	1	0	13	8	3	0
Forcible Sodomy	473	0	0	0	4	3	0
Sexual Assault w/Object	250	2	0	2	3	0	0
Forcible Fondling	2,359	9	0	14	11	18	0
Incest	54	0	0	0	0	0	0
Statutory Rape	601	0	0	0	2	0	0
Aggravated Assault	30,818	22	16	564	55	108	10
Simple Assault	92,077	200	46	1,497	158	468	14
Intimidation	29,727	46	37	76	74	529	17
Stalking	1,631	3	19	10	5	32	0
Crimes Against Property							
Arson	1,215	0	0	4	9	27	4
Bribery	25	0	0	0	0	0	0
Burglary	55,765	5	45	170	494	1,693	208
Counterfeiting/Forgery	8,022	6	1,527	58	3	189	3
Destruction/Damage/Vandalism	58,381	38	67	366	601	1,553	186
Embezzlement	2,358	1	41	9	4	251	13
Extortion/Blackmail	101	0	1	0	1	2	0
Fraud - False Pretenses	9,780	6	1,217	70	11	286	3
Fraud - Credit Card/ATM	8,268	7	1,036	30	8	97	6
Fraud - Impersonation	5,462	3	281	53	8	95	4
Fraud - Welfare	295	0	0	0	0	3	0
Fraud - Wire	668	1	75	2	1	19	0
Motor Vehicle Theft	13,217	11	11	77	44	297	34
Robbery	8,135	11	129	61	21	62	3
Stolen Property Offense	866	1	8	3	0	8	1
Theft - Pocket Picking	458	7	1	49	2	5	0
Theft - Purse Snatching	318	1	2	4	0	1	0
Theft - Shoplifting	31,868	6	2	5	0	181	13
Theft from Building	32,042	107	73	660	236	1,129	95
Theft from Coin Machine	663	2	0	1	2	48	0
Theft from Motor Vehicle	29,624	16	15	198	170	290	44
Theft of Motor Vehicle Parts	14,329	5	4	34	86	286	50
Theft - All Other Larceny	40,853	97	234	197	397	1,294	716
Crimes Against Society							
Drug/Narcotic Violations	48,727	45	20	257	47	134	6
Drug/Narcotic Equipment Violations		18	3	69	30	53	3
Gambling-Betting/Wagering	67	0	0	1	0	2	0
Gambling-Operating/Promoting	49	0	0	5	0	5	0
Gambling-Equipment Violation	106	0	1	4	0	5	0
Gambling-Sports Tampering	3	0	0	0	0	0	0
Pornography/Obscene Materials	458	0	0	2	1	9	0
Prostitution	2,035	1	1	1	0	2	0
Prostitution-Assisting/Promoting	115	0	0	0	0	3	0
Weapon Law Violations	6,333	83	7	77	5	26	0
Total Group A Offenses	566,601	764	4,922	4,663	2,504	9,222	1,435



	Offen	se Loc	ation			
	Convenience Store	Department Store	Medical Facilty	Fields/ Woods	Government Building	Grocery/ Supermarket
Crimes Against Persons	Cities Ci		. womy	110000	_ unumg	Сиротников
Murder	7	0	3	10	1	0
Negligent Manslaughter	0	o	1	0	0	0
Kidnaping/Abduction	16	6	8	13	16	4
Forcible Rape	5	4	7	72	3	2
Forcible Sodomy	0	o	0	10	6	0
Sexual Assault w/Object	1	o	6	2	4	0
Forcible Fondling	24	14	35	21	40	10
Incest	0	o	0	1	0	0
Statutory Rape	0	2	1	16	2	0
Aggravated Assault	364	181	89	258	100	92
Simple Assault	879	734	618	405	551	352
Intimidation	420	292	287	43	337	195
Stalking	23	32	20	8	13	21
Crimes Against Property						
Arson	8	5	3	44	10	1
Bribery	1	o	0	1	1	0
Burglary	528	254	193	87	179	83
Counterfeiting/Forgery	1,023	693	549	4	125	650
Destruction/Damage/Vandalism	620	439	276	665	557	232
Embezzlement	212	562	72	3	27	93
Extortion/Blackmail	1	2	1	0	3	0
Fraud - False Pretenses	644	820	886	5	84	489
Fraud - Credit Card/ATM	1,274	1,296	146	0	27	397
Fraud - Impersonation	109	i i	238	16	56	104
Fraud - Welfare	4	2	246	2	21	7
Fraud - Wire	6	22	30	0	8	13
Motor Vehicle Theft	155		34	146	31	45
Robbery	523		104	77	11	112
Stolen Property Offenses	15		4	16	4	16
Theft - Pocket-picking	23	43	6	2	8	37
Theft - Purse-snatching	17	29	3	0	1	14
Theft - Shoplifting	3,325	20,159	586	4	24	4,094
Theft From Building	486	· ·	907	64	788	511
Theft From Coin Machine	46		10	2	15	60
Theft From Motor Vehicle	306		157	151	98	137
Theft of Motor Vehicle Parts	53		59	96	42	50
Theft - All Other Larceny	1,225		292	1,276	293	354
Crimes Against Society						
Drug/Narcotic Violations	741	648	573	743	358	282
Drug/Narcotics Equipment Violations	323	342	158	248	108	147
Gambling - Betting/Wagering	2	o	0	1	2	0
Gambling - Operating/Promoting	6		0	1	О	o
Gambling Equipment Violations	12		0	1	1	0
Gambling - Sports Tampering	0		0	0	О	0
Pornography/Obscene Material	3	6	0	0	9	1
Prostitution	4	0	0	3	1	3
Prostitution - Assisting/Promoting	1	0	0	0	0	1
Weapon Law Violations	94		16		40	34
Total Group A Offenses	13,529	29,441	6,624	4,579	4,005	8,643
	.,		-,	,- 0	, , , , ,	



	Offens	e Loca	ation			
	Highway/ Road/Alley	Hotel	Jail/ Prison	Lake/ Waterway	Liquor Store	Parking Lot/ Garage
Crimes Against Persons						
Murder	71	6	1	2	0	29
Negligent Manslaughter	2	o	0	o	0	2
Kidnaping/Abduction	191	40	1	o	0	82
Forcible Rape	96	102	4	2	0	
Forcible Sodomy	21	10	14	1	0	13
Sexual Assault w/Object	10	5	6	o	0	8
Forcible Fondling	123	35	26	10	3	50
Incest	0	o	0	o	0	o
Statutory Rape	15	20	0	3	0	18
Aggravated Assault	5,177	308	152	35	23	2,180
Simple Assault	7,628	1,235	658	68	48	4,964
Intimidation	1,819	253	37	10	10	1,017
Stalking	163	17	0	o	4	64
Crimes Against Property						
Arson	56	10	0	1	0	57
Bribery	6	1	4	o	0	2
Burglary	108	702	5	24	43	455
Counterfeiting/Forgery	400	50	13	o	98	109
Destruction/Damage/Vandalism	3,970	633	189	45	40	7,716
Embezzlement	8	44	1	1	4	22
Extortion/Blackmail	3	1	1	o	1	7
Fraud - False Pretenses	396	103	8	1	29	261
Fraud - Credit Card/ATM	12	49	3	0	29	30
Fraud - Impersonation	1,042	44	28	4	3	220
Fraud - Welfare	0	1	0	0	0	1
Fraud - Wire	0	3	0	0	0	1
Motor Vehicle Theft	1,098	148	4	11	2	2,803
Robbery	2,046	159	3	3	19	1,403
Stolen Property Offenses	339	11	3	0	0	81
Theft - Pocket-picking	48	7	2	0	1	29
Theft - Purse-snatching	63	0	0	1	1	80
Theft - Shoplifting	35	3	2	0	170	37
Theft From Building	42	934	22	6	16	
Theft From Coin Machine	5	135	0		0	
Theft From Motor Vehicle	2,088		2	72	6	
Theft of Motor Vehicle Parts	788	67	0	21	1	4,692
Theft - All Other Larceny	1,290	387	14	179	19	2,632
Crimes Against Society						
Drug/Narcotic Violations	23,493		870		15	
Drug/Narcotics Equipment Violations	12,391	586	149		6	2,438
Gambling - Betting/Wagering	8	0	0	0	0	7
Gambling - Operating/Promoting	11	0	0	0	0	1
Gambling Equipment Violations	27	0	1	0	0	[7
Gambling - Sports Tampering	0	0	0	0	0	
Pornography/Obscene Material	9	5	0	0	0	'
Prostitution	1,512	356	1	0	0	
Prostitution - Assisting/Promoting	52	29	0	0	0	11
Weapon Law Violations	2,714	73	34		1	631
Total Group A Offenses	69,376	7,693	2,258	638	592	48,306



	Offe	nse Lo	cation				
	Rental Storage Facility	Residence	Restaurant	School or College	Service Station	Specialty Store	Other
Crimes Against Persons	1 dollity	residence	Restaurant	Conege	Gtation	Otore	Other
Murder	1	226	4	0	0	1	8
Negligent Manslaughter	0	15	0	0	0	o	0
Kidnaping/Abduction	0	838	7	13	9	6	32
Forcible Rape	2	1,411	2	15	0	l ol	98
Forcible Sodomy	1	361	1	3	1	1	18
Sexual Assault w/Object	2	177	4	7	0	2	6
Forcible Fondling	1	1,413	33	199	6	14	105
Incest	0	50	О	0	0	l o	3
Statutory Rape	0	465	1	6	1	1	45
Aggravated Assault	20	19,678	209	202	153	105	553
Simple Assault	100	63,727	896	2,906	392	321	1,755
Intimidation	39	21,242	528	668		252	1,015
Stalking	2	1,010	32	24	10	21	80
Crimes Against Property							
Arson	3	880	7	20	3	9	34
Bribery	0	5	0	0	0	o	4
Burglary	806	45,732	563	298	222	980	1,575
Counterfeiting/Forgery	1	694	612	51	228	284	603
Destruction/Damage/Vandalism	244	35,266	586	690	280	725	1,880
Embezzlement	2	92	372	2	74	271	147
Extortion/Blackmail	0	64	0	0	0	1	9
Fraud - False Pretenses	18	2,234	608	14	202	575	769
Fraud - Credit Card/ATM	2	1,159	381	17	516	346	1,325
Fraud - Impersonation	2	1,698	29	15	35	108	988
Fraud - Welfare	0	7	0	0	0	o	1
Fraud - Wire	0	335	4	1	1	24	122
Motor Vehicle Theft	47	7,219	73	22	138	163	425
Robbery	4	2,310	244	35	156	134	281
Stolen Property Offenses	2	215	8	5	6	37	41
Theft - Pocket-picking	0	93	12	19	4	7	36
Theft - Purse-snatching	0	60	8	3	6	2	17
Theft - Shoplifting	1	74	44	8	617	2,087	284
Theft From Building	178	18,657	1,148	1,466	190	765	1,245
Theft From Coin Machine	2	27	6	20	16	63	111
Theft From Motor Vehicle	36	12,955	298	133	234	147	1,088
Theft of Motor Vehicle Parts	37	6,665	54	28	130	167	727
Theft - All Other Larceny	152	23,587	568	382	709	754	2,575
Crimes Against Society							
Drug/Narcotic Violations	26	10,897	236	949	296	123	1,006
Drug/Narcotics Equipment Violations	20	6,158	94	214	140	59	363
Gambling - Betting/Wagering	0	31	0	10	0	0	2
Gambling - Operating/Promoting	0	15	1	1	1	0	2
Gambling Equipment Violations	0	39	1	4	0	0	2
Gambling - Sports Tampering	0	1	0	1	0	0	0
Pornography/Obscene Material	2	322	0	20	1	1	50
Prostitution	0	41	1	1	2	2	12
Prostitution - Assisting/Promoting	0	16	0	0	0	0	2
Weapon Law Violations	3	1,729	50	275	26	21	154
Total Group A Offenses	1,756	289,890	7,725	8,747	4,942	8,579	19,598



	Offe	nse Lo	cation				
	Abandon Structure	Amusement Park	Stadium/ Fairgrounds	ATM not at Bank	Auto Dealership	Camp	Daycare Facility
Crimes Against Persons	Otradiare	Turk	r angrounds	not at Bank	Dealership	Odinp	1 donney
Murder		0	0	0	0	0	0
Negligent Manslaughter		o o	0	о	o	0	0
Kidnaping/Abduction		o o	0	1	o	0	0
Forcible Rape	3	0	0) о	o	3	0
Forcible Sodomy) o	0) о	o	0	0
Sexual Assault w/Object		o o	0	о	o	0	0
Forcible Fondling) o	2	о	o	1	1
Incest) o	0	0	o	0	0
Statutory Rape		o o	0	о	o	0	0
Aggravated Assault	1	2	4) о	o	4	2
Simple Assault		8	27	5	8	14	11
Intimidation		0	3	0	10	1	10
Stalking		o o	0) о	o	0	0
Crimes Against Property							
Arson	6	0	0	0	0	0	0
Bribery		0	0	0	0	0	0
Burglary	23	1	3	1	32	32	11
Counterfeiting/Forgery		1	2	6	5	5	1
Destruction/Damage/Vandalism	17	1	5	1	42	42	14
Embezzlement		1	1	0	6	6	1
Extortion/Blackmail		o o	0) о	1	1	0
Fraud - False Pretenses		2	1	4	22	22	1
Fraud - Credit Card/ATM		0	1	46	2	2	o
Fraud - Impersonation		0	2	2	6	6	О
Fraud - Welfare		0	0	0	o	0	o
Fraud - Wire		0	0) о	o	0	0
Motor Vehicle Theft		o o	2) о	65	5	1
Robbery	1	1	2	5	o	0	0
Stolen Property Offenses		o o	0) о	o	0	0
Theft - Pocket-picking		o o	3) о	o	0	0
Theft - Purse-snatching) o	1) о	o	0	0
Theft - Shoplifting		o o	2) о	o	0	0
Theft From Building		3	11	1	10	10	10
Theft From Coin Machine		1	0	о	1	1	0
Theft From Motor Vehicle) o	1	о	17	17	0
Theft of Motor Vehicle Parts) o	1	0	78	78	2
Theft - All Other Larceny	15	5 4	24	2	15	15	8
Crimes Against Society							
Drug/Narcotic Violations	3	3 2	8	0	0	0	2
Drug/Narcotics Equipment Violations	1	1	4	0	2	2	1
Gambling - Betting/Wagering		0	0	0	o	0	0
Gambling - Operating/Promoting		0	0	0	0	0	0
Gambling Equipment Violations		0	0) о	0	0	0
Gambling - Sports Tampering		o o	0) о	0	0	0
Pornography/Obscene Material		0	0	0	o	0	1
Prostitution		0	0	0	o	0	0
Prostitution - Assisting/Promoting		0	0	0	o	0	0
Weapon Law Violations	1	0	2	0	o	0	0
Total Group A Offenses	85	28	112	74	322	267	77

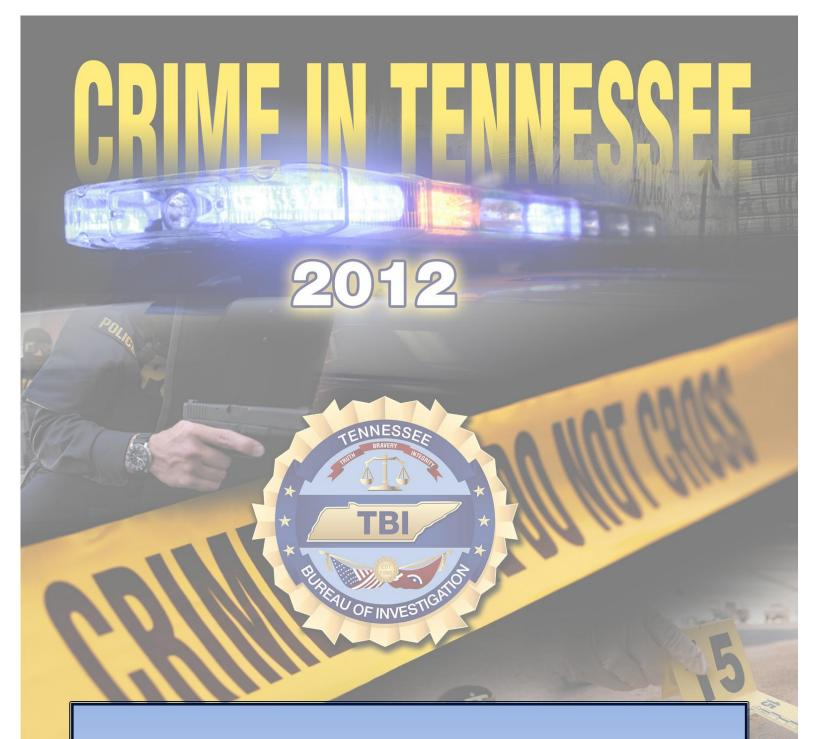


Murder		Offe	nse Lo	cation				
Murder						Military		Post Area
Negligent Manslaughter (0 0 0 0 0 0 0 0 0 0 0 0 0 0 0 0 0 0 0	Crimes Against Persons	Terminal	1 acmity	racility	Site	Ilistallation	riayground	Rest Area
Negligent Manslaughter (0 0 0 0 0 0 0 0 0 0 0 0 0 0 0 0 0 0 0	Murder	0	0	0	0	0	1	0
Kidnapin/Abduction	Negligent Manslaughter		0	0	l 0	l 0	l 0	0
Forcible Rape	1		o	0	0	0	3	0
Forcible Sodomy Sexual Assault w/Object O O O O O O O O O O O O O O O O O O O			0	0	l 0	l 0	5	0
Sexual Assault W/Object O	1		0	0	l 0	l 0	1	0
Forcible Fondling 0 0 0 0 0 1 7 0 0 0 0 0 0 0 0 0			0	0	l 0	l 0	1	0
Incest			o	0	0	1	7	0
Aggravated Assault	Incest	0	o	0	l 0	о	l 0	0
Aggravated Assault			0	0	l 0	l 0	3	0
Simple Assault		1	0	0	1 1	l 0	36	0
Intimidation 1	1	1	1	0	9	l 0	85	2
Stalking		1	1	0	9	l 0	l	
Arson	Stalking		0	0	l 0	l 0	l	
Bribery Descripting/Forgery Descripting	Crimes Against Property							
Burglary	Arson	1	3	0	0	0	2	0
Counterfeiting/Forgery	Bribery	0	0	0	о	о) о	0
Destruction/Damage/Vandalism	Burglary	5	32	0	19) о	13	1
Destruction/Damage/Vandalism	Counterfeiting/Forgery	1	0	0	1	о	О (0
Embezzlement 0 0 0 0 7 0 0 0 0 0 0 0 0 0 0 0 0 0 0		6	26	0	29	о	104	4
Fraud - False Pretenses	Embezzlement	0	0	0	7	о	О (0
Fraud - Credit Card/ATM	Extortion/Blackmail	0	О	0	о	о	О (0
Fraud - Impersonation	Fraud - False Pretenses	0	О	0	о	о	О (0
Fraud - Welfare 0	Fraud - Credit Card/ATM	0	О	1	о	о	О (0
Fraud - Wire	Fraud - Impersonation	0	О	0	о	о	О (1
Motor Vehicle Theft 1 10 0 7 1 7 0 Robbery 0 0 0 0 0 0 12 0 Stolen Property Offenses 0 0 0 0 1 0 3 0 Theft - Pocket-picking 1 0 0 0 0 0 0 1 0 Theft - Purse-snatching 0	Fraud - Welfare	0	О	0	о	о	О (0
Robbery 0 0 0 0 0 0 0 12 0 0 0 0 0 0 12 0 0 0 0 0 0 0 0 0	Fraud - Wire	0	О	0	о	о	О (0
Stolen Property Offenses	Motor Vehicle Theft	1	10	0	7	1	7	0
Theft - Pocket-picking	Robbery	0	О	0) о) о	12	0
Theft - Pocket-picking	Stolen Property Offenses	0	О	0	1	о	3	0
Theft - Shoplifting 0 0 0 0 0 0 0 0 0 0 0 0 0 0 0 0 0 0 0	Theft - Pocket-picking	1	0	0) о) о	1	0
Theft From Building 3	Theft - Purse-snatching	0	О	0) о) о	2	1
Theft From Coin Machine 1 0 0 0 0 2 1 Theft From Motor Vehicle 6 2 0 4 1 45 3 Theft of Motor Vehicle Parts 1 3 0 0 3 0 3 0 0 3 0 0 3 0	Theft - Shoplifting	0	О	0) о) о) о	0
Theft From Coin Machine 1 0 0 0 0 2 1 Theft From Motor Vehicle 6 2 0 4 1 45 3 Theft of Motor Vehicle Parts 1 3 0 0 3 0 3 0 0 3 0 0 3 0	Theft From Building	3	27	0	22) о	7	0
Theft of Motor Vehicle Parts 1 3 0 3 0 3 0 Theft - All Other Larceny 19 65 1 36 1 52 1 Crimes Against Society Drug/Narcotic Violations 0 1 1 2 0 69 0 Drug/Narcotics Equipment Violations 0 0 0 0 0 0 35 0 Gambling - Betting/Wagering 0	Theft From Coin Machine	1	0	0	о	о	2	1
Theft - All Other Larceny	Theft From Motor Vehicle	6	2	0	4	1	45	3
Crimes Against Society Drug/Narcotic Violations 0 1 1 2 0 69 0 Drug/Narcotics Equipment Violations 0 0 0 0 0 0 35 0 Gambling - Betting/Wagering 0 <t< td=""><td>Theft of Motor Vehicle Parts</td><td>1</td><td>3</td><td>0</td><td>3</td><td> о</td><td>3</td><td>0</td></t<>	Theft of Motor Vehicle Parts	1	3	0	3	о	3	0
Drug/Narcotic Violations 0 1 1 2 0 69 0 Drug/Narcotics Equipment Violations 0 0 0 0 0 35 0 Gambling - Betting/Wagering 0	Theft - All Other Larceny	19	65	1	36	1	52	1
Drug/Narcotics Equipment Violations 0 0 0 0 0 35 0 Gambling - Betting/Wagering 0 <td>Crimes Against Society</td> <td></td> <td></td> <td></td> <td></td> <td></td> <td></td> <td></td>	Crimes Against Society							
Gambling - Betting/Wagering 0	Drug/Narcotic Violations	0	1	1	2	0	69	0
Gambling - Operating/Promoting 0 <td< td=""><td>Drug/Narcotics Equipment Violations</td><td>0</td><td>0</td><td>0</td><td> о</td><td> о</td><td>35</td><td>0</td></td<>	Drug/Narcotics Equipment Violations	0	0	0	о	о	35	0
Gambling - Operating/Promoting 0 <td< td=""><td>Gambling - Betting/Wagering</td><td>0</td><td>0</td><td>0</td><td>) о</td><td> о</td><td>) о</td><td>0</td></td<>	Gambling - Betting/Wagering	0	0	0) о	о) о	0
Gambling Equipment Violations 0 <t< td=""><td>Gambling - Operating/Promoting</td><td>0</td><td>0</td><td>0</td><td>0</td><td>0</td><td>0</td><td>0</td></t<>	Gambling - Operating/Promoting	0	0	0	0	0	0	0
Gambling - Sports Tampering 0 12 0 Weapon Law Violations 0 0 0 0 0 0 0 0 0 12 0	Gambling Equipment Violations	0	0	0	0	0	0	0
Pornography/Obscene Material 0 12 0 Weapon Law Violations 0 0 0 0 0 0 0 12 0	Gambling - Sports Tampering	0	0	0	0	0	0	0
Prostitution 0 12 0 Weapon Law Violations 0 0 0 0 0 0 12 0	Pornography/Obscene Material	0	0	0	0	0	0	0
Weapon Law Violations 0 0 0 0 0 12 0	Prostitution	0	0	0	0	0	0	0
Weapon Law Violations 0 0 0 0 0 12 0	Prostitution - Assisting/Promoting	0	0	0	0	0	0	0
	Weapon Law Violations	0	0	0	0	0	12	0
	Total Group A Offenses	48	171	3	150	4	526	16



	Off	ense L	ocatio	n			
	School - Coll/Univ	School - Elem/Sec	Shelter	Shopping Mall	Tribal Lands	Community Center	Movie Theater
Crimes Against Persons	3011/01111	Ziolii/ Coc	CHOICH	Men	Larido	Some	moutor
Murder	0	0	0	0	0	0	0
Negligent Manslaughter	0	0	0	0	0	o	0
Kidnaping/Abduction	1	4	0	0	0	0	0
Forcible Rape	4	5	0	0	0	0	0
Forcible Sodomy	1	3	0	0	0	0	0
Sexual Assault w/Object	0	2	0	0	0	0	0
Forcible Fondling	0	132	1	0	0	0	0
Incest	0	0	0	0	0	0	0
Statutory Rape	0	0	0	0	0	0	0
Aggravated Assault	29	74	1	9	0	o	0
Simple Assault	121	1,132	13	22	0	0	0
Intimidation	77	219	1	4	0	o	0
Stalking	10	1	o	2	0	o	0
Crimes Against Property							
Arson	2	6	0	0	0	0	0
Bribery	0	0	0	0	0	0	0
Burglary	61	91	1	4	0	3	0
Counterfeiting/Forgery	13	15	o	3	0	o	0
Destruction/Damage/Vandalism	65	182	2	6	0	o	0
Embezzlement	1	4	o	8	0	o	0
Extortion/Blackmail	1	1	o	0	0	o	0
Fraud - False Pretenses	5	2	o	3	0	o	0
Fraud - Credit Card/ATM	19	2	o	4	0	o	0
Fraud - Impersonation	5	1	o	1	0	o	0
Fraud - Welfare	0	o	o	0	0	o	0
Fraud - Wire	0	o	o	О	0	o	0
Motor Vehicle Theft	3	6	o	О	0	o	0
Robbery	8	10	1	3	0	o	0
Stolen Property Offenses	2	1	o	О	0	o	0
Theft - Pocket-picking	1	10	o	О	0	o	0
Theft - Purse-snatching	0	1	o	О	0	o	0
Theft - Shoplifting	0	1	0	104	0	o	0
Theft From Building	358	512	10		0	3	0
Theft From Coin Machine	2	1	o	4	0	o	0
Theft From Motor Vehicle	17	39	o	9	0	1	0
Theft of Motor Vehicle Parts	6	8	o	2	0	o	0
Theft - All Other Larceny	120	108	5	6	0	1	0
Crimes Against Society							
Drug/Narcotic Violations	64	373	4	10	0	1	0
Drug/Narcotics Equipment Violations	21	106		2	0		0
Gambling - Betting/Wagering	0	1	0	0	0	o	0
Gambling - Operating/Promoting	0	0	0	0	0	-	0
Gambling Equipment Violations	0	1	0	0	0		0
Gambling - Sports Tampering	0	1	0	0	0	1	0
Pornography/Obscene Material	0	15	ا	0	0	1	n
Prostitution		ام	ا	0	0		0
Prostitution - Assisting/Promoting		ا	ا	0	0	١	0
Weapon Law Violations	14	88	o	2	0	"	0
Total Group A Offenses	1,031	3,158	41	228	0		0
Total Gloup A Olichses	1,031	3,130	"'	220	U	ا ا	U





STATEWIDE REPORTS ARRESTEES

Provider Crimos Against Persons Murder 258 234 24 161 1 0 0 0 0		Arre	stee	Sex	and	Race	,		
Winder 258 234 24 161 1 0 0 0					African		Native		
Narder Negligent Manslaughter 258 234 24 161 1 0 0 0 Negligent Manslaughter 24 15 9 7 0 0 0 0 0 0 0 0 0	Crimes Against Barrage	Total	Male	Female	American	Asian	American	Unknown	White
Negligent Manslaughter		250	224	24	1/1	1	0	0	0/
Kdnapping/Abduction			1					_	96
Forcible Rape			1			1			17
Forcible Sodomy									279
Sexual Assault W/Object	F		1			1		_	198
Forcible Fondling 434 415 19 149 2 0 0 0 2 2 1 10 0 0 0 0 0 2 2 1 20 1 0 0 0 0 0 0 0 0	, ,		1		_				21
Incest	<u> </u>		1		_	1			25
Statutory Rape	-		1						283
Aggravated Assault					_		_		21
Simple Assault						1			173
Intrindation 3,343 2,480 863 1,232 28						1			8,387
Stalking						1			
Arson						1			2,079
Arson		280	241	39	82	4	T	2	191
Bribery		220	105	25	7.4	0	1	1	144
Burglary			1		_				
Counterfeiting/Forgery	1			_		1			4 405
Destruction/Damage/Vandalism						1			
Embezzlement						1			1,358
Extortion/Blackmail 27 19 8 9 0 0 0 0	_					1	-		2,861
Fraud - False Pretenses						1			491
Fraud - Credit Card/ATM 768 384 384 124 3 1 1 6 Fraud - Impersonation 1,676 1,151 525 640 5 1 23 1,0 Fraud - Welfare 98 25 73 11 0 0 1 Fraud - Wire 14 11 3 3 0 0 0 Motor Vehicle Theft 2,089 1,666 423 584 6 2 14 1,4 Robbery 2,168 1,925 243 1,402 5 2 3 7 Stolen Property Offense 752 590 162 310 3 1 8 4 Theft - Purse Snatching 47 30 17 17 0 0 0 0 Theft - Purse Snatching 47 30 17 17 0 0 0 0 0 15,8 4 4 17 17 0 0						1			18
Fraud - Impersonation						1			
Fraud - Welfare 98 25 73 11 0 0 1 Fraud - Wire 14 11 3 3 0 0 0 Motor Vehicle Theft 2,089 1,666 423 584 6 2 14 1,4 Robbery 2,168 1,925 243 1,402 5 2 3 7 Stolen Property Offense 752 590 162 310 3 1 8 4 Theft - Pocket Picking 153 87 66 99 0 0 0 Theft - Purse Snatching 47 30 17 17 0 0 0 Theft - Purse Snatching 3,407 2,207 1,200 626 7 3 12 2,7 Theft from Building 3,407 2,207 1,200 626 7 3 12 2,7 Theft from Motor Vehicle 1,888 1,647 241 440 6						1			639
Fraud - Wire	· ·								
Motor Vehicle Theft 2,089 1,666 423 584 6 2 14 1,4 Robbery 2,168 1,925 243 1,402 5 2 3 7 Stolen Property Offense 752 590 162 310 3 1 8 4 Theft - Pocket Picking 153 87 66 99 0 0 0 0 Theft - Purse Snatching 47 30 17 17 0 0 0 0 Theft - Shoplifting 23,880 10,607 13,273 7,761 114 39 69 15,8 Theft from Building 3,407 2,207 1,200 626 7 3 12 2,7 Theft from Motor Vehicle 1,888 1,647 241 440 6 5 6 1,4 Theft - All Other Larceny 5,380 4,073 1,307 1,473 16 3 13 3,8 Crimes			1					1	86
Robbery 2,168 1,925 243 1,402 5 2 3 7 Stolen Property Offense 752 590 162 310 3 1 8 4 Theft - Pocket Picking 153 87 66 99 0 0 0 0 Theft - Purse Snatching 47 30 17 17 0 0 0 0 Theft - Shoplifting 23,880 10,607 13,273 7,761 114 39 69 15,8 Theft from Building 3,407 2,207 1,200 626 7 3 12 2,7 Theft from Coin Machine 94 77 17 26 0 0 0 0 15,88 1,647 241 440 6 5 6 1,4 14 140 6 5 6 1,4 14 140 6 5 6 1,4 14 140 6 5 6 1,4			1		_				11
Stolen Property Offense 752 590 162 310 3 1 8 4 Theft - Pocket Picking 153 87 66 99 0 0 0 Theft - Purse Snatching 47 30 17 17 0 0 0 Theft - Shoplifting 23,880 10,607 13,273 7,761 114 39 69 15,8 Theft from Building 3,407 2,207 1,200 626 7 3 12 2,7 Theft from Coin Machine 94 77 17 26 0 0 0 Theft from Motor Vehicle 1,888 1,647 241 440 6 5 6 1,4 Theft of Motor Vehicle Parts 408 363 45 77 0 0 2 3 Theft of Motor Vehicle Parts 408 363 45 77 0 0 2 3 Theft of Motor Vehicle Parts 43,018 33,031 <td></td> <td>,</td> <td></td> <td></td> <td></td> <td>1</td> <td></td> <td></td> <td>756</td>		,				1			756
Theft - Pocket Picking 153 87 66 99 0 0 0 Theft - Purse Snatching 47 30 17 17 0 0 0 Theft - Shoplifting 23,880 10,607 13,273 7,761 114 39 69 15,8 Theft from Building 3,407 2,207 1,200 626 7 3 12 2,7 Theft from Coin Machine 94 77 17 26 0 0 0 0 Theft from Motor Vehicle 1,888 1,647 241 440 6 5 6 1,4 Theft of Motor Vehicle Parts 408 363 45 77 0 0 2 3 Theft - All Other Larceny 5,380 4,073 1,307 1,473 16 3 13 3,8 Crimes Against Society Drug/Narcotic Violations 43,018 33,031 9,987 16,220 164 62 167						1			430
Theft - Purse Snatching 47 30 17 17 0 0 0 Theft - Shoplifting 23,880 10,607 13,273 7,761 114 39 69 15,8 Theft from Building 3,407 2,207 1,200 626 7 3 12 2,7 Theft from Coin Machine 94 77 17 26 0 0 0 Theft from Motor Vehicle 1,888 1,647 241 440 6 5 6 1,4 Theft of Motor Vehicle Parts 408 363 45 77 0 0 2 3 Theft - All Other Larceny 5,380 4,073 1,307 1,473 16 3 13 3,8 Crimes Against Society Drug/Narcotic Violations 43,018 33,031 9,987 16,220 164 62 167 26,4 Drug/Narcotic Equipment Violations 10,180 7,079 3,101 2,587 31 <t< td=""><td></td><td></td><td></td><td></td><td></td><td></td><td></td><td></td><td></td></t<>									
Theft - Shoplifting 23,880 10,607 13,273 7,761 114 39 69 15,8 Theft from Building 3,407 2,207 1,200 626 7 3 12 2,7 Theft from Coin Machine 94 77 17 26 0 0 0 0 Theft from Motor Vehicle 1,888 1,647 241 440 6 5 6 1,4 Theft of Motor Vehicle Parts 408 363 45 77 0 0 0 2 3 Theft - All Other Larceny 5,380 4,073 1,307 1,473 16 3 13 3,8 Theft - All Other Larceny 6,380 4,073 1,307 1,473 16 3 13 13 3,8 Theft - All Other Larceny 6,380 4,073 1,307 1,473 16 10 0 0 0 0 0 0 0 0 0 0 0 0 0 0 0 0 0	_				I			_	54
Theft from Building 3,407 2,207 1,200 626 7 3 12 2,7 Theft from Coin Machine 94 77 17 26 0 0 0 Theft from Motor Vehicle 1,888 1,647 241 440 6 5 6 1,4 Theft of Motor Vehicle Parts 408 363 45 77 0 0 2 3 3 1 3	_								30
Theft from Coin Machine 94 77 17 26 0 0 0 Theft from Motor Vehicle 1,888 1,647 241 440 6 5 6 1,4 Theft of Motor Vehicle Parts 408 363 45 77 0 0 2 3 Theft - All Other Larceny 5,380 4,073 1,307 1,473 16 3 13 3,8 Crimes Against Society Drug/Narcotic Violations 43,018 33,031 9,987 16,220 164 62 167 26,4 Drug/Narcotic Equipment Violations 10,180 7,079 3,101 2,587 31 7 37 7,5 Gambling-Betting/Wagering 205 193 12 167 1 0 0 Gambling-Operating/Promoting 26 22 4 14 0 0 0 Gambling-Sports Tampering 0 0 0 0 0 0 0 <td></td> <td></td> <td></td> <td></td> <td></td> <td>1</td> <td></td> <td></td> <td></td>						1			
Theft from Motor Vehicle 1,888 1,647 241 440 6 5 6 1,4 Theft of Motor Vehicle Parts 408 363 45 77 0 0 2 3 Theft - All Other Larceny 5,380 4,073 1,307 1,473 16 3 13 3,8 Crimes Against Society Drug/Narcotic Violations 43,018 33,031 9,987 16,220 164 62 167 26,4 Drug/Narcotic Equipment Violations 10,180 7,079 3,101 2,587 31 7 37 7,5 Gambling-Betting/Wagering 205 193 12 167 1 0 0 Gambling-Operating/Promoting 26 22 4 14 0 0 0 Gambling-Sports Tampering 0 0 0 0 0 0 0 Pornography/Obscene Materials 129 103 26 26 1 0 1									
Theft of Motor Vehicle Parts 408 363 45 77 0 0 2 3 Theft - All Other Larceny 5,380 4,073 1,307 1,473 16 3 13 3,8 Crimes Against Society Drug/Narcotic Violations 43,018 33,031 9,987 16,220 164 62 167 26,4 Drug/Narcotic Equipment Violations 10,180 7,079 3,101 2,587 31 7 37 7,5 Gambling-Betting/Wagering 205 193 12 167 1 0 0 Gambling-Operating/Promoting 26 22 4 14 0 0 0 Gambling-Equipment Violation 40 36 4 36 0 0 0 Gambling-Sports Tampering 0 0 0 0 0 0 0 Pornography/Obscene Materials 129 103 26 26 1 0 1 1 <td></td> <td></td> <td>1</td> <td></td> <td></td> <td></td> <td>_</td> <td>_</td> <td>68</td>			1				_	_	68
Theft - All Other Larceny 5,380 4,073 1,307 1,473 16 3 13 3,88 Crimes Against Society Drug/Narcotic Violations 43,018 33,031 9,987 16,220 164 62 167 26,4 Drug/Narcotic Equipment Violations 10,180 7,079 3,101 2,587 31 7 37 7,5 Gambling-Betting/Wagering 205 193 12 167 1 0 0 Gambling-Operating/Promoting 26 22 4 14 0 0 0 Gambling-Equipment Violation 40 36 4 36 0 0 0 Gambling-Sports Tampering 0 0 0 0 0 0 0 Pornography/Obscene Materials 129 103 26 26 1 0 1 1 Prostitution 1,693 788 905 859 22 3 93 7 <t< td=""><td></td><td></td><td></td><td></td><td></td><td>1</td><td></td><td></td><td>1,431</td></t<>						1			1,431
Crimes Against Society Drug/Narcotic Violations 43,018 33,031 9,987 16,220 164 62 167 26,4 Drug/Narcotic Equipment Violations 10,180 7,079 3,101 2,587 31 7 37 7,5 Gambling-Betting/Wagering 205 193 12 167 1 0 0 0 Gambling-Operating/Promoting 26 22 4 14 0 0 0 0 Gambling-Equipment Violation 40 36 4 36 0 0 0 0 Gambling-Sports Tampering 0 0 0 0 0 0 0 0 0 Pornography/Obscene Materials 129 103 26 26 1 0 1 1 Prostitution 1,693 788 905 859 22 3 93 7 Prostitution-Assisting/Promoting 89 65 24 49 2						1			329 3,875
Drug/Narcotic Violations 43,018 33,031 9,987 16,220 164 62 167 26,4 Drug/Narcotic Equipment Violations 10,180 7,079 3,101 2,587 31 7 37 7,5 Gambling-Betting/Wagering 205 193 12 167 1 0 0 Gambling-Operating/Promoting 26 22 4 14 0 0 0 Gambling-Equipment Violation 40 36 4 36 0 0 0 Gambling-Sports Tampering 0 0 0 0 0 0 Pornography/Obscene Materials 129 103 26 26 1 0 1 1 Prostitution 1,693 788 905 859 22 3 93 7 Prostitution-Assisting/Promoting 89 65 24 49 2 2 0	-	5,380	4,073	1,307	1,473	10	3	13	3,875
Drug/Narcotic Equipment Violations 10,180 7,079 3,101 2,587 31 7 37 7,5 Gambling-Betting/Wagering 205 193 12 167 1 0 0 Gambling-Operating/Promoting 26 22 4 14 0 0 0 Gambling-Equipment Violation 40 36 4 36 0 0 0 Gambling-Sports Tampering 0 0 0 0 0 0 Pornography/Obscene Materials 129 103 26 26 1 0 1 1 Prostitution 1,693 788 905 859 22 3 93 7 Prostitution-Assisting/Promoting 89 65 24 49 2 2 0		42 O10	22 021	0.007	16 220	14.1	42	167	26 405
Gambling-Betting/Wagering 205 193 12 167 1 0 0 Gambling-Operating/Promoting 26 22 4 14 0 0 0 Gambling-Equipment Violation 40 36 4 36 0 0 0 Gambling-Sports Tampering 0 0 0 0 0 0 0 Pornography/Obscene Materials 129 103 26 26 1 0 1 1 Prostitution 1,693 788 905 859 22 3 93 7 Prostitution-Assisting/Promoting 89 65 24 49 2 2 0						l .			
Gambling-Operating/Promoting 26 22 4 14 0 0 0 Gambling-Equipment Violation 40 36 4 36 0 0 0 Gambling-Sports Tampering 0 0 0 0 0 0 0 Pornography/Obscene Materials 129 103 26 26 1 0 1 1 Prostitution 1,693 788 905 859 22 3 93 7 Prostitution-Assisting/Promoting 89 65 24 49 2 2 0									
Gambling-Equipment Violation 40 36 4 36 0 0 0 Gambling-Sports Tampering 0 0 0 0 0 0 0 0 Pornography/Obscene Materials 129 103 26 26 1 0 1 1 Prostitution 1,693 788 905 859 22 3 93 7 Prostitution-Assisting/Promoting 89 65 24 49 2 2 0									37
Gambling-Sports Tampering 0 <td></td> <td></td> <td>1</td> <td></td> <td></td> <td>1</td> <td></td> <td>_</td> <td>12</td>			1			1		_	12
Pornography/Obscene Materials 129 103 26 26 1 0 1 1 Prostitution 1,693 788 905 859 22 3 93 7 Prostitution-Assisting/Promoting 89 65 24 49 2 2 0			1			1			4
Prostitution 1,693 788 905 859 22 3 93 7 Prostitution-Assisting/Promoting 89 65 24 49 2 2 0			l						0
Prostitution-Assisting/Promoting 89 65 24 49 2 2 0						1			101
			1			1			716
Western 100						1			36
									1,658 106,336



		Arro	ctoo	Λα	_				
			stee						
0: 4 : 10	Total	Under 18	18-24	25-34	35-44	45-54	55-64	Over 64	Unknown
Crimes Against Persons							- 10	_	
Murder	258	5	99	65	41	29	12	7	0
Negligent Manslaughter	24	3	8	9	0	1	3	0	0
Kidnapping/Abduction	446	11	127	150	89	48	19	2	0
Forcible Rape	381	97	85	81	65	34	14	4	1
Forcible Sodomy	37	18	8	5	4	2	0	0	0
Sexual Assault w/Object	29	4	6	6	10	1	2	0	0
Forcible Fondling	434	119	61	80	70	42	38	24	0
Incest	21	4	4	3	5	4	0	1	0
Statutory Rape	247	3	145	76	14	8	0	1	0
Aggravated Assault	14,634	1,255	3,298	4,230	2,757	2,094	757	243	0
Simple Assault	30,755	4,787	6,961	8,270	5,596	3,713	1,138	290	0
Intimidation	3,343	450	697	886	620	479	163	48	0
Stalking	280	5	46	75	68	51	27	8	0
Crimes Against Property	000	77	4.4	0.5	00	0.0			0
Arson	220	77	46	35	28	23	6	5	0
Bribery	14	0	4	7	915	2	0	0	0
Burglary	6,975	1,051	2,444	1,939		471	126	28	1
Counterfeiting/Forgery	2,004	32	529	752	463	186	38	4	0
Destruction/Damage/Vandalism	4,606	1,168	1,408	1,044	549	317	102	18	0
Embezzlement	725	10	261	230	128	78	17	1	0
Extortion/Blackmail	27	1	14	7	3	2	0	0	0
Fraud - False Pretenses Fraud - Credit Card/ATM	1,589 768	23 24	324 240	592 242	358 188	212 59	63 15	16	1
	1,676	77	501	623	304	137	30	0 4	0
Fraud - Impersonation Fraud - Welfare	98	0	8	42	25	18	4	1	0
Fraud - Wellale Fraud - Wire	14	1	4	2	5	10	1		0
Motor Vehicle Theft	2,089	278	549	638	379	202	36	7	0
Robbery	2,168	412	855	540	215	116	27	3	0
Stolen Property Offense	752	69	215	252	123	77	11	5	0
Theft - Pocket Picking	153	29	38	38	20	17	10	1	0
Theft - Purse Snatching	47	6	12	20	9	0	0		0
Theft - Shoplifting	23,880	3,265	7,080	6,507	3.742	2,340	781	165	0
Theft from Building	3,407	436	964	1,098	565	2,340	53	13	1
Theft from Coin Machine	94	21	28	24	8	10	3	0	0
Theft from Motor Vehicle	1,888	310	698	480	240	138	21		0
Theft of Motor Vehicle Parts	408	24	151	107	73	41	12	0	0
Theft - All Other Larceny	5,380	502	1,476	1,648	922	625	179	28	0
Crimes Against Society	0/000		.,	170.10		3_0			
Drug/Narcotic Violations	43,018	2,862	14,930	13,370	6,711	3,852	1,132	160	1
Drug/Narcotic Equipment Violations	10,180	452	3,160	2,882	1,815	1,458	384	29	0
Gambling-Betting/Wagering	205	43	62	38	23	15	16	8	0
Gambling-Operating/Promoting	26	3	2	0	4	7	7	3	0
Gambling-Equipment Violation	40	8	5	8	2	3	11	3	0
Gambling-Sports Tampering	0	0	0	0	0	0	0	0	0
Pornography/Obscene Materials	129	44	19	18	11	7	7	23	0
Prostitution	1,693	4	345	550	399	301	79	15	0
Prostitution-Assisting/Promoting	89	1	24	30	17	13	2	2	0
Weapon Law Violations	3,678	563	1,269	903	433	321	137	52	0
Total Group A Offenses	168,929	18,557	49,210	48,602	28,017	17,832	5,483	1,223	5



Arro	ctoo	Dago	Ν/			
AITE	Stee	Race	- IVI			
				Race		
		African		Native		
Crimes Against Persons	Total	American	Asian	American	Unknown	White
Crimes Against Persons Murder	234	150	1	0	0	0.2
Negligent Manslaughter	234 15	6	1 0	0	0	83 9
Kidnapping/Abduction	384	147	1	0	1	235
Forcible Rape	370	175	2	2	0	191
Forcible Sodomy	370	175	0	1	0	21
Sexual Assault w/Object	27	3	1	0	Ö	23
Forcible Fondling	415	142	2	0	Ö	271
Incest	20	0	0	0	0	20
Statutory Rape	227	67	2	1	2	155
Aggravated Assault	10,776	4,239	56	16	33	6,432
Simple Assault	21,435	8,234	77	44	24	13,056
Intimidation	2,480	862	22	1	3	1,592
Stalking	241	72	4	1	1	163
Crimes Against Property						
Arson	185	57	0	1	1	126
Bribery	11	5	0	0	0	6
Burglary	5,974	2,256	20	12	19	3,667
Counterfeiting/Forgery	1,220	436	4	4	3	773
Destruction/Damage/Vandalism	3,525	1,206	14	4	16	2,285
Embezzlement	345	116	1	1	1	226
Extortion/Blackmail	19	5	0	0	0	14
Fraud - False Pretenses	966	254	5	3	10	694
Fraud - Credit Card/ATM	384	64	0	0	1	319
Fraud - Impersonation	1,151	480	2	1	21	647
Fraud - Welfare	25	0	0	0	1	24
Fraud - Wire	11	2	0	0	0	9
Motor Vehicle Theft	1,666	492	5	2	12	1,155
Robbery	1,925	1,306	5	2	3	609
Stolen Property Offense	590	248	3	1	7	331
Theft - Pocket Picking	87	60	0	0	0	27
Theft - Purse Snatching	30	13	0	0	0	17
Theft - Shoplifting	10,607	3,688	36	22	26	6,835
Theft from Building	2,207	467	5	2	8	1,725
Theft from Coin Machine	77	16	0	0	0	61
Theft from Motor Vehicle	1,647	393	6	3	6	1,239
Theft of Motor Vehicle Parts	363 4,073	70 1,143	0 13	0 2	2 10	291 2,905
Theft - All Other Larceny Crimes Against Society	4,073	1,143	13	2	10	2,903
Drug/Narcotic Violations	33,031	14,015	129	49	137	18,701
Drug/Narcotic Equipment Violations	7,079	2,042	26	6	29	4,976
Gambling-Betting/Wagering	193	160	1	0	0	32
Gambling-Operating/Promoting	22	11	0	0	0	11
Gambling-Equipment Violation	36	35	0	0	0	1
Gambling-Sports Tampering	0	0	0	0	Ö	0
Pornography/Obscene Materials	103	15	1	0	1	86
Prostitution	788	389	13	2	90	294
Prostitution-Assisting/Promoting	65	37	1	1	0	26
Weapon Law Violations	3,369	1,831	14	2	13	1,509
Total Group A Offenses	118,435	45,424	472	186	481	71,872



Arrestee Age - Male										
Orienta Americant Bonnana	Total	Under 18	18-24	25-34	35-44	45-54	55-64	Over 64	Unknown	
Crimes Against Persons		_						_		
Murder	234	5	91	57	39	26	9	7	0	
Negligent Manslaughter	15	2	4	6	0	1	2	0	0	
Kidnapping/Abduction	384	10	108	125	81	43	16	1	0	
Forcible Rape	370	91	84	78	64	34	14	4	1	
Forcible Sodomy	37	18	8	5	4	2	0	0	0	
Sexual Assault w/Object	27	4	5	5	10	1	2	0	0	
Forcible Fondling	415	106	61	77	67	42	38	24	0	
Incest	20	4	3	3	5	4	0	1	0	
Statutory Rape	227	3	133	69	13	8	0	1	0	
Aggravated Assault	10,776	843	2,369	3,103	2,062	1,581	618	200	0	
Simple Assault	21,435	2,851	4,623	5,986	4,073	2,789	879	234	0	
Intimidation	2,480	290	500	669	473	376	135	37	0	
Stalking	241	5	40	66	57	41	24	8	0	
Crimes Against Property										
Arson	185	69	37	28	22	18	6	5	0	
Bribery	11	0	3	5	1	2	0	0	0	
Burglary	5,974	988	2,119	1,575	747	407	116	21	1	
Counterfeiting/Forgery	1,220	26	329	471	230	133	28	3	0	
Destruction/Damage/Vandalism	3,525	980	1,066	751	403	232	82	11	0	
Embezzlement	345	5	141	98	57	32	12	0	0	
Extortion/Blackmail	19	1	11	5	0	2	0	0	0	
Fraud - False Pretenses	966	18	212	325	211	146	42	12	0	
Fraud - Credit Card/ATM	384	11	143	118	74	33	5	0	0	
Fraud - Impersonation	1,151	50	349	429	200	96	24	3	0	
Fraud - Welfare	25	0	3	6	5	10	0	1	0	
Fraud - Wire	11	1	4	1	4	0	1	0	0	
Motor Vehicle Theft	1,666	230	455	473	311	162	28	7	0	
Robbery	1,925	393	758	453	191	104	23	3	0	
Stolen Property Offense	590	61	168	188	93	65	11	4	0	
Theft - Pocket Picking	87	19	18	16	10	15	8	1	0	
Theft - Purse Snatching	30	5	7	12	6	0	0	0	0	
Theft - Shoplifting	10,607	1,510	2,953	2,792	1,684	1,188	412	68	0	
Theft from Building	2,207	332	657	683	319	171	35	9	1	
Theft from Coin Machine	77	11	23	24	8	9	2	0	0	
Theft from Motor Vehicle	1,647	290	630	394	193	119	20	1	0	
Theft of Motor Vehicle Parts	363	23	136	95	65	34	10	0	0	
Theft - All Other Larceny	4,073	428	1,116	1,172	696	492	148	21	0	
Crimes Against Society										
Drug/Narcotic Violations	33,031	2,376	11,988	9,975	4,783	2,865	909	134	1	
Drug/Narcotic Equipment Violations	7,079	352	2,318	1,835	1,164	1,066	317	27	0	
Gambling-Betting/Wagering	193	43	61	37	19	13	13	7	0	
Gambling-Operating/Promoting	22	3	2	0	4	4	6	3	0	
Gambling-Equipment Violation	36	8	5	7	1	3	10	2	0	
Gambling-Sports Tampering	0	0	0	0	0	0	0	0	0	
Pornography/Obscene Materials	103	22	16	18	10	7	7	23	0	
Prostitution	788	2	138	243	188	146	57	14	0	
Prostitution-Assisting/Promoting	65	0	13	25	12	12	2	1	0	
Weapon Law Violations	3,369	496	1,197	826	391	280	129	50	0	
Total Group A Offenses	118,435	12,985	35,105	33,329	19,050	12,814	4,200	948	4	

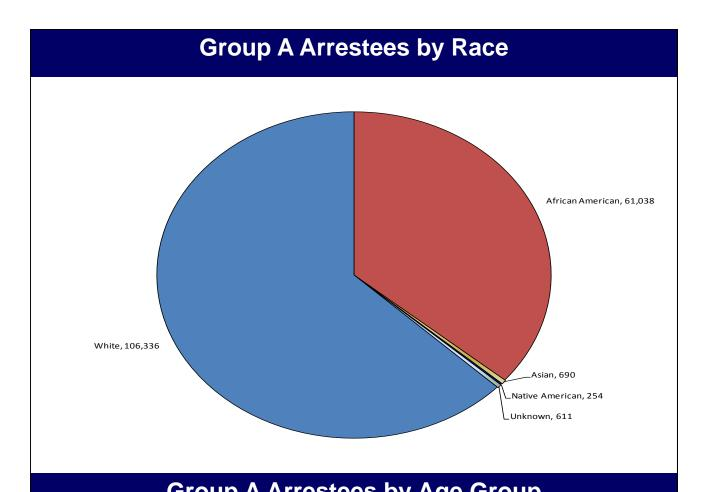


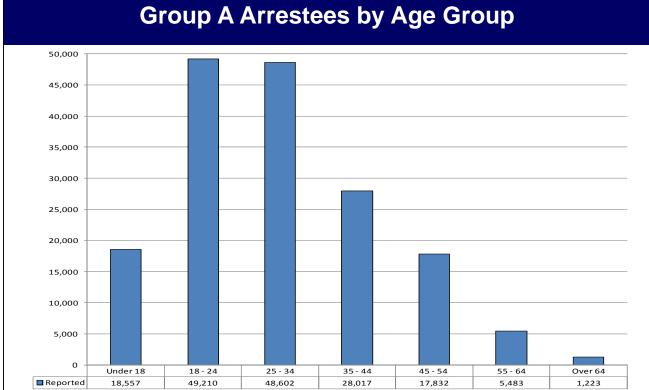
Arres	tee F	Race -	Fer	nale		
711100				Race		
		African		Native		
	Total	American	Asian	American	Unknown	White
Crimes Against Persons						
Murder	24	11	0	0	0	13
Negligent Manslaughter	9	1	0	0	0	8
Kidnapping/Abduction	62	17	0	0	1	44
Forcible Rape	11	4	0	0	0	7
Forcible Sodomy	0	0	0	0	0	0
Sexual Assault w/Object	2	0	0	0	0	2
Forcible Fondling	19	7	0	0	0	12
Incest	1	0	0	0	0	1
Statutory Rape	20	2	0	0	0	18
Aggravated Assault	3,858	1,870	22	6	5	1,955
Simple Assault Intimidation	9,320	3,630 370	36	18	13	5,623
Stalking	863 39	10	6 0	0	0	487 28
Crimes Against Property	37	10	U	0	ı	20
Arson	35	17	0	0	0	18
Bribery	3	1	0	0	0	2
Burglary	1,001	172	5	4	2	818
Counterfeiting/Forgery	784	197	0	1	1	585
Destruction/Damage/Vandalism	1,081	497	3	0	5	576
Embezzlement	380	112	2	0	1	265
Extortion/Blackmail	8	4	0	0	0	4
Fraud - False Pretenses	623	130	4	1	2	486
Fraud - Credit Card/ATM	384	60	3	1	0	320
Fraud - Impersonation	525	160	3	0	2	360
Fraud - Welfare	73	11	0	0	0	62
Fraud - Wire	3	1	0	0	0	2
Motor Vehicle Theft	423	92	1	0	2	328
Robbery	243	96	0	0	0	147
Stolen Property Offense	162	62	0	0	1	99
Theft - Pocket Picking	66	39	0	0	0	27
Theft - Purse Snatching	17	4	0	0	0	13
Theft - Shoplifting	13,273	4,073	78	17	43	9,062
Theft from Building	1,200	159	2	1	4	1,034
Theft from Coin Machine	17	10	0	0	0	7
Theft from Motor Vehicle	241	47	0	2	0	192
Theft of Motor Vehicle Parts	45	7	0	0	0	38
Theft - All Other Larceny Crimes Against Society	1,307	330	3	1	3	970
Drug/Narcotic Violations	9,987	2,205	35	13	30	7,704
Drug/Narcotic Violations Drug/Narcotic Equipment Violations	3,101	545	5	13	8	2,542
Gambling-Betting/Wagering	12	7	0	0	0	5
Gambling-Operating/Promoting	4	3	0	0	o	1
Gambling-Equipment Violation	4	1	0	0	Ö	3
Gambling-Sports Tampering	0	0	0	0	0	0
Pornography/Obscene Materials	26	11	0	0	Ö	15
Prostitution	905	470	9	1	3	422
Prostitution-Assisting/Promoting	24	12	1	1	0	10
Weapon Law Violations	309	157	0	0	3	149
Total Group A Offenses	50,494	15,614	218	68	130	34,464



	Arre	estee	Age	- F	ema	le			
	Total	Under 18	18-24	25-34	35-44	45-54	55-64	Over 64	Unknown
Crimes Against Persons									
Murder	24	0	8	8	2	3	3	0	0
Negligent Manslaughter	9	1	4	3	0	0	1	0	0
Kidnapping/Abduction	62	1	19	25	8	5	3	1	0
Forcible Rape	11	6	1	3	1	0	0	0	0
Forcible Sodomy	0	0	0	0	0	0	0	0	0
Sexual Assault w/Object	2	0	1	1	0	0	0	0	0
Forcible Fondling	19	13	0	3	3	0	0	0	0
Incest	1	0	1	0	0	0	0	0	0
Statutory Rape	20	0	12	7	1	0	0	0	0
Aggravated Assault	3,858	412	929	1,127	695	513	139	43	0
Simple Assault	9,320	1,936	2,338	2,284	1,523	924	259	56	0
Intimidation	863	160	197	217	147	103	28	11	0
Stalking	39	0	6	9	11	10	3	0	0
Crimes Against Property									
Arson	35	8	9	7	6	5	0	0	0
Bribery	3	0	1	2	0	0	0	0	0
Burglary	1,001	63	325	364	168	64	10	7	0
Counterfeiting/Forgery	784	6	200	281	233	53	10	1	0
Destruction/Damage/Vandalism	1,081	188	342	293	146	85	20	7	0
Embezzlement	380	5	120	132	71	46	5	1	0
Extortion/Blackmail	8	0	3	2	3	0	0	0	0
Fraud - False Pretenses	623	5	112	267	147	66	21	4	1
Fraud - Credit Card/ATM	384	13	97	124	114	26	10	0	0
Fraud - Impersonation	525	27	152	194	104	41	6	1	0
Fraud - Welfare	73	0	5	36	20	8	4	0	0
Fraud - Wire	3	0	0	1	1	1	0	0	0
Motor Vehicle Theft	423	48	94	165	68	40	8	0	0
Robbery	243	19	97	87	24	12	4	0	0
Stolen Property Offense	162	8	47	64	30	12	0	1	0
Theft - Pocket Picking	66	10	20	22	10	2	2	0	0
Theft - Purse Snatching	17	1	5	8	3	0	0	0	0
Theft - Shoplifting	13,273	1,755	4,127	3,715	2,058	1,152	369	97	0
Theft from Building	1,200	104	307	415	246	106	18	4	0
Theft from Coin Machine	17	10	5	0	0	1	1	0	0
Theft from Motor Vehicle	241	20	68	86	47	19	1	0	0
Theft of Motor Vehicle Parts	45	1 1	15	12	8	122	2	0 7	0
Theft - All Other Larceny Crimes Against Society	1,307	74	360	476	226	133	31	/	0
Drug/Narcotic Violations	9,987	404	2,942	3,395	1 020	987	223	26	0
Drug/Narcotic Equipment Violations	3,101	486 100	842	1,047	1,928 651	392	67	20	0
Gambling-Betting/Wagering	12	0	1	1,047	4	2	3	1	0
Gambling-Dertring/Wagering Gambling-Operating/Promoting	4	0	0	0	0	3	1	0	0
Gambling-Operating/Promoting Gambling-Equipment Violation	4		0	1	1	0	1	1	0
Gambling-Sports Tampering	0		0	0	0	0	0	0	0
Pornography/Obscene Materials	26	22	3	0	1	0	0	0	0
Prostitution	905	2 2	207	307	211	155	22	1	0
Prostitution-Assisting/Promoting	24	1	11	5	5	1 1	0	'1	0
Weapon Law Violations	309	67	72	77	42	41	8	2	0
Total Group A Offenses	50,494	5,572	14,105	15,273	8,967	5,018	1,283	275	1







Note: 6 Group A Arrestees were submitted with unknown ages.



Ar	restee	Sex	and	Race	Juve	nile		
		Se	ex			Race		
	Total	Male	Female	African American	Asian	Native American	Unknown	White
Crimes Against Persons								
Murder	5	5	0	3	0	0	0	2
Negligent Manslaughter	3	2	1	0	0		0	3
Kidnaping/Abduction	11	10	1	6	0	0	0	5
Forcible Rape	97	91	6	59	0	0	0	38
Forcible Sodomy	18	18	0	7	0	1	0	10
Sexual Assault w/Object	4	4	0	0	0	0	0	4
Forcible Fondling	119	106	13	52	0	0	0	67
Incest	4	4	0	0	0	0	0	4
Statutory Rape	3	3	0	2	0	0	0	1
Aggravated Assault	1,255	843	412	683	6	1	6	559
Simple Assault	4,787	2,851	1,936	2,844	14	10	11	1,908
Intimidation	450	290	160	272	3	0	1	174
Stalking	5	5	0	1	0	0	0	4
Crimes Against Property								
Arson	77	69	8	35	0	0	1	41
Bribery	0	0	0	0	0		0	0
Burglary	1,051	988	63	623	7	3	3	415
Counterfeiting/Forgery	32	26	6	18	0		0	14
Destruction/Damage/Vandalism	1,168	980	188	458	3	1	7	699
Embezzlement	10	5	5	5	0		0	4
Extortion/Blackmail	1	1	0	0	0	0	0	1
Fraud - False Pretenses	23	18	5	8	0	1	0	14
Fraud - Credit Card/ATM	24	11	13	10	0	0	0	14
Fraud - Impersonation	77	50	27	38	0		1	38
Fraud - Welfare	0	0	0	0	0		0	0
Fraud - Wire		1	0		0		0	1
Motor Vehicle Theft	278	230	48	113	3	0	7	155
Robbery	412	393	19	364	1	1	0	46
Stolen Property Offenses	69	61	8	39	0	1	0	29
Theft - Pocket-picking	29	19	10	21	0	o	0	8
Theft - Purse-snatching	6	5	1	6	0	0	0	0
Theft - Shoplifting	3.265	1,510	1,755	1,625	25	10	22	1,583
Theft From Building	436	332	104	165	2	2	3	264
Theft From Coin Machine	21	11	10	13	0	0	0	8
Theft From Motor Vehicle	310	290	20	93	2	0	1	214
Theft of Motor Vehicle Parts	24	23	1	8	0	o	0	16
Theft - All Other Larceny	502	428	74	257	2	0	0	243
Crimes Against Society								
Drug/Narcotic Violations	2,862	2,376	486	1,067	14	5	21	1,755
Drug/Narcotics Equipment Violations	452	352	100	76	2	0	1	373
Gambling - Betting/Wagering	43	43	0	42	0	0	0	1
Gambling - Operating/Promoting	3	3	0	3	0		0	0
Gambling Equipment Violations	8	8	0	8	0		0	0
Gambling - Sports Tampering		0	0		0		0	0
Pornography/Obscene Material	44	22	22	17	0		0	27
Prostitution	4	2	2	2	0		0	2
Prostitution - Assisting/Promoting		0	1	1	0		0	0
Weapon Law Violations	563	496	67	375	0	1	1	186
Total Group A Offenses	18,557	12,985	5,572	9,419	84	38	86	8,930
The state of the s	10,007	,000	5,012	J 5,715	07		50	5,550



Arrestee Sex and Race - Juvenile Arrestee Dispositon - Handled Within Department

Crimes Against Porsons Male Female African American Native American Manerican Unknown White American American Murder 0<			Se	ex			Race		
Murder		Total	Male	Female		Asian		Unknown	White
Negligent Manslaughter	Crimes Against Persons								
Negligent Manslaughter	Murder	0	0	0	0	0	0	0	0
Kindhaping/Abduction	Negligent Manslaughter				I		0		1
Forcibile Rape		0	0		- 1	- 1	0		0
Forcible Sodomy	1				- 1		0		7
Sexual Assault wObject	-				I	- 1	0	0	3
Forcible Fondling 19					- 1	- 1	0		
Incest	-			- 1	- 1		•		-
Statutory Rape							•	· ·	1
Aggravated Assault			•		- 1	- 1		1	0
Simple Assault					- 1				-
Intimidiation							1		1
Stalking					I				1
Arson									
Arson 10 10 0 6 0 1 1 1 </td <td></td> <td>·</td> <td></td> <td>O</td> <td>0</td> <td>0</td> <td>0</td> <td>U</td> <td>ı</td>		·		O	0	0	0	U	ı
Bribery		10	10	0	6	0	0	0	4
Burglary									4
Counterfeiting/Forgery	-								
Destruction/Damage/Vandalism 310 256 54 104 1 1 4 200					I		•	'	
Embezzlement							1		-
Extortion/Blackmail							1		
Fraud - False Pretenses					• 1		•		.
Fraud - Credit Card/ATM 4 2 2 4 0 0 0 Fraud - Impersonation 22 18 4 10 0 0 1 11 Fraud - Welfare 0 0 0 0 0 0 0 0 Fraud - Welfare 1 1 1 0 1 1 1 1 0 0 0 0 1 1 2 0 0 0 1 1 2 0 0 0 1 1 2 0 0 0 0 1 1 1 2 0 0 0 0 1 1 2			_		- 1	- 1	0	· ·	0
Fraud - Impersonation					-		1	*	1
Fraud - Welfare 0 1 1 Motor Vehicle Protective Inchitish 4 42 36 6 8 1 0 1 32 32 4 19 0 0 0 0 12 2 1 1 6 0 0 0 0 12 2 1 1 5 15 0 0 0 0 1 1 1 2 0 0 0 0 0 0 0 0 0 0 0 0 0 0 0 0 0 0 0 1 1 1 2 0 0 0 0 0 0 0 0 0 0						- 1	•	*	-
Fraud - Wire 1 1 0 0 0 0 0 1 Motor Vehicle Theft 42 36 6 8 1 0 1 32 Robbery 31 27 4 19 0 0 0 12 Stolen Property Offenses 8 7 1 6 0 0 0 12 Theft - Pocket-picking 16 11 5 15 0 0 0 0 1 Theft - Pocket-picking 16 11 5 15 0 0 0 0 1 Theft - Purse-snatching 2 1 1 2 0 3 7 7 5 1 2 2					I		•	1	
Motor Vehicle Theft 42 36 6 8 1 0 1 32 Robbery 31 27 4 19 0 0 0 12 Stolen Property Offenses 8 7 1 6 0 0 0 0 2 Theft - Pocket-picking 16 11 5 15 0					- 1		•	1	0
Robbery					- 1		•		1
Stolen Property Offenses									
Theft - Pocket-picking					I				
Theft - Purse-snatching							•		2
Theft - Shoplifting 1,052 469 583 558 12 2 5 475 Theft From Building 93 69 24 40 0 0 2 51 Theft From Coin Machine 18 8 10 13 0 0 0 5 Theft From Motor Vehicle 57 55 2 20 0 0 0 37 Theft of Motor Vehicle Parts 2 2 2 0 1 0 0 0 0 137 Theft of Motor Vehicle Parts 2 2 2 0 1 0 0 0 0 137 Theft of Motor Vehicle Parts 2 2 2 0 1 0						- 1	•		1
Theft From Building 93 69 24 40 0 0 2 51 Theft From Coin Machine 18 8 10 13 0 0 0 5 Theft From Motor Vehicle 57 55 2 20 0 0 0 37 Theft of Motor Vehicle Parts 2 2 2 0 1 0 0 0 0 1 Theft - All Other Larceny 113 90 23 55 0 0 0 58 Crimes Against Society Drug/Narcotic Violations 765 643 122 333 2 1 5 424 Drug/Narcotics Equipment Violations 137 105 32 30 0 0 0 107 Gambling - Betting/Wagering 19 19 0 19 0 0 0 0 0 0 0 0 0 0 0 0 0 0 <td< td=""><td></td><td> </td><td></td><td></td><td></td><td></td><td>·</td><td>1</td><td>- </td></td<>							·	1	-
Theft From Coin Machine 18 8 10 13 0 0 0 5 Theft From Motor Vehicle 57 55 2 20 0 0 0 37 Theft of Motor Vehicle Parts 2 2 0 1 0 0 0 0 1 Theft - All Other Larceny 113 90 23 55 0 0 0 58 Crimes Against Society Drug/Narcotic Violations 765 643 122 333 2 1 5 424 Drug/Narcotics Equipment Violations 137 105 32 30 0 0 0 107 Gambling - Betting/Wagering 19 19 0 19 0	_						2		
Theft From Motor Vehicle 57 55 2 20 0 0 0 37 Theft of Motor Vehicle Parts 2 2 0 1 0 0 0 0 1 Theft - All Other Larceny 113 90 23 55 0 0 0 58 Crimes Against Society Drug/Narcotic Violations 765 643 122 333 2 1 5 424 Drug/Narcotics Equipment Violations 137 105 32 30 0 0 0 107 Gambling - Betting/Wagering 19 19 0 19 0 <td></td> <td></td> <td></td> <td></td> <td></td> <td>- 1</td> <td>•</td> <td></td> <td></td>						- 1	•		
Theft of Motor Vehicle Parts 2 2 0 1 0 0 0 0 1 Theft - All Other Larceny 113 90 23 55 0 0 0 58 Crimes Against Society Drug/Narcotic Violations 765 643 122 333 2 1 5 424 Drug/Narcotics Equipment Violations 137 105 32 30 0 0 0 0 107 Gambling - Betting/Wagering 19 19 0 19 0				-	- 1	۱	U	ا	0
Theft - All Other Larceny 113 90 23 55 0 0 0 58 Crimes Against Society Drug/Narcotic Violations 765 643 122 333 2 1 5 424 Drug/Narcotics Equipment Violations 137 105 32 30 0 0 0 0 107 Gambling - Betting/Wagering 19 19 0 19 0					I		•	1	37
Crimes Against Society Drug/Narcotic Violations 765 643 122 333 2 1 5 424 Drug/Narcotics Equipment Violations 137 105 32 30 0 0 0 107 Gambling - Betting/Wagering 19 19 0 19 0 <t< td=""><td></td><td></td><td></td><td></td><td></td><td></td><td></td><td></td><td>1</td></t<>									1
Drug/Narcotic Violations 765 643 122 333 2 1 5 424 Drug/Narcotics Equipment Violations 137 105 32 30 0 0 0 107 Gambling - Betting/Wagering 19 19 0 19 0	,	113	90	23	55	0	0	0	58
Drug/Narcotics Equipment Violations 137 105 32 30 0 0 0 107 Gambling - Betting/Wagering 19 19 0 19 0									
Gambling - Betting/Wagering 19 19 0 19 0 <td< td=""><td>_</td><td></td><td>643</td><td>122</td><td>333</td><td>2</td><td>1</td><td>5</td><td>424</td></td<>	_		643	122	333	2	1	5	424
Gambling - Operating/Promoting 0 <td< td=""><td>Drug/Narcotics Equipment Violations</td><td>137</td><td>105</td><td>32</td><td>30</td><td>0</td><td>0</td><td>0</td><td>107</td></td<>	Drug/Narcotics Equipment Violations	137	105	32	30	0	0	0	107
Gambling Equipment Violations 4 4 0 4 0 <t< td=""><td>Gambling - Betting/Wagering</td><td>19</td><td>19</td><td>0</td><td>19</td><td>0</td><td>0</td><td>0</td><td>0</td></t<>	Gambling - Betting/Wagering	19	19	0	19	0	0	0	0
Gambling - Sports Tampering 0 2 Prostitution 2 1 1 1 1 0 0 0 0 1 Prostitution - Assisting/Promoting 0 28	Gambling - Operating/Promoting	0	0	0	0	0	0	0	0
Pornography/Obscene Material 12 3 9 10 0 0 0 2 Prostitution 2 1 1 1 0 0 0 1 Prostitution - Assisting/Promoting 0 28 Weapon Law Violations 72 62 10 44 0 0 0 0 28	Gambling Equipment Violations	4	4	0	4	0	0	0	0
Pornography/Obscene Material 12 3 9 10 0 0 0 2 Prostitution 2 1 1 1 0 0 0 1 Prostitution - Assisting/Promoting 0 28 Weapon Law Violations 72 62 10 44 0 0 0 0 28		o	0	0	0	0	0	0	0
Prostitution 2 1 1 1 0 0 0 1 Prostitution - Assisting/Promoting 0 28		12	3	9	10	0	0	0	2
Prostitution - Assisting/Promoting 0 0 0 0 0 0 0 0 0 0 0 0 0 0 0 0 0 0 28			1	1	1	0	0	0	1
Weapon Law Violations 72 62 10 44 0 0 0 28		o	0	o	o	0	0	0	0
		72	62	10	44	0	0	0	28
	Total Group A Offenses	4,106	2,729	1,377	2,121	20	7	26	1,932



Arrestee Sex and Race - Juvenile Arrestee

Dispositon - Referred to Other Authorities

		Se	ex			Race		
	Total	Male	Female	African American	Asian	Native American	Unknown	White
Crimes Against Persons	Total	Maic	remaie	American	Asian	American	CHICIOWII	VVIIIC
Murder	5	5	0	3	0	0	0	2
Negligent Manslaughter	2	1	1	0	0	0	0	2
Kidnaping/Abduction	11	10		6	0	0	0	5
Forcible Rape	86	82	4	55	0	0	0	31
Forcible Sodomy	15	15	0	7	0	1	0	7
Sexual Assault w/Object	4	4	0	0	0	0	0	4
Forcible Fondling	100	89	11	45	0	0	0	55
Incest	3	3	0	0	0	0	0	3
Statutory Rape	3	3	0	2	0	0	0	1
Aggravated Assault	1,116	750	366	607	6	1	5	497
Simple Assault	3,814	2,281	1,533	2,179	12	9	5	1,609
Intimidation	3,814	2,261	1,333	2,179	1	0	1	150
		256		1	0	0		3
Stalking Crimes Against Property	4	4	0	1	U	0	0	3
						_		
Arson	67	59	8	29	0	0	1	37
Bribery	0	0	0	0	0	0	0	0
Burglary	955	896	59	593	7	3	2	350
Counterfeiting/Forgery	25	22	3	14	0	0	0	11
Destruction/Damage/Vandalism	858	724	134	354	2	0	3	499
Embezzlement	7	4	3	4	0	0	0	3
Extortion/Blackmail	1	1	0	0	0	0	0	1
Fraud - False Pretenses	17	14	3	4	0	0	0	13
Fraud - Credit Card/ATM	20	9	11	6	0	0	0	14
Fraud - Impersonation	55	32	23	28	0	0	0	27
Fraud - Welfare	0	0	0	0	0	0	0	0
Fraud - Wire	0	0	0	0	0	0	0	0
Motor Vehicle Theft	236	194	42	105	2	0	6	123
Robbery	381	366	15	345	1	1	0	34
Stolen Property Offenses	61	54	7	33	0	1	0	27
Theft - Pocket-picking	13	8	5	6	0	0	0	7
Theft - Purse-snatching	4	4	0	4	0	0	0	0
Theft - Shoplifting	2,213	1,041	1,172	1,067	13	8	17	1,108
Theft From Building	343	263	80	125	2	2	1	213
Theft From Coin Machine	3	3	0	0	0	0	o	3
Theft From Motor Vehicle	253	235	18	73	2	0	1	177
Theft of Motor Vehicle Parts	22	21	1	7	0	0	o	15
Theft - All Other Larceny	389	338	51	202	2	0	0	185
Crimes Against Society								
Drug/Narcotic Violations	2,097	1,733	364	734	12	4	16	1,331
Drug/Narcotics Equipment Violations	315	247	68	46	2	0	1	266
Gambling - Betting/Wagering	24	24	o	23	o	0	o	1
Gambling - Operating/Promoting	3	3	o	3	o	0	l ol	0
Gambling Equipment Violations	4	4	0	4	0	0	0	0
Gambling - Sports Tampering	0	0	0	0	0	0	0	0
Pornography/Obscene Material	32	19	13	7	0	0	0	25
Prostitution	2	1	1	1	0	0	0	1
Prostitution - Assisting/Promoting		0	'		0	0	0	U .
Weapon Law Violations	491	434	57	331	0	1		158
Total Group A Offenses	14,451	10,256	4,195	7,298	64	31	60	6,998
Total Group A Officiaco	17,701	10,200	7,195	1,230	04	JI		0,990



Grou	рВА	rrest	ee So	ex an	d Rad	ce		
		Se	x			Race		
	Total	Male	Female	African American	Asian	Native American	Unknown	White
Bad Checks	4,156	1,865	2,291	753	1	0	31	3,371
Curfew/Loitering/Vagrancy	1,715	1,184	531	867	15	4	17	812
Disorderly Conduct	11,675	8,050	3,625	7,141	43	25	32	4,434
Driving Under The Influence	29,098	21,782	7,316	3,611	162	59	451	24,815
Drunkenness	21,893	17,720	4,173	3,771	59	80	118	17,865
Family Offenses (Nonviolent)	3,032	2,277	755	948	4	2	7	2,071
Liquor Law Violations	8,543	6,310	2,233	2,148	76	23	117	6,179
Peeping Tom	7	7	0	3	0	0	0	4
Runaway	1,391	773	618	465	6	1	3	916
Trespass of Real Property	10,446	8,556	1,890	5,856	28	27	33	4,502
All Other Offenses	127,264	90,935	36,329	37,531	337	140	430	88,826
Group B Arrests	219,220	159,459	59,761	63,094	731	361	1,239	153,795

	Group	BA	rrest	ee Aç	ge			
	Under 18	18 - 24	25 -34	35 - 44	45 - 54	55 - 64	Over 64	Unknown
Bad Checks	3	523	1,230	1,168	759	324	149	0
Curfew/Loitering/Vagrancy	1,700	8	2	2	2	0	0	1
Disorderly Conduct	2,996	2,708	2,288	1,468	1,491	637	86	1
Driving Under The Influence	162	5,947	8,677	6,306	5,347	2,186	473	0
Drunkenness	317	3,706	5,033	4,602	6,018	1,966	251	0
Family Offenses (Nonviolent)	51	373	1,288	895	364	57	4	0
Liquor Law Violations	1,166	4,528	749	685	921	435	58	1
Peeping Tom	1	2	0	2	1	1	0	0
Runaway	1,390	1	0	0	0	0	0	0
Trespass of Real Property	1,020	2,687	2,209	1,655	1,908	823	144	0
All Other Offenses	4,390	32,286	45,459	25,629	14,740	4,012	746	2
Total Group B Arrests	13,196	52,769	66,935	42,412	31,551	10,441	1,911	5



Group B A	rrest	Group B Arrestee Sex and Race - Juvenile										
		Se	x			Race						
	Total	Male	Female	African American	Asian	Native American	Unknown	White				
Bad Checks	3	1	2	0	0	0	0	3				
Curfew/Loitering/Vagrancy	1,700	1,173	527	859	15	4	17	805				
Disorderly Conduct	2,996	1,754	1,242	2,054	16	4	17	905				
Driving Under The Influence	162	123	39	6	0	0	2	154				
Drunkenness	317	222	95	54	0	0	2	261				
Family Offenses (Nonviolent)	51	36	15	6	0	0	o	45				
Liquor Law Violations	1,166	737	429	94	1	1	12	1,058				
Peeping Tom	1	1	0	1	0	0	o	0				
Runaway	1,390	772	618	465	6	1	3	915				
Trespass of Real Property	1,020	824	196	724	0	5	7	284				
All Other Offenses	4,390	3,073	1,317	1,583	20	9	31	2,747				
Group B Arrests	13,196	8,716	4,480	5,846	58	24	91	7,177				

Group B Ar	restee	Juver	nile Di	sposi	ton b	y Sex	
				Handled in Department		Referred to Ager	
	Total	Male	Female	Male	Female	Male	Female
Bad Checks	3	1	2	0	0	1	2
Curfew/Loitering/Vagrancy	1,700	1,173	527	575	279	598	248
Disorderly Conduct	2,996	1,754	1,242	558	438	1,196	804
Driving Under The Influence	162	123	39	55	9	68	30
Drunkenness	317	222	95	76	42	146	53
Family Offenses (Nonviolent)	51	36	15	4	2	32	13
Liquor Law Violations	1,166	737	429	206	139	531	290
Peeping Tom	1	1	0	0	0	1	0
Runaway	1,390	772	618	139	85	633	533
Trespass of Real Property	1,020	824	196	347	87	477	109
All Other Offenses	4,390	3,073	1,317	727	273	2,346	1,044
Group B Arrests	13,196	8,716	4,480	2,687	1,354	6,029	3,126



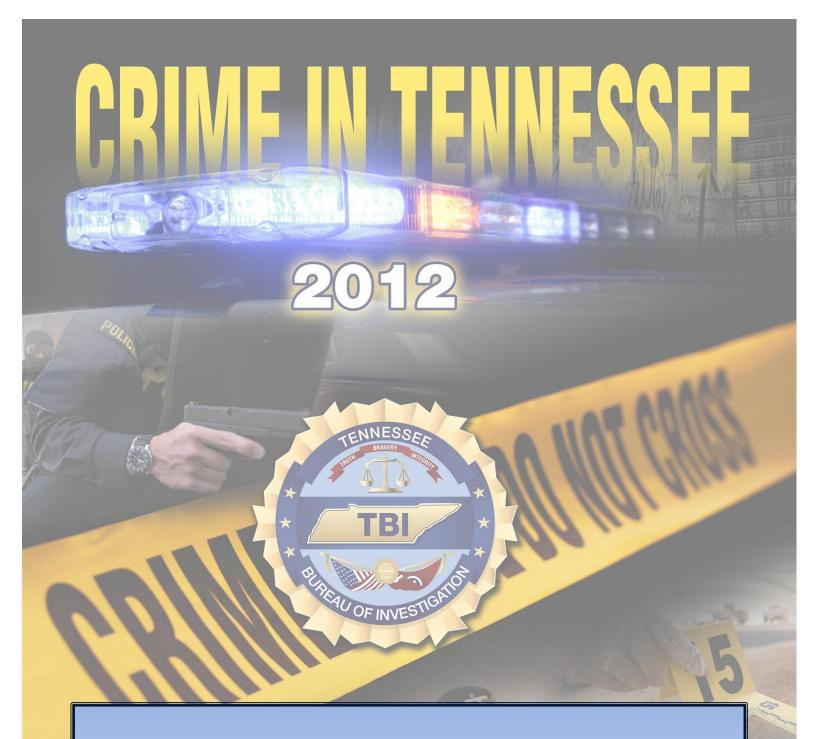
Group	Group B Arrestee Race - Male											
	Total	African American	Asian	Native American	Unknown	White						
Bad Checks	1,865	369	0	0	11	1,485						
Curfew/Loitering/Vagrancy	1,184	614	8	3	13	546						
Disorderly Conduct	8,050	4,900	29	23	25	3,073						
Driving Under The Influence	21,782	2,915	127	49	407	18,284						
Drunkenness	17,720	3,238	48	60	100	14,274						
Family Offenses (Nonviolent)	2,277	807	4	1	5	1,460						
Liquor Law Violations	6,310	1,799	56	20	88	4,347						
Peeping Tom	7	3	0	0	0	4						
Runaway	773	278	4	1	0	490						
Trespass of Real Property	8,556	5,063	21	20	30	3,422						
All Other Offenses	90,935	28,717	246	109	346	61,517						
Group B Arrests	159,459	48,703	543	286	1,025	108,902						

Group	BA	reste	e A	ge -	Mal	е		
	Under 18	18 - 24	25 -34	35 - 44	45 - 54	55 - 64	Over 64	Unknown
Bad Checks	1	256	516	476	364	162	90	0
Curfew/Loitering/Vagrancy	1,173	7	1	1	1	0	0	1
Disorderly Conduct	1,754	1,897	1,610	1,014	1,154	550	70	1
Driving Under The Influence	123	4,518	6,391	4,584	3,977	1,778	411	0
Drunkenness	222	2,951	3,859	3,536	5,110	1,809	233	0
Family Offenses (Nonviolent)	36	253	901	717	318	49	3	0
Liquor Law Violations	737	3,222	588	539	779	398	47	0
Peeping Tom	1	2	0	2	1	1	0	0
Runaway	772	1	0	0	0	0	0	0
Trespass of Real Property	824	2,189	1,794	1,299	1,588	745	117	0
All Other Offenses	3,073	23,125	31,372	18,170	11,318	3,271	605	1
Total Group B Arrests	8,716	38,421	47,032	30,338	24,610	8,763	1,576	3

Group E	3 Arres	tee Ra	ce - F	emale		
	Total	African American	Asian	Native American	Unknown	White
Bad Checks	2,291	384	1	0	20	1,886
Curfew/Loitering/Vagrancy	531	253	7	1	4	266
Disorderly Conduct	3,625	2,241	14	2	7	1,361
Driving Under The Influence	7,316	696	35	10	44	6,531
Drunkenness	4,173	533	11	20	18	3,591
Family Offenses (Nonviolent)	755	141	0	1	2	611
Liquor Law Violations	2,233	349	20	3	29	1,832
Peeping Tom	0	0	0	0	0	0
Runaway	618	187	2	0	3	426
Trespass of Real Property	1,890	793	7	7	3	1,080
All Other Offenses	36,329	8,814	91	31	84	27,309
Group B Arrests	59,761	14,391	188	75	214	44,893

Group	B Arr	estee	Ag	e - F	ema	ıle		
	Under 18	18 - 24	25 -34	35 - 44	45 - 54	55 - 64	Over 64	Unknown
Bad Checks	2	267	714	692	395	162	59	0
Curfew/Loitering/Vagrancy	527	1	1	1	1	0	0	0
Disorderly Conduct	1,242	811	678	454	337	87	16	0
Driving Under The Influence	39	1,429	2,286	1,722	1,370	408	62	0
Drunkenness	95	755	1,174	1,066	908	157	18	0
Family Offenses (Nonviolent)	15	120	387	178	46	8	1	0
Liquor Law Violations	429	1,306	161	146	142	37	11	1
Peeping Tom	0	0	0	0	0	0	0	0
Runaway	618	0	0	0	0	0	0	0
Trespass of Real Property	196	498	415	356	320	78	27	0
All Other Offenses	1,317	9,161	14,087	7,459	3,422	741	141	1
Total Group B Arrests	4,480	14,348	19,903	12,074	6,941	1,678	335	2





STATEWIDE REPORTS VICTIMS

	V	ictim	Sex	and	Race				
			Sex				Race		
	Total	Male	Female	Unknown	African American	Asian	Native American	Unknown	White
Crimes Against Persons									
Murder	390	294	95	1	230	1	0	2	157
Negligent Manslaughter	20	13	7	0	7	0	0	1	12
Kidnaping/Abduction	1,309	446	862	1	521	6	0	26	756
Forcible Rape	1,943	15	1,928	0	613	6	3	18	1,303
Forcible Sodomy	473	258	213	2	186	1	0	8	278
Sexual Assault w/Object	250	34	216	0	62	0	0	5	183
Forcible Fondling	2,359	382	1,974	3	711	13	5	20	1,610
Incest	54	11	42	1	3	0	0	2	49
Statutory Rape	601	44	557	О (164	5	1	8	423
Aggravated Assault	30,818	16,698	14,010	110	14,093	110	31	292	16,292
Simple Assault	92,085	34,693	57,261	131	37,531	375	170	593	53,416
Intimidation	29,728	10,364	19,277	87	11,664	150	61	291	17,562
Stalking	1,631	289	1,340	2	537	14	4	5	1,071
Crimes Against Property									
Arson	1,134	553	492	89	401	2	2	123	606
Bribery	23	18	5	0	4	0	0	0	19
Burglary	53,232	26,993	26,041	198	15,140	362	80	614	37,036
Counterfeiting/Forgery	4,274	2,091	2,121	62	679	45	12	181	3,357
Destruction/Damage/Vandalism	50,318	23,156	26,951	211	17,955	360	78	573	31,352
Embezzlement	157	108	49	0	12	2	1	3	139
Extortion/Blackmail	103	48	55	0	17	0	0	2	84
Fraud - False Pretenses	3,967	1,877	2,050	40	821	50	8	93	2,995
Fraud - Credit Card/ATM	6,167	2,304	3,844	19	1,345	42	8	78	4,694
Fraud - Impersonation	5,070	2,447	2,416	207	1,634	43	7	373	3,013
Fraud - Welfare	12	5	6	1	3	0	0	0	9
Fraud - Wire	576	260	316	0	87	2	1	2	484
Motor Vehicle Theft	11,779	7,133	4,586	60	3,584	58	10	182	7,945
Robbery	10,280	6,708	3,563	9	4,711	190	48	163	5,168
Stolen Property Offenses	491	283	156	52	34	3	1	93	360
Theft - Pocket-picking	463	244	219	0	118	2	2	12	329
Theft - Purse-snatching	323	45	276	2	100	6	2	4	211
Theft - Shoplifting	127	62	54	11	8	2	2	14	101
Theft From Building	29,837	12,416	17,313		5,464	261	49	321	23,742
Theft From Coin Machine	79	58	19	2	2	2	1	4	70
Theft From Motor Vehicle	31,002	15,984	14,914	104	6,014	252	44	307	24,385
Theft of Motor Vehicle Parts	12,989	7,448	5,513	28	4,993	100	29	137	7,730
Theft - All Other Larceny	32,962	18,754	14,046	162	6,297	207	60	487	25,911
Total Individual Victims	417,026	192,536	222,787	1,703	-	2,672	720	5,037	272,852



		Vi	ctim	Age					
	Total	Under 18	18-24	25 - 34	35-44	45 -54	55 - 64	Over 64	Unknown
Crimes Against Persons									
Murder	390	23	92	109	55	44	35	24	8
Negligent Manslaughter	20	7	6	1	0	1	0	1	4
Kidnaping/Abduction	1,309	474	234	296	147	77	32	15	34
Forcible Rape	1,943	763	489	359	187	96	30	15	4
Forcible Sodomy	473	300	62	46	37	16	6	3	3
Sexual Assault w/Object	250	141	40	41	15	7	4	2	0
Forcible Fondling	2,359	1,664	289	182	94	66	26	18	20
Incest	54	39	9	1	2	0	0	1	2
Statutory Rape	601	601	0	0	0	0	0	0	0
Aggravated Assault	30,818	4,184	7,314	7,852	5,229	3,720	1,571	579	369
Simple Assault	92,085	13,315	22,224	23,964	15,703	10,645	4,180	1,577	477
Intimidation	29,728	2,343	5,787	7,882	6,082	4,508	2,084	837	205
Stalking	1,631	102	325	536	382	186	69	22	9
Crimes Against Property									
Arson	1,134	36	122	247	200	225	147	114	43
Bribery	23	4	4	8	4	2	0	0	1
Burglary	53,232	506	7,339	11,977	10,058	9,489	7,325	6,136	402
Counterfeiting/Forgery	4,274	36	342	528	637	857	736	1,003	135
Destruction/Damage/Vandalism	50,318	546	8,411	11,297	9,727	8,875	6,309	4,655	498
Embezzlement	157	0	7	22	35	24	33	32	4
Extortion/Blackmail	103	7	13	24	21	17	8	11	2
Fraud - False Pretenses	3,967	29	488	746	687	613	540	801	63
Fraud - Credit Card/ATM	6,167	56	885	1,188	999	1,042	1,051	914	32
Fraud - Impersonation	5,070	112	870	1,187	875	700	544	525	257
Fraud - Welfare	12	0	2	4	4	1	0	1	0
Fraud - Wire	576	1	61	108	117	108	95	81	5
Motor Vehicle Theft	11,779	55	1,565	2,812	2,494	2,212	1,483	1,029	129
Robbery	10,280	743	2,771	2,765	1,580	1,356	695	342	28
Stolen Property Offenses	491	6	45	79	73	96	59	48	85
Theft - Pocket-picking	463	38	85	74	48	65	57	84	12
Theft - Purse-snatching	323	7	51	56	66	55	34	47	7
Theft - Shoplifting	127	6	14	27	28	19	19	6	8
Theft From Building	29,837	1,369	4,957	5,519	4,753	5,164	3,984	3,825	266
Theft From Coin Machine	79	0	4	4	15	18	18	16	4
Theft From Motor Vehicle	31,002	578	6,097	8,063	6,391	4,942	3,006	1,745	180
Theft of Motor Vehicle Parts	12,989	87	2,233	3,236	2,478	2,266	1,570	1,011	108
Theft - All Other Larceny	32,962	747	3,706	5,904	5,922	6,306	5,385	4,639	353
Total Individual Victims	417,026	28,925	76,943	97,144	75,145	63,818	41,135	30,159	3,757



	Victim	Race	- Mal	е		
	Total	African American	Asian	Native American	Unknown	White
Crimes Against Persons						
Murder	294	192	0	0	2	100
Negligent Manslaughter	13	3	0	0	1	9
Kidnaping/Abduction	446	209	3	0	15	219
Forcible Rape	15	6	0	0	0	9
Forcible Sodomy	258	102	0	0	4	152
Sexual Assault w/Object	34	12	0	0	1	21
Forcible Fondling	382	108	4	0	6	264
Incest	11	1	0	0	o	10
Statutory Rape	44	11	o	o	o	33
Aggravated Assault	16,698	7,371	68	16	128	9,115
Simple Assault	34,693		167	67	255	21,873
Intimidation	10,364		75	28	120	6,654
Stalking	289	117	1	0	0	171
Crimes Against Property						
Arson	553	179	1	0	16	357
Bribery	18		0		0	14
Burglary	26,993		213	50	298	20,602
Counterfeiting/Forgery	2,091	270	33	12	84	1,692
Destruction/Damage/Vandalism	23,156		209	50	271	16,293
Embezzlement	108	7	203	1	3	95
Extortion/Blackmail	48		0	0	2	35
Fraud - False Pretenses	1,877	329	28	4	38	1,478
Fraud - Credit Card/ATM	2,304	433	14	4	35	1,478
	2,304	823	20	6	117	
Fraud - Impersonation Fraud - Welfare	5	1	0	0	0	1,481 4
Fraud - Weilare	260	34	2	1	2	221
Motor Vehicle Theft	7,133		42	9	102	5,064
Robbery	6,708	3,162	124	42	102	3,256
Stolen Property Offenses	283	22	124	0	24	236
, ,	244		1	0	8	162
Theft - Pocket-picking	45	15	1		1	28
Theft - Purse-snatching	62	3	1	0 2	'1	55
Theft - Shoplifting			102			
Theft From Coin Machine	12,416	1 ' 1	102	26 1	122	10,070
Theft From Motor Vehicle	58				2	53
Theft From Motor Vehicle	15,984	1 ' 1	136	23	131	13,081
Theft of Motor Vehicle Parts	7,448	2,375	70	17	69	4,917
Theft - All Other Larceny	18,754	2,743	117	38	259	15,597
Total Individual Victims	192,536	53,223	1,436	397	2,241	135,239



Victim Age - Male										
	Total	Under 18	18-24	25 - 34	35-44	45 -54	55 - 64	Over 64	Unknown	
Crimes Against Persons										
Murder	294	18	74	83	41	29	29	15	5	
Negligent Manslaughter	13	4	2	1	0	1	0	1	4	
Kidnaping/Abduction	446	222	46	75	39	21	17	7	19	
Forcible Rape	15	10	2	0	2	0	1	0	0	
Forcible Sodomy	258	201	26	14	8	5	2	0	2	
Sexual Assault w/Object	34	27	1	2	2	1	1	0	0	
Forcible Fondling	382	316	35	14	5	5	1	3	3	
Incest	11	9	0	1	1	0	0	0	0	
Statutory Rape	44	44	0	0	0	0	0	0	0	
Aggravated Assault	16,698	2,482	3,713	4,058	2,798	2,168	966	314	199	
Simple Assault	34,693	6,725	6,735	8,013	5,636	4,659	2,020	682	223	
Intimidation	10,364	945	1,613	2,329	2,214	1,878	933	382	70	
Stalking	289	10	39	81	76	53	24	4	2	
Crimes Against Property	•									
Arson	553	16	59	86	100	113	85	78	16	
Bribery	18	2	4	8	2	2	0	0	0	
Burglary	26,993	250	3,268	5,446	5,059	5,093	4,243	3,411	223	
Counterfeiting/Forgery	2,091	18	161	215	348	451	378	462	58	
Destruction/Damage/Vandalism	23,156	271	3,166	4,496	4,470	4,504	3,436	2,565	248	
Embezzlement	108	0	5	13	22	17	28	20	3	
Extortion/Blackmail	48	4	6	11	10	9	4	3	1	
Fraud - False Pretenses	1,877	16	207	357	334	324	278	337	24	
Fraud - Credit Card/ATM	2,304	15	284	377	396	430	437	357	8	
Fraud - Impersonation	2,447	57	427	602	458	350	246	225	82	
Fraud - Welfare	5	0	0	1	3	0	0	1	l 0	
Fraud - Wire	260	1	21	49	56	54	41	35	3	
Motor Vehicle Theft	7,133	42	883	1,595	1,531	1,388	947	680	67	
Robbery	6,708	529	1,799	1,724	1,011	908	490	229	18	
Stolen Property Offenses	283	5	28	46	40	62	42	31	29	
Theft - Pocket-picking	244	19	46	43	32	39	24	36	5	
Theft - Purse-snatching	45	6	4	6	5	7	6	10	1	
Theft - Shoplifting	62	4	6	15	13	8	10	3	3	
Theft From Building	12.416	644	1,867	1,997	1,862	2,278	1,963	1,665	140	
Theft From Coin Machine	58	0	0	3	13	15	12	13	2	
Theft From Motor Vehicle	15,984	247	2,555	3,960	3,431	2,801	1,827	1,096	67	
Theft of Motor Vehicle Parts	7,448	59	1,268	1,807	1,394	1,280	952	620	68	
Theft - All Other Larceny	18,754	425	1,676	2,794	3,393	3,874	3,459	2,931	202	
Total Individual Victims	192,536	13,643	30,026	40,322	34,805	32,827	22,902	16,216	1,795	
	, , , , , , , , , , , , , , , , , , , ,	[· ·	·	'	,	'	·	· · · ·	

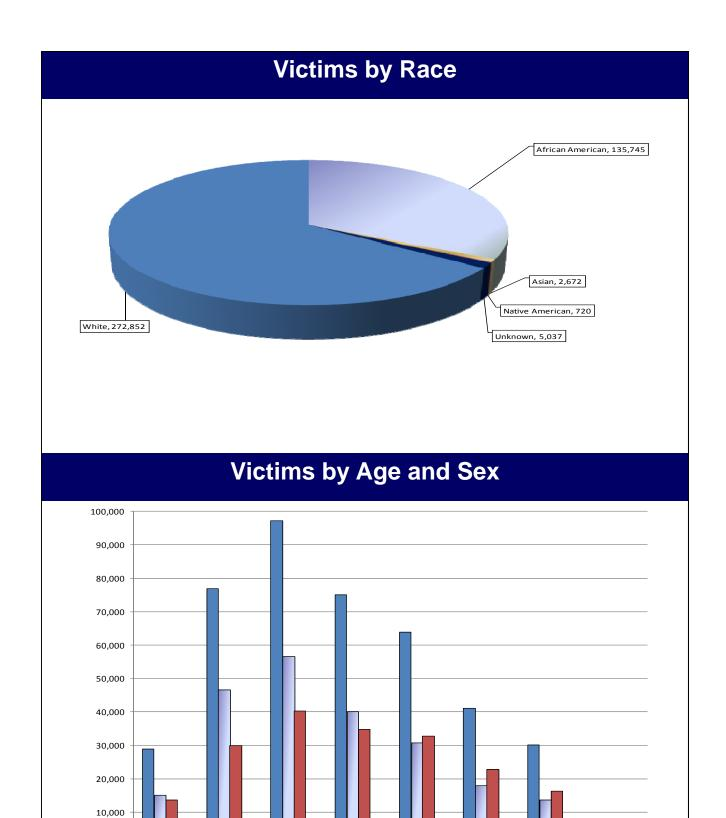


Vic	ctim R	ace -	Fema	ale		
	Total	African American	Asian	Native American	Unknown	White
Crimes Against Persons						
Murder	95	37	1	0	0	57
Negligent Manslaughter	7	4	o	0	o	3
Kidnaping/Abduction	862	312	3	0	10	537
Forcible Rape	1,928	607	6	3	18	1,294
Forcible Sodomy	213	84	1	0	2	126
Sexual Assault w/Object	216	50	0	0	4	162
Forcible Fondling	1,974	603	9	5	12	1,345
Incest	42	2	o	0	1	39
Statutory Rape	557	153	5	1	8	390
Aggravated Assault	14,010	6,717	42	15	86	7,150
Simple Assault	57,261	25,183	208	102	263	31,505
Intimidation	19,277	8,174	75	33	108	10,887
Stalking	1,340	420	13	4	4	899
Crimes Against Property						
Arson	492	222	1	2	19	248
Bribery	5	0	0	0	o	5
Burglary	26,041	9,301	148	29	177	16,386
Counterfeiting/Forgery	2,121	409	12	0	37	1,663
Destruction/Damage/Vandalism	26,951	11,613	151	27	143	15,017
Embezzlement	49	5	0	0	o	44
Extortion/Blackmail	55	6	0	0	0	49
Fraud - False Pretenses	2,050	492	22	4	18	1,514
Fraud - Credit Card/ATM	3,844	911	28	4	29	2,872
Fraud - Impersonation	2,416	811	23	1	57	1,524
Fraud - Welfare	6	2	0	0	o	4
Fraud - Wire	316	53	0	0	o	263
Motor Vehicle Theft	4,586	1,668	16	1	40	2,861
Robbery	3,563	1,549	66	6	34	1,908
Stolen Property Offenses	156	12	2	1	18	123
Theft - Pocket-picking	219	45	1	2	4	167
Theft - Purse-snatching	276	84	5	2	2	183
Theft - Shoplifting	54	5	1	0	2	46
Theft From Building	17,313	3,367	158	23	125	13,640
Theft From Coin Machine	19	1	1	0	0	17
Theft From Motor Vehicle	14,914	3,400	116	21	104	11,273
Theft of Motor Vehicle Parts	5,513	2,618	30	12	50	2,803
Theft - All Other Larceny	14,046	3,553	89	22	105	10,277
Total Individual Victims	222,787	82,473	1,233	320	1,480	137,281



	V	ictim	Age	- Fer	male				
	Total	Under 18	18-24	25 - 34	35-44	45 -54	55 - 64	Over 64	Unknown
Crimes Against Persons									
Murder	95	5	18	26	14	15	6	9	2
Negligent Manslaughter	7	3	4	0	0	0	0	0	0
Kidnaping/Abduction	862	252	188	221	108	56	15	8	14
Forcible Rape	1,928	753	487	359	185	96	29	15	4
Forcible Sodomy	213	98	36	32	29	11	4	2	1
Sexual Assault w/Object	216	114	39	39	13	6	3	2	0
Forcible Fondling	1,974	1,347	253	168	89	61	25	15	16
Incest	42	30	9	0	1	0	0	1	1
Statutory Rape	557	557	0	0	0	0	0	0	о
Aggravated Assault	14,010	1,690	3,595	3,785	2,422	1,547	600	264	107
Simple Assault	57,261	6,568	15,469	15,933	10,059	5,976	2,156	894	206
Intimidation	19,277	1,388	4,163	5,544	3,854	2,626	1,149	455	98
Stalking	1,340	92	286	455	305	133	45	18	6
Crimes Against Property	•								
Arson	492	20	59	113	89	107	62	36	6
Bribery	5	2	0	0	2	0	0	0	1
Burglary	26,041	252	4,060	6,501	4,982	4,365	3,065	2,707	109
Counterfeiting/Forgery	2,121	18	178	308	287	403	352	539	36
Destruction/Damage/Vandalism	26,951	271	5,227	6,780	5,235	4,355	2,860	2,076	147
Embezzlement	49	0	2	9	13	7	5	12	1
Extortion/Blackmail	55	3	7	13	11	8	4	8	1
Fraud - False Pretenses	2,050	12	281	386	349	289	258	462	13
Fraud - Credit Card/ATM	3,844	41	598	807	603	610	611	555	19
Fraud - Impersonation	2,416	53	421	573	402	343	292	297	35
Fraud - Welfare	6	0	1	3	1	1	0	0	О (
Fraud - Wire	316	0	40	59	61	54	54	46	2
Motor Vehicle Theft	4,586	11	679	1,208	958	817	533	344	36
Robbery	3,563	213	972	1,039	568	447	205	112	7
Stolen Property Offenses	156	0	13	31	27	33	15	17	20
Theft - Pocket-picking	219	19	39	31	16	26	33	48	7
Theft - Purse-snatching	276	1	47	50	61	47	28	37	5
Theft - Shoplifting	54	0	8	11	12	11	8	3	1
Theft From Building	17,313	719	3,076	3,514	2,886	2,870	2,008	2,151	89
Theft From Coin Machine	19	o	4	1	2	3	6	3	0
Theft From Motor Vehicle	14,914	330	3,523	4,090	2,943	2,130	1,177	646	75
Theft of Motor Vehicle Parts	5,513	27	962	1,429	1,080	984	614	386	31
Theft - All Other Larceny	14,046	315	2,019	3,085	2,516	2,414	1,910	1,697	90
Total Individual Victims	222,787	15,204	46,763	56,603	40,183	30,851	18,132	13,865	1,186





35 - 44

75,145

40,183

34,805

157

45 - 54

63,818

30,851

32,827

140

55 - 64

41,135

18,132

22,902

101

Over 64

30,159

13,865

16,216

78

Unknown

3,757

1,186

1,795

776



0

■ All Victims

Unknown

■ Female

■ Male

Under 18

28,926

15,204

13,644

<u>18</u> - 24

76,943

46,763

30,026

154

25 - 34

97,143

56,603

40,321

219

\	/ictim	ı Sex	and	Race	Juv	enile				
			Sex				Race			
	Total	Male	Female	Unknown	African American	Asian	Native American	Unknown	White	
Crimes Against Persons										
Murder	23	18	5	0	14	0	0	1	8	
Negligent Manslaughter	7	4	3	0	4	0	0	0	3	
Kidnaping/Abduction	474	222	252	0	251	4	0	17	202	
Forcible Rape	763	10	753	0	279	1	2	8	473	
Forcible Sodomy	300	201	98	1	132	0	0	4	164	
Sexual Assault w/Object	141	27	114	0	31	0	0	4	106	
Forcible Fondling	1,664	316	1,347	1	533	4	3	19	1,105	
Incest	39	9	30	0	3	0	0	1	35	
Statutory Rape	601	44	557	0	164	5	1	8	423	
Aggravated Assault	4,184	2,482	1,690	12	2,265	13	7	60	1,839	
Simple Assault	13,315	6,725	6,568	22	7,054	44	35	137	6,045	
Intimidation	2,343	945	1,388	10	997	6	4	34	1,302	
Stalking	102	10	92	0	25	0	0	0	77	
Crimes Against Property										
Arson	36	16	20	0	25	0	1	0	10	
Bribery	4	2	2	0	1	0	0	0	3	
Burglary	506	250	252	4	205	3	2	7	289	
Counterfeiting/Forgery	36	18	18	0	8	0	0	1	27	
Destruction/Damage/Vandalism	546	271	271	4	112	4	4	14	412	
Embezzlement	0	0	0	0	0	0	0	0	0	
Extortion/Blackmail	7	4	3	0	2	0	0	0	5	
Fraud - False Pretenses	29	16	12	1	5	0	0	1	23	
Fraud - Credit Card/ATM	56	15	41	0	9	0	0	0	47	
Fraud - Impersonation	112	57	53	2	53	1	0	4	54	
Fraud - Welfare	0	0	0	0	0	0	0	o	0	
Fraud - Wire	1	1	0	0	0	0	0	0	1	
Motor Vehicle Theft	55	42	11	2	15	1	0	1	38	
Robbery	743	529	213	1	420	15	1	15	292	
Stolen Property Offenses	6	5	0	1	1	0	0	1	4	
Theft - Pocket-picking	38	19	19	0	13	0	1	1	23	
Theft - Purse-snatching	7	6	1	0	3	0	0	0	4	
Theft - Shoplifting	6	4	0	2	0	0	0	2	4	
Theft From Building	1,369	644	719	6	417	13	1	20	918	
Theft From Coin Machine	0	0	0	0	0	0	0	0	0	
Theft From Motor Vehicle	578	247	330	1	62	3	2	6	505	
Theft of Motor Vehicle Parts	87	59	27	1	10	1	0	2	74	
Theft - All Other Larceny	747	425	315	7	238	11	2	21	475	
Total Individual Victims	28,925	13,643	15,204	78	13,351	129	66	389	14,990	



Dome	Domestic Violence Victims - Sex and Race									
			Sex				Race			
					African		Native			
	Total	Male	Female	Unknown	American	Asian	American	Unknown	White	
Crimes Against Persons	S									
Murder	80	32	48	0	30	1	0	1	48	
Kidnapping/Abduction	832	246	586	0	350	4	0	9	469	
Forcible Rape	556	5	551	0	186	2	2	3	363	
Forcible Sodomy	180	106	74	0	72	0	0	0	108	
Sexual Assault w/Object	95	13	82	0	22	0	0	2	71	
Forcible Fondling	671	120	551	0	187	4	1	9	470	
Incest	53	10	42	1	3	0	0	2	48	
Statutory Rape	215	6	209	0	55	2	0	3	155	
Aggravated Assault	11,802	4,355	7,427	20	4,964	35	13	71	6,719	
Simple Assault	56,043	15,669	40,336	38	23,103	205	88	207	32,440	
Intimidation	11,051	2,548	8,493	10	4,633	41	15	44	6,318	
Stalking	804	124	680	0	320	6	2	3	473	
Total	82,382	23,234	59,079	69	33,925	300	121	354	47,682	

	Domestic Violence Victims - Age											
	Total	Under 18	18-24	25-34	35-44	45-54	55-64	Over 64	Unknown			
Crimes Against Persons												
Murder	80	7	6	20	9	13	8	11	6			
Kidnapping/Abduction	832	341	124	186	86	47	12	10	26			
Forcible Rape	556	295	97	82	49	22	7	3	1			
Forcible Sodomy	180	140	13	11	7	4	2	2	1			
Sexual Assault w/Object	95	71	4	13	4	1	2	0	0			
Forcible Fondling	671	579	32	25	10	12	2	2	9			
Incest	53	38	9	1	2	0	0	1	2			
Statutory Rape	215	215	0	0	0	0	0	0	0			
Aggravated Assault	11,802	1,302	2,610	3,196	2,157	1,520	621	257	139			
Simple Assault	56,043	4,672	14,216	16,019	10,646	6,708	2,539	1,084	159			
Intimidation	11,051	410	2,258	3,358	2,380	1,661	659	294	31			
Stalking	804	32	155	291	190	96	25	11	4			
Total	82,382	8,102	19,524	23,202	15,540	10,084	3,877	1,675	378			



Doı	nesti	c Vio	lence	Vict	im	S -	Male	Rac	e	
							Race			
			African				Native			
	Т	otal	American	Asi	an	A	merican	Unkn	own	White
Crimes Against Persons										
Murder		32	14	1	0		C)	1	17
Kidnapping/Abduction		246	137	1	2		C)	4	103
Forcible Rape		5	2)	0		C)	0	3
Forcible Sodomy		106	41		0		C)	0	65
Sexual Assault w/Object		13	4	1	0		C)	0	9
Forcible Fondling		120	31		2		C)	3	84
Incest		10	1		0		C)	0	9
Statutory Rape		6	2)	0		C)	0	4
Aggravated Assault		4,355	1,932)	14		4	1	19	2,386
Simple Assault		15,669	5,588	3	62		22	2	57	9,940
Intimidation		2,548	1,013	3	8		4	1	12	1,511
Stalking		124	73	3	0		C)	0	51
Total		23,234	8,838	3	88		30)	96	14,182
Do	mest	ic Vic	olence	e Vic	tim	S	- Mal	e Age	Э	
	Total	Under 18	18-24	25-34	35-4	14	45-54	55-64	Over 64	Unknown
Crimes Against Persons										
Murder	32	5	1	5		2	4	5	6	4
Kidnapping/Abduction	246	177	6	21		12	9	2	3	16
Forcible Rape	5	5	0	0		0	0	0	0	0
Forcible Sodomy	106	97	4	5		0	0	0	0	0
Sexual Assault w/Object	13	13	0	0		0	0	0	0	0
Forcible Fondling	120	111	5	1		1	1	0	1	0
Incest	10	8	0	1		1	0	0	0	0
Statutory Rape	6	6	0	0		0	0	0	0	0
Aggravated Assault	4,355	662	776	1,019	.	746	641	313	115	83
Simple Assault	15,669	2,073	3,118	3,830	2,8	862	2,309	1,024	391	62
Intimidation	2,548	138	407	638	!	542	485	217	108	13
Stalking	124	3	12	40		38	20	9	2	0
Total	23,234	3,298	4,329	5,560	4,:	204	3,469	1,570	626	178



Domestic Violence Victims - Female Race

				Race		
		African		Native		
	Total	American	Asian	American	Unknown	White
Crimes Against Persons						
Murder	48	16	1	0	0	31
Kidnapping/Abduction	586	213	2	0	5	366
Forcible Rape	551	184	2	2	3	360
Forcible Sodomy	74	31	0	0	0	43
Sexual Assault w/Object	82	18	0	0	2	62
Forcible Fondling	551	156	2	1	6	386
Incest	42	2	0	0	1	39
Statutory Rape	209	53	2	0	3	151
Aggravated Assault	7,427	3,031	21	9	41	4,325
Simple Assault	40,336	17,510	143	66	138	22,479
Intimidation	8,493	3,619	33	11	25	4,805
Stalking	680	247	6	2	3	422
Total	59,079	25,080	212	91	227	33,469

Domestic Violence Victims - Female Age

	Total	Under 18	18-24	25-34	35-44	45-54	55-64	Over 64	Unknown
Crimes Against Persons									
Murder	48	2	5	15	7	9	3	5	2
Kidnapping/Abduction	586	164	118	165	74	38	10	7	10
Forcible Rape	551	290	97	82	49	22	7	3	1
Forcible Sodomy	74	43	9	6	7	4	2	2	1
Sexual Assault w/Object	82	58	4	13	4	1	2	0	0
Forcible Fondling	551	468	27	24	9	11	2	1	9
Incest	42	30	9	0	1	0	0	1	1
Statutory Rape	209	209	0	0	0	0	0	0	0
Aggravated Assault	7,427	635	1,833	2,176	1,410	878	306	141	48
Simple Assault	40,336	2,593	11,088	12,186	7,781	4,395	1,512	692	89
Intimidation	8,493	269	1,850	2,718	1,837	1,175	442	186	16
Stalking	680	29	143	251	152	76	16	9	4
Total	59,079	4,790	15,183	17,636	11,331	6,609	2,302	1,047	181



Domestic Violence Victims Relationship to Offenders


	Murder and					
	Nonnegligent	Kidnapping/	Forcible	Forcible	Sexual Assault	Forcible
Relationship	Manslaughter	Abduction	Rape	Sodomy	w/Object	Fondling
Victim was Boyfriend/Girlfriend	29	266	194	8	14	35
Victim was Child	7	247	90	34	13	133
Victim was Child of Boyfriend/Girlfriend	6	11	24	8	0	42
Victim was Common-Law Spouse	1	3	0	0	0	0
Victim was Ex-Spouse	1	37	15	2	1	8
Victim was Grandchild	0	25	16	3	9	70
Victim was Grandparent	2	1	1	0	0	0
Victim was Homosexual Relationship	0	2	0	11	0	2
Victim was In-law	2	5	6	2	3	8
Victim was Offender	0	5	3	0	0	5
Victim was Other Family Member	7	29	126	63	20	222
Victim was Parent	7	17	0	0	0	2
Victim was Sibling (brother or sister)	8	10	40	24	6	81
Victim was Spouse	20	68	53	7	5	8
Victim was Step-Child	0	2	97	4	10	59
Victim was Step-Parent	3	2	6	2	0	6
Victim was Step-Sibling	0	0	10	4	2	27
Total	93	730	681	172	83	708

	Aggravated	Simple				Statutory
Relationship	Assault	Assault	Intimidation	Stalking	Incest	Rape
Victim was Boyfriend/Girlfriend	4,263	27,236	4,966	477	0	253
Victim was Child	925	3,534	442	6	18	2
Victim was Child of Boyfriend/Girlfriend	117	361	44	2	0	4
Victim was Common-Law Spouse	32	222	30	3	0	0
Victim was Ex-Spouse	224	1,023	920	101	0	0
Victim was Grandchild	48	187	12	0	3	0
Victim was Grandparent	63	424	89	0	0	0
Victim was Homosexual Relationship	184	887	151	8	0	0
Victim was In-law	227	836	420	9	0	0
Victim was Offender	1,036	10,599	968	0	0	0
Victim was Other Family Member	849	3,290	825	13	11	3
Victim was Parent	698	5,012	900	3	0	0
Victim was Sibling (brother or sister)	919	4,867	653	9	10	1
Victim was Spouse	1,762	10,550	2,085	115	0	0
Victim was Step-Child	148	692	92	3	3	5
Victim was Step-Parent	133	534	128	0	2	0
Victim was Step-Sibling	30	125	24	0	0	5
Total	11,658	70,379	12,749	749	47	273

Note: This report represents a count of relationships and not victims.

If more than one offender committed the offense, then each relationship to the victim is counted.



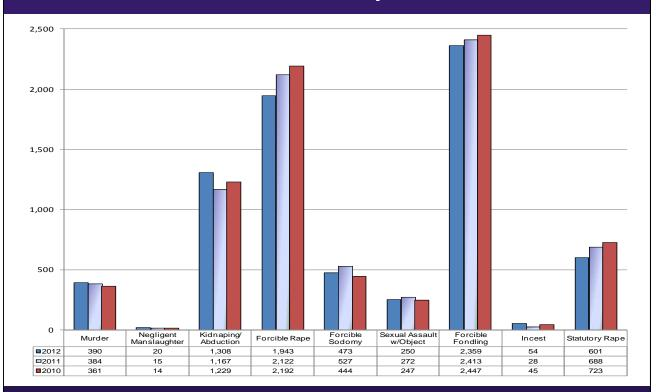


THREE YEAR TRENDS

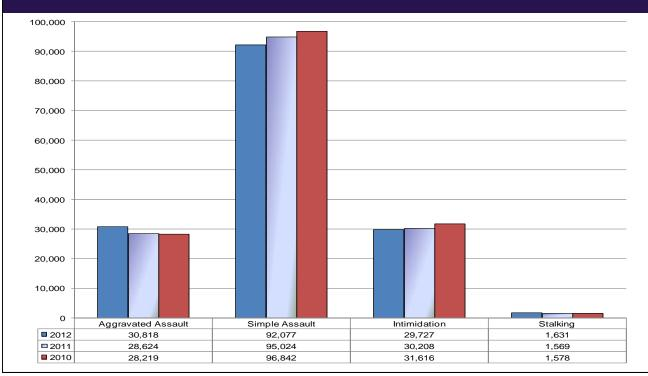
Tennessee Statewide							
Three Year Comparison							
		enses Reporte			ercent Chang	1e	
	5	noos noporto		2011 to	2010 to	2010 to	
TIBRS Group A Offenses	2012	2011	2010	2012	2011	2012	
Crimes Against Persons - Total	161,651	163,041	165,957	-0.85%	-1.76%	-2.59%	
Murder	390	384	361	1.56%	6.37%	8.03%	
Negligent Manslaughter	20	15	14	33.33%	7.14%	42.86%	
Kidnapping/Abduction	1,308	1,167	1,229	12.08%	-5.04%	6.43%	
Forcible Rape	1,943	2,122	2,192	-8.44%	-3.19%	-11.36%	
Forcible Sodomy	473	527	444	-10.25%	18.69%	6.53%	
Sexual Assault w/Object	250	272	247	-8.09%	10.12%	1.21%	
Forcible Fondling	2,359	2,413	2,447	-2.24%	-1.39%	-3.60%	
Incest	54	28	45	92.86%	-37.78%	20.00%	
Statutory Rape	601	688	723	-12.65%	-4.84%	-16.87%	
Aggravated Assault	30,818	28,624	28,219	7.66%	1.44%	9.21%	
Simple Assault	92,077	95,024	96,842	-3.10%	-1.88%	-4.92%	
Intimidation	29,727	30,208	31,616	-1.59%	-4.45%	-5.97%	
Stalking	1,631	1,569	1,578	3.95%	-0.57%	3.36%	
Crimes Against Property - Total	322,713	342,608	347,994	-5.81%	-1.55%	-7.26%	
Arson	1,215	1,155	1,169	5.19%	-1.20%	3.93%	
Bribery	25	28	37	-10.71%	-24.32%	-32.43%	
Burglary	55,765	62,692	64,367	-11.05%	-2.60%	-13.36%	
Counterfeiting/Forgery	8,022	8,445	9,771	-5.01%	-13.57%	-17.90%	
Destruction/Damage/Vandalism	58,381	61,514	63,038	-5.09%	-2.42%	-7.39%	
Embezzlement	2,358	2,352	2,306	0.26%	1.99%	2.25%	
Extortion/Blackmail	101	101	95	0.00%	6.32%	6.32%	
Fraud - False Pretenses	9,780	10,148	10,915	-3.63%	-7.03%	-10.40%	
Fraud - Credit Card/ATM	8,268	8,319	8,287	-0.61%	0.39%	-0.23%	
Fraud - Impersonation	5,462	5,391	5,302	1.32%	1.68%	3.02%	
Fraud - Welfare	295	220	277	34.09%	-20.58%	6.50%	
Fraud - Wire	668	756	537	-11.64%	40.78%	24.39%	
Motor Vehicle Theft	13,217	14,637	15,219	-9.70%	-3.82%	-13.15%	
Robbery	8,135	8,147	8,418	-0.15%	-3.22%	-3.36%	
Stolen Property Offense	866 458	977	941	-11.36%	3.83%	-7.97%	
Theft - Pocket Picking	318	380 376	462	20.53%	-17.75%	-0.87%	
Theft - Purse Snatching	31,868		388 29,675	-15.43%	-3.09%	-18.04%	
Theft - Shoplifting	32,042	30,062 31,203	29,675 28,264	6.01%	1.30%	7.39%	
Theft from Building Theft from Coin Machine	663	649	644	2.69%	10.40%	13.37%	
Theft from Motor Vehicle	29,624	33,063	34,701	2.16% -10.40%	0.78% -4.72%	2.95% -14.63%	
Theft of Motor Vehicle Parts	14,329	16,615	17,623	-10.40%	-4.72% -5.72%	-14.03 <i>%</i> -18.69%	
Theft - All Other Larceny	40,853	45,378	45,558	-13.70% -9.97%	-3.72% -0.40%	-10.09%	
Crimes Against Society - Total	82,237	77,373	73,699	6.29%	4.99%	11.58%	
Drug/Narcotic Violations	48,727	46,082	45,048	5.74%	2.30%	8.17%	
Drug/Narcotic Equipment Violations	24,344	22,082	19,801	10.24%	11.52%	22.94%	
Gambling-Betting/Wagering	67	81	95	-17.28%	-14.74%	-29.47%	
Gambling-Operating/Promoting	49	74	43	-33.78%	72.09%	13.95%	
Gambling-Equipment Violation	106	119	146	-10.92%	-18.49%	-27.40%	
Gambling-Sports Tampering	3	2	0	50.00%	N/A	N/A	
Pornography/Obscene Materials	458	398	386	15.08%	3.11%	18.65%	
Prostitution	2,035	2,473	2,358	-17.71%	4.88%	-13.70%	
Prostitution-Assisting/Promoting	115	65	73	76.92%	-10.96%	57.53%	
Weapon Law Violations	6,333	5,997	5,749	5.60%	4.31%	10.16%	
Total Group A Offenses	566,601	583,022	587,650	-2.82%	-0.79%	-3.58%	



Crimes Against Persons - Excluding Assaults Three Year Comparison

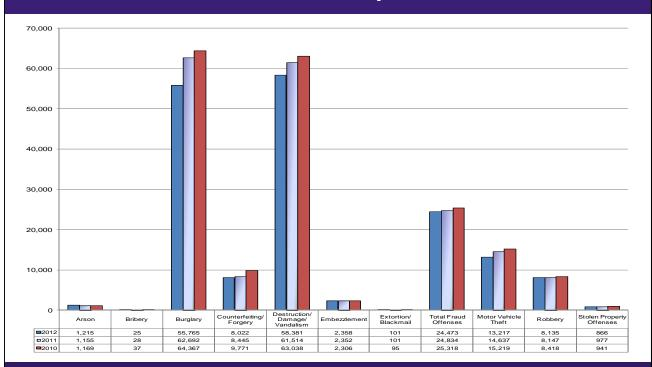


Crimes Against Persons - Assault Offenses Three Year Comparison

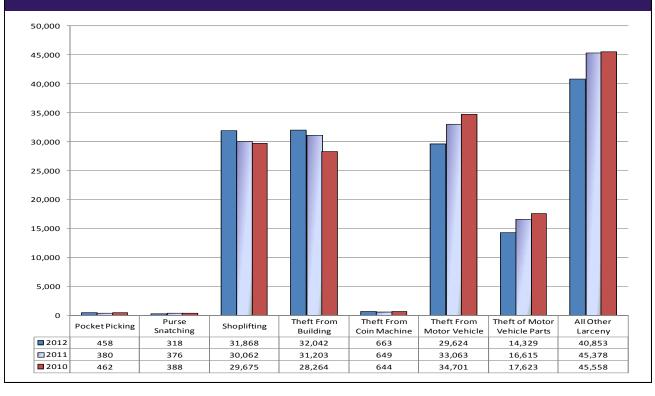




Crimes Against Property - Excluding Larceny/Theft Three Year Comparison

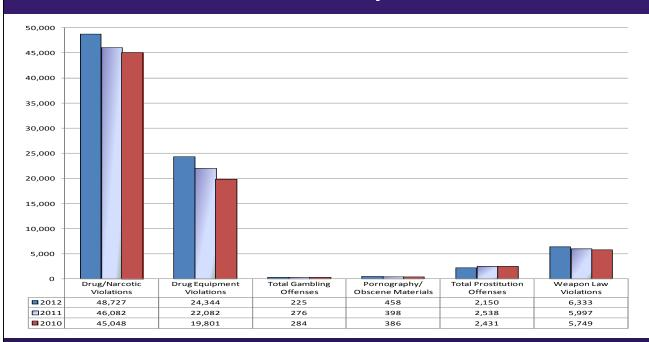


Crimes Against Property - Larceny/Theft Three Year Comparison

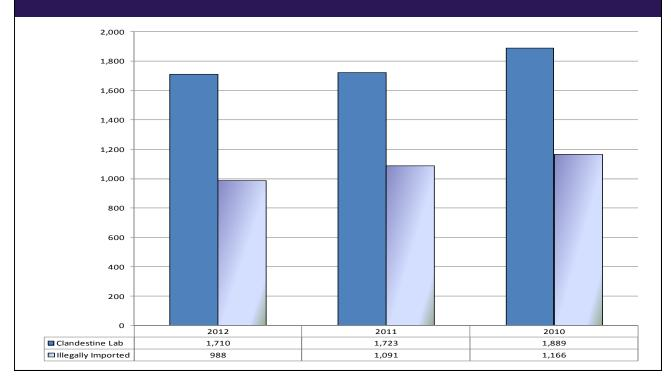




Crimes Against Society Three Year Comparison

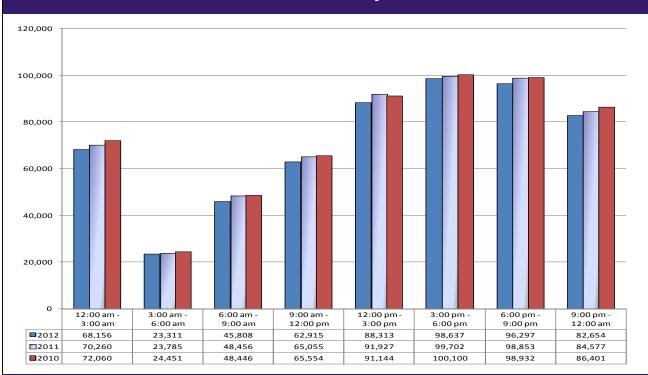


Clandestine Laboratory vs. Illegally Imported Drug Origin for Methamphetamine Three Year Comparison

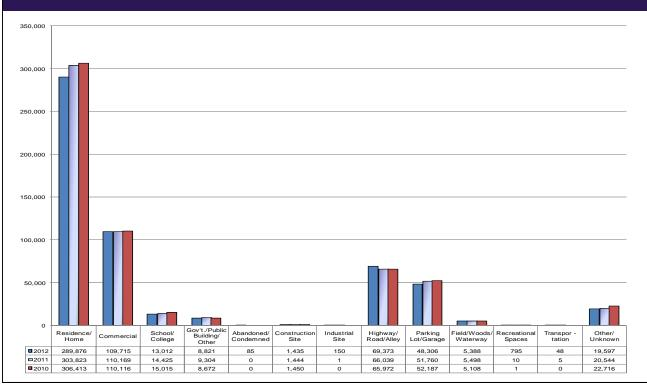




Group A Offenses by Time of Day Three Year Comparison



Group A Offenses by Location Group Three Year Comparison





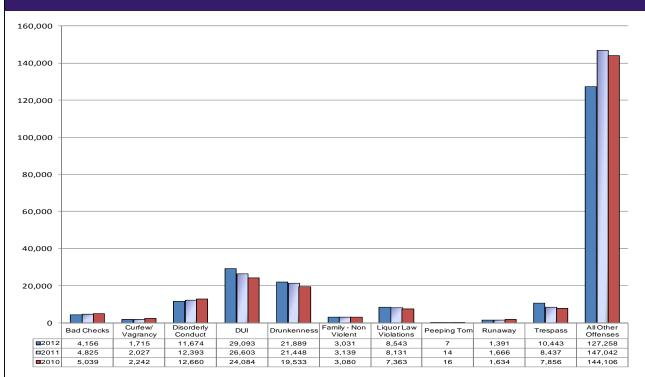
Total Arre	sts — T	Three '	Year (Compa	rison		
		Arrests		Percent Change			
ļ ,		Airests		2011 to	2010 to	2010 to	
TIBRS Group A Arrests	2012	2011	2010	2012	2011	2010 10	
Crimes Against Persons - Total	50,889	52,675	51,906	-3.4%	1.5%	-2.0%	
Murder	258	333	305	-22.5%	9.2%	-15.4%	
Negligent Manslaughter	24	13	19	84.6%	-31.6%	26.3%	
Kidnapping/Abduction	446	396	430	12.6%	-7.9%	3.7%	
Forcible Rape	381	460	452	-17.2%	1.8%	-15.7%	
Forcible Sodomy	37	88	68	-58.0%	29.4%	-45.6%	
Sexual Assault w/Object	29	30	45	-3.3%	-33.3%	-35.6%	
Forcible Fondling	434	489	535	-11.2%	-8.6%	-18.9%	
Incest	21	6	25	250.0%	-76.0%	-16.0%	
Statutory Rape	247	298	273	-17.1%	9.2%	-9.5%	
Aggravated Assault	14,634	14,087	14,036	3.9%	0.4%	4.3%	
Simple Assault	30,755	32,793	32,042	-6.2%	2.3%	-4.0%	
Intimidation	3,343	3,384	3,408	-1.2%	-0.7%	-1.9%	
Stalking	280	298	268	-6.0%	11.2%	4.5%	
Crimes Against Property - Total	58,982	63,129	61,614	-6.6%	2.5%	-4.3%	
Arson	220	250	272	-12.0%	-8.1%	-19.1%	
Bribery	14	19	22	-26.3%	-13.6%	-36.4%	
Burglary	6,975	8,555	7,976	-18.5%	7.3%	-12.6%	
Counterfeiting/Forgery	2,004	2,357	2,617	-15.0%	-9.9%	-23.4%	
Destruction/Damage/Vandalism	4,606	5,001	5,024	-7.9%	-0.5%	-8.3%	
Embezzlement	725	730	766	-0.7%	-4.7%	-5.4%	
Extortion/Blackmail	27	37	27	-27.0%	37.0%	0.0%	
Fraud - False Pretenses	1,589	1,815	1,639	-12.5%	10.7%	-3.1%	
Fraud - Credit Card/ATM	768	782	619	-1.8%	26.3%	24.1%	
Fraud - Impersonation	1,676	1,616	1,700	3.7%	-4.9%	-1.4%	
Fraud - Welfare	98	159	226	-38.4%	-29.6%	-56.6%	
Fraud - Wire	14	20	24	-30.0%	-16.7%	-41.7%	
Motor Vehicle Theft	2,089	2,301	2,262	-9.2%	1.7%	-7.6%	
Robbery	2,168	2,473	2,561	-12.3%	-3.4%	-15.3%	
Stolen Property Offense	752	758	814	-0.8%	-6.9%	-7.6%	
Theft - Pocket Picking	153	64	103	139.1%	-37.9%	48.5%	
Theft - Purse Snatching	47	64	72	-26.6%	-11.1%	-34.7%	
Theft - Shoplifting	23,880	23,155	22,395	3.1%	3.4%	6.6%	
Theft - Shopiliting Theft from Building	3,407	3,869	3,560	-11.9%	8.7%	-4.3%	
Theft from Coin Machine	94	93	89	1.1%	4.5%	5.6%	
Theft from Motor Vehicle	1,888	2,061	2,248	-8.4%	-8.3%	-16.0%	
Theft from Motor Vehicle Parts	408	542	535	-24.7%	1.3%	-23.7%	
Theft of Motor vericle Farts Theft - All Other Larceny	5,380	6,408	6,063	-16.0%	5.7%	-11.3%	
Crimes Against Society - Total	59,058	59,178	58,127	-0.2%	1.8%	1.6%	
Drug/Narcotic Violations	43,018	42,996	42,882	0.1%	0.3%	0.3%	
Drug/Narcotic Violations Drug/Narcotic Equipment Violations	10,180	9,585	8,901	6.2%	7.7%	14.4%	
Gambling-Betting/Wagering	205	209	242	-1.9%	-13.6%	-15.3%	
Gambling-Operating/Promoting	26	69	58	-62.3%	19.0%	-55.2%	
Gambling-Operating/Promoting Gambling-Equipment Violation	40	96	125	-62.3% -58.3%	-23.2%	-68.0%	
Gambling-Equipment violation Gambling-Sports Tampering	0	90	0	-56.5% N/A	-23.2% N/A	-06.0% N/A	
Pornography/Obscene Materials	129	90	122	43.3%	-26.2%	5.7%	
Prostitution	1,693	2,441	2,352	-30.6%	3.8%	-28.0%	
Prostitution Prostitution-Assisting/Promoting	1,693	2,441 51	2,352 51	-30.6% 74.5%	0.0%	-28.0% 74.5%	
Weapon Law Violations	3,678	3,641	3,394	1.0%	7.3%	8.4%	
Total Group A Arrests	168,929	174,982	171,647	-3.5%	1.9%	-1.6%	



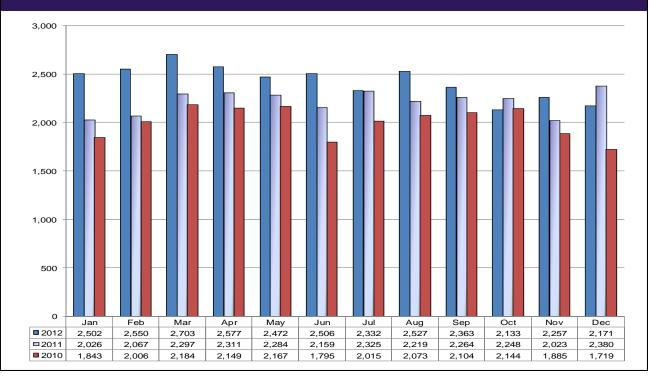
Juvenile Arı	rests -	Three	Yea	r Com	pariso	on
		Arrests		Pr	ercent Change	,
TIBRS Group A Arrests	2012	2011	2010	2011 to 2012	2010 to 2011	2010 to 2012
Crimes Against Persons	6,761	7,588	7,733	-10.9%	-1.9%	-12.6%
Murder	5	23	16	-78.3%	43.8%	-68.8%
Negligent Manslaughter	3	2	1	50.0%	100.0%	200.0%
Kidnaping/Abduction	11	13	17	-15.4%	-23.5%	-35.3%
Forcible Rape	97	93	89	4.3%	4.5%	9.0%
Forcible Sodomy	18	29	29	-37.9%	0.0%	-37.9%
Sexual Assault w/Object	4	7	11	-42.9%	-36.4%	-63.6%
Forcible Fondling	119	163	169	-27.0%	-3.6%	-29.6%
Incest	4	o	3	N/A	N/A	33.3%
Statutory Rape	3	3	1	0.0%	200.0%	200.0%
Aggravated Assault	1,255	1,451	1,487	-13.5%	-2.4%	-15.6%
Simple Assault	4,787	5,354	5,488	-10.6%	-2.4%	-12.8%
Intimidation	450	442	413	1.8%	7.0%	9.0%
Stalking	5	8	9	-37.5%	-11.1%	-44.4%
Crimes Against Property	7,816	8,913	9,699	-12.3%	-8.1%	-19.4%
Arson	77	60	98	28.3%	-38.8%	-21.4%
Bribery	0	1	0	N/A	N/A	N/A
Burglary	1,051	1,539	1,551	-31.7%	-0.8%	-32.2%
Counterfeiting/Forgery	32	57	53	-43.9%	7.5%	-39.6%
Destruction/Damage/Vandalism	1,168	1,402	1,468	-16.7%	-4.5%	-20.4%
Embezzlement	10	11	9	-9.1%	22.2%	11.1%
Extortion/Blackmail	1	o	3	N/A	N/A	-66.7%
Fraud - False Pretenses	23	29	32	-20.7%	-9.4%	-28.1%
Fraud - Credit Card/ATM	24	22	23	9.1%	-4.3%	4.3%
Fraud - Impersonation	77	76	103	1.3%	-26.2%	-25.2%
Fraud - Welfare	0	o	0	N/A	N/A	N/A
Fraud - Wire	1	o	1	N/A	N/A	0.0%
Motor Vehicle Theft	278	294	391	-5.4%	-24.8%	-28.9%
Robbery	412	444	539	-7.2%	-17.6%	-23.6%
Stolen Property Offenses	69	47	75	46.8%	-37.3%	-8.0%
Theft - Pocket-picking	29	18	19	61.1%	-5.3%	52.6%
Theft - Purse-snatching	6	10	6	-40.0%	66.7%	0.0%
Theft - Shoplifting	3,265	3,579	3,856	-8.8%	-7.2%	-15.3%
Theft From Building	436	417	511	4.6%	-18.4%	-14.7%
Theft From Coin Machine	21	5	5	320.0%	0.0%	320.0%
Theft From Motor Vehicle	310	320	299	-3.1%	7.0%	3.7%
Theft of Motor Vehicle Parts	24	42	52	-42.9%	-19.2%	-53.8%
Theft - All Other Larceny	502	540	605	-7.0%	-10.7%	-17.0%
Crimes Against Society	3,980	4,029	4,480	-1.2%	-10.1%	-11.2%
Drug/Narcotic Violations	2,862	2,895	3,344	-1.1%	-13.4%	-14.4%
Drug/Narcotics Equipment Violations	452	440	366	2.7%	20.2%	23.5%
Gambling - Betting/Wagering	43	50	79	-14.0%	-36.7%	-45.6%
Gambling - Operating/Promoting	3	3	3	0.0%	0.0%	0.0%
Gambling Equipment Violations	8	10	15	-20.0%	-33.3%	-46.7%
Gambling - Sports Tampering	o	o	0	N/A	N/A	N/A
Pornography/Obscene Material	44	16	18	175.0%	-11.1%	144.4%
Prostitution	4	12	17	-66.7%	-29.4%	-76.5%
Prostitution - Assisting/Promoting	1	0	0	N/A	N/A	N/A
Weapon Law Violations	563	603	638	-6.6%	-5.5%	-11.8%
Total Group A Offenses	18,557	20,530	21,912	-9.6%	-6.3%	-15.3%



Group B Arrests Three Year Comparison



DUI Arrests Three Year Comparison





Victims - Three Year Comparision						
		Victims		Pe	ercent Change	es
TIBRS Group A Offenses	2012	2011	2010	2011 to 2012	2010 to 2011	2010 to 2012
Crimes Against Persons	161,661	163,044	165,957	-0.8%	-1.8%	-2.6%
Murder	390	384	361	1.6%	6.4%	8.0%
Negligent Manslaughter	20	15	14	33.3%	7.1%	42.9%
Kidnaping/Abduction	1,309	1,167	1,229	12.2%	-5.0%	6.5%
Forcible Rape	1,943	2,122	2,192	-8.4%	-3.2%	-11.4%
Forcible Sodomy	473	527	444	-10.2%	18.7%	6.5%
Sexual Assault w/Object	250	272	247	-8.1%	10.1%	1.2%
Forcible Fondling	2,359	2,413	2,447	-2.2%	-1.4%	-3.6%
Incest	54	28	45	92.9%	-37.8%	20.0%
Statutory Rape	601	688	723	-12.6%	-4.8%	-16.9%
Aggravated Assault	30,818	28,624	28,219	7.7%	1.4%	9.2%
Simple Assault	92,085	95,026	96,842	-3.1%	-1.9%	-4.9%
Intimidation	29,728	30,208	31,616	-1.6%	-4.5%	-6.0%
Stalking	1,631	1,570	1,578	3.9%	-0.5%	3.4%
Crimes Against Property	255,365	273,835	279,306	-6.7%	-2.0%	-8.6%
Arson	1,134	1,086	1,111	4.4%	-2.3%	2.1%
Bribery	23	18	27	27.8%	-33.3%	-14.8%
Burglary	53,232	59,471	60,499	-10.5%	-1.7%	-12.0%
Counterfeiting/Forgery	4,274	4,480	5,461	-4.6%	-18.0%	-21.7%
Destruction/Damage/Vandalism	50,318	52,516	54,080	-4.2%	-2.9%	-7.0%
Embezzlement	157	143	216	9.8%	-33.8%	-27.3%
Extortion/Blackmail	103	103	95	0.0%	8.4%	8.4%
Fraud - False Pretenses	3,967	4,234	4,237	-6.3%	-0.1%	-6.4%
Fraud - Credit Card/ATM	6,167	6,405	7,149	-3.7%	-10.4%	-13.7%
Fraud - Impersonation	5,070	5,048	4,890	0.4%	3.2%	3.7%
Fraud - Welfare	12	13	24	-7.7%	-45.8%	-50.0%
Fraud - Wire	576	683	448	-15.7%	52.5%	28.6%
Motor Vehicle Theft	11,779	13,133	13,407	-10.3%	-2.0%	-12.1%
Robbery	10,280	10,334	10,786	-0.5%	-4.2%	-4.7%
Stolen Property Offenses	491	579	544	-15.2%	6.4%	-9.7%
Theft - Pocket-picking	463	379	469	22.2%	-19.2%	-1.3%
Theft - Purse-snatching	323	381	395	-15.2%	-3.5%	-18.2%
Theft - Shoplifting	127	70	64	81.4%	9.4%	98.4%
Theft From Building	29,837	28,784	25,629	3.7%	12.3%	16.4%
Theft From Coin Machine	79	71	66	11.3%	7.6%	19.7%
Theft From Motor Vehicle	31,002	34,345	35,805	-9.7%	-4.1%	-13.4%
Theft of Motor Vehicle Parts	12,989	15,215	16,451	-14.6%	-7.5%	-21.0%
Theft - All Other Larceny	32,962	36,344	37,453	-9.3%	-3.0%	-12.0%
Total Individual Victims	417,026	436,879	445,263	-4.5%	-1.9%	-6.3%



Juvenile Victims - Three Year Comparision						
		Victims		Po	ercent Change	es
TIBRS Group A Offenses	2012	2011	2010	2011 to 2012	2010 to 2011	2010 to 2012
Crimes Against Persons	23,956	24,619	25,470.0	-2.7%	-3.3%	-5.9%
Murder	23	29	29	-20.7%	0.0%	-20.7%
Negligent Manslaughter	7	6	7	16.7%	-14.3%	0.0%
Kidnaping/Abduction	474	398	435	19.1%	-8.5%	9.0%
Forcible Rape	763	909	936	-16.1%	-2.9%	-18.5%
Forcible Sodomy	300	333	311	-9.9%	7.1%	-3.5%
Sexual Assault w/Object	141	178	152	-20.8%	17.1%	-7.2%
Forcible Fondling	1,664	1,664	1,723	0.0%	-3.4%	-3.4%
Incest	39	25	34	56.0%	-26.5%	14.7%
Statutory Rape	601	686	717	-12.4%	-4.3%	-16.2%
Aggravated Assault	4,184	3,878	3,642	7.9%	6.5%	14.9%
Simple Assault	13,315	13,983	14,826	-4.8%	-5.7%	-10.2%
Intimidation	2,343	2,433	2,558	-3.7%	-4.9%	-8.4%
Stalking	102	97	100	5.2%	-3.0%	2.0%
Crimes Against Property	4,969	5,287	5,652.0	-6.0%	-6.5%	-12.1%
Arson	36	47	60	-23.4%	-21.7%	-40.0%
Bribery	4	0	6	N/A	N/A	-33.3%
Burglary	506	545	527	-7.2%	3.4%	-4.0%
Counterfeiting/Forgery	36	23	27	56.5%	-14.8%	33.3%
Destruction/Damage/Vandalism	546	579	741	-5.7%	-21.9%	-26.3%
Embezzlement	0	1	0	N/A	N/A	N/A
Extortion/Blackmail	7	3	6	133.3%	-50.0%	16.7%
Fraud - False Pretenses	29	49	41	-40.8%	19.5%	-29.3%
Fraud - Credit Card/ATM	56	25	81	124.0%	-69.1%	-30.9%
Fraud - Impersonation	112	117	119	-4.3%	-1.7%	-5.9%
Fraud - Welfare	0	1	3	N/A	-66.7%	N/A
Fraud - Wire	1	2	2	-50.0%	0.0%	-50.0%
Motor Vehicle Theft	55	44	57	25.0%	-22.8%	-3.5%
Robbery	743	834	809	-10.9%	3.1%	-8.2%
Stolen Property Offenses	6	8	15	-25.0%	-46.7%	-60.0%
Theft - Pocket-picking	38	35	48	8.6%	-27.1%	-20.8%
Theft - Purse-snatching	7	7	14	0.0%	-50.0%	-50.0%
Theft - Shoplifting	6	3	2	100.0%	50.0%	200.0%
Theft From Building	1,369	1,337	1,271	2.4%	5.2%	7.7%
Theft From Coin Machine	0	0	1	N/A	N/A	N/A
Theft From Motor Vehicle	578	634	708	-8.8%	-10.5%	-18.4%
Theft of Motor Vehicle Parts	87	103	156	-15.5%	-34.0%	-44.2%
Theft - All Other Larceny	747	890	958	-16.1%	-7.1%	-22.0%
Total Individual Victims	28,925	29,906	31,122	-3.3%	-3.9%	-7.1%



Domestic Violence - Three Year Comparison


Victims

		Victims		Percent Change		
				2011 to	2010 to	2010 to
TIBRS Group A Offenses	2012	2011	2010	2012	2011	2012
Murder	80	103	92	-22.3%	12.0%	-13.0%
Kidnapping/Abduction	832	721	715	15.4%	0.8%	16.4%
Forcible Rape	556	661	671	-15.9%	-1.5%	-17.1%
Forcible Sodomy	180	185	168	-2.7%	10.1%	7.1%
Sexual Assault w/Object	95	103	82	-7.8%	25.6%	15.9%
Forcible Fondling	671	642	686	4.5%	-6.4%	-2.2%
Incest	53	28	45	89.3%	-37.8%	17.8%
Statutory Rape	215	242	273	-11.2%	-11.4%	-21.2%
Aggravated Assault	11,802	10,757	10,581	9.7%	1.7%	11.5%
Simple Assault	56,043	59,297	59,432	-5.5%	-0.2%	-5.7%
Intimidation	11,051	11,360	11,750	-2.7%	-3.3%	-5.9%
Stalking	804	764	748	5.2%	2.1%	7.5%
Total Domestic Violence Victims	82,382	84,863	85,243	-2.9%	-0.4%	-3.4%

Clearances

		Cleared		Percent Change		
TIBRS Group A Offenses	2012	2011	2010	2011 to 2012	2010 to 2011	2010 to 2012
Murder	67	89	83	-24.7%	7.2%	-19.3%
Kidnapping/Abduction	411	396	426	3.8%	-7.0%	-3.5%
Forcible Rape	237	326	332	-27.3%	-1.8%	-28.6%
Forcible Sodomy	76	91	65	-16.5%	40.0%	16.9%
Sexual Assault w/Object	38	30	36	26.7%	-16.7%	5.6%
Forcible Fondling	251	265	316	-5.3%	-16.1%	-20.6%
Incest	28	15	27	86.7%	-44.4%	3.7%
Statutory Rape	114	152	161	-25.0%	-5.6%	-29.2%
Aggravated Assault	8,165	7,571	7,150	7.8%	5.9%	14.2%
Simple Assault	33,344	35,839	33,289	-7.0%	7.7%	0.2%
Intimidation	3,567	3,622	3,318	-1.5%	9.2%	7.5%
Stalking	273	257	217	6.2%	18.4%	25.8%
Total Domestic Violence Arrests	46,571	48,653	45,420	-4.3%	7.1%	2.5%





SHERIFF'S OFFICES

Anderson County Sheriff's Office - 2012

2011 Population Estimate	N/A
Offense Overview	
Offense Total	1,658
Number Cleared	586
Percent Cleared	35.34 %
Group A Crimes per 100,000 population	N/A
Arrest Overview	
Total Arrests	1,816
Adult Arrests	1,764
Juvenile Arrests	52
Unknown Age	0
Arrests per 100,000 population	N/A
Average number offenses/incident	1.19

Domestic Violence Victims		
Offense	Reported	Cleared
Murder	1	1
Aggravated Assault	38	35
Simple Assault	128	94
Intimidation	2	1
Stalking	0	0
Forcible Rape	3	0
Forcible Sodomy	1	0
Sexual Assault W/Object	0	0
Forcible Fondling	4	0
Incest	1	0
Statutory Rape	0	0
Kidnapping/Abduction	2	2
Total	180	133

TIBRS Group B Arrests		
Offense	Adult	Juvenile
Bad Checks	0	0
Curfew/Vagrancy	0	0
Disorderly Conduct	2	7
DUI	40	0
Drunkenness	20	0
Family-Non Violent	1	0
Liquor Law Violations	3	1
Peeping Tom	0	0
Runaway	0	3
Trespass	7	0
All Other Offenses	1,285	2
Total Group B	1,358	13

	Offenses		Arrests	
TIBRS Group A Offenses	Reported	Cleared	Adult	Juvenile
Crimes Against Persons				
Murder	1	1	1	0
Negligent Manslaughter	0	0	0	0
Kidnapping/Abduction	5	4	0	0
Forcible Rape	15	1	0	0
Forcible Sodomy	3	1	1	0
Sexual Assault W/Object	0	0	0	0
Forcible Fondling	16	0	0	0
Incest	1	0	0	0
Statutory Rape	3	1	1	0
Aggravated Assault	79	62	34	6
Simple Assault	232	159	82	25
Intimidation	5	1	1	0
Stalking	0	0	0	0
Crimes Against Property				
Arson	9	1	1	0
Bribery	0	0	0	0
Burglary	336	34	37	0
Counterfeiting/Forgery	3	2	1	0
Destruction/Damage/Vandalism	189	25	3	1
Embezzlement	1	0	0	0
Extortion/Blackmail	1	0	0	0
Fraud - False Pretenses	21	17	4	0
Fraud - Credit Card/ATM	7	2	1	0
Fraud - Impersonation	3	2	2	0
Fraud - Welfare	0	0	0	0
Fraud - Wire	0	0	0	0
Motor Vehicle Theft	87	29	19	0
Robbery	10	6	9	0
Stolen Property Offenses	9	9	8	0
Theft - Pocket-picking	0	0	0	0
Theft - Purse Snatching	0	0	0	0
Theft - Shoplifting	9	3	1	0
Theft From Building	8	5	5	0
Theft From Coin Machine	3	0	0	0
Theft From Motor Vehicle	53	3	2	0
Theft of Motor Vehicle Parts	36	1	1	0
Theft - All Other Larceny	288	49	42	3
Crimes Against Society				
Drug/Narcotic Violations	146	98	125	2
Drug/Narcotic Equipment Violations	68	60	19	2
Gambling - Betting/Wagering	0	0	0	0
Gambling - Operating/Promoting	0	О	0	0
Gambling - Equipment Violations	0	0	0	0
Gambling - Sports Tampering	0	О	0	0
Pornography/Obscene Material	0	0	0	0
Prostitution	0	0	0	0
Prostitution Assisting/Promoting	1	1	1	0
Weapon Law Violations	10	9	5	0
Total Group A Offenses	1,658	586	406	39
		_	-	



Bedford County Sheriff's Office - 2012

2011 Population Estimate	N/A
Offense Overview	
Offense Total	885
Number Cleared	302
Percent Cleared	34.12 %
Group A Crimes per 100,000 population	N/A
Arrest Overview	
Total Arrests	1,361
Adult Arrests	1,223
Juvenile Arrests	138
Unknown Age	0
Arrests per 100,000 population	N/A
Average number offenses/incident	1.11

Domestic Violence Victims		
Offense	Reported	Cleared
Murder	0	0
Aggravated Assault	24	11
Simple Assault	127	66
Intimidation	75	9
Stalking	0	0
Forcible Rape	1	1
Forcible Sodomy	0	0
Sexual Assault W/Object	0	0
Forcible Fondling	4	3
Incest	1	1
Statutory Rape	1	1
Kidnapping/Abduction	0	0
Total	233	92

TIBRS Group B Arrests		
Offense	Adult	Juvenile
Bad Checks	22	0
Curfew/Vagrancy	1	1
Disorderly Conduct	14	33
DUI	73	3
Drunkenness	23	3
Family-Non Violent	9	0
Liquor Law Violations	24	19
Peeping Tom	0	0
Runaway	0	0
Trespass	9	0
All Other Offenses	842	2
Total Group B	1,017	61

	Offenses		Arrests	
TIBRS Group A Offenses	Reported	Cleared	Adult	Juvenile
Crimes Against Persons				
Murder	1	1	1	0
Negligent Manslaughter	0	0	0	0
Kidnapping/Abduction	0	0	0	0
Forcible Rape	3	3	3	0
Forcible Sodomy	0	0	0	0
Sexual Assault W/Object	0	0	0	0
Forcible Fondling	10	9	4	4
Incest	1	1	1	0
Statutory Rape	2	1	1	0
Aggravated Assault	41	19	15	3
Simple Assault	171	91	72	18
Intimidation	97	13	12	1
Stalking	0	0	0	0
Crimes Against Property				
Arson	2	0	0	0
Bribery	0	0	0	0
Burglary	104	17	21	0
Counterfeiting/Forgery	5	2	2	0
Destruction/Damage/Vandalism	97	7	7	0
Embezzlement	0	0	0	0
Extortion/Blackmail	0	0	0	0
Fraud - False Pretenses	10	0	0	0
Fraud - Credit Card/ATM	47	2	1	0
Fraud - Impersonation	11	1	1	0
Fraud - Welfare	0	0	0	0
Fraud - Wire	1	0	0	0
Motor Vehicle Theft	11	2	2	0
Robbery	0	0	0	0
Stolen Property Offenses	0	0	0	0
Theft - Pocket-picking	1	0	0	0
Theft - Purse Snatching	0	0	0	0
Theft - Shoplifting	0	0	0	0
Theft From Building	25	10	7	3
Theft From Coin Machine	0	0	0	0
Theft From Motor Vehicle	13	0	0	0
Theft of Motor Vehicle Parts	2	0	0	0
Theft - All Other Larceny	122	20	13	8
Crimes Against Society				
Drug/Narcotic Violations	65	63	33	33
Drug/Narcotic Equipment Violations	31	30	6	2
Gambling - Betting/Wagering	0	0	0	0
Gambling - Operating/Promoting	0	0	0	0
Gambling - Equipment Violations	0	0	0	0
Gambling - Sports Tampering	0	0	0	0
Pornography/Obscene Material	4	2	2	1
Prostitution	0	О	0	0
Prostitution Assisting/Promoting	0	О	0	0
Weapon Law Violations	1		_	
	8	8	2	4



Benton County Sheriff's Office - 2012

2011 Population Estimate	N/A
Offense Overview	
Offense Total	487
Number Cleared	289
Percent Cleared	59.34 %
Group A Crimes per 100,000 population	N/A
Arrest Overview	
Total Arrests	725
Adult Arrests	712
Juvenile Arrests	13
Unknown Age	0
Arrests per 100,000 population	N/A
Average number offenses/incident	1.23

Domestic Violence Victims		
Offense	Reported	Cleared
Murder	0	0
Aggravated Assault	6	6
Simple Assault	60	59
Intimidation	2	2
Stalking	0	0
Forcible Rape	1	1
Forcible Sodomy	0	0
Sexual Assault W/Object	0	0
Forcible Fondling	1	1
Incest	0	0
Statutory Rape	0	0
Kidnapping/Abduction	3	3
Total	73	72

TIBRS Group B Arrests		
Offense	Adult	Juvenile
Bad Checks	44	0
Curfew/Vagrancy	0	0
Disorderly Conduct	9	0
DUI	56	0
Drunkenness	9	0
Family-Non Violent	16	0
Liquor Law Violations	43	0
Peeping Tom	0	0
Runaway	0	2
Trespass	6	0
All Other Offenses	260	7
Total Group B	443	9

	Offenses		Arrests	
TIBRS Group A Offenses	Reported	Cleared	Adult	Juvenile
Crimes Against Persons				
Murder	0	0	0	0
Negligent Manslaughter	0	0	0	0
Kidnapping/Abduction	3	3	0	0
Forcible Rape	1	1	1	0
Forcible Sodomy	1	1	1	0
Sexual Assault W/Object	0	0	0	0
Forcible Fondling	1	1	1	0
Incest	0	0	0	0
Statutory Rape	1	1	1	0
Aggravated Assault	27	26	17	2
Simple Assault	83	78	68	0
Intimidation	2	2	2	0
Stalking	0	0	0	0
Crimes Against Property				
Arson	1	0	0	0
Bribery	0	0	0	0
Burglary	57	10	15	1
Counterfeiting/Forgery	0	0	0	0
Destruction/Damage/Vandalism	49	16	10	0
Embezzlement	1	1	0	0
Extortion/Blackmail	0	0	0	0
Fraud - False Pretenses	2	0	0	0
Fraud - Credit Card/ATM	5	0	0	0
Fraud - Impersonation	1	0	0	0
Fraud - Welfare	0	0	0	0
Fraud - Wire	0	0	0	0
Motor Vehicle Theft	17	4	3	0
Robbery	1	1	2	1
Stolen Property Offenses	2	2	- 1	0
Theft - Pocket-picking	0	0	0	0
Theft - Purse Snatching	0	0	0	0
Theft - Shoplifting	0	0	0	0
Theft From Building	32	5	6	0
Theft From Coin Machine	0	0	0	0
Theft From Motor Vehicle	10	2	2	0
Theft of Motor Vehicle Parts	3	0	0	0
Theft - All Other Larceny	52	14	23	0
Crimes Against Society	02			
Drug/Narcotic Violations	79	73	94	0
Drug/Narcotic Equipment Violations	44	41	20	0
Gambling - Betting/Wagering	0	0	0	0
Gambling - Operating/Promoting	4	2	2	0
Gambling - Equipment Violations	5	2	0	0
	0	0	0	0
Gambling - Sports Tampering Perpagraphy/Obscapa Material				
Pornography/Obscene Material Prostitution	0	0	0	0
	0	0	0	0
Prostitution Assisting/Promoting Weapon Law Violations	0	3	0	0
	3		260	0
Total Group A Offenses	487	289	269	4



Bledsoe County Sheriff's Office - 2012

2011 Population Estimate	N/A
Offense Overview	
Offense Total	221
Number Cleared	104
Percent Cleared	47.06 %
Group A Crimes per 100,000 population	N/A
Arrest Overview	
Total Arrests	240
Adult Arrests	223
Juvenile Arrests	17
Unknown Age	0
Arrests per 100,000 population	N/A
Average number offenses/incident	1.28

Domestic Violence Victims		
Offense	Reported	Cleared
Murder	0	0
Aggravated Assault	2	1
Simple Assault	23	21
Intimidation	0	0
Stalking	0	0
Forcible Rape	0	0
Forcible Sodomy	0	0
Sexual Assault W/Object	0	0
Forcible Fondling	0	0
Incest	0	0
Statutory Rape	0	0
Kidnapping/Abduction	0	0
Total	25	22

TIBRS Group B Arrests		
Offense	Adult	Juvenile
Bad Checks	1	0
Curfew/Vagrancy	0	0
Disorderly Conduct	4	3
DUI	33	0
Drunkenness	2	0
Family-Non Violent	0	0
Liquor Law Violations	0	0
Peeping Tom	0	0
Runaway	0	0
Trespass	1	0
All Other Offenses	98	4
Total Group B	139	7

	Offenses		Arrests	
TIBRS Group A Offenses	Reported	Cleared	Adult	Juvenile
Crimes Against Persons				
Murder	0	0	0	0
Negligent Manslaughter	0	0	0	0
Kidnapping/Abduction	3	2	1	0
Forcible Rape	0	0	0	0
Forcible Sodomy	0	0	0	0
Sexual Assault W/Object	0	0	0	0
Forcible Fondling	1	1	1	0
Incest	0	0	0	0
Statutory Rape	0	0	0	0
Aggravated Assault	9	5	3	2
Simple Assault	31	29	25	2
Intimidation	0	0	0	0
Stalking	0	0	0	0
Crimes Against Property				
Arson	1	1	1	0
Bribery	0	0	0	0
Burglary	20	0	0	0
Counterfeiting/Forgery	0	0	0	0
Destruction/Damage/Vandalism	31	6	4	1
Embezzlement	0	0	0	0
Extortion/Blackmail	0	0	0	0
Fraud - False Pretenses	1	0	0	0
Fraud - Credit Card/ATM	2	0	0	0
Fraud - Impersonation	2	0	0	0
Fraud - Welfare	0	0	0	0
Fraud - Wire	0	0	0	0
Motor Vehicle Theft	10	1	3	1
Robbery	1	0	0	0
Stolen Property Offenses	0	0	0	0
Theft - Pocket-picking	0	0	0	0
Theft - Purse Snatching	0	0	0	0
Theft - Shoplifting	0	0	0	0
Theft From Building	23	1	1	0
Theft From Coin Machine	0	0	0	0
Theft From Motor Vehicle	2	0	0	0
Theft of Motor Vehicle Parts	5	0	0	0
Theft - All Other Larceny	21	1	1	0
Crimes Against Society				
Drug/Narcotic Violations	31	31	34	4
Drug/Narcotic Equipment Violations	18	18	5	0
Gambling - Betting/Wagering	0	0	0	0
Gambling - Operating/Promoting	0	0	0	0
Gambling - Equipment Violations	0	0	0	0
Gambling - Sports Tampering	0	0	0	0
Pornography/Obscene Material	0	0	0	0
Prostitution	0	0	0	0
Prostitution Assisting/Promoting	0	0	0	0
Weapon Law Violations	9	8	5	0
Total Group A Offenses	221	104	84	10



Blount County Sheriff's Office - 2012

2011 Population Estimate	N/A
Offense Overview	
Offense Total	3,747
Number Cleared	1,125
Percent Cleared	30.02 %
Group A Crimes per 100,000 population	N/A
Arrest Overview	
Total Arrests	3,961
Adult Arrests	3,548
Juvenile Arrests	413
Unknown Age	0
Arrests per 100,000 population	N/A
Average number offenses/incident	1.18

Domestic Violence Victims		
Offense	Reported	Cleared
Murder	2	1
Aggravated Assault	139	100
Simple Assault	515	330
Intimidation	40	12
Stalking	2	0
Forcible Rape	15	4
Forcible Sodomy	4	0
Sexual Assault W/Object	0	0
Forcible Fondling	14	2
Incest	2	1
Statutory Rape	3	2
Kidnapping/Abduction	2	0
Total	738	452

TIBRS Group B Arrests		
Offense	Adult	Juvenile
Bad Checks	34	0
Curfew/Vagrancy	0	1
Disorderly Conduct	3	8
DUI	120	2
Drunkenness	76	2
Family-Non Violent	3	o
Liquor Law Violations	9	o
Peeping Tom	0	o
Runaway	0	17
Trespass	5	1
All Other Offenses	2,614	287
Total Group B	2,864	318

	Offenses		Arrests	
TIBRS Group A Offenses	Reported	Cleared	Adult	Juvenile
Crimes Against Persons				
Murder	3	2	3	0
Negligent Manslaughter	0	0	0	0
Kidnapping/Abduction	2	0	0	0
Forcible Rape	28	7	2	3
Forcible Sodomy	7	0	0	0
Sexual Assault W/Object	0	0	0	0
Forcible Fondling	53	11	3	2
Incest	2	1	1	0
Statutory Rape	13	6	4	0
Aggravated Assault	253	169	95	9
Simple Assault	725	410	150	27
Intimidation	118	19	2	2
Stalking	3	0	0	0
Crimes Against Property				
Arson	3	0	0	0
Bribery	0	0	0	0
Burglary	710	86	103	2
Counterfeiting/Forgery	15	2	2	0
Destruction/Damage/Vandalism	249	31	19	2
Embezzlement	3	0	0	0
Extortion/Blackmail	2	2	0	0
Fraud - False Pretenses	48	4	3	0
Fraud - Credit Card/ATM	13	0	0	0
Fraud - Impersonation	29	10	9	0
Fraud - Welfare	0	0	0	0
Fraud - Wire	55	0	0	0
Motor Vehicle Theft	121	23	19	0
Robbery	17	12	15	1
Stolen Property Offenses	4	4	4	0
Theft - Pocket-picking	0	0	0	0
Theft - Purse Snatching	0	0	0	0
Theft - Shoplifting	3	1	3	0
Theft From Building	346	59	42	15
Theft From Coin Machine	5	0	0	0
Theft From Motor Vehicle	203	9	6	0
Theft of Motor Vehicle Parts	82	7	7	0
Theft - All Other Larceny	397	52	66	1
Crimes Against Society				
Drug/Narcotic Violations	115	106	88	25
Drug/Narcotic Equipment Violations	83	74	30	2
Gambling - Betting/Wagering	0	0	0	0
Gambling - Operating/Promoting	0	0	0	0
Gambling - Equipment Violations	0	0	0	0
Gambling - Sports Tampering	0	0	0	0
Pornography/Obscene Material	20	5	4	0
Prostitution	0	0	0	0
Prostitution Assisting/Promoting	0	0	0	0
Weapon Law Violations	17	13	4	4
Total Group A Offenses	3,747	1,125	684	95



Bradley County Sheriff's Office - 2012

2011 Population Estimate	N/A
Offense Overview	
Offense Total	2,892
Number Cleared	1,584
Percent Cleared	54.77 %
Group A Crimes per 100,000 population	N/A
Arrest Overview	
Total Arrests	2,841
Adult Arrests	2,687
Juvenile Arrests	154
Unknown Age	0
Arrests per 100,000 population	N/A
Average number offenses/incident	1.24

Domestic Violence Victims		
Offense	Reported	Cleared
Murder	1	1
Aggravated Assault	109	99
Simple Assault	428	350
Intimidation	57	36
Stalking	0	0
Forcible Rape	3	2
Forcible Sodomy	0	0
Sexual Assault W/Object	1	1
Forcible Fondling	3	3
Incest	1	1
Statutory Rape	0	0
Kidnapping/Abduction	12	9
Total	615	502

TIBRS Group B Arrests		
Offense	Adult	Juvenile
Bad Checks	5	0
Curfew/Vagrancy	0	0
Disorderly Conduct	9	15
DUI	151	o
Drunkenness	8	2
Family-Non Violent	66	0
Liquor Law Violations	1	3
Peeping Tom	0	0
Runaway	0	13
Trespass	8	o
All Other Offenses	1,458	1
Total Group B	1,706	34

	Offenses		Arrests	
TIBRS Group A Offenses	Reported	Cleared	Adult	Juvenile
Crimes Against Persons				
Murder	1	1	2	0
Negligent Manslaughter	1	1	4	0
Kidnapping/Abduction	14	11	11	0
Forcible Rape	6	5	0	2
Forcible Sodomy	0	0	0	0
Sexual Assault W/Object	2	2	1	0
Forcible Fondling	16	13	2	3
Incest	1	1	0	1
Statutory Rape	2	1	1	0
Aggravated Assault	199	169	120	15
Simple Assault	605	483	256	43
Intimidation	135	77	26	6
Stalking	0	0	0	0
Crimes Against Property				
Arson	2	0	0	0
Bribery	1	1	0	0
Burglary	273	61	55	5
Counterfeiting/Forgery	18	6	5	0
Destruction/Damage/Vandalism	269	37	14	2
Embezzlement	6	5	6	0
Extortion/Blackmail	0	0	0	0
Fraud - False Pretenses	22	7	2	0
Fraud - Credit Card/ATM	29	5	2	0
Fraud - Impersonation	17	8	5	0
Fraud - Welfare	1	1	1	0
Fraud - Wire	0	0	0	0
Motor Vehicle Theft	83	22	17	1
Robbery	14	6	6	0
Stolen Property Offenses	3	3	2	0
Theft - Pocket-picking	1	1	0	1
Theft - Purse Snatching	0	0	0	0
Theft - Shoplifting	39	17	18	0
Theft From Building	184	51	26	9
Theft From Coin Machine	1	0	0	0
Theft From Motor Vehicle	127	20	11	0
Theft of Motor Vehicle Parts	40	7	5	0
Theft - All Other Larceny	253	44	43	3
Crimes Against Society				
Drug/Narcotic Violations	300	296	308	22
Drug/Narcotic Equipment Violations	179	178	26	2
Gambling - Betting/Wagering	0	0	0	0
Gambling - Operating/Promoting	0	0	0	0
Gambling - Equipment Violations	0	0	0	0
Gambling - Sports Tampering	0	0	0	0
Pornography/Obscene Material	1	1	0	0
Prostitution	0	0	0	0
Prostitution Assisting/Promoting	0	0	0	0
Weapon Law Violations	47	43	6	5
Total Group A Offenses	2,892	1,584	981	120



Campbell County Sheriff's Office - 2012

2011 Population Estimate	N/A
Offense Overview	
Offense Total	1,098
Number Cleared	455
Percent Cleared	41.44 %
Group A Crimes per 100,000 population	N/A
Arrest Overview	
Total Arrests	1,066
Adult Arrests	1,040
Juvenile Arrests	26
Unknown Age	0
Arrests per 100,000 population	N/A
Average number offenses/incident	1.12

Domestic Violence Victims		
Offense	Reported	Cleared
Murder	0	0
Aggravated Assault	9	9
Simple Assault	44	44
Intimidation	1	1
Stalking	0	0
Forcible Rape	2	2
Forcible Sodomy	0	0
Sexual Assault W/Object	0	0
Forcible Fondling	0	0
Incest	0	0
Statutory Rape	1	1
Kidnapping/Abduction	1	1
Total	58	58

TIBRS Group B Arrests		
Offense	Adult	Juvenile
Bad Checks	3	0
Curfew/Vagrancy	0	0
Disorderly Conduct	17	0
DUI	111	0
Drunkenness	62	0
Family-Non Violent	29	0
Liquor Law Violations	14	0
Peeping Tom	0	0
Runaway	0	0
Trespass	3	0
All Other Offenses	365	0
Total Group B	604	0

	Offenses		Arrests	
TIBRS Group A Offenses	Reported	Cleared	Adult	Juvenile
Crimes Against Persons				
Murder	0	0	0	0
Negligent Manslaughter	1	1	1	0
Kidnapping/Abduction	1	1	1	0
Forcible Rape	7	5	3	0
Forcible Sodomy	0	0	0	0
Sexual Assault W/Object	0	0	0	0
Forcible Fondling	9	1	0	1
Incest	0	0	0	0
Statutory Rape	1	1	1	0
Aggravated Assault	32	22	20	0
Simple Assault	88	74	71	1
Intimidation	8	8	6	0
Stalking	0	0	0	0
Crimes Against Property				
Arson	14	2	2	0
Bribery	0	0	0	0
Burglary	326	63	74	16
Counterfeiting/Forgery	21	8	7	1
Destruction/Damage/Vandalism	54	14	8	7
Embezzlement	1	0	0	0
Extortion/Blackmail	0	0	0	0
Fraud - False Pretenses	5	3	3	0
Fraud - Credit Card/ATM	20	6	3	0
Fraud - Impersonation	13	4	4	0
Fraud - Welfare	0	0	0	0
Fraud - Wire	3	0	0	0
Motor Vehicle Theft	28	9	11	0
Robbery	8	2	3	0
Stolen Property Offenses	0	0	0	0
Theft - Pocket-picking	3	1	1	0
Theft - Purse Snatching	1	0	0	0
Theft - Shoplifting	4	4	5	0
Theft From Building	66	20	15	0
Theft From Coin Machine	1	0	0	0
Theft From Motor Vehicle	97	25	37	0
Theft of Motor Vehicle Parts	23	13	21	0
Theft - All Other Larceny	104	16	20	0
Crimes Against Society				
Drug/Narcotic Violations	96	90	103	0
Drug/Narcotic Equipment Violations	54	54	11	0
Gambling - Betting/Wagering	0	0	0	0
Gambling - Operating/Promoting	0	0	0	0
Gambling - Equipment Violations	0	0	0	0
Gambling - Sports Tampering	0	0	0	C
Pornography/Obscene Material	0	0	0	C
Prostitution	0	0	0	C
Prostitution Assisting/Promoting	0	0	0	C
Weapon Law Violations	9	8	5	0
Total Group A Offenses	1,098	455	436	26



Cannon County Sheriff's Office - 2012

2011 Population Estimate	N/A
Offense Overview	
Offense Total	214
Number Cleared	130
Percent Cleared	60.75 %
Group A Crimes per 100,000 population	N/A
Arrest Overview	
Total Arrests	460
Adult Arrests	449
Juvenile Arrests	11
Unknown Age	0
Arrests per 100,000 population	N/A
Average number offenses/incident	1.12

Domestic Violence Victims		
Offense	Reported	Cleared
Murder	0	0
Aggravated Assault	4	4
Simple Assault	36	35
Intimidation	6	6
Stalking	2	2
Forcible Rape	0	0
Forcible Sodomy	0	0
Sexual Assault W/Object	1	1
Forcible Fondling	0	0
Incest	0	0
Statutory Rape	0	0
Kidnapping/Abduction	0	0
Total	49	48

TIBRS Group B Arrests		
Offense	Adult	Juvenile
Bad Checks	29	0
Curfew/Vagrancy	0	o
Disorderly Conduct	5	o
DUI	25	o
Drunkenness	11	o
Family-Non Violent	0	0
Liquor Law Violations	0	3
Peeping Tom	0	0
Runaway	0	2
Trespass	6	o
All Other Offenses	245	0
Total Group B	321	5

	Offenses		Arrests	
TIBRS Group A Offenses	Reported	Cleared	Adult	Juvenile
Crimes Against Persons				
Murder	0	0	0	0
Negligent Manslaughter	0	0	0	0
Kidnapping/Abduction	0	0	0	0
Forcible Rape	0	0	0	0
Forcible Sodomy	0	0	0	0
Sexual Assault W/Object	1	1	1	0
Forcible Fondling	0	0	0	0
Incest	0	0	0	0
Statutory Rape	0	0	0	0
Aggravated Assault	8	8	9	0
Simple Assault	38	37	35	1
Intimidation	10	9	9	0
Stalking	2	2	2	0
Crimes Against Property				
Arson	1	1	1	0
Bribery	0	0	0	0
Burglary	47	13	13	0
Counterfeiting/Forgery	0	0	0	0
Destruction/Damage/Vandalism	22	9	4	0
Embezzlement	0	0	0	0
Extortion/Blackmail	0	0	0	0
Fraud - False Pretenses	0	0	0	0
Fraud - Credit Card/ATM	3	0	0	0
Fraud - Impersonation	1	1	1	0
Fraud - Welfare	0	0	0	0
Fraud - Wire	0	0	0	0
Motor Vehicle Theft	15	7	6	1
Robbery	0	0	0	0
Stolen Property Offenses	0	0	0	0
Theft - Pocket-picking	0	0	0	0
Theft - Purse Snatching	0	0	0	0
Theft - Shoplifting	0	0	0	0
Theft From Building	6	3	2	2
Theft From Coin Machine	0	0	0	0
Theft From Motor Vehicle	2	0	0	0
Theft of Motor Vehicle Parts	4	0	0	0
Theft - All Other Larceny	23	9	10	1
Crimes Against Society				
Drug/Narcotic Violations	15	15	18	1
Drug/Narcotic Equipment Violations	14	13	15	0
Gambling - Betting/Wagering	0	0	0	0
Gambling - Operating/Promoting	0	0	0	0
Gambling - Equipment Violations	0	0	0	0
Gambling - Sports Tampering	0	0	0	0
Pornography/Obscene Material	1	1	1	C
Prostitution	0	0	0	C
Prostitution Assisting/Promoting	0	0	0	C
Weapon Law Violations	1	1	1	C
Total Group A Offenses	214	130	128	6



Carroll County Sheriff's Office - 2012

2011 Population Estimate	N/A
Offense Overview	
Offense Total	489
Number Cleared	222
Percent Cleared	45.40 %
Group A Crimes per 100,000 population	N/A
Arrest Overview	
Total Arrests	848
Adult Arrests	824
Juvenile Arrests	24
Unknown Age	0
Arrests per 100,000 population	N/A
Average number offenses/incident	1.12

Domestic Violence Victims		
Offense	Reported	Cleared
Murder	0	0
Aggravated Assault	14	13
Simple Assault	42	42
Intimidation	2	2
Stalking	0	0
Forcible Rape	1	1
Forcible Sodomy	0	0
Sexual Assault W/Object	0	0
Forcible Fondling	0	0
Incest	0	0
Statutory Rape	0	0
Kidnapping/Abduction	1	1
Total	60	59

TIBRS Group B Arrests		
Offense	Adult	Juvenile
Bad Checks	122	0
Curfew/Vagrancy	0	0
Disorderly Conduct	11	0
DUI	26	0
Drunkenness	16	1
Family-Non Violent	57	0
Liquor Law Violations	0	0
Peeping Tom	0	0
Runaway	0	3
Trespass	7	0
All Other Offenses	380	1
Total Group B	619	5

	Offenses		Arrests	
TIBRS Group A Offenses	Reported	Cleared	Adult	Juvenile
Crimes Against Persons				
Murder	0	0	0	0
Negligent Manslaughter	0	0	0	0
Kidnapping/Abduction	1	1	1	0
Forcible Rape	1	1	0	0
Forcible Sodomy	0	0	0	0
Sexual Assault W/Object	0	0	0	0
Forcible Fondling	1	0	0	0
Incest	0	0	0	0
Statutory Rape	0	0	0	0
Aggravated Assault	26	21	24	0
Simple Assault	66	60	52	3
Intimidation	6	3	2	0
Stalking	1	1	1	0
Crimes Against Property				
Arson	2	0	0	0
Bribery	0	0	0	0
Burglary	84	8	5	7
Counterfeiting/Forgery	1	0	1	0
Destruction/Damage/Vandalism	52	14	10	0
Embezzlement	0	0	0	0
Extortion/Blackmail	0	0	0	0
Fraud - False Pretenses	9	3	1	0
Fraud - Credit Card/ATM	26	0	1	0
Fraud - Impersonation	3	1	1	0
Fraud - Welfare	0	0	0	0
Fraud - Wire	2	0	0	0
Motor Vehicle Theft	18	1	5	1
Robbery	0	0	0	0
Stolen Property Offenses	1	1	4	0
Theft - Pocket-picking	0	0	0	0
Theft - Purse Snatching	0	0	0	0
Theft - Shoplifting	2	2	1	0
Theft From Building	25	3	2	0
Theft From Coin Machine	0	0	0	0
Theft From Motor Vehicle	11	0	0	0
Theft of Motor Vehicle Parts	12	2	0	0
Theft - All Other Larceny	48	10	6	0
Crimes Against Society				
Drug/Narcotic Violations	53	53	68	6
Drug/Narcotic Equipment Violations	26	26	11	2
Gambling - Betting/Wagering	0	0	0	0
Gambling - Operating/Promoting	0	0	0	0
Gambling - Equipment Violations	0	0	0	О
Gambling - Sports Tampering	0	О	0	0
Pornography/Obscene Material	2	1	0	0
Prostitution	0	О	0	o
Prostitution Assisting/Promoting	0	О	0	0
Weapon Law Violations	10	10	9	o
Total Group A Offenses	489	222	205	19



Carter County Sheriff's Office - 2012

2011 Population Estimate	N/A
Offense Overview	
Offense Total	1,228
Number Cleared	424
Percent Cleared	34.53 %
Group A Crimes per 100,000 population	N/A
Arrest Overview	
Total Arrests	1,786
Adult Arrests	1,760
Juvenile Arrests	26
Unknown Age	0
Arrests per 100,000 population	N/A
Average number offenses/incident	1.12

Domestic Violence Victims		
Offense	Reported	Cleared
Murder	0	0
Aggravated Assault	25	21
Simple Assault	172	117
Intimidation	3	3
Stalking	0	0
Forcible Rape	2	2
Forcible Sodomy	0	0
Sexual Assault W/Object	1	0
Forcible Fondling	1	1
Incest	0	0
Statutory Rape	1	1
Kidnapping/Abduction	1	1
Total	206	146

TIBRS Group B Arrests		
Offense	Adult	Juvenile
Bad Checks	0	0
Curfew/Vagrancy	0	0
Disorderly Conduct	10	2
DUI	79	1
Drunkenness	26	0
Family-Non Violent	2	0
Liquor Law Violations	3	0
Peeping Tom	0	0
Runaway	0	4
Trespass	2	0
All Other Offenses	1,265	0
Total Group B	1,387	7

	Offenses		Arrests	
TIBRS Group A Offenses	Reported	Cleared	Adult	Juvenile
Crimes Against Persons				
Murder	4	4	3	1
Negligent Manslaughter	0	0	0	0
Kidnapping/Abduction	1	1	1	0
Forcible Rape	2	2	1	0
Forcible Sodomy	0	0	0	0
Sexual Assault W/Object	1	0	0	0
Forcible Fondling	3	3	1	2
Incest	0	0	0	0
Statutory Rape	1	1	0	0
Aggravated Assault	47	37	33	3
Simple Assault	208	132	116	6
Intimidation	11	3	1	1
Stalking	0	0	0	0
Crimes Against Property				
Arson	4	0	0	0
Bribery	0	0	0	0
Burglary	294	34	35	1
Counterfeiting/Forgery	10	2	1	0
Destruction/Damage/Vandalism	87	18	10	0
Embezzlement	1	0	0	0
Extortion/Blackmail	0	0	0	0
Fraud - False Pretenses	2	0	0	0
Fraud - Credit Card/ATM	7	2	3	0
Fraud - Impersonation	3	3	3	0
Fraud - Welfare	0	0	0	0
Fraud - Wire	0	0	0	0
Motor Vehicle Theft	59	9	9	0
Robbery	1	1	1	0
Stolen Property Offenses	0	0	0	0
Theft - Pocket-picking	0	0	0	0
Theft - Purse Snatching	0	0	0	0
Theft - Shoplifting	6	2	1	0
Theft From Building	90	11	7	1
Theft From Coin Machine	7	0	0	0
Theft From Motor Vehicle	78	9	9	1
Theft of Motor Vehicle Parts	29	0	0	0
Theft - All Other Larceny	116	8	11	0
Crimes Against Society				
Drug/Narcotic Violations	95	88	103	3
Drug/Narcotic Equipment Violations	50	44	18	0
Gambling - Betting/Wagering	0	0	0	0
Gambling - Operating/Promoting	0	0	0	0
Gambling - Equipment Violations		0	0	0
Gambling - Sports Tampering	0	0	0	0
Pornography/Obscene Material		0	0	0
Prostitution		0	0	0
Prostitution Assisting/Promoting		0	0	0
Weapon Law Violations	11	10	6	0
Total Group A Offenses	1,228	424	373	19
Total Group A Offenses	1,220	424	3/3	'9



Cheatham County Sheriff's Office - 2012

2011 Population Estimate	N/A
Offense Overview	
Offense Total	1,376
Number Cleared	508
Percent Cleared	36.92 %
Group A Crimes per 100,000 population	N/A
Arrest Overview	
Total Arrests	1,106
Adult Arrests	1,058
Juvenile Arrests	48
Unknown Age	0
Arrests per 100,000 population	N/A
Average number offenses/incident	1.25

Domestic Violence Victims		
Offense	Reported	Cleared
Murder	1	1
Aggravated Assault	39	26
Simple Assault	194	144
Intimidation	40	13
Stalking	3	2
Forcible Rape	4	0
Forcible Sodomy	1	0
Sexual Assault W/Object	1	0
Forcible Fondling	4	1
Incest	0	0
Statutory Rape	0	0
Kidnapping/Abduction	1	1
Total	288	188

TIBRS Group B Arrests		
Offense	Adult	Juvenile
Bad Checks	33	0
Curfew/Vagrancy	0	o
Disorderly Conduct	5	o
DUI	61	1
Drunkenness	11	o
Family-Non Violent	1	o
Liquor Law Violations	12	o
Peeping Tom	0	o
Runaway	0	0
Trespass	3	3
All Other Offenses	574	8
Total Group B	700	12

TIBRS Group A Offenses Crimes Against Persons Murder	Reported	Cleared	Adult	lun on a 29 c
				Juvenile
Murder				
	1	1	1	0
Negligent Manslaughter	0	0	0	0
Kidnapping/Abduction	1	1	0	0
Forcible Rape	5	0	0	0
Forcible Sodomy	1	0	0	0
Sexual Assault W/Object	1	0	1	0
Forcible Fondling	12	5	1	1
Incest	0	0	0	0
Statutory Rape	0	0	1	0
Aggravated Assault	81	48	46	0
Simple Assault	273	167	131	9
Intimidation	111	22	21	0
Stalking	3	2	2	0
Crimes Against Property				
Arson	1	0	0	0
Bribery	0	0	0	0
Burglary	127	14	17	1
Counterfeiting/Forgery	11	3	0	0
Destruction/Damage/Vandalism	173	31	8	5
Embezzlement	1	1	1	0
Extortion/Blackmail	0	0	0	0
Fraud - False Pretenses	1	0	0	0
Fraud - Credit Card/ATM	7	2	1	0
Fraud - Impersonation	13	3	1	0
Fraud - Welfare	0	0	0	0
Fraud - Wire	0	0	0	0
Motor Vehicle Theft	51	9	8	0
Robbery	5	4	6	0
Stolen Property Offenses	5	4	5	0
Theft - Pocket-picking	0	0	0	0
Theft - Purse Snatching	1	0	0	0
Theft - Shoplifting	12	5	6	0
Theft From Building	76	7	4	0
Theft From Coin Machine	0	0	0	0
Theft From Motor Vehicle	62	4	3	1
Theft of Motor Vehicle Parts	36	5	1	0
Theft - All Other Larceny	167	35	33	0
Crimes Against Society				
Drug/Narcotic Violations	81	78	53	16
Drug/Narcotic Equipment Violations	46	46	0	3
Gambling - Betting/Wagering	0	0	0	0
Gambling - Operating/Promoting	0	0	0	0
Gambling - Equipment Violations	0	0	0	0
Gambling - Sports Tampering	0	0	0	0
Pornography/Obscene Material	0	0	0	0
Prostitution	0	0	0	0
Prostitution Assisting/Promoting	0	0	0	0
Weapon Law Violations	11	11	7	0
Total Group A Offenses	1,376	508	358	36



Data appears low for 2012. Check www.tncrimeonline.com for updates.

Chester County Sheriff's Office - 2012

2011 Population Estimate	N/A
Offense Overview	
Offense Total	307
Number Cleared	95
Percent Cleared	30.94 %
Group A Crimes per 100,000 population	N/A
Arrest Overview	
Total Arrests	339
Adult Arrests	328
Juvenile Arrests	11
Unknown Age	0
Arrests per 100,000 population	N/A
Average number offenses/incident	1.09

Domestic Violence Victims		
Offense	Reported	Cleared
Murder	0	0
Aggravated Assault	8	5
Simple Assault	32	22
Intimidation	7	1
Stalking	0	0
Forcible Rape	0	0
Forcible Sodomy	0	0
Sexual Assault W/Object	0	0
Forcible Fondling	1	0
Incest	0	0
Statutory Rape	1	0
Kidnapping/Abduction	0	0
Total	49	28

TIBRS Group B Arrests		
Offense	Adult	Juvenile
Bad Checks	54	0
Curfew/Vagrancy	0	o
Disorderly Conduct	1	o
DUI	7	o
Drunkenness	21	o
Family-Non Violent	0	0
Liquor Law Violations	2	0
Peeping Tom	0	0
Runaway	0	1
Trespass	1	0
All Other Offenses	187	0
Total Group B	273	1

	Offer	nses	Arrests	
TIBRS Group A Offenses	Reported	Cleared	Adult	Juvenile
Crimes Against Persons				
Murder	0	0	0	0
Negligent Manslaughter	0	0	0	0
Kidnapping/Abduction	0	0	0	0
Forcible Rape	1	0	0	0
Forcible Sodomy	0	0	0	0
Sexual Assault W/Object	0	0	0	0
Forcible Fondling	2	0	0	0
Incest	0	0	0	0
Statutory Rape	1	0	0	0
Aggravated Assault	15	11	7	1
Simple Assault	58	35	17	3
Intimidation	31	3	1	0
Stalking	0	0	0	0
Crimes Against Property				
Arson	0	0	0	0
Bribery	0	0	0	0
Burglary	36	3	2	0
Counterfeiting/Forgery	1	0	0	0
Destruction/Damage/Vandalism	33	10	6	2
Embezzlement	0	0	0	0
Extortion/Blackmail	0	0	0	0
Fraud - False Pretenses	2	1	1	0
Fraud - Credit Card/ATM	2	0	0	0
Fraud - Impersonation	1	1	1	0
Fraud - Welfare	0	0	0	0
Fraud - Wire	0	0	0	0
Motor Vehicle Theft	9	1	0	2
Robbery	0	0	0	0
Stolen Property Offenses	0	0	0	0
Theft - Pocket-picking	6	0	0	0
Theft - Purse Snatching	0	0	0	0
Theft - Shoplifting	0	0	0	0
Theft From Building	14	1	1	0
Theft From Coin Machine	0	0	0	0
Theft From Motor Vehicle	6	2	0	1
Theft of Motor Vehicle Parts	6	1	1	0
Theft - All Other Larceny	54	2	1	0
Crimes Against Society				
Drug/Narcotic Violations	20	16	14	1
Drug/Narcotic Equipment Violations	7	6	2	0
Gambling - Betting/Wagering	0	0	0	0
Gambling - Operating/Promoting	0	0	0	0
Gambling - Equipment Violations	0	0	0	0
Gambling - Sports Tampering	0	0	0	0
Pornography/Obscene Material	1	1	1	0
Prostitution	0	0	0	0
Prostitution Assisting/Promoting	0	0	0	0
Weapon Law Violations	1	1	0	0
Total Group A Offenses	307	95	55	10



Claiborne County Sheriff's Office - 2012

2011 Population Estimate	N/A
Offense Overview	
Offense Total	1,324
Number Cleared	493
Percent Cleared	37.24 %
Group A Crimes per 100,000 population	N/A
Arrest Overview	
Total Arrests	1,566
Adult Arrests	1,529
Juvenile Arrests	37
Unknown Age	0
Arrests per 100,000 population	N/A
Average number offenses/incident	1.18

Domestic Violence Victims		
Offense	Reported	Cleared
Murder	0	0
Aggravated Assault	60	46
Simple Assault	93	64
Intimidation	2	0
Stalking	1	1
Forcible Rape	0	0
Forcible Sodomy	0	0
Sexual Assault W/Object	0	0
Forcible Fondling	0	0
Incest	0	0
Statutory Rape	0	0
Kidnapping/Abduction	3	1
Total	159	112

TIBRS Group B Arrests		
Offense	Adult	Juvenile
Bad Checks	15	0
Curfew/Vagrancy	0	0
Disorderly Conduct	7	4
DUI	45	0
Drunkenness	35	1
Family-Non Violent	0	1
Liquor Law Violations	1	3
Peeping Tom	0	0
Runaway	0	1
Trespass	6	0
All Other Offenses	1,042	7
Total Group B	1,151	17

Negligent Manslaughter 0		Offenses		Arrests	
Murder 0 0 0 0 Negligent Manslaughter 0 0 0 0 Kidnapping/Abduction 3 1 1 0 Forcible Rape 3 1 1 0 Forcible Sodomy 0 0 0 0 Sexual Assault W/Object 0 0 0 0 Forcible Fondling 0 0 0 0 Incest 0 0 0 0 Statutory Rape 1 0 0 0 0 Aggravated Assault 126 83 54 2 2 2 1 0 0 0 2 6 6 8 1 1 1 0 0 2 8 1 1 1 0 0 2 2 2 2 2 0 0 0 0 0 0 0 0 0 0 0 0	TIBRS Group A Offenses	Reported	Cleared	Adult	Juvenile
Negligent Manslaughter Kidnapping/Abduction Kidnapping/Abduction Sorcible Rape Sorcible Sodomy Soxual Assault W/Object Forcible Fondling Incest Statutory Rape 1 0 0 0 Statutory Rape 1 0 0 0 Statutory Rape 1 0 0 0 Aggravated Assault 126 83 54 22 Simple Assault 126 83 54 1 Intimidation 5 1 1 Stalking 1 1 1 1 Crimes Against Property Arson Bribery O 0 0 0 0 0 Burglary Sounderfeiting/Forgery 17 10 8 0 0 Burglary 338 22 22 Counterfeiting/Forgery 17 10 8 0 0 Sembizzlement 2 1 1 Extortion/Blackmail O 0 0 0 0 0 Fraud - False Pretenses 3 0 0 0 0 Fraud - Welfare O 0 0 0 0 Fraud - Welfare O 0 0 0 0 Traud - Wire Motor Vehicle Theft 49 12 12 Robbery Stolen Property Offenses O 0 0 0 0 Theft - Pocket-picking Theft From Building Theft From Building Theft From Building Theft From Coin Machine 1 0 0 0 0 0 0 0 0 0 0 0 0 0 0 0 0 0 0	Crimes Against Persons				
Kidnapping/Abduction	Murder	0	0	0	0
Forcible Rape Forcible Sodomy	Negligent Manslaughter	0	0	0	0
Forcible Sodomy Sexual Assault W/Object O Sexual Assault Sexualt O Sexual Assaut Sexualt O Sexual Assault Sexualt O Sexual Assaut Sexualt O Sexual Assaute Sexualt O	Kidnapping/Abduction	3	1	1	0
Sexual Assault W/Object 0	Forcible Rape	3	1	1	0
Forcible Fondling	Forcible Sodomy	0	0	0	0
Incest	Sexual Assault W/Object	0	0	0	0
Statutory Rape 1 0 0 0 Aggravated Assault 126 83 54 2 Simple Assault 125 83 60 8 Intimidation 5 1 1 0 Stalking 1 1 1 0 Crimes Against Property Arson 8 1 1 1 0 Arson 8 1 1 1 0	Forcible Fondling	0	0	0	0
Aggravated Assault 126 83 54 2 Simple Assault 125 83 60 8 Intimidation 5 1 1 0 8 Stalking 1 1 1 1 0 0 Crimes Against Property Arson 8 1 1 1 0 0 Bribery 0 0 0 0 0 0 0 Burglary 338 22 22 2 0	Incest	0	0	0	0
Simple Assault 125 83 60 8 Intimidation 5 1 1 0 Stalking 1 1 1 0 Crimes Against Property 3 2 2 Arson 8 1 1 0 Bribery 0 0 0 0 Burglary 338 22 22 0 Counterfeiting/Forgery 17 10 8 0 0 Destruction/Damage/Vandalism 106 30 12 3 3 12 3 3 12 3 3 12 3 3 12 3 3 12 3 3 12 3 3 12 3 3 12 3 3 12 3 3 12 3 3 12 3 3 12 3 3 12 3 3 12 3 3 12 3 12	Statutory Rape	1	0	0	0
Intimidation	Aggravated Assault	126	83	54	2
Stalking 1 1 1 1 Crimes Against Property Arson 8 1 1 0 Bribery 0 0 0 0 0 Burglary 338 22 22 0 Counterfeiting/Forgery 17 10 8 0 Destruction/Damage/Vandalism 106 30 12 3 Embezzlement 2 1 1 0 Embezzlement 2 1 1 0 Extortion/Blackmail 0 0 0 0 Fraud - False Pretenses 3 0 0 0 Fraud - False Pretenses 3 0 0 0 Fraud - Gedit Card/ATM 5 1 0 0 Fraud - Unpersonation 10 8 6 6 0 Fraud - Welfare 0 0 0 0 0 0 Fraud - Welfare 0 0 0 <t< td=""><td>Simple Assault</td><td>125</td><td>83</td><td>60</td><td>8</td></t<>	Simple Assault	125	83	60	8
Crimes Against Property Arson 8 1 1 0<	Intimidation	5	1	1	0
Arson 8 1 1 0 <td>Stalking</td> <td>1</td> <td>1</td> <td>1</td> <td>0</td>	Stalking	1	1	1	0
Bribery 0 0 0 Burglary 338 22 22 Counterfeiting/Forgery 17 10 8 Destruction/Damage/Vandalism 106 30 12 Embezzlement 2 1 1 Extortion/Blackmail 0 0 0 Fraud - False Pretenses 3 0 0 Fraud - False Pretenses 3 0 0 Fraud - Credit Card/ATM 5 1 0 Fraud - Impersonation 10 8 6 Fraud - Welfare 0 0 0 Fraud - Welfar	Crimes Against Property				
Bribery 0 0 0 Burglary 338 22 22 Counterfeiting/Forgery 17 10 8 Destruction/Damage/Vandalism 106 30 12 Embezzlement 2 1 1 Extortion/Blackmail 0 0 0 Fraud - False Pretenses 3 0 0 Fraud - False Pretenses 3 0 0 Fraud - Credit Card/ATM 5 1 0 Fraud - Impersonation 10 8 6 Fraud - Welfare 0 0 0 Fraud - Welfar		8	1	1	0
Burglary	Bribery	0	0	0	0
Counterfeiting/Forgery 17 10 8 0 Destruction/Damage/Vandalism 106 30 12 3 Embezzlement 2 1 1 0 0 0 Extortion/Blackmail 0 0 0 0 0 0 0 Fraud - False Pretenses 3 0 <td< td=""><td></td><td>338</td><td>22</td><td>22</td><td>0</td></td<>		338	22	22	0
Destruction/Damage/Vandalism 106 30 12 3 Embezzlement 2 1 1 0 Extortion/Blackmail 0 0 0 0 Fraud - False Pretenses 3 0 0 0 Fraud - Gredit Card/ATM 5 1 0 0 Fraud - Impersonation 10 8 6 0 Fraud - Welfare 0 0 0 0 Motor Vehicle - Welfare 0 0 0 0 Stolen Property Offenses 0 0 0 0 Theft - Pocket-picking 2 1 1 0 0 Theft - Shoplifitin		17	10	8	0
Embezzlement 2 1 1 0 <t< td=""><td></td><td></td><td>30</td><td></td><td>3</td></t<>			30		3
Extortion/Blackmail	_	2	1	1	0
Fraud - Credit Card/ATM 5 1 0 0 Fraud - Impersonation 10 8 6 0 Fraud - Welfare 0 0 0 0 Fraud - Wire 0 0 0 0 Motor Vehicle Theft 49 12 12 0 Motor Vehicle Theft 49 12 12 0 Robbery 11 2 3 0 0 Stolen Property Offenses 0<	Extortion/Blackmail		0	0	0
Fraud - Impersonation 10 8 6 0 Fraud - Wire 0 0 0 0 Motor Vehicle Theft 49 12 12 0 Robbery 11 2 3 0 0 Stolen Property Offenses 0<	Fraud - False Pretenses	3	0	0	0
Fraud - Welfare 0 0 0 0 Fraud - Wire 0 0 0 0 Motor Vehicle Theft 49 12 12 0 Robbery 11 2 3 0 Stolen Property Offenses 0 0 0 0 Theft - Pocket-picking 2 1 1 0 Theft - Pocket-picking 2 1 1 0 Theft - Pocket-picking 0 0 0 0 Theft - Purse Snatching 0 0 0 0 Theft - Shoplifting 7 4 4 0 Theft From Building 72 16 15 0 Theft From Motor Vehicle 59 3 2 0 Theft From Motor Vehicle Parts 22 4 3 0 Theft - All Other Larceny 144 21 22 0 Crimes Against Society 2 0 0 0 Drug/Narco	Fraud - Credit Card/ATM	5	1	0	0
Fraud - Wire 0 0 0 Motor Vehicle Theft 49 12 12 0 Robbery 11 2 3 0 Stolen Property Offenses 0 0 0 0 Theft - Pocket-picking 2 1 1 0 Theft - Purse Snatching 0 0 0 0 Theft - Shoplifting 7 4 4 1 Theft Shoplifting 7 4 4 1 Theft From Building 72 16 15 0 Theft From Motor Vehicle 59 3 2 0 Theft of Motor Vehicle Parts 22 4 3 0 Theft - All Other Larceny 144 21 22 0 Original Society	Fraud - Impersonation	10	8	6	0
Motor Vehicle Theft 49 12 12 0 Robbery 11 2 3 0 Stolen Property Offenses 0 0 0 0 Theft - Pocket-picking 2 1 1 0 Theft - Purse Snatching 0 0 0 0 Theft - Purse Snatching 7 4 4 0 Theft - Purse Snatching 7 4 4 0 Theft - Shoplifting 7 4 4 0 Theft From Building 72 16 15 0 Theft From Coin Machine 1 0 0 0 Theft From Motor Vehicle 59 3 2 0 Theft of Motor Vehicle Parts 22 4 3 0 Theft - All Other Larceny 144 21 22 0 Crimes Against Society Drug/Narcotic Violations 145 136 129 5 Gambling - Betting/Wagering 0 </td <td>Fraud - Welfare</td> <td>0</td> <td>0</td> <td>0</td> <td>0</td>	Fraud - Welfare	0	0	0	0
Robbery 11 2 3 0 Stolen Property Offenses 0 0 0 0 Theft - Pocket-picking 2 1 1 0 Theft - Purse Snatching 0 0 0 0 Theft - Purse Snatching 7 4 4 0 Theft - Shoplifting 7 4 4 0 Theft From Building 72 16 15 0 Theft From Coin Machine 1 0 0 0 Theft From Motor Vehicle 59 3 2 0 Theft of Motor Vehicle Parts 22 4 3 0 Theft - All Other Larceny 144 21 22 0 Crimes Against Society Drug/Narcotic Violations 145 136 129 5 Drug/Narcotic Equipment Violations 44 41 16 1 Gambling - Betting/Wagering 0 0 0 0 Gambling - Equipment Violatio	Fraud - Wire	0	0	0	0
Stolen Property Offenses 0 <td>Motor Vehicle Theft</td> <td>49</td> <td>12</td> <td>12</td> <td>0</td>	Motor Vehicle Theft	49	12	12	0
Theft - Pocket-picking 2 1 1 0 Theft - Purse Snatching 0 0 0 0 Theft - Shoplifting 7 4 4 0 Theft From Building 72 16 15 0 Theft From Coin Machine 1 0 0 0 Theft From Motor Vehicle 59 3 2 0 Theft of Motor Vehicle Parts 22 4 3 0 Theft - All Other Larceny 144 21 22 0 Crimes Against Society Drug/Narcotic Violations 145 136 129 5 Drug/Narcotic Equipment Violations 44 41 16 1 Gambling - Betting/Wagering 0 0 0 0 Gambling - Equipment Violations 0 0 0 Gambling - Sports Tampering 0 0 0 Pornography/Obscene Material 4 1 0 0 Prostitution Assisting/Promoting <td>Robbery</td> <td>11</td> <td>2</td> <td>3</td> <td>0</td>	Robbery	11	2	3	0
Theft - Pocket-picking 2 1 1 0 Theft - Purse Snatching 0 0 0 0 Theft - Shoplifting 7 4 4 0 Theft From Building 72 16 15 0 Theft From Coin Machine 1 0 0 0 Theft From Motor Vehicle 59 3 2 0 Theft of Motor Vehicle Parts 22 4 3 0 Theft - All Other Larceny 144 21 22 0 Crimes Against Society Drug/Narcotic Violations 145 136 129 5 Drug/Narcotic Equipment Violations 44 41 16 1 Gambling - Betting/Wagering 0 0 0 0 Gambling - Equipment Violations 0 0 0 Gambling - Sports Tampering 0 0 0 Pornography/Obscene Material 4 1 0 0 Prostitution Assisting/Promoting <td>Stolen Property Offenses</td> <td>0</td> <td>0</td> <td>0</td> <td>0</td>	Stolen Property Offenses	0	0	0	0
Theft - Shoplifting 7 4 4 6 Theft From Building 72 16 15 6 Theft From Coin Machine 1 0 0 6 Theft From Motor Vehicle 59 3 2 6 Theft of Motor Vehicle Parts 22 4 3 6 Theft - All Other Larceny 144 21 22 6 Crimes Against Society Drug/Narcotic Violations 145 136 129 5 Drug/Narcotic Equipment Violations 44 41 16 1 Gambling - Betting/Wagering 0 0 0 0 Gambling - Operating/Promoting 0 0 0 0 Gambling - Sports Tampering 0 0 0 0 Pornography/Obscene Material 4 1 0 0 0 Prostitution 0 0 0 0 0 0 Weapon Law Violations 11 9 3	Theft - Pocket-picking	2	1	1	0
Theft From Building 72 16 15 0 Theft From Coin Machine 1 0 0 0 Theft From Motor Vehicle 59 3 2 0 Theft of Motor Vehicle Parts 22 4 3 0 Theft - All Other Larceny 144 21 22 0 Crimes Against Society Drug/Narcotic Violations 145 136 129 5 Drug/Narcotic Violations 44 41 16 1 Gambling - Betting/Wagering 0 0 0 0 Gambling - Operating/Promoting 0 0 0 0 Gambling - Equipment Violations 0 0 0 0 Gambling - Sports Tampering 0 0 0 0 Pornography/Obscene Material 4 1 0 0 Prostitution 0 0 0 0 Weapon Law Violations 11 9 3 0	Theft - Purse Snatching	0	0	0	0
Theft From Coin Machine 1 0 0 0 Theft From Motor Vehicle 59 3 2 0 Theft of Motor Vehicle Parts 22 4 3 0 Theft - All Other Larceny 144 21 22 0 Crimes Against Society Drug/Narcotic Violations 145 136 129 5 Drug/Narcotic Equipment Violations 44 41 16 1 Gambling - Betting/Wagering 0 0 0 0 Gambling - Operating/Promoting 0 0 0 0 Gambling - Equipment Violations 0 0 0 0 Gambling - Sports Tampering 0 0 0 0 Pornography/Obscene Material 4 1 0 0 Prostitution 0 0 0 0 Weapon Law Violations 11 9 3 0	Theft - Shoplifting	7	4	4	0
Theft From Motor Vehicle 59 3 2 0 Theft of Motor Vehicle Parts 22 4 3 0 Theft - All Other Larceny 144 21 22 0 Crimes Against Society Drug/Narcotic Violations 145 136 129 5 Drug/Narcotic Equipment Violations 44 41 16 1 Gambling - Betting/Wagering 0 0 0 0 Gambling - Operating/Promoting 0 0 0 0 Gambling - Equipment Violations 0 0 0 0 Gambling - Sports Tampering 0 0 0 0 Pornography/Obscene Material 4 1 0 0 Prostitution 0 0 0 0 Weapon Law Violations 11 9 3 0	Theft From Building	72	16	15	0
Theft of Motor Vehicle Parts 22 4 3 0 Theft - All Other Larceny 144 21 22 0 Crimes Against Society Drug/Narcotic Violations 145 136 129 5 Drug/Narcotic Equipment Violations 44 41 16 1 Gambling - Betting/Wagering 0 0 0 0 Gambling - Operating/Promoting 0 0 0 0 Gambling - Equipment Violations 0 0 0 0 Gambling - Sports Tampering 0 0 0 0 Pornography/Obscene Material 4 1 0 0 Prostitution 0 0 0 0 Weapon Law Violations 11 9 3 0	Theft From Coin Machine	1	0	0	0
Theft - All Other Larceny 144 21 22 0 Crimes Against Society Drug/Narcotic Violations 145 136 129 5 Drug/Narcotic Equipment Violations 44 41 16 1 Gambling - Betting/Wagering 0 0 0 0 Gambling - Operating/Promoting 0 0 0 0 Gambling - Equipment Violations 0 0 0 0 Gambling - Sports Tampering 0 0 0 0 Pornography/Obscene Material 4 1 0 0 Prostitution 0 0 0 0 Prostitution Assisting/Promoting 0 0 0 0 Weapon Law Violations 11 9 3 0	Theft From Motor Vehicle	59	3	2	0
Crimes Against Society 145 136 129 5 Drug/Narcotic Violations 145 136 129 5 Drug/Narcotic Equipment Violations 44 41 16 1 Gambling - Betting/Wagering 0 0 0 0 Gambling - Operating/Promoting 0 0 0 0 Gambling - Equipment Violations 0 0 0 0 Gambling - Sports Tampering 0 0 0 0 Pornography/Obscene Material 4 1 0 1 Prostitution 0 0 0 0 Prostitution Assisting/Promoting 0 0 0 0 Weapon Law Violations 11 9 3 0	Theft of Motor Vehicle Parts	22	4	3	0
Drug/Narcotic Violations 145 136 129 5 Drug/Narcotic Equipment Violations 44 41 16 1 Gambling - Betting/Wagering 0 0 0 0 Gambling - Operating/Promoting 0 0 0 0 Gambling - Equipment Violations 0 0 0 0 Gambling - Sports Tampering 0 0 0 0 Pornography/Obscene Material 4 1 0 1 Prostitution 0 0 0 0 Prostitution Assisting/Promoting 0 0 0 0 Weapon Law Violations 11 9 3 0	Theft - All Other Larceny	144	21	22	0
Drug/Narcotic Equipment Violations 44 41 16 1 Gambling - Betting/Wagering 0 0 0 0 Gambling - Operating/Promoting 0 0 0 0 Gambling - Equipment Violations 0 0 0 0 Gambling - Sports Tampering 0 0 0 0 Pornography/Obscene Material 4 1 0 1 Prostitution 0 0 0 0 Prostitution Assisting/Promoting 0 0 0 0 Weapon Law Violations 11 9 3 0	Crimes Against Society				
Gambling - Betting/Wagering 0 0 0 0 Gambling - Operating/Promoting 0 0 0 0 Gambling - Equipment Violations 0 0 0 0 Gambling - Sports Tampering 0 0 0 0 Pornography/Obscene Material 4 1 0 1 Prostitution 0 0 0 0 Prostitution Assisting/Promoting 0 0 0 0 Weapon Law Violations 11 9 3 0	Drug/Narcotic Violations	145	136	129	5
Gambling - Operating/Promoting 0 0 0 0 Gambling - Equipment Violations 0 0 0 0 Gambling - Sports Tampering 0 0 0 0 Pornography/Obscene Material 4 1 0 1 Prostitution 0 0 0 0 Prostitution Assisting/Promoting 0 0 0 0 Weapon Law Violations 11 9 3 0	Drug/Narcotic Equipment Violations	44	41	16	1
Gambling - Equipment Violations 0 0 0 0 Gambling - Sports Tampering 0 0 0 0 Pornography/Obscene Material 4 1 0 1 Prostitution 0 0 0 0 Prostitution Assisting/Promoting 0 0 0 0 Weapon Law Violations 11 9 3 0	Gambling - Betting/Wagering	0	0	0	0
Gambling - Equipment Violations 0 0 0 0 Gambling - Sports Tampering 0 0 0 0 Pornography/Obscene Material 4 1 0 1 Prostitution 0 0 0 0 Prostitution Assisting/Promoting 0 0 0 0 Weapon Law Violations 11 9 3 0		0	0	0	0
Gambling - Sports Tampering 0 0 0 0 Pornography/Obscene Material 4 1 0 1 Prostitution 0 0 0 0 Prostitution Assisting/Promoting 0 0 0 0 Weapon Law Violations 11 9 3 0		0	0	0	0
Pornography/Obscene Material 4 1 0 1 Prostitution 0 0 0 0 Prostitution Assisting/Promoting 0 0 0 0 Weapon Law Violations 11 9 3 0		0	0	0	0
Prostitution 0 0 0 0 Prostitution Assisting/Promoting 0 0 0 0 Weapon Law Violations 11 9 3 0		4	1	0	1
Prostitution Assisting/Promoting 0 0 0 0 0 0 0 0 0 0 0 0 0 0 0 0 0 0 0			0	0	0
Weapon Law Violations 11 9 3 0	Prostitution Assisting/Promoting		0	0	0
					0
	Total Group A Offenses	1,324	493	378	20



Clay County Sheriff's Office - 2012

2011 Population Estimate	N/A
Offense Overview	
Offense Total	200
Number Cleared	108
Percent Cleared	54.00 %
Group A Crimes per 100,000 population	N/A
Arrest Overview	
Total Arrests	322
Adult Arrests	305
Juvenile Arrests	17
Unknown Age	0
Arrests per 100,000 population	N/A
Average number offenses/incident	1.22

Domestic Violence Victims		
Offense	Reported	Cleared
Murder	0	0
Aggravated Assault	3	3
Simple Assault	21	21
Intimidation	0	0
Stalking	0	0
Forcible Rape	0	0
Forcible Sodomy	0	0
Sexual Assault W/Object	0	0
Forcible Fondling	0	0
Incest	0	0
Statutory Rape	1	1
Kidnapping/Abduction	0	0
Total	25	25

TIBRS Group B Arrests		
Offense	Adult	Juvenile
Bad Checks	0	0
Curfew/Vagrancy	0	0
Disorderly Conduct	0	1
DUI	39	0
Drunkenness	15	1
Family-Non Violent	5	0
Liquor Law Violations	5	0
Peeping Tom	0	0
Runaway	0	0
Trespass	0	0
All Other Offenses	161	0
Total Group B	225	2

	Offenses		Arrests	
TIBRS Group A Offenses	Reported	Cleared	Adult	Juvenile
Crimes Against Persons				
Murder	0	0	0	0
Negligent Manslaughter	0	0	0	0
Kidnapping/Abduction	1	1	1	0
Forcible Rape	0	0	0	0
Forcible Sodomy	0	0	0	0
Sexual Assault W/Object	0	0	0	0
Forcible Fondling	0	0	0	0
Incest	0	0	0	0
Statutory Rape	1	1	1	0
Aggravated Assault	10	10	4	1
Simple Assault	34	34	24	7
Intimidation	1	0	0	0
Stalking	0	0	0	0
Crimes Against Property				
Arson	0	0	0	0
Bribery	0	0	0	0
Burglary	34	5	7	4
Counterfeiting/Forgery	1	1	1	0
Destruction/Damage/Vandalism	27	4	1	1
Embezzlement	0	0	0	0
Extortion/Blackmail	0	0	0	0
Fraud - False Pretenses	0	0	0	0
Fraud - Credit Card/ATM	0	0	0	0
Fraud - Impersonation	1	0	0	0
Fraud - Welfare	0	0	0	0
Fraud - Wire	0	0	0	0
Motor Vehicle Theft	10	1	1	0
Robbery	0	0	0	0
Stolen Property Offenses	0	0	0	0
Theft - Pocket-picking	0	0	0	0
Theft - Purse Snatching	0	0	0	0
Theft - Shoplifting	2	2	2	0
Theft From Building	0	0	0	0
Theft From Coin Machine	0	0	0	0
Theft From Motor Vehicle	4	0	0	0
Theft of Motor Vehicle Parts	1	0	0	0
Theft - All Other Larceny	21	2	1	1
Crimes Against Society				
Drug/Narcotic Violations	32	29	32	0
Drug/Narcotic Equipment Violations	18	16	4	1
Gambling - Betting/Wagering	0	0	0	0
Gambling - Operating/Promoting	0	0	0	0
Gambling - Equipment Violations	0	0	0	0
Gambling - Sports Tampering	0	0	0	0
Pornography/Obscene Material	0	0	0	0
Prostitution	0	0	0	0
Prostitution Assisting/Promoting	0	0	0	0
Weapon Law Violations	2	2	1	0
Total Group A Offenses	200	108	80	15



Cocke County Sheriff's Office - 2012

2011 Population Estimate	N/A
Offense Overview	
Offense Total	2,042
Number Cleared	982
Percent Cleared	48.09 %
Group A Crimes per 100,000 population	N/A
Arrest Overview	
Total Arrests	1,939
Adult Arrests	1,884
Juvenile Arrests	55
Unknown Age	0
Arrests per 100,000 population	N/A
Average number offenses/incident	1.20

Domestic Violence Victims		
Offense	Reported	Cleared
Murder	0	0
Aggravated Assault	74	62
Simple Assault	130	103
Intimidation	31	20
Stalking	0	0
Forcible Rape	1	0
Forcible Sodomy	0	0
Sexual Assault W/Object	1	1
Forcible Fondling	2	2
Incest	1	1
Statutory Rape	0	0
Kidnapping/Abduction	1	1
Total	241	190

TIBRS Group B Arrests		
Offense	Adult	Juvenile
Bad Checks	7	0
Curfew/Vagrancy	0	0
Disorderly Conduct	15	6
DUI	142	3
Drunkenness	62	1
Family-Non Violent	15	0
Liquor Law Violations	25	13
Peeping Tom	0	0
Runaway	0	4
Trespass	10	0
All Other Offenses	806	3
Total Group B	1,082	30

	Offenses		Arrests	
TIBRS Group A Offenses	Reported	Cleared	Adult	Juvenile
Crimes Against Persons				
Murder	3	3	2	0
Negligent Manslaughter	0	0	0	0
Kidnapping/Abduction	1	1	0	0
Forcible Rape	2	1	1	0
Forcible Sodomy	1	1	0	1
Sexual Assault W/Object	3	3	4	0
Forcible Fondling	11	7	7	0
Incest	1	1	1	0
Statutory Rape	2	1	2	0
Aggravated Assault	143	108	78	2
Simple Assault	208	157	143	6
Intimidation	47	25	22	1
Stalking	5	3	3	0
Crimes Against Property				
Arson	15	3	3	1
Bribery	0	0	0	0
Burglary	397	58	71	2
Counterfeiting/Forgery	20	16	20	0
Destruction/Damage/Vandalism	200	55	18	3
Embezzlement	1	0	0	0
Extortion/Blackmail	2	1	1	0
Fraud - False Pretenses	39	20	11	0
Fraud - Credit Card/ATM	27	10	8	0
Fraud - Impersonation	5	4	4	0
Fraud - Welfare	0	0	0	0
Fraud - Wire	1	0	0	0
Motor Vehicle Theft	69	22	18	1
Robbery	12	7	8	0
Stolen Property Offenses	0	0	0	0
Theft - Pocket-picking	0	0	0	0
Theft - Purse Snatching	0	0	0	0
Theft - Shoplifting	3	2	2	0
Theft From Building	147	47	44	2
Theft From Coin Machine	4	2	2	0
Theft From Motor Vehicle	79	10	12	0
Theft of Motor Vehicle Parts	33	4	5	0
Theft - All Other Larceny	183	34	33	1
Crimes Against Society				
Drug/Narcotic Violations	207	206	211	5
Drug/Narcotic Equipment Violations	150	150	57	0
Gambling - Betting/Wagering	0	0	0	0
Gambling - Operating/Promoting	0	0	0	0
Gambling - Equipment Violations	0	0	0	0
Gambling - Sports Tampering	0	0	0	0
Pornography/Obscene Material	0	0	0	0
Prostitution	0	0	0	0
Prostitution Assisting/Promoting	0	0	0	0
Weapon Law Violations	21	20	11	0
Total Group A Offenses	2,042	982	802	25



Coffee County Sheriff's Office - 2012

2011 Population Estimate	N/A
Offense Overview	
Offense Total	1,200
Number Cleared	616
Percent Cleared	51.33 %
Group A Crimes per 100,000 population	N/A
Arrest Overview	
Total Arrests	786
Adult Arrests	755
Juvenile Arrests	31
Unknown Age	0
Arrests per 100,000 population	N/A
Average number offenses/incident	1.06

Domestic Violence Victims		
Offense	Reported	Cleared
Murder	0	0
Aggravated Assault	30	20
Simple Assault	99	53
Intimidation	9	1
Stalking	0	0
Forcible Rape	0	0
Forcible Sodomy	0	0
Sexual Assault W/Object	0	0
Forcible Fondling	0	0
Incest	0	0
Statutory Rape	0	0
Kidnapping/Abduction	0	0
Total	138	74

TIBRS Group B Arrests		
Offense	Adult	Juvenile
Bad Checks	0	0
Curfew/Vagrancy	0	0
Disorderly Conduct	13	0
DUI	71	1
Drunkenness	50	0
Family-Non Violent	0	0
Liquor Law Violations	3	0
Peeping Tom	0	0
Runaway	0	8
Trespass	2	0
All Other Offenses	40	2
Total Group B	179	11

	Offenses		Arrests	
TIBRS Group A Offenses	Reported	Cleared	Adult	Juvenile
Crimes Against Persons				
Murder	1	0	0	0
Negligent Manslaughter	0	0	0	0
Kidnapping/Abduction	0	0	0	0
Forcible Rape	0	0	0	0
Forcible Sodomy	1	0	0	0
Sexual Assault W/Object	0	0	0	0
Forcible Fondling	1	1	1	0
Incest	0	0	0	0
Statutory Rape	0	0	0	0
Aggravated Assault	63	33	27	1
Simple Assault	153	65	57	8
Intimidation	34	2	1	1
Stalking	0	0	0	0
Crimes Against Property				
Arson	0	0	0	0
Bribery	0	0	0	0
Burglary	112	6	4	5
Counterfeiting/Forgery	0	0	0	0
Destruction/Damage/Vandalism	68	5	4	0
Embezzlement	0	0	0	0
Extortion/Blackmail	0	0	0	0
Fraud - False Pretenses	1	0	0	0
Fraud - Credit Card/ATM	1	0	0	0
Fraud - Impersonation	0	0	0	0
Fraud - Welfare	0	0	0	0
Fraud - Wire	0	0	0	0
Motor Vehicle Theft	28	0	0	0
Robbery	3	2	2	0
Stolen Property Offenses	0	0	0	0
Theft - Pocket-picking	0	0	0	0
Theft - Purse Snatching	0	0	0	0
Theft - Shoplifting	1	1	1	0
Theft From Building	66	4	4	0
Theft From Coin Machine	0	0	0	0
Theft From Motor Vehicle	37	3	0	3
Theft of Motor Vehicle Parts	5	0	0	0
Theft - All Other Larceny	134	3	4	0
Crimes Against Society				
Drug/Narcotic Violations	434	434	436	2
Drug/Narcotic Equipment Violations	53	53	33	0
Gambling - Betting/Wagering	0	0	0	0
Gambling - Operating/Promoting	0	0	0	0
Gambling - Equipment Violations	0	0	0	0
Gambling - Sports Tampering	0	0	0	0
Pornography/Obscene Material	0	0	0	0
Prostitution	0	0	0	0
Prostitution Assisting/Promoting		0	0	0
Weapon Law Violations	4	4	2	0
Total Group A Offenses	1,200	616	576	20



Crockett County Sheriff's Office - 2012

2011 Population Estimate	N/A
Offense Overview	
Offense Total	391
Number Cleared	168
Percent Cleared	42.97 %
Group A Crimes per 100,000 population	N/A
Arrest Overview	
Total Arrests	560
Adult Arrests	525
Juvenile Arrests	35
Unknown Age	0
Arrests per 100,000 population	N/A
Average number offenses/incident	1.18

Domestic Violence Victims		
Offense	Reported	Cleared
Murder	0	0
Aggravated Assault	9	9
Simple Assault	32	30
Intimidation	10	6
Stalking	1	1
Forcible Rape	1	1
Forcible Sodomy	0	0
Sexual Assault W/Object	0	0
Forcible Fondling	0	0
Incest	0	0
Statutory Rape	1	1
Kidnapping/Abduction	1	1
Total	55	49

TIBRS Group B Arrests		
Offense	Adult	Juvenile
Bad Checks	42	0
Curfew/Vagrancy	0	0
Disorderly Conduct	1	2
DUI	12	0
Drunkenness	7	0
Family-Non Violent	3	2
Liquor Law Violations	2	4
Peeping Tom	0	0
Runaway	0	0
Trespass	9	5
All Other Offenses	311	0
Total Group B	387	13

	Offer	nses	Arre	Arrests	
TIBRS Group A Offenses	Reported	Cleared	Adult	Juvenile	
Crimes Against Persons					
Murder	1	0	0	0	
Negligent Manslaughter	0	0	0	o	
Kidnapping/Abduction	1	1	0	0	
Forcible Rape	5	5	5	o	
Forcible Sodomy	0	0	0	o	
Sexual Assault W/Object	0	0	0	o	
Forcible Fondling	1	1	0	1	
Incest	0	0	0	o	
Statutory Rape	2	2	2	o	
Aggravated Assault	26	22	15	2	
Simple Assault	62	46	39	4	
Intimidation	33	7	8	o	
Stalking	1	1	1	o	
Crimes Against Property					
Arson	0	0	0	0	
Bribery	0	0	0	o	
Burglary	51	5	4	o	
Counterfeiting/Forgery	4	0	0	o	
Destruction/Damage/Vandalism	59	10	5	1	
Embezzlement	1	1	1	o	
Extortion/Blackmail	0	0	0	o	
Fraud - False Pretenses	4	0	0	o	
Fraud - Credit Card/ATM	0	0	0	o	
Fraud - Impersonation	0	0	0	o	
Fraud - Welfare	0	0	0	o	
Fraud - Wire	3	0	0	o	
Motor Vehicle Theft	10	3	4	o	
Robbery	0	0	0	o	
Stolen Property Offenses	2	2	2	o	
Theft - Pocket-picking	0	0	0	o	
Theft - Purse Snatching	0	0	0	o	
Theft - Shoplifting	1	0	0	0	
Theft From Building	31	8	9	1	
Theft From Coin Machine	1	0	0	o	
Theft From Motor Vehicle	5	0	0	0	
Theft of Motor Vehicle Parts	4	0	0	o	
Theft - All Other Larceny	35	10	13	2	
Crimes Against Society					
Drug/Narcotic Violations	27	25	24	11	
Drug/Narcotic Equipment Violations	14	13	4	o	
Gambling - Betting/Wagering	0	0	0	0	
Gambling - Operating/Promoting	0	0	0	o	
Gambling - Equipment Violations	0	0	0	0	
Gambling - Sports Tampering	0	0	0	0	
Pornography/Obscene Material	0	0	0	0	
Prostitution	0	0	0	0	
Prostitution Assisting/Promoting	0	0	0	0	
Weapon Law Violations	7	6	2	0	
Total Group A Offenses	391	168	138	22	
- Out of out of officers	331	100	150		



Cumberland County Sheriff's Office - 2012

2011 Population Estimate	N/A
Offense Overview	
Offense Total	1,700
Number Cleared	735
Percent Cleared	43.24 %
Group A Crimes per 100,000 population	N/A
Arrest Overview	
Total Arrests	2,065
Adult Arrests	2,051
Juvenile Arrests	14
Unknown Age	0
Arrests per 100,000 population	N/A
Average number offenses/incident	1.14

Domestic Violence Victims		
Offense	Reported	Cleared
Murder	2	2
Aggravated Assault	36	32
Simple Assault	136	135
Intimidation	4	4
Stalking	0	0
Forcible Rape	0	0
Forcible Sodomy	0	0
Sexual Assault W/Object	0	0
Forcible Fondling	0	0
Incest	0	0
Statutory Rape	0	0
Kidnapping/Abduction	1	1
Total	179	174

TIBRS Group B Arrests		
Offense	Adult	Juvenile
Bad Checks	35	0
Curfew/Vagrancy	0	o
Disorderly Conduct	23	o
DUI	176	o
Drunkenness	62	o
Family-Non Violent	29	o
Liquor Law Violations	22	o
Peeping Tom	0	o
Runaway	0	3
Trespass	17	0
All Other Offenses	1,069	0
Total Group B	1,433	3

	Offer	ises	Arre	ests
TIBRS Group A Offenses	Reported	Cleared	Adult	Juvenile
Crimes Against Persons				
Murder	2	2	2	0
Negligent Manslaughter	0	0	0	0
Kidnapping/Abduction	1	1	1	0
Forcible Rape	1	1	1	0
Forcible Sodomy	0	0	0	0
Sexual Assault W/Object	0	0	0	0
Forcible Fondling	3	3	3	0
Incest	0	0	0	0
Statutory Rape	0	0	0	0
Aggravated Assault	64	51	45	0
Simple Assault	164	153	136	1
Intimidation	13	6	5	0
Stalking	1	1	1	0
Crimes Against Property				
Arson	14	3	1	0
Bribery	0	0	0	0
Burglary	338	45	49	5
Counterfeiting/Forgery	16	5	4	0
Destruction/Damage/Vandalism	174	25	19	2
Embezzlement	1	1	1	0
Extortion/Blackmail	0	0	0	0
Fraud - False Pretenses	3	1	2	0
Fraud - Credit Card/ATM	4	0	0	0
Fraud - Impersonation	2	1	1	0
Fraud - Welfare	0	0	0	0
Fraud - Wire	1	0	0	0
Motor Vehicle Theft	52	20	15	3
Robbery	5	1	1	0
Stolen Property Offenses	2	2	2	0
Theft - Pocket-picking	0	0	0	0
Theft - Purse Snatching	0	0	0	0
Theft - Shoplifting	7	3	2	0
Theft From Building	178	18	14	0
Theft From Coin Machine	1	0	0	0
Theft From Motor Vehicle	96	5	5	0
Theft of Motor Vehicle Parts	19	2	1	0
Theft - All Other Larceny	164	23	27	0
Crimes Against Society				
Drug/Narcotic Violations	200	195	226	0
Drug/Narcotic Equipment Violations	130	126	29	0
Gambling - Betting/Wagering	0	0	0	0
Gambling - Operating/Promoting	0	0	0	0
Gambling - Equipment Violations	0	0	0	0
Gambling - Sports Tampering	0	0	0	0
Pornography/Obscene Material	0	0	0	0
Prostitution	2	2	2	0
Prostitution Assisting/Promoting	1	1	1	0
Weapon Law Violations	41	38	22	0
Total Group A Offenses	1,700	735	618	11



Decatur County Sheriff's Office - 2012

2011 Population Estimate	N/A
Offense Overview	
Offense Total	592
Number Cleared	164
Percent Cleared	27.70 %
Group A Crimes per 100,000 population	N/A
Arrest Overview	
Total Arrests	352
Adult Arrests	344
Juvenile Arrests	8
Unknown Age	0
Arrests per 100,000 population	N/A
Average number offenses/incident	1.10

Domestic Violence Victims		
Offense	Reported	Cleared
Murder	0	0
Aggravated Assault	24	18
Simple Assault	45	37
Intimidation	15	2
Stalking	3	0
Forcible Rape	0	0
Forcible Sodomy	1	0
Sexual Assault W/Object	0	0
Forcible Fondling	0	0
Incest	0	0
Statutory Rape	0	0
Kidnapping/Abduction	0	0
Total	88	57

TIBRS Group B Arrests		
Offense	Adult	Juvenile
Bad Checks	38	0
Curfew/Vagrancy	0	0
Disorderly Conduct	14	0
DUI	13	0
Drunkenness	33	0
Family-Non Violent	2	0
Liquor Law Violations	5	0
Peeping Tom	0	0
Runaway	0	0
Trespass	15	0
All Other Offenses	98	0
Total Group B	218	0

	Offenses		Arrests	
TIBRS Group A Offenses	Reported	Cleared	Adult	Juvenile
Crimes Against Persons				
Murder	0	0	0	0
Negligent Manslaughter	0	0	0	0
Kidnapping/Abduction	0	0	0	0
Forcible Rape	1	0	0	0
Forcible Sodomy	2	0	0	0
Sexual Assault W/Object	1	0	0	0
Forcible Fondling	2	0	0	0
Incest	0	0	0	0
Statutory Rape	0	0	0	0
Aggravated Assault	45	30	25	0
Simple Assault	79	56	33	3
Intimidation	77	6	4	0
Stalking	10	1	0	0
Crimes Against Property				
Arson	1	0	0	0
Bribery	0	0	0	0
Burglary	77	5	7	0
Counterfeiting/Forgery	4	2	1	0
Destruction/Damage/Vandalism	80	13	10	0
Embezzlement	0	0	0	0
Extortion/Blackmail	0	0	0	0
Fraud - False Pretenses	7	4	1	0
Fraud - Credit Card/ATM	11	0	0	0
Fraud - Impersonation	2	1	1	0
Fraud - Welfare	0	0	0	0
Fraud - Wire	0	0	0	0
Motor Vehicle Theft	20	1	0	0
Robbery	3	0	0	0
Stolen Property Offenses	1	0	0	0
Theft - Pocket-picking	0	0	0	0
Theft - Purse Snatching	0	0	0	0
Theft - Shoplifting	0	0	0	0
Theft From Building	10	1	0	0
Theft From Coin Machine	0	0	0	0
Theft From Motor Vehicle	20	3	2	1
Theft of Motor Vehicle Parts	22	2	2	0
Theft - All Other Larceny	71	7	8	1
Crimes Against Society				
Drug/Narcotic Violations	24	18	21	3
Drug/Narcotic Equipment Violations	12	10	7	0
Gambling - Betting/Wagering	0	0	0	0
Gambling - Operating/Promoting	0	0	0	0
Gambling - Equipment Violations	0	0	0	0
Gambling - Sports Tampering	0	0	0	0
Pornography/Obscene Material	4	0	0	0
Prostitution	0	0	0	0
Prostitution Assisting/Promoting	0	0	0	0
Weapon Law Violations	6	4	4	0
Total Group A Offenses	592	164	126	8



DeKalb County Sheriff's Office - 2012

2011 Population Estimate	N/A
Offense Overview	
Offense Total	506
Number Cleared	276
Percent Cleared	54.55 %
Group A Crimes per 100,000 population	N/A
Arrest Overview	
Total Arrests	859
Adult Arrests	815
Juvenile Arrests	44
Unknown Age	0
Arrests per 100,000 population	N/A
Average number offenses/incident	1.16

Domestic Violence Victims		
Offense	Reported	Cleared
Murder	0	0
Aggravated Assault	7	7
Simple Assault	41	39
Intimidation	3	3
Stalking	0	0
Forcible Rape	1	1
Forcible Sodomy	0	0
Sexual Assault W/Object	0	0
Forcible Fondling	0	0
Incest	1	1
Statutory Rape	2	2
Kidnapping/Abduction	0	0
Total	55	53

TIBRS Group B Arrests		
Offense	Adult	Juvenile
Bad Checks	27	0
Curfew/Vagrancy	0	0
Disorderly Conduct	2	8
DUI	37	0
Drunkenness	20	0
Family-Non Violent	2	0
Liquor Law Violations	0	0
Peeping Tom	0	0
Runaway	0	3
Trespass	3	0
All Other Offenses	512	3
Total Group B	603	14

	Offenses		Arrests	
TIBRS Group A Offenses	Reported	Cleared	Adult	Juvenile
Crimes Against Persons				
Murder	0	0	0	0
Negligent Manslaughter	0	0	0	О
Kidnapping/Abduction	0	0	0	0
Forcible Rape	1	1	0	1
Forcible Sodomy	0	0	0	0
Sexual Assault W/Object	0	0	0	0
Forcible Fondling	1	1	1	0
Incest	1	1	1	0
Statutory Rape	2	2	2	0
Aggravated Assault	20	19	12	0
Simple Assault	89	79	56	21
Intimidation	18	8	8	0
Stalking	1	1	1	o
Crimes Against Property				
Arson	0	0	0	0
Bribery	0	0	0	0
Burglary	84	19	31	0
Counterfeiting/Forgery	14	12	3	0
Destruction/Damage/Vandalism	43	12	7	2
Embezzlement	0	0	0	0
Extortion/Blackmail	0	0	0	0
Fraud - False Pretenses	16	14	2	0
Fraud - Credit Card/ATM	9	5	4	0
Fraud - Impersonation	4	3	3	o
Fraud - Welfare	0	0	0	o
Fraud - Wire	0	0	0	o
Motor Vehicle Theft	14	5	3	2
Robbery	0	0	0	0
Stolen Property Offenses	1	1	1	0
Theft - Pocket-picking	0	0	0	0
Theft - Purse Snatching	1	0	0	0
Theft - Shoplifting	2	2	2	0
Theft From Building	36	17	14	1
Theft From Coin Machine	0	0	0	o
Theft From Motor Vehicle	23	7	4	0
Theft of Motor Vehicle Parts	8	0	0	0
Theft - All Other Larceny	69	18	20	1
Crimes Against Society				
Drug/Narcotic Violations	33	33	28	1
Drug/Narcotic Equipment Violations	9	9	7	0
Gambling - Betting/Wagering	0	0	0	0
Gambling - Operating/Promoting	0	0	0	0
Gambling - Equipment Violations	0	0	0	О
Gambling - Sports Tampering	0	0	0	О
Pornography/Obscene Material	0	0	0	0
Prostitution	0	0	0	0
Prostitution Assisting/Promoting	0	0	0	0
Weapon Law Violations	7	7	2	1
Total Group A Offenses	506	276	212	30
				"



Dickson County Sheriff's Office - 2012

2011 Population Estimate	N/A
Offense Overview	
Offense Total	1,622
Number Cleared	708
Percent Cleared	43.65 %
Group A Crimes per 100,000 population	N/A
Arrest Overview	
Total Arrests	1,940
Adult Arrests	1,872
Juvenile Arrests	68
Unknown Age	0
Arrests per 100,000 population	N/A
Average number offenses/incident	1.07

Domestic Violence Victims		
Offense	Reported	Cleared
Murder	0	0
Aggravated Assault	43	40
Simple Assault	176	145
Intimidation	112	42
Stalking	1	0
Forcible Rape	5	0
Forcible Sodomy	0	0
Sexual Assault W/Object	1	0
Forcible Fondling	2	1
Incest	0	0
Statutory Rape	2	1
Kidnapping/Abduction	0	0
Total	342	229

TIBRS Group B Arrests		
Offense	Adult	Juvenile
Bad Checks	107	0
Curfew/Vagrancy	0	0
Disorderly Conduct	5	0
DUI	108	0
Drunkenness	54	1
Family-Non Violent	5	0
Liquor Law Violations	2	1
Peeping Tom	0	0
Runaway	0	2
Trespass	12	0
All Other Offenses	1,034	35
Total Group B	1,327	39

	Offenses		Arrests	
TIBRS Group A Offenses	Reported	Cleared	Adult	Juvenile
Crimes Against Persons				
Murder	1	1	1	0
Negligent Manslaughter	0	0	0	0
Kidnapping/Abduction	0	0	0	0
Forcible Rape	9	0	1	0
Forcible Sodomy	0	0	0	0
Sexual Assault W/Object	4	3	0	0
Forcible Fondling	5	2	1	0
Incest	0	0	0	0
Statutory Rape	2	1	1	0
Aggravated Assault	92	76	69	1
Simple Assault	254	179	135	5
Intimidation	191	55	26	2
Stalking	5	3	2	0
Crimes Against Property				
Arson	7	0	0	0
Bribery	0	0	0	0
Burglary	213	47	40	2
Counterfeiting/Forgery	18	6	2	0
Destruction/Damage/Vandalism	145	16	13	5
Embezzlement	3	2	3	0
Extortion/Blackmail	0	0	0	0
Fraud - False Pretenses	91	63	54	1
Fraud - Credit Card/ATM	24	1	0	0
Fraud - Impersonation	22	5	4	0
Fraud - Welfare	0	0	0	0
Fraud - Wire	9	0	0	0
Motor Vehicle Theft	31	11	8	1
Robbery	2	2	2	0
Stolen Property Offenses	2	2	2	0
Theft - Pocket-picking	4	0	1	0
Theft - Purse Snatching	0	0	0	0
Theft - Shoplifting	2	1	1	0
Theft From Building	56	11	8	0
Theft From Coin Machine	0	0	0	0
Theft From Motor Vehicle	46	3	1	0
Theft of Motor Vehicle Parts	15	3	2	0
Theft - All Other Larceny	196	49	45	1
Crimes Against Society				
Drug/Narcotic Violations	121	116	89	6
Drug/Narcotic Equipment Violations	41	41	31	5
Gambling - Betting/Wagering	0	0	0	0
Gambling - Operating/Promoting	0	0	0	0
Gambling - Equipment Violations	0	0	0	0
Gambling - Sports Tampering	0	0	0	0
Pornography/Obscene Material	5	3	3	0
Prostitution	0	0	0	0
Prostitution Assisting/Promoting	0	0	0	0
Weapon Law Violations	6	6	0	0
Total Group A Offenses	1,622	708	545	29



Dyer County Sheriff's Office - 2012

2011 Population Estimate	N/A
Offense Overview	
Offense Total	715
Number Cleared	252
Percent Cleared	35.24 %
Group A Crimes per 100,000 population	N/A
Arrest Overview	
Total Arrests	675
Adult Arrests	630
Juvenile Arrests	45
Unknown Age	0
Arrests per 100,000 population	N/A
Average number offenses/incident	1.15

Domestic Violence Victims		
Offense	Reported	Cleared
Murder	0	0
Aggravated Assault	32	18
Simple Assault	55	39
Intimidation	6	2
Stalking	1	0
Forcible Rape	1	0
Forcible Sodomy	0	0
Sexual Assault W/Object	0	0
Forcible Fondling	1	1
Incest	0	0
Statutory Rape	0	0
Kidnapping/Abduction	0	0
Total	96	60

TIBRS Group B Arrests		
Offense	Adult	Juvenile
Bad Checks	1	0
Curfew/Vagrancy	0	0
Disorderly Conduct	0	0
DUI	20	0
Drunkenness	1	0
Family-Non Violent	10	4
Liquor Law Violations	2	6
Peeping Tom	0	0
Runaway	0	1
Trespass	9	0
All Other Offenses	383	15
Total Group B	426	26

	Offenses			Arrests	
TIBRS Group A Offenses	Reported	Cleared	Adult	Juvenile	
Crimes Against Persons					
Murder	0	0	0	0	
Negligent Manslaughter	0	0	0	o	
Kidnapping/Abduction	0	0	0	0	
Forcible Rape	1	0	0	o	
Forcible Sodomy	0	0	0	o	
Sexual Assault W/Object	0	0	0	o	
Forcible Fondling	3	1	0	0	
Incest	0	0	0	o	
Statutory Rape	0	0	0	o	
Aggravated Assault	51	26	18	1	
Simple Assault	97	57	40	7	
Intimidation	20	5	1	0	
Stalking	1	0	0	o	
Crimes Against Property					
Arson	0	0	0	0	
Bribery	0	0	0	o	
Burglary	67	11	7	o	
Counterfeiting/Forgery	7	0	0	o	
Destruction/Damage/Vandalism	100	14	6	1	
Embezzlement	18	0	0	o	
Extortion/Blackmail	0	0	0	o	
Fraud - False Pretenses	3	0	0	o	
Fraud - Credit Card/ATM	5	1	1	0	
Fraud - Impersonation	4	1	1	o	
Fraud - Welfare	1	0	0	o	
Fraud - Wire	0	0	0	o	
Motor Vehicle Theft	26	7	7	1	
Robbery	2	1	0	1	
Stolen Property Offenses	0	0	0	o	
Theft - Pocket-picking	0	0	0	o	
Theft - Purse Snatching	1	0	0	o	
Theft - Shoplifting	0	0	0	0	
Theft From Building	66	8	6	2	
Theft From Coin Machine	0	0	0	o	
Theft From Motor Vehicle	35	3	1	o	
Theft of Motor Vehicle Parts	3	0	0	o	
Theft - All Other Larceny	76	11	11	3	
Crimes Against Society					
Drug/Narcotic Violations	84	72	79	3	
Drug/Narcotic Equipment Violations	39	33	25	0	
Gambling - Betting/Wagering	0	o	0	О	
Gambling - Operating/Promoting	0	0	0	0	
Gambling - Equipment Violations	1	0	0	0	
Gambling - Sports Tampering	0	0	0	0	
Pornography/Obscene Material	1	О	0	0	
Prostitution	0	О	0	o	
Prostitution Assisting/Promoting	0	О	0	0	
Weapon Law Violations	3	1	1	0	
Total Group A Offenses	715	252	204	19	



Fayette County Sheriff's Office - 2012

2011 Population Estimate	N/A
Offense Overview	
Offense Total	930
Number Cleared	254
Percent Cleared	27.31 %
Group A Crimes per 100,000 population	N/A
Arrest Overview	
Total Arrests	687
Adult Arrests	655
Juvenile Arrests	32
Unknown Age	0
Arrests per 100,000 population	N/A
Average number offenses/incident	1.11

Domestic Violence Victims		
Offense	Reported	Cleared
Murder	0	0
Aggravated Assault	21	17
Simple Assault	117	70
Intimidation	35	2
Stalking	0	0
Forcible Rape	3	1
Forcible Sodomy	0	0
Sexual Assault W/Object	0	0
Forcible Fondling	2	0
Incest	0	0
Statutory Rape	0	0
Kidnapping/Abduction	0	0
Total	178	90

TIBRS Group B Arrests		
Offense	Adult	Juvenile
Bad Checks	1	0
Curfew/Vagrancy	0	0
Disorderly Conduct	13	o
DUI	70	o
Drunkenness	13	o
Family-Non Violent	1	o
Liquor Law Violations	5	o
Peeping Tom	0	0
Runaway	0	0
Trespass	24	9
All Other Offenses	319	3
Total Group B	446	12

	Offenses		Arrests	
TIBRS Group A Offenses	Reported	Cleared	Adult	Juvenile
Crimes Against Persons				
Murder	0	0	0	0
Negligent Manslaughter	0	0	0	0
Kidnapping/Abduction	0	0	0	0
Forcible Rape	5	1	0	1
Forcible Sodomy	0	0	0	0
Sexual Assault W/Object	0	0	0	0
Forcible Fondling	4	1	1	0
Incest	0	0	0	0
Statutory Rape	2	1	1	0
Aggravated Assault	52	37	30	2
Simple Assault	185	84	70	7
Intimidation	106	5	3	0
Stalking	2	1	1	0
Crimes Against Property				
Arson	2	2	2	0
Bribery	0	0	0	0
Burglary	104	13	13	2
Counterfeiting/Forgery	4	1	0	1
Destruction/Damage/Vandalism	106	10	6	2
Embezzlement	0	0	0	0
Extortion/Blackmail	0	0	0	0
Fraud - False Pretenses	12	0	0	0
Fraud - Credit Card/ATM	16	1	1	0
Fraud - Impersonation	15	1	1	0
Fraud - Welfare	0	0	0	0
Fraud - Wire	1	0	0	0
Motor Vehicle Theft	24	4	4	0
Robbery	8	4	4	0
Stolen Property Offenses	1	0	0	0
Theft - Pocket-picking	1	0	0	0
Theft - Purse Snatching	0	0	0	0
Theft - Shoplifting	0	0	0	0
Theft From Building	12	1	2	0
Theft From Coin Machine	0	0	0	0
Theft From Motor Vehicle	21	0	0	0
Theft of Motor Vehicle Parts	17	1	3	0
Theft - All Other Larceny	147	11	10	1
Crimes Against Society				
Drug/Narcotic Violations	55	51	45	3
Drug/Narcotic Equipment Violations	14	13	4	0
Gambling - Betting/Wagering	0	0	0	0
Gambling - Operating/Promoting	0	0	0	О
Gambling - Equipment Violations	0	0	0	O
Gambling - Sports Tampering	0	0	0	0
Pornography/Obscene Material	3	2	1	0
Prostitution	0	0	0	0
Prostitution Assisting/Promoting	0	О	0	0
Weapon Law Violations	11	9	7	1
Total Group A Offenses	930	254	209	20
	l			



Fentress County Sheriff's Office - 2012

2011 Population Estimate	N/A
Offense Overview	
Offense Total	782
Number Cleared	354
Percent Cleared	45.27 %
Group A Crimes per 100,000 population	N/A
Arrest Overview	
Total Arrests	639
Adult Arrests	637
Juvenile Arrests	2
Unknown Age	0
Arrests per 100,000 population	N/A
Average number offenses/incident	1.17

Domestic Violence Victims		
Offense	Reported	Cleared
Murder	1	1
Aggravated Assault	9	8
Simple Assault	42	30
Intimidation	6	2
Stalking	1	0
Forcible Rape	2	1
Forcible Sodomy	0	0
Sexual Assault W/Object	1	1
Forcible Fondling	1	1
Incest	1	0
Statutory Rape	0	0
Kidnapping/Abduction	0	0
Total	64	44

TIBRS Group B Arrests		
Offense	Adult	Juvenile
Bad Checks	4	0
Curfew/Vagrancy	0	0
Disorderly Conduct	2	0
DUI	45	0
Drunkenness	13	0
Family-Non Violent	0	0
Liquor Law Violations	0	1
Peeping Tom	0	0
Runaway	0	0
Trespass	0	0
All Other Offenses	261	0
Total Group B	325	1

	Offenses		Arrests	
TIBRS Group A Offenses	Reported	Cleared	Adult	Juvenile
Crimes Against Persons				
Murder	1	1	1	0
Negligent Manslaughter	0	0	0	0
Kidnapping/Abduction	1	1	1	0
Forcible Rape	4	1	1	0
Forcible Sodomy	0	0	0	0
Sexual Assault W/Object	1	1	1	0
Forcible Fondling	2	2	2	0
Incest	1	0	0	0
Statutory Rape	0	0	0	0
Aggravated Assault	27	23	17	0
Simple Assault	71	50	46	1
Intimidation	34	12	10	0
Stalking	1	0	0	0
Crimes Against Property				
Arson	3	0	0	0
Bribery	0	0	0	0
Burglary	96	7	10	0
Counterfeiting/Forgery	9	6	8	0
Destruction/Damage/Vandalism	97	11	7	0
Embezzlement	2	2	3	0
Extortion/Blackmail	0	0	0	0
Fraud - False Pretenses	5	0	0	0
Fraud - Credit Card/ATM	9	0	0	0
Fraud - Impersonation	4	0	0	0
Fraud - Welfare	0	0	0	0
Fraud - Wire	0	0	0	0
Motor Vehicle Theft	12	3	3	0
Robbery	4	2	3	0
Stolen Property Offenses	0	0	0	0
Theft - Pocket-picking	0	0	0	0
Theft - Purse Snatching	0	0	0	0
Theft - Shoplifting	3	1	1	0
Theft From Building	67	7	7	0
Theft From Coin Machine	1	0	0	0
Theft From Motor Vehicle	36	3	3	0
Theft of Motor Vehicle Parts	4	1	2	0
Theft - All Other Larceny	75	8	8	0
Crimes Against Society				
Drug/Narcotic Violations	125	125	145	0
Drug/Narcotic Equipment Violations	75	75	28	0
Gambling - Betting/Wagering	0	0	0	0
Gambling - Operating/Promoting	0	0	0	0
Gambling - Equipment Violations	0	0	0	0
Gambling - Sports Tampering	0	0	0	0
Pornography/Obscene Material	2	2	2	0
Prostitution	0	0	0	0
Prostitution Assisting/Promoting		0	0	0
Weapon Law Violations	10	10	3	0
Total Group A Offenses	782	354	312	1



Franklin County Sheriff's Office - 2012

2011 Population Estimate	N/A
Offense Overview	
Offense Total	961
Number Cleared	415
Percent Cleared	43.18 %
Group A Crimes per 100,000 population	N/A
Arrest Overview	
Total Arrests	1,599
Adult Arrests	1,479
Juvenile Arrests	120
Unknown Age	0
Arrests per 100,000 population	N/A
Average number offenses/incident	1.07

Domestic Violence Victims		
Offense	Reported	Cleared
Murder	1	1
Aggravated Assault	10	9
Simple Assault	69	42
Intimidation	47	13
Stalking	3	2
Forcible Rape	1	1
Forcible Sodomy	0	0
Sexual Assault W/Object	0	0
Forcible Fondling	0	0
Incest	2	2
Statutory Rape	1	1
Kidnapping/Abduction	0	0
Total	134	71

TIBRS Group B Arrests		
Offense	Adult	Juvenile
Bad Checks	40	0
Curfew/Vagrancy	0	o
Disorderly Conduct	15	17
DUI	74	o
Drunkenness	23	o
Family-Non Violent	0	0
Liquor Law Violations	16	25
Peeping Tom	0	0
Runaway	0	4
Trespass	5	o
All Other Offenses	1,150	31
Total Group B	1,323	77

Crimes Against Persons		Offenses		Arrests	
Murder 3 3 3 Negligent Manslaughter 0 0 0 Kidnapping/Abduction 0 0 0 Forcible Rape 6 2 2 Forcible Rape 6 2 2 Forcible Fondling 1 1 0 Incest 2 2 1 Statutory Rape 2 1 1 Aggravated Assault 25 14 9 Simple Assault 122 76 26 11 Intimidation 162 43 12 Staking 8 3 2 Crimes Against Property Assault 122 76 26 11 Intimidation 162 43 12 Staking 3 2 Crimes Against Property Assault 22 76 26 11 Arson 3 1 0 0 0 Bribery 0 0 0 <td< th=""><th>TIBRS Group A Offenses</th><th>Reported</th><th>Cleared</th><th>Adult</th><th>Juvenile</th></td<>	TIBRS Group A Offenses	Reported	Cleared	Adult	Juvenile
Negligent Manslaughter 0 0 0 Kidnapping/Abduction 0 0 0 Forcible Rape 6 2 2 Forcible Sodomy 0 0 0 Sexual Assault W/Object 0 0 0 Forcible Fondling 1 1 0 0 Incest 2 2 1 1 0 Statutory Rape 2 1 1 9 3 1 9 2 1 1 1 0 1 1 4 9 3 1 9 2 2 1 1 1 9 3 1 1 0 1 1 1 0 1 1 1 0 1 1 1 0 2 2 1 1 1 0 0 1 1 1 0 0 0 0 0 0 0 0 0 0 0	Crimes Against Persons				
Kidnapping/Abduction 0	Murder	3	3	3	0
Forcible Rape Forcible Sodomy Sexual Assault W/Object Forcible Fondling Fondling Forcible Fondling Fon	Negligent Manslaughter	0	0	0	0
Forcible Sodomy Sexual Assault W/Object O Sexual Assault P/Object O Statutory Rape 2	Kidnapping/Abduction	0	0	0	0
Sexual Assault W/Object 0 0 0 Forcible Fondling 1 1 0 0 Incest 2 2 1 0 0 Statutory Rape 2 1 1 0 0 Aggravated Assault 25 14 9 1	Forcible Rape	6	2	2	0
Forcible Fondling	Forcible Sodomy	0	0	0	0
Incest	Sexual Assault W/Object	0	0	0	0
Statutory Rape 2 1 1 1 Aggravated Assault 25 14 9 2 1 1 1 6 43 12 3 12 5 114 9 2 1 11 1 9 2 1 1 9 2 6 11 1 9 2 6 11 12 3 12 3 12 3 12 3 12 3 12 3 12 3 12 3 12 3 12 3 12 3 12 3 12 3 12 3 12 3 12 3 12 3 12 3 12 4 2 0	Forcible Fondling	1	1	0	0
Aggravated Assault 25 14 9 1 Simple Assault 122 76 26 18 Intimidation 162 43 12 Stalking 8 3 2 Crimes Against Property 4 2 0 Arson 3 1 0 Bribery 0 0 0 Burglary 92 26 11 Counterfeiting/Forgery 4 2 0 Destruction/Damage/Vandalism 141 46 8 Embezzlement 0 0 0 Extortion/Blackmail 0 0 0 Fraud - False Pretenses 17 6 3 Fraud - Credit Card/ATM 13 6 1 Fraud - Welfare 0 0 0 Fraud - Wire 4 0 0 Motor Vehicle Theft 23 8 2 Robbery 0 0 0 <t< td=""><td>Incest</td><td>2</td><td>2</td><td>1</td><td>1</td></t<>	Incest	2	2	1	1
Simple Assault 122 76 26 18 Intimidation 162 43 12 18 Stalking 8 3 2 16 Crimes Against Property 8 3 2 16 Arson 3 1 0 0 0 Burglary 92 26 11 0	Statutory Rape	2	1	1	0
Intimidation	Aggravated Assault	25	14	9	2
Stalking 8 3 2 Crimes Against Property Arson 3 1 0 Bribery 0 0 0 Burglary 92 26 11 Counterfeiting/Forgery 4 2 0 Destruction/Damage/Vandalism 141 46 8 Embezzlement 0 0 0 Extortion/Blackmail 0 0 0 Extortion/Blackmail 0 0 0 Fraud - False Pretenses 17 6 3 Fraud - Credit Card/ATM 13 6 1 Fraud - Welfare 0 0 0 Fraud - Wire 4 0 0 Motor Vehicle Theft 23 8 2 Robbery 0 0 0 Stolen Property Offenses 0 0 0 Theft - Pocket-picking 3 0 0 Theft - Porse Snatching 0 0 0 <td>Simple Assault</td> <td>122</td> <td>76</td> <td>26</td> <td>18</td>	Simple Assault	122	76	26	18
Crimes Against Property Arson 3 1 0 Bribery 0 0 0 Burglary 92 26 11 Counterfeiting/Forgery 4 2 0 Destruction/Damage/Vandalism 141 46 8 Embezzlement 0 0 0 Extortion/Blackmail 0 0 0 Fraud - False Pretenses 17 6 3 Fraud - False Pretenses 17 6 3 Fraud - Urger Great Card/ATM 13 6 1 Fraud - Impersonation 23 8 2 Fraud - Welfare 0 0 0 Fraud - Welfare 0 0 0 Fraud - Welfare 4 0 0 Fraud - Welfare 0 0 0 Forberty 0ffenses 0 0 Robbery 0 0 0 Stolen Property Offenses 0 0	Intimidation	162	43	12	1
Arson 3 1 0 Bribery 0 0 0 Burglary 92 26 11 Counterfeiting/Forgery 4 2 0 Destruction/Damage/Vandalism 141 46 8 Embezzlement 0 0 0 0 Extortion/Blackmail 0 0 0 0 Fraud - False Pretenses 17 6 3 1 Fraud - False Pretenses 17 6 3 2 Fraud - Credit Card/ATM 13 6 1 6 1 Fraud - Impersonation 23 8 2 2 6 1 6 1 6 1 6 1 6 1 6 1 6 1 6 1 6 1 6 1 6 1 6 1 6 1 6 1 6 1 6 1 6 1 6 1	Stalking	8	3	2	0
Bribery 0 0 0 Burglary 92 26 11 Counterfeiting/Forgery 4 2 0 Destruction/Damage/Vandalism 141 46 8 Embezzlement 0 0 0 0 Extortion/Blackmail 0 0 0 0 Fraud - False Pretenses 17 6 3 1 Fraud - False Pretenses 17 6 3 2 Fraud - Credit Card/ATM 13 6 1 1 6 Fraud - Universal - Impersonation 23 8 2 6 1 6 1 1 6 1 1 6 1 1 6 1 1 6 3 2 6 1 1 6 1 1 6 3 2 6 1 1 6 3 2 6 1 1 6 3 2 6 1 1 6	Crimes Against Property				
Burglary	Arson	3	1	0	1
Counterfeiting/Forgery 4 2 0 Destruction/Damage/Vandalism 141 46 8 Embezzlement 0 0 0 Extortion/Blackmail 0 0 0 Fraud - False Pretenses 17 6 3 Fraud - Gredit Card/ATM 13 6 1 Fraud - Welfare 0 0 0 Robbery	Bribery	0	0	0	0
Counterfeiting/Forgery 4 2 0 Destruction/Damage/Vandalism 141 46 8 Embezzlement 0 0 0 Extortion/Blackmail 0 0 0 Fraud - False Pretenses 17 6 3 Fraud - Gredit Card/ATM 13 6 1 Fraud - Welfare 0 0 0 Robbery	Burglary	92	26	11	0
Destruction/Damage/Vandalism		4	2	0	0
Embezzlement 0 <t< td=""><td>1</td><td>141</td><td>46</td><td>8</td><td>1</td></t<>	1	141	46	8	1
Extortion/Blackmail	_	0	0	0	0
Fraud - Credit Card/ATM 13 6 1 Fraud - Impersonation 23 8 2 Fraud - Welfare 0 0 0 Fraud - Wire 4 0 0 0 Motor Vehicle Theft 23 8 2 3 2 3 Robbery 0	Extortion/Blackmail	0	0	0	0
Fraud - Credit Card/ATM 13 6 1 Fraud - Impersonation 23 8 2 Fraud - Welfare 0 0 0 Fraud - Wire 4 0 0 0 Motor Vehicle Theft 23 8 2 3 Robbery 0 0 0 0 0 Stolen Property Offenses 0 0 0 0 0 0 Theft - Pocket-picking 3 0 <td>Fraud - False Pretenses</td> <td>17</td> <td>6</td> <td>3</td> <td>0</td>	Fraud - False Pretenses	17	6	3	0
Fraud - Welfare 0 0 0 Fraud - Wire 4 0 0 Motor Vehicle Theft 23 8 2 Robbery 0 0 0 Stolen Property Offenses 0 0 0 Theft - Pocket-picking 3 0 0 Theft - Pocket-picking 3 0 0 Theft - Porse Snatching 0 0 0 Theft - Purse Snatching 0 0 0 Theft - Purse Snatching 0 0 0 Theft - Shoplifting 0 0 0 Theft - Shoplifting 83 20 3 Theft From Building 83 20 3 Theft From Motor Vehicle 39 6 1 Theft of Motor Vehicle Parts 5 2 0 Theft - All Other Larceny 53 15 3 Trimes Against Society 3 4 8 Drug/Narcotic Violations 84 83	Fraud - Credit Card/ATM	13	6	1	0
Fraud - Welfare 0 0 0 Fraud - Wire 4 0 0 Motor Vehicle Theft 23 8 2 Robbery 0 0 0 Stolen Property Offenses 0 0 0 Theft - Pocket-picking 3 0 0 Theft - Purse Snatching 0 0 0 Theft - Shoplifting 0 0 0 Theft - Shoplifting 83 20 3 Theft From Building 83 20 3 Theft From Motor Vehicle 39 6 1 Theft of Motor Vehicle Parts 5 2 0 Theft - All Other Larceny 53 15 3 Trimes Against Society 2 0 0 Drug/Narcotic Violations 84 83	Fraud - Impersonation	23	8	2	0
Motor Vehicle Theft 23 8 2 Robbery 0 0 0 Stolen Property Offenses 0 0 0 Theft - Pocket-picking 3 0 0 Theft - Purse Snatching 0 0 0 Theft - Purse Snatching 0 0 0 Theft - Shoplifting 0 0 0 Theft From Building 83 20 3 Theft From Coin Machine 0 0 0 Theft From Motor Vehicle 39 6 1 Theft of Motor Vehicle Parts 5 2 0 Theft - All Other Larceny 53 15 3 Crimes Against Society Drug/Narcotic Violations 84 83 54 Drug/Narcotic Equipment Violations 35 34 9 Gambling - Betting/Wagering 0 0 0 Gambling - Equipment Violations 0 0 0 Gambling - Sports Tampering 0 0	· ·	0	0	0	0
Robbery 0 0 0 0 Stolen Property Offenses 0 0 0 0 Theft - Pocket-picking 3 0 0 0 Theft - Purse Snatching 0 0 0 0 Theft - Purse Snatching 0 0 0 0 Theft - Shoplifting 0 0 0 0 Theft From Building 83 20 3 3 Theft From Building 0 0 0 0 Theft From Motor Vehicle 39 6 1 0 Theft of Motor Vehicle Parts 5 2 0 0 Theft - All Other Larceny 53 15 3 3 Crimes Against Society Drug/Narcotic Violations 84 83 54 5 Drug/Narcotic Equipment Violations 35 34 9 6 Gambling - Betting/Wagering 0 0 0 0 Gambling - Equipment Violations 0	Fraud - Wire	4	0	0	0
Robbery 0 0 0 0 Stolen Property Offenses 0 0 0 0 Theft - Pocket-picking 3 0 0 0 Theft - Purse Snatching 0 0 0 0 Theft - Purse Snatching 0 0 0 0 Theft - Shoplifting 0 0 0 0 Theft From Building 83 20 3 3 Theft From Building 0 0 0 0 Theft From Motor Vehicle 39 6 1 0 Theft of Motor Vehicle Parts 5 2 0 0 Theft - All Other Larceny 53 15 3 3 Crimes Against Society Drug/Narcotic Violations 84 83 54 5 Drug/Narcotic Equipment Violations 35 34 9 6 Gambling - Betting/Wagering 0 0 0 0 Gambling - Equipment Violations 0	Motor Vehicle Theft	23	8	2	3
Theft - Pocket-picking 3 0 0 Theft - Purse Snatching 0 0 0 Theft - Shoplifting 0 0 0 Theft From Building 83 20 3 Theft From Coin Machine 0 0 0 Theft From Motor Vehicle 39 6 1 Theft of Motor Vehicle Parts 5 2 0 Theft - All Other Larceny 53 15 3 Trimes Against Society Drug/Narcotic Violations 84 83 54 Drug/Narcotic Equipment Violations 35 34 9 Gambling - Betting/Wagering 0 0 0 Gambling - Equipment Violations 0 0 0 Gambling - Sports Tampering 0 0 0 Pornography/Obscene Material 0 0 0 Prostitution Assisting/Promoting 0 0 0	Robbery	0	0	0	0
Theft - Pocket-picking 3 0 0 Theft - Purse Snatching 0 0 0 Theft - Shoplifting 0 0 0 Theft From Building 83 20 3 Theft From Coin Machine 0 0 0 Theft From Motor Vehicle 39 6 1 Theft of Motor Vehicle Parts 5 2 0 Theft - All Other Larceny 53 15 3 Trimes Against Society Drug/Narcotic Violations 84 83 54 Drug/Narcotic Equipment Violations 35 34 9 Gambling - Betting/Wagering 0 0 0 Gambling - Equipment Violations 0 0 0 Gambling - Sports Tampering 0 0 0 Pornography/Obscene Material 0 0 0 Prostitution Assisting/Promoting 0 0 0	Stolen Property Offenses	0	0	0	0
Theft - Purse Snatching 0 0 0 0 Theft - Shoplifting 0 0 0 0 Theft From Building 83 20 3 3 Theft From Coin Machine 0 0 0 0 Theft From Motor Vehicle 39 6 1 0 Theft of Motor Vehicle Parts 5 2 0 0 Theft - All Other Larceny 53 15 3 2 Crimes Against Society Drug/Narcotic Violations 84 83 54 Drug/Narcotic Equipment Violations 35 34 9 Gambling - Betting/Wagering 0 0 0 Gambling - Operating/Promoting 0 0 0 Gambling - Sports Tampering 0 0 0 Pornography/Obscene Material 0 0 0 Prostitution Assisting/Promoting 0 0 0		3	0	0	0
Theft - Shoplifting 0 0 0 0 Theft From Building 83 20 3 3 Theft From Coin Machine 0 0 0 0 Theft From Motor Vehicle 39 6 1 0 Theft of Motor Vehicle Parts 5 2 0 0 Theft - All Other Larceny 53 15 3 3 Crimes Against Society Drug/Narcotic Violations 84 83 54 5 Drug/Narcotic Equipment Violations 35 34 9 9 Gambling - Betting/Wagering 0 0 0 0 Gambling - Operating/Promoting 0 0 0 0 Gambling - Equipment Violations 0 0 0 0 Gambling - Sports Tampering 0 0 0 0 Pornography/Obscene Material 0 0 0 0 Prostitution Assisting/Promoting 0 0 0 0			0	0	0
Theft From Building 83 20 3 Theft From Coin Machine 0 0 0 Theft From Motor Vehicle 39 6 1 Theft of Motor Vehicle Parts 5 2 0 Theft - All Other Larceny 53 15 3 Crimes Against Society Drug/Narcotic Violations 84 83 54 Drug/Narcotic Equipment Violations 35 34 9 Gambling - Betting/Wagering 0 0 0 Gambling - Operating/Promoting 0 0 0 Gambling - Equipment Violations 0 0 0 Gambling - Sports Tampering 0 0 0 Pornography/Obscene Material 0 0 0 Prostitution 0 0 0 Prostitution Assisting/Promoting 0 0 0		0	0	0	0
Theft From Coin Machine 0 0 0 Theft From Motor Vehicle 39 6 1 Theft of Motor Vehicle Parts 5 2 0 Theft - All Other Larceny 53 15 3 Crimes Against Society Drug/Narcotic Violations 84 83 54 Drug/Narcotic Equipment Violations 35 34 9 Gambling - Betting/Wagering 0 0 0 Gambling - Operating/Promoting 0 0 0 Gambling - Equipment Violations 0 0 0 Gambling - Sports Tampering 0 0 0 Pornography/Obscene Material 0 0 0 Prostitution 0 0 0 Prostitution Assisting/Promoting 0 0 0	·	83	20	3	5
Theft From Motor Vehicle 39 6 1 Theft of Motor Vehicle Parts 5 2 0 Theft - All Other Larceny 53 15 3 Crimes Against Society Drug/Narcotic Violations 84 83 54 Drug/Narcotic Equipment Violations 35 34 9 Gambling - Betting/Wagering 0 0 0 Gambling - Operating/Promoting 0 0 0 Gambling - Equipment Violations 0 0 0 Gambling - Sports Tampering 0 0 0 Pornography/Obscene Material 0 0 0 Prostitution 0 0 0 Prostitution Assisting/Promoting 0 0 0			0	0	0
Theft - All Other Larceny 53 15 3 Crimes Against Society Drug/Narcotic Violations 84 83 54 Drug/Narcotic Equipment Violations 35 34 9 Gambling - Betting/Wagering 0 0 0 Gambling - Operating/Promoting 0 0 0 Gambling - Equipment Violations 0 0 0 Gambling - Sports Tampering 0 0 0 Pornography/Obscene Material 0 0 0 Prostitution 0 0 0 Prostitution Assisting/Promoting 0 0 0	Theft From Motor Vehicle	39	6	1	0
Crimes Against Society 84 83 54 Drug/Narcotic Violations 84 83 54 Drug/Narcotic Equipment Violations 35 34 9 Gambling - Betting/Wagering 0 0 0 Gambling - Operating/Promoting 0 0 0 Gambling - Equipment Violations 0 0 0 Gambling - Sports Tampering 0 0 0 Pornography/Obscene Material 0 0 0 Prostitution 0 0 0 Prostitution Assisting/Promoting 0 0 0	Theft of Motor Vehicle Parts	5	2	0	0
Drug/Narcotic Violations 84 83 54 Drug/Narcotic Equipment Violations 35 34 9 Gambling - Betting/Wagering 0 0 0 Gambling - Operating/Promoting 0 0 0 Gambling - Equipment Violations 0 0 0 Gambling - Sports Tampering 0 0 0 Pornography/Obscene Material 0 0 0 Prostitution 0 0 0 Prostitution Assisting/Promoting 0 0 0	Theft - All Other Larceny	53	15	3	2
Drug/Narcotic Equipment Violations 35 34 9 Gambling - Betting/Wagering 0 0 0 Gambling - Operating/Promoting 0 0 0 Gambling - Equipment Violations 0 0 0 Gambling - Sports Tampering 0 0 0 Pornography/Obscene Material 0 0 0 Prostitution 0 0 0 Prostitution Assisting/Promoting 0 0 0	Crimes Against Society				
Gambling - Betting/Wagering 0 0 0 0 Gambling - Operating/Promoting 0 0 0 0 Gambling - Equipment Violations 0 0 0 0 Gambling - Sports Tampering 0 0 0 0 Pornography/Obscene Material 0 0 0 0 Prostitution 0 0 0 0 Prostitution Assisting/Promoting 0 0 0 0	Drug/Narcotic Violations	84	83	54	7
Gambling - Betting/Wagering 0 0 0 0 Gambling - Operating/Promoting 0 0 0 0 Gambling - Equipment Violations 0 0 0 0 Gambling - Sports Tampering 0 0 0 0 Pornography/Obscene Material 0 0 0 0 Prostitution 0 0 0 0 Prostitution Assisting/Promoting 0 0 0 0	Drug/Narcotic Equipment Violations	35	34	9	1
Gambling - Operating/Promoting 0 0 0 Gambling - Equipment Violations 0 0 0 Gambling - Sports Tampering 0 0 0 Pornography/Obscene Material 0 0 0 Prostitution 0 0 0 Prostitution Assisting/Promoting 0 0 0		0	0	0	0
Gambling - Equipment Violations 0 0 0 Gambling - Sports Tampering 0 0 0 Pornography/Obscene Material 0 0 0 Prostitution 0 0 0 Prostitution Assisting/Promoting 0 0 0		0	0	0	0
Gambling - Sports Tampering 0 0 0 0 Pornography/Obscene Material 0 0 0 0 Prostitution 0 0 0 0 Prostitution Assisting/Promoting 0 0 0 0		0	0	0	0
Pornography/Obscene Material 0 0 0 0 Prostitution 0 0 0 0 Prostitution Assisting/Promoting 0 0 0 0		0	0	0	0
Prostitution 0 0 0 0 0 Prostitution Assisting/Promoting 0 0 0 0				0	0
Prostitution Assisting/Promoting 0 0 0					0
			_		0
Weapon Law Violations 8 7 3	Weapon Law Violations	8			1
	-	961	415	156	43



Gibson County Sheriff's Office - 2012

2011 Population Estimate	N/A
Offense Overview	
Offense Total	652
Number Cleared	246
Percent Cleared	37.73 %
Group A Crimes per 100,000 population	N/A
Arrest Overview	
Total Arrests	777
Adult Arrests	770
Juvenile Arrests	7
Unknown Age	0
Arrests per 100,000 population	N/A
Average number offenses/incident	1.12

Domestic Violence Victims		
Offense	Reported	Cleared
Murder	0	0
Aggravated Assault	27	19
Simple Assault	82	65
Intimidation	14	10
Stalking	0	0
Forcible Rape	0	0
Forcible Sodomy	0	0
Sexual Assault W/Object	0	0
Forcible Fondling	0	0
Incest	0	0
Statutory Rape	1	1
Kidnapping/Abduction	3	3
Total	127	98

TIBRS Group B Arrests		
Offense	Adult	Juvenile
Bad Checks	228	0
Curfew/Vagrancy	0	o
Disorderly Conduct	5	o
DUI	35	0
Drunkenness	8	o
Family-Non Violent	11	0
Liquor Law Violations	0	2
Peeping Tom	0	0
Runaway	0	2
Trespass	3	0
All Other Offenses	331	0
Total Group B	621	4

	Offer	nses	Arre	ests
TIBRS Group A Offenses	Reported	Cleared	Adult	Juvenile
Crimes Against Persons				
Murder	0	0	0	0
Negligent Manslaughter	0	0	0	0
Kidnapping/Abduction	4	4	0	0
Forcible Rape	1	0	0	0
Forcible Sodomy	0	0	0	0
Sexual Assault W/Object	1	0	0	0
Forcible Fondling	2	2	0	1
Incest	0	0	0	0
Statutory Rape	1	1	1	0
Aggravated Assault	49	34	17	0
Simple Assault	112	79	43	0
Intimidation	42	31	3	0
Stalking	1	1	0	0
Crimes Against Property				
Arson	0	0	0	0
Bribery	0	0	0	0
Burglary	131	16	16	0
Counterfeiting/Forgery	2	1	0	0
Destruction/Damage/Vandalism	60	8	2	0
Embezzlement	0	0	0	0
Extortion/Blackmail	0	0	0	0
Fraud - False Pretenses	13	1	1	0
Fraud - Credit Card/ATM	1	0	0	0
Fraud - Impersonation	8	1	1	0
Fraud - Welfare	0	0	0	0
Fraud - Wire	0	0	0	0
Motor Vehicle Theft	24	10	6	0
Robbery	2	1	0	0
Stolen Property Offenses	0	0	0	0
Theft - Pocket-picking	0	0	0	0
Theft - Purse Snatching	0	0	0	0
Theft - Shoplifting	0	0	0	0
Theft From Building	39	14	6	1
Theft From Coin Machine	2	0	0	0
Theft From Motor Vehicle	29	13	31	0
Theft of Motor Vehicle Parts	21	2	2	0
Theft - All Other Larceny	89	12	8	0
Crimes Against Society				
Drug/Narcotic Violations	12	11	11	1
Drug/Narcotic Equipment Violations	4	3	0	0
Gambling - Betting/Wagering	0	0	0	0
Gambling - Operating/Promoting	0	0	0	0
Gambling - Equipment Violations	0	0	0	0
Gambling - Sports Tampering	0	0	0	0
Pornography/Obscene Material	2	1	1	0
Prostitution	0	0	0	0
Prostitution Assisting/Promoting	0	0	0	0
Weapon Law Violations	0	0	0	0
Total Group A Offenses	652	246	149	3



Giles County Sheriff's Office - 2012

2011 Population Estimate	N/A
Offense Overview	
Offense Total	617
Number Cleared	216
Percent Cleared	35.01 %
Group A Crimes per 100,000 population	N/A
Arrest Overview	
Total Arrests	796
Adult Arrests	778
Juvenile Arrests	18
Unknown Age	0
Arrests per 100,000 population	N/A
Average number offenses/incident	1.16

Domestic Violence Victims		
Offense	Reported	Cleared
Murder	0	0
Aggravated Assault	15	11
Simple Assault	106	84
Intimidation	2	2
Stalking	0	0
Forcible Rape	1	0
Forcible Sodomy	1	0
Sexual Assault W/Object	0	0
Forcible Fondling	4	0
Incest	0	0
Statutory Rape	0	0
Kidnapping/Abduction	0	0
Total	129	97

TIBRS Group B Arrests		
Offense	Adult	Juvenile
Bad Checks	11	0
Curfew/Vagrancy	0	0
Disorderly Conduct	0	2
DUI	14	0
Drunkenness	8	0
Family-Non Violent	0	0
Liquor Law Violations	0	2
Peeping Tom	0	0
Runaway	0	0
Trespass	3	0
All Other Offenses	616	8
Total Group B	652	12

	Offenses		Arrests	
TIBRS Group A Offenses	Reported	Cleared	Adult	Juvenile
Crimes Against Persons				
Murder	0	0	0	0
Negligent Manslaughter	0	0	0	0
Kidnapping/Abduction	1	0	0	0
Forcible Rape	3	0	0	0
Forcible Sodomy	1	0	0	0
Sexual Assault W/Object	0	0	0	0
Forcible Fondling	5	0	0	0
Incest	0	0	0	0
Statutory Rape	1	0	0	0
Aggravated Assault	37	26	16	3
Simple Assault	143	110	56	3
Intimidation	5	4	0	0
Stalking	0	0	0	0
Crimes Against Property				
Arson	1	0	0	0
Bribery	0	0	0	0
Burglary	109	6	5	0
Counterfeiting/Forgery	2	0	0	0
Destruction/Damage/Vandalism	86	23	8	0
Embezzlement	0	0	0	0
Extortion/Blackmail	0	0	0	0
Fraud - False Pretenses	3	0	0	0
Fraud - Credit Card/ATM	1	0	0	0
Fraud - Impersonation	1	0	0	0
Fraud - Welfare	0	0	0	0
Fraud - Wire	0	0	0	0
Motor Vehicle Theft	8	1	1	0
Robbery	4	1	1	0
Stolen Property Offenses	1	0	0	0
Theft - Pocket-picking	0	0	0	0
Theft - Purse Snatching	0	0	0	0
Theft - Shoplifting	0	0	0	0
Theft From Building	114	7	4	0
Theft From Coin Machine	0	0	0	0
Theft From Motor Vehicle	13	0	0	0
Theft of Motor Vehicle Parts	3	1	1	0
Theft - All Other Larceny	20	5	8	0
Crimes Against Society				
Drug/Narcotic Violations	35	18	20	0
Drug/Narcotic Equipment Violations	15	12	4	0
Gambling - Betting/Wagering	0	0	0	0
Gambling - Detaing/Wagering Gambling - Operating/Promoting	0	0	0	0
Gambling - Equipment Violations		0	0	0
Gambling - Sports Tampering	0	0	0	0
Pornography/Obscene Material	0	0	0	0
Prostitution	0	0	0	0
Prostitution Assisting/Promoting	0	0	0	0
Weapon Law Violations	5	2	2	0
Total Group A Offenses	617	216	126	
Total Group A Offenses	01/	216	126	6



Grainger County Sheriff's Office - 2012

2011 Population Estimate	N/A
Offense Overview	
Offense Total	416
Number Cleared	81
Percent Cleared	19.47 %
Group A Crimes per 100,000 population	N/A
Arrest Overview	
Total Arrests	417
Adult Arrests	409
Juvenile Arrests	8
Unknown Age	0
Arrests per 100,000 population	N/A
Average number offenses/incident	1.06

Domestic Violence Victims		
Offense	Reported	Cleared
Murder	0	0
Aggravated Assault	6	6
Simple Assault	54	33
Intimidation	0	0
Stalking	0	0
Forcible Rape	0	0
Forcible Sodomy	0	0
Sexual Assault W/Object	0	0
Forcible Fondling	0	0
Incest	0	0
Statutory Rape	0	0
Kidnapping/Abduction	0	0
Total	60	39

TIBRS Group B Arrests		
Offense	Adult	Juvenile
Bad Checks	11	0
Curfew/Vagrancy	0	0
Disorderly Conduct	4	0
DUI	19	0
Drunkenness	19	0
Family-Non Violent	5	0
Liquor Law Violations	5	2
Peeping Tom	0	0
Runaway	0	2
Trespass	17	1
All Other Offenses	258	0
Total Group B	338	5

	Offenses		Arrests	
TIBRS Group A Offenses	Reported	Cleared	Adult	Juvenile
Crimes Against Persons				
Murder	0	0	0	0
Negligent Manslaughter	0	0	0	0
Kidnapping/Abduction	0	0	0	0
Forcible Rape	2	0	0	0
Forcible Sodomy	0	0	0	0
Sexual Assault W/Object	0	0	0	0
Forcible Fondling	1	1	0	1
Incest	0	0	0	0
Statutory Rape	0	0	0	0
Aggravated Assault	13	8	7	0
Simple Assault	65	37	35	2
Intimidation	0	0	0	0
Stalking	0	0	0	0
Crimes Against Property				
Arson	0	0	0	0
Bribery	0	0	0	0
Burglary	63	5	6	0
Counterfeiting/Forgery	2	0	0	0
Destruction/Damage/Vandalism	29	3	2	0
Embezzlement	0	0	0	0
Extortion/Blackmail	0	0	0	0
Fraud - False Pretenses	0	0	0	0
Fraud - Credit Card/ATM	1	0	0	0
Fraud - Impersonation	1	0	0	0
Fraud - Welfare	0	0	0	0
Fraud - Wire	0	0	0	0
Motor Vehicle Theft	13	0	0	0
Robbery	2	1	1	0
Stolen Property Offenses	0	0	0	0
Theft - Pocket-picking	2	0	0	0
Theft - Purse Snatching	1	0	0	0
Theft - Shoplifting	1	0	0	0
Theft From Building	25	2	2	0
Theft From Coin Machine	1	0	0	0
Theft From Motor Vehicle	9	1	1	0
Theft of Motor Vehicle Parts	3	0	0	0
Theft - All Other Larceny	163	4	4	0
Crimes Against Society				
Drug/Narcotic Violations	11	11	11	0
Drug/Narcotic Equipment Violations	5	5	2	0
Gambling - Betting/Wagering	0	0	0	0
Gambling - Operating/Promoting	0	0	0	0
Gambling - Equipment Violations	0	0	0	0
Gambling - Sports Tampering	0	0	0	0
Pornography/Obscene Material	0	0	0	0
Prostitution	0	0	0	0
Prostitution Assisting/Promoting	0	0	0	0
Weapon Law Violations	3	3	0	0
Total Group A Offenses	416	81	71	3



Greene County Sheriff's Office - 2012

2011 Population Estimate	N/A
Offense Overview	
Offense Total	2,224
Number Cleared	553
Percent Cleared	24.87 %
Group A Crimes per 100,000 population	N/A
Arrest Overview	
Total Arrests	1,271
Adult Arrests	1,219
Juvenile Arrests	52
Unknown Age	0
Arrests per 100,000 population	N/A
Average number offenses/incident	1.12

Domestic Violence Victims		
Offense	Reported	Cleared
Murder	0	0
Aggravated Assault	56	28
Simple Assault	202	111
Intimidation	17	8
Stalking	1	0
Forcible Rape	2	0
Forcible Sodomy	0	0
Sexual Assault W/Object	0	0
Forcible Fondling	4	3
Incest	0	0
Statutory Rape	0	0
Kidnapping/Abduction	2	1
Total	284	151

TIBRS Group B Arrests		
Offense	Adult	Juvenile
Bad Checks	32	0
Curfew/Vagrancy	0	0
Disorderly Conduct	23	0
DUI	80	0
Drunkenness	44	1
Family-Non Violent	45	0
Liquor Law Violations	8	1
Peeping Tom	0	0
Runaway	0	26
Trespass	14	1
All Other Offenses	576	4
Total Group B	822	33

	Offenses		Arrests	
TIBRS Group A Offenses	Reported	Cleared	Adult	Juvenile
Crimes Against Persons				
Murder	4	4	5	0
Negligent Manslaughter	0	0	0	0
Kidnapping/Abduction	2	1	1	0
Forcible Rape	10	2	1	0
Forcible Sodomy	0	0	0	0
Sexual Assault W/Object	0	0	0	0
Forcible Fondling	13	5	5	0
Incest	0	0	0	0
Statutory Rape	3	1	0	0
Aggravated Assault	117	46	29	4
Simple Assault	305	135	110	9
Intimidation	47	13	13	0
Stalking	3	1	1	0
Crimes Against Property				
Arson	11	0	0	0
Bribery	0	0	0	0
Burglary	430	47	52	0
Counterfeiting/Forgery	20	1	0	0
Destruction/Damage/Vandalism	289	17	9	1
Embezzlement	7	3	1	0
Extortion/Blackmail	1	1	1	0
Fraud - False Pretenses	82	26	5	0
Fraud - Credit Card/ATM	18	3	1	0
Fraud - Impersonation	4	2	2	0
Fraud - Welfare	0	0	0	0
Fraud - Wire	1	1	0	0
Motor Vehicle Theft	86	25	17	5
Robbery	24	7	8	0
Stolen Property Offenses	0	0	0	0
Theft - Pocket-picking	0	0	0	0
Theft - Purse Snatching	0	0	0	0
Theft - Shoplifting	14	6	7	0
Theft From Building	237	40	19	0
Theft From Coin Machine	2	0	0	0
Theft From Motor Vehicle	74	2	2	0
Theft of Motor Vehicle Parts	61	6	3	0
Theft - All Other Larceny	191	14	6	0
Crimes Against Society				
Drug/Narcotic Violations	70	61	62	0
Drug/Narcotic Equipment Violations	90	78	35	0
Gambling - Betting/Wagering	0	0	0	0
Gambling - Operating/Promoting	0	0	0	0
Gambling - Equipment Violations	0	0	0	0
Gambling - Sports Tampering	0	0	0	О
Pornography/Obscene Material	1	0	0	0
Prostitution	0	0	0	0
Prostitution Assisting/Promoting	0	0	0	0
Weapon Law Violations	7	5	2	0
Total Group A Offenses	2,224	553	397	19
	_, '			



Grundy County Sheriff's Office - 2012

2011 Population Estimate	N/A
Offense Overview	
Offense Total	992
Number Cleared	362
Percent Cleared	36.49 %
Group A Crimes per 100,000 population	N/A
Arrest Overview	
Total Arrests	456
Adult Arrests	452
Juvenile Arrests	4
Unknown Age	0
Arrests per 100,000 population	N/A
Average number offenses/incident	1.31

Domestic Violence Victims		
Offense	Reported	Cleared
Murder	0	0
Aggravated Assault	52	39
Simple Assault	86	34
Intimidation	23	2
Stalking	2	0
Forcible Rape	2	0
Forcible Sodomy	0	0
Sexual Assault W/Object	0	0
Forcible Fondling	0	0
Incest	0	0
Statutory Rape	0	0
Kidnapping/Abduction	0	0
Total	165	75

TIBRS Group B Arrests		
Offense	Adult	Juvenile
Bad Checks	0	0
Curfew/Vagrancy	0	0
Disorderly Conduct	5	1
DUI	37	0
Drunkenness	17	0
Family-Non Violent	0	0
Liquor Law Violations	5	0
Peeping Tom	0	0
Runaway	0	0
Trespass	4	0
All Other Offenses	118	0
Total Group B	186	1

	Offenses		Arrests	
TIBRS Group A Offenses	Reported	Cleared	Adult	Juvenile
Crimes Against Persons				
Murder	3	3	3	0
Negligent Manslaughter	0	0	0	0
Kidnapping/Abduction	0	0	0	0
Forcible Rape	4	0	0	0
Forcible Sodomy	0	0	0	0
Sexual Assault W/Object	0	0	0	0
Forcible Fondling	1	1	0	0
Incest	0	0	0	0
Statutory Rape	0	0	0	0
Aggravated Assault	104	79	55	1
Simple Assault	126	57	46	1
Intimidation	60	4	4	0
Stalking	9	0	0	0
Crimes Against Property				
Arson	11	0	0	0
Bribery	0	0	0	0
Burglary	144	12	10	0
Counterfeiting/Forgery	12	1	1	0
Destruction/Damage/Vandalism	125	16	2	0
Embezzlement	0	0	0	0
Extortion/Blackmail	0	0	0	0
Fraud - False Pretenses	2	0	0	0
Fraud - Credit Card/ATM	6	0	0	0
Fraud - Impersonation	0	0	0	0
Fraud - Welfare	0	0	0	0
Fraud - Wire	0	0	0	0
Motor Vehicle Theft	62	5	4	0
Robbery	1	0	0	0
Stolen Property Offenses	0	0	0	0
Theft - Pocket-picking	1	0	0	0
Theft - Purse Snatching	3	0	0	0
Theft - Shoplifting	2	2	2	0
Theft From Building	7	0	0	0
Theft From Coin Machine	0	0	0	0
Theft From Motor Vehicle	30	3	2	0
Theft of Motor Vehicle Parts	1	0	0	0
Theft - All Other Larceny	105	14	14	0
Crimes Against Society				
Drug/Narcotic Violations	87	84	104	1
Drug/Narcotic Equipment Violations	58	55	10	0
Gambling - Betting/Wagering	0	0	0	0
Gambling - Operating/Promoting	0	0	0	0
Gambling - Equipment Violations	0	0	0	0
Gambling - Sports Tampering	0	0	0	0
Pornography/Obscene Material	1	0	0	0
Prostitution	0	0	0	0
Prostitution Assisting/Promoting	0	0	0	0
Weapon Law Violations	27	26	9	0
Total Group A Offenses	992	362	266	3



Hamblen County Sheriff's Office - 2012

2011 Population Estimate	N/A
Offense Overview	
Offense Total	1,338
Number Cleared	690
Percent Cleared	51.57 %
Group A Crimes per 100,000 population	N/A
Arrest Overview	
Total Arrests	2,094
Adult Arrests	2,054
Juvenile Arrests	40
Unknown Age	0
Arrests per 100,000 population	N/A
Average number offenses/incident	1.14

Domestic Violence Victims		
Offense	Reported	Cleared
Murder	0	0
Aggravated Assault	34	26
Simple Assault	106	90
Intimidation	20	11
Stalking	0	o
Forcible Rape	1	o
Forcible Sodomy	0	o
Sexual Assault W/Object	0	0
Forcible Fondling	1	1
Incest	0	0
Statutory Rape	1	1
Kidnapping/Abduction	1	1
Total	164	130

TIBRS Group B Arrests		
Offense	Adult	Juvenile
Bad Checks	26	0
Curfew/Vagrancy	0	0
Disorderly Conduct	7	2
DUI	50	0
Drunkenness	58	1
Family-Non Violent	99	0
Liquor Law Violations	6	0
Peeping Tom	0	0
Runaway	0	16
Trespass	12	0
All Other Offenses	1,304	1
Total Group B	1,562	20

	Offenses		Arrests	
TIBRS Group A Offenses	Reported	Cleared	Adult	Juvenile
Crimes Against Persons				
Murder	0	0	0	0
Negligent Manslaughter	0	0	0	0
Kidnapping/Abduction	1	1	0	0
Forcible Rape	4	3	0	0
Forcible Sodomy	0	0	0	0
Sexual Assault W/Object	0	0	0	0
Forcible Fondling	4	2	0	0
Incest	0	0	0	0
Statutory Rape	3	3	3	0
Aggravated Assault	69	52	38	2
Simple Assault	162	130	96	12
Intimidation	44	17	4	0
Stalking	2	0	0	0
Crimes Against Property				
Arson	8	2	3	0
Bribery	0	0	0	0
Burglary	187	41	42	1
Counterfeiting/Forgery	10	8	8	0
Destruction/Damage/Vandalism	138	37	13	1
Embezzlement	3	1	0	0
Extortion/Blackmail	0	0	0	0
Fraud - False Pretenses	14	8	3	0
Fraud - Credit Card/ATM	5	2	1	0
Fraud - Impersonation	16	7	6	0
Fraud - Welfare	0	0	0	0
Fraud - Wire	0	0	0	0
Motor Vehicle Theft	30	11	7	1
Robbery	13	8	10	0
Stolen Property Offenses	2	2	2	0
Theft - Pocket-picking	1	0	0	0
Theft - Purse Snatching	0	0	0	0
Theft - Shoplifting	0	0	0	0
Theft From Building	144	71	54	0
Theft From Coin Machine	0	0	0	0
Theft From Motor Vehicle	91	43	21	0
Theft of Motor Vehicle Parts	46	5	2	0
Theft - All Other Larceny	122	24	19	0
Crimes Against Society				
Drug/Narcotic Violations	161	159	145	3
Drug/Narcotic Equipment Violations	35	35	9	0
Gambling - Betting/Wagering	0	0	0	0
Gambling - Operating/Promoting	2	2	3	0
Gambling - Equipment Violations	1	1	0	0
Gambling - Sports Tampering	0	0	0	0
Pornography/Obscene Material	3	1	0	0
Prostitution	0	0	0	0
Prostitution Assisting/Promoting	0	0	0	0
Weapon Law Violations	17	14	3	0
Total Group A Offenses	1,338	690	492	20



Hamilton County Sheriff's Office - 2012

2011 Population Estimate	N/A
Offense Overview	
Offense Total	4,634
Number Cleared	1,886
Percent Cleared	40.70 %
Group A Crimes per 100,000 population	N/A
Arrest Overview	
Total Arrests	5,915
Adult Arrests	5,564
Juvenile Arrests	351
Unknown Age	0
Arrests per 100,000 population	N/A
Average number offenses/incident	1.17

Domestic Violence Victims		
Offense	Reported	Cleared
Murder	1	1
Aggravated Assault	96	79
Simple Assault	494	263
Intimidation	36	11
Stalking	3	3
Forcible Rape	5	1
Forcible Sodomy	2	0
Sexual Assault W/Object	2	0
Forcible Fondling	10	1
Incest	0	0
Statutory Rape	2	0
Kidnapping/Abduction	3	3
Total	654	362

TIBRS Group B Arrests		
Offense	Adult	Juvenile
Bad Checks	157	0
Curfew/Vagrancy	0	0
Disorderly Conduct	31	84
DUI	213	1
Drunkenness	62	11
Family-Non Violent	494	0
Liquor Law Violations	128	26
Peeping Tom	0	0
Runaway	0	9
Trespass	15	2
All Other Offenses	3,192	11
Total Group B	4,292	144

	Offenses		Arrests	
TIBRS Group A Offenses	Reported	Cleared	Adult	Juvenile
Crimes Against Persons				
Murder	2	1	0	0
Negligent Manslaughter	1	1	0	0
Kidnapping/Abduction	8	4	5	1
Forcible Rape	20	1	2	0
Forcible Sodomy	4	1	0	0
Sexual Assault W/Object	3	1	0	0
Forcible Fondling	47	19	3	4
Incest	0	0	0	0
Statutory Rape	5	2	3	0
Aggravated Assault	211	157	100	13
Simple Assault	796	448	278	64
Intimidation	91	30	8	1
Stalking	7	5	3	0
Crimes Against Property				
Arson	4	0	0	0
Bribery	0	0	0	0
Burglary	623	53	62	9
Counterfeiting/Forgery	15	7	12	1
Destruction/Damage/Vandalism	370	68	21	5
Embezzlement	3	2	2	0
Extortion/Blackmail	0	0	0	0
Fraud - False Pretenses	44	10	8	0
Fraud - Credit Card/ATM	15	2	3	0
Fraud - Impersonation	14	5	7	0
Fraud - Welfare	0	0	0	0
Fraud - Wire	2	0	0	0
Motor Vehicle Theft	115	19	17	1
Robbery	17	9	9	2
Stolen Property Offenses	12	12	12	1
Theft - Pocket-picking	1	0	0	0
Theft - Purse Snatching	2	0	0	0
Theft - Shoplifting	52	21	19	0
Theft From Building	285	54	32	6
Theft From Coin Machine	4	0	0	0
Theft From Motor Vehicle	384	25	16	5
Theft of Motor Vehicle Parts	82	3	3	0
Theft - All Other Larceny	319	37	33	2
Crimes Against Society				
Drug/Narcotic Violations	612	506	463	66
Drug/Narcotic Equipment Violations	386	323	136	
Gambling - Betting/Wagering	0	0	0	0
Gambling - Operating/Promoting	0	0	0	0
Gambling - Equipment Violations	0	0	0	
Gambling - Sports Tampering	0	0	0	0
Pornography/Obscene Material	10	3	0	2
Prostitution	0	0	0	0
Prostitution Assisting/Promoting	1	0	0	0
Weapon Law Violations	67	57	15	18
Total Group A Offenses	4,634	1,886	1,272	207



Hancock County Sheriff's Office - 2012

2011 Population Estimate	N/A
Offense Overview	
Offense Total	239
Number Cleared	96
Percent Cleared	40.17 %
Group A Crimes per 100,000 population	N/A
Arrest Overview	
Total Arrests	166
Adult Arrests	164
Juvenile Arrests	2
Unknown Age	0
Arrests per 100,000 population	N/A
Average number offenses/incident	1.25

Domestic Violence Victims		
Offense	Reported	Cleared
Murder	0	0
Aggravated Assault	4	4
Simple Assault	8	6
Intimidation	0	0
Stalking	0	0
Forcible Rape	0	0
Forcible Sodomy	0	0
Sexual Assault W/Object	0	0
Forcible Fondling	1	1
Incest	1	0
Statutory Rape	0	0
Kidnapping/Abduction	0	0
Total	14	11

TIBRS Group B Arrests		
Offense	Adult	Juvenile
Bad Checks	0	0
Curfew/Vagrancy	0	0
Disorderly Conduct	1	0
DUI	17	0
Drunkenness	5	0
Family-Non Violent	2	0
Liquor Law Violations	2	0
Peeping Tom	0	0
Runaway	0	0
Trespass	0	0
All Other Offenses	55	1
Total Group B	82	1

	Offenses		Arrests	
TIBRS Group A Offenses	Reported	Cleared	Adult	Juvenile
Crimes Against Persons				
Murder	0	0	0	0
Negligent Manslaughter	0	0	0	0
Kidnapping/Abduction	0	0	0	0
Forcible Rape	0	0	0	0
Forcible Sodomy	1	0	0	0
Sexual Assault W/Object	1	1	1	0
Forcible Fondling	2	1	1	0
Incest	1	0	0	0
Statutory Rape	1	0	0	0
Aggravated Assault	16	10	8	0
Simple Assault	23	12	10	0
Intimidation	2	0	0	0
Stalking	1	0	0	0
Crimes Against Property				
Arson	0	0	0	0
Bribery	0	0	0	0
Burglary	39	8	9	0
Counterfeiting/Forgery	3	3	3	0
Destruction/Damage/Vandalism	37	7	4	0
Embezzlement	0	0	0	0
Extortion/Blackmail		0	0	0
Fraud - False Pretenses		0	0	0
Fraud - Credit Card/ATM	2	0	0	0
Fraud - Impersonation	3	1	1	0
Fraud - Welfare		0	0	0
Fraud - Wire		0	0	0
Motor Vehicle Theft	7	3	4	0
	0	0		0
Robbery Stalen Branerty Offenses			0	
Stolen Property Offenses	0	0	0	0
Theft - Pocket-picking	0	0	0	0
Theft - Purse Snatching	0	0	0	0
Theft - Shoplifting	0	0	0	0
Theft From Building	14	2	3	0
Theft From Coin Machine	1	0	0	0
Theft From Motor Vehicle	3	0	0	0
Theft of Motor Vehicle Parts	3	1	0	0
Theft - All Other Larceny Crimes Against Society	43	12	14	0
	20	00	04	1
Drug/Narcotic Violations	22	22	21	1
Drug/Narcotic Equipment Violations	11	11	2	0
Gambling - Betting/Wagering	0	0	0	0
Gambling - Operating/Promoting	0	0	0	0
Gambling - Equipment Violations	0	0	0	0
Gambling - Sports Tampering	0	0	0	0
Pornography/Obscene Material	0	0	0	0
Prostitution	0	0	0	0
Prostitution Assisting/Promoting	0	0	0	0
Weapon Law Violations	2	2	1	0
Total Group A Offenses	239	96	82	1



Hardeman County Sheriff's Office - 2012

2011 Population Estimate	N/A
Offense Overview	
Offense Total	848
Number Cleared	385
Percent Cleared	45.40 %
Group A Crimes per 100,000 population	N/A
Arrest Overview	
Total Arrests	823
Adult Arrests	788
Juvenile Arrests	35
Unknown Age	0
Arrests per 100,000 population	N/A
Average number offenses/incident	1.13

Domestic Violence Victims		
Offense	Reported	Cleared
Murder	1	1
Aggravated Assault	38	36
Simple Assault	81	71
Intimidation	19	9
Stalking	4	4
Forcible Rape	0	0
Forcible Sodomy	0	0
Sexual Assault W/Object	0	0
Forcible Fondling	4	1
Incest	0	0
Statutory Rape	1	1
Kidnapping/Abduction	3	3
Total	151	126

TIBRS Group B Arrests		
Offense	Adult	Juvenile
Bad Checks	8	0
Curfew/Vagrancy	0	0
Disorderly Conduct	4	2
DUI	30	0
Drunkenness	11	1
Family-Non Violent	25	0
Liquor Law Violations	2	0
Peeping Tom	0	0
Runaway	0	0
Trespass	14	0
All Other Offenses	370	0
Total Group B	464	3

	Offenses		Arrests	
TIBRS Group A Offenses	Reported	Cleared	Adult	Juvenile
Crimes Against Persons				
Murder	3	3	0	0
Negligent Manslaughter	0	0	0	О
Kidnapping/Abduction	5	5	4	О
Forcible Rape	3	1	1	О
Forcible Sodomy	0	0	0	О
Sexual Assault W/Object	0	0	0	О
Forcible Fondling	13	8	4	1
Incest	0	0	0	О
Statutory Rape	3	3	3	О
Aggravated Assault	75	63	56	5
Simple Assault	125	94	79	15
Intimidation	54	16	13	1
Stalking	6	5	4	О
Crimes Against Property				
Arson	3	2	4	0
Bribery	0	0	0	0
Burglary	142	24	24	2
Counterfeiting/Forgery	6	3	3	О
Destruction/Damage/Vandalism	91	23	8	3
Embezzlement	1	0	0	О
Extortion/Blackmail	0	0	0	0
Fraud - False Pretenses	3	2	2	О
Fraud - Credit Card/ATM	1	0	0	0
Fraud - Impersonation	9	3	3	0
Fraud - Welfare	0	0	0	О
Fraud - Wire	0	0	0	О
Motor Vehicle Theft	38	5	2	1
Robbery	1	1	0	2
Stolen Property Offenses	2	2	2	О
Theft - Pocket-picking	0	0	0	o
Theft - Purse Snatching	0	0	0	o
Theft - Shoplifting	0	0	0	o
Theft From Building	47	8	6	1
Theft From Coin Machine	3	0	0	o
Theft From Motor Vehicle	24	4	3	o
Theft of Motor Vehicle Parts	17	1	1	o
Theft - All Other Larceny	69	15	18	0
Crimes Against Society				
Drug/Narcotic Violations	73	67	76	1
Drug/Narcotic Equipment Violations	17	17	7	0
Gambling - Betting/Wagering	0	0	0	О
Gambling - Operating/Promoting	0	0	0	О
Gambling - Equipment Violations	0	0	0	О
Gambling - Sports Tampering	0	0	0	О
Pornography/Obscene Material	0	0	0	О
Prostitution	0	0	0	О
Prostitution Assisting/Promoting	0	0	0	О
Weapon Law Violations	14	10	1	О
Total Group A Offenses	848	385	324	32



Hardin County Sheriff's Office - 2012

2011 Population Estimate	N/A
Offense Overview	
Offense Total	807
Number Cleared	334
Percent Cleared	41.39 %
Group A Crimes per 100,000 population	N/A
Arrest Overview	
Total Arrests	921
Adult Arrests	869
Juvenile Arrests	52
Unknown Age	0
Arrests per 100,000 population	N/A
Average number offenses/incident	1.20

Domestic Violence Victims		
Offense	Reported	Cleared
Murder	0	0
Aggravated Assault	22	19
Simple Assault	70	57
Intimidation	11	1
Stalking	0	0
Forcible Rape	1	1
Forcible Sodomy	0	0
Sexual Assault W/Object	0	0
Forcible Fondling	1	0
Incest	0	0
Statutory Rape	0	0
Kidnapping/Abduction	3	2
Total	108	80

TIBRS Group B Arrests		
Offense	Adult	Juvenile
Bad Checks	28	0
Curfew/Vagrancy	0	0
Disorderly Conduct	3	0
DUI	39	0
Drunkenness	35	0
Family-Non Violent	0	0
Liquor Law Violations	1	0
Peeping Tom	0	0
Runaway	0	1
Trespass	9	0
All Other Offenses	482	36
Total Group B	597	37

	Offenses		Arrests	
TIBRS Group A Offenses	Reported	Cleared	Adult	Juvenile
Crimes Against Persons				
Murder	0	0	0	0
Negligent Manslaughter	0	0	0	0
Kidnapping/Abduction	4	3	2	0
Forcible Rape	5	2	0	0
Forcible Sodomy	0	0	0	0
Sexual Assault W/Object	0	0	0	0
Forcible Fondling	5	3	2	1
Incest	0	0	0	0
Statutory Rape	0	0	0	0
Aggravated Assault	52	33	26	0
Simple Assault	94	71	63	1
Intimidation	32	5	4	0
Stalking	0	0	0	0
Crimes Against Property				
Arson	3	0	0	0
Bribery	0	0	0	0
Burglary	152	21	21	0
Counterfeiting/Forgery	7	3	2	0
Destruction/Damage/Vandalism	89	17	12	7
Embezzlement	1	1	2	0
Extortion/Blackmail	0	0	0	0
Fraud - False Pretenses	13	10	7	0
Fraud - Credit Card/ATM	3	1	1	0
Fraud - Impersonation	5	3	3	0
Fraud - Welfare	0	0	0	0
Fraud - Wire	2	0	0	0
Motor Vehicle Theft	31	15	8	1
Robbery	4	1	2	0
Stolen Property Offenses	3	2	2	0
Theft - Pocket-picking	0	0	0	0
Theft - Purse Snatching	0	0	0	0
Theft - Shoplifting	2	2	2	0
Theft From Building	47	12	7	0
Theft From Coin Machine	0	0	0	0
Theft From Motor Vehicle	30	3	3	0
Theft of Motor Vehicle Parts	18	3	2	0
Theft - All Other Larceny	92	13	12	1
Crimes Against Society				
Drug/Narcotic Violations	61	59	65	4
Drug/Narcotic Equipment Violations	38	37	19	0
Gambling - Betting/Wagering	0	0	0	0
Gambling - Operating/Promoting	0	0	0	0
Gambling - Equipment Violations		0	0	0
Gambling - Sports Tampering		0	0	0
Pornography/Obscene Material		0	0	
Prostitution	0	0	0	
Prostitution Assisting/Promoting	0	0	0	
Weapon Law Violations	14	14	5	
Total Group A Offenses	807	334	272	15
Total Group A Offenses	807	334	212	l ¹³



Hawkins County Sheriff's Office - 2012

2011 Population Estimate	N/A
Offense Overview	
Offense Total	1,686
Number Cleared	274
Percent Cleared	16.25 %
Group A Crimes per 100,000 population	N/A
Arrest Overview	
Total Arrests	1,346
Adult Arrests	1,331
Juvenile Arrests	15
Unknown Age	0
Arrests per 100,000 population	N/A
Average number offenses/incident	1.04

Domestic Violence Victims		
Offense	Reported	Cleared
Murder	0	0
Aggravated Assault	6	2
Simple Assault	85	27
Intimidation	26	0
Stalking	1	0
Forcible Rape	0	0
Forcible Sodomy	0	0
Sexual Assault W/Object	0	0
Forcible Fondling	1	0
Incest	1	0
Statutory Rape	0	0
Kidnapping/Abduction	0	0
Total	120	29

TIBRS Group B Arrests		
Offense	Adult	Juvenile
Bad Checks	5	0
Curfew/Vagrancy	0	0
Disorderly Conduct	3	0
DUI	95	0
Drunkenness	56	1
Family-Non Violent	39	0
Liquor Law Violations	0	0
Peeping Tom	0	0
Runaway	0	1
Trespass	7	0
All Other Offenses	858	9
Total Group B	1,063	11

	Offenses		Arrests	
TIBRS Group A Offenses	Reported	Cleared	Adult	Juvenile
Crimes Against Persons				
Murder	2	0	0	0
Negligent Manslaughter	0	0	0	0
Kidnapping/Abduction	1	0	0	0
Forcible Rape	8	1	0	0
Forcible Sodomy	0	0	0	0
Sexual Assault W/Object	0	0	0	0
Forcible Fondling	3	0	0	0
Incest	1	0	0	0
Statutory Rape	1	0	0	0
Aggravated Assault	47	12	10	0
Simple Assault	262	90	85	2
Intimidation	167	2	1	0
Stalking	3	0	0	0
Crimes Against Property				
Arson	6	0	0	0
Bribery	0	0	0	0
Burglary	241	3	3	1
Counterfeiting/Forgery	5	0	0	0
Destruction/Damage/Vandalism	252	29	27	0
Embezzlement	0	0	0	0
Extortion/Blackmail	0	0	0	0
Fraud - False Pretenses	0	0	0	0
Fraud - Credit Card/ATM	9	0	0	0
Fraud - Impersonation	0	0	0	0
Fraud - Welfare	0	0	0	0
Fraud - Wire	0	0	0	0
Motor Vehicle Theft	49	3	2	0
Robbery	6	2	1	0
Stolen Property Offenses	0	0	0	0
Theft - Pocket-picking	0	0	0	0
Theft - Purse Snatching	0	0	0	0
Theft - Shoplifting	3	0	0	0
Theft From Building	51	0	0	0
Theft From Coin Machine	1	0	0	0
Theft From Motor Vehicle	56	2	2	0
Theft of Motor Vehicle Parts	2	0	0	0
Theft - All Other Larceny	383	10	8	0
Crimes Against Society				
Drug/Narcotic Violations	93	91	107	1
Drug/Narcotic Equipment Violations	31	29	22	0
Gambling - Betting/Wagering	0	0	0	0
Gambling - Operating/Promoting	0	0	0	0
Gambling - Equipment Violations	0	0	0	0
Gambling - Sports Tampering	0	0	0	0
Pornography/Obscene Material	2	0	0	0
Prostitution	0	0	0	0
Prostitution Assisting/Promoting	0	0	0	0
Weapon Law Violations	1	0	0	0
Total Group A Offenses	1,686	274	268	4



Data appears low for 2012. Check www.tncrimeonline.com for updates.

Haywood County Sheriff's Office - 2012

2011 Population Estimate	N/A
Offense Overview	
Offense Total	526
Number Cleared	131
Percent Cleared	24.90 %
Group A Crimes per 100,000 population	N/A
Arrest Overview	
Total Arrests	703
Adult Arrests	695
Juvenile Arrests	8
Unknown Age	0
Arrests per 100,000 population	N/A
Average number offenses/incident	1.16

Domestic Violence Victims		
Offense	Reported	Cleared
Murder	0	0
Aggravated Assault	11	9
Simple Assault	64	27
Intimidation	10	1
Stalking	1	1
Forcible Rape	0	0
Forcible Sodomy	0	0
Sexual Assault W/Object	0	0
Forcible Fondling	2	0
Incest	0	0
Statutory Rape	0	0
Kidnapping/Abduction	0	0
Total	88	38

TIBRS Group B Arrests		
Offense	Adult	Juvenile
Bad Checks	17	0
Curfew/Vagrancy	0	0
Disorderly Conduct	1	0
DUI	6	0
Drunkenness	1	0
Family-Non Violent	121	0
Liquor Law Violations	0	0
Peeping Tom	0	0
Runaway	0	3
Trespass	3	0
All Other Offenses	439	5
Total Group B	588	8

	Offenses		Arrests	
TIBRS Group A Offenses	Reported	Cleared	Adult	Juvenile
Crimes Against Persons				
Murder	0	0	0	0
Negligent Manslaughter	0	0	0	0
Kidnapping/Abduction	1	0	0	0
Forcible Rape	4	1	1	0
Forcible Sodomy	0	0	0	0
Sexual Assault W/Object	0	0	0	0
Forcible Fondling	6	4	4	0
Incest	0	0	0	0
Statutory Rape	0	0	0	0
Aggravated Assault	30	15	15	0
Simple Assault	107	45	37	0
Intimidation	24	2	1	0
Stalking	2	1	1	0
Crimes Against Property				
Arson	3	1	1	0
Bribery	0	0	0	0
Burglary	84	10	10	0
Counterfeiting/Forgery	4	2	0	0
Destruction/Damage/Vandalism	82	9	1	0
Embezzlement	0	0	0	0
Extortion/Blackmail	0	0	0	0
Fraud - False Pretenses	1	0	0	0
Fraud - Credit Card/ATM	2	0	0	0
Fraud - Impersonation	3	0	0	0
Fraud - Welfare	0	0	0	0
Fraud - Wire	1	0	0	0
Motor Vehicle Theft	15	4	4	0
Robbery	2	0	0	0
Stolen Property Offenses	0	0	0	0
Theft - Pocket-picking	1	0	0	0
Theft - Purse Snatching	0	0	0	0
Theft - Shoplifting	0	0	0	0
Theft From Building	14	1	2	0
Theft From Coin Machine	0	0	0	0
Theft From Motor Vehicle	12	1	2	0
Theft of Motor Vehicle Parts	25	0	0	0
Theft - All Other Larceny	79	16	13	0
Crimes Against Society				
Drug/Narcotic Violations	15	10	10	0
Drug/Narcotic Equipment Violations	8	8	5	0
Gambling - Betting/Wagering	0	0	0	0
Gambling - Detaing/Wagering Gambling - Operating/Promoting	0	0	0	0
Gambling - Equipment Violations		0	0	0
Gambling - Sports Tampering	0	0	0	0
Pornography/Obscene Material	0	0	0	0
Prostitution	0	0	0	0
Prostitution Assisting/Promoting	0	0	0	0
Weapon Law Violations	1	1	0	0
Total Group A Offenses	526	131	1 07	0
Total Group A Offenses	5∠6	131	107	الا



Henderson County Sheriff's Office - 2012

2011 Population Estimate	N/A
Offense Overview	
Offense Total	1,034
Number Cleared	333
Percent Cleared	32.21 %
Group A Crimes per 100,000 population	N/A
Arrest Overview	
Total Arrests	1,097
Adult Arrests	1,067
Juvenile Arrests	30
Unknown Age	0
Arrests per 100,000 population	N/A
Average number offenses/incident	1.17

Domestic Violence Victims		
Offense	Reported	Cleared
Murder	0	0
Aggravated Assault	24	19
Simple Assault	104	80
Intimidation	29	6
Stalking	0	0
Forcible Rape	3	3
Forcible Sodomy	0	0
Sexual Assault W/Object	0	0
Forcible Fondling	3	0
Incest	0	0
Statutory Rape	0	0
Kidnapping/Abduction	0	0
Total	163	108

TIBRS Group B Arrests		
Offense	Adult	Juvenile
Bad Checks	64	0
Curfew/Vagrancy	0	0
Disorderly Conduct	5	1
DUI	39	0
Drunkenness	50	0
Family-Non Violent	140	0
Liquor Law Violations	2	0
Peeping Tom	0	0
Runaway	0	0
Trespass	3	0
All Other Offenses	522	2
Total Group B	825	3

	Offenses		Arrests	
TIBRS Group A Offenses	Reported	Cleared	Adult	Juvenile
Crimes Against Persons				
Murder	1	1	1	0
Negligent Manslaughter	0	0	0	0
Kidnapping/Abduction	1	1	1	0
Forcible Rape	4	3	1	0
Forcible Sodomy	0	0	0	0
Sexual Assault W/Object	1	0	0	0
Forcible Fondling	6	1	1	0
Incest	0	0	0	0
Statutory Rape	1	0	0	0
Aggravated Assault	52	41	28	2
Simple Assault	158	93	75	11
Intimidation	72	6	2	0
Stalking	1	1	1	0
Crimes Against Property				
Arson	2	1	1	0
Bribery	0	0	0	0
Burglary	135	31	31	2
Counterfeiting/Forgery	33	5	5	1
Destruction/Damage/Vandalism	171	34	9	2
Embezzlement	0	0	0	0
Extortion/Blackmail	0	0	0	0
Fraud - False Pretenses	3	0	0	0
Fraud - Credit Card/ATM	66	0	0	0
Fraud - Impersonation	2	1	1	0
Fraud - Welfare	0	0	0	0
Fraud - Wire	0	0	0	0
Motor Vehicle Theft	27	11	5	0
Robbery	4	1	2	0
Stolen Property Offenses	2	1	0	0
Theft - Pocket-picking	0	0	0	0
Theft - Purse Snatching	0	0	0	0
Theft - Shoplifting	2	1	0	0
Theft From Building	71	13	6	0
Theft From Coin Machine	0	0	0	0
Theft From Motor Vehicle	32	11	4	7
Theft of Motor Vehicle Parts	11	3	1	0
Theft - All Other Larceny	107	21	26	2
Crimes Against Society				
Drug/Narcotic Violations	54	37	40	1
Drug/Narcotic Equipment Violations	13	13	1	0
Gambling - Betting/Wagering	0	0	0	0
Gambling - Operating/Promoting	0	0	0	l
Gambling - Equipment Violations	0	0	0	!
Gambling - Sports Tampering	0	0	0	0
Pornography/Obscene Material	0	0	0	d
Prostitution	0	0	0	0
Prostitution Assisting/Promoting		0	0	
Weapon Law Violations	2	2	0	
Total Group A Offenses	1,034		242	



Henry County Sheriff's Office - 2012

2011 Population Estimate	N/A
Offense Overview	
Offense Total	995
Number Cleared	422
Percent Cleared	42.41 %
Group A Crimes per 100,000 population	N/A
Arrest Overview	
Total Arrests	1,221
Adult Arrests	1,176
Juvenile Arrests	45
Unknown Age	0
Arrests per 100,000 population	N/A
Average number offenses/incident	1.08

Domestic Violence Victims		
Offense	Reported	Cleared
Murder	0	0
Aggravated Assault	9	9
Simple Assault	58	56
Intimidation	11	6
Stalking	1	0
Forcible Rape	1	1
Forcible Sodomy	0	0
Sexual Assault W/Object	0	0
Forcible Fondling	1	0
Incest	0	0
Statutory Rape	1	1
Kidnapping/Abduction	0	0
Total	82	73

TIBRS Group B Arrests		
Offense	Adult	Juvenile
Bad Checks	186	0
Curfew/Vagrancy	0	o
Disorderly Conduct	7	3
DUI	33	o
Drunkenness	33	2
Family-Non Violent	2	0
Liquor Law Violations	17	9
Peeping Tom	0	0
Runaway	0	1
Trespass	3	3
All Other Offenses	490	0
Total Group B	771	18

	Offenses		Arrests	
TIBRS Group A Offenses	Reported	Cleared	Adult	Juvenile
Crimes Against Persons				
Murder	1	1	3	0
Negligent Manslaughter	0	0	0	0
Kidnapping/Abduction	10	10	1	0
Forcible Rape	7	2	2	0
Forcible Sodomy	0	0	0	0
Sexual Assault W/Object	2	2	2	0
Forcible Fondling	8	3	2	1
Incest	0	0	0	0
Statutory Rape	3	3	3	0
Aggravated Assault	31	24	24	1
Simple Assault	109	85	80	5
Intimidation	59	12	10	2
Stalking	5	1	1	0
Crimes Against Property				
Arson	0	0	0	0
Bribery	0	0	0	0
Burglary	129	17	21	0
Counterfeiting/Forgery	4	1	1	0
Destruction/Damage/Vandalism	76	10	11	1
Embezzlement	2	0	0	0
Extortion/Blackmail	0	0	0	0
Fraud - False Pretenses	16	7	7	0
Fraud - Credit Card/ATM	20	1	1	0
Fraud - Impersonation	10	2	2	0
Fraud - Welfare	0	0	0	0
Fraud - Wire	0	0	0	0
Motor Vehicle Theft	17	6	6	0
Robbery	0	0	0	0
Stolen Property Offenses	0	0	0	0
Theft - Pocket-picking	0	0	0	0
Theft - Purse Snatching	0	0	0	0
Theft - Shoplifting	7	3	3	0
Theft From Building	85	9	8	1
Theft From Coin Machine	0	0	0	0
Theft From Motor Vehicle	40	1	1	0
Theft of Motor Vehicle Parts	20	2	2	0
Theft - All Other Larceny	128	16	17	2
Crimes Against Society				
Drug/Narcotic Violations	138	138	176	11
Drug/Narcotic Equipment Violations	60	60	16	2
Gambling - Betting/Wagering	0	0	0	0
Gambling - Operating/Promoting	0	0	0	0
Gambling - Equipment Violations	0	0	0	0
Gambling - Sports Tampering	0	0	0	0
Pornography/Obscene Material	2	0	0	0
Prostitution	0	0	0	0
Prostitution Assisting/Promoting	0	0	0	0
Weapon Law Violations	6	6	5	1
Total Group A Offenses	995	422	405	27



Hickman County Sheriff's Office - 2012

2011 Population Estimate	N/A
Offense Overview	
Offense Total	777
Number Cleared	350
Percent Cleared	45.05 %
Group A Crimes per 100,000 population	N/A
Arrest Overview	
Total Arrests	679
Adult Arrests	668
Juvenile Arrests	11
Unknown Age	0
Arrests per 100,000 population	N/A
Average number offenses/incident	1.13

Domestic Violence Victims		
Offense	Reported	Cleared
Murder	0	0
Aggravated Assault	29	26
Simple Assault	96	80
Intimidation	4	0
Stalking	0	0
Forcible Rape	2	0
Forcible Sodomy	0	0
Sexual Assault W/Object	0	0
Forcible Fondling	4	3
Incest	0	0
Statutory Rape	0	0
Kidnapping/Abduction	3	3
Total	138	112

TIBRS Group B Arrests		
Offense	Adult	Juvenile
Bad Checks	6	0
Curfew/Vagrancy	0	0
Disorderly Conduct	5	0
DUI	39	0
Drunkenness	30	0
Family-Non Violent	71	0
Liquor Law Violations	5	0
Peeping Tom	0	0
Runaway	0	0
Trespass	1	0
All Other Offenses	203	0
Total Group B	360	0

	Offenses		Arrests	
TIBRS Group A Offenses	Reported	Cleared	Adult	Juvenile
Crimes Against Persons				
Murder	0	0	0	0
Negligent Manslaughter	0	0	0	0
Kidnapping/Abduction	4	4	2	0
Forcible Rape	4	0	0	0
Forcible Sodomy	0	0	0	0
Sexual Assault W/Object	0	0	0	0
Forcible Fondling	6	3	2	0
Incest	0	0	0	0
Statutory Rape	4	1	1	0
Aggravated Assault	57	48	46	0
Simple Assault	123	96	91	4
Intimidation	11	3	3	0
Stalking	0	0	0	0
Crimes Against Property				
Arson	0	0	0	0
Bribery	0	0	0	0
Burglary	149	21	18	3
Counterfeiting/Forgery	7	4	6	0
Destruction/Damage/Vandalism	72	9	4	1
Embezzlement	0	0	0	0
Extortion/Blackmail	0	0	0	0
Fraud - False Pretenses	0	0	0	0
Fraud - Credit Card/ATM	1	0	0	0
Fraud - Impersonation	0	0	0	0
Fraud - Welfare	0	0	0	0
Fraud - Wire	0	0	0	0
Motor Vehicle Theft	26	3	1	1
Robbery	3	1	1	0
Stolen Property Offenses	0	0	0	0
Theft - Pocket-picking	0	0	0	0
Theft - Purse Snatching	0	0	0	0
Theft - Shoplifting	9	7	6	1
Theft From Building	8	1	0	0
Theft From Coin Machine	0	0	0	0
Theft From Motor Vehicle	25	1	1	0
Theft of Motor Vehicle Parts	11	0	0	0
Theft - All Other Larceny	109	20	22	0
Crimes Against Society				
Drug/Narcotic Violations	75	65	72	1
Drug/Narcotic Equipment Violations	66	57	27	0
Gambling - Betting/Wagering	0	0	0	0
Gambling - Operating/Promoting	0	0	0	0
Gambling - Equipment Violations	0	0	0	0
Gambling - Sports Tampering	0	0	0	0
Pornography/Obscene Material	0	0	0	0
Prostitution	0	0	0	0
Prostitution Assisting/Promoting	0	0	0	0
Weapon Law Violations	7	6	5	0
Total Group A Offenses	777	350	308	11



Houston County Sheriff's Office - 2012

2011 Population Estimate	N/A
Offense Overview	
Offense Total	266
Number Cleared	138
Percent Cleared	51.88 %
Group A Crimes per 100,000 population	N/A
Arrest Overview	
Total Arrests	362
Adult Arrests	342
Juvenile Arrests	20
Unknown Age	0
Arrests per 100,000 population	N/A
Average number offenses/incident	1.11

Domestic Violence Victims		
Offense	Reported	Cleared
Murder	0	0
Aggravated Assault	15	15
Simple Assault	40	39
Intimidation	8	4
Stalking	0	0
Forcible Rape	0	0
Forcible Sodomy	0	0
Sexual Assault W/Object	0	0
Forcible Fondling	0	0
Incest	0	0
Statutory Rape	1	1
Kidnapping/Abduction	0	0
Total	64	59

TIBRS Group B Arrests		
Offense	Adult	Juvenile
Bad Checks	23	0
Curfew/Vagrancy	0	o
Disorderly Conduct	4	o
DUI	19	o
Drunkenness	9	o
Family-Non Violent	11	0
Liquor Law Violations	16	7
Peeping Tom	0	0
Runaway	0	o
Trespass	3	1
All Other Offenses	135	3
Total Group B	220	11

	Offer	nses	Arre	ests
TIBRS Group A Offenses	Reported	Cleared	Adult	Juvenile
Crimes Against Persons				
Murder	0	0	0	0
Negligent Manslaughter	0	0	0	0
Kidnapping/Abduction	0	0	0	0
Forcible Rape	0	0	0	0
Forcible Sodomy	0	0	0	0
Sexual Assault W/Object	0	0	0	0
Forcible Fondling	3	2	1	0
Incest	0	0	0	0
Statutory Rape	5	5	4	0
Aggravated Assault	28	28	25	0
Simple Assault	59	50	41	8
Intimidation	27	10	9	1
Stalking	0	0	0	0
Crimes Against Property				
Arson	1	1	0	0
Bribery	0	0	0	0
Burglary	31	6	6	0
Counterfeiting/Forgery	6	5	6	0
Destruction/Damage/Vandalism	30	3	1	0
Embezzlement	1	1	1	0
Extortion/Blackmail	0	0	0	0
Fraud - False Pretenses	3	2	0	0
Fraud - Credit Card/ATM	0	0	0	0
Fraud - Impersonation	1	0	0	0
Fraud - Welfare	0	0	0	0
Fraud - Wire	0	0	0	0
Motor Vehicle Theft	8	3	3	0
Robbery	1	1	2	0
Stolen Property Offenses	0	0	0	0
Theft - Pocket-picking	0	0	0	0
Theft - Purse Snatching	0	0	0	0
Theft - Shoplifting	0	0	0	0
Theft From Building	19	4	5	0
Theft From Coin Machine	0	0	0	0
Theft From Motor Vehicle	4	0	0	0
Theft of Motor Vehicle Parts	2	0	0	0
Theft - All Other Larceny	25	6	9	0
Crimes Against Society				
Drug/Narcotic Violations	4	4	5	0
Drug/Narcotic Equipment Violations	6	5	3	0
Gambling - Betting/Wagering	0	0	0	0
Gambling - Operating/Promoting	0	0	0	0
Gambling - Equipment Violations	0	0	0	0
Gambling - Sports Tampering	0	0	0	0
Pornography/Obscene Material	1	1	1	0
Prostitution	0	0	0	0
Prostitution Assisting/Promoting	0	0	0	0
Weapon Law Violations	1	1	0	0
Total Group A Offenses	266	138	122	9



Humphreys County Sheriff's Office - 2012

2011 Population Estimate	N/A
Offense Overview	
Offense Total	380
Number Cleared	148
Percent Cleared	38.95 %
Group A Crimes per 100,000 population	N/A
Arrest Overview	
Total Arrests	359
Adult Arrests	355
Juvenile Arrests	4
Unknown Age	0
Arrests per 100,000 population	N/A
Average number offenses/incident	1.07

Domestic Violence Victims		
Offense	Reported	Cleared
Murder	0	0
Aggravated Assault	15	14
Simple Assault	37	37
Intimidation	6	6
Stalking	1	1
Forcible Rape	0	0
Forcible Sodomy	0	0
Sexual Assault W/Object	0	0
Forcible Fondling	0	0
Incest	0	0
Statutory Rape	0	0
Kidnapping/Abduction	0	0
Total	59	58

TIBRS Group B Arrests		
Offense	Adult	Juvenile
Bad Checks	17	0
Curfew/Vagrancy	0	0
Disorderly Conduct	3	0
DUI	71	0
Drunkenness	0	0
Family-Non Violent	0	0
Liquor Law Violations	17	0
Peeping Tom	0	0
Runaway	0	0
Trespass	4	0
All Other Offenses	111	0
Total Group B	223	0

	Offer	nses	Arre	ests
TIBRS Group A Offenses	Reported	Cleared	Adult	Juvenile
Crimes Against Persons				
Murder	0	0	0	0
Negligent Manslaughter	0	0	0	0
Kidnapping/Abduction	0	0	0	0
Forcible Rape	0	0	0	0
Forcible Sodomy	0	0	0	0
Sexual Assault W/Object	0	0	0	0
Forcible Fondling	0	0	0	0
Incest	0	0	0	0
Statutory Rape	0	0	0	0
Aggravated Assault	23	21	19	0
Simple Assault	43	43	39	0
Intimidation	9	7	6	0
Stalking	1	1	0	1
Crimes Against Property				
Arson	1	0	0	0
Bribery	0	0	0	0
Burglary	54	9	10	0
Counterfeiting/Forgery	1	1	1	0
Destruction/Damage/Vandalism	52	5	6	0
Embezzlement	0	0	0	0
Extortion/Blackmail	0	0	0	0
Fraud - False Pretenses	0	0	0	0
Fraud - Credit Card/ATM	1	0	0	0
Fraud - Impersonation	0	0	0	0
Fraud - Welfare	0	0	0	0
Fraud - Wire	0	0	0	0
Motor Vehicle Theft	5	2	1	0
Robbery	0	0	0	0
Stolen Property Offenses	0	0	0	0
Theft - Pocket-picking	0	0	0	0
Theft - Purse Snatching	0	0	0	0
Theft - Shoplifting	0	0	0	0
Theft From Building	25	1	1	0
Theft From Coin Machine	0	0	0	0
Theft From Motor Vehicle	8	0	0	0
Theft of Motor Vehicle Parts	5	0	0	0
Theft - All Other Larceny	92	7	7	1
Crimes Against Society				
Drug/Narcotic Violations	41	33	33	2
Drug/Narcotic Equipment Violations	19	18	9	0
Gambling - Betting/Wagering	0	0	0	0
Gambling - Operating/Promoting	0	0	0	0
Gambling - Equipment Violations	0	0	0	0
Gambling - Sports Tampering	0	0	0	0
Pornography/Obscene Material	0	0	0	0
Prostitution	0	0	0	0
Prostitution Assisting/Promoting	0	0	0	0
Weapon Law Violations	0	0	0	0
Total Group A Offenses	380	148	132	4



Jackson County Sheriff's Office - 2012

2011 Population Estimate	N/A
Offense Overview	
Offense Total	479
Number Cleared	239
Percent Cleared	49.90 %
Group A Crimes per 100,000 population	N/A
Arrest Overview	
Total Arrests	537
Adult Arrests	532
Juvenile Arrests	5
Unknown Age	0
Arrests per 100,000 population	N/A
Average number offenses/incident	1.17

Domestic Violence Victims		
Offense	Reported	Cleared
Murder	0	0
Aggravated Assault	14	13
Simple Assault	57	50
Intimidation	2	0
Stalking	0	0
Forcible Rape	0	0
Forcible Sodomy	0	0
Sexual Assault W/Object	0	0
Forcible Fondling	0	0
Incest	0	0
Statutory Rape	0	0
Kidnapping/Abduction	0	0
Total	73	63

TIBRS Group B Arrests		
Offense	Adult	Juvenile
Bad Checks	0	0
Curfew/Vagrancy	0	0
Disorderly Conduct	2	0
DUI	27	0
Drunkenness	15	0
Family-Non Violent	4	0
Liquor Law Violations	1	0
Peeping Tom	0	0
Runaway	0	2
Trespass	5	0
All Other Offenses	261	1
Total Group B	315	3

	Offenses		Arrests	
TIBRS Group A Offenses	Reported	Cleared	Adult	Juvenile
Crimes Against Persons				
Murder	0	0	0	0
Negligent Manslaughter	0	0	0	0
Kidnapping/Abduction	0	0	0	0
Forcible Rape	0	0	0	0
Forcible Sodomy	0	0	0	0
Sexual Assault W/Object	0	0	0	0
Forcible Fondling	0	0	0	0
Incest	0	0	0	0
Statutory Rape	0	0	0	0
Aggravated Assault	22	16	15	0
Simple Assault	74	62	52	0
Intimidation	7	2	2	0
Stalking	0	0	0	0
Crimes Against Property				
Arson	3	2	2	0
Bribery	0	0	0	0
Burglary	79	11	22	0
Counterfeiting/Forgery	10	3	0	0
Destruction/Damage/Vandalism	32	5	4	0
Embezzlement	1	1	0	0
Extortion/Blackmail	0	0	0	0
Fraud - False Pretenses	1	1	0	0
Fraud - Credit Card/ATM	5	1	1	0
Fraud - Impersonation	7	7	6	0
Fraud - Welfare	0	0	0	0
Fraud - Wire	2	0	0	0
Motor Vehicle Theft	16	5	4	0
Robbery	1	0	0	0
Stolen Property Offenses	1	1	1	0
Theft - Pocket-picking	0	0	0	0
Theft - Purse Snatching	0	0	0	0
Theft - Shoplifting	2	2	2	0
Theft From Building	38	6	8	0
Theft From Coin Machine	0	0	0	0
Theft From Motor Vehicle	10	0	0	0
Theft of Motor Vehicle Parts	4	2	3	0
Theft - All Other Larceny	57	8	10	0
Crimes Against Society				
Drug/Narcotic Violations	55	53	62	2
Drug/Narcotic Equipment Violations	48	48	22	0
Gambling - Betting/Wagering	0	0	0	0
Gambling - Operating/Promoting	0	0	0	0
Gambling - Equipment Violations	0	0	0	0
Gambling - Sports Tampering	0	0	0	0
Pornography/Obscene Material	0	0	0	0
Prostitution	0	0	0	0
Prostitution Assisting/Promoting	0	0	0	0
Weapon Law Violations	4	3	1	0
Total Group A Offenses	479	239	217	2



Jefferson County Sheriff's Office - 2012

2011 Population Estimate	N/A
Offense Overview	
Offense Total	1,627
Number Cleared	769
Percent Cleared	47.26 %
Group A Crimes per 100,000 population	N/A
Arrest Overview	
Total Arrests	2,200
Adult Arrests	2,115
Juvenile Arrests	85
Unknown Age	0
Arrests per 100,000 population	N/A
Average number offenses/incident	1.17

Domestic Violence Victims		
Offense	Reported	Cleared
Murder	1	1
Aggravated Assault	48	45
Simple Assault	99	87
Intimidation	12	0
Stalking	0	0
Forcible Rape	6	1
Forcible Sodomy	0	0
Sexual Assault W/Object	0	0
Forcible Fondling	5	0
Incest	0	0
Statutory Rape	3	3
Kidnapping/Abduction	1	1
Total	175	138

TIBRS Group B Arrests		
Offense	Adult	Juvenile
Bad Checks	28	0
Curfew/Vagrancy	0	0
Disorderly Conduct	9	4
DUI	64	1
Drunkenness	52	1
Family-Non Violent	1	0
Liquor Law Violations	2	5
Peeping Tom	0	0
Runaway	0	0
Trespass	5	0
All Other Offenses	1,362	13
Total Group B	1,523	24

	Offenses		Arrests	
TIBRS Group A Offenses	Reported	Cleared	Adult	Juvenile
Crimes Against Persons				
Murder	2	2	3	0
Negligent Manslaughter	0	0	0	0
Kidnapping/Abduction	1	1	1	0
Forcible Rape	9	3	2	1
Forcible Sodomy	3	2	0	0
Sexual Assault W/Object	0	0	0	0
Forcible Fondling	7	0	0	0
Incest	0	0	0	0
Statutory Rape	6	6	6	0
Aggravated Assault	89	79	58	3
Simple Assault	142	114	78	16
Intimidation	39	3	0	0
Stalking	0	0	0	0
Crimes Against Property				
Arson	3	2	2	0
Bribery	0	0	0	0
Burglary	314	82	93	0
Counterfeiting/Forgery	6	1	0	0
Destruction/Damage/Vandalism	166	37	7	5
Embezzlement	1	0	0	0
Extortion/Blackmail	0	0	0	0
Fraud - False Pretenses	7	1	0	0
Fraud - Credit Card/ATM	10	1	0	0
Fraud - Impersonation	6	4	4	0
Fraud - Welfare	1	0	0	0
Fraud - Wire	1	0	0	0
Motor Vehicle Theft	45	22	12	2
Robbery	9	5	13	0
Stolen Property Offenses	3	3	1	7
Theft - Pocket-picking	0	0	0	0
Theft - Purse Snatching	1	0	0	0
Theft - Shoplifting	7	4	1	1
Theft From Building	110	43	20	0
Theft From Coin Machine	0	0	0	0
Theft From Motor Vehicle	55	11	6	0
Theft of Motor Vehicle Parts	18	7	8	0
Theft - All Other Larceny	321	97	107	3
Crimes Against Society				
Drug/Narcotic Violations	139	135	129	20
Drug/Narcotic Equipment Violations	100	99	39	1
Gambling - Betting/Wagering	0	0	0	0
Gambling - Operating/Promoting	0	0	0	0
Gambling - Equipment Violations	0	0	0	0
Gambling - Sports Tampering	0	0	0	0
Pornography/Obscene Material	0	0	0	0
Prostitution	0	0	0	0
Prostitution Assisting/Promoting	0	0	0	0
Weapon Law Violations	6	5	2	2
Total Group A Offenses	1,627	769	592	61
	.,02/	. 33	552	١ ٠.



Johnson County Sheriff's Office - 2012

2011 Population Estimate	N/A
Offense Overview	
Offense Total	758
Number Cleared	450
Percent Cleared	59.37 %
Group A Crimes per 100,000 population	N/A
Arrest Overview	
Total Arrests	838
Adult Arrests	823
Juvenile Arrests	15
Unknown Age	0
Arrests per 100,000 population	N/A
Average number offenses/incident	1.25

Domestic Violence Victims		
Offense	Reported	Cleared
Murder	0	0
Aggravated Assault	35	33
Simple Assault	115	108
Intimidation	42	36
Stalking	0	0
Forcible Rape	1	1
Forcible Sodomy	1	0
Sexual Assault W/Object	0	0
Forcible Fondling	8	0
Incest	0	0
Statutory Rape	0	0
Kidnapping/Abduction	5	4
Total	207	182

TIBRS Group B Arrests		
Offense	Adult	Juvenile
Bad Checks	2	0
Curfew/Vagrancy	0	0
Disorderly Conduct	4	0
DUI	67	2
Drunkenness	40	0
Family-Non Violent	22	0
Liquor Law Violations	1	0
Peeping Tom	0	0
Runaway	0	1
Trespass	3	0
All Other Offenses	328	0
Total Group B	467	3

	Offenses		Arrests	
TIBRS Group A Offenses	Reported	Cleared	Adult	Juvenile
Crimes Against Persons				
Murder	2	2	2	0
Negligent Manslaughter	0	0	0	0
Kidnapping/Abduction	5	4	2	0
Forcible Rape	3	3	3	0
Forcible Sodomy	3	0	0	0
Sexual Assault W/Object	0	0	0	0
Forcible Fondling	11	2	2	0
Incest	0	0	0	0
Statutory Rape	1	0	0	0
Aggravated Assault	70	65	49	2
Simple Assault	127	111	97	4
Intimidation	59	43	36	1
Stalking	0	0	0	0
Crimes Against Property				
Arson	2	1	0	1
Bribery	0	0	0	0
Burglary	90	21	22	1
Counterfeiting/Forgery	8	3	3	0
Destruction/Damage/Vandalism	46	15	2	0
Embezzlement	0	0	0	0
Extortion/Blackmail	0	0	0	0
Fraud - False Pretenses	10	4	1	0
Fraud - Credit Card/ATM	6	2	1	0
Fraud - Impersonation	3	2	2	0
Fraud - Welfare	0	0	0	0
Fraud - Wire	0	0	0	0
Motor Vehicle Theft	37	18	16	0
Robbery	2	1	1	О
Stolen Property Offenses	2	2	3	0
Theft - Pocket-picking	1	0	0	0
Theft - Purse Snatching	0	0	0	0
Theft - Shoplifting	0	0	0	0
Theft From Building	32	12	11	0
Theft From Coin Machine	0	0	0	О
Theft From Motor Vehicle	21	5	4	0
Theft of Motor Vehicle Parts	18	1	0	О
Theft - All Other Larceny	63	5	7	0
Crimes Against Society				
Drug/Narcotic Violations	71	65	66	1
Drug/Narcotic Equipment Violations	48	47	19	2
Gambling - Betting/Wagering	0	0	0	О
Gambling - Operating/Promoting	0	0	0	О
Gambling - Equipment Violations	0	0	0	О
Gambling - Sports Tampering	0	0	0	0
Pornography/Obscene Material	0	0	0	О
Prostitution	0	0	0	0
Prostitution Assisting/Promoting	0	0	0	0
Weapon Law Violations	17	16	7	0
Total Group A Offenses	758	450	356	12



Knox County Sheriff's Office - 2012

2011 Population Estimate	N/A
Offense Overview	
Offense Total	10,480
Number Cleared	4,108
Percent Cleared	39.20 %
Group A Crimes per 100,000 population	N/A
Arrest Overview	
Total Arrests	7,315
Adult Arrests	6,823
Juvenile Arrests	492
Unknown Age	0
Arrests per 100,000 population	N/A
Average number offenses/incident	1.11

Domestic Violence Victims		
Offense	Reported	Cleared
Murder	6	6
Aggravated Assault	204	175
Simple Assault	1,330	1,094
Intimidation	221	140
Stalking	8	5
Forcible Rape	11	4
Forcible Sodomy	2	0
Sexual Assault W/Object	3	1
Forcible Fondling	13	0
Incest	0	0
Statutory Rape	1	0
Kidnapping/Abduction	1	1
Total	1,800	1,426

TIBRS Group B Arrests		
Offense	Adult	Juvenile
Bad Checks	72	0
Curfew/Vagrancy	0	2
Disorderly Conduct	40	13
DUI	487	4
Drunkenness	291	10
Family-Non Violent	64	0
Liquor Law Violations	131	30
Peeping Tom	0	0
Runaway	0	38
Trespass	40	1
All Other Offenses	3,655	87
Total Group B	4,780	185

Negligent Manslaughter 0 0 0 Kidnapping/Abduction 1 1 1 1 Forcible Rape 30 13 2 0 Forcible Sodomy 9 1 0 0 Sexual Assault W/Object 3 1 1 1 0 Forcible Fondling 39 8 3 4 4 1 1 0 <		Offenses		Arrests	
Murder 7 7 3 0 Negligent Manslaughter 0 0 0 0 Kidnapping/Abduction 1 1 1 1 Forcible Rape 30 13 2 0 Forcible Sodomy 9 1 0 0 Sexual Assault W/Object 3 1 1 1 Forcible Fondling 39 8 3 4 Incest 0 0 0 0 Statutory Rape 6 2 0 0 Aggravated Assault 419 331 152 28 Aggravated Assault 1,822 1,417 487 108 Interiodation 463 250 26 6 Stalking 3 1 1 1 10 Grimes Against Property 0 0 0 0 0 0 0 0 0 0 0 0 0 0 0	TIBRS Group A Offenses	Reported	Cleared	Adult	Juvenile
Negligent Manslaughter 0 0 0 Kidnapping/Abduction 1 1 1 1 Forcible Rape 30 13 2 0 Forcible Sodomy 9 1 0 0 Sexual Assault W/Object 3 1 1 1 0 Forcible Fondling 39 8 3 4 4 1 1 0 <	Crimes Against Persons				
Kidnapping/Abduction	Murder	7	7	3	0
Forcible Rape Forcible Sodomy Forcible Fondling Fondling Forcible Fondling Forcible Fondling Fon	Negligent Manslaughter	0	0	0	0
Forcible Sodomy Sexual Assault W/Object Sexual Assault W/Object Some and Assault W/Object Sexual Assault W/Object Some and assault W/Object Some and assault W/Object Some and assault Opportunity Statutory Rape Some and assault Simple Assault 1,822 1,417 487 108 Simple Assault 1,822 1,417 487 108 Stalking 13 6 2 Crimes Against Property Arson Some and assault 1,822 1,417 487 108 Stalking 13 6 2 Crimes Against Property Arson Some and assault 1,822 1,417 487 108 Stalking 13 6 2 Corimes Against Property Arson Some and assault 1,822 1,417 487 108 Stalking 13 6 2 Corimes Against Property Arson Some and assault 1,822 1,417 487 108 Stalking 13 6 2 Corimes Against Property Arson Some and assault 1,822 1,417 487 108 Stalking 13 6 2 3 5 Stalking 13 6 2 3 5 Stalking 13 6 2 3 5 5 5 6 6 Corimes Against Property 32 11 11 11 11 11 11 11 11 11	Kidnapping/Abduction	1	1	1	0
Sexual Assault W/Object 3 1 2 1 1 2 1 1 2	Forcible Rape	30	13	2	0
Forcible Fondling	Forcible Sodomy	9	1	0	0
Incest	Sexual Assault W/Object	3	1	1	0
Statutory Rape 6 2 0 0 Aggravated Assault 419 331 152 28 Simple Assault 1,822 1,417 487 108 Intimidation 463 250 26 6 Stalking 13 6 2 0 Crimes Against Property Arson 21 2 3 1 Bribery 0 0 0 0 0 Burglary 1,290 235 144 22 Counterfeiting/Forgery 32 11 11 1 1 Destruction/Damage/Vandalism 975 191 35 18 18 25 20 2	Forcible Fondling	39	8	3	4
Aggravated Assault 419 331 152 28 Simple Assault 1,822 1,417 487 108 Intimidation 463 250 26 6 Stalking 13 6 2 6 Crimes Against Property 31 6 2 6 Arson 21 2 3 1 Bribery 0 0 0 0 Burglary 1,290 235 144 24 Counterfeiting/Forgery 32 11 11 11 11 11 11 11 11 15 18 18 18 191 35 18 19 18 18	Incest	0	0	0	0
Simple Assault 1,822 1,417 487 108 Intimidation 463 250 26 6 Stalking 13 6 2 6 Crimes Against Property 3 1 6 2 6 Bribery 0 0 0 0 0 0 0 Burglary 1,290 235 144 24	Statutory Rape	6	2	0	0
Intimidation	Aggravated Assault	419	331	152	28
Stalking 13 6 2 0 Crimes Against Property 21 2 3 1 Bribery 0 0 0 0 Burglary 1,290 235 144 24 Counterfeiting/Forgery 32 11 11 1 1 Destruction/Damage/Vandalism 975 191 35 18 18 18 25 20 22 20 22 22 20 22 20 22 20 22 20 22 20 22 20 22 20 22 20 22 20 22 16 0 <td>Simple Assault</td> <td>1,822</td> <td>1,417</td> <td>487</td> <td>108</td>	Simple Assault	1,822	1,417	487	108
Crimes Against Property Arson 21 2 3 1 Bribery 0	Intimidation	463	250	26	6
Arson 21 2 3 1 Bribery 0 0 0 0 Burglary 1,290 235 144 24 Counterfeiting/Forgery 32 11 12 12 12 12 12 12 12 12 13 14 14 12 12 14 14 14 12 12 14 14 14 14 12 12 14 14 14 12 12 14 14 14 14 12 12 14 14 14 14 14	Stalking	13	6	2	0
Bribery 0 0 0 0 Burglary 1,290 235 144 24 Counterfeiting/Forgery 32 11 12 12 12 12 12 12 12 12 13 14 14 12 12 12 13 14 14 14 12 12 12 12 13 14 14 14 12 12 13 14 14 14 14 12 12 13 14 14 14 14 14 14 14	Crimes Against Property				
Bribery 0 0 0 0 Burglary 1,290 235 144 24 Counterfeiting/Forgery 32 11 12 12 12 12 12 12 12 12 13 14 14 12 12 12 13 14 14 14 12 12 12 12 13 14 14 14 12 12 13 14 14 14 14 12 12 13 14 14 14 14 14 14 14		21	2	3	1
Burglary					0
Counterfeiting/Forgery 32 11 11 11 11 11 12<	•	1,290	235	144	24
Destruction/Damage/Vandalism 975 191 35 18 Embezzlement 49 25 20 2 Extortion/Blackmail 0 0 0 0 Fraud - False Pretenses 102 32 16 0 Fraud - Gredit Card/ATM 47 2 1 0 Fraud - Impersonation 80 6 0 0 Fraud - Welfare 0 0 0 0 Fraud - Wire 12 1 1 0 Motor Vehicle Theft 441 42 27 3 Robbery 81 26 25 0 Stolen Property Offenses 20 20 15 0 Theft - Pocket-picking 6 0 0 0 Theft - Porse Snatching 4 3 2 0 Theft - Purse Snatching 452 360 377 46 Theft From Building 794 217 99 6	,	32	11	11	1
Embezzlement 49 25 20 2 Extortion/Blackmail 0 0 0 0 Fraud - False Pretenses 102 32 16 0 Fraud - Gredit Card/ATM 47 2 1 0 Fraud - Impersonation 80 6 0 0 Fraud - Welfare 0 0 0 0 Fraud - Welfare 1 1 1 1 0 0 0 0 0 0 0 0 0 0 0 0 0 0 0 0 0 0 0 <td>, ,</td> <td>975</td> <td>191</td> <td>35</td> <td>18</td>	, ,	975	191	35	18
Fraud - False Pretenses 102 32 16 0 Fraud - Credit Card/ATM 47 2 1 0 Fraud - Impersonation 80 6 0 0 Fraud - Welfare 0 0 0 0 Fraud - Wire 12 1 1 0 Motor Vehicle Theft 441 42 27 3 Robbery 81 26 25 0 Stolen Property Offenses 20 20 15 0 Theft - Pocket-picking 6 0 0 0 Theft - Porse Snatching 4 3 2 0 Theft - Shoplifting 452 360 377 46 Theft From Building 794 217 99 6 The	-	49	25	20	2
Fraud - Credit Card/ATM 47 2 1 0 Fraud - Impersonation 80 6 0 0 Fraud - Welfare 0 0 0 0 Fraud - Wire 12 1 1 0 Motor Vehicle Theft 441 42 27 3 Robbery 81 26 25 0 Stolen Property Offenses 20 20 15 0 Theft - Pocket-picking 6 0 0 0 Theft - Pocket-picking 4 3 2 0 Theft - Shoplifting 452 360 377 46 Theft From Building 794 217 99 6 Theft From M	Extortion/Blackmail	0			0
Fraud - Credit Card/ATM 47 2 1 0 Fraud - Impersonation 80 6 0 0 Fraud - Welfare 0 0 0 0 Fraud - Wire 12 1 1 0 Motor Vehicle Theft 441 42 27 3 Robbery 81 26 25 0 Stolen Property Offenses 20 20 15 0 Theft - Pocket-picking 6 0 0 0 Theft - Pocket-picking 4 3 2 0 Theft - Shoplifting 452 360 377 46 Theft From Building 794 217 99 6 Theft From M	Fraud - False Pretenses	102	32	16	0
Fraud - Impersonation 80 6 0 0 Fraud - Welfare 0 0 0 0 Fraud - Wire 12 1 1 0 Motor Vehicle Theft 441 42 27 3 Robbery 81 26 25 0 Stolen Property Offenses 20 20 15 0 Theft - Pocket-picking 6 0 0 0 Theft - Purse Snatching 4 3 2 0 Theft - Shoplifting 452 360 377 46 Theft From Building 794 217 99 6 Theft From Coin Machine 11 1 1 1 Theft From Motor Vehicle 1,198 102 51 5 Theft of Motor Vehicle Parts 364 18 7 6 Theft - All Other Larceny 1,018 108 68 3 Crimes Against Society 302 304 331 40 <td>Fraud - Credit Card/ATM</td> <td></td> <td></td> <td></td> <td>0</td>	Fraud - Credit Card/ATM				0
Fraud - Welfare 0 0 0 Fraud - Wire 12 1 1 0 Motor Vehicle Theft 441 42 27 3 Robbery 81 26 25 0 Stolen Property Offenses 20 20 15 0 Theft - Pocket-picking 6 0 0 0 Theft - Purse Snatching 4 3 2 0 Theft - Shoplifting 452 360 377 46 Theft - Shoplifting 794 217 99 6 Theft From Building 794 217 99 6 Theft From Motor Vehicle 1,198 102 51 5 Theft From Motor Vehicle Parts 364 18 7 6 Theft of Motor Vehicle Parts 364 18 7 6 Theft - All Other Larceny 1,018 108 68 3 Crimes Against Society 302 304 331 40 <	Fraud - Impersonation	80	6	0	0
Motor Vehicle Theft 441 42 27 3 Robbery 81 26 25 0 Stolen Property Offenses 20 20 15 0 Theft - Pocket-picking 6 0 0 0 Theft - Purse Snatching 4 3 2 0 Theft - Shoplifting 452 360 377 46 Theft From Building 794 217 99 6 Theft From Motor Vehicle 1,198 102 51 5 Theft of Motor Vehicle Parts 364 18 7 6 Theft - All Other Larceny 1,018 108 68 3 Crimes Against Society 2 302 87 7 Drug/Narcotic Violations 302 302 87	,	0	0	0	0
Robbery 81 26 25 0 Stolen Property Offenses 20 20 15 0 Theft - Pocket-picking 6 0 0 0 Theft - Purse Snatching 4 3 2 0 Theft - Shoplifting 452 360 377 46 Theft From Building 794 217 99 6 Theft From Coin Machine 11 2 1 1 1	Fraud - Wire	12	1	1	o
Robbery 81 26 25 0 Stolen Property Offenses 20 20 15 0 Theft - Pocket-picking 6 0 0 0 Theft - Purse Snatching 4 3 2 0 Theft - Shoplifting 452 360 377 46 Theft From Building 794 217 99 6 Theft From Coin Machine 11 2 1 1 1	Motor Vehicle Theft	441	42	27	3
Theft - Pocket-picking 6 0 0 0 Theft - Purse Snatching 4 3 2 0 Theft - Shoplifting 452 360 377 46 Theft From Building 794 217 99 6 Theft From Coin Machine 11 2 2 1 1 1 2 2 2 2 2	Robbery	81	26	25	0
Theft - Pocket-picking 6 0 0 0 Theft - Purse Snatching 4 3 2 0 Theft - Shoplifting 452 360 377 46 Theft From Building 794 217 99 6 Theft From Coin Machine 11 2 2 1 1 1 2 2 2 2 2	Stolen Property Offenses	20	20	15	0
Theft - Purse Snatching 4 3 2 0 Theft - Shoplifting 452 360 377 46 Theft From Building 794 217 99 6 Theft From Coin Machine 11 2 2 1 1 1 2 2 2 2 2 2 2 2 2 3 3 3		6	0	0	0
Theft - Shoplifting 452 360 377 46 Theft From Building 794 217 99 6 Theft From Coin Machine 11 1 1 0 Theft From Motor Vehicle 1,198 102 51 5 Theft of Motor Vehicle Parts 364 18 7 0 Theft - All Other Larceny 1,018 108 68 3 Crimes Against Society 20 20 87 7 Drug/Narcotic Violations 305 304 331 40 Gambling - Betting/Wagering 0 0 0 0 Gambling - Operating/Promoting 0 0 0 0 Gambling - Equipment Violations 0 0 0 0 Gambling - Sports Tampering 0 0 0 0 Pornography/Obscene Material 2 1 1 0 Prostitution 20 20 21 0 Prostitution Assisting/Promoting 7	· -	4	3	2	0
Theft From Coin Machine 11 1 1 0 Theft From Motor Vehicle 1,198 102 51 5 Theft of Motor Vehicle Parts 364 18 7 0 Theft - All Other Larceny 1,018 108 68 3 Crimes Against Society Drug/Narcotic Violations 305 304 331 40 Drug/Narcotic Equipment Violations 302 302 87 7 Gambling - Betting/Wagering 0 0 0 0 Gambling - Operating/Promoting 0 0 0 0 Gambling - Equipment Violations 0 0 0 0 Gambling - Sports Tampering 0 0 0 0 Pornography/Obscene Material 2 1 1 0 Prostitution Assisting/Promoting 7 7 6 0 Weapon Law Violations 35 35 17 5		452	360	377	46
Theft From Motor Vehicle 1,198 102 51 5 Theft of Motor Vehicle Parts 364 18 7 0 Theft - All Other Larceny 1,018 108 68 3 Crimes Against Society Drug/Narcotic Violations 305 304 331 40 Drug/Narcotic Equipment Violations 302 302 87 7 Gambling - Betting/Wagering 0 0 0 0 Gambling - Operating/Promoting 0 0 0 0 Gambling - Equipment Violations 0 0 0 0 Gambling - Sports Tampering 0 0 0 0 Pornography/Obscene Material 2 1 1 0 Prostitution 20 20 21 0 Prostitution Assisting/Promoting 7 7 6 0 Weapon Law Violations 35 35 17 5	Theft From Building	794	217	99	6
Theft of Motor Vehicle Parts 364 18 7 0 Theft - All Other Larceny 1,018 108 68 3 Crimes Against Society Drug/Narcotic Violations 305 304 331 40 Drug/Narcotic Equipment Violations 302 302 87 7 Gambling - Betting/Wagering 0 0 0 0 Gambling - Operating/Promoting 0 0 0 0 Gambling - Equipment Violations 0 0 0 0 Gambling - Sports Tampering 0 0 0 0 Pornography/Obscene Material 2 1 1 0 Prostitution 20 20 21 0 Prostitution Assisting/Promoting 7 7 6 0 Weapon Law Violations 35 35 17 5	Theft From Coin Machine	11	1	1	o
Theft of Motor Vehicle Parts 364 18 7 0 Theft - All Other Larceny 1,018 108 68 3 Crimes Against Society Drug/Narcotic Violations 305 304 331 40 Drug/Narcotic Equipment Violations 302 302 87 7 Gambling - Betting/Wagering 0 0 0 0 Gambling - Operating/Promoting 0 0 0 0 Gambling - Equipment Violations 0 0 0 0 Gambling - Sports Tampering 0 0 0 0 Pornography/Obscene Material 2 1 1 0 Prostitution 20 20 21 0 Prostitution Assisting/Promoting 7 7 6 0 Weapon Law Violations 35 35 17 5	Theft From Motor Vehicle		102	51	5
Crimes Against Society 305 304 331 40 Drug/Narcotic Violations 302 302 87 7 Gambling - Betting/Wagering 0 0 0 0 Gambling - Operating/Promoting 0 0 0 0 Gambling - Equipment Violations 0 0 0 0 Gambling - Sports Tampering 0 0 0 0 Pornography/Obscene Material 2 1 1 0 Prostitution 20 20 21 0 Prostitution Assisting/Promoting 7 7 6 0 Weapon Law Violations 35 35 17 5	Theft of Motor Vehicle Parts	364	18	7	0
Crimes Against Society 305 304 331 40 Drug/Narcotic Violations 302 302 87 7 Gambling - Betting/Wagering 0 0 0 0 Gambling - Operating/Promoting 0 0 0 0 Gambling - Equipment Violations 0 0 0 0 Gambling - Sports Tampering 0 0 0 0 Pornography/Obscene Material 2 1 1 0 Prostitution 20 20 21 0 Prostitution Assisting/Promoting 7 7 6 0 Weapon Law Violations 35 35 17 5	Theft - All Other Larceny	1,018	108	68	3
Drug/Narcotic Violations 305 304 331 40 Drug/Narcotic Equipment Violations 302 302 87 7 Gambling - Betting/Wagering 0 0 0 0 Gambling - Operating/Promoting 0 0 0 0 Gambling - Equipment Violations 0 0 0 0 Gambling - Sports Tampering 0 0 0 0 Pornography/Obscene Material 2 1 1 0 Prostitution 20 20 21 0 Prostitution Assisting/Promoting 7 7 6 0 Weapon Law Violations 35 35 17 5	•				
Drug/Narcotic Equipment Violations 302 302 87 7 Gambling - Betting/Wagering 0 0 0 0 Gambling - Operating/Promoting 0 0 0 0 Gambling - Equipment Violations 0 0 0 0 Gambling - Sports Tampering 0 0 0 0 Pornography/Obscene Material 2 1 1 0 Prostitution 20 20 21 0 Prostitution Assisting/Promoting 7 7 6 0 Weapon Law Violations 35 35 17 5		305	304	331	40
Gambling - Betting/Wagering 0 0 0 0 Gambling - Operating/Promoting 0 0 0 0 Gambling - Equipment Violations 0 0 0 0 Gambling - Sports Tampering 0 0 0 0 Pornography/Obscene Material 2 1 1 0 Prostitution 20 20 21 0 Prostitution Assisting/Promoting 7 7 6 0 Weapon Law Violations 35 35 17 5			302		7
Gambling - Operating/Promoting 0 0 0 0 Gambling - Equipment Violations 0 0 0 0 Gambling - Sports Tampering 0 0 0 0 Pornography/Obscene Material 2 1 1 0 Prostitution 20 20 21 0 Prostitution Assisting/Promoting 7 7 6 0 Weapon Law Violations 35 35 17 5	•				0
Gambling - Equipment Violations 0 0 0 0 Gambling - Sports Tampering 0 0 0 0 Pornography/Obscene Material 2 1 1 0 Prostitution 20 20 21 0 Prostitution Assisting/Promoting 7 7 6 0 Weapon Law Violations 35 35 17 5					0
Gambling - Sports Tampering 0 0 0 0 Pornography/Obscene Material 2 1 1 0 Prostitution 20 20 21 0 Prostitution Assisting/Promoting 7 7 6 0 Weapon Law Violations 35 35 17 5					0
Pornography/Obscene Material 2 1 1 0 Prostitution 20 20 21 0 Prostitution Assisting/Promoting 7 7 6 0 Weapon Law Violations 35 35 17 5	- ' '				0
Prostitution 20 20 21 0 Prostitution Assisting/Promoting 7 7 6 0 Weapon Law Violations 35 35 17 5	1				0
Prostitution Assisting/Promoting 7 7 6 00 Weapon Law Violations 35 35 17 5				Ī	0
Weapon Law Violations 35 35 17 5					0
·					5
ERVICE PROPERTY	Total Group A Offenses	10,480	4,108	2,043	307



Lake County Sheriff's Office - 2012

2011 Population Estimate	N/A
Offense Overview	
Offense Total	65
Number Cleared	36
Percent Cleared	55.38 %
Group A Crimes per 100,000 population	N/A
Arrest Overview	
Total Arrests	358
Adult Arrests	347
Juvenile Arrests	11
Unknown Age	0
Arrests per 100,000 population	N/A
Average number offenses/incident	1.33

Domestic Violence Victims		
Offense	Reported	Cleared
Murder	0	0
Aggravated Assault	1	1
Simple Assault	4	2
Intimidation	0	0
Stalking	0	0
Forcible Rape	0	0
Forcible Sodomy	1	1
Sexual Assault W/Object	0	0
Forcible Fondling	0	0
Incest	0	0
Statutory Rape	0	0
Kidnapping/Abduction	0	0
Total	6	4

TIBRS Group B Arrests		
Offense	Adult	Juvenile
Bad Checks	29	0
Curfew/Vagrancy	0	0
Disorderly Conduct	0	0
DUI	2	0
Drunkenness	2	1
Family-Non Violent	0	0
Liquor Law Violations	0	10
Peeping Tom	0	0
Runaway	0	0
Trespass	1	0
All Other Offenses	278	0
Total Group B	312	11

	Offenses		Arrests	
TIBRS Group A Offenses	Reported	Cleared	Adult	Juvenile
Crimes Against Persons				
Murder	0	0	0	0
Negligent Manslaughter	0	0	0	0
Kidnapping/Abduction	0	0	0	0
Forcible Rape	0	0	0	0
Forcible Sodomy	1	1	1	0
Sexual Assault W/Object	0	0	0	0
Forcible Fondling	1	1	0	0
Incest	0	0	0	0
Statutory Rape	0	0	0	0
Aggravated Assault	5	1	0	0
Simple Assault	9	6	5	0
Intimidation	2	1	0	0
Stalking	0	0	0	0
Crimes Against Property				
Arson	0	0	0	0
Bribery	0	0	0	0
Burglary	3	0	0	0
Counterfeiting/Forgery	0	0	0	0
Destruction/Damage/Vandalism	1	0	0	0
Embezzlement	0	0	0	0
Extortion/Blackmail	0	0	0	0
Fraud - False Pretenses	0	0	0	0
Fraud - Credit Card/ATM	0	0	0	0
Fraud - Impersonation	0	0	0	0
Fraud - Welfare	0	0	0	0
Fraud - Wire	0	0	0	0
Motor Vehicle Theft	3	0	0	0
Robbery	0	0	0	0
Stolen Property Offenses	0	0	0	0
Theft - Pocket-picking	1	0	0	0
Theft - Purse Snatching	0	0	0	0
Theft - Shoplifting	0	0	0	0
Theft From Building	2	0	0	0
Theft From Coin Machine	0	0	0	0
Theft From Motor Vehicle	4	0	0	0
Theft of Motor Vehicle Parts	2	1	1	0
Theft - All Other Larceny	8	4	6	0
Crimes Against Society				
Drug/Narcotic Violations	13	12	18	0
Drug/Narcotic Equipment Violations	8	7	3	0
Gambling - Betting/Wagering	0	0	0	0
Gambling - Operating/Promoting	0	0	0	0
Gambling - Equipment Violations	0	0	0	0
Gambling - Sports Tampering	0	0	0	0
Pornography/Obscene Material	0	0	0	0
Prostitution	0	0	0	0
Prostitution Assisting/Promoting	1	1	1	0
Weapon Law Violations	1	1	0	0
Total Group A Offenses	65	36	35	0



Lauderdale County Sheriff's Office - 2012

2011 Population Estimate	N/A
Offense Overview	
Offense Total	920
Number Cleared	257
Percent Cleared	27.93 %
Group A Crimes per 100,000 population	N/A
Arrest Overview	
Total Arrests	1,070
Adult Arrests	1,068
Juvenile Arrests	2
Unknown Age	0
Arrests per 100,000 population	N/A
Average number offenses/incident	1.13

Domestic Violence Victims		
Offense	Reported	Cleared
Murder	0	0
Aggravated Assault	21	15
Simple Assault	85	49
Intimidation	23	1
Stalking	0	0
Forcible Rape	2	2
Forcible Sodomy	0	0
Sexual Assault W/Object	0	0
Forcible Fondling	3	3
Incest	1	1
Statutory Rape	0	0
Kidnapping/Abduction	2	0
Total	137	71

TIBRS Group B Arrests		
Offense	Adult	Juvenile
Bad Checks	106	0
Curfew/Vagrancy	0	0
Disorderly Conduct	7	0
DUI	67	1
Drunkenness	7	0
Family-Non Violent	21	0
Liquor Law Violations	16	1
Peeping Tom	0	0
Runaway	0	0
Trespass	6	0
All Other Offenses	608	0
Total Group B	838	2

	Offenses		Arrests	
TIBRS Group A Offenses	Reported	Cleared	Adult	Juvenile
Crimes Against Persons				
Murder	0	0	0	0
Negligent Manslaughter	0	0	0	0
Kidnapping/Abduction	3	0	0	0
Forcible Rape	5	3	3	0
Forcible Sodomy	0	0	0	0
Sexual Assault W/Object	0	0	0	0
Forcible Fondling	4	4	2	0
Incest	1	1	1	0
Statutory Rape	0	0	0	0
Aggravated Assault	52	28	27	0
Simple Assault	122	67	53	0
Intimidation	116	14	17	0
Stalking	1	0	0	0
Crimes Against Property				
Arson	2	2	2	0
Bribery	0	0	0	0
Burglary	176	14	18	0
Counterfeiting/Forgery	8	1	0	0
Destruction/Damage/Vandalism	96	18	14	0
Embezzlement	1	0	0	0
Extortion/Blackmail	0	0	0	0
Fraud - False Pretenses	5	1	0	0
Fraud - Credit Card/ATM	2	0	0	0
Fraud - Impersonation	13	3	3	0
Fraud - Welfare	0	0	0	0
Fraud - Wire	3	0	0	0
Motor Vehicle Theft	33	4	3	0
Robbery	4	1	1	0
Stolen Property Offenses	0	0	0	0
Theft - Pocket-picking	0	0	0	0
Theft - Purse Snatching	0	0	0	0
Theft - Shoplifting	0	0	0	0
Theft From Building	41	4	5	0
Theft From Coin Machine	0	0	0	0
Theft From Motor Vehicle	24	3	1	0
Theft of Motor Vehicle Parts	20	2	0	0
Theft - All Other Larceny	106	7	8	0
Crimes Against Society				
Drug/Narcotic Violations	48	47	51	0
Drug/Narcotic Equipment Violations	22	21	10	0
Gambling - Betting/Wagering	0	0	0	0
Gambling - Operating/Promoting	0	0	0	0
Gambling - Equipment Violations	0	0	0	0
Gambling - Sports Tampering	0	0	0	0
Pornography/Obscene Material	0	0	0	0
Prostitution	0	0	0	0
Prostitution Assisting/Promoting	0	0	0	0
Weapon Law Violations	12	12	11	0
Total Group A Offenses	920	257	230	0



Lawrence County Sheriff's Office - 2012

2011 Population Estimate	N/A
Offense Overview	
Offense Total	2,085
Number Cleared	833
Percent Cleared	39.95 %
Group A Crimes per 100,000 population	N/A
Arrest Overview	
Total Arrests	1,824
Adult Arrests	1,781
Juvenile Arrests	43
Unknown Age	0
Arrests per 100,000 population	N/A
Average number offenses/incident	1.38

Domestic Violence Victims		
Offense	Reported	Cleared
Murder	0	0
Aggravated Assault	49	41
Simple Assault	220	135
Intimidation	124	56
Stalking	3	1
Forcible Rape	1	1
Forcible Sodomy	0	o
Sexual Assault W/Object	1	1
Forcible Fondling	5	4
Incest	0	0
Statutory Rape	0	o
Kidnapping/Abduction	3	2
Total	406	241

TIBRS Group B Arrests		
Offense	Adult	Juvenile
Bad Checks	118	0
Curfew/Vagrancy	0	0
Disorderly Conduct	11	2
DUI	60	0
Drunkenness	37	2
Family-Non Violent	35	0
Liquor Law Violations	4	0
Peeping Tom	0	0
Runaway	0	0
Trespass	13	1
All Other Offenses	963	6
Total Group B	1,241	11

	Offenses		Arrests	
TIBRS Group A Offenses	Reported	Cleared	Adult	Juvenile
Crimes Against Persons				
Murder	0	0	0	0
Negligent Manslaughter	0	0	0	0
Kidnapping/Abduction	3	2	2	0
Forcible Rape	2	1	1	0
Forcible Sodomy	0	0	0	0
Sexual Assault W/Object	1	1	0	0
Forcible Fondling	9	7	2	0
Incest	0	0	0	0
Statutory Rape	2	0	0	0
Aggravated Assault	91	71	58	0
Simple Assault	286	177	132	11
Intimidation	266	81	48	1
Stalking	6	3	2	0
Crimes Against Property				
Arson	6	0	0	0
Bribery	0	0	0	0
Burglary	217	31	29	0
Counterfeiting/Forgery	26	11	11	0
Destruction/Damage/Vandalism	312	72	14	1
Embezzlement	1	1	3	0
Extortion/Blackmail	0	0	0	0
Fraud - False Pretenses	40	12	1	0
Fraud - Credit Card/ATM	13	1	0	0
Fraud - Impersonation	9	1	0	0
Fraud - Welfare	0	0	0	0
Fraud - Wire	0	0	0	0
Motor Vehicle Theft	40	13	4	0
Robbery	2	0	0	0
Stolen Property Offenses	0	0	0	0
Theft - Pocket-picking	2	1	0	1
Theft - Purse Snatching	0	0	0	0
Theft - Shoplifting	5	2	4	0
Theft From Building	98	21	12	3
Theft From Coin Machine	0	0	0	0
Theft From Motor Vehicle	52	4	0	0
Theft of Motor Vehicle Parts	45	7	5	0
Theft - All Other Larceny	123	19	20	0
Crimes Against Society				
Drug/Narcotic Violations	270	167	165	12
Drug/Narcotic Equipment Violations	138	109	17	3
Gambling - Betting/Wagering	0	0	0	0
Gambling - Operating/Promoting	0	0	0	0
Gambling - Equipment Violations	0	0	0	0
Gambling - Sports Tampering	0	0	0	0
Pornography/Obscene Material	0	0	0	0
Prostitution	0	0	0	0
Prostitution Assisting/Promoting	0	0	0	0
Weapon Law Violations	20	18	10	0
Total Group A Offenses	2,085	833	540	32



Lewis County Sheriff's Office - 2012

2011 Population Estimate	N/A
Offense Overview	
Offense Total	397
Number Cleared	137
Percent Cleared	34.51 %
Group A Crimes per 100,000 population	N/A
Arrest Overview	
Total Arrests	519
Adult Arrests	519
Juvenile Arrests	0
Unknown Age	0
Arrests per 100,000 population	N/A
Average number offenses/incident	1.12

Domestic Violence Victims		
Offense	Reported	Cleared
Murder	0	0
Aggravated Assault	3	3
Simple Assault	38	31
Intimidation	11	7
Stalking	1	1
Forcible Rape	1	0
Forcible Sodomy	1	0
Sexual Assault W/Object	0	0
Forcible Fondling	1	0
Incest	0	0
Statutory Rape	0	0
Kidnapping/Abduction	0	0
Total	56	42

TIBRS Group B Arrests		
Offense	Adult	Juvenile
Bad Checks	13	0
Curfew/Vagrancy	0	o
Disorderly Conduct	3	o
DUI	7	o
Drunkenness	6	o
Family-Non Violent	17	0
Liquor Law Violations	0	o
Peeping Tom	0	0
Runaway	0	o
Trespass	3	o
All Other Offenses	355	0
Total Group B	404	0

	Offer	nses	Arrests	
TIBRS Group A Offenses	Reported	Cleared	Adult	Juvenile
Crimes Against Persons				
Murder	0	0	0	0
Negligent Manslaughter	0	0	0	0
Kidnapping/Abduction	0	0	0	0
Forcible Rape	3	0	0	0
Forcible Sodomy	2	0	0	0
Sexual Assault W/Object	0	0	0	0
Forcible Fondling	2	0	0	0
Incest	0	0	0	0
Statutory Rape	0	0	0	0
Aggravated Assault	13	5	5	0
Simple Assault	52	40	34	0
Intimidation	31	15	14	0
Stalking	1	1	1	0
Crimes Against Property				
Arson	2	2	0	0
Bribery	0	0	0	0
Burglary	33	4	4	0
Counterfeiting/Forgery	0	0	0	0
Destruction/Damage/Vandalism	90	10	9	0
Embezzlement	0	0	0	0
Extortion/Blackmail	0	0	0	0
Fraud - False Pretenses	2	1	1	0
Fraud - Credit Card/ATM	2	1	1	0
Fraud - Impersonation	1	0	0	0
Fraud - Welfare	0	0	0	0
Fraud - Wire	0	0	0	0
Motor Vehicle Theft	12	2	2	0
Robbery	0	0	0	0
Stolen Property Offenses	0	0	0	0
Theft - Pocket-picking	0	0	0	0
Theft - Purse Snatching	0	0	0	0
Theft - Shoplifting	0	0	0	0
Theft From Building	36	10	5	0
Theft From Coin Machine	0	0	0	0
Theft From Motor Vehicle	21	2	2	0
Theft of Motor Vehicle Parts	1	0	0	0
Theft - All Other Larceny	57	8	6	0
Crimes Against Society				
Drug/Narcotic Violations	19	19	25	0
Drug/Narcotic Equipment Violations	15	15	5	0
Gambling - Betting/Wagering	0	0	0	0
Gambling - Operating/Promoting	0	0	0	0
Gambling - Equipment Violations	0	0	0	0
Gambling - Sports Tampering	0	0	0	0
Pornography/Obscene Material	0	О	0	0
Prostitution	0	О	0	0
Prostitution Assisting/Promoting	0	О	0	0
Weapon Law Violations	2	2	1	0
Total Group A Offenses	397	137	115	0



Lincoln County Sheriff's Office - 2012

2011 Population Estimate	N/A
Offense Overview	
Offense Total	1,051
Number Cleared	311
Percent Cleared	29.59 %
Group A Crimes per 100,000 population	N/A
Arrest Overview	
Total Arrests	699
Adult Arrests	664
Juvenile Arrests	35
Unknown Age	0
Arrests per 100,000 population	N/A
Average number offenses/incident	1.14

Domestic Violence Victims		
Offense	Reported	Cleared
Murder	0	0
Aggravated Assault	39	20
Simple Assault	102	50
Intimidation	44	8
Stalking	0	0
Forcible Rape	1	1
Forcible Sodomy	1	1
Sexual Assault W/Object	0	0
Forcible Fondling	1	0
Incest	0	0
Statutory Rape	1	1
Kidnapping/Abduction	0	0
Total	189	81

TIBRS Group B Arrests		
Offense	Adult	Juvenile
Bad Checks	9	0
Curfew/Vagrancy	0	0
Disorderly Conduct	14	0
DUI	33	0
Drunkenness	42	6
Family-Non Violent	0	0
Liquor Law Violations	3	0
Peeping Tom	0	0
Runaway	0	5
Trespass	5	1
All Other Offenses	323	2
Total Group B	429	14

	Offenses		Arrests	
TIBRS Group A Offenses	Reported	Cleared	Adult	Juvenile
Crimes Against Persons				
Murder	4	0	0	0
Negligent Manslaughter	0	0	0	0
Kidnapping/Abduction	0	0	0	0
Forcible Rape	3	2	1	1
Forcible Sodomy	1	1	0	0
Sexual Assault W/Object	0	0	0	0
Forcible Fondling	2	0	0	0
Incest	0	0	0	0
Statutory Rape	2	1	1	0
Aggravated Assault	81	34	31	2
Simple Assault	140	63	52	2
Intimidation	105	15	9	2
Stalking	0	0	0	0
Crimes Against Property				
Arson	3	2	1	1
Bribery	0	0	0	0
Burglary	148	15	17	1
Counterfeiting/Forgery	35	13	1	0
Destruction/Damage/Vandalism	129	19	8	4
Embezzlement	0	0	0	0
Extortion/Blackmail		0	0	0
Fraud - False Pretenses	48	21	5	0
Fraud - Credit Card/ATM	12	1	1	0
Fraud - Impersonation	12	1	0	0
Fraud - Welfare	0	0	0	0
Fraud - Wire	0	0	0	0
Motor Vehicle Theft	19	3	0	0
Robbery	1	0	0	0
Stolen Property Offenses	'	1	1	0
Theft - Pocket-picking	0	0	0	0
Theft - Purse Snatching		0	0	0
Theft - Shoplifting	3	2	3	0
Theft From Building	54	9	10	0
Theft From Coin Machine	0	0	0	0
Theft From Motor Vehicle	36	0	0	0
Theft of Motor Vehicle Parts	11	1	0	0
Theft - All Other Larceny	102	11	13	4
Crimes Against Society	102		10	-
Drug/Narcotic Violations	43	42	49	2
Drug/Narcotic Equipment Violations	37	36	13	2
Gambling - Betting/Wagering	0	0	0	0
Gambling - Detting/Wagering Gambling - Operating/Promoting		1	1	0
Gambling - Equipment Violations	'	1	0	0
Gambling - Sports Tampering	0	0	0	0
Pornography/Obscene Material	0	0	0	0
Prostitution	8	8	8	0
	3	3	4	
Prostitution Assisting/Promoting Weapon Law Violations			6	0
-	1 051	5 311	235	0 21
Total Group A Offenses	1,051	311	235	<u> </u>



Loudon County Sheriff's Office - 2012

2011 Population Estimate	N/A
Offense Overview	
Offense Total	1,051
Number Cleared	445
Percent Cleared	42.34 %
Group A Crimes per 100,000 population	N/A
Arrest Overview	
Total Arrests	1,405
Adult Arrests	1,314
Juvenile Arrests	91
Unknown Age	0
Arrests per 100,000 population	N/A
Average number offenses/incident	1.11

Domestic Violence Victims		
Offense	Reported	Cleared
Murder	0	0
Aggravated Assault	25	24
Simple Assault	82	81
Intimidation	19	19
Stalking	1	1
Forcible Rape	3	2
Forcible Sodomy	0	0
Sexual Assault W/Object	0	0
Forcible Fondling	1	1
Incest	0	0
Statutory Rape	0	0
Kidnapping/Abduction	1	1
Total	132	129

TIBRS Group B Arrests		
Offense	Adult	Juvenile
Bad Checks	1	0
Curfew/Vagrancy	0	0
Disorderly Conduct	4	0
DUI	105	0
Drunkenness	78	0
Family-Non Violent	49	0
Liquor Law Violations	24	0
Peeping Tom	0	0
Runaway	0	0
Trespass	7	0
All Other Offenses	648	73
Total Group B	916	73

	Offenses		Arrests	
TIBRS Group A Offenses	Reported	Cleared	Adult	Juvenile
Crimes Against Persons				
Murder	0	0	0	0
Negligent Manslaughter	0	0	0	0
Kidnapping/Abduction	2	1	1	0
Forcible Rape	4	2	2	0
Forcible Sodomy	0	0	0	0
Sexual Assault W/Object	0	0	0	0
Forcible Fondling	4	3	2	1
Incest	0	0	0	0
Statutory Rape	0	0	0	0
Aggravated Assault	55	43	33	4
Simple Assault	106	89	76	6
Intimidation	35	24	19	4
Stalking	1	1	1	0
Crimes Against Property				
Arson	1	0	0	0
Bribery	0	0	0	0
Burglary	168	11	15	0
Counterfeiting/Forgery	2	2	4	0
Destruction/Damage/Vandalism	62	8	6	0
Embezzlement	1	0	0	0
Extortion/Blackmail	0	0	0	0
Fraud - False Pretenses	4	2	2	0
Fraud - Credit Card/ATM	1	0	0	0
Fraud - Impersonation	0	0	0	0
Fraud - Welfare	0	0	0	0
Fraud - Wire	0	0	0	0
Motor Vehicle Theft	39	9	11	0
Robbery	1	0	0	0
Stolen Property Offenses	3	2	1	0
Theft - Pocket-picking	1	1	1	0
Theft - Purse Snatching	0	0	0	0
Theft - Shoplifting	3	3	3	0
Theft From Building	136	24	25	0
Theft From Coin Machine	1	1	1	0
Theft From Motor Vehicle	68	6	6	0
Theft of Motor Vehicle Parts	32	0	0	0
Theft - All Other Larceny	125	18	22	0
Crimes Against Society				
Drug/Narcotic Violations	122	122	133	2
Drug/Narcotic Equipment Violations	64	64	28	0
Gambling - Betting/Wagering	0	o	0	0
Gambling - Operating/Promoting	0	0	0	0
Gambling - Equipment Violations	0	О	0	О
Gambling - Sports Tampering	0	О	0	0
Pornography/Obscene Material	0	0	0	o
Prostitution	0	0	0	0
Prostitution Assisting/Promoting	0	0	0	0
Weapon Law Violations	10	9	6	1
Total Group A Offenses	1,051	445	398	18



Macon County Sheriff's Office - 2012

2011 Population Estimate	N/A
Offense Overview	
Offense Total	518
Number Cleared	434
Percent Cleared	83.78 %
Group A Crimes per 100,000 population	N/A
Arrest Overview	
Total Arrests	1,063
Adult Arrests	946
Juvenile Arrests	117
Unknown Age	0
Arrests per 100,000 population	N/A
Average number offenses/incident	1.17

Domestic Violence Victims		
Offense	Reported	Cleared
Murder	0	0
Aggravated Assault	24	24
Simple Assault	73	73
Intimidation	10	10
Stalking	0	0
Forcible Rape	0	0
Forcible Sodomy	0	0
Sexual Assault W/Object	0	0
Forcible Fondling	0	0
Incest	0	0
Statutory Rape	1	1
Kidnapping/Abduction	3	3
Total	111	111

TIBRS Group B Arrests		
Offense	Adult	Juvenile
Bad Checks	36	0
Curfew/Vagrancy	0	0
Disorderly Conduct	6	7
DUI	34	0
Drunkenness	20	0
Family-Non Violent	0	0
Liquor Law Violations	0	0
Peeping Tom	0	0
Runaway	0	7
Trespass	11	1
All Other Offenses	511	64
Total Group B	618	79

	Offenses		Arrests	
TIBRS Group A Offenses	Reported	Cleared	Adult	Juvenile
Crimes Against Persons				
Murder	0	0	0	0
Negligent Manslaughter	0	0	0	0
Kidnapping/Abduction	3	3	3	0
Forcible Rape	1	1	0	1
Forcible Sodomy	0	0	0	0
Sexual Assault W/Object	0	0	0	0
Forcible Fondling	2	2	2	0
Incest	0	0	0	0
Statutory Rape	2	2	2	0
Aggravated Assault	53	53	46	3
Simple Assault	113	113	85	10
Intimidation	43	41	38	2
Stalking	2	2	1	0
Crimes Against Property				
Arson	0	0	0	0
Bribery	0	0	0	0
Burglary	27	12	6	0
Counterfeiting/Forgery	7	7	5	0
Destruction/Damage/Vandalism	52	31	10	6
Embezzlement	0	0	0	0
Extortion/Blackmail	0	0	0	0
Fraud - False Pretenses	0	0	0	0
Fraud - Credit Card/ATM	0	0	0	0
Fraud - Impersonation	0	0	0	0
Fraud - Welfare	0	0	0	0
Fraud - Wire	0	0	0	0
Motor Vehicle Theft	13	11	7	3
Robbery	0	0	0	0
Stolen Property Offenses	0	0	0	0
Theft - Pocket-picking	0	0	0	0
Theft - Purse Snatching	0	0	0	0
Theft - Shoplifting	17	17	16	1
Theft From Building	40	22	16	3
Theft From Coin Machine	0	0	0	0
Theft From Motor Vehicle	3	0	0	0
Theft of Motor Vehicle Parts	3	1	1	0
Theft - All Other Larceny	45	24	20	3
Crimes Against Society				
Drug/Narcotic Violations	67	67	60	4
Drug/Narcotic Equipment Violations	17	17	6	1
Gambling - Betting/Wagering	0	0	0	0
Gambling - Operating/Promoting	0	0	0	0
Gambling - Equipment Violations	0	0	0	0
Gambling - Sports Tampering	0	0	0	0
Pornography/Obscene Material	0	0	0	0
Prostitution	0	0	0	0
Prostitution Assisting/Promoting	0	0	0	0
Weapon Law Violations	8	8	4	1
Total Group A Offenses	518	434	328	38



Madison County Sheriff's Office - 2012

2011 Population Estimate	N/A
Offense Overview	
Offense Total	2,314
Number Cleared	806
Percent Cleared	34.83 %
Group A Crimes per 100,000 population	N/A
Arrest Overview	
Total Arrests	1,672
Adult Arrests	1,531
Juvenile Arrests	141
Unknown Age	1
Arrests per 100,000 population	N/A
Average number offenses/incident	1.16

Domestic Violence Victims		
Offense	Reported	Cleared
Murder	0	0
Aggravated Assault	56	44
Simple Assault	246	188
Intimidation	90	34
Stalking	3	1
Forcible Rape	6	1
Forcible Sodomy	0	0
Sexual Assault W/Object	0	0
Forcible Fondling	3	2
Incest	0	0
Statutory Rape	3	1
Kidnapping/Abduction	2	1
Total	409	272

TIBRS Group B Arrests		
Offense	Adult	Juvenile
Bad Checks	211	0
Curfew/Vagrancy	0	o
Disorderly Conduct	10	25
DUI	40	2
Drunkenness	26	o
Family-Non Violent	0	0
Liquor Law Violations	18	9
Peeping Tom	0	0
Runaway	0	25
Trespass	14	2
All Other Offenses	792	2
Total Group B	1,111	65

	Offenses		Arrests	
TIBRS Group A Offenses	Reported	Cleared	Adult	Juvenile
Crimes Against Persons				
Murder	1	0	0	0
Negligent Manslaughter	0	0	0	0
Kidnapping/Abduction	3	1	0	0
Forcible Rape	11	1	1	0
Forcible Sodomy	1	1	0	0
Sexual Assault W/Object	0	0	0	0
Forcible Fondling	13	4	2	2
Incest	0	0	0	0
Statutory Rape	6	1	0	0
Aggravated Assault	128	79	44	3
Simple Assault	477	297	155	30
Intimidation	234	86	12	3
Stalking	4	2	0	0
Crimes Against Property				
Arson	6	1	0	0
Bribery	0	0	0	0
Burglary	322	39	16	6
Counterfeiting/Forgery	62	47	25	1
Destruction/Damage/Vandalism	320	51	14	0
Embezzlement	0	0	0	0
Extortion/Blackmail	1	0	0	0
Fraud - False Pretenses	17	8	0	0
Fraud - Credit Card/ATM	72	8	6	0
Fraud - Impersonation	26	10	10	0
Fraud - Welfare	0	0	0	0
Fraud - Wire	1	0	0	0
Motor Vehicle Theft	41	9	3	0
Robbery	6	1	3	1
Stolen Property Offenses	0	0	0	0
Theft - Pocket-picking	1	0	0	0
Theft - Purse Snatching	0	0	0	0
Theft - Shoplifting	16	5	3	0
Theft From Building	114	31	17	3
Theft From Coin Machine	2	0	0	0
Theft From Motor Vehicle	65	5	3	0
Theft of Motor Vehicle Parts	38	3	2	0
Theft - All Other Larceny	225	34	51	15
Crimes Against Society				
Drug/Narcotic Violations	60	48	40	9
Drug/Narcotic Equipment Violations	24	22	8	1
Gambling - Betting/Wagering	0	0	0	0
Gambling - Operating/Promoting	0	0	0	0
Gambling - Equipment Violations	0	0	0	0
Gambling - Sports Tampering	0	0	0	0
Pornography/Obscene Material	0	0	0	0
Prostitution	1	0	0	0
Prostitution Assisting/Promoting	0	0	0	0
Weapon Law Violations	16	12	5	2
Total Group A Offenses	2,314	806	420	76



Marion County Sheriff's Office - 2012

2011 Population Estimate	N/A
Offense Overview	
Offense Total	638
Number Cleared	214
Percent Cleared	33.54 %
Group A Crimes per 100,000 population	N/A
Arrest Overview	
Total Arrests	976
Adult Arrests	975
Juvenile Arrests	1
Unknown Age	0
Arrests per 100,000 population	N/A
Average number offenses/incident	1.10

Domestic Violence Victims		
Offense	Reported	Cleared
Murder	0	0
Aggravated Assault	22	16
Simple Assault	62	36
Intimidation	16	3
Stalking	1	0
Forcible Rape	0	0
Forcible Sodomy	0	0
Sexual Assault W/Object	0	0
Forcible Fondling	0	0
Incest	0	0
Statutory Rape	0	0
Kidnapping/Abduction	0	0
Total	101	55

TIBRS Group B Arrests		
Offense	Adult	Juvenile
Bad Checks	9	0
Curfew/Vagrancy	0	0
Disorderly Conduct	48	o
DUI	45	0
Drunkenness	43	o
Family-Non Violent	2	0
Liquor Law Violations	23	o
Peeping Tom	0	0
Runaway	0	0
Trespass	6	0
All Other Offenses	580	0
Total Group B	756	0

	Offenses		Arrests	
TIBRS Group A Offenses	Reported	Cleared	Adult	Juvenile
Crimes Against Persons				
Murder	0	0	0	0
Negligent Manslaughter	0	0	0	0
Kidnapping/Abduction	0	0	0	0
Forcible Rape	1	1	1	0
Forcible Sodomy	0	0	0	0
Sexual Assault W/Object	0	0	0	0
Forcible Fondling	1	0	0	0
Incest	0	0	0	0
Statutory Rape	1	1	1	0
Aggravated Assault	51	26	21	0
Simple Assault	99	58	57	0
Intimidation	47	10	10	0
Stalking	3	1	1	0
Crimes Against Property				
Arson	1	0	0	0
Bribery	0	0	0	0
Burglary	88	11	14	0
Counterfeiting/Forgery	2	1	0	0
Destruction/Damage/Vandalism	61	8	9	0
Embezzlement	0	0	0	0
Extortion/Blackmail		0	0	0
Fraud - False Pretenses	8	2	2	0
Fraud - Credit Card/ATM	2	0	0	0
Fraud - Impersonation		1	0	0
Fraud - Welfare		0	0	0
Fraud - Wire		0	0	0
Motor Vehicle Theft	33	8	4	1
Robbery	33	0	0	0
Stolen Property Offenses		0	0	0
Theft - Pocket-picking		0	0	
Theft - Purse Snatching		0	0	
Theft - Shoplifting		0	0	0
Theft From Building	19	6	7	0
Theft From Coin Machine	0	0	0	0
Theft From Motor Vehicle	55	3	4	0
Theft of Motor Vehicle Parts	7	1	0	
Theft - All Other Larceny	89	12	15	0
Crimes Against Society	03	12	13	0
Drug/Narcotic Violations	48	47	52	0
Drug/Narcotic Equipment Violations	13	13	19	0
Gambling - Betting/Wagering	0	0	0	
Gambling - Derating/Promoting		0	0	0
Gambling - Operating/Promoting Gambling - Equipment Violations		0	0	0
		0	0	0
Gambling - Sports Tampering				
Pornography/Obscene Material	0	0	0	0
Prostitution Assisting/Promoting	0	0	0	0
Prostitution Assisting/Promoting	0	0	0	0
Weapon Law Violations	629	4	2	0
Total Group A Offenses	638	214	219	1



Marshall County Sheriff's Office - 2012

2011 Population Estimate	N/A
Offense Overview	
Offense Total	413
Number Cleared	157
Percent Cleared	38.01 %
Group A Crimes per 100,000 population	N/A
Arrest Overview	
Total Arrests	564
Adult Arrests	535
Juvenile Arrests	29
Unknown Age	0
Arrests per 100,000 population	N/A
Average number offenses/incident	1.20

Domestic Violence Victims		
Offense	Reported	Cleared
Murder	0	0
Aggravated Assault	13	10
Simple Assault	73	48
Intimidation	13	3
Stalking	0	0
Forcible Rape	0	0
Forcible Sodomy	0	0
Sexual Assault W/Object	0	0
Forcible Fondling	0	0
Incest	1	1
Statutory Rape	2	2
Kidnapping/Abduction	0	0
Total	102	64

TIBRS Group B Arrests		
Offense	Adult	Juvenile
Bad Checks	19	0
Curfew/Vagrancy	0	0
Disorderly Conduct	4	1
DUI	19	o
Drunkenness	14	o
Family-Non Violent	24	0
Liquor Law Violations	1	1
Peeping Tom	0	0
Runaway	0	3
Trespass	9	0
All Other Offenses	322	0
Total Group B	412	5

	Offenses		Arrests	
TIBRS Group A Offenses	Reported	Cleared	Adult	Juvenile
Crimes Against Persons				
Murder	0	0	0	0
Negligent Manslaughter	0	0	0	0
Kidnapping/Abduction	0	0	0	0
Forcible Rape	0	0	0	0
Forcible Sodomy	0	0	0	0
Sexual Assault W/Object	0	0	0	0
Forcible Fondling	1	1	1	0
Incest	1	1	1	0
Statutory Rape	3	3	3	0
Aggravated Assault	31	25	13	1
Simple Assault	101	57	49	6
Intimidation	32	7	4	1
Stalking	0	0	0	0
Crimes Against Property				
Arson	0	0	0	0
Bribery	0	0	0	0
Burglary	55	7	8	1
Counterfeiting/Forgery	1	0	0	0
Destruction/Damage/Vandalism	41	7	3	4
Embezzlement	0	0	0	0
Extortion/Blackmail	0	0	0	0
Fraud - False Pretenses	4	1	0	0
Fraud - Credit Card/ATM	2	0	0	0
Fraud - Impersonation	4	3	2	0
Fraud - Welfare	0	0	0	0
Fraud - Wire	0	0	0	0
Motor Vehicle Theft	13	1	1	0
Robbery	0	0	0	0
Stolen Property Offenses	0	0	0	0
Theft - Pocket-picking	0	0	0	0
Theft - Purse Snatching	0	0	0	0
Theft - Shoplifting	0	0	0	0
Theft From Building	22	5	8	1
Theft From Coin Machine	0	0	0	0
Theft From Motor Vehicle	9	1	0	0
Theft of Motor Vehicle Parts	0	0	0	0
Theft - All Other Larceny	69	14	18	1
Crimes Against Society				
Drug/Narcotic Violations	16	16	9	9
Drug/Narcotic Equipment Violations	6	6	2	0
Gambling - Betting/Wagering	0	0	0	0
Gambling - Operating/Promoting	0	0	0	0
Gambling - Equipment Violations	0	0	0	0
Gambling - Sports Tampering	0	0	0	0
Pornography/Obscene Material	0	0	0	0
Prostitution	0	0	0	O
Prostitution Assisting/Promoting	0	0	0	o
Weapon Law Violations	2	2	1	0
Total Group A Offenses	413	157	123	24



Maury County Sheriff's Office - 2012

2011 Population Estimate	N/A
Offense Overview	
Offense Total	1,936
Number Cleared	779
Percent Cleared	40.24 %
Group A Crimes per 100,000 population	N/A
Arrest Overview	
Total Arrests	2,559
Adult Arrests	2,293
Juvenile Arrests	266
Unknown Age	0
Arrests per 100,000 population	N/A
Average number offenses/incident	1.16

Domestic Violence Victims		
Offense	Reported	Cleared
Murder	1	1
Aggravated Assault	58	56
Simple Assault	221	148
Intimidation	17	5
Stalking	2	1
Forcible Rape	5	0
Forcible Sodomy	2	0
Sexual Assault W/Object	0	0
Forcible Fondling	5	1
Incest	1	0
Statutory Rape	1	1
Kidnapping/Abduction	7	7
Total	320	220

TIBRS Group B Arrests		
Offense	Adult	Juvenile
Bad Checks	26	0
Curfew/Vagrancy	0	5
Disorderly Conduct	10	32
DUI	43	1
Drunkenness	55	1
Family-Non Violent	211	0
Liquor Law Violations	6	3
Peeping Tom	0	0
Runaway	0	16
Trespass	18	2
All Other Offenses	1,346	55
Total Group B	1,715	115

	Offenses		Arrests	
TIBRS Group A Offenses	Reported	Cleared	Adult	Juvenile
Crimes Against Persons				
Murder	1	1	0	0
Negligent Manslaughter	1	1	3	0
Kidnapping/Abduction	10	8	8	0
Forcible Rape	11	1	1	2
Forcible Sodomy	4	0	0	0
Sexual Assault W/Object	1	0	0	0
Forcible Fondling	20	6	4	1
Incest	1	0	0	0
Statutory Rape	7	1	1	0
Aggravated Assault	113	90	75	3
Simple Assault	448	266	148	102
Intimidation	36	9	6	2
Stalking	7	2	2	0
Crimes Against Property				
Arson	3	0	0	0
Bribery	0	0	0	0
Burglary	198	32	39	4
Counterfeiting/Forgery	14	5	5	0
Destruction/Damage/Vandalism	200	26	7	2
Embezzlement	1	1	1	0
Extortion/Blackmail	0	0	0	0
Fraud - False Pretenses	56	5	5	0
Fraud - Credit Card/ATM	48	2	2	0
Fraud - Impersonation	30	10	11	0
Fraud - Welfare	0	0	0	0
Fraud - Wire	1	0	0	0
Motor Vehicle Theft	53	14	12	0
Robbery	5	3	3	0
Stolen Property Offenses	3	3	3	0
Theft - Pocket-picking	0	0	0	0
Theft - Purse Snatching	0	0	0	0
Theft - Shoplifting	3	0	0	0
Theft From Building	119	17	14	5
Theft From Coin Machine	0	0	0	0
Theft From Motor Vehicle	59	7	6	0
Theft of Motor Vehicle Parts	42	1	1	0
Theft - All Other Larceny	183	20	21	0
Crimes Against Society				
Drug/Narcotic Violations	160	158	165	25
Drug/Narcotic Equipment Violations	68	66	28	1
Gambling - Betting/Wagering	0	0	0	0
Gambling - Operating/Promoting	0	0	0	0
Gambling - Equipment Violations	0	0	0	0
Gambling - Sports Tampering	0	0	0	0
Pornography/Obscene Material	4	1	0	0
Prostitution	3	3	1	0
Prostitution Assisting/Promoting	0	0	0	0
Weapon Law Violations	23	20	6	4
Total Group A Offenses	1,936	779	578	151
	.,550		5.0	١



McMinn County Sheriff's Office - 2012

2011 Population Estimate	N/A
Offense Overview	
Offense Total	1,342
Number Cleared	218
Percent Cleared	16.24 %
Group A Crimes per 100,000 population	N/A
Arrest Overview	
Total Arrests	1,175
Adult Arrests	1,168
Juvenile Arrests	7
Unknown Age	0
Arrests per 100,000 population	N/A
Average number offenses/incident	1.07

Domestic Violence Victims		
Offense	Reported	Cleared
Murder	0	0
Aggravated Assault	18	9
Simple Assault	93	46
Intimidation	12	1
Stalking	1	0
Forcible Rape	0	0
Forcible Sodomy	0	0
Sexual Assault W/Object	0	0
Forcible Fondling	0	0
Incest	2	1
Statutory Rape	1	1
Kidnapping/Abduction	3	0
Total	130	58

TIBRS Group B Arrests		
Offense	Adult	Juvenile
Bad Checks	5	0
Curfew/Vagrancy	0	0
Disorderly Conduct	3	0
DUI	50	0
Drunkenness	12	0
Family-Non Violent	0	0
Liquor Law Violations	1	0
Peeping Tom	0	0
Runaway	0	0
Trespass	1	0
All Other Offenses	893	1
Total Group B	965	1

	Offenses		Arrests	
TIBRS Group A Offenses	Reported	Cleared	Adult	Juvenile
Crimes Against Persons				
Murder	0	0	0	0
Negligent Manslaughter	0	0	0	0
Kidnapping/Abduction	3	0	0	0
Forcible Rape	2	1	1	0
Forcible Sodomy	0	0	0	0
Sexual Assault W/Object	0	0	0	0
Forcible Fondling	2	2	1	0
Incest	2	1	1	0
Statutory Rape	1	1	1	0
Aggravated Assault	62	29	22	1
Simple Assault	213	60	49	5
Intimidation	79	1	0	0
Stalking	1	0	0	0
Crimes Against Property				
Arson	6	0	0	0
Bribery	0	0	0	0
Burglary	194	10	12	0
Counterfeiting/Forgery	10	3	3	0
Destruction/Damage/Vandalism	150	7	7	0
Embezzlement	0	0	0	0
Extortion/Blackmail	0	0	0	0
Fraud - False Pretenses	6	0	0	0
Fraud - Credit Card/ATM	19	0	0	0
Fraud - Impersonation	8	0	0	0
Fraud - Welfare	1	0	0	0
Fraud - Wire	1	0	0	0
Motor Vehicle Theft	78	5	4	0
Robbery	5	3	5	0
Stolen Property Offenses	1	0	0	0
Theft - Pocket-picking	1	0	0	0
Theft - Purse Snatching	0	0	0	0
Theft - Shoplifting	4	2	2	0
Theft From Building	103	3	3	0
Theft From Coin Machine	0	0	0	0
Theft From Motor Vehicle	54	1	1	0
Theft of Motor Vehicle Parts	9	0	0	0
Theft - All Other Larceny	215	7	10	0
Crimes Against Society				
Drug/Narcotic Violations	80	67	70	0
Drug/Narcotic Equipment Violations	29	12	9	0
Gambling - Betting/Wagering	0	0	0	0
Gambling - Operating/Promoting	0	0	0	0
Gambling - Equipment Violations	0	0	0	0
Gambling - Sports Tampering	0	0	0	0
Pornography/Obscene Material	0	0	0	0
Prostitution	0	0	0	0
Prostitution Assisting/Promoting	0	0	0	0
Weapon Law Violations	3	3	2	0
Total Group A Offenses	1,342	218	203	6



McNairy County Sheriff's Office - 2012

2011 Population Estimate	N/A
Offense Overview	
Offense Total	916
Number Cleared	341
Percent Cleared	37.23 %
Group A Crimes per 100,000 population	N/A
Arrest Overview	
Total Arrests	914
Adult Arrests	905
Juvenile Arrests	9
Unknown Age	0
Arrests per 100,000 population	N/A
Average number offenses/incident	1.16

Domestic Violence Victims		
Offense	Reported	Cleared
Murder	0	0
Aggravated Assault	29	19
Simple Assault	82	53
Intimidation	11	0
Stalking	0	0
Forcible Rape	1	0
Forcible Sodomy	2	0
Sexual Assault W/Object	0	0
Forcible Fondling	0	0
Incest	0	0
Statutory Rape	0	0
Kidnapping/Abduction	2	0
Total	127	72

TIBRS Group B Arrests		
Offense	Adult	Juvenile
Bad Checks	37	0
Curfew/Vagrancy	0	o
Disorderly Conduct	8	1
DUI	25	o
Drunkenness	27	o
Family-Non Violent	95	0
Liquor Law Violations	11	1
Peeping Tom	0	0
Runaway	0	1
Trespass	10	o
All Other Offenses	389	0
Total Group B	602	3

	Offenses		Arrests	
TIBRS Group A Offenses	Reported	Cleared	Adult	Juvenile
Crimes Against Persons				
Murder	0	0	0	0
Negligent Manslaughter	0	0	0	0
Kidnapping/Abduction	2	0	0	0
Forcible Rape	3	1	1	0
Forcible Sodomy	2	0	0	0
Sexual Assault W/Object	0	0	0	0
Forcible Fondling	2	0	0	0
Incest	0	0	0	0
Statutory Rape	0	0	0	0
Aggravated Assault	78	51	35	1
Simple Assault	128	75	71	1
Intimidation	48	1	1	0
Stalking	4	0	0	0
Crimes Against Property				
Arson	1	0	0	0
Bribery	0	0	0	0
Burglary	94	11	15	0
Counterfeiting/Forgery	6	1	1	0
Destruction/Damage/Vandalism	118	24	10	1
Embezzlement	5	1	1	0
Extortion/Blackmail	0	0	0	0
Fraud - False Pretenses	7	2	1	0
Fraud - Credit Card/ATM	5	0	0	0
Fraud - Impersonation	5	1	1	0
Fraud - Welfare	0	0	0	0
Fraud - Wire	3	0	0	0
Motor Vehicle Theft	31	6	6	0
Robbery	1	1	1	1
Stolen Property Offenses	2	0	0	0
Theft - Pocket-picking	0	0	0	0
Theft - Purse Snatching	0	0	0	0
Theft - Shoplifting	3	1	1	0
Theft From Building	70	10	7	0
Theft From Coin Machine	0	0	0	0
Theft From Motor Vehicle	19	1	1	0
Theft of Motor Vehicle Parts	22	2	4	0
Theft - All Other Larceny	91	15	16	1
Crimes Against Society				
Drug/Narcotic Violations	96	78	81	1
Drug/Narcotic Equipment Violations	58	50	43	0
Gambling - Betting/Wagering	0	0	0	0
Gambling - Operating/Promoting	0	0	0	0
Gambling - Equipment Violations	0	0	0	0
Gambling - Sports Tampering	0	0	0	0
Pornography/Obscene Material	1	0	0	0
Prostitution	0	0	0	0
Prostitution Assisting/Promoting	0	0	0	0
Weapon Law Violations	11	9	6	0
Total Group A Offenses	916	341	303	6



Meigs County Sheriff's Office - 2012

2011 Population Estimate	N/A
Offense Overview	
Offense Total	676
Number Cleared	250
Percent Cleared	36.98 %
Group A Crimes per 100,000 population	N/A
Arrest Overview	
Total Arrests	563
Adult Arrests	560
Juvenile Arrests	3
Unknown Age	0
Arrests per 100,000 population	N/A
Average number offenses/incident	1.19

Domestic Violence Victims		
Offense	Reported	Cleared
Murder	1	1
Aggravated Assault	15	11
Simple Assault	53	27
Intimidation	18	4
Stalking	0	0
Forcible Rape	4	3
Forcible Sodomy	1	0
Sexual Assault W/Object	0	0
Forcible Fondling	4	0
Incest	0	0
Statutory Rape	1	1
Kidnapping/Abduction	1	0
Total	98	47

TIBRS Group B Arrests		
Offense	Adult	Juvenile
Bad Checks	2	0
Curfew/Vagrancy	0	0
Disorderly Conduct	3	0
DUI	21	0
Drunkenness	12	0
Family-Non Violent	34	0
Liquor Law Violations	0	0
Peeping Tom	0	0
Runaway	0	0
Trespass	5	0
All Other Offenses	245	0
Total Group B	322	0

	Offenses		Arrests	
TIBRS Group A Offenses	Reported	Cleared	Adult	Juvenile
Crimes Against Persons				
Murder	2	2	2	0
Negligent Manslaughter	0	0	0	0
Kidnapping/Abduction	1	0	0	0
Forcible Rape	8	4	3	0
Forcible Sodomy	1	0	0	0
Sexual Assault W/Object	0	0	0	0
Forcible Fondling	5	0	0	0
Incest	0	0	0	0
Statutory Rape	6	1	1	1
Aggravated Assault	33	19	14	2
Simple Assault	72	32	29	0
Intimidation	47	7	2	0
Stalking	1	0	1	0
Crimes Against Property				
Arson	4	1	1	0
Bribery	0	0	0	0
Burglary	65	4	7	0
Counterfeiting/Forgery	1	0	0	0
Destruction/Damage/Vandalism	71	12	4	0
Embezzlement	0	0	0	0
Extortion/Blackmail	0	0	0	0
Fraud - False Pretenses	1	0	0	0
Fraud - Credit Card/ATM	0	0	0	0
Fraud - Impersonation	0	0	1	0
Fraud - Welfare	0	0	0	0
Fraud - Wire	0	0	0	0
Motor Vehicle Theft	34	6	9	0
Robbery	0	0	0	0
Stolen Property Offenses	4	3	3	0
Theft - Pocket-picking	0	0	0	0
Theft - Purse Snatching	0	0	0	0
Theft - Shoplifting	0	0	0	0
Theft From Building	5	2	2	0
Theft From Coin Machine	0	0	0	0
Theft From Motor Vehicle	13	1	2	0
Theft of Motor Vehicle Parts	13	1	1	0
Theft - All Other Larceny	109	17	15	0
Crimes Against Society				
Drug/Narcotic Violations	108	85	102	0
Drug/Narcotic Equipment Violations	64	46	38	0
Gambling - Betting/Wagering	0	0	0	0
Gambling - Operating/Promoting	0	0	0	0
Gambling - Equipment Violations	0	0	0	0
Gambling - Sports Tampering	0	0	0	0
Pornography/Obscene Material	1	1	0	0
Prostitution	0	0	0	0
Prostitution Assisting/Promoting	0	0	0	0
Weapon Law Violations	7	6	1	0
Total Group A Offenses	676	250	238	3



Metro Hartsville/Trousdale County Sheriff's Office - 2012

2011 Population Estimate	N/A
Offense Overview	
Offense Total	534
Number Cleared	201
Percent Cleared	37.64 %
Group A Crimes per 100,000 population	N/A
Arrest Overview	
Total Arrests	656
Adult Arrests	589
Juvenile Arrests	67
Unknown Age	0
Arrests per 100,000 population	N/A
Average number offenses/incident	1.12

Domestic Violence Victims		
Offense	Reported	Cleared
Murder	0	0
Aggravated Assault	21	19
Simple Assault	51	36
Intimidation	5	3
Stalking	0	0
Forcible Rape	1	0
Forcible Sodomy	0	0
Sexual Assault W/Object	0	0
Forcible Fondling	0	0
Incest	0	0
Statutory Rape	0	0
Kidnapping/Abduction	0	0
Total	78	58

TIBRS Group B Arrests		
Offense	Adult	Juvenile
Bad Checks	71	0
Curfew/Vagrancy	0	0
Disorderly Conduct	2	o
DUI	49	3
Drunkenness	56	1
Family-Non Violent	4	1
Liquor Law Violations	21	4
Peeping Tom	0	0
Runaway	0	12
Trespass	11	1
All Other Offenses	289	27
Total Group B	503	49

	Offenses		Arrests	
TIBRS Group A Offenses	Reported	Cleared	Adult	Juvenile
Crimes Against Persons				
Murder	0	0	0	0
Negligent Manslaughter	0	0	0	0
Kidnapping/Abduction	0	0	0	0
Forcible Rape	3	0	0	0
Forcible Sodomy	0	0	0	0
Sexual Assault W/Object	1	0	0	0
Forcible Fondling	0	0	0	0
Incest	0	0	0	0
Statutory Rape	5	0	0	0
Aggravated Assault	32	27	12	4
Simple Assault	115	78	43	6
Intimidation	32	13	7	0
Stalking	4	1	0	0
Crimes Against Property				
Arson	0	0	0	0
Bribery	0	0	0	0
Burglary	31	5	5	0
Counterfeiting/Forgery	19	1	0	0
Destruction/Damage/Vandalism	69	11	5	1
Embezzlement	0	0	0	0
Extortion/Blackmail	0	0	0	0
Fraud - False Pretenses	3	1	0	0
Fraud - Credit Card/ATM	14	3	0	0
Fraud - Impersonation	9	2	1	0
Fraud - Welfare	3	3	1	0
Fraud - Wire	0	0	0	0
Motor Vehicle Theft	6	1	0	0
Robbery	1	1	1	0
Stolen Property Offenses	3	0	0	0
Theft - Pocket-picking	0	0	0	0
Theft - Purse Snatching	0	0	0	0
Theft - Shoplifting	12	5	3	2
Theft From Building	33	3	0	0
Theft From Coin Machine	0	0	0	0
Theft From Motor Vehicle	25	0	0	0
Theft of Motor Vehicle Parts	9	0	0	0
Theft - All Other Larceny	64	10	4	0
Crimes Against Society				
Drug/Narcotic Violations	21	18	2	5
Drug/Narcotic Equipment Violations	14	13	2	0
Gambling - Betting/Wagering	0	0	0	0
Gambling - Operating/Promoting	0	0	0	0
Gambling - Equipment Violations	0	0	0	0
Gambling - Sports Tampering	0	0	0	0
Pornography/Obscene Material	1	0	0	0
Prostitution	0	0	0	0
Prostitution Assisting/Promoting	0	0	0	0
Weapon Law Violations	5	5	0	0
Total Group A Offenses	534	201	86	18
- Chair Group A Gridious	1 334	201	50	۱ '



Monroe County Sheriff's Office - 2012

2011 Population Estimate	N/A
Offense Overview	
Offense Total	1,559
Number Cleared	818
Percent Cleared	52.47 %
Group A Crimes per 100,000 population	N/A
Arrest Overview	
Total Arrests	1,213
Adult Arrests	1,158
Juvenile Arrests	55
Unknown Age	0
Arrests per 100,000 population	N/A
Average number offenses/incident	1.07

Domestic Violence Victims		
Offense	Reported	Cleared
Murder	2	2
Aggravated Assault	58	58
Simple Assault	206	206
Intimidation	88	88
Stalking	2	2
Forcible Rape	1	1
Forcible Sodomy	0	0
Sexual Assault W/Object	0	0
Forcible Fondling	0	0
Incest	0	0
Statutory Rape	0	0
Kidnapping/Abduction	0	0
Total	357	357

TIBRS Group B Arrests		
Offense	Adult	Juvenile
Bad Checks	0	0
Curfew/Vagrancy	0	o
Disorderly Conduct	4	2
DUI	38	o
Drunkenness	35	o
Family-Non Violent	0	o
Liquor Law Violations	4	2
Peeping Tom	0	o
Runaway	0	20
Trespass	45	5
All Other Offenses	522	3
Total Group B	648	32

	Offenses		Arrests	
TIBRS Group A Offenses	Reported	Cleared	Adult	Juvenile
Crimes Against Persons				
Murder	4	4	5	0
Negligent Manslaughter	0	0	0	0
Kidnapping/Abduction	1	1	1	0
Forcible Rape	3	3	2	0
Forcible Sodomy	0	0	0	0
Sexual Assault W/Object	0	0	0	0
Forcible Fondling	2	2	0	0
Incest	0	0	0	0
Statutory Rape	1	0	0	0
Aggravated Assault	125	117	68	4
Simple Assault	312	308	164	8
Intimidation	185	182	92	2
Stalking	3	3	2	0
Crimes Against Property				
Arson	9	4	3	0
Bribery	0	0	0	0
Burglary	208	25	25	1
Counterfeiting/Forgery	0	0	0	О
Destruction/Damage/Vandalism	157	13	10	1
Embezzlement	0	0	0	0
Extortion/Blackmail	0	0	0	0
Fraud - False Pretenses	21	6	5	0
Fraud - Credit Card/ATM	1	0	0	0
Fraud - Impersonation	2	0	0	0
Fraud - Welfare	0	0	0	0
Fraud - Wire	0	0	0	0
Motor Vehicle Theft	62	29	24	2
Robbery	3	3	2	0
Stolen Property Offenses	0	0	0	0
Theft - Pocket-picking	0	0	0	0
Theft - Purse Snatching	0	0	0	0
Theft - Shoplifting	0	0	0	0
Theft From Building	5	0	0	0
Theft From Coin Machine	0	0	0	0
Theft From Motor Vehicle	11	0	0	0
Theft of Motor Vehicle Parts	0	0	0	0
Theft - All Other Larceny	404	78	56	4
Crimes Against Society				
Drug/Narcotic Violations	28	28	38	1
Drug/Narcotic Equipment Violations	9	9	10	0
Gambling - Betting/Wagering	0	0	0	0
Gambling - Operating/Promoting	0	0	0	0
Gambling - Equipment Violations	0	0	0	0
Gambling - Sports Tampering	0	0	0	0
Pornography/Obscene Material	0	0	0	0
Prostitution	0	0	0	0
Prostitution Assisting/Promoting	0	0	0	0
Weapon Law Violations	3	3	3	0
Total Group A Offenses	1,559	818	510	23



Montgomery County Sheriff's Office - 2012

2011 Population Estimate	N/A
Offense Overview	
Offense Total	2,055
Number Cleared	602
Percent Cleared	29.29 %
Group A Crimes per 100,000 population	N/A
Arrest Overview	
Total Arrests	1,439
Adult Arrests	1,159
Juvenile Arrests	280
Unknown Age	0
Arrests per 100,000 population	N/A
Average number offenses/incident	1.13

Domestic Violence Victims		
Offense	Reported	Cleared
Murder	0	0
Aggravated Assault	46	33
Simple Assault	190	116
Intimidation	46	4
Stalking	3	1
Forcible Rape	3	0
Forcible Sodomy	0	0
Sexual Assault W/Object	0	0
Forcible Fondling	1	0
Incest	1	1
Statutory Rape	3	0
Kidnapping/Abduction	1	1
Total	294	156

TIBRS Group B Arrests		
Offense	Adult	Juvenile
Bad Checks	48	0
Curfew/Vagrancy	0	o
Disorderly Conduct	20	78
DUI	149	o
Drunkenness	25	o
Family-Non Violent	1	0
Liquor Law Violations	17	11
Peeping Tom	0	0
Runaway	0	o
Trespass	4	1
All Other Offenses	522	26
Total Group B	786	116

	Offenses		Arrests	
TIBRS Group A Offenses	Reported	Cleared	Adult	Juvenile
Crimes Against Persons				
Murder	2	2	1	0
Negligent Manslaughter	0	0	0	0
Kidnapping/Abduction	1	1	0	0
Forcible Rape	9	1	0	0
Forcible Sodomy	0	0	0	0
Sexual Assault W/Object	0	0	0	0
Forcible Fondling	6	0	0	0
Incest	1	1	1	0
Statutory Rape	3	0	1	0
Aggravated Assault	90	53	40	4
Simple Assault	395	175	122	40
Intimidation	172	5	3	1
Stalking	9	1	1	0
Crimes Against Property				
Arson	3	1	0	1
Bribery	0	0	0	0
Burglary	179	10	8	1
Counterfeiting/Forgery	12	0	0	0
Destruction/Damage/Vandalism	220	22	9	5
Embezzlement	0	0	0	0
Extortion/Blackmail	1	0	0	0
Fraud - False Pretenses	2	0	0	0
Fraud - Credit Card/ATM	17	0	0	0
Fraud - Impersonation	13	5	5	0
Fraud - Welfare	0	0	0	0
Fraud - Wire	2	0	0	0
Motor Vehicle Theft	55	8	9	0
Robbery	4	1	0	1
Stolen Property Offenses	2	0	0	0
Theft - Pocket-picking	0	0	0	0
Theft - Purse Snatching	0	0	0	0
Theft - Shoplifting	16	3	3	0
Theft From Building	215	36	11	23
Theft From Coin Machine	1	0	0	0
Theft From Motor Vehicle	46	0	0	0
Theft of Motor Vehicle Parts	30	1	1	0
Theft - All Other Larceny	229	8	7	5
Crimes Against Society				
Drug/Narcotic Violations	187	161	107	63
Drug/Narcotic Equipment Violations	87	69	17	9
Gambling - Betting/Wagering	0	0	0	0
Gambling - Operating/Promoting	0	0	0	0
Gambling - Equipment Violations	0	0	0	0
Gambling - Sports Tampering	0	o	0	0
Pornography/Obscene Material	2	o	0	0
Prostitution	0	0	0	0
Prostitution Assisting/Promoting	1	О	0	0
Weapon Law Violations	43	38	27	11
Total Group A Offenses	2,055	602	373	164



Moore County Sheriff's Office - 2012

2011 Population Estimate	N/A
Offense Overview	
Offense Total	196
Number Cleared	69
Percent Cleared	35.20 %
Group A Crimes per 100,000 population	N/A
Arrest Overview	
Total Arrests	171
Adult Arrests	148
Juvenile Arrests	23
Unknown Age	0
Arrests per 100,000 population	N/A
Average number offenses/incident	1.07

Domestic Violence Victims		
Offense	Reported	Cleared
Murder	0	0
Aggravated Assault	3	3
Simple Assault	14	8
Intimidation	3	0
Stalking	0	0
Forcible Rape	0	0
Forcible Sodomy	0	0
Sexual Assault W/Object	0	0
Forcible Fondling	0	0
Incest	0	0
Statutory Rape	0	0
Kidnapping/Abduction	0	0
Total	20	11

TIBRS Group B Arrests		
Offense	Adult	Juvenile
Bad Checks	6	0
Curfew/Vagrancy	0	0
Disorderly Conduct	0	11
DUI	37	0
Drunkenness	7	0
Family-Non Violent	0	0
Liquor Law Violations	1	0
Peeping Tom	0	0
Runaway	0	1
Trespass	1	0
All Other Offenses	41	1
Total Group B	93	13

	Offenses		Arrests	
TIBRS Group A Offenses	Reported	Cleared	Adult	Juvenile
Crimes Against Persons				
Murder	0	0	0	0
Negligent Manslaughter	0	0	0	0
Kidnapping/Abduction	0	0	0	0
Forcible Rape	0	0	0	0
Forcible Sodomy	0	0	0	0
Sexual Assault W/Object	0	0	0	0
Forcible Fondling	0	0	0	0
Incest	0	0	0	0
Statutory Rape	0	0	0	0
Aggravated Assault	4	4	3	1
Simple Assault	23	13	9	3
Intimidation	17	1	0	1
Stalking	0	0	0	0
Crimes Against Property				
Arson	0	0	0	0
Bribery	0	0	0	0
Burglary	20	5	4	0
Counterfeiting/Forgery	0	0	0	0
Destruction/Damage/Vandalism	18	2	2	0
Embezzlement	0	0	0	0
Extortion/Blackmail	1	0	0	0
Fraud - False Pretenses	14	6	6	0
Fraud - Credit Card/ATM	4	0	0	0
Fraud - Impersonation	0	0	0	0
Fraud - Welfare	0	0	0	0
Fraud - Wire	0	0	0	0
Motor Vehicle Theft	4	0	0	0
Robbery	0	0	0	0
Stolen Property Offenses	0	0	0	0
Theft - Pocket-picking	0	0	0	0
Theft - Purse Snatching	0	0	0	0
Theft - Shoplifting	2	1	1	0
Theft From Building	9	0	0	0
Theft From Coin Machine	0	0	0	0
Theft From Motor Vehicle	6	3	1	0
Theft of Motor Vehicle Parts	3	0	0	0
Theft - All Other Larceny	48	11	10	4
Crimes Against Society				
Drug/Narcotic Violations	18	18	17	1
Drug/Narcotic Equipment Violations	5	5	2	0
Gambling - Betting/Wagering	0	0	0	0
Gambling - Operating/Promoting	0	0	0	0
Gambling - Equipment Violations	0	0	0	0
Gambling - Sports Tampering	0	0	0	0
Pornography/Obscene Material	0	0	0	0
Prostitution	0	0	0	0
Prostitution Assisting/Promoting	0	0	0	0
Weapon Law Violations	0	0	0	0
Total Group A Offenses	196	69	55	10
77-511011000	l	55		۱ . ۱



Morgan County Sheriff's Office - 2012

2011 Population Estimate	N/A
Offense Overview	
Offense Total	979
Number Cleared	466
Percent Cleared	47.60 %
Group A Crimes per 100,000 population	N/A
Arrest Overview	
Total Arrests	989
Adult Arrests	973
Juvenile Arrests	16
Unknown Age	0
Arrests per 100,000 population	N/A
Average number offenses/incident	1.17

Domestic Violence Victims		
Offense	Reported	Cleared
Murder	1	1
Aggravated Assault	16	11
Simple Assault	65	54
Intimidation	1	0
Stalking	0	0
Forcible Rape	1	1
Forcible Sodomy	0	0
Sexual Assault W/Object	0	0
Forcible Fondling	0	0
Incest	0	0
Statutory Rape	1	1
Kidnapping/Abduction	1	1
Total	86	69

TIBRS Group B Arrests		
Offense	Adult	Juvenile
Bad Checks	9	0
Curfew/Vagrancy	0	0
Disorderly Conduct	6	1
DUI	46	0
Drunkenness	14	1
Family-Non Violent	26	0
Liquor Law Violations	1	0
Peeping Tom	0	0
Runaway	0	3
Trespass	2	1
All Other Offenses	449	0
Total Group B	553	6

	Offenses		Arrests	
TIBRS Group A Offenses	Reported	Cleared	Adult	Juvenile
Crimes Against Persons				
Murder	2	2	1	0
Negligent Manslaughter	0	0	0	0
Kidnapping/Abduction	1	1	1	0
Forcible Rape	5	3	1	0
Forcible Sodomy	0	0	0	0
Sexual Assault W/Object	1	1	1	0
Forcible Fondling	3	2	0	0
Incest	0	0	0	0
Statutory Rape	3	1	1	0
Aggravated Assault	67	45	28	0
Simple Assault	104	80	72	1
Intimidation	16	1	1	0
Stalking	0	0	0	0
Crimes Against Property				
Arson	1	0	0	0
Bribery	0	0	0	0
Burglary	157	43	53	0
Counterfeiting/Forgery	8	5	7	0
Destruction/Damage/Vandalism	90	21	13	6
Embezzlement	2	1	1	0
Extortion/Blackmail	1	1	1	0
Fraud - False Pretenses	20	9	3	0
Fraud - Credit Card/ATM	7	0	0	0
Fraud - Impersonation	4	2	0	0
Fraud - Welfare	1	0	0	0
Fraud - Wire	1	0	0	0
Motor Vehicle Theft	32	9	5	0
Robbery	4	1	0	0
Stolen Property Offenses	0	0	0	0
Theft - Pocket-picking	3	2	2	0
Theft - Purse Snatching	2	0	0	0
Theft - Shoplifting	3	2	2	0
Theft From Building	82	12	11	0
Theft From Coin Machine	0	0	0	0
Theft From Motor Vehicle	43	6	5	0
Theft of Motor Vehicle Parts	11	0	0	0
Theft - All Other Larceny	108	21	21	1
Crimes Against Society				
Drug/Narcotic Violations	125	124	148	2
Drug/Narcotic Equipment Violations	63	62	40	0
Gambling - Betting/Wagering	0	0	0	0
Gambling - Operating/Promoting	0	0	0	0
Gambling - Equipment Violations	0	0	0	0
Gambling - Sports Tampering	0	0	0	0
Pornography/Obscene Material	0	0	0	0
Prostitution	0	0	0	0
Prostitution Assisting/Promoting	0	0	0	0
Weapon Law Violations	9	9	2	0
Total Group A Offenses	979	466	420	10
- Tollows	1	700	720	٠,٠



Obion County Sheriff's Office - 2012

2011 Population Estimate	N/A
Offense Overview	
Offense Total	468
Number Cleared	168
Percent Cleared	35.90 %
Group A Crimes per 100,000 population	N/A
Arrest Overview	
Total Arrests	440
Adult Arrests	411
Juvenile Arrests	29
Unknown Age	0
Arrests per 100,000 population	N/A
Average number offenses/incident	1.17

Domestic Violence Victims		
Offense	Reported	Cleared
Murder	0	0
Aggravated Assault	10	10
Simple Assault	31	30
Intimidation	3	o
Stalking	0	o
Forcible Rape	0	o
Forcible Sodomy	0	o
Sexual Assault W/Object	0	0
Forcible Fondling	0	o
Incest	0	0
Statutory Rape	0	o
Kidnapping/Abduction	1	1
Total	45	41

TIBRS Group B Arrests		
Offense	Adult	Juvenile
Bad Checks	119	0
Curfew/Vagrancy	0	0
Disorderly Conduct	3	1
DUI	16	0
Drunkenness	8	1
Family-Non Violent	1	0
Liquor Law Violations	0	0
Peeping Tom	0	0
Runaway	0	1
Trespass	0	0
All Other Offenses	129	6
Total Group B	276	9

	Offenses		Arrests	
TIBRS Group A Offenses	Reported	Cleared	Adult	Juvenile
Crimes Against Persons				
Murder	0	0	0	0
Negligent Manslaughter	0	0	0	0
Kidnapping/Abduction	1	1	0	1
Forcible Rape	1	1	1	0
Forcible Sodomy	1	0	0	0
Sexual Assault W/Object	0	0	0	0
Forcible Fondling	0	0	0	0
Incest	0	0	0	0
Statutory Rape	0	0	0	0
Aggravated Assault	22	20	15	1
Simple Assault	44	34	30	2
Intimidation	10	4	2	2
Stalking	0	0	0	0
Crimes Against Property				
Arson	3	1	2	0
Bribery	0	0	0	0
Burglary	64	10	13	1
Counterfeiting/Forgery	0	0	0	0
Destruction/Damage/Vandalism	59	7	2	1
Embezzlement	0	0	0	0
Extortion/Blackmail	0	0	0	0
Fraud - False Pretenses	34	29	29	0
Fraud - Credit Card/ATM	1	1	1	0
Fraud - Impersonation	0	0	0	0
Fraud - Welfare	0	0	0	0
Fraud - Wire	0	0	0	0
Motor Vehicle Theft	18	3	2	0
Robbery	1	0	0	0
Stolen Property Offenses	0	0	0	0
Theft - Pocket-picking	0	0	0	0
Theft - Purse Snatching	0	0	0	0
Theft - Shoplifting	0	0	0	0
Theft From Building	61	11	8	1
Theft From Coin Machine	0	0	0	0
Theft From Motor Vehicle	32	3	1	2
Theft of Motor Vehicle Parts	19	1	0	0
Theft - All Other Larceny	63	9	8	0
Crimes Against Society				
Drug/Narcotic Violations	23	23	20	9
Drug/Narcotic Equipment Violations	8	8	0	0
Gambling - Betting/Wagering	0	0	0	0
Gambling - Operating/Promoting	0	0	0	0
Gambling - Equipment Violations	0	0	0	0
Gambling - Sports Tampering	0	0	0	0
Pornography/Obscene Material	1	0	0	0
Prostitution	0	0	0	0
Prostitution Assisting/Promoting	0	0	0	0
Weapon Law Violations	2	2	1	0
Total Group A Offenses	468	168	135	20
Total Oroup A Offichous		100	100	20



Overton County Sheriff's Office - 2012

2011 Population Estimate	N/A
Offense Overview	
Offense Total	498
Number Cleared	238
Percent Cleared	47.79 %
Group A Crimes per 100,000 population	N/A
Arrest Overview	
Total Arrests	760
Adult Arrests	753
Juvenile Arrests	7
Unknown Age	0
Arrests per 100,000 population	N/A
Average number offenses/incident	1.10

Domestic Violence Victims		
Offense	Reported	Cleared
Murder	0	0
Aggravated Assault	24	21
Simple Assault	78	72
Intimidation	3	3
Stalking	1	1
Forcible Rape	1	1
Forcible Sodomy	0	0
Sexual Assault W/Object	0	0
Forcible Fondling	0	0
Incest	0	0
Statutory Rape	0	0
Kidnapping/Abduction	0	0
Total	107	98

TIBRS Group B Arrests		
Offense	Adult	Juvenile
Bad Checks	10	0
Curfew/Vagrancy	0	0
Disorderly Conduct	4	0
DUI	102	1
Drunkenness	41	0
Family-Non Violent	3	0
Liquor Law Violations	4	0
Peeping Tom	0	0
Runaway	0	5
Trespass	2	0
All Other Offenses	366	1
Total Group B	532	7

	Offenses		Arrests	
TIBRS Group A Offenses	Reported	Cleared	Adult	Juvenile
Crimes Against Persons				
Murder	1	1	1	0
Negligent Manslaughter	0	0	0	0
Kidnapping/Abduction	0	0	0	0
Forcible Rape	3	1	1	0
Forcible Sodomy	0	0	0	0
Sexual Assault W/Object	0	0	0	0
Forcible Fondling	2	1	1	0
Incest	0	0	0	0
Statutory Rape	0	0	0	0
Aggravated Assault	43	34	27	0
Simple Assault	93	83	79	0
Intimidation	8	3	2	0
Stalking	1	1	1	0
Crimes Against Property				
Arson	3	1	1	0
Bribery	0	0	0	0
Burglary	102	6	5	0
Counterfeiting/Forgery	0	0	0	0
Destruction/Damage/Vandalism	37	3	1	0
Embezzlement	0	0	0	0
Extortion/Blackmail	0	0	0	0
Fraud - False Pretenses	4	1	1	0
Fraud - Credit Card/ATM	2	0	0	0
Fraud - Impersonation	5	1	1	0
Fraud - Welfare	0	0	0	0
Fraud - Wire	0	0	0	0
Motor Vehicle Theft	8	0	0	0
Robbery	1	1	1	0
Stolen Property Offenses	1	0	0	0
Theft - Pocket-picking	0	0	0	0
Theft - Purse Snatching	0	0	0	0
Theft - Shoplifting	0	0	0	0
Theft From Building	31	9	10	0
Theft From Coin Machine	0	0	0	0
Theft From Motor Vehicle	11	0	0	0
Theft of Motor Vehicle Parts	3	0	0	0
Theft - All Other Larceny	47	6	12	0
Crimes Against Society				
Drug/Narcotic Violations	57	53	59	0
Drug/Narcotic Equipment Violations	28	26	13	0
Gambling - Betting/Wagering	0	0	0	0
Gambling - Operating/Promoting	0	0	0	0
Gambling - Equipment Violations	0	0	0	0
Gambling - Sports Tampering	0	0	0	0
Pornography/Obscene Material	0	0	0	0
Prostitution	0	0	0	0
Prostitution Assisting/Promoting	0	0	0	0
Weapon Law Violations	7	7	5	0
Total Group A Offenses	498	238	221	0



Perry County Sheriff's Office - 2012

2011 Population Estimate	N/A
Offense Overview	
Offense Total	315
Number Cleared	146
Percent Cleared	46.35 %
Group A Crimes per 100,000 population	N/A
Arrest Overview	
Total Arrests	260
Adult Arrests	249
Juvenile Arrests	11
Unknown Age	0
Arrests per 100,000 population	N/A
Average number offenses/incident	1.18

Domestic Violence Victims		
Offense	Reported	Cleared
Murder	0	0
Aggravated Assault	10	4
Simple Assault	27	23
Intimidation	5	1
Stalking	0	0
Forcible Rape	0	0
Forcible Sodomy	0	0
Sexual Assault W/Object	0	0
Forcible Fondling	0	0
Incest	0	0
Statutory Rape	0	0
Kidnapping/Abduction	3	3
Total	45	31

TIBRS Group B Arrests		
Offense	Adult	Juvenile
Bad Checks	3	0
Curfew/Vagrancy	0	o
Disorderly Conduct	9	o
DUI	18	1
Drunkenness	22	o
Family-Non Violent	0	0
Liquor Law Violations	8	2
Peeping Tom	0	0
Runaway	0	0
Trespass	2	0
All Other Offenses	77	1
Total Group B	139	4

	Offenses		Arrests	
TIBRS Group A Offenses	Reported	Cleared	Adult	Juvenile
Crimes Against Persons				
Murder	0	0	0	0
Negligent Manslaughter	0	0	0	0
Kidnapping/Abduction	3	3	1	0
Forcible Rape	1	0	0	0
Forcible Sodomy	0	0	0	0
Sexual Assault W/Object	0	0	0	0
Forcible Fondling	0	0	0	0
Incest	0	0	0	0
Statutory Rape	0	0	0	0
Aggravated Assault	22	14	7	0
Simple Assault	44	28	23	3
Intimidation	13	1	2	0
Stalking	9	3	2	0
Crimes Against Property				
Arson	1	0	0	0
Bribery	0	0	0	0
Burglary	32	3	2	0
Counterfeiting/Forgery	3	2	1	0
Destruction/Damage/Vandalism	22	4	2	0
Embezzlement	0	0	0	0
Extortion/Blackmail	0	0	0	0
Fraud - False Pretenses	2	0	0	0
Fraud - Credit Card/ATM	14	0	0	0
Fraud - Impersonation	8	3	3	0
Fraud - Welfare	0	0	0	0
Fraud - Wire	0	0	0	0
Motor Vehicle Theft	8	5	5	0
Robbery	1	1	2	0
Stolen Property Offenses	0	0	0	0
Theft - Pocket-picking	0	0	0	0
Theft - Purse Snatching	0	0	0	0
Theft - Shoplifting	3	2	2	0
Theft From Building	21	5	4	0
Theft From Coin Machine	0	0	0	0
Theft From Motor Vehicle	6	4	4	0
Theft of Motor Vehicle Parts	0	0	0	0
Theft - All Other Larceny	35	3	3	0
Crimes Against Society				
Drug/Narcotic Violations	31	31	28	4
Drug/Narcotic Equipment Violations	29	28	14	0
Gambling - Betting/Wagering	0	0	0	0
Gambling - Operating/Promoting	0	0	0	0
Gambling - Equipment Violations	0	0	0	0
Gambling - Sports Tampering	0	0	0	0
Pornography/Obscene Material	2	1	1	0
Prostitution	0	0	0	0
Prostitution Assisting/Promoting	0	0	0	0
Weapon Law Violations	5	5	4	0
Total Group A Offenses	315	146	110	7



Pickett County Sheriff's Office - 2012

2011 Population Estimate	N/A
Offense Overview	
Offense Total	61
Number Cleared	22
Percent Cleared	36.07 %
Group A Crimes per 100,000 population	N/A
Arrest Overview	
Total Arrests	37
Adult Arrests	37
Juvenile Arrests	0
Unknown Age	0
Arrests per 100,000 population	N/A
Average number offenses/incident	1.05

Domestic Violence Victims		
Offense	Reported	Cleared
Murder	0	0
Aggravated Assault	1	1
Simple Assault	5	3
Intimidation	0	0
Stalking	1	1
Forcible Rape	0	0
Forcible Sodomy	0	0
Sexual Assault W/Object	0	0
Forcible Fondling	0	0
Incest	0	0
Statutory Rape	0	0
Kidnapping/Abduction	0	0
Total	7	5

TIBRS Group B Arrests		
Offense	Adult	Juvenile
Bad Checks	0	0
Curfew/Vagrancy	0	0
Disorderly Conduct	0	o
DUI	6	o
Drunkenness	7	o
Family-Non Violent	0	0
Liquor Law Violations	0	o
Peeping Tom	0	0
Runaway	0	o
Trespass	0	o
All Other Offenses	2	0
Total Group B	15	0

	Offer	nses	Arrests		
TIBRS Group A Offenses	Reported	Cleared	Adult	Juvenile	
Crimes Against Persons					
Murder	0	0	0	0	
Negligent Manslaughter	0	0	0	0	
Kidnapping/Abduction	0	0	0	0	
Forcible Rape	0	0	0	0	
Forcible Sodomy	0	0	0	0	
Sexual Assault W/Object	0	0	0	0	
Forcible Fondling	0	0	0	0	
Incest	0	0	0	0	
Statutory Rape	0	0	0	0	
Aggravated Assault	1	1	1	0	
Simple Assault	6	4	4	0	
Intimidation	0	0	0	0	
Stalking	1	1	1	0	
Crimes Against Property	ı			0	
Arson	0	0	0	0	
Bribery	0	0	0	0	
Burglary	1	1	1	0	
Counterfeiting/Forgery	0	0	0	0	
Destruction/Damage/Vandalism	5	1	1	0	
Embezzlement	0	0	0	0	
Extortion/Blackmail	0	0	0	0	
Fraud - False Pretenses	1	0	0	0	
Fraud - Credit Card/ATM	1	0	0	0	
Fraud - Impersonation	0	0	0	0	
Fraud - Welfare	0	0	0	0	
Fraud - Wire	0	0	0	0	
Motor Vehicle Theft	4	0	0	0	
Robbery	0	0	0	0	
Stolen Property Offenses	0	0	0	0	
Theft - Pocket-picking	0	0	0	0	
Theft - Purse Snatching	0	0	0	0	
Theft - Shoplifting	0	0	0	0	
Theft From Building	23	2	2	0	
Theft From Coin Machine	1	0	0	0	
Theft From Motor Vehicle	3	0	0	0	
Theft of Motor Vehicle Parts	0	0	0	0	
Theft - All Other Larceny	2	0	0	0	
Crimes Against Society					
Drug/Narcotic Violations	5	5	6	0	
Drug/Narcotic Equipment Violations	7	7	6	0	
Gambling - Betting/Wagering	0	0	0	0	
Gambling - Operating/Promoting	0	0	0	0	
Gambling - Equipment Violations	0	0	0	0	
Gambling - Sports Tampering	0	0	0	0	
Pornography/Obscene Material	0	0	0	0	
Prostitution	0	0	0	0	
Prostitution Assisting/Promoting	0	0	0	0	
Weapon Law Violations	0	0	0	0	
Total Group A Offenses	61	22	22	0	



Data appears low for 2012. Check www.tncrimeonline.com for updates.

Polk County Sheriff's Office - 2012

2011 Population Estimate	N/A
Offense Overview	
Offense Total	783
Number Cleared	396
Percent Cleared	50.57 %
Group A Crimes per 100,000 population	N/A
Arrest Overview	
Total Arrests	769
Adult Arrests	751
Juvenile Arrests	18
Unknown Age	1
Arrests per 100,000 population	N/A
Average number offenses/incident	1.20

Domestic Violence Victims		
Offense	Reported	Cleared
Murder	0	0
Aggravated Assault	13	9
Simple Assault	60	41
Intimidation	4	1
Stalking	0	0
Forcible Rape	0	0
Forcible Sodomy	0	0
Sexual Assault W/Object	0	0
Forcible Fondling	1	1
Incest	0	0
Statutory Rape	1	1
Kidnapping/Abduction	0	0
Total	79	53

TIBRS Group B Arrests		
Offense	Adult	Juvenile
Bad Checks	0	0
Curfew/Vagrancy	0	0
Disorderly Conduct	16	0
DUI	48	0
Drunkenness	43	0
Family-Non Violent	0	0
Liquor Law Violations	2	0
Peeping Tom	0	0
Runaway	0	0
Trespass	6	0
All Other Offenses	303	4
Total Group B	418	4

	Offenses		Arrests	
TIBRS Group A Offenses	Reported	Cleared	Adult	Juvenile
Crimes Against Persons				
Murder	4	4	2	0
Negligent Manslaughter	0	0	0	0
Kidnapping/Abduction	0	0	0	0
Forcible Rape	1	1	0	0
Forcible Sodomy	0	0	0	0
Sexual Assault W/Object	0	0	0	0
Forcible Fondling	2	2	2	0
Incest	0	0	0	0
Statutory Rape	3	2	1	0
Aggravated Assault	38	33	25	0
Simple Assault	87	45	44	0
Intimidation	4	1	0	0
Stalking	0	0	0	0
Crimes Against Property				
Arson	0	0	0	0
Bribery	0	0	0	0
Burglary	106	27	36	0
Counterfeiting/Forgery	2	1	1	0
Destruction/Damage/Vandalism	97	18	7	11
Embezzlement	0	0	0	0
Extortion/Blackmail	0	0	0	0
Fraud - False Pretenses	0	0	0	0
Fraud - Credit Card/ATM	8	2	2	0
Fraud - Impersonation	1	1	1	0
Fraud - Welfare	0	0	0	0
Fraud - Wire	0	0	0	0
Motor Vehicle Theft	43	13	9	0
Robbery	2	1	1	0
Stolen Property Offenses	0	0	0	0
Theft - Pocket-picking	0	0	0	0
Theft - Purse Snatching	1	0	0	0
Theft - Shoplifting	9	9	11	0
Theft From Building	59	10	8	0
Theft From Coin Machine	0	0	0	0
Theft From Motor Vehicle	27	0	0	0
Theft of Motor Vehicle Parts	6	3	4	0
Theft - All Other Larceny	80	24	24	2
Crimes Against Society				
Drug/Narcotic Violations	105	104	117	1
Drug/Narcotic Equipment Violations	78	76	24	0
Gambling - Betting/Wagering	0	0	0	0
Gambling - Operating/Promoting	0	0	0	0
Gambling - Equipment Violations	0	0	0	0
Gambling - Sports Tampering	0	0	0	0
Pornography/Obscene Material	1	1	1	0
Prostitution	0	0	0	0
Prostitution Assisting/Promoting	0	0	0	0
Weapon Law Violations	19	18	13	0
Total Group A Offenses	783	396	333	14



Putnam County Sheriff's Office - 2012

2011 Population Estimate	N/A
Offense Overview	
Offense Total	2,169
Number Cleared	453
Percent Cleared	20.89 %
Group A Crimes per 100,000 population	N/A
Arrest Overview	
Total Arrests	2,517
Adult Arrests	2,485
Juvenile Arrests	32
Unknown Age	0
Arrests per 100,000 population	N/A
Average number offenses/incident	1.16

Domestic Violence Victims		
Offense	Reported	Cleared
Murder	0	0
Aggravated Assault	83	68
Simple Assault	187	145
Intimidation	23	2
Stalking	1	1
Forcible Rape	0	0
Forcible Sodomy	0	0
Sexual Assault W/Object	0	0
Forcible Fondling	1	0
Incest	0	0
Statutory Rape	0	0
Kidnapping/Abduction	5	4
Total	300	220

TIBRS Group B Arrests		
Offense	Adult	Juvenile
Bad Checks	104	0
Curfew/Vagrancy	0	0
Disorderly Conduct	13	1
DUI	81	0
Drunkenness	63	0
Family-Non Violent	1	0
Liquor Law Violations	0	0
Peeping Tom	0	0
Runaway	0	1
Trespass	7	0
All Other Offenses	1,795	8
Total Group B	2,064	10

	Offenses		Arrests	
TIBRS Group A Offenses	Reported	Cleared	Adult	Juvenile
Crimes Against Persons				
Murder	0	0	0	0
Negligent Manslaughter	0	0	0	0
Kidnapping/Abduction	8	4	1	0
Forcible Rape	7	1	1	0
Forcible Sodomy	0	0	0	0
Sexual Assault W/Object	0	0	0	0
Forcible Fondling	9	0	0	0
Incest	0	0	0	0
Statutory Rape	0	0	0	0
Aggravated Assault	132	101	76	4
Simple Assault	252	149	132	6
Intimidation	93	3	3	0
Stalking	2	1	1	0
Crimes Against Property				
Arson	2	1	1	0
Bribery	0	0	0	0
Burglary	271	10	14	0
Counterfeiting/Forgery	18	2	1	0
Destruction/Damage/Vandalism	365	14	11	3
Embezzlement	0	0	0	0
Extortion/Blackmail	0	0	0	0
Fraud - False Pretenses	49	4	4	0
Fraud - Credit Card/ATM	38	1	0	0
Fraud - Impersonation	15	3	4	0
Fraud - Welfare	0	0	0	0
Fraud - Wire	20	0	0	0
Motor Vehicle Theft	60	10	10	2
Robbery	3	1	1	0
Stolen Property Offenses	0	0	0	0
Theft - Pocket-picking	0	0	0	0
Theft - Purse Snatching	0	0	0	0
Theft - Shoplifting	1	0	0	0
Theft From Building	114	5	5	0
Theft From Coin Machine	1	0	0	0
Theft From Motor Vehicle	148	3	4	0
Theft of Motor Vehicle Parts	100	2	1	0
Theft - All Other Larceny	322	19	20	0
Crimes Against Society				
Drug/Narcotic Violations	87	77	93	6
Drug/Narcotic Equipment Violations	49	42	38	1
Gambling - Betting/Wagering	0	0	0	0
Gambling - Operating/Promoting	0	0	0	0
Gambling - Equipment Violations	0	0	0	0
Gambling - Sports Tampering	0	0	0	0
Pornography/Obscene Material	2	0	0	C
Prostitution	1	0	0	C
Prostitution Assisting/Promoting	0	0	0	C
Weapon Law Violations	0	0	0	C
Total Group A Offenses	2,169	453	421	22



Rhea County Sheriff's Office - 2012

2011 Population Estimate	N/A
Offense Overview	
Offense Total	1,102
Number Cleared	518
Percent Cleared	47.01 %
Group A Crimes per 100,000 population	N/A
Arrest Overview	
Total Arrests	1,133
Adult Arrests	1,087
Juvenile Arrests	46
Unknown Age	0
Arrests per 100,000 population	N/A
Average number offenses/incident	1.14

Domestic Violence Victims		
Offense	Reported	Cleared
Murder	0	0
Aggravated Assault	39	33
Simple Assault	87	58
Intimidation	42	9
Stalking	4	0
Forcible Rape	2	1
Forcible Sodomy	0	0
Sexual Assault W/Object	0	0
Forcible Fondling	2	0
Incest	1	0
Statutory Rape	0	0
Kidnapping/Abduction	6	6
Total	183	107

TIBRS Group B Arrests		
Offense	Adult	Juvenile
Bad Checks	5	0
Curfew/Vagrancy	0	0
Disorderly Conduct	16	13
DUI	103	1
Drunkenness	89	o
Family-Non Violent	4	0
Liquor Law Violations	20	10
Peeping Tom	0	0
Runaway	0	2
Trespass	9	1
All Other Offenses	526	2
Total Group B	772	29

	Offenses		Arrests	
TIBRS Group A Offenses	Reported	Cleared	Adult	Juvenile
Crimes Against Persons				
Murder	0	0	0	0
Negligent Manslaughter	1	1	0	0
Kidnapping/Abduction	7	6	6	0
Forcible Rape	3	2	1	1
Forcible Sodomy	0	0	0	0
Sexual Assault W/Object	0	0	0	0
Forcible Fondling	2	0	0	0
Incest	1	0	0	0
Statutory Rape	0	0	0	0
Aggravated Assault	74	56	38	2
Simple Assault	127	78	53	8
Intimidation	81	11	10	1
Stalking	7	0	0	0
Crimes Against Property				
Arson	1	0	0	0
Bribery	0	0	0	0
Burglary	123	22	17	0
Counterfeiting/Forgery	3	2	2	0
Destruction/Damage/Vandalism	108	10	7	1
Embezzlement	3	1	1	0
Extortion/Blackmail	0	0	0	0
Fraud - False Pretenses	4	1	1	0
Fraud - Credit Card/ATM	0	0	0	0
Fraud - Impersonation	3	0	0	0
Fraud - Welfare	0	0	0	0
Fraud - Wire	0	0	0	0
Motor Vehicle Theft	40	12	9	1
Robbery	4	3	2	0
Stolen Property Offenses	0	0	0	0
Theft - Pocket-picking	2	0	0	0
Theft - Purse Snatching	0	0	0	0
Theft - Shoplifting	5	5	3	0
Theft From Building	69	12	11	0
Theft From Coin Machine	0	0	0	0
Theft From Motor Vehicle	38	3	3	0
Theft of Motor Vehicle Parts	27	2	1	0
Theft - All Other Larceny	92	15	10	0
Crimes Against Society				
Drug/Narcotic Violations	163	162	104	2
Drug/Narcotic Equipment Violations	96	96	29	0
Gambling - Betting/Wagering	0	0	0	0
Gambling - Operating/Promoting	0	0	0	0
Gambling - Equipment Violations	0	0	0	0
Gambling - Sports Tampering	0	0	0	0
Pornography/Obscene Material	0	0	0	0
Prostitution	0	0	0	0
Prostitution Assisting/Promoting	0	0	0	0
Weapon Law Violations	18	18	7	1
Total Group A Offenses	1,102	518	315	17



Roane County Sheriff's Office - 2012

2011 Population Estimate	N/A
Offense Overview	
Offense Total	1,217
Number Cleared	489
Percent Cleared	40.18 %
Group A Crimes per 100,000 population	N/A
Arrest Overview	
Total Arrests	1,775
Adult Arrests	1,763
Juvenile Arrests	12
Unknown Age	0
Arrests per 100,000 population	N/A
Average number offenses/incident	1.24

Domestic Violence Victims		
Offense	Reported	Cleared
Murder	0	0
Aggravated Assault	23	21
Simple Assault	79	70
Intimidation	8	3
Stalking	4	1
Forcible Rape	4	2
Forcible Sodomy	0	0
Sexual Assault W/Object	0	0
Forcible Fondling	0	0
Incest	2	1
Statutory Rape	1	0
Kidnapping/Abduction	1	1
Total	122	99

TIBRS Group B Arrests		
Offense	Adult	Juvenile
Bad Checks	3	0
Curfew/Vagrancy	0	o
Disorderly Conduct	5	o
DUI	84	o
Drunkenness	30	o
Family-Non Violent	5	0
Liquor Law Violations	23	o
Peeping Tom	0	0
Runaway	0	1
Trespass	12	o
All Other Offenses	1,179	5
Total Group B	1,341	6

	Offenses		Arrests	
TIBRS Group A Offenses	Reported	Cleared	Adult	Juvenile
Crimes Against Persons				
Murder	0	0	0	0
Negligent Manslaughter	0	0	0	0
Kidnapping/Abduction	1	1	1	0
Forcible Rape	7	3	2	0
Forcible Sodomy	0	0	0	0
Sexual Assault W/Object	0	0	0	0
Forcible Fondling	3	1	1	0
Incest	2	1	0	1
Statutory Rape	1	0	0	0
Aggravated Assault	45	36	37	0
Simple Assault	129	100	98	1
Intimidation	38	7	4	2
Stalking	18	1	1	0
Crimes Against Property				
Arson	5	1	1	0
Bribery	0	0	0	0
Burglary	247	54	51	0
Counterfeiting/Forgery	6	3	2	0
Destruction/Damage/Vandalism	155	34	17	0
Embezzlement	0	0	0	0
Extortion/Blackmail	0	0	0	0
Fraud - False Pretenses	1	1	1	0
Fraud - Credit Card/ATM	5	3	3	0
Fraud - Impersonation	0	0	0	0
Fraud - Welfare	0	0	0	0
Fraud - Wire	0	0	0	0
Motor Vehicle Theft	39	8	6	0
Robbery	0	0	0	0
Stolen Property Offenses	2	2	1	0
Theft - Pocket-picking	3	1	0	0
Theft - Purse Snatching	4	2	1	0
Theft - Shoplifting	0	0	0	0
Theft From Building	146	35	25	0
Theft From Coin Machine	1	1	2	0
Theft From Motor Vehicle	31	3	3	0
Theft of Motor Vehicle Parts	7	1	1	0
Theft - All Other Larceny	129	21	25	0
Crimes Against Society				
Drug/Narcotic Violations	132	116	116	2
Drug/Narcotic Equipment Violations	49	43	15	0
Gambling - Betting/Wagering	0	0	0	0
Gambling - Operating/Promoting	0	0	0	0
Gambling - Equipment Violations	0	0	0	0
Gambling - Sports Tampering	0	0	0	0
Pornography/Obscene Material	0	o	0	0
Prostitution	0	0	0	0
Prostitution Assisting/Promoting	0	o	0	0
Weapon Law Violations	11	10	8	0
Total Group A Offenses	1,217	489	422	6



Robertson County Sheriff's Office - 2012

2011 Population Estimate	N/A
Offense Overview	
Offense Total	886
Number Cleared	549
Percent Cleared	61.96 %
Group A Crimes per 100,000 population	N/A
Arrest Overview	
Total Arrests	1,665
Adult Arrests	1,606
Juvenile Arrests	59
Unknown Age	0
Arrests per 100,000 population	N/A
Average number offenses/incident	1.18

Domestic Violence Victims		
Offense	Reported	Cleared
Murder	0	0
Aggravated Assault	25	23
Simple Assault	132	121
Intimidation	1	1
Stalking	0	0
Forcible Rape	1	1
Forcible Sodomy	0	0
Sexual Assault W/Object	0	0
Forcible Fondling	3	2
Incest	0	0
Statutory Rape	2	1
Kidnapping/Abduction	0	0
Total	164	149

TIBRS Group B Arrests		
Offense	Adult	Juvenile
Bad Checks	6	0
Curfew/Vagrancy	0	0
Disorderly Conduct	8	3
DUI	63	0
Drunkenness	15	0
Family-Non Violent	7	1
Liquor Law Violations	5	0
Peeping Tom	0	0
Runaway	0	2
Trespass	6	0
All Other Offenses	1,176	4
Total Group B	1,286	10

	Offenses		Arrests	
TIBRS Group A Offenses	Reported	Cleared	Adult	Juvenile
Crimes Against Persons				
Murder	0	0	0	0
Negligent Manslaughter	0	0	0	0
Kidnapping/Abduction	0	0	0	0
Forcible Rape	4	2	1	0
Forcible Sodomy	0	0	0	0
Sexual Assault W/Object	0	0	0	0
Forcible Fondling	4	2	2	0
Incest	0	0	0	0
Statutory Rape	3	2	1	0
Aggravated Assault	41	37	23	1
Simple Assault	195	165	82	2
Intimidation	4	4	1	0
Stalking	0	0	0	0
Crimes Against Property				
Arson	0	0	0	0
Bribery	0	0	0	0
Burglary	120	38	32	4
Counterfeiting/Forgery	2	2	2	0
Destruction/Damage/Vandalism	60	23	7	9
Embezzlement	0	0	0	0
Extortion/Blackmail	0	0	0	0
Fraud - False Pretenses	3	3	1	0
Fraud - Credit Card/ATM	2	0	0	0
Fraud - Impersonation	4	4	4	0
Fraud - Welfare	0	0	0	0
Fraud - Wire	0	0	0	0
Motor Vehicle Theft	27	10	8	0
Robbery	2	1	1	0
Stolen Property Offenses	0	0	0	0
Theft - Pocket-picking	1	1	0	0
Theft - Purse Snatching	0	0	0	0
Theft - Shoplifting	1	0	0	0
Theft From Building	21	6	3	0
Theft From Coin Machine	0	0	0	0
Theft From Motor Vehicle	45	8	6	1
Theft of Motor Vehicle Parts	9	2	4	0
Theft - All Other Larceny	132	54	36	5
Crimes Against Society				
Drug/Narcotic Violations	120	106	90	20
Drug/Narcotic Equipment Violations	65	59	5	4
Gambling - Betting/Wagering	0	0	0	0
Gambling - Operating/Promoting	0	0	0	0
Gambling - Equipment Violations	1	1	1	0
Gambling - Sports Tampering	0	0	0	0
Pornography/Obscene Material	2	1	0	0
Prostitution	0	0	0	0
Prostitution Assisting/Promoting	0	0	0	0
Weapon Law Violations	18	18	10	3
Total Group A Offenses	886	549	320	49



Rutherford County Sheriff's Office - 2012

2011 Population Estimate	N/A
Offense Overview	
Offense Total	4,002
Number Cleared	1,934
Percent Cleared	48.33 %
Group A Crimes per 100,000 population	N/A
Arrest Overview	
Total Arrests	10,133
Adult Arrests	9,603
Juvenile Arrests	530
Unknown Age	0
Arrests per 100,000 population	N/A
Average number offenses/incident	1.17

Domestic Violence Victims		
Offense	Reported	Cleared
Murder	0	0
Aggravated Assault	115	92
Simple Assault	480	390
Intimidation	52	30
Stalking	4	4
Forcible Rape	2	0
Forcible Sodomy	0	0
Sexual Assault W/Object	0	0
Forcible Fondling	4	0
Incest	0	0
Statutory Rape	1	1
Kidnapping/Abduction	3	1
Total	661	518

TIBRS Group B Arrests		
Offense	Adult	Juvenile
Bad Checks	70	0
Curfew/Vagrancy	0	o
Disorderly Conduct	16	22
DUI	408	2
Drunkenness	67	4
Family-Non Violent	6	1
Liquor Law Violations	57	6
Peeping Tom	0	0
Runaway	0	15
Trespass	10	0
All Other Offenses	7,817	244
Total Group B	8,451	294

	Offenses		Arrests	
TIBRS Group A Offenses	Reported	Cleared	Adult	Juvenile
Crimes Against Persons				
Murder	0	0	0	0
Negligent Manslaughter	0	0	0	0
Kidnapping/Abduction	5	2	0	0
Forcible Rape	12	3	2	0
Forcible Sodomy	1	0	0	0
Sexual Assault W/Object	2	0	0	0
Forcible Fondling	21	5	1	0
Incest	0	0	0	0
Statutory Rape	1	1	1	0
Aggravated Assault	216	136	80	12
Simple Assault	749	505	162	72
Intimidation	160	48	10	7
Stalking	9	8	2	0
Crimes Against Property				
Arson	3	1	0	0
Bribery	0	0	0	0
Burglary	399	29	17	7
Counterfeiting/Forgery	28	8	8	0
Destruction/Damage/Vandalism	210	26	10	8
Embezzlement	4	1	0	0
Extortion/Blackmail	1	0	0	0
Fraud - False Pretenses	55	5	5	0
Fraud - Credit Card/ATM	92	3	0	0
Fraud - Impersonation	48	8	4	0
Fraud - Welfare	0	0	0	0
Fraud - Wire	9	0	0	0
Motor Vehicle Theft	103	21	11	9
Robbery	14	4	2	0
Stolen Property Offenses	6	2	2	0
Theft - Pocket-picking	0	0	0	0
Theft - Purse Snatching	2	0	0	0
Theft - Shoplifting	62	54	36	20
Theft From Building	185	28	10	9
Theft From Coin Machine	1	0	0	0
Theft From Motor Vehicle	186	12	7	0
Theft of Motor Vehicle Parts	57	5	6	0
Theft - All Other Larceny	323	27	30	3
Crimes Against Society				
Drug/Narcotic Violations	626	599	579	72
Drug/Narcotic Equipment Violations	346	334	128	6
Gambling - Betting/Wagering	0	0	0	0
Gambling - Operating/Promoting	0	0	0	0
Gambling - Equipment Violations	0	0	0	0
Gambling - Sports Tampering	0	0	0	0
Pornography/Obscene Material	5	3	0	0
Prostitution	3	2	2	0
Prostitution Assisting/Promoting	0	0	0	0
Weapon Law Violations	58	54	37	11
Total Group A Offenses	4,002	1,934	1,152	236



Scott County Sheriff's Office - 2012

2011 Population Estimate	N/A
Offense Overview	
Offense Total	733
Number Cleared	355
Percent Cleared	48.43 %
Group A Crimes per 100,000 population	N/A
Arrest Overview	
Total Arrests	1,181
Adult Arrests	1,139
Juvenile Arrests	42
Unknown Age	0
Arrests per 100,000 population	N/A
Average number offenses/incident	1.12

Domestic Violence Victims		
Offense	Reported	Cleared
Murder	0	0
Aggravated Assault	11	9
Simple Assault	44	41
Intimidation	31	8
Stalking	0	0
Forcible Rape	1	1
Forcible Sodomy	1	1
Sexual Assault W/Object	0	0
Forcible Fondling	3	3
Incest	0	0
Statutory Rape	1	1
Kidnapping/Abduction	1	1
Total	93	65

TIBRS Group B Arrests		
Offense	Adult	Juvenile
Bad Checks	28	0
Curfew/Vagrancy	0	0
Disorderly Conduct	3	1
DUI	32	1
Drunkenness	27	8
Family-Non Violent	136	0
Liquor Law Violations	4	2
Peeping Tom	0	0
Runaway	0	0
Trespass	6	1
All Other Offenses	566	19
Total Group B	802	32

	Offenses		Arrests	
TIBRS Group A Offenses	Reported	Cleared	Adult	Juvenile
Crimes Against Persons				
Murder	1	1	1	0
Negligent Manslaughter	0	0	0	0
Kidnapping/Abduction	1	1	1	0
Forcible Rape	1	1	1	0
Forcible Sodomy	1	1	0	1
Sexual Assault W/Object	0	0	0	0
Forcible Fondling	6	6	2	2
Incest	0	0	0	0
Statutory Rape	3	3	3	0
Aggravated Assault	21	16	12	0
Simple Assault	69	60	56	2
Intimidation	80	35	32	0
Stalking	2	2	2	0
Crimes Against Property				
Arson	2	1	0	0
Bribery	0	0	0	0
Burglary	132	20	31	0
Counterfeiting/Forgery	9	5	6	0
Destruction/Damage/Vandalism	67	11	17	1
Embezzlement	0	0	0	0
Extortion/Blackmail	0	0	0	0
Fraud - False Pretenses	7	4	3	0
Fraud - Credit Card/ATM	3	3	3	0
Fraud - Impersonation	0	0	0	0
Fraud - Welfare	0	0	0	0
Fraud - Wire	0	0	0	0
Motor Vehicle Theft	25	13	16	0
Robbery	0	0	0	0
Stolen Property Offenses	0	0	0	0
Theft - Pocket-picking	0	0	0	0
Theft - Purse Snatching	0	0	0	0
Theft - Shoplifting	2	2	2	0
Theft From Building	35	17	18	3
Theft From Coin Machine	0	0	0	0
Theft From Motor Vehicle	23	1	1	0
Theft of Motor Vehicle Parts	7	1	2	0
Theft - All Other Larceny	117	32	32	0
Crimes Against Society				
Drug/Narcotic Violations	78	78	85	1
Drug/Narcotic Equipment Violations	39	39	10	0
Gambling - Betting/Wagering	0	0	0	0
Gambling - Operating/Promoting	0	0	0	0
Gambling - Equipment Violations	0	0	0	0
Gambling - Sports Tampering	0	0	0	0
Pornography/Obscene Material	0	0	0	0
Prostitution		0	0	0
Prostitution Assisting/Promoting		0	0	0
Weapon Law Violations	2	2	1	0
Total Group A Offenses	733	355	337	10



Sequatchie County Sheriff's Office - 2012

2011 Population Estimate	N/A
Offense Overview	
Offense Total	492
Number Cleared	225
Percent Cleared	45.73 %
Group A Crimes per 100,000 population	N/A
Arrest Overview	
Total Arrests	442
Adult Arrests	430
Juvenile Arrests	12
Unknown Age	0
Arrests per 100,000 population	N/A
Average number offenses/incident	1.18

Domestic Violence Victims		
Offense	Reported	Cleared
Murder	0	0
Aggravated Assault	12	11
Simple Assault	51	39
Intimidation	16	9
Stalking	1	0
Forcible Rape	1	0
Forcible Sodomy	0	0
Sexual Assault W/Object	0	0
Forcible Fondling	2	0
Incest	0	0
Statutory Rape	0	0
Kidnapping/Abduction	3	3
Total	86	62

TIBRS Group B Arrests		
Offense	Adult	Juvenile
Bad Checks	0	0
Curfew/Vagrancy	0	0
Disorderly Conduct	14	2
DUI	47	0
Drunkenness	19	0
Family-Non Violent	2	0
Liquor Law Violations	2	0
Peeping Tom	0	0
Runaway	0	0
Trespass	2	0
All Other Offenses	171	3
Total Group B	257	5

	Offenses		Arrests	
TIBRS Group A Offenses	Reported	Cleared	Adult	Juvenile
Crimes Against Persons				
Murder	0	0	0	0
Negligent Manslaughter	0	0	0	0
Kidnapping/Abduction	3	3	2	0
Forcible Rape	2	0	0	0
Forcible Sodomy	1	0	0	0
Sexual Assault W/Object	0	0	0	0
Forcible Fondling	3	0	0	0
Incest	0	0	0	0
Statutory Rape	0	0	0	0
Aggravated Assault	32	28	17	0
Simple Assault	67	48	43	0
Intimidation	26	12	10	0
Stalking	2	1	1	0
Crimes Against Property				
Arson	6	1	2	0
Bribery	0	0	0	0
Burglary	60	11	11	1
Counterfeiting/Forgery	7	2	4	0
Destruction/Damage/Vandalism	56	16	8	0
Embezzlement	0	0	0	0
Extortion/Blackmail	0	0	0	0
Fraud - False Pretenses	16	16	14	0
Fraud - Credit Card/ATM	5	0	0	0
Fraud - Impersonation	4	2	0	0
Fraud - Welfare	0	0	0	0
Fraud - Wire	0	0	0	0
Motor Vehicle Theft	26	4	5	0
Robbery	1	1	0	0
Stolen Property Offenses	2	2	1	0
Theft - Pocket-picking	0	0	0	0
Theft - Purse Snatching	0	0	0	0
Theft - Shoplifting	0	0	0	0
Theft From Building	20	1	1	0
Theft From Coin Machine	0	0	0	0
Theft From Motor Vehicle	14	0	0	0
Theft of Motor Vehicle Parts	3	1	1	0
Theft - All Other Larceny	58	4	7	0
Crimes Against Society				
Drug/Narcotic Violations	51	47	37	6
Drug/Narcotic Equipment Violations	17	15	3	0
Gambling - Betting/Wagering	0	0	0	0
Gambling - Operating/Promoting	0	0	0	0
Gambling - Equipment Violations	0	0	0	0
Gambling - Sports Tampering	0	0	0	0
Pornography/Obscene Material	0	0	0	0
Prostitution	0	0	0	0
Prostitution Assisting/Promoting		0	0	0
Weapon Law Violations	10	10	6	0
Total Group A Offenses	492	225	173	7
	.02			· '



Sevier County Sheriff's Office - 2012

2011 Population Estimate	N/A
Offense Overview	
Offense Total	3,732
Number Cleared	1,347
Percent Cleared	36.09 %
Group A Crimes per 100,000 population	N/A
Arrest Overview	
Total Arrests	892
Adult Arrests	840
Juvenile Arrests	52
Unknown Age	0
Arrests per 100,000 population	N/A
Average number offenses/incident	1.08

Domestic Violence Victims		
Offense	Reported	Cleared
Murder	2	1
Aggravated Assault	49	42
Simple Assault	346	335
Intimidation	149	136
Stalking	5	4
Forcible Rape	6	2
Forcible Sodomy	0	0
Sexual Assault W/Object	0	0
Forcible Fondling	8	1
Incest	0	0
Statutory Rape	4	1
Kidnapping/Abduction	2	0
Total	571	522

TIBRS Group B Arrests		
Offense	Adult	Juvenile
Bad Checks	0	0
Curfew/Vagrancy	0	0
Disorderly Conduct	13	2
DUI	85	0
Drunkenness	87	1
Family-Non Violent	0	0
Liquor Law Violations	1	0
Peeping Tom	0	0
Runaway	0	2
Trespass	6	0
All Other Offenses	175	9
Total Group B	367	14

	Offenses		Arrests	
TIBRS Group A Offenses	Reported	Cleared	Adult	Juvenile
Crimes Against Persons				
Murder	2	1	0	0
Negligent Manslaughter	0	0	0	0
Kidnapping/Abduction	3	1	0	0
Forcible Rape	13	4	0	0
Forcible Sodomy	0	0	0	0
Sexual Assault W/Object	0	0	0	0
Forcible Fondling	16	5	2	0
Incest	0	0	0	0
Statutory Rape	7	3	2	0
Aggravated Assault	114	95	47	2
Simple Assault	495	461	125	8
Intimidation	325	276	23	1
Stalking	11	9	0	0
Crimes Against Property				
Arson	4	1	1	0
Bribery	0	0	0	0
Burglary	835	63	53	4
Counterfeiting/Forgery	55	13	8	0
Destruction/Damage/Vandalism	511	100	12	2
Embezzlement	1	1	1	0
Extortion/Blackmail	0	0	0	0
Fraud - False Pretenses	16	2	1	0
Fraud - Credit Card/ATM	25	3	2	0
Fraud - Impersonation	8	3	1	0
Fraud - Welfare	0	0	0	0
Fraud - Wire	2	0	0	0
Motor Vehicle Theft	96	24	16	5
Robbery	13	7	6	3
Stolen Property Offenses	1	1	2	0
Theft - Pocket-picking	0	0	0	0
Theft - Purse Snatching	0	0	0	0
Theft - Shoplifting	13	4	2	0
Theft From Building	452	108	47	3
Theft From Coin Machine	2	0	0	0
Theft From Motor Vehicle	132	4	2	2
Theft of Motor Vehicle Parts	9	1	1	0
Theft - All Other Larceny	489	83	50	1
Crimes Against Society				
Drug/Narcotic Violations	46	44	41	6
Drug/Narcotic Equipment Violations	22	19	20	0
Gambling - Betting/Wagering	0	0	0	0
Gambling - Operating/Promoting	0	0	0	0
Gambling - Equipment Violations	0	0	0	0
Gambling - Sports Tampering	0	0	0	0
Pornography/Obscene Material	2	0	0	0
Prostitution	0	0	0	0
Prostitution Assisting/Promoting	0	0	0	0
Weapon Law Violations	12	11	8	1
Total Group A Offenses	3,732	1,347	473	38



Shelby County Sheriff's Office - 2012

2011 Population Estimate	N/A
Offense Overview	
Offense Total	8,522
Number Cleared	2,214
Percent Cleared	25.98 %
Group A Crimes per 100,000 population	N/A
Arrest Overview	
Total Arrests	2,887
Adult Arrests	2,188
Juvenile Arrests	699
Unknown Age	0
Arrests per 100,000 population	N/A
Average number offenses/incident	1.16

Domestic Violence Victims		
Offense	Reported	Cleared
Murder	1	0
Aggravated Assault	201	136
Simple Assault	1,001	457
Intimidation	236	46
Stalking	25	4
Forcible Rape	14	6
Forcible Sodomy	7	3
Sexual Assault W/Object	0	0
Forcible Fondling	18	5
Incest	1	0
Statutory Rape	8	1
Kidnapping/Abduction	10	1
Total	1,522	659

TIBRS Group B Arrests		
Offense	Adult	Juvenile
Bad Checks	1	0
Curfew/Vagrancy	0	47
Disorderly Conduct	59	25
DUI	446	6
Drunkenness	36	2
Family-Non Violent	0	0
Liquor Law Violations	23	o
Peeping Tom	0	0
Runaway	0	1
Trespass	17	13
All Other Offenses	309	28
Total Group B	891	122

	Offenses		Arrests	
TIBRS Group A Offenses	Reported	Cleared	Adult	Juvenile
Crimes Against Persons				
Murder	1	0	0	0
Negligent Manslaughter	0	0	0	0
Kidnapping/Abduction	16	3	2	0
Forcible Rape	33	9	1	6
Forcible Sodomy	13	3	1	0
Sexual Assault W/Object	0	0	0	0
Forcible Fondling	46	13	3	6
Incest	1	0	0	0
Statutory Rape	15	4	2	0
Aggravated Assault	485	252	139	36
Simple Assault	1,852	841	420	281
Intimidation	665	66	16	11
Stalking	37	5	4	0
Crimes Against Property				
Arson	11	1	0	1
Bribery	0	0	0	0
Burglary	945	68	57	27
Counterfeiting/Forgery	46	7	7	0
Destruction/Damage/Vandalism	888	94	17	24
Embezzlement	66	33	40	0
Extortion/Blackmail	1	0	0	0
Fraud - False Pretenses	72	5	9	0
Fraud - Credit Card/ATM	10	1	2	0
Fraud - Impersonation	151	6	6	0
Fraud - Welfare	1	0	0	0
Fraud - Wire	2	0	0	0
Motor Vehicle Theft	170	3	2	2
Robbery	78	14	13	7
Stolen Property Offenses	70	33	30	7
Theft - Pocket-picking	9	1	0	3
Theft - Purse Snatching	2	1	1	0
Theft - Shoplifting	146	53	52	13
Theft From Building	389	33	9	20
Theft From Coin Machine	1	0	0	0
Theft From Motor Vehicle	594	11	7	8
Theft of Motor Vehicle Parts	206	1	1	0
Theft - All Other Larceny	661	23	24	12
Crimes Against Society				
Drug/Narcotic Violations	547	410	383	80
Drug/Narcotic Equipment Violations	170	128	23	11
Gambling - Betting/Wagering	1	0	0	0
Gambling - Operating/Promoting	0	0	0	0
Gambling - Equipment Violations	0	0	0	0
Gambling - Sports Tampering	0	О	0	0
Pornography/Obscene Material	0	o	0	0
Prostitution	2	1	1	0
Prostitution Assisting/Promoting	2	2	1	0
Weapon Law Violations	117	89	24	22
Total Group A Offenses	8,522	2,214	1,297	577



Smith County Sheriff's Office - 2012

2011 Population Estimate	N/A
Offense Overview	
Offense Total	645
Number Cleared	202
Percent Cleared	31.32 %
Group A Crimes per 100,000 population	N/A
Arrest Overview	
Total Arrests	562
Adult Arrests	550
Juvenile Arrests	12
Unknown Age	0
Arrests per 100,000 population	N/A
Average number offenses/incident	1.14

Domestic Violence Victims		
Offense	Reported	Cleared
Murder	0	0
Aggravated Assault	11	10
Simple Assault	49	35
Intimidation	18	0
Stalking	5	1
Forcible Rape	2	1
Forcible Sodomy	0	0
Sexual Assault W/Object	0	0
Forcible Fondling	2	1
Incest	2	0
Statutory Rape	0	0
Kidnapping/Abduction	0	0
Total	89	48

TIBRS Group B Arrests		
Offense	Adult	Juvenile
Bad Checks	28	0
Curfew/Vagrancy	0	0
Disorderly Conduct	1	o
DUI	19	0
Drunkenness	14	o
Family-Non Violent	1	0
Liquor Law Violations	3	o
Peeping Tom	0	0
Runaway	0	4
Trespass	7	0
All Other Offenses	304	0
Total Group B	377	4

	Offenses		Arrests	
TIBRS Group A Offenses	Reported	Cleared	Adult	Juvenile
Crimes Against Persons				
Murder	0	0	0	0
Negligent Manslaughter	0	0	0	0
Kidnapping/Abduction	0	0	0	0
Forcible Rape	5	1	1	0
Forcible Sodomy	0	0	0	0
Sexual Assault W/Object	0	0	0	0
Forcible Fondling	4	2	0	2
Incest	2	0	0	0
Statutory Rape	1	0	0	0
Aggravated Assault	25	21	19	0
Simple Assault	77	48	41	2
Intimidation	40	4	4	0
Stalking	31	3	3	0
Crimes Against Property				
Arson	2	2	3	2
Bribery	0	0	0	0
Burglary	96	17	17	0
Counterfeiting/Forgery	10	4	4	0
Destruction/Damage/Vandalism	106	15	11	0
Embezzlement	0	0	0	0
Extortion/Blackmail		0	0	0
Fraud - False Pretenses	12	2	3	0
Fraud - Credit Card/ATM	4	1	0	0
Fraud - Impersonation	4	0	0	0
Fraud - Welfare	0	0	0	0
Fraud - Wire		0	0	0
Motor Vehicle Theft	22	7	6	0
Robbery	1	0	0	0
Stolen Property Offenses	'	0	0	0
Theft - Pocket-picking	0	0	0	
Theft - Purse Snatching		0	0	
Theft - Shoplifting		0	0	0
Theft From Building	3	0	0	0
Theft From Coin Machine		1	2	0
Theft From Motor Vehicle	13	1	1	0
Theft of Motor Vehicle Parts	10	•	•	
Theft - All Other Larceny	115	2 19	2 18	0
Crimes Against Society	113	19	10	0
Drug/Narcotic Violations	35	30	33	1
	18	17		
Drug/Narcotic Equipment Violations Gambling - Betting/Wagering	0	0	4	0
			0	
Gambling - Operating/Promoting	0	0	0	0
Gambling - Equipment Violations	0			
Gambling - Sports Tampering	0	0	0	0
Pornography/Obscene Material	0	0	0	0
Prostitution	0	0	0	0
Prostitution Assisting/Promoting	0	0	0	0
Weapon Law Violations	7	5	1	1
Total Group A Offenses	645	202	173	8



Stewart County Sheriff's Office - 2012

2011 Population Estimate	N/A
Offense Overview	
Offense Total	306
Number Cleared	123
Percent Cleared	40.20 %
Group A Crimes per 100,000 population	N/A
Arrest Overview	
Total Arrests	432
Adult Arrests	419
Juvenile Arrests	13
Unknown Age	0
Arrests per 100,000 population	N/A
Average number offenses/incident	1.24

Domestic Violence Victims		
Offense	Reported	Cleared
Murder	0	0
Aggravated Assault	17	17
Simple Assault	24	19
Intimidation	1	1
Stalking	0	0
Forcible Rape	0	0
Forcible Sodomy	1	0
Sexual Assault W/Object	0	0
Forcible Fondling	0	0
Incest	0	0
Statutory Rape	1	1
Kidnapping/Abduction	0	0
Total	44	38

TIBRS Group B Arrests		
Offense	Adult	Juvenile
Bad Checks	12	0
Curfew/Vagrancy	0	0
Disorderly Conduct	1	0
DUI	18	0
Drunkenness	6	0
Family-Non Violent	0	0
Liquor Law Violations	3	1
Peeping Tom	0	0
Runaway	0	0
Trespass	8	0
All Other Offenses	277	7
Total Group B	325	8

	Offenses		Arrests	
TIBRS Group A Offenses	Reported	Cleared	Adult	Juvenile
Crimes Against Persons				
Murder	0	0	0	0
Negligent Manslaughter	0	0	0	0
Kidnapping/Abduction	0	0	0	0
Forcible Rape	1	0	0	0
Forcible Sodomy	2	0	0	0
Sexual Assault W/Object	0	0	0	o
Forcible Fondling	0	0	0	0
Incest	0	0	0	0
Statutory Rape	2	1	0	0
Aggravated Assault	31	28	22	1
Simple Assault	35	27	19	1
Intimidation	2	2	2	0
Stalking	1	1	1	o
Crimes Against Property				
Arson	3	0	0	0
Bribery	0	0	0	0
Burglary	50	8	8	o
Counterfeiting/Forgery	2	2	1	0
Destruction/Damage/Vandalism	59	7	3	0
Embezzlement	1	1	2	o
Extortion/Blackmail	0	0	0	0
Fraud - False Pretenses	1	0	0	o
Fraud - Credit Card/ATM	4	0	0	0
Fraud - Impersonation	2	0	0	o
Fraud - Welfare	0	0	0	0
Fraud - Wire	0	0	0	0
Motor Vehicle Theft	13	4	3	0
Robbery	2	1	2	0
Stolen Property Offenses	0	0	0	0
Theft - Pocket-picking	0	0	0	0
Theft - Purse Snatching	0	0	0	0
Theft - Shoplifting	4	4	4	1
Theft From Building	16	6	6	0
Theft From Coin Machine	0	0	0	0
Theft From Motor Vehicle	13	1	1	0
Theft of Motor Vehicle Parts	4	1	0	0
Theft - All Other Larceny	34	5	3	o
Crimes Against Society				
Drug/Narcotic Violations	12	12	12	1
Drug/Narcotic Equipment Violations	7	7	2	0
Gambling - Betting/Wagering	0	О	0	0
Gambling - Operating/Promoting	0	0	0	0
Gambling - Equipment Violations	0	0	0	0
Gambling - Sports Tampering	0	0	0	0
Pornography/Obscene Material	0	0	0	0
Prostitution	0	0	0	0
Prostitution Assisting/Promoting	0	0	0	0
1				
Weapon Law Violations	5	5	3	1



Sullivan County Sheriff's Office - 2012

2011 Population Estimate	N/A
Offense Overview	
Offense Total	4,448
Number Cleared	1,841
Percent Cleared	41.39 %
Group A Crimes per 100,000 population	N/A
Arrest Overview	
Total Arrests	5,112
Adult Arrests	4,975
Juvenile Arrests	137
Unknown Age	0
Arrests per 100,000 population	N/A
Average number offenses/incident	1.19

Domestic Violence Victims		
Offense	Reported	Cleared
Murder	0	0
Aggravated Assault	192	155
Simple Assault	626	385
Intimidation	110	55
Stalking	4	2
Forcible Rape	7	1
Forcible Sodomy	10	8
Sexual Assault W/Object	12	9
Forcible Fondling	41	27
Incest	3	2
Statutory Rape	4	1
Kidnapping/Abduction	16	10
Total	1,025	655

TIBRS Group B Arrests		
Offense	Adult	Juvenile
Bad Checks	1	0
Curfew/Vagrancy	0	0
Disorderly Conduct	28	0
DUI	123	0
Drunkenness	54	0
Family-Non Violent	9	0
Liquor Law Violations	4	0
Peeping Tom	0	0
Runaway	0	54
Trespass	4	0
All Other Offenses	4,024	11
Total Group B	4,247	65

	Offenses		Arrests	
TIBRS Group A Offenses	Reported	Cleared	Adult	Juvenile
Crimes Against Persons				
Murder	1	0	0	0
Negligent Manslaughter	0	0	0	0
Kidnapping/Abduction	21	14	6	0
Forcible Rape	17	5	1	0
Forcible Sodomy	14	11	0	2
Sexual Assault W/Object	17	13	0	2
Forcible Fondling	82	55	2	6
Incest	3	2	0	0
Statutory Rape	9	3	1	0
Aggravated Assault	374	284	146	6
Simple Assault	951	551	231	17
Intimidation	313	121	11	3
Stalking	13	6	1	o
Crimes Against Property				
Arson	17	2	0	0
Bribery	0	0	0	0
Burglary	465	89	46	5
Counterfeiting/Forgery	29	11	5	0
Destruction/Damage/Vandalism	518	128	25	6
Embezzlement	7	2	2	0
Extortion/Blackmail	3	2	2	0
Fraud - False Pretenses	66	18	5	0
Fraud - Credit Card/ATM	12	3	0	0
Fraud - Impersonation	57	6	2	0
Fraud - Welfare	0	0	0	0
Fraud - Wire	7	0	0	0
Motor Vehicle Theft	110	46	18	10
Robbery	15	11	7	0
Stolen Property Offenses	0	0	0	0
Theft - Pocket-picking	1	1	0	0
Theft - Purse Snatching	0	0	0	0
Theft - Shoplifting	28	12	6	2
Theft From Building	349	118	33	2
Theft From Coin Machine	0.0	0	0	0
Theft From Motor Vehicle	175	17	8	0
Theft of Motor Vehicle Parts	108	7	2	0
Theft - All Other Larceny	324	58	16	0
Crimes Against Society	02.			J
Drug/Narcotic Violations	172	117	101	8
Drug/Narcotic Equipment Violations	135	100	42	0
Gambling - Betting/Wagering	0	0	0	0
Gambling - Detaing/Wagering Gambling - Operating/Promoting	0	0	0	0
Gambling - Equipment Violations	0	0	0	0
Gambling - Sports Tampering	0	0	0	0
Pornography/Obscene Material	8	4	0	2
Prostitution	0	0	0	0
Prostitution Assisting/Promoting	0	0	0	0
Weapon Law Violations	27	24	9	1
Total Group A Offenses	4,448		728	72
Total Group A Offenses	4,448	1,841	128	12



Sumner County Sheriff's Office - 2012

2011 Population Estimate	N/A
Offense Overview	
Offense Total	2,099
Number Cleared	757
Percent Cleared	36.06 %
Group A Crimes per 100,000 population	N/A
Arrest Overview	
Total Arrests	4,094
Adult Arrests	3,921
Juvenile Arrests	173
Unknown Age	0
Arrests per 100,000 population	N/A
Average number offenses/incident	1.18

Domestic Violence Victims		
Offense	Reported	Cleared
Murder	1	1
Aggravated Assault	55	42
Simple Assault	268	161
Intimidation	51	10
Stalking	2	0
Forcible Rape	2	1
Forcible Sodomy	2	0
Sexual Assault W/Object	0	0
Forcible Fondling	7	1
Incest	3	0
Statutory Rape	1	0
Kidnapping/Abduction	4	3
Total	396	219

TIBRS Group B Arrests		
Offense	Adult	Juvenile
Bad Checks	193	0
Curfew/Vagrancy	0	1
Disorderly Conduct	10	12
DUI	279	8
Drunkenness	58	3
Family-Non Violent	28	0
Liquor Law Violations	14	8
Peeping Tom	0	0
Runaway	0	9
Trespass	15	1
All Other Offenses	2,775	39
Total Group B	3,372	81

	Offenses		Arrests	
TIBRS Group A Offenses	Reported	Cleared	Adult	Juvenile
Crimes Against Persons				
Murder	1	1	0	1
Negligent Manslaughter	0	0	0	0
Kidnapping/Abduction	4	3	5	0
Forcible Rape	10	2	2	1
Forcible Sodomy	2	0	0	0
Sexual Assault W/Object	0	0	0	0
Forcible Fondling	16	1	1	0
Incest	3	0	0	0
Statutory Rape	12	2	2	0
Aggravated Assault	105	75	60	2
Simple Assault	381	204	127	37
Intimidation	152	17	8	1
Stalking	3	1	1	0
Crimes Against Property				
Arson	10	1	0	0
Bribery	1	1	1	0
Burglary	246	40	47	1
Counterfeiting/Forgery	10	4	2	0
Destruction/Damage/Vandalism	208	36	17	4
Embezzlement	1	1	1	0
Extortion/Blackmail	1	1	1	0
Fraud - False Pretenses	40	14	15	0
Fraud - Credit Card/ATM	39	1	0	0
Fraud - Impersonation	27	6	5	0
Fraud - Welfare	0	0	0	0
Fraud - Wire	2	0	0	0
Motor Vehicle Theft	36	11	8	0
Robbery	3	3	7	1
Stolen Property Offenses	8	3	2	0
Theft - Pocket-picking	1	0	0	0
Theft - Purse Snatching	0	0	0	0
Theft - Shoplifting	4	2	3	0
Theft From Building	108	18	18	1
Theft From Coin Machine	1	0	0	0
Theft From Motor Vehicle	57	3	5	0
Theft of Motor Vehicle Parts	32	2	4	0
Theft - All Other Larceny	262	41	39	0
Crimes Against Society				
Drug/Narcotic Violations	172	147	139	29
Drug/Narcotic Equipment Violations	118	98	23	10
Gambling - Betting/Wagering	0	0	0	0
Gambling - Operating/Promoting	0	0	0	0
Gambling - Equipment Violations	0	0	0	0
Gambling - Sports Tampering	0	0	0	0
Pornography/Obscene Material	7	3	2	0
Prostitution	0	0	0	0
Prostitution Assisting/Promoting	0	0	0	0
Weapon Law Violations	16	15	4	4
Total Group A Offenses	2,099	757	549	92



Tipton County Sheriff's Office - 2012

2011 Population Estimate	N/A
Offense Overview	
Offense Total	2,322
Number Cleared	675
Percent Cleared	29.07 %
Group A Crimes per 100,000 population	N/A
Arrest Overview	
Total Arrests	1,769
Adult Arrests	1,672
Juvenile Arrests	97
Unknown Age	0
Arrests per 100,000 population	N/A
Average number offenses/incident	1.20

Domestic Violence Victims		
Offense	Reported	Cleared
Murder	0	0
Aggravated Assault	63	51
Simple Assault	399	206
Intimidation	117	6
Stalking	0	0
Forcible Rape	4	0
Forcible Sodomy	0	0
Sexual Assault W/Object	3	0
Forcible Fondling	4	0
Incest	1	0
Statutory Rape	1	1
Kidnapping/Abduction	1	0
Total	593	264

TIBRS Group B Arrests		
Offense	Adult	Juvenile
Bad Checks	62	0
Curfew/Vagrancy	0	o
Disorderly Conduct	39	1
DUI	52	1
Drunkenness	87	15
Family-Non Violent	101	15
Liquor Law Violations	18	2
Peeping Tom	0	0
Runaway	0	5
Trespass	7	5
All Other Offenses	819	0
Total Group B	1,185	44

	Offenses		Arrests	
TIBRS Group A Offenses	Reported	Cleared	Adult	Juvenile
Crimes Against Persons				
Murder	0	0	0	0
Negligent Manslaughter	0	0	0	0
Kidnapping/Abduction	2	0	0	0
Forcible Rape	12	1	1	0
Forcible Sodomy	2	0	0	0
Sexual Assault W/Object	7	1	1	0
Forcible Fondling	19	2	2	0
Incest	1	0	0	0
Statutory Rape	6	1	1	0
Aggravated Assault	133	88	57	7
Simple Assault	530	229	181	28
Intimidation	353	10	9	0
Stalking	1	0	0	0
Crimes Against Property				
Arson	3	0	0	0
Bribery	0	0	0	0
Burglary	206	16	18	2
Counterfeiting/Forgery	21	4	4	0
Destruction/Damage/Vandalism	208	24	14	4
Embezzlement	1	0	0	0
Extortion/Blackmail	0	0	0	0
Fraud - False Pretenses	61	2	2	0
Fraud - Credit Card/ATM	17	1	0	0
Fraud - Impersonation	14	5	5	0
Fraud - Welfare	0	0	0	0
Fraud - Wire	1	0	0	0
Motor Vehicle Theft	56	5	6	0
Robbery	7	2	3	0
Stolen Property Offenses	1	0	0	0
Theft - Pocket-picking	0	0	0	0
Theft - Purse Snatching	0	0	0	0
Theft - Shoplifting	8	4	5	0
Theft From Building	147	12	12	0
Theft From Coin Machine	0	0	0	0
Theft From Motor Vehicle	84	2	2	0
Theft of Motor Vehicle Parts	8	0	0	0
Theft - All Other Larceny	125	6	8	0
Crimes Against Society				
Drug/Narcotic Violations	133	124	130	10
Drug/Narcotic Equipment Violations	125	115	8	2
Gambling - Betting/Wagering	0	0	0	0
Gambling - Operating/Promoting	2	1	1	0
Gambling - Equipment Violations	1	0	0	0
Gambling - Sports Tampering	0	0	0	0
Pornography/Obscene Material	3	0	0	0
Prostitution	0	0	0	0
Prostitution Assisting/Promoting	0	0	0	0
Weapon Law Violations	24	20	17	0
Total Group A Offenses	2,322	675	487	53



Unicoi County Sheriff's Office - 2012

2011 Population Estimate	N/A
Offense Overview	
Offense Total	670
Number Cleared	400
Percent Cleared	59.70 %
Group A Crimes per 100,000 population	N/A
Arrest Overview	
Total Arrests	811
Adult Arrests	790
Juvenile Arrests	21
Unknown Age	0
Arrests per 100,000 population	N/A
Average number offenses/incident	1.17

Domestic Violence Victims		
Offense	Reported	Cleared
Murder	0	0
Aggravated Assault	12	9
Simple Assault	59	48
Intimidation	7	0
Stalking	1	0
Forcible Rape	0	0
Forcible Sodomy	0	0
Sexual Assault W/Object	0	0
Forcible Fondling	0	0
Incest	0	0
Statutory Rape	1	1
Kidnapping/Abduction	0	0
Total	80	58

TIBRS Group B Arrests		
Offense	Adult	Juvenile
Bad Checks	0	0
Curfew/Vagrancy	0	o
Disorderly Conduct	6	1
DUI	37	o
Drunkenness	26	o
Family-Non Violent	7	0
Liquor Law Violations	3	o
Peeping Tom	0	o
Runaway	0	1
Trespass	3	1
All Other Offenses	352	2
Total Group B	434	5

	Offenses		Arrests	
TIBRS Group A Offenses	Reported	Cleared	Adult	Juvenile
Crimes Against Persons				
Murder	0	0	0	0
Negligent Manslaughter	0	0	0	0
Kidnapping/Abduction	5	5	1	0
Forcible Rape	0	0	0	0
Forcible Sodomy	0	0	0	0
Sexual Assault W/Object	0	0	0	0
Forcible Fondling	2	2	1	0
Incest	0	0	0	0
Statutory Rape	2	2	2	0
Aggravated Assault	17	12	12	0
Simple Assault	84	60	52	7
Intimidation	29	6	6	0
Stalking	1	0	0	0
Crimes Against Property				
Arson	2	0	0	0
Bribery	0	0	0	0
Burglary	39	11	15	0
Counterfeiting/Forgery	4	2	1	0
Destruction/Damage/Vandalism	74	22	14	2
Embezzlement	1	1	1	0
Extortion/Blackmail	2	2	2	0
Fraud - False Pretenses	4	4	2	0
Fraud - Credit Card/ATM	10	2	2	0
Fraud - Impersonation	5	5	1	0
Fraud - Welfare	0	0	0	0
Fraud - Wire	0	0	0	0
Motor Vehicle Theft	10	8	8	0
Robbery	0	0	0	0
Stolen Property Offenses	3	2	3	0
Theft - Pocket-picking	0	0	0	0
Theft - Purse Snatching	1	0	0	0
Theft - Shoplifting	80	69	72	2
Theft From Building	86	27	23	0
Theft From Coin Machine	1	0	0	0
Theft From Motor Vehicle	31	3	4	0
Theft of Motor Vehicle Parts	1	0	0	0
Theft - All Other Larceny	23	3	3	0
Crimes Against Society				
Drug/Narcotic Violations	93	92	94	4
Drug/Narcotic Equipment Violations	51	51	31	0
Gambling - Betting/Wagering	0	0	0	0
Gambling - Operating/Promoting	0	0	0	0
Gambling - Equipment Violations	0	0	0	0
Gambling - Sports Tampering	0	0	0	0
Pornography/Obscene Material	0	0	0	0
Prostitution	0	0	0	0
Prostitution Assisting/Promoting	1	1	1	0
Weapon Law Violations	8	8	5	1
Total Group A Offenses	670	400	356	16



Union County Sheriff's Office - 2012

2011 Population Estimate	N/A
Offense Overview	
Offense Total	976
Number Cleared	303
Percent Cleared	31.05 %
Group A Crimes per 100,000 population	N/A
Arrest Overview	
Total Arrests	941
Adult Arrests	893
Juvenile Arrests	48
Unknown Age	0
Arrests per 100,000 population	N/A
Average number offenses/incident	1.11

Domestic Violence Victims		
Offense	Reported	Cleared
Murder	0	0
Aggravated Assault	14	12
Simple Assault	83	65
Intimidation	4	2
Stalking	0	0
Forcible Rape	2	0
Forcible Sodomy	1	0
Sexual Assault W/Object	0	0
Forcible Fondling	0	0
Incest	3	3
Statutory Rape	0	0
Kidnapping/Abduction	1	0
Total	108	82

TIBRS Group B Arrests		
Offense	Adult	Juvenile
Bad Checks	15	0
Curfew/Vagrancy	0	o
Disorderly Conduct	10	5
DUI	58	1
Drunkenness	29	o
Family-Non Violent	64	0
Liquor Law Violations	28	16
Peeping Tom	0	0
Runaway	0	1
Trespass	1	o
All Other Offenses	395	3
Total Group B	600	26

	Offenses		Arrests	
TIBRS Group A Offenses	Reported	Cleared	Adult	Juvenile
Crimes Against Persons				
Murder	1	1	2	0
Negligent Manslaughter	0	0	0	О
Kidnapping/Abduction	2	1	1	О
Forcible Rape	5	1	1	О
Forcible Sodomy	1	0	0	0
Sexual Assault W/Object	0	0	0	О
Forcible Fondling	1	0	0	О
Incest	3	3	1	О
Statutory Rape	0	0	0	О
Aggravated Assault	38	21	20	1
Simple Assault	135	94	74	13
Intimidation	20	4	4	o
Stalking	0	0	0	О
Crimes Against Property				
Arson	9	0	0	0
Bribery	0	0	0	О
Burglary	199	25	39	0
Counterfeiting/Forgery	5	3	3	О
Destruction/Damage/Vandalism	129	18	8	3
Embezzlement	0	0	0	О
Extortion/Blackmail	0	0	0	0
Fraud - False Pretenses	10	1	1	О
Fraud - Credit Card/ATM	4	0	0	О
Fraud - Impersonation	6	2	1	0
Fraud - Welfare	0	0	0	О
Fraud - Wire	0	0	0	О
Motor Vehicle Theft	42	9	12	О
Robbery	8	2	4	o
Stolen Property Offenses	3	3	2	О
Theft - Pocket-picking	0	0	0	0
Theft - Purse Snatching	0	0	0	0
Theft - Shoplifting	9	2	2	o
Theft From Building	67	18	18	0
Theft From Coin Machine	0	0	0	o
Theft From Motor Vehicle	33	2	2	o
Theft of Motor Vehicle Parts	36	7	15	o
Theft - All Other Larceny	140	19	28	o
Crimes Against Society				
Drug/Narcotic Violations	33	33	30	3
Drug/Narcotic Equipment Violations	25	25	19	1
Gambling - Betting/Wagering	0	0	0	o
Gambling - Operating/Promoting	0	0	0	О
Gambling - Equipment Violations	0	0	0	О
Gambling - Sports Tampering	0	0	0	О
Pornography/Obscene Material	3	0	0	О
Prostitution	0	0	0	О
Prostitution Assisting/Promoting	0	0	0	О
Weapon Law Violations	9	9	6	1
Total Group A Offenses	976	303	293	22



Van Buren County Sheriff's Office - 2012

2011 Population Estimate	N/A
Offense Overview	
Offense Total	154
Number Cleared	12
Percent Cleared	7.79 %
Group A Crimes per 100,000 population	N/A
Arrest Overview	
Total Arrests	133
Adult Arrests	133
Juvenile Arrests	0
Unknown Age	0
Arrests per 100,000 population	N/A
Average number offenses/incident	1.01

Domestic Violence Victims		
Offense	Reported	Cleared
Murder	0	0
Aggravated Assault	2	1
Simple Assault	1	0
Intimidation	2	0
Stalking	0	0
Forcible Rape	0	0
Forcible Sodomy	0	0
Sexual Assault W/Object	0	0
Forcible Fondling	0	0
Incest	0	0
Statutory Rape	0	0
Kidnapping/Abduction	0	0
Total	5	1

TIBRS Group B Arrests		
Offense	Adult	Juvenile
Bad Checks	0	0
Curfew/Vagrancy	0	0
Disorderly Conduct	3	0
DUI	14	0
Drunkenness	3	0
Family-Non Violent	0	0
Liquor Law Violations	0	0
Peeping Tom	0	0
Runaway	0	0
Trespass	1	0
All Other Offenses	103	0
Total Group B	124	0

	Offenses		Arrests	
TIBRS Group A Offenses	Reported	Cleared	Adult	Juvenile
Crimes Against Persons				
Murder	0	0	0	0
Negligent Manslaughter	0	0	0	0
Kidnapping/Abduction	0	0	0	0
Forcible Rape	1	1	1	0
Forcible Sodomy	0	0	0	0
Sexual Assault W/Object	0	0	0	0
Forcible Fondling	0	0	0	0
Incest	0	0	0	0
Statutory Rape	0	0	0	0
Aggravated Assault	11	5	4	0
Simple Assault	9	0	0	0
Intimidation	12	0	0	0
Stalking	0	0	0	0
Crimes Against Property				
Arson	0	0	0	0
Bribery	0	0	0	0
Burglary	11	0	0	0
Counterfeiting/Forgery	0	0	0	0
Destruction/Damage/Vandalism	29	2	2	0
Embezzlement	1	1	0	0
Extortion/Blackmail	0	0	0	0
Fraud - False Pretenses	0	0	0	0
Fraud - Credit Card/ATM	0	0	0	0
Fraud - Impersonation	0	0	0	0
Fraud - Welfare	0	0	0	0
Fraud - Wire	0	0	0	0
Motor Vehicle Theft	3	1	1	0
Robbery	0	0	0	0
Stolen Property Offenses	0	0	0	0
Theft - Pocket-picking	3	0	0	0
Theft - Purse Snatching	1	0	0	0
Theft - Shoplifting	0	0	0	0
Theft From Building	5	0	0	0
Theft From Coin Machine	0	0	0	0
Theft From Motor Vehicle	2	0	0	0
Theft of Motor Vehicle Parts	0	0	0	0
Theft - All Other Larceny	59	0	0	0
Crimes Against Society				
Drug/Narcotic Violations	6	2	1	0
Drug/Narcotic Equipment Violations	0	0	0	0
Gambling - Betting/Wagering	0	0	0	0
Gambling - Operating/Promoting	0	0	0	0
Gambling - Equipment Violations	0	0	0	0
Gambling - Sports Tampering	0	0	0	0
Pornography/Obscene Material	1	0	0	0
Prostitution	0	0	0	0
Prostitution Assisting/Promoting	0	0	0	0
Weapon Law Violations	0	0	0	0
Total Group A Offenses	154	12	9	0
				ı



Warren County Sheriff's Office - 2012

2011 Population Estimate	N/A
Offense Overview	
Offense Total	902
Number Cleared	423
Percent Cleared	46.90 %
Group A Crimes per 100,000 population	N/A
Arrest Overview	
Total Arrests	1,497
Adult Arrests	1,214
Juvenile Arrests	283
Unknown Age	0
Arrests per 100,000 population	N/A
Average number offenses/incident	1.17

Domestic Violence Victims		
Offense	Reported	Cleared
Murder	0	0
Aggravated Assault	13	11
Simple Assault	101	69
Intimidation	3	0
Stalking	2	1
Forcible Rape	0	0
Forcible Sodomy	0	0
Sexual Assault W/Object	0	0
Forcible Fondling	1	1
Incest	1	0
Statutory Rape	1	0
Kidnapping/Abduction	1	1
Total	123	83

TIBRS Group B Arrests		
Offense	Adult	Juvenile
Bad Checks	17	2
Curfew/Vagrancy	0	o
Disorderly Conduct	15	2
DUI	32	o
Drunkenness	18	2
Family-Non Violent	60	0
Liquor Law Violations	3	9
Peeping Tom	0	0
Runaway	0	7
Trespass	5	1
All Other Offenses	795	191
Total Group B	945	214

	Offenses		Arrests	
TIBRS Group A Offenses	Reported	Cleared	Adult	Juvenile
Crimes Against Persons				
Murder	0	0	0	0
Negligent Manslaughter	0	0	0	0
Kidnapping/Abduction	1	1	1	0
Forcible Rape	1	1	0	0
Forcible Sodomy	0	0	0	0
Sexual Assault W/Object	0	0	0	0
Forcible Fondling	1	1	0	0
Incest	1	0	0	0
Statutory Rape	4	1	1	0
Aggravated Assault	37	27	16	1
Simple Assault	162	120	64	41
Intimidation	12	5	2	1
Stalking	5	3	1	0
Crimes Against Property				
Arson	1	0	0	0
Bribery	0	0	0	0
Burglary	127	21	30	0
Counterfeiting/Forgery	1	0	0	0
Destruction/Damage/Vandalism	118	23	10	0
Embezzlement	0	0	0	0
Extortion/Blackmail		0	0	0
Fraud - False Pretenses	4	1	0	0
Fraud - Credit Card/ATM	0	0	0	0
Fraud - Impersonation	2	2	2	0
Fraud - Welfare	0	0	0	0
Fraud - Wire		0	0	0
Motor Vehicle Theft	33	11	8	0
Robbery	0	0	0	0
Stolen Property Offenses		1	1	0
Theft - Pocket-picking		0	0	0
Theft - Purse Snatching		0	0	0
Theft - Shoplifting	1	0	0	0
Theft From Building	77	26	5	8
Theft From Coin Machine	'1	0	0	0
Theft From Motor Vehicle	41	12	21	0
Theft of Motor Vehicle Parts	24	1	1	0
Theft - All Other Larceny	88	13	8	0
Crimes Against Society				
Drug/Narcotic Violations	90	89	87	13
Drug/Narcotic Equipment Violations	54	52	7	3
Gambling - Betting/Wagering	0	0	0	0
Gambling - Operating/Promoting		0	0	0
Gambling - Equipment Violations		0	0	0
Gambling - Sports Tampering	0	0	0	0
Pornography/Obscene Material		0	0	
Prostitution	0	0	0	0
Prostitution Assisting/Promoting		0	0	0
Weapon Law Violations	12	12	4	2
Total Group A Offenses	902	423	269	69
Total or out of or	332	720	200	33



Washington County Sheriff's Office - 2012

2011 Population Estimate	N/A
Offense Overview	
Offense Total	2,527
Number Cleared	1,173
Percent Cleared	46.42 %
Group A Crimes per 100,000 population	N/A
Arrest Overview	
Total Arrests	3,822
Adult Arrests	3,730
Juvenile Arrests	92
Unknown Age	0
Arrests per 100,000 population	N/A
Average number offenses/incident	1.14

Domestic Violence Victims		
Offense	Reported	Cleared
Murder	0	0
Aggravated Assault	67	59
Simple Assault	389	350
Intimidation	81	52
Stalking	0	0
Forcible Rape	0	0
Forcible Sodomy	0	0
Sexual Assault W/Object	0	0
Forcible Fondling	8	6
Incest	1	0
Statutory Rape	2	1
Kidnapping/Abduction	2	1
Total	550	469

TIBRS Group B Arrests		
Offense	Adult	Juvenile
Bad Checks	0	0
Curfew/Vagrancy	0	o
Disorderly Conduct	28	4
DUI	92	o
Drunkenness	166	7
Family-Non Violent	6	0
Liquor Law Violations	4	2
Peeping Tom	0	0
Runaway	0	0
Trespass	12	0
All Other Offenses	2,526	12
Total Group B	2,834	25

	Offenses		Arrests	
TIBRS Group A Offenses	Reported	Cleared	Adult	Juvenile
Crimes Against Persons				
Murder	0	0	3	0
Negligent Manslaughter	0	0	0	0
Kidnapping/Abduction	2	1	0	0
Forcible Rape	5	4	1	0
Forcible Sodomy	1	0	0	0
Sexual Assault W/Object	0	0	0	0
Forcible Fondling	14	9	5	0
Incest	1	0	0	0
Statutory Rape	5	2	1	0
Aggravated Assault	157	136	107	4
Simple Assault	522	411	321	29
Intimidation	117	55	47	2
Stalking	0	0	0	0
Crimes Against Property				
Arson	7	2	1	0
Bribery	0	0	0	0
Burglary	448	78	72	0
Counterfeiting/Forgery	12	5	3	0
Destruction/Damage/Vandalism	244	56	28	2
Embezzlement	1	0	0	0
Extortion/Blackmail	0	0	0	0
Fraud - False Pretenses	10	1	1	0
Fraud - Credit Card/ATM	18	5	2	0
Fraud - Impersonation	13	7	5	0
Fraud - Welfare	0	0	0	0
Fraud - Wire	1	0	0	0
Motor Vehicle Theft	54	18	14	0
Robbery	9	7	12	0
Stolen Property Offenses	8	7	7	5
Theft - Pocket-picking	0	0	0	0
Theft - Purse Snatching	0	0	0	0
Theft - Shoplifting	15	2	1	0
Theft From Building	119	23	18	2
Theft From Coin Machine	2	0	0	0
Theft From Motor Vehicle	111	20	23	6
Theft of Motor Vehicle Parts	23	1	1	0
Theft - All Other Larceny	308	48	38	2
Crimes Against Society				
Drug/Narcotic Violations	161	145	131	11
Drug/Narcotic Equipment Violations	114	106	49	2
Gambling - Betting/Wagering	0	0	0	0
Gambling - Operating/Promoting	0	0	0	0
Gambling - Equipment Violations	0	0	0	0
Gambling - Sports Tampering	0	0	0	0
Pornography/Obscene Material	2	2	1	0
Prostitution	0	0	0	0
Prostitution Assisting/Promoting	0	0	0	0
Weapon Law Violations	23	22	4	2
Total Group A Offenses	2,527	1,173	896	67



Wayne County Sheriff's Office - 2012

2011 Population Estimate	N/A
Offense Overview	
Offense Total	278
Number Cleared	200
Percent Cleared	71.94 %
Group A Crimes per 100,000 population	N/A
Arrest Overview	
Total Arrests	613
Adult Arrests	607
Juvenile Arrests	6
Unknown Age	0
Arrests per 100,000 population	N/A
Average number offenses/incident	1.16

Domestic Violence Victims		
Offense	Reported	Cleared
Murder	1	1
Aggravated Assault	23	23
Simple Assault	25	25
Intimidation	2	2
Stalking	0	0
Forcible Rape	0	0
Forcible Sodomy	0	0
Sexual Assault W/Object	0	0
Forcible Fondling	1	0
Incest	0	0
Statutory Rape	0	0
Kidnapping/Abduction	0	0
Total	52	51

TIBRS Group B Arrests		
Offense	Adult	Juvenile
Bad Checks	136	0
Curfew/Vagrancy	0	0
Disorderly Conduct	0	0
DUI	17	0
Drunkenness	11	0
Family-Non Violent	19	0
Liquor Law Violations	6	1
Peeping Tom	0	0
Runaway	0	0
Trespass	1	0
All Other Offenses	257	1
Total Group B	447	2

	Offenses		Arrests	
TIBRS Group A Offenses	Reported	Cleared	Adult	Juvenile
Crimes Against Persons				
Murder	1	1	1	0
Negligent Manslaughter	0	0	0	0
Kidnapping/Abduction	0	0	0	0
Forcible Rape	2	1	0	1
Forcible Sodomy	1	1	0	0
Sexual Assault W/Object	0	0	0	0
Forcible Fondling	1	0	0	0
Incest	0	0	0	0
Statutory Rape	1	1	1	0
Aggravated Assault	35	35	23	0
Simple Assault	31	30	27	1
Intimidation	4	2	2	0
Stalking	0	0	0	0
Crimes Against Property	o o	Ü	Ü	Ü
Arson	2	2	2	0
Bribery	0	0	0	0
Burglary	36	12	13	0
Counterfeiting/Forgery	2		0	
	18	0 5	4	0
Destruction/Damage/Vandalism			1	0
Embezzlement Extortion/Blackmail	1	1	1	0
	0	0	0	0
Fraud - False Pretenses	1	0	0	0
Fraud - Credit Card/ATM	2	0	0	0
Fraud - Impersonation	0	0	0	0
Fraud - Welfare	0	0	0	0
Fraud - Wire	0	0	0	0
Motor Vehicle Theft	8	2	2	0
Robbery	0	0	0	0
Stolen Property Offenses	2	2	1	0
Theft - Pocket-picking	0	0	0	0
Theft - Purse Snatching	0	0	0	0
Theft - Shoplifting	0	0	0	0
Theft From Building	15	8	8	0
Theft From Coin Machine	0	0	0	0
Theft From Motor Vehicle	4	0	0	0
Theft of Motor Vehicle Parts	2	0	0	0
Theft - All Other Larceny	20	8	7	0
Crimes Against Society Drug/Narcotic Violations	61	61	57	1
Drug/Narcotic Equipment Violations	26	26	9	1
Gambling - Betting/Wagering	0	0	0	0
Gambling - Operating/Promoting	0	0	0	0
Gambling - Equipment Violations	0	0	0	0
Gambling - Sports Tampering	0	0	0	0
Pornography/Obscene Material	0	0	0	0
Prostitution	0	0	0	0
Prostitution Assisting/Promoting	0	0	0	0
Weapon Law Violations	2	2	2	0
Total Group A Offenses	278	200	160	4



Weakley County Sheriff's Office - 2012

2011 Population Estimate	N/A
Offense Overview	
Offense Total	575
Number Cleared	323
Percent Cleared	56.17 %
Group A Crimes per 100,000 population	N/A
Arrest Overview	
Total Arrests	1,184
Adult Arrests	1,172
Juvenile Arrests	12
Unknown Age	0
Arrests per 100,000 population	N/A
Average number offenses/incident	1.30

Domestic Violence Victims		
Offense	Reported	Cleared
Murder	0	0
Aggravated Assault	27	23
Simple Assault	65	53
Intimidation	9	7
Stalking	0	0
Forcible Rape	3	2
Forcible Sodomy	0	0
Sexual Assault W/Object	0	0
Forcible Fondling	0	0
Incest	0	0
Statutory Rape	0	0
Kidnapping/Abduction	0	0
Total	104	85

TIBRS Group B Arrests		
Offense	Adult	Juvenile
Bad Checks	225	0
Curfew/Vagrancy	0	0
Disorderly Conduct	4	0
DUI	27	1
Drunkenness	22	0
Family-Non Violent	18	0
Liquor Law Violations	11	1
Peeping Tom	0	0
Runaway	0	2
Trespass	4	0
All Other Offenses	624	1
Total Group B	935	5

	Offenses		Arrests	
TIBRS Group A Offenses	Reported	Cleared	Adult	Juvenile
Crimes Against Persons				
Murder	2	2	0	0
Negligent Manslaughter	0	0	0	0
Kidnapping/Abduction	0	0	0	0
Forcible Rape	3	2	1	0
Forcible Sodomy	0	0	0	0
Sexual Assault W/Object	0	0	0	0
Forcible Fondling	2	1	1	0
Incest	0	0	0	0
Statutory Rape	0	0	0	0
Aggravated Assault	59	50	22	1
Simple Assault	91	73	58	0
Intimidation	42	23	15	0
Stalking	0	0	0	0
Crimes Against Property				
Arson	0	0	0	0
Bribery	0	0	0	0
Burglary	77	19	29	1
Counterfeiting/Forgery	1	1	1	0
Destruction/Damage/Vandalism	37	11	3	0
Embezzlement	0	0	0	0
Extortion/Blackmail	0	0	0	0
Fraud - False Pretenses	8	5	5	0
Fraud - Credit Card/ATM	2	1	0	0
Fraud - Impersonation	5	0	0	0
Fraud - Welfare	0	0	0	0
Fraud - Wire	0	0	0	0
Motor Vehicle Theft	22	8	6	0
Robbery	1	1	3	0
Stolen Property Offenses	0	0	0	0
Theft - Pocket-picking	0	0	0	0
Theft - Purse Snatching	0	0	0	0
Theft - Shoplifting	0	0	0	0
Theft From Building	26	9	4	0
Theft From Coin Machine	0	0	0	0
Theft From Motor Vehicle	20	1	1	0
Theft of Motor Vehicle Parts	13	0	0	0
Theft - All Other Larceny	53	12	10	0
Crimes Against Society				
Drug/Narcotic Violations	53	50	68	4
Drug/Narcotic Equipment Violations	43	41	9	0
Gambling - Betting/Wagering	0	0	0	0
Gambling - Operating/Promoting	0	0	0	0
Gambling - Equipment Violations	0	0	0	0
Gambling - Sports Tampering	0	0	0	0
Pornography/Obscene Material	0	0	0	0
Prostitution	0	0	0	0
Prostitution Assisting/Promoting		0	0	0
Weapon Law Violations	15	13	1	1
Total Group A Offenses	575	323	237	7
	5.0	520	_5,	· •



White County Sheriff's Office - 2012

2011 Population Estimate	N/A
Offense Overview	
Offense Total	1,089
Number Cleared	392
Percent Cleared	36.00 %
Group A Crimes per 100,000 population	N/A
Arrest Overview	
Total Arrests	557
Adult Arrests	521
Juvenile Arrests	36
Unknown Age	0
Arrests per 100,000 population	N/A
Average number offenses/incident	1.18

Domestic Violence Victims		
Offense	Reported	Cleared
Murder	0	0
Aggravated Assault	39	31
Simple Assault	115	87
Intimidation	23	2
Stalking	0	0
Forcible Rape	3	1
Forcible Sodomy	4	0
Sexual Assault W/Object	0	0
Forcible Fondling	0	0
Incest	0	0
Statutory Rape	1	0
Kidnapping/Abduction	3	3
Total	188	124

TIBRS Group B Arrests		
Offense	Adult	Juvenile
Bad Checks	1	0
Curfew/Vagrancy	0	5
Disorderly Conduct	2	4
DUI	75	0
Drunkenness	14	1
Family-Non Violent	3	0
Liquor Law Violations	11	6
Peeping Tom	0	0
Runaway	0	2
Trespass	4	0
All Other Offenses	140	2
Total Group B	250	20

	Offenses		Arrests	
TIBRS Group A Offenses	Reported	Cleared	Adult	Juvenile
Crimes Against Persons				
Murder	1	1	1	0
Negligent Manslaughter	0	0	0	0
Kidnapping/Abduction	3	3	0	0
Forcible Rape	5	1	0	0
Forcible Sodomy	5	0	0	0
Sexual Assault W/Object	0	0	0	0
Forcible Fondling	0	0	0	0
Incest	0	0	0	0
Statutory Rape	3	0	0	0
Aggravated Assault	81	61	30	1
Simple Assault	172	119	85	8
Intimidation	67	12	1	1
Stalking	4	1	1	0
Crimes Against Property				
Arson	1	1	0	0
Bribery	0	0	0	0
Burglary	97	6	4	0
Counterfeiting/Forgery	17	0	0	0
Destruction/Damage/Vandalism	121	7	3	1
Embezzlement	1	0	0	0
Extortion/Blackmail	2	0	0	0
Fraud - False Pretenses	6	1	1	0
Fraud - Credit Card/ATM	7	0	0	0
Fraud - Impersonation	5	1	1	0
Fraud - Welfare	0	0	0	0
Fraud - Wire	6	0	0	0
Motor Vehicle Theft	38	1	1	0
Robbery	1	0	0	0
Stolen Property Offenses	1	1	1	0
Theft - Pocket-picking	0	0	0	0
Theft - Purse Snatching	0	0	0	0
Theft - Shoplifting	8	3	2	0
Theft From Building	99	8	7	0
Theft From Coin Machine	0	0	0	0
Theft From Motor Vehicle	22	0	0	0
Theft of Motor Vehicle Parts	17	0	0	0
Theft - All Other Larceny	132	12	9	1
Crimes Against Society				
Drug/Narcotic Violations	96	89	90	2
Drug/Narcotic Equipment Violations	51	48	25	2
Gambling - Betting/Wagering	0	0	0	0
Gambling - Operating/Promoting	0	0	0	0
Gambling - Equipment Violations	0	0	0	0
Gambling - Sports Tampering	0	0	0	0
Pornography/Obscene Material	2	0	0	0
Prostitution	0	0	0	0
Prostitution Assisting/Promoting	0	0	0	0
Weapon Law Violations	18	16	9	0
Total Group A Offenses	1,089	392	271	16



Williamson County Sheriff's Office - 2012

2011 Population Estimate	N/A
Offense Overview	
Offense Total	1,522
Number Cleared	944
Percent Cleared	62.02 %
Group A Crimes per 100,000 population	N/A
Arrest Overview	
Total Arrests	3,194
Adult Arrests	2,914
Juvenile Arrests	280
Unknown Age	0
Arrests per 100,000 population	N/A
Average number offenses/incident	1.20

Domestic Violence Victims		
Offense	Reported	Cleared
Murder	0	0
Aggravated Assault	27	26
Simple Assault	171	148
Intimidation	19	15
Stalking	1	1
Forcible Rape	2	1
Forcible Sodomy	1	1
Sexual Assault W/Object	1	1
Forcible Fondling	4	3
Incest	0	o
Statutory Rape	0	o
Kidnapping/Abduction	3	3
Total	229	199

TIBRS Group B Arrests		
Offense	Adult	Juvenile
Bad Checks	17	0
Curfew/Vagrancy	0	0
Disorderly Conduct	5	4
DUI	168	2
Drunkenness	22	6
Family-Non Violent	75	0
Liquor Law Violations	89	85
Peeping Tom	0	0
Runaway	0	6
Trespass	10	0
All Other Offenses	2,020	18
Total Group B	2,406	121

	Offenses		Arrests	
TIBRS Group A Offenses	Reported	Cleared	Adult	Juvenile
Crimes Against Persons				
Murder	0	0	0	0
Negligent Manslaughter	0	0	0	0
Kidnapping/Abduction	4	3	2	0
Forcible Rape	6	3	0	0
Forcible Sodomy	4	2	0	1
Sexual Assault W/Object	1	1	0	0
Forcible Fondling	13	12	0	2
Incest	0	0	0	0
Statutory Rape	0	0	0	0
Aggravated Assault	58	50	34	4
Simple Assault	252	218	86	41
Intimidation	49	38	5	1
Stalking	2	2	1	1
Crimes Against Property				
Arson	6	1	0	0
Bribery	0	0	0	0
Burglary	154	36	34	3
Counterfeiting/Forgery	9	6	4	1
Destruction/Damage/Vandalism	167	46	14	6
Embezzlement	1	0	0	0
Extortion/Blackmail	0	0	0	0
Fraud - False Pretenses	13	9	8	0
Fraud - Credit Card/ATM	17	13	13	0
Fraud - Impersonation	11	9	6	1
Fraud - Welfare	0	0	0	0
Fraud - Wire	3	0	0	0
Motor Vehicle Theft	33	12	3	4
Robbery	8	2	3	1
Stolen Property Offenses	4	3	2	2
Theft - Pocket-picking	0	0	0	0
Theft - Purse Snatching	0	0	0	0
Theft - Shoplifting	15	15	15	0
Theft From Building	133	65	20	31
Theft From Coin Machine	0	0	0	0
Theft From Motor Vehicle	49	8	6	3
Theft of Motor Vehicle Parts	13	2	0	0
Theft - All Other Larceny	95	13	9	1
Crimes Against Society				
Drug/Narcotic Violations	224	215	195	49
Drug/Narcotic Equipment Violations	159	145	41	7
Gambling - Betting/Wagering	0	0	0	0
Gambling - Operating/Promoting	1	1	0	0
Gambling - Equipment Violations	0	0	0	0
Gambling - Sports Tampering	0	0	0	0
Pornography/Obscene Material	4	2	0	0
Prostitution	0	0	0	0
Prostitution Assisting/Promoting	0	0	0	0
Weapon Law Violations	14	12	7	0
Total Group A Offenses	1,522	944	508	159



Wilson County Sheriff's Office - 2012

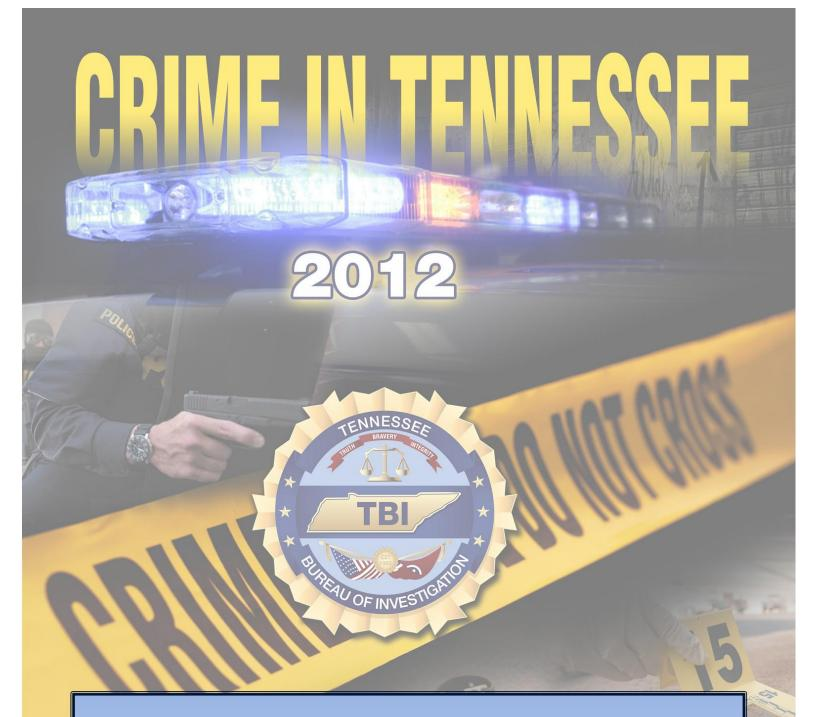
2011 Population Estimate	N/A
Offense Overview	
Offense Total	2,452
Number Cleared	652
Percent Cleared	26.59 %
Group A Crimes per 100,000 population	N/A
Arrest Overview	
Total Arrests	2,707
Adult Arrests	2,470
Juvenile Arrests	237
Unknown Age	0
Arrests per 100,000 population	N/A
Average number offenses/incident	1.13

Domestic Violence Victims		
Offense	Reported	Cleared
Murder	0	0
Aggravated Assault	48	28
Simple Assault	240	100
Intimidation	40	9
Stalking	2	2
Forcible Rape	2	0
Forcible Sodomy	0	0
Sexual Assault W/Object	0	0
Forcible Fondling	0	0
Incest	0	0
Statutory Rape	2	1
Kidnapping/Abduction	7	3
Total	341	143

TIBRS Group B Arrests		
Offense	Adult	Juvenile
Bad Checks	61	0
Curfew/Vagrancy	0	0
Disorderly Conduct	7	46
DUI	107	1
Drunkenness	64	3
Family-Non Violent	125	0
Liquor Law Violations	7	12
Peeping Tom	0	0
Runaway	0	3
Trespass	8	2
All Other Offenses	1,676	56
Total Group B	2,055	123

Negligent Manslaughter 0 0 0 Kidnapping/Abduction 8 3 2 0 Forcible Rape 3 0 0 0 Forcible Sodomy 1 0 0 0 Sexual Assault WObject 0 0 0 0 Forcible Fondling 7 1 0 1 Incest 0 0 0 0 Statutory Rape 4 1 1 0 Aggravated Assault 125 69 63 44 Intimidation 142 26 20 22 Stalking 7 5 5 5 00 Crimes Against Property 4 4 1 0 0 0 Arson 0 0 0 0 0 0 0 Arson 0 0 0 0 0 0 0 Bribery 1 0 0		Offenses		Arrests	
Murder 1 1 1 0 <th>TIBRS Group A Offenses</th> <th>Reported</th> <th>Cleared</th> <th>Adult</th> <th>Juvenile</th>	TIBRS Group A Offenses	Reported	Cleared	Adult	Juvenile
Negligent Manslaughter	Crimes Against Persons				
Kidnapping/Abduction 8 3 2 0 Forcible Rape 3 0 0 0 Forcible Sodomy 1 0 0 0 Sexual Assault W/Object 0 0 0 0 Forcible Fondling 7 1 0 0 Incest 0 0 0 0 Statutory Rape 4 1 1 0 Aggravated Assault 125 69 63 4 Simple Assault 142 26 20 22 Stalking 7 5 5 0 Grimes Against Property 0 0 0 0 Arson 0 0 0 0 0 Bribery 1 0 0 0 0 Burglary 302 19 22 0 0 Counterfeiting/Forgery 1 0 0 0 0 Burglary	Murder	1	1	1	0
Forcible Rape Forcible Sodomy Forcible Fondling Forcible Assault Forcible For	Negligent Manslaughter	0	0	0	0
Forcible Sodomy Sexual Assault W/Object Forcible Fondling Forcible	Kidnapping/Abduction	8	3	2	0
Sexual Assault W/Object 0 0 0 0 Forcible Fondling 7 1 0 1 Incest 0 0 0 0 Statutory Rape 4 1 1 0 Aggravated Assault 125 69 63 44 Intimidation 142 26 20 22 Stalking 7 5 5 0 Crimes Against Property 0 0 0 Bribery 0 0 0 0 0 Bribery 1 0 0 0 0 Briglary 302 19 22 0 0 Counterfeiting/Forgery 10 3 1 1 0 0 0 Briglary 302 19 22 0 0 0 0 0 0 0 0 0 0 0 0 0 0	Forcible Rape	3	0	0	0
Forcible Fondling	Forcible Sodomy	1	0	0	0
Incest	Sexual Assault W/Object	0	0	0	0
Statutory Rape 4 1 1 0 Aggravated Assault 125 69 63 4 Simple Assault 448 190 101 48 Intimidation 142 26 20 2 Stalking 7 5 5 0 Crimes Against Property Arson 0 0 0 0 Bribery 1 0 0 0 Burglary 302 19 22 0 Counterfeiting/Forgery 10 3 1 1 1 Destruction/Damage/Vandalism 309 18 6 1 1 1 0 <	Forcible Fondling	7	1	0	1
Aggravated Assault 125 69 63 4 Simple Assault 448 190 101 48 Intimidation 142 26 20 2 Stalking 7 5 5 0 Crimes Against Property Arson 0 0 0 0 Bribery 1 0 0 0 Burglary 302 19 22 0 Counterfeiting/Forgery 10 3 1 1 Destruction/Damage/Vandalism 309 18 6 1 Embezzlement 1 1 0 0 0 Embezzlement 1 1 0	Incest	0	0	0	0
Simple Assault 448 190 101 48 Intimidation 142 26 20 2 Stalking 7 5 5 0 Crimes Against Property Arson 0 0 0 0 Bribery 1 0 0 0 0 Burglary 302 19 22 0 0 Counterfeiting/Forgery 10 3 1 1 0 0 0 Destruction/Damage/Vandalism 309 18 6 1 1 0 <td>Statutory Rape</td> <td>4</td> <td>1</td> <td>1</td> <td>0</td>	Statutory Rape	4	1	1	0
Intimidation	Aggravated Assault	125	69	63	4
Stalking 7 5 5 0 Crimes Against Property Arson 0 0 0 0 0 Bribery 1 0 0 0 0 0 Burglary 302 19 222 0 Counterfeiting/Forgery 10 3 1 1 Destruction/Damage/Vandalism 309 18 6 1 Embezzlement 1 1 0 0 Extortion/Blackmail 0 0 0 0 Eraud - False Pretenses 45 3 2 0 Fraud - Credit C	Simple Assault	448	190	101	48
Crimes Against Property Arson 0 0 0 0 Bribery 1 0 0 0 Burglary 302 19 22 0 Counterfeiting/Forgery 10 3 1 1 Destruction/Damage/Vandalism 309 18 6 1 Embezzlement 1 1 0 0 Extortion/Blackmail 0 0 0 0 Fraud - False Pretenses 45 3 2 0 Fraud - Credit Card/ATM 40 2 2 0 Fraud - Welfare 0 0 0 0 Fraud - Welfare 1 0 0 0 Stolen Property Offenses 5 5 5 0 0	Intimidation	142	26	20	2
Arson	Stalking	7	5	5	0
Bribery 1 0 0 0 Burglary 302 19 22 0 Counterfeiting/Forgery 10 3 1 1 Destruction/Damage/Vandalism 309 18 6 1 Embezzlement 1 1 0 0 Embezzlement 1 1 0 0 0 Embezzlement 1 0	Crimes Against Property				
Burglary	Arson	0	0	0	0
Counterfeiting/Forgery 10 3 1 1 Destruction/Damage/Vandalism 309 18 6 1 Embezzlement 1 1 0 0 0 Embezzlement 1 1 0 0 0 0 Embezzlement 1 1 0	Bribery	1	0	0	0
Destruction/Damage/Vandalism 309 18 6 1 Embezzlement 1 1 0 0 Extortion/Blackmail 0 0 0 0 Fraud - False Pretenses 45 3 2 0 Fraud - Credit Card/ATM 40 2 2 0 Fraud - Impersonation 27 5 4 0 Fraud - Welfare 0 0 0 0 Fraud - Wire 1 0 0 0 Motor Vehicle Theft 100 8 1 1 Robbery 14 4 4 0 Stolen Property Offenses 5 5 0 0 Theft - Pocket-picking 1 0 0 0 Theft - Porse Snatching 0 0 0 0 Theft - Purse Snatching 0 0 0 0 Theft - Purse Snatching 0 0 0 0 Theft From Building	Burglary	302	19	22	0
Embezzlement 1 1 0 0 Extortion/Blackmail 0 0 0 0 Fraud - False Pretenses 45 3 2 0 Fraud - Credit Card/ATM 40 2 2 0 Fraud - Impersonation 27 5 4 0 Fraud - Welfare 0 0 0 0 Motor Velicle Theft 10 0 0 0 Motor Vehicle Property Offenses 5 5 5 0 0 0 Theft - Pocket-picking 1 0 0 0 0 0 0 0 Theft - Pocket-picking 1 0 <td>Counterfeiting/Forgery</td> <td>10</td> <td>3</td> <td>1</td> <td>1</td>	Counterfeiting/Forgery	10	3	1	1
Extortion/Blackmail		309	18	6	1
Fraud - False Pretenses 45 3 2 0 Fraud - Credit Card/ATM 40 2 2 0 Fraud - Impersonation 27 5 4 0 Fraud - Welfare 0 0 0 0 Fraud - Wire 1 0 0 0 Motor Vehicle Theft 100 8 1 1 Robbery 14 4 4 0 Stolen Property Offenses 5 5 0 0 Theft - Pocket-picking 1 0 0 0 Theft - Porse Snatching 0 0 0 0 Theft - Purse Snatching 0 0 0 0 Theft From Building 130 21 13 6 Theft From Motor V	_	1	1	0	0
Fraud - Credit Card/ATM 40 2 2 0 Fraud - Impersonation 27 5 4 0 Fraud - Welfare 0 0 0 0 Fraud - Wire 1 0 0 0 Motor Vehicle Theft 100 8 1 1 Robbery 14 4 4 0 Stolen Property Offenses 5 5 0 0 Theft - Pocket-picking 1 0 0 0 Theft - Pocket-picking 1 0 0 0 Theft - Pocket-picking 0 0 0 0 Theft - Possatition 0 0 0 0 Theft - Shoplifiting 0 0 0 0 Theft From Motor Vehicle	Extortion/Blackmail	0	0	0	0
Fraud - Impersonation 27 5 4 0 Fraud - Welfare 0 0 0 0 Fraud - Wire 1 0 0 0 Motor Vehicle Theft 100 8 1 1 Robbery 14 4 4 0 Stolen Property Offenses 5 5 0 0 Theft - Pocket-picking 1 0 0 0 Theft - Pocket-picking 1 0 0 0 Theft - Purse Snatching 0 0 0 0 Theft - Shoplifting 0 0 0 0 Theft From Building 130 21 13 6 Theft From Motor Vehicle 115 3 3 0 Theft From Motor Vehicle Parts 45 1 1 0 Theft - All Other Larceny 287 31 30 3 Crimes Against Society 31 45 1 1 1 0	Fraud - False Pretenses	45	3	2	0
Fraud - Welfare 0 0 0 0 Fraud - Wire 1 0 0 0 Motor Vehicle Theft 100 8 1 1 Robbery 14 4 4 0 Stolen Property Offenses 5 5 0 0 Theft - Pocket-picking 1 0 0 0 Theft - Purse Snatching 0 0 0 0 Theft - Shoplifting 0 0 0 0 0 Theft - Shoplifting 0	Fraud - Credit Card/ATM	40	2	2	0
Fraud - Wire 1 0 0 Motor Vehicle Theft 100 8 1 1 Robbery 14 4 4 0 Stolen Property Offenses 5 5 0 0 Theft - Pocket-picking 1 0 0 0 Theft - Purse Snatching 0 0 0 0 0 Theft - Shoplifting 0	Fraud - Impersonation	27	5	4	0
Motor Vehicle Theft 100 8 1 1 Robbery 14 4 4 0 Stolen Property Offenses 5 5 0 0 Theft - Pocket-picking 1 0 0 0 Theft - Purse Snatching 0 0 0 0 Theft - Shoplifting 0 0 0 0 Theft From Building 130 21 13 6 Theft From Motor Vehicle 115 3 3 0 Theft of Motor Vehicle Parts 45 1 1 0 Theft - All Other Larceny 287 31 30 3 Crimes Against Society 3 175 145 101 31 Drug/Narcotic Violations 57 54 19 <t< td=""><td>Fraud - Welfare</td><td>0</td><td>0</td><td>0</td><td>0</td></t<>	Fraud - Welfare	0	0	0	0
Robbery 14 4 4 0 Stolen Property Offenses 5 5 0 0 Theft - Pocket-picking 1 0 0 0 Theft - Purse Snatching 0 0 0 0 Theft - Purse Snatching 0 0 0 0 Theft - Shoplifting 0 0 0 0 Theft From Building 130 21 13 6 Theft From Coin Machine 0 0 0 0 Theft From Motor Vehicle 115 3 3 0 Theft of Motor Vehicle Parts 45 1 1 0 Theft - All Other Larceny 287 31 30 3 Crimes Against Society Drug/Narcotic Violations 175 145 101 31 Drug/Narcotic Equipment Violations 57 54 19 4 Gambling - Betting/Wagering 0 0 0 0 Gambling - Equipment Viola	Fraud - Wire	1	0	0	0
Stolen Property Offenses 5 5 0 0 Theft - Pocket-picking 1 0 0 0 Theft - Purse Snatching 0 0 0 0 Theft - Shoplifting 0 0 0 0 Theft From Building 130 21 13 6 Theft From Coin Machine 0 0 0 0 Theft From Motor Vehicle 115 3 3 0 Theft of Motor Vehicle Parts 45 1 1 0 Theft - All Other Larceny 287 31 30 3 Crimes Against Society Drug/Narcotic Violations 175 145 101 31 Drug/Narcotic Equipment Violations 57 54 19 4 Gambling - Betting/Wagering 0 0 0 0 Gambling - Equipment Violations 0 0 0 0 Gambling - Sports Tampering 0 0 0 0 <td< td=""><td>Motor Vehicle Theft</td><td>100</td><td>8</td><td>1</td><td>1</td></td<>	Motor Vehicle Theft	100	8	1	1
Theft - Pocket-picking 1 0 0 0 Theft - Purse Snatching 0 0 0 0 Theft - Shoplifting 0 0 0 0 Theft From Building 130 21 13 6 Theft From Coin Machine 0 0 0 0 Theft From Motor Vehicle 115 3 3 0 Theft of Motor Vehicle Parts 45 1 1 0 Theft - All Other Larceny 287 31 30 3 Crimes Against Society Drug/Narcotic Violations 175 145 101 31 Drug/Narcotic Equipment Violations 57 54 19 4 Gambling - Betting/Wagering 0 0 0 0 Gambling - Equipment Violations 0 0 0 0 Gambling - Sports Tampering 0 0 0 0 Pornography/Obscene Material 5 3 0 0 0 <td>Robbery</td> <td>14</td> <td>4</td> <td>4</td> <td>0</td>	Robbery	14	4	4	0
Theft - Purse Snatching 0 0 0 0 Theft - Shoplifting 0 0 0 0 Theft From Building 130 21 13 6 Theft From Coin Machine 0 0 0 0 Theft From Motor Vehicle 115 3 3 0 Theft of Motor Vehicle Parts 45 1 1 0 Theft - All Other Larceny 287 31 30 3 Crimes Against Society Drug/Narcotic Violations 175 145 101 31 Drug/Narcotic Equipment Violations 57 54 19 4 Gambling - Betting/Wagering 0 0 0 0 Gambling - Operating/Promoting 0 0 0 0 Gambling - Sports Tampering 0 0 0 0 Pornography/Obscene Material 5 3 0 0 Prostitution Assisting/Promoting 0 0 0 0 <tr< td=""><td>Stolen Property Offenses</td><td>5</td><td>5</td><td>0</td><td>0</td></tr<>	Stolen Property Offenses	5	5	0	0
Theft - Shoplifting 0 0 0 0 Theft From Building 130 21 13 6 Theft From Coin Machine 0 0 0 0 Theft From Motor Vehicle 115 3 3 0 Theft of Motor Vehicle Parts 45 1 1 0 Theft - All Other Larceny 287 31 30 3 Crimes Against Society Drug/Narcotic Violations 175 145 101 31 Drug/Narcotic Equipment Violations 57 54 19 4 Gambling - Betting/Wagering 0 0 0 0 Gambling - Operating/Promoting 0 0 0 0 Gambling - Equipment Violations 0 0 0 0 Gambling - Sports Tampering 0 0 0 0 Pornography/Obscene Material 5 3 0 0 Prostitution 0 0 0 0 <t< td=""><td>Theft - Pocket-picking</td><td>1</td><td>0</td><td>0</td><td>0</td></t<>	Theft - Pocket-picking	1	0	0	0
Theft From Building 130 21 13 6 Theft From Coin Machine 0 0 0 0 Theft From Motor Vehicle 115 3 3 0 Theft of Motor Vehicle Parts 45 1 1 0 Theft - All Other Larceny 287 31 30 3 Crimes Against Society Drug/Narcotic Violations 175 145 101 31 Drug/Narcotic Equipment Violations 57 54 19 4 Gambling - Betting/Wagering 0 0 0 0 Gambling - Operating/Promoting 0 0 0 0 Gambling - Equipment Violations 0 0 0 0 Gambling - Sports Tampering 0 0 0 0 Pornography/Obscene Material 5 3 0 3 Prostitution 0 0 0 0 Prostitution Assisting/Promoting 0 0 0 0 <t< td=""><td>Theft - Purse Snatching</td><td>0</td><td>0</td><td>0</td><td>0</td></t<>	Theft - Purse Snatching	0	0	0	0
Theft From Coin Machine 0 0 0 0 Theft From Motor Vehicle 115 3 3 0 Theft of Motor Vehicle Parts 45 1 1 0 Theft - All Other Larceny 287 31 30 3 Crimes Against Society Drug/Narcotic Violations 175 145 101 31 Drug/Narcotic Equipment Violations 57 54 19 4 Gambling - Betting/Wagering 0 0 0 0 Gambling - Operating/Promoting 0 0 0 0 Gambling - Equipment Violations 0 0 0 0 Gambling - Sports Tampering 0 0 0 0 Pornography/Obscene Material 5 3 0 3 Prostitution 0 0 0 0 Weapon Law Violations 36 30 13 9	Theft - Shoplifting	0	0	0	0
Theft From Motor Vehicle 115 3 3 0 Theft of Motor Vehicle Parts 45 1 1 0 Theft - All Other Larceny 287 31 30 3 Crimes Against Society Drug/Narcotic Violations 175 145 101 31 Drug/Narcotic Equipment Violations 57 54 19 4 Gambling - Betting/Wagering 0 0 0 0 Gambling - Operating/Promoting 0 0 0 0 Gambling - Equipment Violations 0 0 0 0 Gambling - Sports Tampering 0 0 0 0 Pornography/Obscene Material 5 3 0 3 Prostitution 0 0 0 0 Prostitution Assisting/Promoting 0 0 0 0 Weapon Law Violations 36 30 13 9	Theft From Building	130	21	13	6
Theft of Motor Vehicle Parts 45 1 1 0 Theft - All Other Larceny 287 31 30 3 Crimes Against Society Drug/Narcotic Violations 175 145 101 31 Drug/Narcotic Equipment Violations 57 54 19 4 Gambling - Betting/Wagering 0 0 0 0 Gambling - Operating/Promoting 0 0 0 0 Gambling - Equipment Violations 0 0 0 0 Gambling - Sports Tampering 0 0 0 0 Pornography/Obscene Material 5 3 0 3 Prostitution 0 0 0 0 Prostitution Assisting/Promoting 0 0 0 0 Weapon Law Violations 36 30 13 9	Theft From Coin Machine	0	0	0	0
Theft - All Other Larceny 287 31 30 3 Crimes Against Society Drug/Narcotic Violations 175 145 101 31 Drug/Narcotic Equipment Violations 57 54 19 4 Gambling - Betting/Wagering 0 0 0 0 Gambling - Operating/Promoting 0 0 0 0 Gambling - Equipment Violations 0 0 0 0 Gambling - Sports Tampering 0 0 0 0 Pornography/Obscene Material 5 3 0 3 Prostitution 0 0 0 0 Prostitution Assisting/Promoting 0 0 0 0 Weapon Law Violations 36 30 13 9	Theft From Motor Vehicle	115	3	3	0
Crimes Against Society Drug/Narcotic Violations 175 145 101 31 Drug/Narcotic Equipment Violations 57 54 19 4 Gambling - Betting/Wagering 0 0 0 0 Gambling - Operating/Promoting 0 0 0 0 Gambling - Equipment Violations 0 0 0 0 Gambling - Sports Tampering 0 0 0 0 Pornography/Obscene Material 5 3 0 3 Prostitution 0 0 0 0 Prostitution Assisting/Promoting 0 0 0 0 Weapon Law Violations 36 30 13 9	Theft of Motor Vehicle Parts	45	1	1	0
Drug/Narcotic Violations 175 145 101 31 Drug/Narcotic Equipment Violations 57 54 19 4 Gambling - Betting/Wagering 0 0 0 0 Gambling - Operating/Promoting 0 0 0 0 Gambling - Equipment Violations 0 0 0 0 Gambling - Sports Tampering 0 0 0 0 Pornography/Obscene Material 5 3 0 3 Prostitution 0 0 0 0 Prostitution Assisting/Promoting 0 0 0 0 Weapon Law Violations 36 30 13 9	Theft - All Other Larceny	287	31	30	3
Drug/Narcotic Equipment Violations 57 54 19 4 Gambling - Betting/Wagering 0 0 0 0 Gambling - Operating/Promoting 0 0 0 0 Gambling - Equipment Violations 0 0 0 0 Gambling - Sports Tampering 0 0 0 0 Pornography/Obscene Material 5 3 0 3 Prostitution 0 0 0 0 Prostitution Assisting/Promoting 0 0 0 0 Weapon Law Violations 36 30 13 9	Crimes Against Society				
Gambling - Betting/Wagering 0 0 0 0 Gambling - Operating/Promoting 0 0 0 0 Gambling - Equipment Violations 0 0 0 0 Gambling - Sports Tampering 0 0 0 0 Pornography/Obscene Material 5 3 0 3 Prostitution 0 0 0 0 Prostitution Assisting/Promoting 0 0 0 0 Weapon Law Violations 36 30 13 9	Drug/Narcotic Violations	175	145	101	31
Gambling - Operating/Promoting 0 0 0 0 Gambling - Equipment Violations 0 0 0 0 Gambling - Sports Tampering 0 0 0 0 Pornography/Obscene Material 5 3 0 3 Prostitution 0 0 0 0 Prostitution Assisting/Promoting 0 0 0 0 Weapon Law Violations 36 30 13 9	Drug/Narcotic Equipment Violations	57	54	19	4
Gambling - Equipment Violations 0 0 0 0 Gambling - Sports Tampering 0 0 0 0 Pornography/Obscene Material 5 3 0 3 Prostitution 0 0 0 0 Prostitution Assisting/Promoting 0 0 0 0 Weapon Law Violations 36 30 13 9	Gambling - Betting/Wagering	0	0	0	0
Gambling - Sports Tampering 0 0 0 0 Pornography/Obscene Material 5 3 0 3 Prostitution 0 0 0 0 Prostitution Assisting/Promoting 0 0 0 0 Weapon Law Violations 36 30 13 9	Gambling - Operating/Promoting	0	0	0	0
Pornography/Obscene Material 5 3 0 3 Prostitution 0 0 0 0 Prostitution Assisting/Promoting 0 0 0 0 Weapon Law Violations 36 30 13 9	Gambling - Equipment Violations	0	0	0	0
Prostitution 0 0 0 0 Prostitution Assisting/Promoting 0 0 0 0 Weapon Law Violations 36 30 13 9	Gambling - Sports Tampering	0	0	0	0
Prostitution 0 0 0 0 Prostitution Assisting/Promoting 0 0 0 0 Weapon Law Violations 36 30 13 9		5	3	0	3
Weapon Law Violations 36 30 13 9	Prostitution	0	0	0	0
	Prostitution Assisting/Promoting	0	0	0	0
Total Group A Offenses 2,452 652 415 114	Weapon Law Violations	36	30	13	9
	Total Group A Offenses	2,452	652	415	114





MUNICIPAL POLICE DEPARTMENTS

Adamsville Police Department - 2012

2011 Population Estimate	2,209
Offense Overview	
Offense Total	104
Number Cleared	29
Percent Cleared	27.88 %
Group A Crimes per 100,000 population	4,708.0
Arrest Overview	
Total Arrests	69
Adult Arrests	69
Juvenile Arrests	0
Unknown Age	0
Arrests per 100,000 population	3,123.6
Average number offenses/incident	1.01

Domestic Violence Victims		
Offense	Reported	Cleared
Murder	0	0
Aggravated Assault	1	1
Simple Assault	11	10
Intimidation	3	1
Stalking	0	0
Forcible Rape	0	0
Forcible Sodomy	0	0
Sexual Assault W/Object	0	0
Forcible Fondling	0	0
Incest	0	0
Statutory Rape	0	0
Kidnapping/Abduction	0	0
Total	15	12

TIBRS Group B Arrests		
Offense	Adult	Juvenile
Bad Checks	0	0
Curfew/Vagrancy	0	0
Disorderly Conduct	4	0
DUI	12	0
Drunkenness	7	0
Family-Non Violent	0	0
Liquor Law Violations	1	0
Peeping Tom	0	0
Runaway	0	0
Trespass	0	0
All Other Offenses	16	0
Total Group B	40	0

	Offenses		Arrests	
TIBRS Group A Offenses	Reported	Cleared	Adult	Juvenile
Crimes Against Persons				
Murder	0	0	0	0
Negligent Manslaughter	0	0	0	0
Kidnapping/Abduction	0	0	0	0
Forcible Rape	0	0	0	0
Forcible Sodomy	0	0	0	0
Sexual Assault W/Object	0	0	0	0
Forcible Fondling	1	0	0	0
Incest	0	0	0	0
Statutory Rape	0	0	0	0
Aggravated Assault	2	2	2	0
Simple Assault	15	12	12	0
Intimidation	11	2	2	0
Stalking	0	0	0	0
Crimes Against Property				
Arson	1	1	1	0
Bribery	0	0	0	0
Burglary	12	2	2	0
Counterfeiting/Forgery	1	0	0	0
Destruction/Damage/Vandalism	16	1	1	0
Embezzlement	0	0	0	0
Extortion/Blackmail	0	0	0	0
Fraud - False Pretenses		0	0	0
Fraud - Credit Card/ATM	3	1	1	0
Fraud - Impersonation		0	0	0
Fraud - Welfare		0	0	0
Fraud - Wire		0	0	0
Motor Vehicle Theft		0	0	0
Robbery	0	0	0	0
Stolen Property Offenses		0	0	0
Theft - Pocket-picking		0	0	0
Theft - Purse Snatching		0	0	0
Theft - Shoplifting	'	0	0	0
Theft From Building	17	2	2	0
Theft From Coin Machine	0	0	0	0
Theft From Motor Vehicle	5	0	0	0
Theft of Motor Vehicle Parts	4	0		0
Theft - All Other Larceny	6	0	0	0
Crimes Against Society	0	U	0	0
Drug/Narcotic Violations	6	6	6	0
Drug/Narcotic Equipment Violations		0	0	0
Gambling - Betting/Wagering		0	0	0
		_		
Gambling - Operating/Promoting	0	0	0	0
Gambling - Equipment Violations	0		0	
Gambling - Sports Tampering	0	0	0	0
Pornography/Obscene Material	0	0	0	0
Prostitution	0	0	0	0
Prostitution Assisting/Promoting	0	0	0	0
Weapon Law Violations	0	0	0	0
Total Group A Offenses	104	29	29	0



Alamo Police Department - 2012

2011 Population Estimate	2,456
Offense Overview	
Offense Total	171
Number Cleared	80
Percent Cleared	46.78 %
Group A Crimes per 100,000 population	6,962.5
Arrest Overview	
Total Arrests	115
Adult Arrests	101
Juvenile Arrests	14
Unknown Age	0
Arrests per 100,000 population	4,682.4
Average number offenses/incident	1.03

Domestic Violence Victims		
Offense	Reported	Cleared
Murder	0	0
Aggravated Assault	6	4
Simple Assault	16	12
Intimidation	6	4
Stalking	2	2
Forcible Rape	0	0
Forcible Sodomy	0	0
Sexual Assault W/Object	0	0
Forcible Fondling	0	0
Incest	0	0
Statutory Rape	0	0
Kidnapping/Abduction	0	0
Total	30	22

TIBRS Group B Arrests		
Offense	Adult	Juvenile
Bad Checks	0	0
Curfew/Vagrancy	0	2
Disorderly Conduct	4	1
DUI	8	o
Drunkenness	4	o
Family-Non Violent	1	0
Liquor Law Violations	0	o
Peeping Tom	0	0
Runaway	0	0
Trespass	1	0
All Other Offenses	10	0
Total Group B	28	3

	Offenses		Arrests	
TIBRS Group A Offenses	Reported	Cleared	Adult	Juvenile
Crimes Against Persons				
Murder	0	0	0	0
Negligent Manslaughter	0	0	0	0
Kidnapping/Abduction	0	0	0	0
Forcible Rape	4	4	3	0
Forcible Sodomy	0	0	0	0
Sexual Assault W/Object	0	0	0	0
Forcible Fondling	0	0	0	0
Incest	0	0	0	0
Statutory Rape	0	0	0	0
Aggravated Assault	14	9	7	2
Simple Assault	34	24	24	0
Intimidation	25	8	8	0
Stalking	2	2	2	0
Crimes Against Property				
Arson	0	0	0	0
Bribery	0	0	0	0
Burglary	11	2	2	0
Counterfeiting/Forgery	3	2	2	0
Destruction/Damage/Vandalism	16	4	1	5
Embezzlement	1	1	1	0
Extortion/Blackmail		0	0	0
Fraud - False Pretenses	2	1	1	0
Fraud - Credit Card/ATM	1	0	0	
Fraud - Impersonation		0	0	0
Fraud - Welfare		0	0	0
Fraud - Wire		0	0	0
Motor Vehicle Theft	3			0
	1	0	0	0
Robbery Stolen Bronerty Offenses				
Stolen Property Offenses	0	0	0	0
Theft - Pocket-picking	0	0	0	0
Theft - Purse Snatching	0	0	0	0
Theft - Shoplifting	2	1	1	0
Theft From Building	21	7	9	1
Theft From Coin Machine	0	0	0	0
Theft From Motor Vehicle	9	1	0	1
Theft of Motor Vehicle Parts	5	1	2	0
Theft - All Other Larceny	6	3	2	0
Crimes Against Society			7	4
Drug/Narcotic Violations	8	8	7	1
Drug/Narcotic Equipment Violations	0	0	0	0
Gambling - Betting/Wagering	0	0	0	0
Gambling - Operating/Promoting	0	0	0	0
Gambling - Equipment Violations	0	0	0	0
Gambling - Sports Tampering	0	0	0	0
Pornography/Obscene Material	0	0	0	0
Prostitution	0	0	0	0
Prostitution Assisting/Promoting	0	0	0	0
Weapon Law Violations	3	2	1	1
Total Group A Offenses	171	80	73	11



Alcoa Police Department - 2012

2011 Population Estimate	8,517
Offense Overview	
Offense Total	1,488
Number Cleared	736
Percent Cleared	49.46 %
Group A Crimes per 100,000 population	17,470.9
Arrest Overview	
Total Arrests	795
Adult Arrests	734
Juvenile Arrests	61
Unknown Age	0
Arrests per 100,000 population	9,334.3
Average number offenses/incident	1.23

Domestic Violence Victims		
Offense	Reported	Cleared
Murder	0	0
Aggravated Assault	20	11
Simple Assault	142	44
Intimidation	12	2
Stalking	0	0
Forcible Rape	2	1
Forcible Sodomy	1	0
Sexual Assault W/Object	1	0
Forcible Fondling	1	0
Incest	0	0
Statutory Rape	0	0
Kidnapping/Abduction	0	0
Total	179	58

TIBRS Group B Arrests		
Offense	Adult	Juvenile
Bad Checks	0	0
Curfew/Vagrancy	0	3
Disorderly Conduct	2	2
DUI	108	0
Drunkenness	59	0
Family-Non Violent	1	0
Liquor Law Violations	56	8
Peeping Tom	0	0
Runaway	0	5
Trespass	7	0
All Other Offenses	19	11
Total Group B	252	29

	Offenses		Arrests	
TIBRS Group A Offenses	Reported	Cleared	Adult	Juvenile
Crimes Against Persons				
Murder	0	0	0	0
Negligent Manslaughter	0	0	0	0
Kidnapping/Abduction	2	1	0	0
Forcible Rape	6	2	0	0
Forcible Sodomy	1	0	0	0
Sexual Assault W/Object	1	0	0	0
Forcible Fondling	5	4	1	1
Incest	0	0	0	0
Statutory Rape	1	1	0	0
Aggravated Assault	51	27	20	1
Simple Assault	189	59	35	3
Intimidation	32	6	3	0
Stalking	1	0	0	0
Crimes Against Property				
Arson	1	0	0	0
Bribery	0	0	0	0
Burglary	90	16	13	0
Counterfeiting/Forgery	51	23	11	0
Destruction/Damage/Vandalism	70	13	6	1
Embezzlement	13	5	3	0
Extortion/Blackmail	0	0	0	0
Fraud - False Pretenses	94	44	17	0
Fraud - Credit Card/ATM	75	50	8	0
Fraud - Impersonation	10	8	7	0
Fraud - Welfare	0	0	0	0
Fraud - Wire	0	0	0	0
Motor Vehicle Theft	28	6	1	0
Robbery	14	2	2	0
Stolen Property Offenses	3	2	1	1
Theft - Pocket-picking	2	1	1	1
Theft - Purse Snatching	1	1	0	0
Theft - Shoplifting	188	153	145	19
Theft From Building	77	14	3	1
Theft From Coin Machine	5	0	0	0
Theft From Motor Vehicle	81	13	5	0
Theft of Motor Vehicle Parts	18	1	0	0
Theft - All Other Larceny	87	12	3	0
Crimes Against Society				
Drug/Narcotic Violations	133	128	122	4
Drug/Narcotic Equipment Violations	127	120	62	0
Gambling - Betting/Wagering	0	0	0	0
Gambling - Operating/Promoting	0	0	0	0
Gambling - Equipment Violations	0	0	0	0
Gambling - Sports Tampering	0	0	0	0
Pornography/Obscene Material	0	0	0	0
Prostitution	1	1	2	0
Prostitution Assisting/Promoting	0	0	0	0
Weapon Law Violations	30	23	11	0
Total Group A Offenses	1,488	736	482	32
- Stall-Oroalp 71 Officials	I .,,,50	. 50	752	J.



Alexandria Police Department - 2012

2011 Population Estimate	973
Offense Overview	
Offense Total	49
Number Cleared	33
Percent Cleared	67.35 %
Group A Crimes per 100,000 population	5,036.0
Arrest Overview	
Total Arrests	16
Adult Arrests	14
Juvenile Arrests	2
Unknown Age	0
Arrests per 100,000 population	1,644.4
Average number offenses/incident	1.09

Domestic Violence Victims		
Offense	Reported	Cleared
Murder	0	0
Aggravated Assault	1	1
Simple Assault	6	4
Intimidation	0	0
Stalking	0	0
Forcible Rape	0	0
Forcible Sodomy	0	0
Sexual Assault W/Object	0	0
Forcible Fondling	0	0
Incest	0	0
Statutory Rape	0	0
Kidnapping/Abduction	0	0
Total	7	5

TIBRS Group B Arrests		
Offense	Adult	Juvenile
Bad Checks	0	0
Curfew/Vagrancy	0	0
Disorderly Conduct	0	0
DUI	2	1
Drunkenness	0	0
Family-Non Violent	0	0
Liquor Law Violations	0	0
Peeping Tom	0	0
Runaway	0	0
Trespass	0	0
All Other Offenses	1	0
Total Group B	3	1

	Offenses		Arrests	
TIBRS Group A Offenses	Reported	Cleared	Adult	Juvenile
Crimes Against Persons				
Murder	0	0	0	0
Negligent Manslaughter	0	0	0	0
Kidnapping/Abduction	0	0	0	0
Forcible Rape	0	0	0	0
Forcible Sodomy	0	0	0	0
Sexual Assault W/Object	0	0	0	0
Forcible Fondling	0	0	0	0
Incest	0	0	0	0
Statutory Rape	0	0	0	0
Aggravated Assault	2	1	1	0
Simple Assault	9	5	4	0
Intimidation	1	0	0	0
Stalking	0	0	0	0
Crimes Against Property				
Arson	0	0	0	0
Bribery	0	0	0	0
Burglary	3	1	1	0
Counterfeiting/Forgery	1	1	1	0
Destruction/Damage/Vandalism	6	3	1	1
Embezzlement	1	1	1	0
Extortion/Blackmail	0	0	0	0
Fraud - False Pretenses	1	1	0	0
Fraud - Credit Card/ATM	1	0	0	0
Fraud - Impersonation	0	0	0	0
Fraud - Welfare	0	0	0	0
Fraud - Wire	0	0	0	0
Motor Vehicle Theft	0	0	0	0
Robbery	1	1	0	0
Stolen Property Offenses	0	0	0	0
Theft - Pocket-picking	0	0	0	0
Theft - Purse Snatching	0	0	0	0
Theft - Shoplifting	2	1	1	0
Theft From Building		1	0	0
Theft From Coin Machine	0	0	0	0
Theft From Motor Vehicle	2	2	0	0
Theft of Motor Vehicle Parts	1	1	0	0
Theft - All Other Larceny	3	1	0	0
Crimes Against Society	, and the second			
Drug/Narcotic Violations	9	8	1	0
Drug/Narcotic Equipment Violations	5	5	0	0
Gambling - Betting/Wagering	0	0	0	0
Gambling - Operating/Promoting	0	0	0	0
Gambling - Equipment Violations		0	0	0
Gambling - Sports Tampering		0	0	0
Pornography/Obscene Material	0	0	0	0
Prostitution	0	0	0	0
Prostitution Assisting/Promoting	0	0	0	0
Weapon Law Violations	0	0	0	0
Total Group A Offenses	49	33	11	1
Total Group A Offenses	49	33	11	1



Algood Police Department - 2012

2011 Population Estimate	3,526
Offense Overview	
Offense Total	290
Number Cleared	70
Percent Cleared	24.14 %
Group A Crimes per 100,000 population	8,224.6
Arrest Overview	
Total Arrests	110
Adult Arrests	87
Juvenile Arrests	23
Unknown Age	0
Arrests per 100,000 population	3,119.7
Average number offenses/incident	1.11

Domestic Violence Victims		
Offense	Reported	Cleared
Murder	0	0
Aggravated Assault	5	3
Simple Assault	13	10
Intimidation	4	4
Stalking	0	0
Forcible Rape	0	0
Forcible Sodomy	0	0
Sexual Assault W/Object	0	0
Forcible Fondling	0	0
Incest	0	0
Statutory Rape	0	0
Kidnapping/Abduction	0	0
Total	22	17

TIBRS Group B Arrests		
Offense	Adult	Juvenile
Bad Checks	1	0
Curfew/Vagrancy	0	2
Disorderly Conduct	0	0
DUI	14	0
Drunkenness	14	1
Family-Non Violent	0	0
Liquor Law Violations	0	0
Peeping Tom	0	0
Runaway	0	0
Trespass	5	0
All Other Offenses	6	0
Total Group B	40	3

	Offenses			Arrests	
TIBRS Group A Offenses	Reported	Cleared	Adult	Juvenile	
Crimes Against Persons					
Murder	0	0	0	0	
Negligent Manslaughter	0	0	0	0	
Kidnapping/Abduction	0	0	0	0	
Forcible Rape	0	0	0	0	
Forcible Sodomy	0	0	0	0	
Sexual Assault W/Object	0	0	0	0	
Forcible Fondling	0	0	0	0	
Incest	0	0	0	0	
Statutory Rape	0	0	0	0	
Aggravated Assault	15	7	4	0	
Simple Assault	26	13	13	0	
Intimidation	11	7	3	2	
Stalking	0	0	0	0	
Crimes Against Property					
Arson	0	0	0	0	
Bribery	0	0	0	0	
Burglary	21	3	3	0	
Counterfeiting/Forgery	2	1	0	0	
Destruction/Damage/Vandalism	34	1	0	1	
Embezzlement	1	0	0	0	
Extortion/Blackmail	0	0	0	0	
Fraud - False Pretenses	6	0	0	0	
Fraud - Credit Card/ATM	4	0	0	0	
Fraud - Impersonation	1	1	1	0	
Fraud - Welfare	0	0	0	0	
Fraud - Wire		0	0	0	
Motor Vehicle Theft	0	0	0	0	
Robbery		0	0	0	
Stolen Property Offenses	0	0	0	0	
Theft - Pocket-picking		0	0	0	
Theft - Purse Snatching		0	0	0	
Theft - Shoplifting	72	19	16	11	
Theft From Building	17	1	0	1	
Theft From Coin Machine	'1	0	0	0	
Theft From Motor Vehicle	18	0	0	0	
Theft of Motor Vehicle Parts	2	0	0	0	
Theft - All Other Larceny	22	0	0	0	
Crimes Against Society					
Drug/Narcotic Violations	17	10	6	4	
Drug/Narcotic Equipment Violations	16	7	1	1	
Gambling - Betting/Wagering	0	0	0	0	
Gambling - Operating/Promoting		0	0	0	
Gambling - Equipment Violations	0	0	0	0	
Gambling - Sports Tampering	0	0	0	0	
Pornography/Obscene Material		0	0	0	
Prostitution		0	0	0	
Prostitution Assisting/Promoting		0	0	0	
Weapon Law Violations		0	0	0	
Total Group A Offenses	290	70	47	20	
- Tollonoo	200	. 0	71		



Ardmore Police Department - 2012

2011 Population Estimate	1,209
Offense Overview	
Offense Total	99
Number Cleared	37
Percent Cleared	37.37 %
Group A Crimes per 100,000 population	8,188.6
Arrest Overview	
Total Arrests	48
Adult Arrests	48
Juvenile Arrests	0
Unknown Age	0
Arrests per 100,000 population	3,970.2
Average number offenses/incident	1.13

Domestic Violence Victims		
Offense	Reported	Cleared
Murder	0	0
Aggravated Assault	0	0
Simple Assault	6	5
Intimidation	3	0
Stalking	0	0
Forcible Rape	0	0
Forcible Sodomy	0	0
Sexual Assault W/Object	0	0
Forcible Fondling	0	0
Incest	0	0
Statutory Rape	0	0
Kidnapping/Abduction	0	0
Total	9	5

TIBRS Group B Arrests		
Offense	Adult	Juvenile
Bad Checks	0	0
Curfew/Vagrancy	0	0
Disorderly Conduct	0	0
DUI	6	0
Drunkenness	7	0
Family-Non Violent	1	0
Liquor Law Violations	0	0
Peeping Tom	0	0
Runaway	0	0
Trespass	1	0
All Other Offenses	13	0
Total Group B	28	0

	Offenses		Arrests	
TIBRS Group A Offenses	Reported	Cleared	Adult	Juvenile
Crimes Against Persons				
Murder	0	0	0	0
Negligent Manslaughter	0	0	0	0
Kidnapping/Abduction	0	0	0	0
Forcible Rape	0	0	0	0
Forcible Sodomy	0	0	0	0
Sexual Assault W/Object	0	0	0	0
Forcible Fondling	0	0	0	0
Incest	0	0	0	0
Statutory Rape	0	0	0	0
Aggravated Assault	2	1	0	0
Simple Assault	14	10	4	0
Intimidation	7	3	0	0
Stalking	1	1	0	0
Crimes Against Property				
Arson	0	0	0	0
Bribery	0	0	0	0
Burglary	13	4	4	0
Counterfeiting/Forgery	7	0	0	0
Destruction/Damage/Vandalism	17	2	1	0
Embezzlement	1	1	1	0
Extortion/Blackmail	0	0	0	0
Fraud - False Pretenses	1	0	0	0
Fraud - Credit Card/ATM	0	0	0	0
Fraud - Impersonation	1	0	0	0
Fraud - Welfare	0	0	0	0
Fraud - Wire	0	0	0	0
Motor Vehicle Theft	0	0	0	0
Robbery	2	0	0	0
Stolen Property Offenses	0	0	0	0
Theft - Pocket-picking	0	0	0	0
Theft - Purse Snatching	1	0	0	0
Theft - Shoplifting	3	2	1	0
Theft From Building	6	0	0	0
Theft From Coin Machine	0	0	0	0
Theft From Motor Vehicle	6	0	0	0
Theft of Motor Vehicle Parts	0	0	0	0
Theft - All Other Larceny	2	0	0	0
Crimes Against Society				
Drug/Narcotic Violations	10	9	8	0
Drug/Narcotic Equipment Violations	5	4	1	0
Gambling - Betting/Wagering	0	0	0	0
Gambling - Operating/Promoting	0	0	0	0
Gambling - Equipment Violations	0	0	0	0
Gambling - Sports Tampering	0	0	0	0
Pornography/Obscene Material	0	0	0	0
Prostitution	0	0	0	0
Prostitution Assisting/Promoting	0	0	0	0
Weapon Law Violations	0	0	0	0
Total Group A Offenses	99	37	20	0



Ashland City Police Department - 2012

2011 Population Estimate	4,538
Offense Overview	
Offense Total	615
Number Cleared	353
Percent Cleared	57.40 %
Group A Crimes per 100,000 population	13,552.2
Arrest Overview	
Total Arrests	633
Adult Arrests	602
Juvenile Arrests	31
Unknown Age	0
Arrests per 100,000 population	13,948.9
Average number offenses/incident	1.18

Domestic Violence Victims		
Offense	Reported	Cleared
Murder	0	0
Aggravated Assault	9	9
Simple Assault	77	64
Intimidation	20	11
Stalking	0	0
Forcible Rape	1	1
Forcible Sodomy	0	0
Sexual Assault W/Object	0	0
Forcible Fondling	3	3
Incest	0	0
Statutory Rape	1	1
Kidnapping/Abduction	0	0
Total	111	89

TIBRS Group B Arrests		
Offense	Adult	Juvenile
Bad Checks	4	0
Curfew/Vagrancy	0	1
Disorderly Conduct	3	o
DUI	62	o
Drunkenness	26	o
Family-Non Violent	1	0
Liquor Law Violations	5	4
Peeping Tom	0	0
Runaway	0	0
Trespass	2	0
All Other Offenses	278	4
Total Group B	381	9

Crimes Against Persons Murder Negligent Manslaughter Kidnapping/Abduction Forcible Rape Forcible Sodomy Sexual Assault W/Object Forcible Fondling Incest Statutory Rape Aggravated Assault Simple Assault Intimidation Stalking Crimes Against Property Arson Bribery Burglary Counterfeiting/Forgery Destruction/Damage/Vandalism Embezzlement Extortion/Blackmail Fraud - False Pretenses Fraud - Credit Card/ATM	0 0 0 1 1 0 4 0 1 24 109 49	Cleared 0 0 0 1 1 0 3 0 1 20 79	Adult 0 0 0 1 1 0 0 0 0 1 1	Juvenile 0 0 0 0 0 0 1 1 0 0 0
Murder Negligent Manslaughter Kidnapping/Abduction Forcible Rape Forcible Sodomy Sexual Assault W/Object Forcible Fondling Incest Statutory Rape Aggravated Assault Simple Assault Intimidation Stalking Crimes Against Property Arson Bribery Burglary Counterfeiting/Forgery Destruction/Damage/Vandalism Embezzlement Extortion/Blackmail Fraud - False Pretenses Fraud - Credit Card/ATM	0 0 1 1 0 4 0 1 24 109 49	0 0 1 1 0 3 0 1 20	0 0 1 0 0 0	0 0 0 0 0
Negligent Manslaughter Kidnapping/Abduction Forcible Rape Forcible Sodomy Sexual Assault W/Object Forcible Fondling Incest Statutory Rape Aggravated Assault Simple Assault Intimidation Stalking Crimes Against Property Arson Bribery Burglary Counterfeiting/Forgery Destruction/Damage/Vandalism Embezzlement Extortion/Blackmail Fraud - False Pretenses Fraud - Credit Card/ATM	0 0 1 1 0 4 0 1 24 109 49	0 0 1 1 0 3 0 1 20	0 0 1 0 0 0	0 0 0 0 0
Kidnapping/Abduction Forcible Rape Forcible Sodomy Sexual Assault W/Object Forcible Fondling Incest Statutory Rape Aggravated Assault Simple Assault Intimidation Stalking Crimes Against Property Arson Bribery Burglary Counterfeiting/Forgery Destruction/Damage/Vandalism Embezzlement Extortion/Blackmail Fraud - False Pretenses Fraud - Credit Card/ATM	0 1 1 0 4 0 1 24 109 49	0 1 1 0 3 0 1 20	0 1 0 0 0	0 0 0 0
Forcible Rape Forcible Sodomy Sexual Assault W/Object Forcible Fondling Incest Statutory Rape Aggravated Assault Simple Assault Intimidation Stalking Crimes Against Property Arson Bribery Burglary Counterfeiting/Forgery Destruction/Damage/Vandalism Embezzlement Extortion/Blackmail Fraud - False Pretenses Fraud - Credit Card/ATM	1 0 4 0 1 24 109 49	1 1 0 3 0 1 20	1 0 0 0	0 0 0 1
Forcible Sodomy Sexual Assault W/Object Forcible Fondling Incest Statutory Rape Aggravated Assault Simple Assault Intimidation Stalking Crimes Against Property Arson Bribery Burglary Counterfeiting/Forgery Destruction/Damage/Vandalism Embezzlement Extortion/Blackmail Fraud - False Pretenses Fraud - Credit Card/ATM	1 0 4 0 1 24 109 49	1 0 3 0 1 20	0 0	0 0 1
Sexual Assault W/Object Forcible Fondling Incest Statutory Rape Aggravated Assault Simple Assault Intimidation Stalking Crimes Against Property Arson Bribery Burglary Counterfeiting/Forgery Destruction/Damage/Vandalism Embezzlement Extortion/Blackmail Fraud - False Pretenses Fraud - Credit Card/ATM	0 4 0 1 24 109 49	0 3 0 1 20	0 0 0	0 1
Forcible Fondling Incest Statutory Rape Aggravated Assault Simple Assault Intimidation Stalking Crimes Against Property Arson Bribery Burglary Counterfeiting/Forgery Destruction/Damage/Vandalism Embezzlement Extortion/Blackmail Fraud - False Pretenses Fraud - Credit Card/ATM	4 0 1 24 109 49	3 0 1 20	0	1
Incest Statutory Rape Aggravated Assault Simple Assault Intimidation Stalking Crimes Against Property Arson Bribery Burglary Counterfeiting/Forgery Destruction/Damage/Vandalism Embezzlement Extortion/Blackmail Fraud - False Pretenses Fraud - Credit Card/ATM	0 1 24 109 49	0 1 20	0	
Statutory Rape Aggravated Assault Simple Assault Intimidation Stalking Crimes Against Property Arson Bribery Burglary Counterfeiting/Forgery Destruction/Damage/Vandalism Embezzlement Extortion/Blackmail Fraud - False Pretenses Fraud - Credit Card/ATM	1 24 109 49	1 20	_	^
Aggravated Assault Simple Assault Intimidation Stalking Crimes Against Property Arson Bribery Burglary Counterfeiting/Forgery Destruction/Damage/Vandalism Embezzlement Extortion/Blackmail Fraud - False Pretenses Fraud - Credit Card/ATM	24 109 49	20	1	0
Simple Assault Intimidation Stalking Crimes Against Property Arson Bribery Burglary Counterfeiting/Forgery Destruction/Damage/Vandalism Embezzlement Extortion/Blackmail Fraud - False Pretenses Fraud - Credit Card/ATM	109 49			0
Intimidation Stalking Crimes Against Property Arson Bribery Burglary Counterfeiting/Forgery Destruction/Damage/Vandalism Embezzlement Extortion/Blackmail Fraud - False Pretenses Fraud - Credit Card/ATM	49	70	11	0
Stalking Crimes Against Property Arson Bribery Burglary Counterfeiting/Forgery Destruction/Damage/Vandalism Embezzlement Extortion/Blackmail Fraud - False Pretenses Fraud - Credit Card/ATM		19	53	4
Crimes Against Property Arson Bribery Burglary Counterfeiting/Forgery Destruction/Damage/Vandalism Embezzlement Extortion/Blackmail Fraud - False Pretenses Fraud - Credit Card/ATM	0	24	9	0
Arson Bribery Burglary Counterfeiting/Forgery Destruction/Damage/Vandalism Embezzlement Extortion/Blackmail Fraud - False Pretenses Fraud - Credit Card/ATM		0	0	0
Bribery Burglary Counterfeiting/Forgery Destruction/Damage/Vandalism Embezzlement Extortion/Blackmail Fraud - False Pretenses Fraud - Credit Card/ATM				
Burglary Counterfeiting/Forgery Destruction/Damage/Vandalism Embezzlement Extortion/Blackmail Fraud - False Pretenses Fraud - Credit Card/ATM	1	0	0	0
Burglary Counterfeiting/Forgery Destruction/Damage/Vandalism Embezzlement Extortion/Blackmail Fraud - False Pretenses Fraud - Credit Card/ATM	0	0	0	0
Counterfeiting/Forgery Destruction/Damage/Vandalism Embezzlement Extortion/Blackmail Fraud - False Pretenses Fraud - Credit Card/ATM	37	9	8	2
Destruction/Damage/Vandalism Embezzlement Extortion/Blackmail Fraud - False Pretenses Fraud - Credit Card/ATM	17	12	10	0
Embezzlement Extortion/Blackmail Fraud - False Pretenses Fraud - Credit Card/ATM	48	9	1	5
Fraud - False Pretenses Fraud - Credit Card/ATM	5	5	4	0
Fraud - Credit Card/ATM	0	0	0	0
	6	4	3	0
	7	4	2	0
Fraud - Impersonation	11	6	6	0
Fraud - Welfare	0	0	0	0
Fraud - Wire	0	0	0	0
Motor Vehicle Theft	6	2	1	0
Robbery	3	2	0	0
Stolen Property Offenses	0	0	0	0
Theft - Pocket-picking	0	0	0	0
Theft - Purse Snatching	0	0	0	0
Theft - Shoplifting	63	48	45	4
Theft From Building	19	5	3	1
Theft From Coin Machine	1	1	1	0
Theft From Motor Vehicle	47	11	6	2
Theft of Motor Vehicle Parts	9	0	0	0
Theft - All Other Larceny	41	11	8	1
Crimes Against Society				
Drug/Narcotic Violations	59	53	41	1
Drug/Narcotic Equipment Violations	39	35	3	1
Gambling - Betting/Wagering	0	0	0	0
Gambling - Operating/Promoting	0	0	0	0
Gambling - Equipment Violations	0	0	0	0
Gambling - Sports Tampering	0	0	0	0
Pornography/Obscene Material	0	0	0	0
Prostitution		0	0	0
Prostitution Assisting/Promoting	0			
Weapon Law Violations	0	0	0	0
Total Group A Offenses		0 7	0 4	0



Athens Police Department - 2012

2011 Population Estimate	13,520
Offense Overview	
Offense Total	2,870
Number Cleared	862
Percent Cleared	30.03 %
Group A Crimes per 100,000 population	21,227.8
Arrest Overview	
Total Arrests	1,052
Adult Arrests	951
Juvenile Arrests	101
Unknown Age	2
Arrests per 100,000 population	7,781.1
Average number offenses/incident	1.18

Domestic Violence Victims		
Offense	Reported	Cleared
Murder	0	0
Aggravated Assault	29	13
Simple Assault	229	46
Intimidation	17	0
Stalking	0	0
Forcible Rape	1	0
Forcible Sodomy	0	0
Sexual Assault W/Object	0	0
Forcible Fondling	2	1
Incest	0	0
Statutory Rape	1	0
Kidnapping/Abduction	3	1
Total	282	61

TIBRS Group B Arrests		
Offense	Adult	Juvenile
Bad Checks	0	0
Curfew/Vagrancy	0	19
Disorderly Conduct	22	o
DUI	84	0
Drunkenness	52	1
Family-Non Violent	10	0
Liquor Law Violations	75	12
Peeping Tom	0	0
Runaway	0	3
Trespass	24	2
All Other Offenses	85	21
Total Group B	352	58

	Offenses		Arrests	
TIBRS Group A Offenses	Reported	Cleared	Adult	Juvenile
Crimes Against Persons				
Murder	0	0	0	0
Negligent Manslaughter	0	0	0	0
Kidnapping/Abduction	9	4	5	0
Forcible Rape	9	2	0	1
Forcible Sodomy	0	0	0	0
Sexual Assault W/Object	0	0	0	0
Forcible Fondling	8	1	1	0
Incest	0	0	0	0
Statutory Rape	2	0	0	0
Aggravated Assault	130	42	28	1
Simple Assault	390	65	47	2
Intimidation	49	0	0	0
Stalking	1	0	0	0
Crimes Against Property				
Arson	3	0	0	0
Bribery	0	0	0	0
Burglary	232	12	12	0
Counterfeiting/Forgery	77	14	6	1
Destruction/Damage/Vandalism	220	24	9	3
Embezzlement	23	4	4	0
Extortion/Blackmail	0	0	0	0
Fraud - False Pretenses	149	25	14	0
Fraud - Credit Card/ATM	69	5	3	0
Fraud - Impersonation	18	16	12	0
Fraud - Welfare	0	0	0	0
Fraud - Wire	5	1	0	0
Motor Vehicle Theft	52	8	4	0
Robbery	32	12	12	0
Stolen Property Offenses	10	10	10	1
Theft - Pocket-picking	0	0	0	0
Theft - Purse Snatching	1	0	0	0
Theft - Shoplifting	318	163	167	11
Theft From Building	180	13	10	0
Theft From Coin Machine	1	0	0	0
Theft From Motor Vehicle	157	7	5	3
Theft of Motor Vehicle Parts	59	1	0	1
Theft - All Other Larceny	195	18	7	2
Crimes Against Society				
Drug/Narcotic Violations	225	205	182	17
Drug/Narcotic Equipment Violations	174	148	48	0
Gambling - Betting/Wagering	0	0	0	0
Gambling - Operating/Promoting	0	0	0	0
Gambling - Equipment Violations	0	0	0	0
Gambling - Sports Tampering	0	0	0	0
Pornography/Obscene Material	29	29	1	0
Prostitution	0	0	0	0
Prostitution Assisting/Promoting	0	0	0	0
Weapon Law Violations	43	33	12	0
Total Group A Offenses	2,870	862	599	43



Atoka Police Department - 2012

2011 Population Estimate	8,418
Offense Overview	
Offense Total	301
Number Cleared	137
Percent Cleared	45.51 %
Group A Crimes per 100,000 population	3,575.7
Arrest Overview	
Total Arrests	232
Adult Arrests	158
Juvenile Arrests	74
Unknown Age	0
Arrests per 100,000 population	2,756.0
Average number offenses/incident	1.12

Domestic Violence Victims		
Offense	Reported	Cleared
Murder	0	0
Aggravated Assault	5	5
Simple Assault	37	30
Intimidation	8	6
Stalking	0	0
Forcible Rape	1	0
Forcible Sodomy	0	0
Sexual Assault W/Object	0	0
Forcible Fondling	1	0
Incest	0	0
Statutory Rape	1	1
Kidnapping/Abduction	0	0
Total	53	42

TIBRS Group B Arrests		
Offense	Adult	Juvenile
Bad Checks	2	0
Curfew/Vagrancy	0	19
Disorderly Conduct	5	1
DUI	9	0
Drunkenness	3	0
Family-Non Violent	0	0
Liquor Law Violations	2	0
Peeping Tom	0	0
Runaway	0	5
Trespass	8	2
All Other Offenses	37	3
Total Group B	66	30

	Offenses		Arrests	
TIBRS Group A Offenses	Reported	Cleared	Adult	Juvenile
Crimes Against Persons				
Murder	0	0	0	0
Negligent Manslaughter	0	0	0	0
Kidnapping/Abduction	0	0	0	0
Forcible Rape	2	0	0	0
Forcible Sodomy	0	0	0	0
Sexual Assault W/Object	0	0	0	0
Forcible Fondling	3	1	1	0
Incest	0	0	0	0
Statutory Rape	1	1	1	0
Aggravated Assault	6	6	7	1
Simple Assault	48	36	25	5
Intimidation	13	8	6	1
Stalking	0	0	0	0
Crimes Against Property				
Arson	2	1	0	2
Bribery	0	0	0	0
Burglary	29	7	3	8
Counterfeiting/Forgery	5	0	0	0
Destruction/Damage/Vandalism	48	8	1	11
Embezzlement	1	1	1	0
Extortion/Blackmail	0	0	0	0
Fraud - False Pretenses	0	0	0	0
Fraud - Credit Card/ATM	4	1	0	0
Fraud - Impersonation	1	0	0	0
Fraud - Welfare	0	0	0	0
Fraud - Wire	4	0	0	0
Motor Vehicle Theft	10	3	2	0
Robbery	1	1	1	0
Stolen Property Offenses	2	0	0	0
Theft - Pocket-picking	0	0	0	0
Theft - Purse Snatching	0	0	0	0
Theft - Shoplifting	13	10	8	2
Theft From Building	8	3	2	1
Theft From Coin Machine	0	0	0	0
Theft From Motor Vehicle	26	8	5	3
Theft of Motor Vehicle Parts	6	1	0	0
Theft - All Other Larceny	35	10	6	5
Crimes Against Society				
Drug/Narcotic Violations	21	21	21	4
Drug/Narcotic Equipment Violations	8	8	0	1
Gambling - Betting/Wagering	0	0	0	0
Gambling - Operating/Promoting	0	0	0	0
Gambling - Equipment Violations	0	0	0	0
Gambling - Sports Tampering	0	0	0	0
Pornography/Obscene Material	3	1	1	0
Prostitution	0	0	0	0
Prostitution Assisting/Promoting	0	0	0	0
Weapon Law Violations	1	1	1	0
Total Group A Offenses	301	137	92	44



Baileyton Police Department - 2012

2011 Population Estimate	434
Offense Overview	
Offense Total	41
Number Cleared	24
Percent Cleared	58.54 %
Group A Crimes per 100,000 population	9,447.0
Arrest Overview	
Total Arrests	25
Adult Arrests	22
Juvenile Arrests	3
Unknown Age	0
Arrests per 100,000 population	5,760.4
Average number offenses/incident	1.17

Domestic Violence Victims		
Offense	Reported	Cleared
Murder	0	0
Aggravated Assault	1	1
Simple Assault	5	5
Intimidation	0	0
Stalking	0	0
Forcible Rape	0	0
Forcible Sodomy	0	0
Sexual Assault W/Object	0	0
Forcible Fondling	0	0
Incest	0	0
Statutory Rape	0	0
Kidnapping/Abduction	0	0
Total	6	6

TIBRS Group B Arrests		
Offense	Adult	Juvenile
Bad Checks	0	0
Curfew/Vagrancy	0	0
Disorderly Conduct	0	0
DUI	1	0
Drunkenness	1	0
Family-Non Violent	0	0
Liquor Law Violations	0	0
Peeping Tom	0	0
Runaway	0	0
Trespass	0	0
All Other Offenses	9	2
Total Group B	11	2

	Offenses		Arrests	
TIBRS Group A Offenses	Reported	Cleared	Adult	Juvenile
Crimes Against Persons				
Murder	0	0	0	0
Negligent Manslaughter	0	0	0	0
Kidnapping/Abduction	0	0	0	0
Forcible Rape	0	0	0	0
Forcible Sodomy	0	0	0	0
Sexual Assault W/Object	0	0	0	0
Forcible Fondling	0	0	0	0
Incest	0	0	0	0
Statutory Rape	0	0	0	0
Aggravated Assault	3	3	0	1
Simple Assault	9	8	4	0
Intimidation	2	0	0	0
Stalking	0	0	0	0
Crimes Against Property				
Arson	0	0	0	0
Bribery	0	0	0	0
Burglary	2	0	0	0
Counterfeiting/Forgery	3	3	2	0
Destruction/Damage/Vandalism	3	1	0	0
Embezzlement	0	0	0	0
Extortion/Blackmail	0	0	0	0
Fraud - False Pretenses	2	0	0	0
Fraud - Credit Card/ATM	0	0	0	0
Fraud - Impersonation	0	0	0	0
Fraud - Welfare	0	0	0	0
Fraud - Wire	0	0	0	0
Motor Vehicle Theft	0	0	0	0
Robbery	0	0	0	0
Stolen Property Offenses	0	0	0	0
Theft - Pocket-picking	0	0	0	0
Theft - Purse Snatching	0	0	0	0
Theft - Shoplifting	2	2	1	0
Theft From Building	2	1	0	0
Theft From Coin Machine	0	0	0	0
Theft From Motor Vehicle	1	0	0	0
Theft of Motor Vehicle Parts	4	1	1	0
Theft - All Other Larceny	3	0	0	0
Crimes Against Society				
Drug/Narcotic Violations	1	1	0	0
Drug/Narcotic Equipment Violations	2	2	1	0
Gambling - Betting/Wagering	0	0	0	0
Gambling - Operating/Promoting	0	0	0	0
Gambling - Equipment Violations	0	0	0	0
Gambling - Sports Tampering	0	0	0	0
Pornography/Obscene Material	0	0	0	0
Prostitution	0	0	0	0
Prostitution Assisting/Promoting	0	0	0	0
Weapon Law Violations	2	2	2	0
Total Group A Offenses	41	24	11	1



Baneberry Police Department - 2012

2011 Population Estimate	484
Offense Overview	
Offense Total	1
Number Cleared	0
Percent Cleared	0.00 %
Group A Crimes per 100,000 population	206.6
Arrest Overview	
Total Arrests	0
Adult Arrests	0
Juvenile Arrests	0
Unknown Age	0
Arrests per 100,000 population	0.0
Average number offenses/incident	1.00

Domestic Violence Victims		
Offense	Reported	Cleared
Murder	0	0
Aggravated Assault	0	0
Simple Assault	0	0
Intimidation	0	0
Stalking	0	0
Forcible Rape	0	0
Forcible Sodomy	0	0
Sexual Assault W/Object	0	0
Forcible Fondling	0	0
Incest	0	0
Statutory Rape	0	0
Kidnapping/Abduction	0	0
Total	0	0

TIBRS Group B Arrests		
Offense	Adult	Juvenile
Bad Checks	0	0
Curfew/Vagrancy	0	0
Disorderly Conduct	0	0
DUI	0	0
Drunkenness	0	0
Family-Non Violent	0	0
Liquor Law Violations	0	0
Peeping Tom	0	0
Runaway	0	0
Trespass	0	0
All Other Offenses	0	0
Total Group B	0	0

	Offer	nses	Arrests	
TIBRS Group A Offenses	Reported	Cleared	Adult	Juvenile
Crimes Against Persons				
Murder	0	0	0	0
Negligent Manslaughter	0	0	0	0
Kidnapping/Abduction	0	0	0	0
Forcible Rape	0	0	0	0
Forcible Sodomy	0	0	0	0
Sexual Assault W/Object	0	0	0	0
Forcible Fondling	0	0	0	0
Incest	0	0	0	0
Statutory Rape	0	0	0	0
Aggravated Assault	0	0	0	0
Simple Assault	0	0	0	0
Intimidation	0	0	0	0
Stalking	0	0	0	0
Crimes Against Property				
Arson	0	0	0	0
Bribery	0	0	0	0
Burglary	0	0	0	0
Counterfeiting/Forgery	0	0	0	0
Destruction/Damage/Vandalism	1	0	0	0
Embezzlement	0	0	0	0
Extortion/Blackmail	0	0	0	0
Fraud - False Pretenses	0	0	0	0
Fraud - Credit Card/ATM	0	0	0	0
Fraud - Impersonation	0	0	0	0
Fraud - Welfare	0	0	0	0
Fraud - Wire	0	0	0	0
Motor Vehicle Theft	0	0	0	0
Robbery	0	0	0	0
Stolen Property Offenses	0	0	0	0
Theft - Pocket-picking	0	0	0	0
Theft - Purse Snatching	0	0	0	0
Theft - Shoplifting	0	0	0	0
Theft From Building	0	0	0	0
Theft From Coin Machine	0	0	0	0
Theft From Motor Vehicle	0	0	0	0
Theft of Motor Vehicle Parts	0	0	0	0
Theft - All Other Larceny	0	0	0	0
Crimes Against Society				
Drug/Narcotic Violations	0	0	0	0
Drug/Narcotic Equipment Violations	0	0	0	0
Gambling - Betting/Wagering	0	0	0	0
Gambling - Operating/Promoting	0	0	0	0
Gambling - Equipment Violations	0	0	0	0
Gambling - Sports Tampering	0	0	0	0
Pornography/Obscene Material	0	0	0	0
Prostitution	0	0	0	0
Prostitution Assisting/Promoting	0	0	0	0
Weapon Law Violations	0	0	0	0
Total Group A Offenses	1	0	0	0



Bartlett Police Department - 2012

2011 Population Estimate	55,055
Offense Overview	
Offense Total	2,157
Number Cleared	928
Percent Cleared	43.02 %
Group A Crimes per 100,000 population	3,917.9
Arrest Overview	
Total Arrests	2,414
Adult Arrests	2,216
Juvenile Arrests	198
Unknown Age	0
Arrests per 100,000 population	4,384.7
Average number offenses/incident	1.19

Domestic Violence Victims		
Offense	Reported	Cleared
Murder	0	0
Aggravated Assault	47	37
Simple Assault	212	112
Intimidation	46	10
Stalking	1	1
Forcible Rape	4	2
Forcible Sodomy	2	1
Sexual Assault W/Object	0	0
Forcible Fondling	2	1
Incest	0	0
Statutory Rape	2	2
Kidnapping/Abduction	2	2
Total	318	168

TIBRS Group B Arrests		
Offense	Adult	Juvenile
Bad Checks	1	0
Curfew/Vagrancy	1	12
Disorderly Conduct	9	9
DUI	74	o
Drunkenness	52	4
Family-Non Violent	1	o
Liquor Law Violations	19	8
Peeping Tom	0	o
Runaway	0	10
Trespass	7	4
All Other Offenses	1,407	5
Total Group B	1,571	52

	Offenses		Arrests	
TIBRS Group A Offenses	Reported	Cleared	Adult	Juvenile
Crimes Against Persons				
Murder	0	0	0	0
Negligent Manslaughter	0	0	0	0
Kidnapping/Abduction	6	5	2	0
Forcible Rape	7	3	1	2
Forcible Sodomy	2	1	0	0
Sexual Assault W/Object	0	0	0	0
Forcible Fondling	11	8	3	3
Incest	0	0	0	0
Statutory Rape	5	4	3	0
Aggravated Assault	107	78	42	7
Simple Assault	317	164	83	41
Intimidation	153	23	6	2
Stalking	2	1	1	0
Crimes Against Property				
Arson	4	0	0	0
Bribery	0	0	0	0
Burglary	125	11	9	5
Counterfeiting/Forgery	35	20	22	0
Destruction/Damage/Vandalism	177	23	10	6
Embezzlement	10	8	5	0
Extortion/Blackmail	0	0	0	0
Fraud - False Pretenses	20	9	4	0
Fraud - Credit Card/ATM	36	21	5	0
Fraud - Impersonation	21	6	5	0
Fraud - Welfare	0	0	0	0
Fraud - Wire	0	0	0	0
Motor Vehicle Theft	29	4	2	1
Robbery	19	5	4	5
Stolen Property Offenses	6	5	6	0
Theft - Pocket-picking	2	0	0	0
Theft - Purse Snatching	0	0	0	0
Theft - Shoplifting	149	91	96	17
Theft From Building	135	24	15	7
Theft From Coin Machine	4	0	0	0
Theft From Motor Vehicle	155	8	3	1
Theft of Motor Vehicle Parts	58	1	0	1
Theft - All Other Larceny	127	19	16	0
Crimes Against Society				
Drug/Narcotic Violations	280	247	276	39
Drug/Narcotic Equipment Violations	139	124	22	7
Gambling - Betting/Wagering	0	0	0	0
Gambling - Operating/Promoting	0	0	0	0
Gambling - Equipment Violations	0	0	0	0
Gambling - Sports Tampering	0	0	0	0
Pornography/Obscene Material	0	0	0	0
Prostitution	0	0	0	0
Prostitution Assisting/Promoting	0	0	0	0
Weapon Law Violations	16	15	4	2
Total Group A Offenses	2,157	928	645	146



Baxter Police Department - 2012

2011 Population Estimate	1,377
Offense Overview	
Offense Total	183
Number Cleared	39
Percent Cleared	21.31 %
Group A Crimes per 100,000 population	13,289.8
Arrest Overview	
Total Arrests	72
Adult Arrests	64
Juvenile Arrests	8
Unknown Age	0
Arrests per 100,000 population	5,228.8
Average number offenses/incident	1.10

Domestic Violence Victims		
Offense	Reported	Cleared
Murder	0	0
Aggravated Assault	3	2
Simple Assault	12	9
Intimidation	8	0
Stalking	0	0
Forcible Rape	0	0
Forcible Sodomy	0	0
Sexual Assault W/Object	0	0
Forcible Fondling	1	0
Incest	0	0
Statutory Rape	0	0
Kidnapping/Abduction	1	0
Total	25	11

TIBRS Group B Arrests		
Offense	Adult	Juvenile
Bad Checks	0	0
Curfew/Vagrancy	0	0
Disorderly Conduct	1	0
DUI	9	0
Drunkenness	8	0
Family-Non Violent	0	1
Liquor Law Violations	0	0
Peeping Tom	0	0
Runaway	0	2
Trespass	1	0
All Other Offenses	3	3
Total Group B	22	6

TIBRS Group A Offenses	<u> </u>		Arrests	
TIBITO Group A Offenses	Reported	Cleared	Adult	Juvenile
Crimes Against Persons				
Murder	0	0	0	0
Negligent Manslaughter	0	0	0	0
Kidnapping/Abduction	1	0	0	0
Forcible Rape	1	0	0	0
Forcible Sodomy	0	0	0	0
Sexual Assault W/Object	0	0	0	0
Forcible Fondling	2	0	0	0
Incest	0	0	0	0
Statutory Rape	0	0	0	0
Aggravated Assault	7	3	2	0
Simple Assault	35	11	11	0
Intimidation	23	0	0	0
Stalking	1	0	0	0
Crimes Against Property				
Arson	1	1	0	1
Bribery	0	0	0	0
Burglary	16	3	9	0
Counterfeiting/Forgery	5	1	1	0
Destruction/Damage/Vandalism	17	1	0	0
Embezzlement	0	0	0	0
Extortion/Blackmail	0	0	0	0
Fraud - False Pretenses	0	0	0	0
Fraud - Credit Card/ATM	2	1	0	0
Fraud - Impersonation	1	1	1	0
Fraud - Welfare	0	0	0	0
Fraud - Wire	0	0	0	0
Motor Vehicle Theft	5	2	1	0
Robbery	2	1	0	1
Stolen Property Offenses	1	0	0	0
Theft - Pocket-picking	0	0	0	0
Theft - Purse Snatching	0	0	0	0
Theft - Shoplifting	7	2	2	0
Theft From Building	18	1	1	0
Theft From Coin Machine	o	0	0	0
Theft From Motor Vehicle	6	0	0	0
Theft of Motor Vehicle Parts	2	0	0	0
Theft - All Other Larceny	6	1	0	0
Crimes Against Society				
Drug/Narcotic Violations	16	7	11	0
Drug/Narcotic Equipment Violations	7	2	2	0
Gambling - Betting/Wagering	0	0	0	0
Gambling - Operating/Promoting	0	0	0	0
Gambling - Equipment Violations	0	0	0	0
Gambling - Sports Tampering	0	0	0	0
Pornography/Obscene Material	0	0	0	0
Prostitution	0	0	0	0
Prostitution Assisting/Promoting	0	0	0	0
Weapon Law Violations	1	1	1	0
Total Group A Offenses	183	39	42	2



Bean Station Police Department - 2012

2011 Population Estimate	2,842
Offense Overview	
Offense Total	247
Number Cleared	76
Percent Cleared	30.77 %
Group A Crimes per 100,000 population	8,691.1
Arrest Overview	
Total Arrests	129
Adult Arrests	122
Juvenile Arrests	7
Unknown Age	0
Arrests per 100,000 population	4,539.1
Average number offenses/incident	1.19

Domestic Violence Victims		
Offense	Reported	Cleared
Murder	0	0
Aggravated Assault	2	1
Simple Assault	20	15
Intimidation	3	0
Stalking	0	0
Forcible Rape	0	0
Forcible Sodomy	0	0
Sexual Assault W/Object	0	0
Forcible Fondling	0	0
Incest	0	0
Statutory Rape	0	0
Kidnapping/Abduction	0	0
Total	25	16

TIBRS Group B Arrests		
Offense	Adult	Juvenile
Bad Checks	4	0
Curfew/Vagrancy	0	0
Disorderly Conduct	4	0
DUI	20	0
Drunkenness	20	0
Family-Non Violent	0	0
Liquor Law Violations	1	0
Peeping Tom	0	0
Runaway	0	0
Trespass	2	0
All Other Offenses	19	1
Total Group B	70	1

	Offenses		Arrests	
TIBRS Group A Offenses	Reported	Cleared	Adult	Juvenile
Crimes Against Persons				
Murder	0	0	0	0
Negligent Manslaughter	0	0	0	0
Kidnapping/Abduction	0	0	0	0
Forcible Rape	2	0	0	0
Forcible Sodomy	0	0	0	0
Sexual Assault W/Object	0	0	0	0
Forcible Fondling	1	1	1	0
Incest	0	0	0	0
Statutory Rape	0	0	0	0
Aggravated Assault	15	9	4	0
Simple Assault	32	18	17	1
Intimidation	7	1	0	0
Stalking	2	0	0	0
Crimes Against Property				
Arson	0	0	0	0
Bribery	0	0	0	0
Burglary	23	2	1	1
Counterfeiting/Forgery	7	0	0	0
Destruction/Damage/Vandalism	34	8	2	1
Embezzlement	0	0	0	0
Extortion/Blackmail	0	0	0	0
Fraud - False Pretenses	0	0	0	0
Fraud - Credit Card/ATM	1	0	0	0
Fraud - Impersonation	0	0	0	0
Fraud - Welfare	0	0	0	0
Fraud - Wire	0	0	0	0
Motor Vehicle Theft	11	3	2	1
Robbery	0	0	0	0
Stolen Property Offenses	0	0	0	0
Theft - Pocket-picking	0	0	0	0
Theft - Purse Snatching	0	0	0	0
Theft - Shoplifting	7	3	3	0
Theft From Building	21	1	0	0
Theft From Coin Machine	1	1	2	0
Theft From Motor Vehicle	16	0	0	0
Theft of Motor Vehicle Parts	6	0	0	0
Theft - All Other Larceny	38	9	5	0
Crimes Against Society				
Drug/Narcotic Violations	12	10	8	2
Drug/Narcotic Equipment Violations	9	8	6	0
Gambling - Betting/Wagering	0	0	0	0
Gambling - Operating/Promoting		0	0	0
Gambling - Equipment Violations		0	0	0
Gambling - Sports Tampering		0	0	0
Pornography/Obscene Material		0	0	0
Prostitution		0	0	0
Prostitution Assisting/Promoting		0	0	0
Weapon Law Violations	2	2	1	0
Total Group A Offenses	247	76	52	6
Total Group A Offenses	241	76	52	٥ ا



Belle Meade Police Department - 2012

2011 Population Estimate	2,954
Offense Overview	
Offense Total	56
Number Cleared	7
Percent Cleared	12.50 %
Group A Crimes per 100,000 population	1,895.7
Arrest Overview	
Total Arrests	22
Adult Arrests	22
Juvenile Arrests	0
Unknown Age	0
Arrests per 100,000 population	744.8
Average number offenses/incident	1.06

Domestic Violence Victims		
Offense	Reported	Cleared
Murder	0	0
Aggravated Assault	0	0
Simple Assault	1	1
Intimidation	1	0
Stalking	0	0
Forcible Rape	0	0
Forcible Sodomy	0	0
Sexual Assault W/Object	0	0
Forcible Fondling	0	0
Incest	0	0
Statutory Rape	0	0
Kidnapping/Abduction	0	0
Total	2	1

TIBRS Group B Arrests		
Offense	Adult	Juvenile
Bad Checks	0	0
Curfew/Vagrancy	0	0
Disorderly Conduct	0	0
DUI	12	0
Drunkenness	0	0
Family-Non Violent	0	0
Liquor Law Violations	4	0
Peeping Tom	0	0
Runaway	0	0
Trespass	0	0
All Other Offenses	1	0
Total Group B	17	0

	Offenses		Arrests	
TIBRS Group A Offenses	Reported	Cleared	Adult	Juvenile
Crimes Against Persons				
Murder	0	0	0	0
Negligent Manslaughter	0	0	0	0
Kidnapping/Abduction	0	0	0	0
Forcible Rape	0	0	0	0
Forcible Sodomy	0	0	0	0
Sexual Assault W/Object	0	0	0	0
Forcible Fondling	0	0	0	0
Incest	0	0	0	0
Statutory Rape	0	0	0	0
Aggravated Assault	0	0	0	0
Simple Assault	3	1	1	0
Intimidation	1	0	0	0
Stalking	0	0	0	0
Crimes Against Property				
Arson	0	0	0	0
Bribery		0	0	0
Burglary	10	0	0	0
Counterfeiting/Forgery	0	0	0	0
Destruction/Damage/Vandalism	3	1	0	0
Embezzlement		0	0	0
Extortion/Blackmail		0	0	0
Fraud - False Pretenses	1	0	0	0
Fraud - Credit Card/ATM	0	0	0	0
	1	0		
Fraud - Impersonation	1	_	0	0
Fraud - Welfare	0	0	0	0
Fraud - Wire	0	0	0	0
Motor Vehicle Theft	0	0	0	0
Robbery	0	0	0	0
Stolen Property Offenses	0	0	0	0
Theft - Pocket-picking	0	0	0	0
Theft - Purse Snatching	0	0	0	0
Theft - Shoplifting	0	0	0	0
Theft From Building	11	0	0	0
Theft From Coin Machine	0	0	0	0
Theft From Motor Vehicle	13	2	2	0
Theft of Motor Vehicle Parts	1	0	0	0
Theft - All Other Larceny	9	0	0	0
Crimes Against Society	0	0	0	0
Drug/Narcotic Violations	2	2	2	0
Drug/Narcotic Equipment Violations	1	1	0	0
Gambling - Betting/Wagering	0	0	0	0
Gambling - Operating/Promoting	0	0	0	0
Gambling - Equipment Violations	0	0	0	0
Gambling - Sports Tampering	0	0	0	0
Pornography/Obscene Material	0	0	0	0
Prostitution	0	0	0	0
Prostitution Assisting/Promoting	0	0	0	0
Weapon Law Violations	0	0	0	0
Total Group A Offenses	56	7	5	0



Bells Police Department - 2012

2011 Population Estimate	2,432
Offense Overview	
Offense Total	204
Number Cleared	132
Percent Cleared	64.71 %
Group A Crimes per 100,000 population	8,388.2
Arrest Overview	
Total Arrests	143
Adult Arrests	121
Juvenile Arrests	22
Unknown Age	0
Arrests per 100,000 population	5,879.9
Average number offenses/incident	1.28

Domestic Violence Victims		
Offense	Reported	Cleared
Murder	0	0
Aggravated Assault	13	12
Simple Assault	16	15
Intimidation	3	3
Stalking	4	3
Forcible Rape	1	1
Forcible Sodomy	0	0
Sexual Assault W/Object	0	0
Forcible Fondling	1	1
Incest	0	0
Statutory Rape	0	0
Kidnapping/Abduction	0	0
Total	38	35

TIBRS Group B Arrests		
Offense	Adult	Juvenile
Bad Checks	0	0
Curfew/Vagrancy	0	0
Disorderly Conduct	4	2
DUI	13	0
Drunkenness	5	1
Family-Non Violent	0	0
Liquor Law Violations	5	0
Peeping Tom	0	0
Runaway	0	0
Trespass	0	0
All Other Offenses	5	1
Total Group B	32	4

	Offenses		Arrests	
TIBRS Group A Offenses	Reported	Cleared	Adult	Juvenile
Crimes Against Persons				
Murder	0	0	0	0
Negligent Manslaughter	0	0	0	0
Kidnapping/Abduction	0	0	0	0
Forcible Rape	1	1	1	0
Forcible Sodomy	0	0	0	0
Sexual Assault W/Object	0	0	0	0
Forcible Fondling	3	2	0	0
Incest	0	0	0	0
Statutory Rape	1	1	1	0
Aggravated Assault	28	26	13	1
Simple Assault	28	22	13	2
Intimidation	13	10	3	0
Stalking	4	3	2	0
Crimes Against Property	·	G	_	
Arson	0	0	0	0
Bribery	0	0	0	0
Burglary	11	1	2	0
Counterfeiting/Forgery	13	9	8	0
Destruction/Damage/Vandalism	22	5	2	2
Embezzlement	5	5	5	0
Extortion/Blackmail	3	0	0	0
Fraud - False Pretenses	8		_	
Fraud - Credit Card/ATM	4	6	0	0
	4	0	0 2	0
Fraud - Impersonation		3		0
Fraud - Welfare	0	0	0	0
Fraud - Wire	0	0	0	0
Motor Vehicle Theft	1	0	0	0
Robbery	1	1	1	0
Stolen Property Offenses	1	1	1	0
Theft - Pocket-picking	1	1	1	0
Theft - Purse Snatching	0	0	0	0
Theft - Shoplifting	2	1	0	0
Theft From Building	2	1	0	0
Theft From Coin Machine	0	0	0	0
Theft From Motor Vehicle	5	1	1	0
Theft of Motor Vehicle Parts	0	0	0 5	0
Theft - All Other Larceny	17	6	Э	12
Crimes Against Society	4.0	40	07	1
Drug/Narcotic Violations	18	18	27	·
Drug/Narcotic Equipment Violations	7	7	1	0
Gambling - Betting/Wagering	0	0	0	0
Gambling - Operating/Promoting	0	0	0	0
Gambling - Equipment Violations	0	0	0	0
Gambling - Sports Tampering	0	0	0	0
Pornography/Obscene Material	0	0	0	0
Prostitution	0	0	0	0
Prostitution Assisting/Promoting	0	0	0	0
Weapon Law Violations	1	1	0	0
Total Group A Offenses	204	132	89	18



Benton Police Department - 2012

2011 Population Estimate	1,382
Offense Overview	
Offense Total	147
Number Cleared	106
Percent Cleared	72.11 %
Group A Crimes per 100,000 population	10,636.8
Arrest Overview	
Total Arrests	168
Adult Arrests	138
Juvenile Arrests	30
Unknown Age	0
Arrests per 100,000 population	12,156.3
Average number offenses/incident	1.39

Domestic Violence Victims		
Offense	Reported	Cleared
Murder	0	0
Aggravated Assault	4	4
Simple Assault	9	7
Intimidation	1	0
Stalking	0	0
Forcible Rape	0	0
Forcible Sodomy	0	0
Sexual Assault W/Object	0	0
Forcible Fondling	0	0
Incest	1	1
Statutory Rape	1	1
Kidnapping/Abduction	0	0
Total	16	13

TIBRS Group B Arrests		
Offense	Adult	Juvenile
Bad Checks	0	0
Curfew/Vagrancy	0	0
Disorderly Conduct	2	0
DUI	20	0
Drunkenness	7	0
Family-Non Violent	0	0
Liquor Law Violations	35	0
Peeping Tom	0	0
Runaway	0	2
Trespass	0	0
All Other Offenses	6	12
Total Group B	70	14

Crime in Tennessee 2012

	Offenses Arrests			Offenses Arrests	
TIBRS Group A Offenses	Reported	Cleared	Adult	Juvenile	
Crimes Against Persons					
Murder	0	0	0	0	
Negligent Manslaughter	0	0	0	0	
Kidnapping/Abduction	0	0	0	0	
Forcible Rape	0	0	0	0	
Forcible Sodomy	0	0	0	0	
Sexual Assault W/Object	0	0	0	0	
Forcible Fondling	0	0	0	0	
Incest	1	1	1	0	
Statutory Rape	1	1	0	0	
Aggravated Assault	6	6	5	0	
Simple Assault	22	16	8	8	
Intimidation	3	1	1	0	
Stalking	0	0	0	0	
Crimes Against Property	o o	Ü	Ü		
Arson	0	0	0	0	
Bribery	0	0	0	0	
Burglary	4	1	1	0	
Counterfeiting/Forgery		2			
	4	2	0		
Destruction/Damage/Vandalism				0	
Embezzlement	0	0	0	0	
Extortion/Blackmail	0	0	0	0	
Fraud - False Pretenses	2	0	0	0	
Fraud - Credit Card/ATM	1	0	0	0	
Fraud - Impersonation	0	0	0	0	
Fraud - Welfare	0	0	0	0	
Fraud - Wire	0	0	0	0	
Motor Vehicle Theft	0	0	0	0	
Robbery	0	0	0	0	
Stolen Property Offenses	0	0	0	0	
Theft - Pocket-picking	0	0	0	0	
Theft - Purse Snatching	0	0	0	0	
Theft - Shoplifting	9	8	7	2	
Theft From Building	5	0	0	0	
Theft From Coin Machine	0	0	0	0	
Theft From Motor Vehicle	2	0	0	0	
Theft of Motor Vehicle Parts	2	0	0	0	
Theft - All Other Larceny	6	0	0	0	
Crimes Against Society					
Drug/Narcotic Violations	38	38	38	6	
Drug/Narcotic Equipment Violations	25	25	3	0	
Gambling - Betting/Wagering	0	0	0	0	
Gambling - Operating/Promoting	0	0	0	0	
Gambling - Equipment Violations	0	0	0	0	
Gambling - Sports Tampering	0	0	0	0	
Pornography/Obscene Material	0	0	0	0	
Prostitution	0	0	0	0	
Prostitution Assisting/Promoting	0	0	0	0	
Weapon Law Violations	5	5	3	0	
Total Group A Offenses	147	106	68	16	



Berry Hill Police Department - 2012

2011 Population Estimate	545
Offense Overview	
Offense Total	103
Number Cleared	19
Percent Cleared	18.45 %
Group A Crimes per 100,000 population	18,899.1
Arrest Overview	
Total Arrests	137
Adult Arrests	132
Juvenile Arrests	5
Unknown Age	0
Arrests per 100,000 population	25,137.6
Average number offenses/incident	1.06

Domestic Violence Victims		
Offense	Reported	Cleared
Murder	0	0
Aggravated Assault	2	2
Simple Assault	4	4
Intimidation	2	1
Stalking	0	0
Forcible Rape	0	0
Forcible Sodomy	0	0
Sexual Assault W/Object	0	0
Forcible Fondling	1	0
Incest	0	0
Statutory Rape	0	0
Kidnapping/Abduction	0	0
Total	9	7

TIBRS Group B Arrests		
Offense	Adult	Juvenile
Bad Checks	0	0
Curfew/Vagrancy	0	0
Disorderly Conduct	2	2
DUI	11	0
Drunkenness	23	0
Family-Non Violent	0	0
Liquor Law Violations	6	0
Peeping Tom	0	0
Runaway	0	0
Trespass	6	0
All Other Offenses	70	3
Total Group B	118	5

	Offenses		Arrests	
TIBRS Group A Offenses	Reported	Cleared	Adult	Juvenile
Crimes Against Persons				
Murder	0	0	0	0
Negligent Manslaughter	0	0	0	0
Kidnapping/Abduction	0	0	0	0
Forcible Rape	0	0	0	0
Forcible Sodomy	0	0	0	0
Sexual Assault W/Object	1	0	0	0
Forcible Fondling	1	0	0	0
Incest	0	0	0	0
Statutory Rape	0	0	0	0
Aggravated Assault	3	2	4	0
Simple Assault	5	5	0	0
Intimidation	4	2	1	0
Stalking	0	0	0	0
Crimes Against Property				
Arson	0	0	0	0
Bribery	0	0	0	0
Burglary	6	0	0	0
Counterfeiting/Forgery	2	1	1	0
Destruction/Damage/Vandalism	7	0	0	0
Embezzlement	4	0	0	0
Extortion/Blackmail	0	0	0	0
Fraud - False Pretenses	7	0	0	0
Fraud - Credit Card/ATM	'1	0	0	0
Fraud - Impersonation	2	0	0	0
Fraud - Welfare	0	0	0	0
Fraud - Wire		0	0	0
Motor Vehicle Theft		0	0	0
Robbery	4	0	0	0
Stolen Property Offenses	0	0	0	0
Theft - Pocket-picking		0	0	
Theft - Purse Snatching		0	0	
Theft - Shoplifting	14	1	1	0
Theft From Building	5	0	0	0
Theft From Coin Machine		0	0	
Theft From Motor Vehicle	10	0	0	0
Theft of Motor Vehicle Parts		0		
Theft - All Other Larceny	20	2	0	0
Crimes Against Society	20	2	2	0
Drug/Narcotic Violations	3	3	3	0
	1	1		
Drug/Narcotic Equipment Violations Gambling - Betting/Wagering		0	1 0	0
		_		
Gambling - Operating/Promoting	0	0	0	0
Gambling - Equipment Violations	0	0	0	0
Gambling - Sports Tampering	0	0	0	0
Pornography/Obscene Material	0	0	0	0
Prostitution	0	0	0	0
Prostitution Assisting/Promoting	0	0	0	0
Weapon Law Violations	2	2	1	0
Total Group A Offenses	103	19	14	0



Bethel Springs Police Department - 2012

2011 Population Estimate	719
Offense Overview	
Offense Total	2
Number Cleared	0
Percent Cleared	0.00 %
Group A Crimes per 100,000 population	278.2
Arrest Overview	
Total Arrests	0
Adult Arrests	0
Juvenile Arrests	0
Unknown Age	0
Arrests per 100,000 population	0.0
Average number offenses/incident	1.00

Domestic Violence Victims		
Offense	Reported	Cleared
Murder	0	0
Aggravated Assault	0	0
Simple Assault	0	0
Intimidation	0	0
Stalking	0	0
Forcible Rape	0	0
Forcible Sodomy	0	0
Sexual Assault W/Object	0	0
Forcible Fondling	0	0
Incest	0	0
Statutory Rape	0	0
Kidnapping/Abduction	0	0
Total	0	0

TIBRS Group B Arrests		
Offense	Adult	Juvenile
Bad Checks	0	0
Curfew/Vagrancy	0	0
Disorderly Conduct	0	0
DUI	0	0
Drunkenness	0	0
Family-Non Violent	0	0
Liquor Law Violations	0	0
Peeping Tom	0	0
Runaway	0	0
Trespass	0	0
All Other Offenses	0	0
Total Group B	0	0

	Offenses		Arrests	
TIBRS Group A Offenses	Reported	Cleared	Adult	Juvenile
Crimes Against Persons				
Murder	0	0	0	0
Negligent Manslaughter	0	0	0	0
Kidnapping/Abduction	0	0	0	0
Forcible Rape	0	0	0	0
Forcible Sodomy	0	0	0	0
Sexual Assault W/Object	0	0	0	0
Forcible Fondling	0	0	0	0
Incest	0	0	0	0
Statutory Rape	0	0	0	0
Aggravated Assault	1	0	0	0
Simple Assault	0	0	0	0
Intimidation	1	0	0	0
Stalking	0	0	0	0
Crimes Against Property				
Arson	0	0	0	0
Bribery	0	0	0	0
Burglary	0	0	0	0
Counterfeiting/Forgery	0	0	0	0
Destruction/Damage/Vandalism	0	0	0	0
Embezzlement	0	0	0	0
Extortion/Blackmail	0	0	0	0
Fraud - False Pretenses	0	0	0	0
Fraud - Credit Card/ATM	0	0	0	0
Fraud - Impersonation	0	0	0	0
Fraud - Welfare	0	0	0	0
Fraud - Wire	0	0	0	0
Motor Vehicle Theft	0	0	0	0
Robbery	0	0	0	0
Stolen Property Offenses	0	0	0	0
Theft - Pocket-picking	0	0	0	0
Theft - Purse Snatching	0	0	0	0
Theft - Shoplifting	0	0	0	0
Theft From Building	0	0	0	0
Theft From Coin Machine	0	0	0	0
Theft From Motor Vehicle	0	0	0	0
Theft of Motor Vehicle Parts	0	0	0	0
Theft - All Other Larceny	0	0	0	0
Crimes Against Society				
Drug/Narcotic Violations	0	0	0	0
Drug/Narcotic Equipment Violations	0	0	0	0
Gambling - Betting/Wagering	0	0	0	0
Gambling - Operating/Promoting	0	0	0	0
Gambling - Equipment Violations	0	0	0	0
Gambling - Sports Tampering	0	0	0	0
Pornography/Obscene Material	0	0	0	0
Prostitution	0	0	0	0
Prostitution Assisting/Promoting	0	0	0	0
Weapon Law Violations	0	0	0	0
Total Group A Offenses	2	0	0	0



Big Sandy Police Department - 2012

2011 Population Estimate	556
Offense Overview	
Offense Total	8
Number Cleared	5
Percent Cleared	62.50 %
Group A Crimes per 100,000 population	1,438.8
Arrest Overview	
Total Arrests	6
Adult Arrests	6
Juvenile Arrests	0
Unknown Age	0
Arrests per 100,000 population	1,079.1
Average number offenses/incident	1.14

Domestic Violence Victims		
Offense	Reported	Cleared
Murder	0	0
Aggravated Assault	1	1
Simple Assault	0	0
Intimidation	0	0
Stalking	0	0
Forcible Rape	0	0
Forcible Sodomy	0	0
Sexual Assault W/Object	0	0
Forcible Fondling	0	0
Incest	0	0
Statutory Rape	0	0
Kidnapping/Abduction	0	0
Total	1	1

TIBRS Group B Arrests		
Offense	Adult	Juvenile
Bad Checks	0	0
Curfew/Vagrancy	0	0
Disorderly Conduct	0	0
DUI	1	0
Drunkenness	1	0
Family-Non Violent	0	0
Liquor Law Violations	0	0
Peeping Tom	0	0
Runaway	0	0
Trespass	0	0
All Other Offenses	0	0
Total Group B	2	0

	Offenses		Arrests	
TIBRS Group A Offenses	Reported	Cleared	Adult	Juvenile
Crimes Against Persons				
Murder	0	0	0	0
Negligent Manslaughter	0	0	0	0
Kidnapping/Abduction	0	0	0	0
Forcible Rape	0	0	0	0
Forcible Sodomy	0	0	0	0
Sexual Assault W/Object	0	0	0	0
Forcible Fondling	1	1	1	0
Incest	0	0	0	0
Statutory Rape	0	0	0	0
Aggravated Assault	1	1	1	0
Simple Assault	0	0	0	0
Intimidation	0	0	0	0
Stalking	0	0	0	0
Crimes Against Property				
Arson	0	0	0	0
Bribery	0	0	0	0
Burglary	2	0	0	0
Counterfeiting/Forgery	1	1	1	0
Destruction/Damage/Vandalism	0	0	0	0
Embezzlement	0	0	0	0
Extortion/Blackmail	0	0	0	0
Fraud - False Pretenses	1	1	0	0
Fraud - Credit Card/ATM	0	0	0	0
Fraud - Impersonation	0	0	0	0
Fraud - Welfare	0	0	0	0
Fraud - Wire	0	0	0	0
Motor Vehicle Theft	1	1	1	0
Robbery	0	0	0	0
Stolen Property Offenses	0	0	0	0
Theft - Pocket-picking	0	0	0	0
Theft - Purse Snatching	0	0	0	0
Theft - Shoplifting	0	0	0	0
Theft From Building	0	0	0	0
Theft From Coin Machine	0	0	0	0
Theft From Motor Vehicle	1	0	0	0
Theft of Motor Vehicle Parts	0	0	0	0
Theft - All Other Larceny	0	0	0	0
Crimes Against Society				
Drug/Narcotic Violations	0	0	0	0
Drug/Narcotic Equipment Violations	0	0	0	0
Gambling - Betting/Wagering	0	0	0	0
Gambling - Operating/Promoting	0	0	0	0
Gambling - Equipment Violations	0	0	0	0
Gambling - Sports Tampering	0	0	0	0
Pornography/Obscene Material	0	0	0	0
Prostitution	0	0	0	0
Prostitution Assisting/Promoting	0	0	0	0
Weapon Law Violations	0	0	0	0
Total Group A Offenses	8	5	4	0



Blaine Police Department - 2012

2011 Population Estimate	1,866
Offense Overview	
Offense Total	48
Number Cleared	7
Percent Cleared	14.58 %
Group A Crimes per 100,000 population	2,572.3
Arrest Overview	
Total Arrests	7
Adult Arrests	6
Juvenile Arrests	1
Unknown Age	0
Arrests per 100,000 population	375.1
Average number offenses/incident	1.14

Domestic Violence Victims		
Offense	Reported	Cleared
Murder	0	0
Aggravated Assault	0	0
Simple Assault	3	3
Intimidation	0	0
Stalking	0	0
Forcible Rape	0	0
Forcible Sodomy	0	0
Sexual Assault W/Object	0	0
Forcible Fondling	0	0
Incest	0	0
Statutory Rape	0	0
Kidnapping/Abduction	0	0
Total	3	3

TIBRS Group B Arrests		
Offense	Adult	Juvenile
Bad Checks	0	0
Curfew/Vagrancy	0	0
Disorderly Conduct	0	0
DUI	0	0
Drunkenness	0	0
Family-Non Violent	0	0
Liquor Law Violations	0	0
Peeping Tom	0	0
Runaway	0	0
Trespass	0	0
All Other Offenses	0	0
Total Group B	0	0

	Offer	nses	Arre	ests
TIBRS Group A Offenses	Reported	Cleared	Adult	Juvenile
Crimes Against Persons				
Murder	0	0	0	0
Negligent Manslaughter	0	0	0	0
Kidnapping/Abduction	1	1	1	0
Forcible Rape	1	0	0	0
Forcible Sodomy	0	0	0	0
Sexual Assault W/Object	0	0	0	0
Forcible Fondling	0	0	0	0
Incest	0	0	0	0
Statutory Rape	0	0	0	0
Aggravated Assault	1	0	0	0
Simple Assault	5	3	2	1
Intimidation	0	0	0	0
Stalking	0	0	0	0
Crimes Against Property				
Arson	1	0	0	0
Bribery	0	0	0	0
Burglary	9	0	0	0
Counterfeiting/Forgery	1	1	1	0
Destruction/Damage/Vandalism	11	0	0	0
Embezzlement	0	0	0	0
Extortion/Blackmail	0	0	0	0
Fraud - False Pretenses	2	0	0	0
Fraud - Credit Card/ATM	_ 1	0	0	0
Fraud - Impersonation	0	0	0	0
Fraud - Welfare		0	0	0
Fraud - Wire		0	0	0
Motor Vehicle Theft		1	1	0
Robbery	0	0	0	0
Stolen Property Offenses	0	0	0	0
Theft - Pocket-picking		0	0	0
Theft - Purse Snatching		0	0	0
Theft - Shoplifting		0	0	0
Theft From Building	4	0	0	0
Theft From Coin Machine	0	0	0	0
Theft From Motor Vehicle		0	0	0
Theft of Motor Vehicle Parts		0	0	0
Theft - All Other Larceny	9	1	1	0
Crimes Against Society				
Drug/Narcotic Violations	0	0	0	0
Drug/Narcotic Equipment Violations		0	0	0
Gambling - Betting/Wagering		0	0	0
Gambling - Operating/Promoting		0	0	0
Gambling - Equipment Violations		0	0	0
Gambling - Sports Tampering		0	0	0
Pornography/Obscene Material		0	0	0
Prostitution		0	0	0
Prostitution Assisting/Promoting		0	0	0
Weapon Law Violations		0	0	0
Total Group A Offenses	48	7	6	1
Total Group A Officiacs	70	'	•	'



Bluff City Police Department - 2012

2011 Population Estimate	1,739
Offense Overview	
Offense Total	146
Number Cleared	48
Percent Cleared	32.88 %
Group A Crimes per 100,000 population	8,395.6
Arrest Overview	
Total Arrests	92
Adult Arrests	86
Juvenile Arrests	6
Unknown Age	0
Arrests per 100,000 population	5,290.4
Average number offenses/incident	1.16

Domestic Violence Victims		
Offense	Reported	Cleared
Murder	0	0
Aggravated Assault	3	3
Simple Assault	22	9
Intimidation	3	0
Stalking	0	0
Forcible Rape	0	0
Forcible Sodomy	0	0
Sexual Assault W/Object	0	0
Forcible Fondling	0	0
Incest	0	0
Statutory Rape	0	0
Kidnapping/Abduction	1	1
Total	29	13

TIBRS Group B Arrests		
Offense	Adult	Juvenile
Bad Checks	2	0
Curfew/Vagrancy	0	0
Disorderly Conduct	1	o
DUI	29	1
Drunkenness	2	o
Family-Non Violent	0	0
Liquor Law Violations	3	1
Peeping Tom	0	0
Runaway	0	0
Trespass	2	0
All Other Offenses	11	0
Total Group B	50	2

	Offenses		Arrests	
TIBRS Group A Offenses	Reported	Cleared	Adult	Juvenile
Crimes Against Persons				
Murder	0	0	0	0
Negligent Manslaughter	0	0	0	0
Kidnapping/Abduction	2	1	1	0
Forcible Rape	0	0	0	0
Forcible Sodomy	0	0	0	0
Sexual Assault W/Object	0	0	0	0
Forcible Fondling	0	0	0	0
Incest	0	0	0	0
Statutory Rape	0	0	0	0
Aggravated Assault	6	6	5	1
Simple Assault	31	9	6	1
Intimidation	9	0	0	0
Stalking	0	0	0	0
Crimes Against Property				
Arson	0	0	0	0
Bribery	0	0	0	0
Burglary	8	0	0	0
Counterfeiting/Forgery	4	0	0	0
Destruction/Damage/Vandalism	13	0	0	0
Embezzlement	3	0	0	0
Extortion/Blackmail		0	0	0
Fraud - False Pretenses	4	0	0	0
Fraud - Credit Card/ATM	0	0	0	0
Fraud - Impersonation		0	0	0
Fraud - Welfare		0	0	0
Fraud - Wire		0	0	0
Motor Vehicle Theft		0	0	0
Robbery		0	0	0
Stolen Property Offenses		0	0	0
Theft - Pocket-picking		0	0	0
Theft - Purse Snatching		0	0	0
Theft - Shoplifting	4	2	1	0
Theft From Building	12	0	0	0
Theft From Coin Machine	0	0	0	0
Theft From Motor Vehicle	3	0	0	0
Theft of Motor Vehicle Parts		0	0	0
Theft - All Other Larceny	14	0	0	0
Crimes Against Society		Ü	Ü	
Drug/Narcotic Violations	13	13	11	1
Drug/Narcotic Equipment Violations	16	16	12	1
Gambling - Betting/Wagering	0	0	0	0
Gambling - Operating/Promoting		0	0	0
Gambling - Equipment Violations		0	0	0
Gambling - Sports Tampering		0	0	0
			0	0
Pornography/Obscene Material Prostitution		0	0	0
		_		
Prostitution Assisting/Promoting Weapon Law Violations	0	0	0	0
-	146	48	36	0 4
Total Group A Offenses	146	48	36	4



Bolivar Police Department - 2012

2011 Population Estimate	5,327
Offense Overview	
Offense Total	652
Number Cleared	344
Percent Cleared	52.76 %
Group A Crimes per 100,000 population	12,239.5
Arrest Overview	
Total Arrests	391
Adult Arrests	332
Juvenile Arrests	59
Unknown Age	0
Arrests per 100,000 population	7,340.0
Average number offenses/incident	1.15

Domestic Violence Victims		
Offense	Reported	Cleared
Murder	0	0
Aggravated Assault	10	10
Simple Assault	41	35
Intimidation	5	3
Stalking	0	0
Forcible Rape	0	0
Forcible Sodomy	0	0
Sexual Assault W/Object	0	0
Forcible Fondling	0	0
Incest	0	0
Statutory Rape	0	0
Kidnapping/Abduction	0	0
Total	56	48

TIBRS Group B Arrests		
Offense	Adult	Juvenile
Bad Checks	0	0
Curfew/Vagrancy	1	1
Disorderly Conduct	10	7
DUI	26	0
Drunkenness	7	0
Family-Non Violent	1	0
Liquor Law Violations	17	3
Peeping Tom	0	0
Runaway	0	0
Trespass	7	0
All Other Offenses	15	10
Total Group B	84	21

	Offenses		Arrests	
TIBRS Group A Offenses	Reported	Cleared	Adult	Juvenile
Crimes Against Persons				
Murder	1	1	1	0
Negligent Manslaughter	0	0	0	0
Kidnapping/Abduction	0	0	0	0
Forcible Rape	0	0	0	0
Forcible Sodomy	0	0	0	0
Sexual Assault W/Object	0	0	0	0
Forcible Fondling	2	1	1	0
Incest	0	0	0	0
Statutory Rape	1	1	1	0
Aggravated Assault	43	32	23	3
Simple Assault	118	103	62	20
Intimidation	49	17	10	1
Stalking	3	2	1	0
Crimes Against Property				
Arson	1	0	0	0
Bribery	0	0	0	0
Burglary	59	10	13	4
Counterfeiting/Forgery	21	10	11	0
Destruction/Damage/Vandalism	75	24	12	1
Embezzlement	2	1	1	0
Extortion/Blackmail	0	0	0	0
Fraud - False Pretenses	7	3	1	0
Fraud - Credit Card/ATM	6	4	2	0
Fraud - Impersonation	9	5	4	0
Fraud - Welfare	0	0	0	0
Fraud - Wire	3	0	0	0
Motor Vehicle Theft	8	5	3	1
Robbery	9	3	3	0
Stolen Property Offenses	4	2	0	1
Theft - Pocket-picking	0	0	0	0
Theft - Purse Snatching	0	0	0	0
Theft - Shoplifting	35	25	25	0
Theft From Building	29	6	4	3
Theft From Coin Machine	0	0	0	0
Theft From Motor Vehicle	15	2	1	0
Theft of Motor Vehicle Parts	25	1	1	0
Theft - All Other Larceny	53	14	8	1
Crimes Against Society				
Drug/Narcotic Violations	49	48	54	2
Drug/Narcotic Equipment Violations	18	17	4	0
Gambling - Betting/Wagering	0	0	0	0
Gambling - Operating/Promoting	0	0	0	0
Gambling - Equipment Violations	0	0	0	0
Gambling - Sports Tampering	0	0	0	0
Pornography/Obscene Material	0	0	0	0
Prostitution	1	1	1	0
Prostitution Assisting/Promoting	0	0	0	0
Weapon Law Violations	6	6	1	1
Total Group A Offenses	652	344	248	38



Bradford Police Department - 2012

2011 Population Estimate	1,053
Offense Overview	
Offense Total	35
Number Cleared	15
Percent Cleared	42.86 %
Group A Crimes per 100,000 population	3,323.8
Arrest Overview	
Total Arrests	43
Adult Arrests	38
Juvenile Arrests	5
Unknown Age	0
Arrests per 100,000 population	4,083.6
Average number offenses/incident	1.13

Domestic Violence Victims		
Offense	Reported	Cleared
Murder	0	0
Aggravated Assault	0	0
Simple Assault	6	4
Intimidation	0	0
Stalking	0	0
Forcible Rape	0	0
Forcible Sodomy	0	0
Sexual Assault W/Object	0	0
Forcible Fondling	0	0
Incest	0	0
Statutory Rape	0	0
Kidnapping/Abduction	1	0
Total	7	4

TIBRS Group B Arrests		
Offense	Adult	Juvenile
Bad Checks	1	0
Curfew/Vagrancy	0	0
Disorderly Conduct	1	o
DUI	5	o
Drunkenness	6	o
Family-Non Violent	1	0
Liquor Law Violations	0	o
Peeping Tom	0	0
Runaway	0	o
Trespass	0	4
All Other Offenses	6	1
Total Group B	20	5

	Offenses		Arrests	
TIBRS Group A Offenses	Reported	Cleared	Adult	Juvenile
Crimes Against Persons				
Murder	0	0	0	0
Negligent Manslaughter	0	0	0	0
Kidnapping/Abduction	1	0	0	0
Forcible Rape	0	0	0	0
Forcible Sodomy	0	0	0	0
Sexual Assault W/Object	0	0	0	0
Forcible Fondling	0	0	0	0
Incest	0	0	0	0
Statutory Rape	0	0	0	0
Aggravated Assault	0	0	0	0
Simple Assault	12	5	5	0
Intimidation	1	0	0	0
Stalking	0	0	0	0
Crimes Against Property				
Arson	0	0	0	0
Bribery	0	0	0	0
Burglary	2	0	0	0
Counterfeiting/Forgery		0	0	0
Destruction/Damage/Vandalism	4	1	1	0
Embezzlement	0	0	0	0
Extortion/Blackmail		0	0	0
Fraud - False Pretenses		0	0	0
Fraud - Credit Card/ATM		0	0	0
Fraud - Impersonation	2	1	1	0
Fraud - Welfare	0	0	0	0
Fraud - Wire		0	0	0
Motor Vehicle Theft		0	0	0
Robbery		0	0	0
Stolen Property Offenses		0	0	0
Theft - Pocket-picking		0	0	0
Theft - Purse Snatching		0	0	0
Theft - Shoplifting		1	1	0
Theft From Building	3	1	1	0
Theft From Coin Machine		0	0	0
Theft From Motor Vehicle		0	0	0
Theft of Motor Vehicle Parts		0	0	0
Theft - All Other Larceny	2	0	0	0
Crimes Against Society		O	U	O
Drug/Narcotic Violations	6	6	9	0
Drug/Narcotic Equipment Violations		0	0	0
Gambling - Betting/Wagering		0	0	
Gambling - Operating/Promoting		0	0	0
Gambling - Equipment Violations		0	0	0
Gambling - Sports Tampering		0	0	0
Pornography/Obscene Material		0	0	0
Prostitution		0	0	0
Prostitution Assisting/Promoting Weapon Law Violations	0 0	0	0	0
-	35	15	0 18	0
Total Group A Offenses	35	15	18	۱ ۰



Brentwood Police Department - 2012

2011 Population Estimate	38,144
Offense Overview	
Offense Total	796
Number Cleared	366
Percent Cleared	45.98 %
Group A Crimes per 100,000 population	2,086.8
Arrest Overview	
Total Arrests	460
Adult Arrests	394
Juvenile Arrests	66
Unknown Age	0
Arrests per 100,000 population	1,206.0
Average number offenses/incident	1.17

Domestic Violence Victims		
Offense	Reported	Cleared
Murder	0	0
Aggravated Assault	7	5
Simple Assault	41	33
Intimidation	4	4
Stalking	0	0
Forcible Rape	0	0
Forcible Sodomy	1	1
Sexual Assault W/Object	0	0
Forcible Fondling	4	0
Incest	0	0
Statutory Rape	0	0
Kidnapping/Abduction	1	0
Total	58	43

TIBRS Group B Arrests		
Offense	Adult	Juvenile
Bad Checks	1	0
Curfew/Vagrancy	0	6
Disorderly Conduct	3	0
DUI	86	5
Drunkenness	9	1
Family-Non Violent	0	0
Liquor Law Violations	23	15
Peeping Tom	0	0
Runaway	0	1
Trespass	1	0
All Other Offenses	26	10
Total Group B	149	38

	Offenses		Arrests	
TIBRS Group A Offenses	Reported	Cleared	Adult	Juvenile
Crimes Against Persons				
Murder	0	0	0	0
Negligent Manslaughter	0	0	0	0
Kidnapping/Abduction	1	0	0	0
Forcible Rape	1	1	0	0
Forcible Sodomy	2	1	1	0
Sexual Assault W/Object	1	0	0	0
Forcible Fondling	8	1	0	0
Incest	0	0	0	0
Statutory Rape	1	0	0	0
Aggravated Assault	13	9	6	0
Simple Assault	53	42	24	1
Intimidation	22	13	5	0
Stalking	0	0	0	0
Crimes Against Property				
Arson	1	0	0	0
Bribery	0	0	0	0
Burglary	50	7	4	2
Counterfeiting/Forgery	18	8	13	0
Destruction/Damage/Vandalism	73	9	1	3
Embezzlement	8	6	6	0
Extortion/Blackmail	0	0	0	0
Fraud - False Pretenses	42	6	2	0
Fraud - Credit Card/ATM	13	1	0	0
Fraud - Impersonation	7	4	3	0
Fraud - Welfare	0	0	0	0
Fraud - Wire	2	0	0	0
Motor Vehicle Theft	4	1	0	1
Robbery	3	1	0	0
Stolen Property Offenses	6	6	5	0
Theft - Pocket-picking	0	0	0	0
Theft - Purse Snatching	0	0	0	0
Theft - Shoplifting	47	31	26	10
Theft From Building	83	10	5	0
Theft From Coin Machine	1	0	0	0
Theft From Motor Vehicle	83	2	2	0
Theft of Motor Vehicle Parts	8	0	0	0
Theft - All Other Larceny	35	1	4	0
Crimes Against Society				
Drug/Narcotic Violations	113	110	92	7
Drug/Narcotic Equipment Violations	82	81	32	4
Gambling - Betting/Wagering	0	0	0	0
Gambling - Operating/Promoting	0	0	0	0
Gambling - Equipment Violations	0	0	0	0
Gambling - Sports Tampering	0	0	0	0
Pornography/Obscene Material	0	0	0	0
Prostitution	6	6	6	0
Prostitution Assisting/Promoting	0	0	0	0
Weapon Law Violations	9	9	8	0
Total Group A Offenses	796	366	245	28



Brighton Police Department - 2012

2011 Population Estimate	2,746
Offense Overview	
Offense Total	125
Number Cleared	42
Percent Cleared	33.60 %
Group A Crimes per 100,000 population	4,552.1
Arrest Overview	
Total Arrests	99
Adult Arrests	56
Juvenile Arrests	43
Unknown Age	0
Arrests per 100,000 population	3,605.2
Average number offenses/incident	1.05

Domestic Violence Victims		
Offense	Reported	Cleared
Murder	0	0
Aggravated Assault	0	0
Simple Assault	8	5
Intimidation	0	0
Stalking	2	0
Forcible Rape	0	0
Forcible Sodomy	0	0
Sexual Assault W/Object	0	0
Forcible Fondling	0	0
Incest	0	0
Statutory Rape	0	0
Kidnapping/Abduction	0	0
Total	10	5

TIBRS Group B Arrests		
Offense	Adult	Juvenile
Bad Checks	0	0
Curfew/Vagrancy	0	2
Disorderly Conduct	2	6
DUI	4	1
Drunkenness	1	1
Family-Non Violent	0	0
Liquor Law Violations	7	0
Peeping Tom	0	0
Runaway	0	0
Trespass	1	1
All Other Offenses	25	2
Total Group B	40	13

	Offenses		Arrests	
TIBRS Group A Offenses	Reported	Cleared	Adult	Juvenile
Crimes Against Persons				
Murder	0	0	0	0
Negligent Manslaughter	0	0	0	0
Kidnapping/Abduction	0	0	0	0
Forcible Rape	0	0	0	0
Forcible Sodomy	0	0	0	0
Sexual Assault W/Object	0	0	0	0
Forcible Fondling	0	0	0	0
Incest	0	0	0	0
Statutory Rape	0	0	0	0
Aggravated Assault	1	1	1	0
Simple Assault	14	9	6	3
Intimidation	3	0	0	0
Stalking	2	0	0	0
Crimes Against Property				
Arson	0	0	0	0
Bribery	o	0	0	0
Burglary	11	0	0	0
Counterfeiting/Forgery	2	1	0	2
Destruction/Damage/Vandalism	20	0	0	0
Embezzlement	0	0	0	0
Extortion/Blackmail	0	0	0	0
Fraud - False Pretenses	0	0	0	0
Fraud - Credit Card/ATM	1	0	0	0
Fraud - Impersonation	2	0	0	0
Fraud - Welfare	0	0	0	0
Fraud - Wire	0	0	0	0
Motor Vehicle Theft	1	0	0	0
Robbery	1	0	0	0
Stolen Property Offenses	1	1	0	0
Theft - Pocket-picking	0	0	0	0
Theft - Purse Snatching	0	0	0	0
Theft - Shoplifting	0	0	0	0
Theft From Building	13	5	1	3
Theft From Coin Machine	0	0	0	0
Theft From Motor Vehicle	11	0	0	0
Theft of Motor Vehicle Parts	3	0	0	0
Theft - All Other Larceny	13	2	3	0
Crimes Against Society	.0	_		
Drug/Narcotic Violations	19	16	4	13
Drug/Narcotic Equipment Violations	3	3	0	1
Gambling - Betting/Wagering	0	0	0	0
Gambling - Operating/Promoting	0	0	0	0
Gambling - Equipment Violations		0	0	0
Gambling - Sports Tampering		0	0	0
Pornography/Obscene Material	3	3	1	7
Prostitution	0	0	0	0
Prostitution Assisting/Promoting	0	0	0	0
Weapon Law Violations	1	1	0	1
Total Group A Offenses	125	42	16	30
Total Group A Offenses	125	42	16	30



Bristol Police Department - 2012

2011 Population Estimate	26,803
Offense Overview	
Offense Total	3,228
Number Cleared	1,638
Percent Cleared	50.74 %
Group A Crimes per 100,000 population	12,043.4
Arrest Overview	
Total Arrests	1,407
Adult Arrests	1,207
Juvenile Arrests	200
Unknown Age	0
Arrests per 100,000 population	5,249.4
Average number offenses/incident	1.27

Domestic Violence Victims		
Offense	Reported	Cleared
Murder	0	0
Aggravated Assault	54	44
Simple Assault	308	201
Intimidation	1	1
Stalking	2	2
Forcible Rape	2	2
Forcible Sodomy	2	1
Sexual Assault W/Object	3	2
Forcible Fondling	5	1
Incest	0	0
Statutory Rape	1	1
Kidnapping/Abduction	10	10
Total	388	265

TIBRS Group B Arrests		
Offense	Adult	Juvenile
Bad Checks	1	0
Curfew/Vagrancy	0	17
Disorderly Conduct	26	19
DUI	114	0
Drunkenness	171	o
Family-Non Violent	2	0
Liquor Law Violations	22	2
Peeping Tom	0	0
Runaway	0	15
Trespass	16	0
All Other Offenses	109	12
Total Group B	461	65

Crimes Against Persons		Offer	ises	Arre	ests
Murder 0 0 0 Negligent Manslaughter 0 0 0 Kidnapping/Abduction 111 11 9 Forcible Rape 111 6 1 Forcible Rape 11 6 1 Forcible Sodomy 2 1 0 Sexual Assault W/Object 3 2 0 Forcible Fondling 38 11 0 Incest 0 0 0 Statutory Rape 2 1 1 Aggravated Assault 119 96 42 1 Aggravated Assault 119 96 42 1 Simple Assault 605 454 152 4 Simple Assault 605 454 152 4 Intimidation 7 7 5 5 1 0 0 Stalking 3 3 2 2 1 1 1 1 1 1	TIBRS Group A Offenses	Reported	Cleared	Adult	Juvenile
Negligent Manslaughter	Crimes Against Persons				
Kidnapping/Abduction 11 11 9 Forcible Rape 11 6 1 Forcible Sodomy 2 1 0 Sexual Assault W/Object 3 2 0 Forcible Fondling 38 11 0 Incest 0 0 0 Statutory Rape 2 1 1 Aggravated Assault 119 96 42 1 Simple Assault 605 454 152 4 Intimidation 7 7 5 5 11 0 Intimidation 7 7 5 5 11 0 0 0 Stalking 3 3 2 2 1 4 4 1 1 4 4 1 1 0 0 0 0 0 0 0 0 0 0 0 0 0 0 0 0 0 0 0 </td <td>Murder</td> <td>0</td> <td>0</td> <td>0</td> <td>0</td>	Murder	0	0	0	0
Forcible Rape	Negligent Manslaughter	0	0	0	0
Forcible Sodomy	Kidnapping/Abduction	11	11	9	0
Sexual Assault W/Object 3	Forcible Rape	11	6	1	0
Forcible Fondling	Forcible Sodomy	2	1	0	0
Incest	Sexual Assault W/Object	3	2	0	0
Statutory Rape	Forcible Fondling	38	11	0	2
Aggravated Assault 119 96 42 1 Simple Assault 605 454 152 4 Intimidation 7 7 5 Stalking 3 3 2 Crimes Against Property Arson 5 1 0 Bribery 0 0 0 Burglary 184 29 14 Counterfeiting/Forgery 165 65 54 Destruction/Damage/Vandalism 395 105 29 Embezzlement 31 17 3 Extortion/Blackmail 0 0 0 0 Fraud - False Pretenses 156 61 10 10 Fraud - Sepertenses 156 61 10 10 10 Fraud - Welfare 1 0 0 0 0 0 0 0 0 0 0 0 0 0 0 0 0 0 0	Incest	0	0	0	0
Simple Assault	Statutory Rape	2	1	1	0
Intimidation	Aggravated Assault	119	96	42	10
Stalking 3 3 2	Simple Assault	605	454	152	43
Crimes Against Property Arson 5 1 0 Bribery 0 0 0 Burglary 184 29 14 Counterfeiting/Forgery 165 65 54 Destruction/Damage/Vandalism 395 105 29 Embezzlement 31 17 3 Extortion/Blackmail 0 0 0 Fraud - False Pretenses 156 61 10 Fraud - False Pretenses 156 61 10 Fraud - Credit Card/ATM 84 38 8 Fraud - Impersonation 191 101 19 Fraud - Welfare 1 0 0 Fraud - Wire 0 0 0 Motor Vehicle Theft 70 28 7 Robbery 9 7 6 Stolen Property Offenses 8 8 6 Theft - Porket-picking 0 0 0 Theft - Porket-picking 1 </td <td>Intimidation</td> <td>7</td> <td>7</td> <td>5</td> <td>0</td>	Intimidation	7	7	5	0
Arson 5 1 0 Bribery 0 0 0 Burglary 184 29 14 Counterfeiting/Forgery 165 65 54 Destruction/Damage/Vandalism 395 105 29 Embezzlement 31 17 3 Extortion/Blackmail 0 0 0 Fraud - False Pretenses 156 61 10 Fraud - False Pretenses 156 61 10 Fraud - Credit Card/ATM 84 38 8 Fraud - Impersonation 191 101 19 Fraud - Welfare 1 0 0 Fraud - Welfare 1 0 0 Fraud - Wire 0 0 0 Motor Velicle Theft 70 28 7 Robbery 9 7 6 Stolen Property Offenses 8 8 6 Theft - Pocket-picking 0 0 0	Stalking	3	3	2	0
Bribery 0 0 0 Burglary 184 29 14 Counterfeiting/Forgery 165 65 54 Destruction/Damage/Vandalism 395 105 29 Embezzlement 31 17 3 Extortion/Blackmail 0 0 0 Fraud - False Pretenses 156 61 10 Fraud - Gredit Card/ATM 84 38 8 Fraud - Impersonation 191 101 19 Fraud - Welfare 1 0 0 Fraud - Wire 0 0 0 Motor Vehicle Theft 70 28 7 Robbery 9 7 6 Stolen Property Offenses 8 8 6 Theft - Pocket-picking 0 0 0 Theft - Purse Snatching 1 1 0 Theft - Purse Snatching 1 1 0 Theft From Building 155 65 20	Crimes Against Property				
Burglary	Arson	5	1	0	0
Counterfeiting/Forgery 165 65 54 Destruction/Damage/Vandalism 395 105 29 Embezzlement 31 17 3 Extortion/Blackmail 0 0 0 Fraud - False Pretenses 156 61 10 Fraud - Gredit Card/ATM 84 38 8 Fraud - Impersonation 191 101 19 Fraud - Welfare 1 0 0 Fraud - Wire 0 0 0 Motor Vehicle 1 0 0 Fraud - Wire 0 0 0 Motor Vehicle Theft 70 28 7 Robbery 9 7 6 Stolen Property Offenses 8 8 6 Theft - Pocket-picking 0 0 0 Theft - Poscket-picking 1 1 0 0 Theft - Porse Snatching 1 1 0 0 Theft - Porse Building 155 </td <td>Bribery</td> <td>0</td> <td>0</td> <td>0</td> <td>0</td>	Bribery	0	0	0	0
Destruction//Damage/Vandalism 395 105 29	Burglary	184	29	14	2
Embezzlement 31 17 3 Extortion/Blackmail 0 0 0 Fraud - False Pretenses 156 61 10 Fraud - Credit Card/ATM 84 38 8 Fraud - Impersonation 191 101 19 Fraud - Welfare 1 0 0 Fraud - Wire 0 0 0 Motor Vehicle Theft 70 28 7 Robbery 9 7 6 Stolen Property Offenses 8 8 6 Theft - Pocket-picking 0 0 0 Theft - Porse Snatching 1 1 0 0 Theft - Purse Snatching 1 1 0 1 1 0	Counterfeiting/Forgery	165	65	54	0
Extortion/Blackmail	Destruction/Damage/Vandalism	395	105	29	7
Fraud - False Pretenses 156 61 10 Fraud - Credit Card/ATM 84 38 8 Fraud - Impersonation 191 101 19 Fraud - Welfare 1 0 0 Fraud - Wire 0 0 0 Motor Vehicle Theft 70 28 7 Robbery 9 7 6 Stolen Property Offenses 8 8 6 Theft - Pocket-picking 0 0 0 Theft - Purse Snatching 1 1 0 Theft - Purse Snatching 1 1 0 Theft - Shoplifting 243 207 194 2 Theft From Building 155 65 20 Theft From Coin Machine 2 0 0 Theft From Motor Vehicle 135 17 11 Theft Of Motor Vehicle Parts 82 9 6 Theft - All Other Larceny 230 57 9 Crimes Against Society <td>Embezzlement</td> <td>31</td> <td>17</td> <td>3</td> <td>0</td>	Embezzlement	31	17	3	0
Fraud - Credit Card/ATM 84 38 8 Fraud - Impersonation 191 101 19 Fraud - Welfare 1 0 0 Fraud - Wire 0 0 0 Motor Vehicle Theft 70 28 7 Robbery 9 7 6 Stolen Property Offenses 8 8 6 Theft - Pocket-picking 0 0 0 Theft - Purse Snatching 1 1 0 Theft - Purse Snatching 1 1 0 Theft - Shoplifting 243 207 194 22 Theft - Shoplifting 243 207 194 22 Theft From Building 155 65 20 Theft From Motor Vehicle 135 17 11 Theft of Motor Vehicle Parts 82 9 6 Theft - All Other Larceny 230 57 9 Crimes Against Society 78 23 Gambling - Betting/Wager	Extortion/Blackmail	0	0	0	0
Fraud - Impersonation 191 101 19 Fraud - Welfare 1 0 0 Fraud - Wire 0 0 0 Motor Vehicle Theft 70 28 7 Robbery 9 7 6 Stolen Property Offenses 8 8 6 Theft - Pocket-picking 0 0 0 Theft - Porse Snatching 1 1 0 Theft - Purse Snatching 1 1 0 Theft - Shoplifting 243 207 194 2 Theft - Shoplifting 155 65 20 Theft From Building 155 65 20 Theft From Coin Machine 2 0 0 Theft From Motor Vehicle 135 17 11 Theft of Motor Vehicle Parts 82 9 6 Theft - All Other Larceny 230 57 9 Crimes Against Society 0 0 0 Drug/Narcotic Equipment Violatio	Fraud - False Pretenses	156	61	10	0
Fraud - Welfare 1 0 0 Fraud - Wire 0 0 0 Motor Vehicle Theft 70 28 7 Robbery 9 7 6 Stolen Property Offenses 8 8 6 Theft - Pocket-picking 0 0 0 Theft - Pocket-picking 1 1 0 Theft - Purse Snatching 1 1 0 Theft - Purse Snatching 1 1 0 Theft - Purse Snatching 1 1 0 Theft - Shoplifting 243 207 194 2 Theft From Building 155 65 20 Theft From Motor Vehicle 135 17 11 Theft of Motor Vehicle Parts 82 9 6 Theft - All Other Larceny 230 57 9 Crimes Against Society 230 57 9 Drug/Narcotic Equipment Violations 79 78 23 Gambling - Betting/	Fraud - Credit Card/ATM	84	38	8	0
Fraud - Wire 0 0 0 Motor Vehicle Theft 70 28 7 Robbery 9 7 6 Stolen Property Offenses 8 8 6 Theft - Pocket-picking 0 0 0 Theft - Purse Snatching 1 1 0 Theft - Purse Snatching 1 1 0 Theft - Shoplifting 243 207 194 2 Theft - Shoplifting 155 65 20 194 2 Theft From Building 155 65 20 0 <td>Fraud - Impersonation</td> <td>191</td> <td>101</td> <td>19</td> <td>2</td>	Fraud - Impersonation	191	101	19	2
Motor Vehicle Theft 70 28 7 Robbery 9 7 6 Stolen Property Offenses 8 8 6 Theft - Pocket-picking 0 0 0 Theft - Purse Snatching 1 1 0 Theft - Shoplifting 243 207 194 2 Theft From Building 155 65 20 Theft From Coin Machine 2 0 0 Theft From Motor Vehicle 135 17 11 Theft of Motor Vehicle Parts 82 9 6 Theft - All Other Larceny 230 57 9 Crimes Against Society Drug/Narcotic Violations 171 123 103 1 Drug/Narcotic Equipment Violations 79 78 23 Gambling - Betting/Wagering 0 0 0 Gambling - Equipment Violations 0 0 0 Gambling - Sports Tampering 0 0 0 Pornography/Obsce	Fraud - Welfare	1	0	0	0
Robbery 9 7 6 Stolen Property Offenses 8 8 6 Theft - Pocket-picking 0 0 0 Theft - Purse Snatching 1 1 0 Theft - Shoplifting 243 207 194 2 Theft From Building 155 65 20 Theft From Coin Machine 2 0 0 Theft From Motor Vehicle 135 17 11 Theft of Motor Vehicle Parts 82 9 6 Theft - All Other Larceny 230 57 9 Crimes Against Society Drug/Narcotic Violations 171 123 103 1 Drug/Narcotic Equipment Violations 79 78 23 Gambling - Betting/Wagering 0 0 0 Gambling - Coperating/Promoting 0 0 0 Gambling - Sports Tampering 0 0 0 Pornography/Obscene Material 4 3 0 Prostituti	Fraud - Wire	0	0	0	0
Stolen Property Offenses 8 8 6 Theft - Pocket-picking 0 0 0 Theft - Purse Snatching 1 1 0 Theft - Shoplifting 243 207 194 2 Theft From Building 155 65 20 Theft From Coin Machine 2 0 0 Theft From Motor Vehicle 135 17 11 Theft of Motor Vehicle Parts 82 9 6 Theft - All Other Larceny 230 57 9 Crimes Against Society 230 57 9 Crimes Against Society 3 171 123 103 1 Drug/Narcotic Violations 79 78 23 3 3 1 Drug/Narcotic Equipment Violations 79 78 23 3 3 1 Gambling - Betting/Wagering 0 0 0 0 0 Gambling - Equipment Violations 0 0 0 0 0 <td>Motor Vehicle Theft</td> <td>70</td> <td>28</td> <td>7</td> <td>2</td>	Motor Vehicle Theft	70	28	7	2
Theft - Pocket-picking 0 0 0 Theft - Purse Snatching 1 1 0 Theft - Shoplifting 243 207 194 2 Theft From Building 155 65 20 Theft From Coin Machine 2 0 0 Theft From Motor Vehicle 135 17 11 Theft of Motor Vehicle Parts 82 9 6 Theft - All Other Larceny 230 57 9 Crimes Against Society Drug/Narcotic Violations 171 123 103 1 Drug/Narcotic Equipment Violations 79 78 23 Gambling - Betting/Wagering 0 0 0 Gambling - Equipment Violations 0 0 0 Gambling - Sports Tampering 0 0 0 Pornography/Obscene Material 4 3 0 Prostitution 0 0 0	Robbery	9	7	6	0
Theft - Purse Snatching 1 1 0 Theft - Shoplifting 243 207 194 2 Theft From Building 155 65 20 Theft From Coin Machine 2 0 0 Theft From Motor Vehicle 135 17 11 Theft of Motor Vehicle Parts 82 9 6 Theft - All Other Larceny 230 57 9 Crimes Against Society Drug/Narcotic Violations 171 123 103 1 Drug/Narcotic Equipment Violations 79 78 23 Gambling - Betting/Wagering 0 0 0 Gambling - Equipment Violations 0 0 0 Gambling - Sports Tampering 0 0 0 Pornography/Obscene Material 4 3 0 Prostitution 0 0 0 Prostitution Assisting/Promoting 0 0 0	Stolen Property Offenses	8	8	6	0
Theft - Shoplifting 243 207 194 2 Theft From Building 155 65 20 Theft From Coin Machine 2 0 0 Theft From Motor Vehicle 135 17 11 Theft of Motor Vehicle Parts 82 9 6 Theft - All Other Larceny 230 57 9 Crimes Against Society Drug/Narcotic Violations 171 123 103 1 Drug/Narcotic Equipment Violations 79 78 23 Gambling - Betting/Wagering 0 0 0 Gambling - Operating/Promoting 0 0 0 Gambling - Equipment Violations 0 0 0 Gambling - Sports Tampering 0 0 0 Pornography/Obscene Material 4 3 0 Prostitution 0 0 0 Prostitution Assisting/Promoting 0 0 0	Theft - Pocket-picking	0	0	0	0
Theft From Building 155 65 20 Theft From Coin Machine 2 0 0 Theft From Motor Vehicle 135 17 11 Theft of Motor Vehicle Parts 82 9 6 Theft - All Other Larceny 230 57 9 Crimes Against Society Drug/Narcotic Violations 171 123 103 1 Drug/Narcotic Equipment Violations 79 78 23 Gambling - Betting/Wagering 0 0 0 Gambling - Operating/Promoting 0 0 0 Gambling - Equipment Violations 0 0 0 Gambling - Sports Tampering 0 0 0 Pornography/Obscene Material 4 3 0 Prostitution 0 0 0 Prostitution Assisting/Promoting 0 0 0	Theft - Purse Snatching	1	1	0	0
Theft From Coin Machine 2 0 0 Theft From Motor Vehicle 135 17 11 Theft of Motor Vehicle Parts 82 9 6 Theft - All Other Larceny 230 57 9 Crimes Against Society Drug/Narcotic Violations 171 123 103 1 Drug/Narcotic Equipment Violations 79 78 23 Gambling - Betting/Wagering 0 0 0 Gambling - Operating/Promoting 0 0 0 Gambling - Equipment Violations 0 0 0 Gambling - Sports Tampering 0 0 0 Pornography/Obscene Material 4 3 0 Prostitution 0 0 0 Prostitution Assisting/Promoting 0 0 0	Theft - Shoplifting	243	207	194	23
Theft From Motor Vehicle 135 17 11 Theft of Motor Vehicle Parts 82 9 6 Theft - All Other Larceny 230 57 9 Crimes Against Society Drug/Narcotic Violations 171 123 103 1 Drug/Narcotic Equipment Violations 79 78 23 Gambling - Betting/Wagering 0 0 0 Gambling - Operating/Promoting 0 0 0 Gambling - Equipment Violations 0 0 0 Gambling - Sports Tampering 0 0 0 Pornography/Obscene Material 4 3 0 Prostitution 0 0 0 Prostitution Assisting/Promoting 0 0 0	Theft From Building	155	65	20	7
Theft of Motor Vehicle Parts 82 9 6 Theft - All Other Larceny 230 57 9 Crimes Against Society Drug/Narcotic Violations 171 123 103 1 Drug/Narcotic Equipment Violations 79 78 23 Gambling - Betting/Wagering 0 0 0 Gambling - Operating/Promoting 0 0 0 Gambling - Equipment Violations 0 0 0 Gambling - Sports Tampering 0 0 0 Pornography/Obscene Material 4 3 0 Prostitution 0 0 0 Prostitution Assisting/Promoting 0 0 0	Theft From Coin Machine	2	0	0	0
Theft - All Other Larceny 230 57 9 Crimes Against Society Drug/Narcotic Violations 171 123 103 1 Drug/Narcotic Equipment Violations 79 78 23 Gambling - Betting/Wagering 0 0 0 Gambling - Operating/Promoting 0 0 0 Gambling - Equipment Violations 0 0 0 Gambling - Sports Tampering 0 0 0 Pornography/Obscene Material 4 3 0 Prostitution 0 0 0 Prostitution Assisting/Promoting 0 0 0	Theft From Motor Vehicle	135	17	11	0
Crimes Against Society 171 123 103 1 Drug/Narcotic Violations 79 78 23 Gambling - Betting/Wagering 0 0 0 Gambling - Operating/Promoting 0 0 0 Gambling - Equipment Violations 0 0 0 Gambling - Sports Tampering 0 0 0 Pornography/Obscene Material 4 3 0 Prostitution 0 0 0 Prostitution Assisting/Promoting 0 0 0	Theft of Motor Vehicle Parts	82	9	6	6
Drug/Narcotic Violations 171 123 103 1 Drug/Narcotic Equipment Violations 79 78 23 Gambling - Betting/Wagering 0 0 0 Gambling - Operating/Promoting 0 0 0 Gambling - Equipment Violations 0 0 0 Gambling - Sports Tampering 0 0 0 Pornography/Obscene Material 4 3 0 Prostitution 0 0 0 Prostitution Assisting/Promoting 0 0 0	Theft - All Other Larceny	230	57	9	3
Drug/Narcotic Equipment Violations 79 78 23 Gambling - Betting/Wagering 0 0 0 Gambling - Operating/Promoting 0 0 0 Gambling - Equipment Violations 0 0 0 Gambling - Sports Tampering 0 0 0 Pornography/Obscene Material 4 3 0 Prostitution 0 0 0 Prostitution Assisting/Promoting 0 0 0	Crimes Against Society				
Gambling - Betting/Wagering 0 0 0 Gambling - Operating/Promoting 0 0 0 Gambling - Equipment Violations 0 0 0 Gambling - Sports Tampering 0 0 0 Pornography/Obscene Material 4 3 0 Prostitution 0 0 0 Prostitution Assisting/Promoting 0 0 0	Drug/Narcotic Violations	171	123	103	10
Gambling - Operating/Promoting 0 0 0 Gambling - Equipment Violations 0 0 0 Gambling - Sports Tampering 0 0 0 Pornography/Obscene Material 4 3 0 Prostitution 0 0 0 Prostitution Assisting/Promoting 0 0 0	Drug/Narcotic Equipment Violations	79	78	23	5
Gambling - Equipment Violations 0 0 0 Gambling - Sports Tampering 0 0 0 Pornography/Obscene Material 4 3 0 Prostitution 0 0 0 Prostitution Assisting/Promoting 0 0 0	Gambling - Betting/Wagering	0	0	0	0
Gambling - Sports Tampering 0 0 0 Pornography/Obscene Material 4 3 0 Prostitution 0 0 0 Prostitution Assisting/Promoting 0 0 0	Gambling - Operating/Promoting	0	0	0	0
Gambling - Sports Tampering 0 0 0 Pornography/Obscene Material 4 3 0 Prostitution 0 0 0 Prostitution Assisting/Promoting 0 0 0		0	0	0	0
Pornography/Obscene Material 4 3 0 Prostitution 0 0 0 Prostitution Assisting/Promoting 0 0		0	0	0	0
Prostitution 0 0 0 0 Prostitution Assisting/Promoting 0 0 0		4	3	0	3
Prostitution Assisting/Promoting 0 0 0					0
	Prostitution Assisting/Promoting	0	0	0	0
Weapon Law Violations 26 26 12 1		26	26	12	10
	-	3,228	1,638	746	



Brownsville Police Department - 2012

2011 Population Estimate	10,117
Offense Overview	
Offense Total	1,346
Number Cleared	553
Percent Cleared	41.08 %
Group A Crimes per 100,000 population	13,304.3
Arrest Overview	
Total Arrests	583
Adult Arrests	543
Juvenile Arrests	40
Unknown Age	0
Arrests per 100,000 population	5,762.6
Average number offenses/incident	1.20

Domestic Violence Victims		
Offense	Reported	Cleared
Murder	0	0
Aggravated Assault	52	43
Simple Assault	202	120
Intimidation	18	2
Stalking	2	0
Forcible Rape	1	0
Forcible Sodomy	0	0
Sexual Assault W/Object	0	0
Forcible Fondling	1	1
Incest	0	0
Statutory Rape	1	1
Kidnapping/Abduction	2	2
Total	279	169

TIBRS Group B Arrests		
Offense	Adult	Juvenile
Bad Checks	0	0
Curfew/Vagrancy	0	0
Disorderly Conduct	11	1
DUI	37	0
Drunkenness	8	0
Family-Non Violent	0	0
Liquor Law Violations	1	0
Peeping Tom	0	0
Runaway	0	0
Trespass	8	0
All Other Offenses	35	1
Total Group B	100	2

Crimes Against Persons		Offenses		Arrests	
Murder 0 0 0 Negligent Manslaughter 0 0 0 Kidnapping/Abduction 2 2 1 Forcible Rape 2 0 0 Forcible Sodomy 0 0 0 Sexual Assault W/Object 0 0 0 Forcible Fondling 9 3 3 Incest 0 0 0 Statutory Rape 1 1 1 Aggravated Assault 103 69 57 Simple Assault 103 69 57 Simple Assault 298 148 119 Intimidation 53 9 4 Stalking 3 1 0 Crimes Against Property 4 18 119 Intimidation 53 9 4 Stalking 3 1 0 Crimes Against Property 3 1 1 Arson 1 1<	TIBRS Group A Offenses	Reported	Cleared	Adult	Juvenile
Negligent Manslaughter 0 0 0 Kidnapping/Abduction 2 2 1 Forcible Rape 2 0 0 Forcible Sodomy 0 0 0 Sexual Assault W/Object 0 0 0 Forcible Fondling 9 3 3 Incest 0 0 0 Statutory Rape 1 1 1 Aggravated Assault 103 69 57 Simple Assault 298 148 119 Intimidation 53 9 4 Stalking 3 1 0 Crimes Against Property 4 1 1 Arson 2 1 1 1 Bribery 1 1 1 1 Bribery 1 1 1 1 1 Burglary 143 25 14 1 1 1 1 1 1 1	Crimes Against Persons				
Kidnapping/Abduction 2 2 1 Forcible Rape 2 0 0 Forcible Sodomy 0 0 0 Sexual Assault W/Object 0 0 0 Forcible Fondling 9 3 3 Incest 0 0 0 Statutory Rape 1 1 1 Aggravated Assault 103 69 57 Simple Assault 298 148 119 Intimidation 53 9 4 Stalking 3 1 0 Crimes Against Property 4 1 1 Arson 2 1 1 1 Bribery 1 1 1 1 1 Burglary 143 25 14 1 1 1 1 1 1 1 1 1 1 1 1 1 1 1 1 1 2 1	Murder	0	0	0	0
Forcible Rape Forcible Sodomy Forcible Sodomy Sexual Assault W/Object Forcible Fondling Fondling Forcible Fondling Fondl	Negligent Manslaughter	0	0	0	0
Forcible Sodomy	Kidnapping/Abduction	2	2	1	0
Sexual Assault W/Object 0 0 0 Forcible Fondling 9 3 3 Incest 0 0 0 Statutory Rape 1 1 1 Aggravated Assault 103 69 57 Simple Assault 298 148 119 Intimidation 53 9 4 Stalking 3 1 0 Crimes Against Property Arson 2 1 1 Bribery 1 1 1 1 1 Bribery 1 2 1 1 1 1 2	Forcible Rape	2	0	0	0
Forcible Fondling 9	Forcible Sodomy	0	0	0	0
Incest	Sexual Assault W/Object	0	0	0	0
Statutory Rape 1 1 1 1 Aggravated Assault 103 69 57 Simple Assault 298 148 119 Intimidation 53 9 4 Stalking 3 1 0 0 0 0 Crimes Against Property Arson 2 1 2 1 1 1 1 2 1 1 1 1 1	Forcible Fondling	9	3	3	0
Aggravated Assault 103 69 57 Simple Assault 298 148 119 Intimidation 53 9 4 Stalking 3 1 0 Crimes Against Property Arson 2 1 1 Bribery 1 1 1 Burglary 143 25 14 Counterfeiting/Forgery 38 7 6 Destruction/Damage/Vandalism 178 23 5 Embezzlement 0 0 0 Embezzlement 0 0 0 Extortion/Blackmail 0 0 0 Embezzlement 0 0 0 Extortion/Blackmail 0 0 0 Fraud - False Pretenses 23 5 2 Fraud - Gredit Card/ATM 15 1 0 Fraud - Welfare 0 0 0 Fraud - Wire 0 0 0 Motor Vehicle Theft 13 5 2 R	Incest	0	0	0	0
Simple Assault 298 148 119 Intimidation 53 9 4 Stalking 3 1 0 Crimes Against Property Arson 2 1 1 Bribery 1 1 1 Burglary 143 25 14 Counterfeiting/Forgery 38 7 6 Destruction/Damage/Vandalism 178 23 5 Embezzlement 0 0 0 Embezzlement 0 0 0 Extortion/Blackmail 0 0 0 Extortion/Blackmail 0 0 0 Fraud - False Pretenses 23 5 2 Fraud - Gredit Card/ATM 15 1 0 Fraud - Welfare 0 0 0 Fraud - Welfare 0 0 0 Fraud - Wire 0 0 0 Motor Vehicle - Theft 13 5 2 <td>Statutory Rape</td> <td>1</td> <td>1</td> <td>1</td> <td>0</td>	Statutory Rape	1	1	1	0
Intimidation	Aggravated Assault	103	69	57	5
Stalking 3	Simple Assault	298	148	119	12
Crimes Against Property Arson 2 1 1 Bribery 1 1 1 Burglary 143 25 14 Counterfeiting/Forgery 38 7 6 Destruction/Damage/Vandalism 178 23 5 Embezzlement 0 0 0 Extortion/Blackmail 0 0 0 Fraud - False Pretenses 23 5 2 Fraud - False Pretenses 23 5 2 Fraud - Credit Card/ATM 15 1 0 Fraud - Universal Merican 0 0 0 Fraud - Welfare 0 0 0 Robbery 7 5 7 Stolen Property Offenses 3 3 <	Intimidation	53	9	4	2
Arson	Stalking	3	1	0	0
Bribery 1 1 1 Burglary 143 25 14 Counterfeiting/Forgery 38 7 6 Destruction/Damage/Vandalism 178 23 5 Embezzlement 0 0 0 Extortion/Blackmail 0 0 0 Fraud - False Pretenses 23 5 2 Fraud - False Pretenses 23 5 2 Fraud - Gredit Card/ATM 15 1 0 Fraud - Universal Card - Welfare 0 0 0 Fraud - Welfare 0 0 0 Robbery 7 5 7 Stolen Property Offenses 3 3 1 Theft - Pocket-picking 0 0 0	Crimes Against Property				
Bribery 1 1 1 Burglary 143 25 14 Counterfeiting/Forgery 38 7 6 Destruction/Damage/Vandalism 178 23 5 Embezzlement 0 0 0 Extortion/Blackmail 0 0 0 Fraud - False Pretenses 23 5 2 Fraud - False Pretenses 23 5 2 Fraud - Gredit Card/ATM 15 1 0 Fraud - Universal Card - Welfare 0 0 0 Fraud - Welfare 0 0 0 Robbery 7 5 7 Stolen Property Offenses 3 3 1 Theft - Pocket-picking 0 0 0		2	1	1	0
Burglary	Bribery	1	1	1	0
Counterfeiting/Forgery 38 7 6 Destruction/Damage/Vandalism 178 23 5 Embezzlement 0 0 0 Extortion/Blackmail 0 0 0 Fraud - False Pretenses 23 5 2 Fraud - False Pretenses 23 5 2 Fraud - Gredit Card/ATM 15 1 0 Fraud - Impersonation 21 11 8 Fraud - Welfare 0 0 0 Robbery 7 5 7 Stolen Property Offenses 3 3 1 Theft - Pocket-picking 0 0 0		143	25	14	3
Destruction/Damage/Vandalism 178 23 5 Embezzlement 0 0 0 Extortion/Blackmail 0 0 0 Fraud - False Pretenses 23 5 2 Fraud - Credit Card/ATM 15 1 0 Fraud - Impersonation 21 11 8 Fraud - Welfare 0 0 0 Motor Vehicle Theft 13 5 2 Robbery 7 5 7 Stolen Property Offenses 3 3 1 Theft - Pocket-picking 0 0 0 Theft		38	7	6	0
Embezzlement 0 0 0 Extortion/Blackmail 0 0 0 Fraud - False Pretenses 23 5 2 Fraud - Credit Card/ATM 15 1 0 Fraud - Impersonation 21 11 8 Fraud - Welfare 0 0 0 Fraud - Wire 0 0 0 Motor Vehicle Theft 13 5 2 Robbery 7 5 7 Stolen Property Offenses 3 3 1 Theft - Pocket-picking 0 0 0 Theft - Purse Snatching 0 0 0 Theft - Purse Snatching 0 0 0 Theft From Building 68 18 11 Theft From Building 68 18 11 Theft From Motor Vehicle 28 2 0 Theft of Motor Vehicle Parts 16 1 1 Theft - All Other Larceny 97 23			23		1
Extortion/Blackmail	_	0	0		0
Fraud - Credit Card/ATM 15 1 0 Fraud - Impersonation 21 11 8 Fraud - Welfare 0 0 0 Fraud - Wire 0 0 0 Motor Vehicle Theft 13 5 2 Robbery 7 5 7 Stolen Property Offenses 3 3 1 Theft - Pocket-picking 0 0 0 Theft - Purse Snatching 0 0 0 Theft - Purse Snatching 0 0 0 Theft - Shoplifting 69 43 53 Theft From Building 68 18 11 Theft From Coin Machine 1 0 0 Theft From Motor Vehicle 28 2 0 Theft of Motor Vehicle Parts 16 1 1 Theft - All Other Larceny 97 23 33 Crimes Against Society Drug/Narcotic Violations 104 102 101	Extortion/Blackmail			0	0
Fraud - Credit Card/ATM 15 1 0 Fraud - Impersonation 21 11 8 Fraud - Welfare 0 0 0 Fraud - Wire 0 0 0 Motor Vehicle Theft 13 5 2 Robbery 7 5 7 Stolen Property Offenses 3 3 1 Theft - Pocket-picking 0 0 0 Theft - Purse Snatching 0 0 0 Theft - Purse Snatching 0 0 0 Theft - Shoplifting 69 43 53 Theft From Building 68 18 11 Theft From Coin Machine 1 0 0 Theft From Motor Vehicle 28 2 0 Theft of Motor Vehicle Parts 16 1 1 Theft - All Other Larceny 97 23 33 Crimes Against Society Drug/Narcotic Violations 104 102 101	Fraud - False Pretenses	23	5	2	0
Fraud - Welfare 0 0 0 Fraud - Wire 0 0 0 Motor Vehicle Theft 13 5 2 Robbery 7 5 7 Stolen Property Offenses 3 3 1 Theft - Pocket-picking 0 0 0 Theft - Pocket-picking 0 0 0 Theft - Purse Snatching 0 0 0 Theft - Shoplifting 69 43 53 Theft From Building 68 18 11 Theft From Coin Machine 1 0 0 Theft From Motor Vehicle 28 2 0 Theft of Motor Vehicle Parts 16 1 1 Theft - All Other Larceny 97 23 33 Crimes Against Society Drug/Narcotic Violations 104 102 101 Drug/Narcotic Equipment Violations 36 32 6 Gambling - Betting/Wagering 0 0 0	Fraud - Credit Card/ATM			0	0
Fraud - Welfare 0 0 0 Fraud - Wire 0 0 0 Motor Vehicle Theft 13 5 2 Robbery 7 5 7 Stolen Property Offenses 3 3 1 Theft - Pocket-picking 0 0 0 Theft - Pocket-picking 0 0 0 Theft - Purse Snatching 0 0 0 Theft - Shoplifting 69 43 53 Theft From Building 68 18 11 Theft From Coin Machine 1 0 0 Theft From Motor Vehicle 28 2 0 Theft of Motor Vehicle Parts 16 1 1 Theft - All Other Larceny 97 23 33 Crimes Against Society Drug/Narcotic Violations 104 102 101 Drug/Narcotic Equipment Violations 36 32 6 Gambling - Betting/Wagering 0 0 0	Fraud - Impersonation	21	11	8	0
Motor Vehicle Theft 13 5 2 Robbery 7 5 7 Stolen Property Offenses 3 3 1 Theft - Pocket-picking 0 0 0 Theft - Purse Snatching 0 0 0 Theft - Shoplifting 69 43 53 Theft From Building 68 18 11 Theft From Coin Machine 1 0 0 Theft From Motor Vehicle 28 2 0 Theft of Motor Vehicle Parts 16 1 1 Theft - All Other Larceny 97 23 33 Crimes Against Society Drug/Narcotic Violations 104 102 101 Drug/Narcotic Equipment Violations 36 32 6 Gambling - Betting/Wagering 0 0 0	'	0	0	0	0
Robbery 7 5 7 Stolen Property Offenses 3 3 1 Theft - Pocket-picking 0 0 0 Theft - Purse Snatching 0 0 0 Theft - Shoplifting 69 43 53 Theft From Building 68 18 11 Theft From Coin Machine 1 0 0 Theft From Motor Vehicle 28 2 0 Theft of Motor Vehicle Parts 16 1 1 Theft - All Other Larceny 97 23 33 Crimes Against Society Drug/Narcotic Violations 104 102 101 Drug/Narcotic Equipment Violations 36 32 6 Gambling - Betting/Wagering 0 0 0	Fraud - Wire	0	0	0	0
Robbery 7 5 7 Stolen Property Offenses 3 3 1 Theft - Pocket-picking 0 0 0 Theft - Purse Snatching 0 0 0 Theft - Shoplifting 69 43 53 Theft From Building 68 18 11 Theft From Coin Machine 1 0 0 Theft From Motor Vehicle 28 2 0 Theft of Motor Vehicle Parts 16 1 1 Theft - All Other Larceny 97 23 33 Crimes Against Society Drug/Narcotic Violations 104 102 101 Drug/Narcotic Equipment Violations 36 32 6 Gambling - Betting/Wagering 0 0 0	Motor Vehicle Theft	13	5	2	0
Stolen Property Offenses 3 3 1 Theft - Pocket-picking 0 0 0 Theft - Purse Snatching 0 0 0 Theft - Shoplifting 69 43 53 Theft From Building 68 18 11 Theft From Coin Machine 1 0 0 Theft From Motor Vehicle 28 2 0 Theft of Motor Vehicle Parts 16 1 1 Theft - All Other Larceny 97 23 33 Crimes Against Society Drug/Narcotic Violations 104 102 101 Drug/Narcotic Equipment Violations 36 32 6 Gambling - Betting/Wagering 0 0 0	Robbery		5	7	0
Theft - Pocket-picking 0 0 0 Theft - Purse Snatching 0 0 0 Theft - Shoplifting 69 43 53 Theft From Building 68 18 11 Theft From Coin Machine 1 0 0 Theft From Motor Vehicle 28 2 0 Theft of Motor Vehicle Parts 16 1 1 Theft - All Other Larceny 97 23 33 Crimes Against Society Drug/Narcotic Violations 104 102 101 Drug/Narcotic Equipment Violations 36 32 6 Gambling - Betting/Wagering 0 0 0		3	3	1	0
Theft - Purse Snatching 0 0 0 Theft - Shoplifting 69 43 53 Theft From Building 68 18 11 Theft From Coin Machine 1 0 0 Theft From Motor Vehicle 28 2 0 Theft of Motor Vehicle Parts 16 1 1 Theft - All Other Larceny 97 23 33 Crimes Against Society Drug/Narcotic Violations 104 102 101 Drug/Narcotic Equipment Violations 36 32 6 Gambling - Betting/Wagering 0 0 0	· · ·		0	0	0
Theft - Shoplifting 69 43 53 Theft From Building 68 18 11 Theft From Coin Machine 1 0 0 Theft From Motor Vehicle 28 2 0 Theft of Motor Vehicle Parts 16 1 1 Theft - All Other Larceny 97 23 33 Crimes Against Society Drug/Narcotic Violations 104 102 101 Drug/Narcotic Equipment Violations 36 32 6 Gambling - Betting/Wagering 0 0 0	·	0	0	0	0
Theft From Building 68 18 11 Theft From Coin Machine 1 0 0 Theft From Motor Vehicle 28 2 0 Theft of Motor Vehicle Parts 16 1 1 Theft - All Other Larceny 97 23 33 Crimes Against Society Drug/Narcotic Violations 104 102 101 Drug/Narcotic Equipment Violations 36 32 6 Gambling - Betting/Wagering 0 0 0		69	43	53	3
Theft From Coin Machine 1 0 0 Theft From Motor Vehicle 28 2 0 Theft of Motor Vehicle Parts 16 1 1 Theft - All Other Larceny 97 23 33 Crimes Against Society Drug/Narcotic Violations 104 102 101 Drug/Narcotic Equipment Violations 36 32 6 Gambling - Betting/Wagering 0 0 0	·	68	18	11	1
Theft of Motor Vehicle Parts 16 1 1 Theft - All Other Larceny 97 23 33 Crimes Against Society Drug/Narcotic Violations 104 102 101 Drug/Narcotic Equipment Violations 36 32 6 Gambling - Betting/Wagering 0 0 0	Theft From Coin Machine	1	0	0	0
Theft - All Other Larceny 97 23 33 Crimes Against Society Drug/Narcotic Violations 104 102 101 Drug/Narcotic Equipment Violations 36 32 6 Gambling - Betting/Wagering 0 0 0	Theft From Motor Vehicle	28	2	0	0
Crimes Against Society Drug/Narcotic Violations 104 102 101 Drug/Narcotic Equipment Violations 36 32 6 Gambling - Betting/Wagering 0 0 0	Theft of Motor Vehicle Parts	16	1	1	0
Drug/Narcotic Violations104102101Drug/Narcotic Equipment Violations36326Gambling - Betting/Wagering000	Theft - All Other Larceny	97	23	33	3
Drug/Narcotic Equipment Violations 36 32 6 Gambling - Betting/Wagering 0 0	Crimes Against Society				
Drug/Narcotic Equipment Violations 36 32 6 Gambling - Betting/Wagering 0 0		104	102	101	5
	-	36	32	6	1
	' ' '	0	0	0	0
jeaniening poramigri onioning j	Gambling - Operating/Promoting	0	0	0	0
Gambling - Equipment Violations 0 0					0
Gambling - Sports Tampering 0 0 0	- · · ·	0	0	0	0
Pornography/Obscene Material 0 0 0			0	0	0
Prostitution 0 0	- · ·			0	0
Prostitution Assisting/Promoting 0 0 0	Prostitution Assisting/Promoting			0	0
Weapon Law Violations 12 12 6			12		2
	•	1,346	553		38



Bruceton Police Department - 2012

2011 Population Estimate	1,474
Offense Overview	
Offense Total	66
Number Cleared	50
Percent Cleared	75.76 %
Group A Crimes per 100,000 population	4,477.6
Arrest Overview	
Total Arrests	70
Adult Arrests	60
Juvenile Arrests	10
Unknown Age	0
Arrests per 100,000 population	4,749.0
Average number offenses/incident	1.32

Domestic Violence Victims		
Offense	Reported	Cleared
Murder	0	0
Aggravated Assault	2	2
Simple Assault	9	8
Intimidation	0	0
Stalking	0	0
Forcible Rape	0	0
Forcible Sodomy	0	0
Sexual Assault W/Object	0	0
Forcible Fondling	0	0
Incest	0	0
Statutory Rape	0	0
Kidnapping/Abduction	1	1
Total	12	11

TIBRS Group B Arrests		
Offense	Adult	Juvenile
Bad Checks	0	0
Curfew/Vagrancy	0	0
Disorderly Conduct	2	0
DUI	6	0
Drunkenness	6	0
Family-Non Violent	0	0
Liquor Law Violations	2	2
Peeping Tom	0	0
Runaway	0	0
Trespass	3	0
All Other Offenses	3	0
Total Group B	22	2

	Offer	nses	Arre	ests
TIBRS Group A Offenses	Reported	Cleared	Adult	Juvenile
Crimes Against Persons				
Murder	0	0	0	0
Negligent Manslaughter	0	0	0	0
Kidnapping/Abduction	1	1	1	0
Forcible Rape	0	0	0	0
Forcible Sodomy	0	0	0	0
Sexual Assault W/Object	0	0	0	0
Forcible Fondling	0	0	0	0
Incest	0	0	0	0
Statutory Rape	0	0	0	0
Aggravated Assault	3	3	2	0
Simple Assault	13	12	13	0
Intimidation	0	0	0	0
Stalking	0	0	0	0
Crimes Against Property				
Arson	0	0	0	0
Bribery	0	0	0	0
Burglary	6	2	3	0
Counterfeiting/Forgery	2	2	2	0
Destruction/Damage/Vandalism	6	5	0	8
Embezzlement	0	0	0	0
Extortion/Blackmail	0	0	0	0
Fraud - False Pretenses	2	2	0	0
Fraud - Credit Card/ATM	2	0	0	0
Fraud - Impersonation	0	0	0	0
Fraud - Welfare	0	0	0	0
Fraud - Wire	0	0	0	0
Motor Vehicle Theft	0	0	0	0
Robbery	0	0	0	0
Stolen Property Offenses	0	0	0	0
Theft - Pocket-picking	0	0	0	0
Theft - Purse Snatching	0	0	0	0
Theft - Shoplifting	3	2	2	0
Theft From Building	6	2	0	0
Theft From Coin Machine	0	0	0	0
Theft From Motor Vehicle	0	0	0	0
Theft of Motor Vehicle Parts	0	0	0	0
Theft - All Other Larceny	7	4	5	0
Crimes Against Society				
Drug/Narcotic Violations	8	8	7	0
Drug/Narcotic Equipment Violations	7	7	3	0
Gambling - Betting/Wagering	0	0	0	0
Gambling - Operating/Promoting	0	0	0	0
Gambling - Equipment Violations	0	0	0	0
Gambling - Sports Tampering	0	0	0	0
Pornography/Obscene Material	0	0	0	0
Prostitution	0	0	0	0
Prostitution Assisting/Promoting	0	0	0	0
Weapon Law Violations	0	0	0	0
Total Group A Offenses	66	50	38	8



Burns Police Department - 2012

2011 Population Estimate	1,480
Offense Overview	
Offense Total	35
Number Cleared	11
Percent Cleared	31.43 %
Group A Crimes per 100,000 population	2,364.9
Arrest Overview	
Total Arrests	27
Adult Arrests	25
Juvenile Arrests	2
Unknown Age	0
Arrests per 100,000 population	1,824.3
Average number offenses/incident	1.06

Domestic Violence Victims		
Offense	Reported	Cleared
Murder	0	0
Aggravated Assault	1	1
Simple Assault	2	2
Intimidation	0	0
Stalking	0	0
Forcible Rape	0	0
Forcible Sodomy	0	0
Sexual Assault W/Object	0	0
Forcible Fondling	0	0
Incest	0	0
Statutory Rape	0	0
Kidnapping/Abduction	0	0
Total	3	3

TIBRS Group B Arrests		
Offense	Adult	Juvenile
Bad Checks	0	0
Curfew/Vagrancy	0	0
Disorderly Conduct	0	0
DUI	9	0
Drunkenness	5	0
Family-Non Violent	0	0
Liquor Law Violations	0	0
Peeping Tom	0	0
Runaway	0	0
Trespass	0	0
All Other Offenses	2	0
Total Group B	16	0

	Offenses		Arrests	
TIBRS Group A Offenses	Reported	Cleared	Adult	Juvenile
Crimes Against Persons				
Murder	0	0	0	0
Negligent Manslaughter	0	0	0	0
Kidnapping/Abduction	0	0	0	0
Forcible Rape	0	0	0	0
Forcible Sodomy	0	0	0	0
Sexual Assault W/Object	0	0	0	0
Forcible Fondling	0	0	0	0
Incest	0	0	0	0
Statutory Rape	0	0	0	0
Aggravated Assault	1	1	1	0
Simple Assault	5	2	2	0
Intimidation	0	0	0	0
Stalking	0	0	0	0
Crimes Against Property				
Arson	0	0	0	0
Bribery	0	0	0	0
Burglary	4	0	0	0
Counterfeiting/Forgery	1	1	0	0
Destruction/Damage/Vandalism	4	0	0	0
Embezzlement	0	0	0	0
Extortion/Blackmail	0	0	0	0
Fraud - False Pretenses	1	1	1	0
Fraud - Credit Card/ATM	2	0	0	0
Fraud - Impersonation	0	0	0	0
Fraud - Welfare	0	0	0	0
Fraud - Wire	0	0	0	0
Motor Vehicle Theft	0	0	0	0
Robbery	0	0	0	0
Stolen Property Offenses	0	0	0	0
Theft - Pocket-picking	0	0	0	0
Theft - Purse Snatching	0	0	0	0
Theft - Shoplifting	3	3	2	2
Theft From Building	1	0	0	0
Theft From Coin Machine	0	0	0	0
Theft From Motor Vehicle	2	0	0	0
Theft of Motor Vehicle Parts	0	0	0	0
Theft - All Other Larceny	10	2	2	0
Crimes Against Society	. 0	_	_	
Drug/Narcotic Violations	1	1	1	0
Drug/Narcotic Equipment Violations	0	0	0	0
Gambling - Betting/Wagering		0	0	0
Gambling - Operating/Promoting	0	0	0	0
Gambling - Equipment Violations		0	0	0
Gambling - Sports Tampering		0	0	0
Pornography/Obscene Material		0	0	0
Prostitution	0	0	0	0
Prostitution Assisting/Promoting	0	0	0	0
Weapon Law Violations	0	0	0	0
Total Group A Offenses	35	11	9	2
Total Group A Offenses	35	11	9	2



Calhoun Police Department - 2012

2011 Population Estimate	493
Offense Overview	
Offense Total	16
Number Cleared	8
Percent Cleared	50.00 %
Group A Crimes per 100,000 population	3,245.4
Arrest Overview	
Total Arrests	13
Adult Arrests	13
Juvenile Arrests	0
Unknown Age	0
Arrests per 100,000 population	2,636.9
Average number offenses/incident	1.07

Domestic Violence Victims		
Offense	Reported	Cleared
Murder	0	0
Aggravated Assault	0	0
Simple Assault	1	1
Intimidation	1	0
Stalking	0	0
Forcible Rape	0	0
Forcible Sodomy	0	0
Sexual Assault W/Object	0	0
Forcible Fondling	0	0
Incest	0	0
Statutory Rape	0	0
Kidnapping/Abduction	0	0
Total	2	1

TIBRS Group B Arrests		
Offense	Adult	Juvenile
Bad Checks	0	0
Curfew/Vagrancy	0	0
Disorderly Conduct	0	0
DUI	3	0
Drunkenness	2	0
Family-Non Violent	0	0
Liquor Law Violations	0	0
Peeping Tom	0	0
Runaway	0	0
Trespass	0	0
All Other Offenses	0	0
Total Group B	5	0

	Offenses		Arrests	
TIBRS Group A Offenses	Reported	Cleared	Adult	Juvenile
Crimes Against Persons				
Murder	0	0	0	0
Negligent Manslaughter	0	0	0	0
Kidnapping/Abduction	0	0	0	0
Forcible Rape	0	0	0	0
Forcible Sodomy	0	0	0	0
Sexual Assault W/Object	0	0	0	0
Forcible Fondling	0	0	0	0
Incest	0	0	0	0
Statutory Rape	0	0	0	0
Aggravated Assault	0	0	0	0
Simple Assault	3	2	2	0
Intimidation	2	0	0	0
Stalking	0	0	0	0
Crimes Against Property				
Arson	0	0	0	0
Bribery	0	0	0	0
Burglary	0	0	0	0
Counterfeiting/Forgery	0	0	0	0
Destruction/Damage/Vandalism	1	0	0	0
Embezzlement	0	0	0	0
Extortion/Blackmail	0	0	0	0
Fraud - False Pretenses	0	0	0	0
Fraud - Credit Card/ATM	0	0	0	0
Fraud - Impersonation	0	0	0	0
Fraud - Welfare	0	0	0	0
Fraud - Wire	0	0	0	0
Motor Vehicle Theft	0	0	0	0
Robbery	0	0	0	0
Stolen Property Offenses	0	0	0	0
Theft - Pocket-picking	0	0	0	0
Theft - Purse Snatching	0	0	0	0
Theft - Shoplifting	1	1	0	0
Theft From Building	1	0	0	0
Theft From Coin Machine	0	0	0	0
Theft From Motor Vehicle	0	0	0	0
Theft of Motor Vehicle Parts	0	0	0	0
Theft - All Other Larceny	3	0	0	0
Crimes Against Society				
Drug/Narcotic Violations	5	5	6	0
Drug/Narcotic Equipment Violations	0	0	0	0
Gambling - Betting/Wagering	0	0	0	0
Gambling - Operating/Promoting	0	0	0	0
Gambling - Equipment Violations	0	0	0	0
Gambling - Sports Tampering	0	0	0	0
Pornography/Obscene Material	0	0	0	0
Prostitution	0	0	0	0
Prostitution Assisting/Promoting	0	0	0	0
Weapon Law Violations	0	0	0	0
Total Group A Offenses	16	8	8	0



Camden Police Department - 2012

2011 Population Estimate	3,569
Offense Overview	
Offense Total	339
Number Cleared	121
Percent Cleared	35.69 %
Group A Crimes per 100,000 population	9,498.5
Arrest Overview	
Total Arrests	150
Adult Arrests	139
Juvenile Arrests	11
Unknown Age	0
Arrests per 100,000 population	4,202.9
Average number offenses/incident	1.18

Domestic Violence Victims		
Offense	Reported	Cleared
Murder	0	0
Aggravated Assault	4	3
Simple Assault	23	20
Intimidation	3	1
Stalking	0	0
Forcible Rape	0	0
Forcible Sodomy	0	0
Sexual Assault W/Object	0	0
Forcible Fondling	0	0
Incest	0	0
Statutory Rape	0	0
Kidnapping/Abduction	0	0
Total	30	24

TIBRS Group B Arrests		
Offense	Adult	Juvenile
Bad Checks	0	0
Curfew/Vagrancy	0	0
Disorderly Conduct	8	0
DUI	13	0
Drunkenness	13	0
Family-Non Violent	0	0
Liquor Law Violations	2	0
Peeping Tom	0	0
Runaway	0	0
Trespass	1	0
All Other Offenses	11	1
Total Group B	48	1

	Offenses		Arrests	
TIBRS Group A Offenses	Reported	Cleared	Adult	Juvenile
Crimes Against Persons				
Murder	0	0	0	0
Negligent Manslaughter	0	0	0	0
Kidnapping/Abduction	0	0	0	0
Forcible Rape	2	1	0	1
Forcible Sodomy	0	0	0	0
Sexual Assault W/Object	0	0	0	0
Forcible Fondling	0	0	0	0
Incest	0	0	0	0
Statutory Rape	0	0	0	0
Aggravated Assault	9	6	5	0
Simple Assault	33	26	22	4
Intimidation	14	2	2	0
Stalking	2	0	0	0
Crimes Against Property				
Arson	0	0	0	0
Bribery	0	0	0	0
Burglary	33	7	7	0
Counterfeiting/Forgery	9	0	0	0
Destruction/Damage/Vandalism	41	9	3	0
Embezzlement	1	1	1	0
Extortion/Blackmail		0	0	0
Fraud - False Pretenses	4	2	0	0
Fraud - Credit Card/ATM	37	1	1	
		•	•	0
Fraud - Impersonation	3	0	0	0
Fraud - Welfare Fraud - Wire	0	0	0	0
	2	0	0	0
Motor Vehicle Theft	6	2	2	0
Robbery	0	0	0	0
Stolen Property Offenses	0	0	0	0
Theft - Pocket-picking	0	0	0	0
Theft - Purse Snatching	4	1	0	0
Theft - Shoplifting	47	38	35	4
Theft From Building	29	3	1	0
Theft From Coin Machine	0	0	0	0
Theft From Motor Vehicle	22	1	1	0
Theft of Motor Vehicle Parts	1	0	0	0
Theft - All Other Larceny	17	0	0	0
Crimes Against Society	4.5			
Drug/Narcotic Violations	16	15	9	1
Drug/Narcotic Equipment Violations	5	4	0	0
Gambling - Betting/Wagering	0	0	0	0
Gambling - Operating/Promoting	0	0	0	0
Gambling - Equipment Violations	0	0	0	0
Gambling - Sports Tampering	0	0	0	0
Pornography/Obscene Material	0	0	0	0
Prostitution	0	0	0	0
Prostitution Assisting/Promoting	0	0	0	0
Weapon Law Violations	2	2	2	0
Total Group A Offenses	339	121	91	10



Carthage Police Department - 2012

2011 Population Estimate	2,305
Offense Overview	
Offense Total	122
Number Cleared	50
Percent Cleared	40.98 %
Group A Crimes per 100,000 population	5,292.8
Arrest Overview	
Total Arrests	131
Adult Arrests	124
Juvenile Arrests	7
Unknown Age	0
Arrests per 100,000 population	5,683.3
Average number offenses/incident	1.02

Domestic Violence Victims		
Offense	Reported	Cleared
Murder	0	0
Aggravated Assault	0	0
Simple Assault	10	9
Intimidation	2	2
Stalking	0	0
Forcible Rape	0	0
Forcible Sodomy	0	0
Sexual Assault W/Object	0	0
Forcible Fondling	0	0
Incest	0	0
Statutory Rape	0	0
Kidnapping/Abduction	0	0
Total	12	11

TIBRS Group B Arrests		
Offense	Adult	Juvenile
Bad Checks	51	0
Curfew/Vagrancy	0	0
Disorderly Conduct	4	o
DUI	8	o
Drunkenness	10	o
Family-Non Violent	0	0
Liquor Law Violations	2	o
Peeping Tom	0	0
Runaway	0	1
Trespass	3	0
All Other Offenses	0	0
Total Group B	78	1

Offenses			Arrests	
TIBRS Group A Offenses	Reported	Cleared	Adult	Juvenile
Crimes Against Persons				
Murder	0	0	0	0
Negligent Manslaughter	0	0	0	0
Kidnapping/Abduction	0	0	0	0
Forcible Rape	0	0	0	0
Forcible Sodomy	0	0	0	0
Sexual Assault W/Object	0	0	0	0
Forcible Fondling	0	0	0	0
Incest	0	0	0	0
Statutory Rape	0	0	0	0
Aggravated Assault	2	2	2	0
Simple Assault	16	13	14	0
Intimidation	4	3	2	0
Stalking	0	0	0	0
Crimes Against Property				
Arson	0	0	0	0
Bribery	0	0	0	0
Burglary	17	3	3	0
Counterfeiting/Forgery	0	0	0	0
Destruction/Damage/Vandalism	15	3	1	3
Embezzlement	0	0	0	0
Extortion/Blackmail	0	0	0	0
Fraud - False Pretenses	0	0	0	0
Fraud - Credit Card/ATM	2	1	1	0
Fraud - Impersonation	1	1	1	0
Fraud - Welfare	0	0	0	0
Fraud - Wire	0	0	0	0
Motor Vehicle Theft	4	2	2	0
Robbery	2	2	2	1
Stolen Property Offenses	0	0	0	0
Theft - Pocket-picking	0	0	0	0
Theft - Purse Snatching	0	0	0	0
Theft - Shoplifting	7	3	4	0
Theft From Building	11	0	0	0
Theft From Coin Machine	1	0	0	0
Theft From Motor Vehicle	16	3	2	2
Theft of Motor Vehicle Parts	1	0	0	0
Theft - All Other Larceny	11	2	1	0
Crimes Against Society				
Drug/Narcotic Violations	11	11	11	0
Drug/Narcotic Equipment Violations	1	1	0	0
Gambling - Betting/Wagering	0	0	0	0
Gambling - Operating/Promoting	0	0	0	0
Gambling - Equipment Violations	0	0	0	0
Gambling - Sports Tampering	0	0	0	0
Pornography/Obscene Material	0	0	0	C
Prostitution	0	0	0	C
Prostitution Assisting/Promoting	0	0	0	o
Weapon Law Violations	0	0	0	0
Total Group A Offenses	122	50	46	6



Caryville Police Department - 2012

2011 Population Estimate	2,285
Offense Overview	
Offense Total	238
Number Cleared	72
Percent Cleared	30.25 %
Group A Crimes per 100,000 population	10,415.8
Arrest Overview	
Total Arrests	108
Adult Arrests	107
Juvenile Arrests	1
Unknown Age	0
Arrests per 100,000 population	4,726.5
Average number offenses/incident	1.20

Domestic Violence Victims		
Offense	Reported	Cleared
Murder	0	0
Aggravated Assault	4	3
Simple Assault	8	6
Intimidation	9	3
Stalking	0	0
Forcible Rape	0	0
Forcible Sodomy	0	0
Sexual Assault W/Object	0	0
Forcible Fondling	2	2
Incest	0	0
Statutory Rape	0	0
Kidnapping/Abduction	0	0
Total	23	14

TIBRS Group B Arrests		
Offense	Adult	Juvenile
Bad Checks	0	0
Curfew/Vagrancy	0	0
Disorderly Conduct	1	0
DUI	8	0
Drunkenness	31	0
Family-Non Violent	0	0
Liquor Law Violations	0	0
Peeping Tom	0	0
Runaway	0	0
Trespass	1	0
All Other Offenses	0	0
Total Group B	41	0

	Offenses		Arrests	
TIBRS Group A Offenses	Reported	Cleared	Adult	Juvenile
Crimes Against Persons				
Murder	0	0	0	0
Negligent Manslaughter	0	0	0	0
Kidnapping/Abduction	0	0	0	0
Forcible Rape	2	0	0	0
Forcible Sodomy	0	0	0	0
Sexual Assault W/Object	0	0	0	0
Forcible Fondling	2	2	0	1
Incest	0	0	0	0
Statutory Rape	0	0	0	0
Aggravated Assault	6	4	3	0
Simple Assault	22	15	15	0
Intimidation	23	4	4	0
Stalking	4	0	0	0
Crimes Against Property				
Arson	1	0	0	0
Bribery	0	0	0	0
Burglary	22	2	2	0
Counterfeiting/Forgery	0	0	0	0
Destruction/Damage/Vandalism	42	5	2	0
Embezzlement	1	0	0	0
Extortion/Blackmail	0	0	0	0
Fraud - False Pretenses	4	0	0	0
Fraud - Credit Card/ATM	1	0	0	0
Fraud - Impersonation	0	0	0	0
Fraud - Welfare	0	0	0	0
Fraud - Wire	0	0	0	0
Motor Vehicle Theft	7	0	0	0
Robbery	0	0	0	0
Stolen Property Offenses	0	0	0	0
Theft - Pocket-picking	0	0	0	0
Theft - Purse Snatching	0	0	0	0
Theft - Shoplifting	3	1	1	0
Theft From Building	21	2	2	0
Theft From Coin Machine	0	0	0	0
Theft From Motor Vehicle	24	4	4	0
Theft of Motor Vehicle Parts	3	0	0	0
Theft - All Other Larceny	19	3	5	0
Crimes Against Society				
Drug/Narcotic Violations	14	14	15	0
Drug/Narcotic Equipment Violations	16	15	12	0
Gambling - Betting/Wagering	0	0	0	0
Gambling - Operating/Promoting		0	0	0
Gambling - Equipment Violations		0	0	0
Gambling - Sports Tampering		0	0	0
Pornography/Obscene Material		0	0	0
Prostitution		0	0	0
Prostitution Assisting/Promoting		0	0	0
Weapon Law Violations		1	1	0
Total Group A Offenses	238	72	66	1
Total Group A Offerises	230	12	00	•



Celina Police Department - 2012

2011 Population Estimate	1,477
Offense Overview	
Offense Total	126
Number Cleared	107
Percent Cleared	84.92 %
Group A Crimes per 100,000 population	8,530.8
Arrest Overview	
Total Arrests	158
Adult Arrests	150
Juvenile Arrests	8
Unknown Age	0
Arrests per 100,000 population	10,697.4
Average number offenses/incident	1.22

Domestic Violence Victims		
Offense	Reported	Cleared
Murder	0	0
Aggravated Assault	1	1
Simple Assault	12	12
Intimidation	0	0
Stalking	0	0
Forcible Rape	0	0
Forcible Sodomy	0	0
Sexual Assault W/Object	0	0
Forcible Fondling	0	0
Incest	0	0
Statutory Rape	0	0
Kidnapping/Abduction	0	0
Total	13	13

TIBRS Group B Arrests		
Offense	Adult	Juvenile
Bad Checks	3	0
Curfew/Vagrancy	0	0
Disorderly Conduct	4	0
DUI	21	0
Drunkenness	19	0
Family-Non Violent	0	0
Liquor Law Violations	0	0
Peeping Tom	0	0
Runaway	0	0
Trespass	6	0
All Other Offenses	9	0
Total Group B	62	0

imes Against Persons urder egligent Manslaughter dnapping/Abduction ercible Rape ercible Sodomy exual Assault W/Object ercible Fondling cest atutory Rape ggravated Assault mple Assault imidation alking imes Against Property son	0 0 0 0 0 0 0 0 0 1 4 17 2	0 0 0 0 0 0 0 0 1 4 4	Adult 0 0 0 0 0 0 0 0 0 0 0 0 0 0 0 0 0 0 0	Juvenile 0 0 0 0 0 0 0 0 0 0 0 0 0 0 0 0 0 0 0
egligent Manslaughter dnapping/Abduction proible Rape proible Sodomy exual Assault W/Object proible Fondling dest aututory Rape gravated Assault mple Assault imidation alking imes Against Property son	0 0 0 0 0 0 0 1 4 17 2	0 0 0 0 0 0 0	0 0 0 0 0	0 0 0
egligent Manslaughter dnapping/Abduction prcible Rape prcible Sodomy exual Assault W/Object prcible Fondling cest aututory Rape ggravated Assault emple Assault emple Assault imidation alking imes Against Property son	0 0 0 0 0 0 0 1 4 17 2	0 0 0 0 0 0 0	0 0 0 0 0	0 0 0
dnapping/Abduction proible Rape proible Sodomy exual Assault W/Object proible Fondling cest atutory Rape ggravated Assault mple Assault imidation alking imes Against Property son	0 0 0 0 0 0 1 4 17 2	0 0 0 0 0 0	0 0 0 0 0	0 0
prcible Rape prcible Sodomy exual Assault W/Object prcible Fondling pest patutory Rape pgravated Assault pupple	0 0 0 0 0 1 4 17 2	0 0 0 0 0	0 0 0	0
exual Assault W/Object exual Assault W/Object exible Fondling cest extutory Rape egravated Assault emple Assault emidation ealking eimes Against Property exual Assault Property exual Assault Property eximal Assault Property	0 0 0 1 4 17 2	0 0 0 0 1	0 0 0	0
exual Assault W/Object proible Fondling cest atutory Rape ggravated Assault mple Assault cimidation alking imes Against Property son	0 0 1 4 17 2	0 0 0 1	0	0
prcible Fondling cest atutory Rape ggravated Assault mple Assault imidation alking imes Against Property son	0 0 1 4 17 2	0 0 1	0	1
cest atutory Rape ggravated Assault mple Assault imidation alking imes Against Property son	0 1 4 17 2	0	0	o
atutory Rape ggravated Assault mple Assault imidation alking imes Against Property son	1 4 17 2	1	_	
agravated Assault mple Assault imidation alking imes Against Property son	4 17 2			0
mple Assault imidation alking imes Against Property son	17 2	4	1	0
mple Assault imidation alking imes Against Property son	2		4	0
alking imes Against Property son		17	16	0
imes Against Property		2	1	0
imes Against Property		0	0	l o
son				
ibony	0	0	0	0
ibery	0	0	0	0
ırglary	8	1	2	0
punterfeiting/Forgery	2	2	1	0
estruction/Damage/Vandalism	5	3	2	0
nbezzlement	0	0	0	0
tortion/Blackmail	0	0	0	0
aud - False Pretenses	0	0	0	0
aud - Credit Card/ATM	1	1	1	0
aud - Impersonation	0	0	0	0
aud - Welfare	0	0	0	0
aud - Wire	0	0	0	0
otor Vehicle Theft	0	0	0	0
obbery	0	0	0	0
olen Property Offenses	0	0	0	0
eft - Pocket-picking	0	0	0	0
eft - Purse Snatching	0	0	0	0
eft - Shoplifting	11	11	13	2
eft From Building	0	0	0	0
eft From Coin Machine	0	0	0	0
eft From Motor Vehicle	2	0	0	0
eft of Motor Vehicle Parts	1	0	0	0
eft - All Other Larceny	5	0	0	0
imes Against Society				
ug/Narcotic Violations	45	43	41	6
ug/Narcotic Equipment Violations	20	20	5	0
ambling - Betting/Wagering	0	0	0	0
ambling - Operating/Promoting	0	0	0	0
ambling - Equipment Violations	0	0	0	0
ambling - Sports Tampering	0	0	0	C
prnography/Obscene Material	0	0	0	
ostitution	0	0	0	
ostitution Assisting/Promoting	0	0	0	
eapon Law Violations	٧	-		
otal Group A Offenses	2	2	1	1 0



Centerville Police Department - 2012

2011 Population Estimate	3,600
Offense Overview	
Offense Total	290
Number Cleared	138
Percent Cleared	47.59 %
Group A Crimes per 100,000 population	8,055.6
Arrest Overview	
Total Arrests	171
Adult Arrests	154
Juvenile Arrests	17
Unknown Age	0
Arrests per 100,000 population	4,750.0
Average number offenses/incident	1.20

Domestic Violence Victims		
Offense	Reported	Cleared
Murder	0	0
Aggravated Assault	1	1
Simple Assault	41	28
Intimidation	2	1
Stalking	0	0
Forcible Rape	0	0
Forcible Sodomy	0	0
Sexual Assault W/Object	0	0
Forcible Fondling	1	0
Incest	0	0
Statutory Rape	0	0
Kidnapping/Abduction	0	0
Total	45	30

TIBRS Group B Arrests		
Offense	Adult	Juvenile
Bad Checks	0	0
Curfew/Vagrancy	0	0
Disorderly Conduct	2	0
DUI	14	0
Drunkenness	24	0
Family-Non Violent	1	0
Liquor Law Violations	3	0
Peeping Tom	0	0
Runaway	0	0
Trespass	2	0
All Other Offenses	5	0
Total Group B	51	0

	Offer	nses	Arrests		
TIBRS Group A Offenses	Reported	Cleared	Adult	Juvenile	
Crimes Against Persons					
Murder	0	0	0	0	
Negligent Manslaughter	0	0	0	0	
Kidnapping/Abduction	0	0	0	0	
Forcible Rape	0	0	0	0	
Forcible Sodomy	0	0	0	0	
Sexual Assault W/Object	0	0	0	0	
Forcible Fondling	1	0	0	0	
Incest	0	0	0	0	
Statutory Rape	0	0	0	0	
Aggravated Assault	4	4	2	1	
Simple Assault	64	44	32	5	
Intimidation	11	2	2	0	
Stalking	0	0	0	0	
Crimes Against Property					
Arson	0	0	0	0	
Bribery	0	0	0	0	
Burglary	22	3	4	0	
Counterfeiting/Forgery	7	1	1	0	
Destruction/Damage/Vandalism	32	5	4	2	
Embezzlement	0	0	0	0	
Extortion/Blackmail	0	0	0	0	
Fraud - False Pretenses	3	0	0	0	
Fraud - Credit Card/ATM	1	1	2	0	
Fraud - Impersonation	7	2	2	0	
Fraud - Welfare	0	0	0	0	
Fraud - Wire	0	0	0	0	
Motor Vehicle Theft	2	0	0	0	
Robbery	0	0	0	0	
Stolen Property Offenses	0	0	0	0	
Theft - Pocket-picking	0	0	0	0	
Theft - Purse Snatching	1	0	0	0	
Theft - Shoplifting	6	4	3	0	
Theft From Building	31	3	2	0	
Theft From Coin Machine	0	0	0	0	
Theft From Motor Vehicle	10	0	0	0	
Theft of Motor Vehicle Parts	2	0	0	0	
Theft - All Other Larceny	20	4	2	2	
Crimes Against Society					
Drug/Narcotic Violations	43	42	39	5	
Drug/Narcotic Equipment Violations	19	19	4	2	
Gambling - Betting/Wagering	0	0	0	0	
Gambling - Operating/Promoting	0	0	0	0	
Gambling - Equipment Violations	0	0	0	0	
Gambling - Sports Tampering	0	0	0	0	
Pornography/Obscene Material	0	0	0	0	
Prostitution	0	0	0	0	
Prostitution Assisting/Promoting	0	0	0	0	
Weapon Law Violations	4	4	4	0	
Total Group A Offenses	290	138	103	17	



Chapel Hill Police Department - 2012

2011 Population Estimate	1,458
Offense Overview	
Offense Total	57
Number Cleared	33
Percent Cleared	57.89 %
Group A Crimes per 100,000 population	3,909.5
Arrest Overview	
Total Arrests	30
Adult Arrests	27
Juvenile Arrests	3
Unknown Age	0
Arrests per 100,000 population	2,057.6
Average number offenses/incident	1.19

Domestic Violence Victims		
Offense	Reported	Cleared
Murder	0	0
Aggravated Assault	1	1
Simple Assault	8	8
Intimidation	0	0
Stalking	0	0
Forcible Rape	0	0
Forcible Sodomy	0	0
Sexual Assault W/Object	0	0
Forcible Fondling	0	0
Incest	0	0
Statutory Rape	0	0
Kidnapping/Abduction	0	0
Total	9	9

TIBRS Group B Arrests		
Offense	Adult	Juvenile
Bad Checks	0	0
Curfew/Vagrancy	0	0
Disorderly Conduct	2	1
DUI	1	o
Drunkenness	2	o
Family-Non Violent	0	0
Liquor Law Violations	1	1
Peeping Tom	0	0
Runaway	0	o
Trespass	0	o
All Other Offenses	0	0
Total Group B	6	2

	Offenses		Arrests	
TIBRS Group A Offenses	Reported	Cleared	Adult	Juvenile
Crimes Against Persons				
Murder	0	0	0	0
Negligent Manslaughter	0	0	0	0
Kidnapping/Abduction	0	0	0	0
Forcible Rape	0	0	0	0
Forcible Sodomy	0	0	0	0
Sexual Assault W/Object	0	0	0	0
Forcible Fondling	0	0	0	0
Incest	0	0	0	0
Statutory Rape	0	0	0	0
Aggravated Assault	4	4	4	0
Simple Assault	10	8	6	0
Intimidation	0	0	0	0
Stalking	0	0	0	0
Crimes Against Property				
Arson	0	0	0	0
Bribery	0	0	0	0
Burglary	3	1	0	0
Counterfeiting/Forgery	2	0	0	0
Destruction/Damage/Vandalism	16	7	2	0
Embezzlement	7	7	7	0
Extortion/Blackmail	0	0	0	0
Fraud - False Pretenses		0	0	0
Fraud - Credit Card/ATM		0	0	0
Fraud - Impersonation		0	0	0
Fraud - Welfare		0	0	0
Fraud - Wire		0	0	0
Motor Vehicle Theft		0	0	
Robbery		0	0	0
Stolen Property Offenses		1	0	0
Theft - Pocket-picking		0	0	
Theft - Purse Snatching		0	0	
Theft - Shoplifting		0	0	0
Theft From Building		0	0	0
Theft From Coin Machine		0	0	
Theft From Motor Vehicle		0	0	0
Theft of Motor Vehicle Parts		0		
Theft - All Other Larceny	10	3	0	0
Crimes Against Society	10	3	2	U
Drug/Narcotic Violations	1	1	0	1
Drug/Narcotic Equipment Violations Gambling - Betting/Wagering	1	1	0	0
Gambling - Betting/Wagering	0	0		0
Gambling - Operating/Promoting	0	0	0	0
Gambling - Equipment Violations	0	0	0	0
Gambling - Sports Tampering	0	0	0	0
Pornography/Obscene Material	0	0	0	0
Prostitution	0	0	0	0
Prostitution Assisting/Promoting	0	0	0	0
Weapon Law Violations	0	0	0	0
Total Group A Offenses	57	33	21	1



Charleston Police Department - 2012

2011 Population Estimate	658
Offense Overview	
Offense Total	39
Number Cleared	17
Percent Cleared	43.59 %
Group A Crimes per 100,000 population	5,927.1
Arrest Overview	
Total Arrests	35
Adult Arrests	35
Juvenile Arrests	0
Unknown Age	0
Arrests per 100,000 population	5,319.1
Average number offenses/incident	1.18

Domestic Violence Victims		
Offense	Reported	Cleared
Murder	0	0
Aggravated Assault	0	0
Simple Assault	4	3
Intimidation	1	0
Stalking	0	0
Forcible Rape	0	0
Forcible Sodomy	0	0
Sexual Assault W/Object	0	0
Forcible Fondling	0	0
Incest	0	0
Statutory Rape	0	0
Kidnapping/Abduction	0	0
Total	5	3

TIBRS Group B Arrests		
Offense	Adult	Juvenile
Bad Checks	0	0
Curfew/Vagrancy	0	0
Disorderly Conduct	1	0
DUI	8	0
Drunkenness	0	0
Family-Non Violent	0	0
Liquor Law Violations	0	0
Peeping Tom	0	0
Runaway	0	0
Trespass	0	0
All Other Offenses	12	0
Total Group B	21	0

	Offer	ises	Arrests		
TIBRS Group A Offenses	Reported	Cleared	Adult	Juvenile	
Crimes Against Persons					
Murder	0	0	0	0	
Negligent Manslaughter	0	0	0	0	
Kidnapping/Abduction	0	0	0	0	
Forcible Rape	0	0	0	0	
Forcible Sodomy	0	0	0	0	
Sexual Assault W/Object	0	0	0	0	
Forcible Fondling	0	0	0	0	
Incest	0	0	0	0	
Statutory Rape	0	0	0	0	
Aggravated Assault	0	0	0	0	
Simple Assault	5	3	2	0	
Intimidation	1	0	0	0	
Stalking	0	0	0	0	
Crimes Against Property					
Arson	0	0	0	0	
Bribery	0	0	0	0	
Burglary	6	0	0	0	
Counterfeiting/Forgery	0	0	0	0	
Destruction/Damage/Vandalism	1	0	0	0	
Embezzlement	0	0	0	0	
Extortion/Blackmail	0	0	0	0	
Fraud - False Pretenses	0	0	0	0	
Fraud - Credit Card/ATM	1	0	0	0	
Fraud - Impersonation	0	0	0	0	
Fraud - Welfare	0	0	0	0	
Fraud - Wire	0	0	0	0	
Motor Vehicle Theft	2	0	0	0	
Robbery	0	0	0	0	
Stolen Property Offenses	0	0	0	0	
Theft - Pocket-picking	0	0	0	0	
Theft - Purse Snatching	0	0	0	0	
Theft - Shoplifting	0	0	0	0	
Theft From Building	5	2	3	0	
Theft From Coin Machine	0	0	0	0	
Theft From Motor Vehicle	3	0	0	0	
Theft of Motor Vehicle Parts	0	0	0	0	
Theft - All Other Larceny	3	0	0	0	
Crimes Against Society					
Drug/Narcotic Violations	7	7	6	0	
Drug/Narcotic Equipment Violations	5	5	3	0	
Gambling - Betting/Wagering	0	0	0	0	
Gambling - Operating/Promoting	0	0	0	0	
Gambling - Equipment Violations	0	0	0	0	
Gambling - Sports Tampering	0	0	0	0	
Pornography/Obscene Material	0	0	0	0	
Prostitution	0	0	0	0	
Prostitution Assisting/Promoting	0	0	0	0	
Weapon Law Violations	0	0	0	0	
Total Group A Offenses	39	17	14	0	



Chattanooga Police Department - 2012

2011 Population Estimate	170,136
Offense Overview	
Offense Total	20,959
Number Cleared	6,175
Percent Cleared	29.46 %
Group A Crimes per 100,000 population	12,319.0
Arrest Overview	
Total Arrests	8,064
Adult Arrests	7,581
Juvenile Arrests	483
Unknown Age	0
Arrests per 100,000 population	4,739.7
Average number offenses/incident	1.10

Domestic Violence Victims		
Offense	Reported	Cleared
Murder	3	3
Aggravated Assault	334	267
Simple Assault	1,322	945
Intimidation	53	22
Stalking	26	15
Forcible Rape	13	7
Forcible Sodomy	5	0
Sexual Assault W/Object	0	0
Forcible Fondling	13	2
Incest	0	0
Statutory Rape	0	0
Kidnapping/Abduction	17	14
Total	1,786	1,275

TIBRS Group B Arrests		
Offense	Adult	Juvenile
Bad Checks	3	0
Curfew/Vagrancy	0	o
Disorderly Conduct	382	18
DUI	527	2
Drunkenness	665	1
Family-Non Violent	14	o
Liquor Law Violations	27	4
Peeping Tom	0	o
Runaway	0	2
Trespass	412	10
All Other Offenses	544	8
Total Group B	2,574	45

	Offenses		Arrests	
TIBRS Group A Offenses	Reported	Cleared	Adult	Juvenile
Crimes Against Persons				
Murder	22	17	17	0
Negligent Manslaughter	0	0	2	0
Kidnapping/Abduction	23	16	22	0
Forcible Rape	40	17	11	1
Forcible Sodomy	10	1	0	0
Sexual Assault W/Object	1	0	0	0
Forcible Fondling	47	12	10	1
Incest	0	0	0	0
Statutory Rape	5	4	5	0
Aggravated Assault	1,154	591	412	10
Simple Assault	2,771	1,348	1,105	57
Intimidation	254	61	26	1
Stalking	44	21	17	0
Crimes Against Property				
Arson	21	9	7	0
Bribery	2	1	0	0
Burglary	2,271	180	148	49
Counterfeiting/Forgery	270	45	49	!
Destruction/Damage/Vandalism	2,353	290	151	28
Embezzlement	98	48	24	3
Extortion/Blackmail	1	1	0	0
Fraud - False Pretenses	251	39	30	0
Fraud - Credit Card/ATM	304	16	7	1
Fraud - Impersonation	114	13	9	0
Fraud - Welfare	0	0	0	0
Fraud - Wire	8	0	0	0
Motor Vehicle Theft	937	137	104	29
Robbery	475	94	127	16
Stolen Property Offenses	27	22	25	0
Theft - Pocket-picking	20	1	1	1
Theft - Purse Snatching	29	5	3	0
Theft - Shoplifting	1,868	1,083	1,128	174
Theft From Building	1,026	83	83	l
Theft From Coin Machine	18	2	2	0
Theft From Motor Vehicle	1,751	55	31	2
Theft of Motor Vehicle Parts	751	16	8	1
Theft - All Other Larceny	1,827	160	158	11
Crimes Against Society				
Drug/Narcotic Violations	1,309	1,036	947	33
Drug/Narcotic Equipment Violations	496	434	102	!
Gambling - Betting/Wagering	1	1	57	0
Gambling - Operating/Promoting	10	8	8	
Gambling - Equipment Violations	9	9	4	0
Gambling - Sports Tampering	0	0	0	0
Pornography/Obscene Material	4	2	2	0
Prostitution	55	55	60	0
Prostitution Assisting/Promoting	7	6	8	
Weapon Law Violations	275	236	97	19
Total Group A Offenses	20,959	6,175	5,007	
		٠,٥	-,	



Church Hill Public Safety - 2012

2011 Population Estimate	6,718
Offense Overview	
Offense Total	382
Number Cleared	243
Percent Cleared	63.61 %
Group A Crimes per 100,000 population	5,686.2
Arrest Overview	
Total Arrests	202
Adult Arrests	180
Juvenile Arrests	22
Unknown Age	0
Arrests per 100,000 population	3,006.8
Average number offenses/incident	1.19

Domestic Violence Victims		
Offense	Reported	Cleared
Murder	0	0
Aggravated Assault	6	6
Simple Assault	32	25
Intimidation	8	3
Stalking	1	1
Forcible Rape	0	0
Forcible Sodomy	0	0
Sexual Assault W/Object	0	0
Forcible Fondling	0	0
Incest	0	0
Statutory Rape	0	0
Kidnapping/Abduction	0	0
Total	47	35

TIBRS Group B Arrests		
Offense	Adult	Juvenile
Bad Checks	0	0
Curfew/Vagrancy	0	0
Disorderly Conduct	2	0
DUI	10	0
Drunkenness	13	0
Family-Non Violent	1	0
Liquor Law Violations	2	1
Peeping Tom	0	0
Runaway	0	1
Trespass	2	0
All Other Offenses	10	5
Total Group B	40	7

Offenses		Arrests		
TIBRS Group A Offenses	Reported	Cleared	Adult	Juvenile
Crimes Against Persons				
Murder	0	0	0	0
Negligent Manslaughter	0	0	0	0
Kidnapping/Abduction	2	2	0	0
Forcible Rape	1	1	0	0
Forcible Sodomy	0	0	0	0
Sexual Assault W/Object	0	0	0	0
Forcible Fondling	0	0	0	0
Incest	0	0	0	0
Statutory Rape	0	0	0	0
Aggravated Assault	12	10	5	0
Simple Assault	56	38	22	2
Intimidation	36	12	2	0
Stalking	3	3	0	0
Crimes Against Property				
Arson	0	0	0	0
Bribery	0	0	0	0
Burglary	26	8	12	0
Counterfeiting/Forgery	7	5	3	0
Destruction/Damage/Vandalism	33	19	6	4
Embezzlement	1	1	1	0
Extortion/Blackmail	1	0	0	0
Fraud - False Pretenses	11	11	10	0
Fraud - Credit Card/ATM	4	4	3	0
Fraud - Impersonation	4	3	1	0
Fraud - Welfare	0	0	0	0
Fraud - Wire	0	0	0	0
Motor Vehicle Theft	6	6	3	0
Robbery	1	1	1	0
Stolen Property Offenses	1	1	1	0
Theft - Pocket-picking	0	0	0	0
Theft - Purse Snatching	0	0	0	0
Theft - Shoplifting	19	18	15	0
Theft From Building	36	23	8	1
Theft From Coin Machine	2	0	0	0
Theft From Motor Vehicle	16	3	2	0
Theft of Motor Vehicle Parts	5	1	0	0
Theft - All Other Larceny	27	4	3	0
Crimes Against Society				
Drug/Narcotic Violations	32	30	25	5
Drug/Narcotic Equipment Violations	34	34	14	3
Gambling - Betting/Wagering	0	0	0	0
Gambling - Operating/Promoting	0	0	0	0
Gambling - Equipment Violations	0	0	0	0
Gambling - Sports Tampering	0	0	0	0
Pornography/Obscene Material	1	0	0	0
Prostitution	0	0	0	0
Prostitution Assisting/Promoting	0	0	0	0
Weapon Law Violations	5	5	3	0
Total Group A Offenses	382	243	140	15



Clarksburg Police Department - 2012

2011 Population Estimate	391
Offense Overview	
Offense Total	9
Number Cleared	5
Percent Cleared	55.56 %
Group A Crimes per 100,000 population	2,301.8
Arrest Overview	
Total Arrests	8
Adult Arrests	7
Juvenile Arrests	1
Unknown Age	0
Arrests per 100,000 population	2,046.0
Average number offenses/incident	1.13

Domestic Violence Victims		
Offense	Reported	Cleared
Murder	0	0
Aggravated Assault	0	0
Simple Assault	1	1
Intimidation	0	0
Stalking	0	0
Forcible Rape	0	0
Forcible Sodomy	0	0
Sexual Assault W/Object	0	0
Forcible Fondling	0	0
Incest	0	0
Statutory Rape	0	0
Kidnapping/Abduction	0	0
Total	1	1

TIBRS Group B Arrests		
Offense	Adult	Juvenile
Bad Checks	0	0
Curfew/Vagrancy	0	0
Disorderly Conduct	0	0
DUI	3	0
Drunkenness	0	0
Family-Non Violent	0	0
Liquor Law Violations	1	0
Peeping Tom	0	0
Runaway	0	0
Trespass	0	0
All Other Offenses	0	0
Total Group B	4	0

Offenses		Arrests		
TIBRS Group A Offenses	Reported	Cleared	Adult	Juvenile
Crimes Against Persons				
Murder	0	0	0	C
Negligent Manslaughter	0	0	0	O
Kidnapping/Abduction	0	0	0	c
Forcible Rape	0	0	0	c
Forcible Sodomy	0	0	0	C
Sexual Assault W/Object	0	0	0	C
Forcible Fondling	0	0	0	C
Incest	0	0	0	(
Statutory Rape	0	0	0	(
Aggravated Assault	0	0	0	(
Simple Assault	2	2	1	(
Intimidation	0	0	0	(
Stalking	0	0	0	(
Crimes Against Property				
Arson	0	0	0	(
Bribery	0	0	0	(
Burglary	1	0	0	(
Counterfeiting/Forgery	0	0	0	C
Destruction/Damage/Vandalism	1	0	0	(
Embezzlement	0	0	0	(
Extortion/Blackmail	0	0	0	(
Fraud - False Pretenses	0	0	0	(
Fraud - Credit Card/ATM	1	0	0	
Fraud - Impersonation	0	0	0	
Fraud - Welfare	0	0	0	C
Fraud - Wire	0	0	0	(
Motor Vehicle Theft	0	0	0	(
Robbery	0	0	0	(
Stolen Property Offenses	0	0	0	(
Theft - Pocket-picking	0	0	0	(
Theft - Purse Snatching	0	0	0	(
Theft - Shoplifting	0	0	0	(
Theft From Building	0	0	0	(
Theft From Coin Machine	0	0	0	
Theft From Motor Vehicle	1	0	0	(
Theft of Motor Vehicle Parts	0	0	0	
Theft - All Other Larceny	0	0	0	(
Crimes Against Society				
Drug/Narcotic Violations	3	3	2	1
Drug/Narcotic Equipment Violations	0	0	0	(
Gambling - Betting/Wagering	0	0	0	
Gambling - Operating/Promoting	0	0	0	
Gambling - Equipment Violations	0	0	0	
Gambling - Sports Tampering	0	0	0	
Pornography/Obscene Material	0	0	0	
Prostitution		0	0	
Prostitution Assisting/Promoting		0	0	
Weapon Law Violations		0	0	
Total Group A Offenses	9	5	3	1



Clarksville Police Department - 2012

2011 Population Estimate	136,231
Offense Overview	
Offense Total	12,448
Number Cleared	6,077
Percent Cleared	48.82 %
Group A Crimes per 100,000 population	9,137.4
Arrest Overview	
Total Arrests	7,338
Adult Arrests	6,899
Juvenile Arrests	439
Unknown Age	0
Arrests per 100,000 population	5,386.4
Average number offenses/incident	1.16

Domestic Violence Victims		
Offense	Reported	Cleared
Murder	3	2
Aggravated Assault	249	222
Simple Assault	1,610	1,367
Intimidation	50	18
Stalking	22	17
Forcible Rape	15	11
Forcible Sodomy	5	3
Sexual Assault W/Object	7	3
Forcible Fondling	22	10
Incest	1	1
Statutory Rape	5	2
Kidnapping/Abduction	67	15
Total	2,056	1,671

TIBRS Group B Arrests		
Offense	Adult	Juvenile
Bad Checks	0	0
Curfew/Vagrancy	0	o
Disorderly Conduct	64	2
DUI	635	1
Drunkenness	374	o
Family-Non Violent	44	o
Liquor Law Violations	74	13
Peeping Tom	0	0
Runaway	0	32
Trespass	74	5
All Other Offenses	880	11
Total Group B	2,145	64

	Offenses		Arrests	
TIBRS Group A Offenses	Reported	Cleared	Adult	Juvenile
Crimes Against Persons				
Murder	10	5	5	0
Negligent Manslaughter	0	0	0	0
Kidnapping/Abduction	81	20	16	0
Forcible Rape	44	22	12	5
Forcible Sodomy	14	4	1	3
Sexual Assault W/Object	13	5	2	0
Forcible Fondling	65	26	16	6
Incest	1	1	0	0
Statutory Rape	23	15	14	0
Aggravated Assault	723	480	398	27
Simple Assault	2,326	1,519	1,317	96
Intimidation	278	38	18	1
Stalking	35	19	17	1
Crimes Against Property				
Arson	25	8	7	1
Bribery	6	4	1	0
Burglary	984	152	127	30
Counterfeiting/Forgery	189	56	36	0
Destruction/Damage/Vandalism	936	177	89	14
Embezzlement	66	30	27	0
Extortion/Blackmail	4	4	0	0
Fraud - False Pretenses	307	38	14	0
Fraud - Credit Card/ATM	422	69	25	1
Fraud - Impersonation	290	119	85	3
Fraud - Welfare	0	0	0	0
Fraud - Wire	2	0	0	0
Motor Vehicle Theft	170	51	45	3
Robbery	99	41	45	5
Stolen Property Offenses	30	24	20	0
Theft - Pocket-picking	5	0	0	0
Theft - Purse Snatching	0	0	0	0
Theft - Shoplifting	704	494	476	64
Theft From Building	745	69	59	10
Theft From Coin Machine	11	1	0	0
Theft From Motor Vehicle	570	101	60	30
Theft of Motor Vehicle Parts	150	9	3	1
Theft - All Other Larceny	426	29	27	2
Crimes Against Society				
Drug/Narcotic Violations	1,527	1,378	1,347	59
Drug/Narcotic Equipment Violations	838	781	261	11
Gambling - Betting/Wagering	2	2	7	0
Gambling - Operating/Promoting	0	0	0	0
Gambling - Equipment Violations	2	2	1	1
Gambling - Sports Tampering	0	0	0	0
Pornography/Obscene Material	33	23	22	0
Prostitution	17	17	14	0
Prostitution Assisting/Promoting	27	27	15	0
Weapon Law Violations	248	217	125	1
Total Group A Offenses	12,448	6,077	4,754	375



Cleveland Police Department - 2012

2011 Population Estimate	41,723
Offense Overview	
Offense Total	5,480
Number Cleared	1,841
Percent Cleared	33.59 %
Group A Crimes per 100,000 population	13,134.2
Arrest Overview	
Total Arrests	3,054
Adult Arrests	2,842
Juvenile Arrests	212
Unknown Age	0
Arrests per 100,000 population	7,319.7
Average number offenses/incident	1.14

Domestic Violence Victims		
Offense	Reported	Cleared
Murder	0	0
Aggravated Assault	146	92
Simple Assault	427	260
Intimidation	110	27
Stalking	3	2
Forcible Rape	1	1
Forcible Sodomy	1	0
Sexual Assault W/Object	2	2
Forcible Fondling	11	4
Incest	0	0
Statutory Rape	1	1
Kidnapping/Abduction	11	4
Total	713	393

TIBRS Group B Arrests		
Offense	Adult	Juvenile
Bad Checks	0	0
Curfew/Vagrancy	0	2
Disorderly Conduct	89	30
DUI	159	2
Drunkenness	230	5
Family-Non Violent	0	0
Liquor Law Violations	32	11
Peeping Tom	0	0
Runaway	0	0
Trespass	73	3
All Other Offenses	864	9
Total Group B	1,447	62

	Offenses		Arrests	
TIBRS Group A Offenses	Reported	Cleared	Adult	Juvenile
Crimes Against Persons				
Murder	0	0	0	0
Negligent Manslaughter	0	0	0	0
Kidnapping/Abduction	12	5	3	0
Forcible Rape	21	8	0	0
Forcible Sodomy	5	0	0	0
Sexual Assault W/Object	3	2	0	1
Forcible Fondling	29	13	2	2
Incest	0	0	0	0
Statutory Rape	3	2	2	0
Aggravated Assault	300	159	101	9
Simple Assault	688	362	264	31
Intimidation	315	50	28	1
Stalking	7	4	3	0
Crimes Against Property				
Arson	5	0	0	0
Bribery	0	0	0	0
Burglary	403	40	28	1
Counterfeiting/Forgery	167	22	18	0
Destruction/Damage/Vandalism	607	67	31	7
Embezzlement	38	15	13	0
Extortion/Blackmail	4	2	0	0
Fraud - False Pretenses	254	53	19	0
Fraud - Credit Card/ATM	236	45	11	0
Fraud - Impersonation	42	16	9	3
Fraud - Welfare	0	0	0	0
Fraud - Wire	14	1	0	1
Motor Vehicle Theft	75	13	8	4
Robbery	37	12	7	0
Stolen Property Offenses	8	4	4	0
Theft - Pocket-picking	4	1	1	0
Theft - Purse Snatching	0	0	0	0
Theft - Shoplifting	685	467	524	50
Theft From Building	400	47	21	9
Theft From Coin Machine	4	0	0	0
Theft From Motor Vehicle	228	12	7	0
Theft of Motor Vehicle Parts	131	8	5	0
Theft - All Other Larceny	306	24	20	1
Crimes Against Society				
Drug/Narcotic Violations	263	231	203	27
Drug/Narcotic Equipment Violations	152	134	56	3
Gambling - Betting/Wagering	0	0	0	0
Gambling - Operating/Promoting	0	0	0	0
Gambling - Equipment Violations	1	0	0	0
Gambling - Sports Tampering	0	0	0	0
Pornography/Obscene Material	4	2	0	0
Prostitution	1	1	1	0
Prostitution Assisting/Promoting	0	0	0	0
Weapon Law Violations	28	19	6	0
Total Group A Offenses	5,480	1,841	1,395	150



Clifton Police Department - 2012

2011 Population Estimate	2,690
Offense Overview	
Offense Total	29
Number Cleared	23
Percent Cleared	79.31 %
Group A Crimes per 100,000 population	1,078.1
Arrest Overview	
Total Arrests	45
Adult Arrests	44
Juvenile Arrests	1
Unknown Age	0
Arrests per 100,000 population	1,672.9
Average number offenses/incident	1.00

Domestic Violence Victims		
Offense	Reported	Cleared
Murder	0	0
Aggravated Assault	0	0
Simple Assault	0	0
Intimidation	0	0
Stalking	0	0
Forcible Rape	0	0
Forcible Sodomy	0	0
Sexual Assault W/Object	0	0
Forcible Fondling	0	0
Incest	0	0
Statutory Rape	0	0
Kidnapping/Abduction	0	0
Total	0	0

TIBRS Group B Arrests		
Offense	Adult	Juvenile
Bad Checks	0	0
Curfew/Vagrancy	0	0
Disorderly Conduct	2	1
DUI	1	0
Drunkenness	6	0
Family-Non Violent	0	0
Liquor Law Violations	8	0
Peeping Tom	0	0
Runaway	0	0
Trespass	0	0
All Other Offenses	5	0
Total Group B	22	1

	Offenses		Arrests	
TIBRS Group A Offenses	Reported	Cleared	Adult	Juvenile
Crimes Against Persons				
Murder	0	0	0	0
Negligent Manslaughter	0	0	0	0
Kidnapping/Abduction	0	0	0	0
Forcible Rape	0	0	0	0
Forcible Sodomy	0	0	0	0
Sexual Assault W/Object	0	0	0	0
Forcible Fondling	0	0	0	0
Incest	0	0	0	0
Statutory Rape	0	0	0	0
Aggravated Assault	3	2	2	0
Simple Assault	6	5	5	0
Intimidation	0	0	0	0
Stalking	0	0	0	0
Crimes Against Property				
Arson	0	0	0	0
Bribery	0	0	0	0
Burglary	2	1	1	0
Counterfeiting/Forgery	0	0	0	0
Destruction/Damage/Vandalism	2	0	0	0
Embezzlement	0	0	0	0
Extortion/Blackmail		0	0	0
Fraud - False Pretenses		0	0	0
Fraud - Credit Card/ATM		0	0	0
Fraud - Impersonation		0	0	0
Fraud - Welfare		0	0	0
Fraud - Wire		0	0	0
Motor Vehicle Theft		1	1	0
Robbery		0	0	0
Stolen Property Offenses		0	0	0
Theft - Pocket-picking		0	0	0
Theft - Purse Snatching		0	0	0
		0	0	_
Theft - Shoplifting	0			0
Theft From Building	0	0	0	0
Theft From Coin Machine Theft From Motor Vehicle	0	0	0	0
	1	0	0	0
Theft of Motor Vehicle Parts Theft - All Other Larceny	0 0	0	0	0
Crimes Against Society	U	0	0	0
	12	10	11	0
Drug/Narcotic Violations Drug/Narcotic Equipment Violations	12	12	11	0
Drug/Narcotic Equipment Violations	1	1	1	0
Gambling - Betting/Wagering	0	0	0	0
Gambling - Operating/Promoting	0	0	0	0
Gambling - Equipment Violations	0	0	0	0
Gambling - Sports Tampering	0	0	0	0
Pornography/Obscene Material	0	0	0	0
Prostitution	0	0	0	0
Prostitution Assisting/Promoting	0	0	0	0
Weapon Law Violations	1	1	1	0
Total Group A Offenses	29	23	22	0



Clinton Police Department - 2012

2011 Population Estimate	9,855
Offense Overview	
Offense Total	1,107
Number Cleared	491
Percent Cleared	44.35 %
Group A Crimes per 100,000 population	11,232.9
Arrest Overview	
Total Arrests	615
Adult Arrests	599
Juvenile Arrests	16
Unknown Age	0
Arrests per 100,000 population	6,240.5
Average number offenses/incident	1.18

Domestic Violence Victims		
Offense	Reported	Cleared
Murder	0	0
Aggravated Assault	23	19
Simple Assault	87	50
Intimidation	10	2
Stalking	0	0
Forcible Rape	2	1
Forcible Sodomy	0	0
Sexual Assault W/Object	0	0
Forcible Fondling	1	1
Incest	0	0
Statutory Rape	2	2
Kidnapping/Abduction	4	4
Total	129	79

TIBRS Group B Arrests		
Offense	Adult	Juvenile
Bad Checks	0	0
Curfew/Vagrancy	0	o
Disorderly Conduct	7	o
DUI	45	o
Drunkenness	25	o
Family-Non Violent	1	0
Liquor Law Violations	14	2
Peeping Tom	0	0
Runaway	0	3
Trespass	18	o
All Other Offenses	151	0
Total Group B	261	5

	Offenses		Arrests	
TIBRS Group A Offenses	Reported	Cleared	Adult	Juvenile
Crimes Against Persons				
Murder	0	0	0	0
Negligent Manslaughter	0	0	0	0
Kidnapping/Abduction	4	4	1	0
Forcible Rape	3	1	1	0
Forcible Sodomy	0	0	0	0
Sexual Assault W/Object	0	0	0	0
Forcible Fondling	1	1	0	0
Incest	0	0	0	0
Statutory Rape	3	3	2	0
Aggravated Assault	58	37	22	3
Simple Assault	152	84	49	4
Intimidation	30	3	3	0
Stalking	0	0	0	0
Crimes Against Property				
Arson	2	0	0	0
Bribery	0	0	0	0
Burglary	72	8	8	0
Counterfeiting/Forgery	33	18	6	0
Destruction/Damage/Vandalism	75	15	5	3
Embezzlement	14	8	7	0
Extortion/Blackmail	1	1	0	0
Fraud - False Pretenses	49	27	10	0
Fraud - Credit Card/ATM	43	18	9	0
Fraud - Impersonation	18	3	2	0
Fraud - Welfare	0	0	0	0
Fraud - Wire	4	0	0	0
Motor Vehicle Theft	29	0	0	0
Robbery	5	2	2	0
Stolen Property Offenses	2	2	2	0
Theft - Pocket-picking	0	0	0	0
Theft - Purse Snatching	0	0	0	0
Theft - Shoplifting	122	84	81	1
Theft From Building	66	22	9	0
Theft From Coin Machine	5	1	0	0
Theft From Motor Vehicle	34	3	4	0
Theft of Motor Vehicle Parts	24	0	0	0
Theft - All Other Larceny	54	3	3	0
Crimes Against Society				
Drug/Narcotic Violations	134	85	95	0
Drug/Narcotic Equipment Violations	63	52	15	0
Gambling - Betting/Wagering	0	0	0	0
Gambling - Operating/Promoting	0	0	0	0
Gambling - Equipment Violations	0	0	0	0
Gambling - Sports Tampering	0	0	0	0
Pornography/Obscene Material	1	0	0	0
Prostitution	0	0	0	0
Prostitution Assisting/Promoting	0	0	0	0
Weapon Law Violations	6	6	2	0
Total Group A Offenses	1,107	491	338	11



Collegedale Police Department - 2012

2011 Population Estimate	8,285
Offense Overview	
Offense Total	400
Number Cleared	249
Percent Cleared	62.25 %
Group A Crimes per 100,000 population	4,828.0
Arrest Overview	
Total Arrests	748
Adult Arrests	729
Juvenile Arrests	19
Unknown Age	0
Arrests per 100,000 population	9,028.4
Average number offenses/incident	1.23

Domestic Violence Victims		
Offense	Reported	Cleared
Murder	0	0
Aggravated Assault	4	4
Simple Assault	20	14
Intimidation	2	1
Stalking	0	0
Forcible Rape	0	0
Forcible Sodomy	0	0
Sexual Assault W/Object	0	0
Forcible Fondling	1	0
Incest	0	0
Statutory Rape	0	0
Kidnapping/Abduction	0	0
Total	27	19

TIBRS Group B Arrests		
Offense	Adult	Juvenile
Bad Checks	3	0
Curfew/Vagrancy	0	o
Disorderly Conduct	1	o
DUI	57	1
Drunkenness	5	o
Family-Non Violent	0	0
Liquor Law Violations	8	2
Peeping Tom	0	0
Runaway	0	o
Trespass	2	0
All Other Offenses	439	5
Total Group B	515	8

	Offenses		Arrests	
TIBRS Group A Offenses	Reported	Cleared	Adult	Juvenile
Crimes Against Persons				
Murder	0	0	0	0
Negligent Manslaughter	0	0	0	0
Kidnapping/Abduction	1	0	0	0
Forcible Rape	1	1	1	0
Forcible Sodomy	0	0	0	0
Sexual Assault W/Object	2	2	1	1
Forcible Fondling	2	0	0	0
Incest	0	0	0	0
Statutory Rape	0	0	0	0
Aggravated Assault	8	7	6	0
Simple Assault	35	22	19	0
Intimidation	6	1	1	0
Stalking	1	0	0	0
Crimes Against Property				
Arson	1	0	0	0
Bribery	0	0	0	0
Burglary	17	0	0	0
Counterfeiting/Forgery	10	5	3	0
Destruction/Damage/Vandalism	14	4	0	0
Embezzlement	2	1	1	0
Extortion/Blackmail		0	0	0
Fraud - False Pretenses	9	4	2	0
Fraud - Credit Card/ATM	19	2	1	1
Fraud - Impersonation	8	7	5	0
Fraud - Welfare		0	0	0
Fraud - Wire		0	0	0
Motor Vehicle Theft	5	1	1	
Robbery	1	1	2	0
Stolen Property Offenses	3	3	2	0
Theft - Pocket-picking	1	0	0	
Theft - Purse Snatching	,	0	0	
Theft - Shoplifting	47	39	41	3
Theft From Building	19	1	1	0
Theft From Coin Machine	1	0	0	0
Theft From Motor Vehicle	37	14	21	1
Theft of Motor Vehicle Parts	2	0	0	
Theft - All Other Larceny	15	2	2	0
Crimes Against Society	13	2	2	0
Drug/Narcotic Violations	69	69	78	4
Drug/Narcotic Equipment Violations	52	52	70 22	1
Gambling - Betting/Wagering	0	0	0	0
Gambling - Operating/Promoting		0	0	0
Gambling - Equipment Violations		0	0	0
Gambling - Sports Tampering		0	0	0
Pornography/Obscene Material		0	0	0
Prostitution	1	1	1	
		0	0	
Prostitution Assisting/Promoting Weapon Law Violations	11	10	3	0
-	400	249	214	0 11
Total Group A Offenses	400	249	214	11



Collierville Police Department - 2012

2011 Population Estimate	44,324
Offense Overview	
Offense Total	2,700
Number Cleared	1,582
Percent Cleared	58.59 %
Group A Crimes per 100,000 population	6,091.5
Arrest Overview	
Total Arrests	2,289
Adult Arrests	1,834
Juvenile Arrests	455
Unknown Age	0
Arrests per 100,000 population	5,164.2
Average number offenses/incident	1.19

Domestic Violence Victims		
Offense	Reported	Cleared
Murder	0	0
Aggravated Assault	43	36
Simple Assault	177	155
Intimidation	39	34
Stalking	4	4
Forcible Rape	2	1
Forcible Sodomy	2	1
Sexual Assault W/Object	0	o
Forcible Fondling	3	2
Incest	0	0
Statutory Rape	2	1
Kidnapping/Abduction	2	2
Total	274	236

TIBRS Group B Arrests		
Offense	Adult	Juvenile
Bad Checks	3	0
Curfew/Vagrancy	0	101
Disorderly Conduct	15	10
DUI	190	2
Drunkenness	67	6
Family-Non Violent	1	0
Liquor Law Violations	80	46
Peeping Tom	0	0
Runaway	0	12
Trespass	19	3
All Other Offenses	591	15
Total Group B	966	195

	Offenses		Arrests	
TIBRS Group A Offenses	Reported	Cleared	Adult	Juvenile
Crimes Against Persons				
Murder	0	0	0	0
Negligent Manslaughter	0	0	0	0
Kidnapping/Abduction	2	2	1	0
Forcible Rape	5	4	0	4
Forcible Sodomy	8	4	1	1
Sexual Assault W/Object	0	0	0	0
Forcible Fondling	10	7	2	1
Incest	0	0	0	0
Statutory Rape	5	2	1	0
Aggravated Assault	69	53	31	5
Simple Assault	305	260	97	34
Intimidation	153	104	16	6
Stalking	4	4	4	0
Crimes Against Property				
Arson	1	1	0	1
Bribery	0	0	0	0
Burglary	90	25	13	1
Counterfeiting/Forgery	67	46	26	2
Destruction/Damage/Vandalism	321	90	24	16
Embezzlement	39	28	25	0
Extortion/Blackmail	0	0	0	0
Fraud - False Pretenses	55	29	22	1
Fraud - Credit Card/ATM	46	6	3	0
Fraud - Impersonation	77	34	24	2
Fraud - Welfare	0	0	0	0
Fraud - Wire	9	1	0	0
Motor Vehicle Theft	17	12	6	0
Robbery	7	5	5	0
Stolen Property Offenses	6	6	4	0
Theft - Pocket-picking	3	0	0	0
Theft - Purse Snatching	0	0	0	0
Theft - Shoplifting	247	195	153	70
Theft From Building	170	50	13	4
Theft From Coin Machine	11	1	1	0
Theft From Motor Vehicle	173	44	23	47
Theft of Motor Vehicle Parts	40	2	0	0
Theft - All Other Larceny	192	41	23	6
Crimes Against Society				
Drug/Narcotic Violations	350	316	278	45
Drug/Narcotic Equipment Violations	188	182	60	12
Gambling - Betting/Wagering	0	0	0	0
Gambling - Operating/Promoting	0	0	0	0
Gambling - Equipment Violations	0	0	0	0
Gambling - Sports Tampering	0	0	0	0
Pornography/Obscene Material	6	4	0	0
Prostitution	0	0	0	0
Prostitution Assisting/Promoting	0	0	0	0
Weapon Law Violations	24	24	12	2
Total Group A Offenses	2,700	1,582	868	260



Collinwood Police Department - 2012

2011 Population Estimate	977
Offense Overview	
Offense Total	24
Number Cleared	4
Percent Cleared	16.67 %
Group A Crimes per 100,000 population	2,456.5
Arrest Overview	
Total Arrests	7
Adult Arrests	7
Juvenile Arrests	0
Unknown Age	0
Arrests per 100,000 population	716.5
Average number offenses/incident	1.04

Domestic Violence Victims		
Offense	Reported	Cleared
Murder	0	0
Aggravated Assault	1	0
Simple Assault	1	0
Intimidation	1	0
Stalking	0	0
Forcible Rape	0	0
Forcible Sodomy	0	0
Sexual Assault W/Object	0	0
Forcible Fondling	0	0
Incest	1	0
Statutory Rape	0	0
Kidnapping/Abduction	0	0
Total	4	0

TIBRS Group B Arrests		
Offense	Adult	Juvenile
Bad Checks	0	0
Curfew/Vagrancy	0	0
Disorderly Conduct	0	0
DUI	2	0
Drunkenness	1	0
Family-Non Violent	0	0
Liquor Law Violations	0	0
Peeping Tom	0	0
Runaway	0	0
Trespass	0	0
All Other Offenses	0	0
Total Group B	3	0

	Offenses		Arrests	
TIBRS Group A Offenses	Reported	Cleared	Adult	Juvenile
Crimes Against Persons				
Murder	0	0	0	0
Negligent Manslaughter	0	0	0	0
Kidnapping/Abduction	0	0	0	0
Forcible Rape	0	0	0	0
Forcible Sodomy	0	0	0	0
Sexual Assault W/Object	0	0	0	0
Forcible Fondling	0	0	0	0
Incest	1	0	0	0
Statutory Rape	0	0	0	0
Aggravated Assault	1	0	0	0
Simple Assault	2	0	0	0
Intimidation	4	0	0	0
Stalking	0	0	0	0
Crimes Against Property				
Arson	1	0	0	0
Bribery	0	0	0	0
Burglary	1	0	0	0
Counterfeiting/Forgery	1	1	1	0
Destruction/Damage/Vandalism	3	0	0	0
Embezzlement	0	0	0	0
Extortion/Blackmail	0	0	0	0
Fraud - False Pretenses	0	0	0	0
Fraud - Credit Card/ATM	0	0	0	0
Fraud - Impersonation	0	0	0	0
Fraud - Welfare	0	0	0	0
Fraud - Wire	0	0	0	0
Motor Vehicle Theft	0	0	0	0
Robbery	0	0	0	0
Stolen Property Offenses	0	0	0	0
Theft - Pocket-picking	0	0	0	0
Theft - Purse Snatching	0	0	0	0
Theft - Shoplifting	2	1	1	0
Theft From Building	1	0	0	0
Theft From Coin Machine	0	0	0	0
Theft From Motor Vehicle	0	0	0	0
Theft of Motor Vehicle Parts	0	0	0	0
Theft - All Other Larceny	4	1	1	0
Crimes Against Society		'		
Drug/Narcotic Violations	2	0	0	0
Drug/Narcotic Equipment Violations	0	0	0	0
Gambling - Betting/Wagering		0	0	0
Gambling - Operating/Promoting	0	0	0	0
Gambling - Equipment Violations		0	0	0
Gambling - Sports Tampering		0	0	0
Pornography/Obscene Material		0	0	0
Prostitution	0	0	0	0
Prostitution Assisting/Promoting	0	0	0	0
Weapon Law Violations	1	1	1	0
Total Group A Offenses	24	4	4	0
Total Group A Offenses	∠4	4	4	0



Columbia Police Department - 2012

2011 Population Estimate	34,915
Offense Overview	
Offense Total	4,090
Number Cleared	1,722
Percent Cleared	42.10 %
Group A Crimes per 100,000 population	11,714.2
Arrest Overview	
Total Arrests	2,383
Adult Arrests	1,997
Juvenile Arrests	386
Unknown Age	0
Arrests per 100,000 population	6,825.1
Average number offenses/incident	1.22

Domestic Violence Victims		
Offense	Reported	Cleared
Murder	2	2
Aggravated Assault	134	106
Simple Assault	734	307
Intimidation	102	30
Stalking	12	8
Forcible Rape	3	2
Forcible Sodomy	4	4
Sexual Assault W/Object	0	0
Forcible Fondling	0	0
Incest	0	0
Statutory Rape	1	1
Kidnapping/Abduction	2	2
Total	994	462

TIBRS Group B Arrests		
Offense	Adult	Juvenile
Bad Checks	0	0
Curfew/Vagrancy	0	68
Disorderly Conduct	12	3
DUI	206	0
Drunkenness	315	0
Family-Non Violent	9	0
Liquor Law Violations	46	16
Peeping Tom	0	1
Runaway	0	87
Trespass	15	2
All Other Offenses	129	41
Total Group B	732	218

Crimes Against Persons Murder Negligent Manslaughter Kidnapping/Abduction Forcible Rape Forcible Sodomy Sexual Assault W/Object Forcible Fondling Incest Statutory Rape Aggravated Assault Simple Assault Intimidation Stalking Crimes Against Property Arson Bribery Burglary Counterfeiting/Forgery Destruction/Damage/Vandalism Embezzlement	4 1 8 11 6 0 10 7 235 976 261 18	Cleared 3 1 8 4 4 0 7 0 6 168 364	Adult 2 1 3 4 1 0 4 0 4 119	Juvenile 0 0 0 0 0 0 0 0 0 0 0 0 0 0 0 0 0 0 0
Murder Negligent Manslaughter Kidnapping/Abduction Forcible Rape Forcible Sodomy Sexual Assault W/Object Forcible Fondling Incest Statutory Rape Aggravated Assault Simple Assault Intimidation Stalking Crimes Against Property Arson Bribery Burglary Counterfeiting/Forgery Destruction/Damage/Vandalism	1 8 11 6 0 10 0 7 235 976 261 18	1 8 4 0 7 0 6 168 364	1 3 4 1 0 4 0	0 0 0 0 0
Negligent Manslaughter Kidnapping/Abduction Forcible Rape Forcible Sodomy Sexual Assault W/Object Forcible Fondling Incest Statutory Rape Aggravated Assault Simple Assault Intimidation Stalking Crimes Against Property Arson Bribery Burglary Counterfeiting/Forgery Destruction/Damage/Vandalism	1 8 11 6 0 10 0 7 235 976 261 18	1 8 4 0 7 0 6 168 364	1 3 4 1 0 4 0	0 0 0 0 0
Kidnapping/Abduction Forcible Rape Forcible Sodomy Sexual Assault W/Object Forcible Fondling Incest Statutory Rape Aggravated Assault Simple Assault Intimidation Stalking Crimes Against Property Arson Bribery Burglary Counterfeiting/Forgery Destruction/Damage/Vandalism	8 11 6 0 10 7 235 976 261	8 4 4 0 7 0 6 168 364	3 4 1 0 4 0	0 0 0 0
Forcible Rape Forcible Sodomy Sexual Assault W/Object Forcible Fondling Incest Statutory Rape Aggravated Assault Simple Assault Intimidation Stalking Crimes Against Property Arson Bribery Burglary Counterfeiting/Forgery Destruction/Damage/Vandalism	11 6 0 10 7 235 976 261	4 4 0 7 0 6 168 364	4 1 0 4 0 4	0 0 0
Forcible Sodomy Sexual Assault W/Object Forcible Fondling Incest Statutory Rape Aggravated Assault Simple Assault Intimidation Stalking Crimes Against Property Arson Bribery Burglary Counterfeiting/Forgery Destruction/Damage/Vandalism	6 0 10 0 7 235 976 261	4 0 7 0 6 168 364	1 0 4 0 4	0 0 0
Sexual Assault W/Object Forcible Fondling Incest Statutory Rape Aggravated Assault Simple Assault Intimidation Stalking Crimes Against Property Arson Bribery Burglary Counterfeiting/Forgery Destruction/Damage/Vandalism	0 10 0 7 235 976 261 18	0 7 0 6 168 364	0 4 0 4	0
Forcible Fondling Incest Statutory Rape Aggravated Assault Simple Assault Intimidation Stalking Crimes Against Property Arson Bribery Burglary Counterfeiting/Forgery Destruction/Damage/Vandalism	10 0 7 235 976 261 18	7 0 6 168 364	4 0 4	0
Incest Statutory Rape Aggravated Assault Simple Assault Intimidation Stalking Crimes Against Property Arson Bribery Burglary Counterfeiting/Forgery Destruction/Damage/Vandalism	0 7 235 976 261 18	0 6 168 364	0	
Statutory Rape Aggravated Assault Simple Assault Intimidation Stalking Crimes Against Property Arson Bribery Burglary Counterfeiting/Forgery Destruction/Damage/Vandalism	7 235 976 261 18	6 168 364	4	Λ
Aggravated Assault Simple Assault Intimidation Stalking Crimes Against Property Arson Bribery Burglary Counterfeiting/Forgery Destruction/Damage/Vandalism	235 976 261 18	168 364	1	U
Simple Assault Intimidation Stalking Crimes Against Property Arson Bribery Burglary Counterfeiting/Forgery Destruction/Damage/Vandalism	976 261 18	364	110	0
Intimidation Stalking Crimes Against Property Arson Bribery Burglary Counterfeiting/Forgery Destruction/Damage/Vandalism	261 18		119	13
Stalking Crimes Against Property Arson Bribery Burglary Counterfeiting/Forgery Destruction/Damage/Vandalism	18	ا ا	223	23
Crimes Against Property Arson Bribery Burglary Counterfeiting/Forgery Destruction/Damage/Vandalism		41	15	4
Arson Bribery Burglary Counterfeiting/Forgery Destruction/Damage/Vandalism		9	7	0
Bribery Burglary Counterfeiting/Forgery Destruction/Damage/Vandalism				
Burglary Counterfeiting/Forgery Destruction/Damage/Vandalism	8	1	1	0
Counterfeiting/Forgery Destruction/Damage/Vandalism	0	0	0	0
Destruction/Damage/Vandalism	294	45	24	10
_	70	29	24	0
Embezzlement	198	57	16	8
	30	7	0	0
Extortion/Blackmail	0	0	0	0
Fraud - False Pretenses	109	35	20	0
Fraud - Credit Card/ATM	91	11	11	0
Fraud - Impersonation	56	39	24	2
Fraud - Welfare	1	0	0	0
Fraud - Wire	0	0	0	0
Motor Vehicle Theft	31	9	3	1
Robbery	37	5	6	0
Stolen Property Offenses	12	9	10	0
Theft - Pocket-picking	1	0	0	0
Theft - Purse Snatching	1	1	1	0
Theft - Shoplifting	303	215	212	59
Theft From Building	281	49	28	3
Theft From Coin Machine	2	0	0	0
Theft From Motor Vehicle	219	29	9	14
Theft of Motor Vehicle Parts	24	2	1	0
Theft - All Other Larceny	244	47	80	8
Crimes Against Society				
Drug/Narcotic Violations	375	357	356	18
Drug/Narcotic Equipment Violations	121	117	43	4
Gambling - Betting/Wagering	0	0	0	0
Gambling - Operating/Promoting	0	0	0	0
Gambling - Equipment Violations	0	0	0	0
Gambling - Sports Tampering	0	0	0	0
Pornography/Obscene Material	1	1	0	0
Prostitution	2	2	2	0
Prostitution Assisting/Promoting			- 41	, 0
Weapon Law Violations	1	1	1	0
Total Group A Offenses		1 39		



Cookeville Police Department - 2012

2011 Population Estimate	30,692
Offense Overview	
Offense Total	3,676
Number Cleared	1,312
Percent Cleared	35.69 %
Group A Crimes per 100,000 population	11,977.1
Arrest Overview	
Total Arrests	1,847
Adult Arrests	1,713
Juvenile Arrests	134
Unknown Age	0
Arrests per 100,000 population	6,017.9
Average number offenses/incident	1.16

Domestic Violence Victims		
Offense	Reported	Cleared
Murder	0	0
Aggravated Assault	40	34
Simple Assault	316	205
Intimidation	49	26
Stalking	6	0
Forcible Rape	3	1
Forcible Sodomy	0	0
Sexual Assault W/Object	0	0
Forcible Fondling	1	0
Incest	0	0
Statutory Rape	2	2
Kidnapping/Abduction	5	4
Total	422	272

TIBRS Group B Arrests		
Offense	Adult	Juvenile
Bad Checks	1	0
Curfew/Vagrancy	0	18
Disorderly Conduct	47	2
DUI	171	3
Drunkenness	330	1
Family-Non Violent	2	0
Liquor Law Violations	32	5
Peeping Tom	0	0
Runaway	0	13
Trespass	11	0
All Other Offenses	86	10
Total Group B	680	52

	Offenses		Arrests	
TIBRS Group A Offenses	Reported	Cleared	Adult	Juvenile
Crimes Against Persons				
Murder	0	0	0	0
Negligent Manslaughter	0	0	0	0
Kidnapping/Abduction	7	6	8	0
Forcible Rape	12	1	1	0
Forcible Sodomy	1	0	0	0
Sexual Assault W/Object	3	0	0	0
Forcible Fondling	9	0	0	0
Incest	0	0	0	0
Statutory Rape	6	5	4	0
Aggravated Assault	108	73	50	3
Simple Assault	496	245	200	9
Intimidation	135	32	24	1
Stalking	11	0	0	0
Crimes Against Property				
Arson	1	0	0	0
Bribery	0	0	0	0
Burglary	375	27	14	7
Counterfeiting/Forgery	74	21	12	0
Destruction/Damage/Vandalism	312	25	13	6
Embezzlement	18	4	3	0
Extortion/Blackmail	1	0	0	0
Fraud - False Pretenses	123	31	12	0
Fraud - Credit Card/ATM	181	16	5	1
Fraud - Impersonation	33	24	20	1
Fraud - Welfare	0	0	0	0
Fraud - Wire	22	0	0	0
Motor Vehicle Theft	59	14	12	2
Robbery	26	7	7	0
Stolen Property Offenses	9	8	19	0
Theft - Pocket-picking	3	0	0	0
Theft - Purse Snatching	0	0	0	0
Theft - Shoplifting	304	216	233	30
Theft From Building	282	34	21	1
Theft From Coin Machine	11	0	0	0
Theft From Motor Vehicle	217	15	11	2
Theft of Motor Vehicle Parts	110	2	2	0
Theft - All Other Larceny	181	21	20	3
Crimes Against Society				
Drug/Narcotic Violations	300	263	259	13
Drug/Narcotic Equipment Violations	212	195	71	1
Gambling - Betting/Wagering	0	0	0	0
Gambling - Operating/Promoting	0	0	0	0
Gambling - Equipment Violations	0	0	0	0
Gambling - Sports Tampering	0	0	0	0
Pornography/Obscene Material	1	1	2	0
Prostitution	1	0	0	0
Prostitution Assisting/Promoting	0	0	0	0
Weapon Law Violations	32	26	10	2
Total Group A Offenses	3,676	1,312	1,033	82



Coopertown Police Department - 2012

2011 Population Estimate	4,332
Offense Overview	
Offense Total	50
Number Cleared	10
Percent Cleared	20.00 %
Group A Crimes per 100,000 population	1,154.2
Arrest Overview	
Total Arrests	25
Adult Arrests	24
Juvenile Arrests	1
Unknown Age	0
Arrests per 100,000 population	577.1
Average number offenses/incident	1.19

Domestic Violence Victims		
Offense	Reported	Cleared
Murder	0	0
Aggravated Assault	1	1
Simple Assault	6	0
Intimidation	3	0
Stalking	0	0
Forcible Rape	0	0
Forcible Sodomy	0	0
Sexual Assault W/Object	0	0
Forcible Fondling	0	0
Incest	0	0
Statutory Rape	0	0
Kidnapping/Abduction	0	0
Total	10	1

TIBRS Group B Arrests		
Offense	Adult	Juvenile
Bad Checks	0	0
Curfew/Vagrancy	0	o
Disorderly Conduct	0	o
DUI	2	o
Drunkenness	2	o
Family-Non Violent	0	0
Liquor Law Violations	5	o
Peeping Tom	0	0
Runaway	0	0
Trespass	0	0
All Other Offenses	5	0
Total Group B	14	0

	Offenses		Arrests	
TIBRS Group A Offenses	Reported	Cleared	Adult	Juvenile
Crimes Against Persons				
Murder	0	0	0	0
Negligent Manslaughter	0	0	0	0
Kidnapping/Abduction	0	0	0	0
Forcible Rape	0	0	0	0
Forcible Sodomy	0	0	0	0
Sexual Assault W/Object	0	0	0	0
Forcible Fondling	0	0	0	0
Incest	0	0	0	0
Statutory Rape	0	0	0	0
Aggravated Assault	3	3	3	0
Simple Assault	6	0	0	0
Intimidation	8	0	0	0
Stalking	0	0	0	0
Crimes Against Property				
Arson	0	0	0	0
Bribery	0	0	0	0
Burglary	8	1	1	0
Counterfeiting/Forgery		0	0	0
Destruction/Damage/Vandalism	4	0	0	0
Embezzlement	1	0	0	0
Extortion/Blackmail		0	0	0
Fraud - False Pretenses		0	0	0
Fraud - Credit Card/ATM		0	0	0
Fraud - Impersonation		0	0	0
Fraud - Welfare		0	0	0
Fraud - Wire		0	0	0
Motor Vehicle Theft		1		1
	4	0	0	0
Robbery Stolen Bronerty Offenses				
Stolen Property Offenses	0	0	0	0
Theft - Pocket-picking	0	0	0	0
Theft - Purse Snatching	0	0	0	0
Theft - Shoplifting	0	0	0	0
Theft From Building	0	0	0	0
Theft From Coin Machine	0	0	0	0
Theft From Motor Vehicle	2	0	0	0
Theft of Motor Vehicle Parts	2	0	0	0
Theft - All Other Larceny Crimes Against Society	4	0	0	0
	4	4	0	0
Drug/Narcotic Violations	4	4	6	0
Drug/Narcotic Equipment Violations	1	1	0	0
Gambling - Betting/Wagering	0	0	0	0
Gambling - Operating/Promoting	0	0	0	0
Gambling - Equipment Violations	0	0	0	0
Gambling - Sports Tampering	0	0	0	0
Pornography/Obscene Material	0	0	0	0
Prostitution	0	0	0	0
Prostitution Assisting/Promoting	0	0	0	0
Weapon Law Violations	0	0	0	0
Total Group A Offenses	50	10	10	1



Cornersville Police Department - 2012

2011 Population Estimate	1,205
Offense Overview	
Offense Total	58
Number Cleared	21
Percent Cleared	36.21 %
Group A Crimes per 100,000 population	4,813.3
Arrest Overview	
Total Arrests	33
Adult Arrests	31
Juvenile Arrests	2
Unknown Age	0
Arrests per 100,000 population	2,738.6
Average number offenses/incident	1.18

Domestic Violence Victims		
Offense	Reported	Cleared
Murder	0	0
Aggravated Assault	3	3
Simple Assault	11	4
Intimidation	3	0
Stalking	0	0
Forcible Rape	0	0
Forcible Sodomy	0	0
Sexual Assault W/Object	0	0
Forcible Fondling	0	0
Incest	0	0
Statutory Rape	0	0
Kidnapping/Abduction	0	0
Total	17	7

TIBRS Group B Arrests		
Offense	Adult	Juvenile
Bad Checks	0	0
Curfew/Vagrancy	0	0
Disorderly Conduct	0	0
DUI	7	0
Drunkenness	4	0
Family-Non Violent	0	0
Liquor Law Violations	0	0
Peeping Tom	0	0
Runaway	0	0
Trespass	0	0
All Other Offenses	6	0
Total Group B	17	0

	Offenses		Arrests	
TIBRS Group A Offenses	Reported	Cleared	Adult	Juvenile
Crimes Against Persons				
Murder	0	0	0	0
Negligent Manslaughter	0	0	0	0
Kidnapping/Abduction	0	0	0	O
Forcible Rape	0	0	0	O
Forcible Sodomy	0	0	0	C
Sexual Assault W/Object	0	0	0	O
Forcible Fondling	0	0	0	c
Incest	0	0	0	c
Statutory Rape	0	0	0	c
Aggravated Assault	6	4	3	1
Simple Assault	15	7	5	1
Intimidation	3	0	0	c
Stalking	3	2	1	c
Crimes Against Property				
Arson	2	0	0	C
Bribery	0	0	0	c
Burglary	2	0	0	c
Counterfeiting/Forgery	2	0	0	c
Destruction/Damage/Vandalism	3	1	0	c
Embezzlement	0	0	0	c
Extortion/Blackmail	0	0	0	C
Fraud - False Pretenses	1	0	0	C
Fraud - Credit Card/ATM	0	0	0	C
Fraud - Impersonation	0	0	0	
Fraud - Welfare	0	0	0	C
Fraud - Wire	1	0	0	
Motor Vehicle Theft	0	0	0	C
Robbery	0	0	0	
Stolen Property Offenses	0	0	0	
Theft - Pocket-picking	0	0	0	
Theft - Purse Snatching		0	0	
Theft - Shoplifting		0	0	
Theft From Building	6	0	0	
Theft From Coin Machine		0	0	
Theft From Motor Vehicle	4	0	0	
Theft of Motor Vehicle Parts	0	0	0	
Theft - All Other Larceny	2	0	0	
Crimes Against Society		G	Ü	
Drug/Narcotic Violations	6	5	4	C
Drug/Narcotic Equipment Violations	2	2	1	
Gambling - Betting/Wagering	0	0	0	
Gambling - Operating/Promoting		0	0	
Gambling - Operating/Promoting Gambling - Equipment Violations		0	0	
		0	0	(
Gambling - Sports Tampering	1	_		
Pornography/Obscene Material Prostitution	0	0	0	(
	0	0	0	(
Prostitution Assisting/Promoting	0	0	0	(
Weapon Law Violations	0	0	0	(
Total Group A Offenses	58	21	14	2



Covington Police Department - 2012

2011 Population Estimate	9,067
Offense Overview	
Offense Total	1,020
Number Cleared	296
Percent Cleared	29.02 %
Group A Crimes per 100,000 population	11,249.6
Arrest Overview	
Total Arrests	460
Adult Arrests	372
Juvenile Arrests	88
Unknown Age	0
Arrests per 100,000 population	5,073.3
Average number offenses/incident	1.00

Domestic Violence Victims		
Offense	Reported	Cleared
Murder	0	0
Aggravated Assault	2	0
Simple Assault	146	67
Intimidation	11	0
Stalking	0	0
Forcible Rape	0	0
Forcible Sodomy	0	0
Sexual Assault W/Object	0	0
Forcible Fondling	0	0
Incest	0	0
Statutory Rape	0	0
Kidnapping/Abduction	0	0
Total	159	67

TIBRS Group B Arrests		
Offense	Adult	Juvenile
Bad Checks	0	0
Curfew/Vagrancy	0	8
Disorderly Conduct	15	2
DUI	21	o
Drunkenness	28	o
Family-Non Violent	1	0
Liquor Law Violations	7	2
Peeping Tom	0	0
Runaway	0	2
Trespass	18	2
All Other Offenses	6	0
Total Group B	96	16

	Offer	ises	Arrests	
TIBRS Group A Offenses	Reported	Cleared	Adult	Juvenile
Crimes Against Persons				
Murder	2	1	1	0
Negligent Manslaughter	0	0	0	0
Kidnapping/Abduction	0	0	0	0
Forcible Rape	3	1	1	0
Forcible Sodomy	0	0	0	0
Sexual Assault W/Object	0	0	0	0
Forcible Fondling	0	0	0	0
Incest	0	0	0	0
Statutory Rape	0	0	0	0
Aggravated Assault	12	5	4	3
Simple Assault	310	111	108	18
Intimidation	89	0	0	0
Stalking	1	1	1	0
Crimes Against Property				
Arson	0	0	0	0
Bribery	0	0	0	0
Burglary	88	4	6	1
Counterfeiting/Forgery	27	3	3	0
Destruction/Damage/Vandalism	114	8	9	1
Embezzlement	0	0	0	0
Extortion/Blackmail	0	0	0	0
Fraud - False Pretenses	5	0	0	0
Fraud - Credit Card/ATM	6	1	1	0
Fraud - Impersonation	10	1	1	0
Fraud - Welfare	0	0	0	0
Fraud - Wire	0	0	0	0
Motor Vehicle Theft	4	0	0	0
Robbery	17	4	2	3
Stolen Property Offenses	0	0	0	0
Theft - Pocket-picking	0	0	0	0
Theft - Purse Snatching	1	0	0	0
Theft - Shoplifting	111	91	71	40
Theft From Building	62	3	4	0
Theft From Coin Machine	0	0	0	0
Theft From Motor Vehicle	21	1	1	0
Theft of Motor Vehicle Parts	14	1	1	0
Theft - All Other Larceny	61	4	4	1
Crimes Against Society				
Drug/Narcotic Violations	54	51	50	3
Drug/Narcotic Equipment Violations	3	1	0	1
Gambling - Betting/Wagering	2	2	4	0
Gambling - Operating/Promoting	0	0	0	0
Gambling - Equipment Violations	0	0	0	0
Gambling - Sports Tampering	0	0	0	0
Pornography/Obscene Material	0	0	0	0
Prostitution	1	1	2	0
Prostitution Assisting/Promoting	0	0	0	0
Weapon Law Violations	2	1	2	1
Total Group A Offenses	1,020	296	276	72



Data appears low for 2012. Check www.tncrimeonline.com for updates.

Cowan Police Department - 2012

2011 Population Estimate	1,730
Offense Overview	
Offense Total	72
Number Cleared	29
Percent Cleared	40.28 %
Group A Crimes per 100,000 population	4,161.8
Arrest Overview	
Total Arrests	53
Adult Arrests	53
Juvenile Arrests	0
Unknown Age	0
Arrests per 100,000 population	3,063.6
Average number offenses/incident	1.13

Domestic Violence Victims		
Offense	Reported	Cleared
Murder	0	0
Aggravated Assault	2	2
Simple Assault	3	3
Intimidation	0	0
Stalking	1	0
Forcible Rape	0	0
Forcible Sodomy	0	0
Sexual Assault W/Object	0	0
Forcible Fondling	0	0
Incest	0	0
Statutory Rape	0	0
Kidnapping/Abduction	0	0
Total	6	5

TIBRS Group B Arrests		
Offense	Adult	Juvenile
Bad Checks	0	0
Curfew/Vagrancy	0	0
Disorderly Conduct	3	0
DUI	8	0
Drunkenness	6	0
Family-Non Violent	0	0
Liquor Law Violations	6	0
Peeping Tom	0	0
Runaway	0	0
Trespass	1	0
All Other Offenses	4	0
Total Group B	28	0

	Offenses		Arrests	
TIBRS Group A Offenses	Reported	Cleared	Adult	Juvenile
Crimes Against Persons				
Murder	0	0	0	0
Negligent Manslaughter	0	0	0	0
Kidnapping/Abduction	0	0	0	0
Forcible Rape	0	0	0	0
Forcible Sodomy	0	0	0	0
Sexual Assault W/Object	0	0	0	0
Forcible Fondling	0	0	0	0
Incest	0	0	0	0
Statutory Rape	0	0	0	0
Aggravated Assault	4	4	4	0
Simple Assault	9	6	5	0
Intimidation	1	0	0	0
Stalking	3	0	0	0
Crimes Against Property				
Arson	0	0	0	0
Bribery	0	0	0	0
Burglary	5	1	1	0
Counterfeiting/Forgery	0	0	0	0
Destruction/Damage/Vandalism	14	0	0	0
Embezzlement	0	0	0	0
Extortion/Blackmail	0	0	0	0
Fraud - False Pretenses	1	1	0	0
Fraud - Credit Card/ATM	0	0	0	0
Fraud - Impersonation	1	1	1	0
Fraud - Welfare	0	0	0	0
Fraud - Wire	0	0	0	0
Motor Vehicle Theft	1	0	0	0
Robbery	0	0	0	0
Stolen Property Offenses	0	0	0	0
Theft - Pocket-picking	0	0	0	0
Theft - Purse Snatching	0	0	0	0
Theft - Shoplifting	0	0	0	0
Theft From Building	9	1	1	0
Theft From Coin Machine	0	0	0	0
Theft From Motor Vehicle		0	0	0
Theft of Motor Vehicle Parts	0	0	0	0
Theft - All Other Larceny	6	1	2	0
Crimes Against Society				
Drug/Narcotic Violations	10	8	5	0
Drug/Narcotic Equipment Violations	5	4	2	0
Gambling - Betting/Wagering		0	0	0
Gambling - Detting/Wagering Gambling - Operating/Promoting		0	0	0
Gambling - Equipment Violations		0	0	
Gambling - Sports Tampering		0	0	0
Pornography/Obscene Material		0	0	0
Prostitution		0	0	0
Prostitution Assisting/Promoting		0	0	0
Weapon Law Violations	2	2	4	0
	72		25	0
Total Group A Offenses	12	29	∠5	١ ،



Cross Plains Police Department - 2012

2011 Population Estimate	1,735
Offense Overview	
Offense Total	36
Number Cleared	2
Percent Cleared	5.56 %
Group A Crimes per 100,000 population	2,074.9
Arrest Overview	
Total Arrests	11
Adult Arrests	11
Juvenile Arrests	0
Unknown Age	0
Arrests per 100,000 population	634.0
Average number offenses/incident	1.00

Domestic Violence Victims		
Offense	Reported	Cleared
Murder	0	0
Aggravated Assault	0	0
Simple Assault	0	0
Intimidation	0	0
Stalking	0	0
Forcible Rape	0	0
Forcible Sodomy	0	0
Sexual Assault W/Object	0	0
Forcible Fondling	0	0
Incest	0	0
Statutory Rape	0	0
Kidnapping/Abduction	0	0
Total	0	0

TIBRS Group B Arrests		
Offense	Adult	Juvenile
Bad Checks	0	0
Curfew/Vagrancy	0	0
Disorderly Conduct	0	0
DUI	2	0
Drunkenness	0	0
Family-Non Violent	0	0
Liquor Law Violations	0	0
Peeping Tom	0	0
Runaway	0	0
Trespass	0	0
All Other Offenses	7	0
Total Group B	9	0

	Offenses		Arrests	
TIBRS Group A Offenses	Reported	Cleared	Adult	Juvenile
Crimes Against Persons				
Murder	0	0	0	0
Negligent Manslaughter	0	0	0	0
Kidnapping/Abduction	0	0	0	0
Forcible Rape	0	0	0	0
Forcible Sodomy	0	0	0	0
Sexual Assault W/Object	0	0	0	0
Forcible Fondling	0	0	0	0
Incest	0	0	0	0
Statutory Rape	0	0	0	0
Aggravated Assault	1	0	0	0
Simple Assault	11	1	1	0
Intimidation	3	0	0	0
Stalking		0	0	0
Crimes Against Property	ŭ	G	· ·	
Arson	1	0	0	0
Bribery	0	0	0	0
Burglary	4	0	0	
Counterfeiting/Forgery	0	0	0	
Destruction/Damage/Vandalism	3	0	0	
Embezzlement		0		
Extortion/Blackmail	0	0	0	0
	0	_		0
Fraud - False Pretenses	0	0	0	0
Fraud - Credit Card/ATM	0	0	0	0
Fraud - Impersonation	0	0	0	0
Fraud - Welfare	0	0	0	0
Fraud - Wire	0	0	0	0
Motor Vehicle Theft	0	0	0	0
Robbery	0	0	0	0
Stolen Property Offenses	0	0	0	0
Theft - Pocket-picking	0	0	0	0
Theft - Purse Snatching	0	0	0	0
Theft - Shoplifting	0	0	0	0
Theft From Building	5	1	1	0
Theft From Coin Machine	0	0	0	0
Theft From Motor Vehicle	5	0	0	0
Theft of Motor Vehicle Parts	0	0	0	0
Theft - All Other Larceny	3	0	0	0
Crimes Against Society				
Drug/Narcotic Violations	0	0	0	0
Drug/Narcotic Equipment Violations	0	0	0	0
Gambling - Betting/Wagering	0	0	0	0
Gambling - Operating/Promoting	0	0	0	0
Gambling - Equipment Violations	0	0	0	0
Gambling - Sports Tampering	0	0	0	0
Pornography/Obscene Material	0	0	0	0
Prostitution	0	0	0	0
Prostitution Assisting/Promoting	0	0	0	0
Weapon Law Violations	0	0	0	0
Total Group A Offenses	36	2	2	0



Crossville Police Department - 2012

2011 Population Estimate	10,903
Offense Overview	
Offense Total	2,567
Number Cleared	995
Percent Cleared	38.76 %
Group A Crimes per 100,000 population	23,544.0
Arrest Overview	
Total Arrests	1,833
Adult Arrests	1,633
Juvenile Arrests	200
Unknown Age	0
Arrests per 100,000 population	16,811.9
Average number offenses/incident	1.19

Domestic Violence Victims		
Offense	Reported	Cleared
Murder	0	0
Aggravated Assault	63	49
Simple Assault	156	119
Intimidation	12	5
Stalking	2	0
Forcible Rape	4	1
Forcible Sodomy	0	0
Sexual Assault W/Object	0	0
Forcible Fondling	3	0
Incest	0	0
Statutory Rape	1	1
Kidnapping/Abduction	0	0
Total	241	175

TIBRS Group B Arrests		
Offense	Adult	Juvenile
Bad Checks	0	0
Curfew/Vagrancy	0	o
Disorderly Conduct	31	12
DUI	114	o
Drunkenness	139	o
Family-Non Violent	3	o
Liquor Law Violations	29	27
Peeping Tom	0	0
Runaway	0	21
Trespass	27	1
All Other Offenses	487	23
Total Group B	830	84

	Offenses		Arrests	
TIBRS Group A Offenses	Reported	Cleared	Adult	Juvenile
Crimes Against Persons				
Murder	0	0	0	0
Negligent Manslaughter	0	0	0	0
Kidnapping/Abduction	1	0	0	0
Forcible Rape	11	1	0	0
Forcible Sodomy	0	0	0	0
Sexual Assault W/Object	0	0	0	0
Forcible Fondling	15	2	2	0
Incest	0	0	0	0
Statutory Rape	3	2	2	0
Aggravated Assault	135	94	60	6
Simple Assault	255	176	130	34
Intimidation	48	8	5	2
Stalking	4	0	0	0
Crimes Against Property	·	Ü	Ü	Ü
Arson	1	0	0	0
Bribery	0	0	0	0
Burglary	244	25	21	0
	92	15		0
Counterfeiting/Forgery Destruction/Demage/Vandalism	201	31	8 27	7
Destruction/Damage/Vandalism Embezzlement	11	_	4	
Extortion/Blackmail		4 0	-	0
	0		0	0
Fraud - False Pretenses	116	22	14	1
Fraud - Credit Card/ATM	100	8	3	0
Fraud - Impersonation	23	19	18	0
Fraud - Welfare	0	0	0	0
Fraud - Wire	11	0	0	0
Motor Vehicle Theft	44	6	4	1
Robbery	17	10	10	0
Stolen Property Offenses	6	2	3	0
Theft - Pocket-picking	1	1	1	0
Theft - Purse Snatching	2	1	0	0
Theft - Shoplifting	278	191	189	21
Theft From Building	218	21	16	5
Theft From Coin Machine	7	2	5	0
Theft From Motor Vehicle	164	11	12	1
Theft of Motor Vehicle Parts	76	3	3	3
Theft - All Other Larceny	113	13	14	1
Crimes Against Society	045	000	450	00
Drug/Narcotic Violations	215	200	150	30
Drug/Narcotic Equipment Violations	123	103	85	4
Gambling - Betting/Wagering	0	0	0	0
Gambling - Operating/Promoting	0	0	0	0
Gambling - Equipment Violations	0	0	0	0
Gambling - Sports Tampering	0	0	0	0
Pornography/Obscene Material	5	1	1	0
Prostitution	0	0	0	0
Prostitution Assisting/Promoting	0	0	0	0
Weapon Law Violations	27	23	16	0
Total Group A Offenses	2,567	995	803	116



Crump Police Department - 2012

2011 Population Estimate	1,420
Offense Overview	
Offense Total	134
Number Cleared	71
Percent Cleared	52.99 %
Group A Crimes per 100,000 population	9,436.6
Arrest Overview	
Total Arrests	136
Adult Arrests	136
Juvenile Arrests	0
Unknown Age	0
Arrests per 100,000 population	9,577.5
Average number offenses/incident	1.15

Domestic Violence Victims		
Offense	Reported	Cleared
Murder	0	0
Aggravated Assault	2	2
Simple Assault	14	9
Intimidation	3	2
Stalking	1	0
Forcible Rape	1	1
Forcible Sodomy	0	0
Sexual Assault W/Object	0	0
Forcible Fondling	0	0
Incest	0	0
Statutory Rape	0	0
Kidnapping/Abduction	0	0
Total	21	14

TIBRS Group B Arrests		
Offense	Adult	Juvenile
Bad Checks	0	0
Curfew/Vagrancy	0	0
Disorderly Conduct	0	0
DUI	43	0
Drunkenness	6	0
Family-Non Violent	0	0
Liquor Law Violations	1	0
Peeping Tom	0	0
Runaway	0	0
Trespass	1	0
All Other Offenses	11	0
Total Group B	62	0

	Offer	nses	Arre	Arrests	
TIBRS Group A Offenses	Reported	Cleared	Adult	Juvenile	
Crimes Against Persons					
Murder	0	0	0	0	
Negligent Manslaughter	0	0	0	0	
Kidnapping/Abduction	0	0	0	0	
Forcible Rape	1	1	0	0	
Forcible Sodomy	0	0	0	0	
Sexual Assault W/Object	0	0	0	0	
Forcible Fondling	0	0	0	0	
Incest	0	0	0	0	
Statutory Rape	0	0	0	0	
Aggravated Assault	5	5	5	0	
Simple Assault	19	12	11	0	
Intimidation	6	3	3	0	
Stalking	2	0	0	0	
Crimes Against Property					
Arson	0	0	0	0	
Bribery	0	0	0	0	
Burglary	15	0	0	0	
Counterfeiting/Forgery	3	1	1	0	
Destruction/Damage/Vandalism	8	0	0	0	
Embezzlement	0	0	0	0	
Extortion/Blackmail	0	0	0	0	
Fraud - False Pretenses	0	0	0	0	
Fraud - Credit Card/ATM	1	0	0	0	
Fraud - Impersonation	2	1	1	0	
Fraud - Welfare	0	0	0	0	
Fraud - Wire	0	0	0	0	
Motor Vehicle Theft	0	0	0	0	
Robbery	0	0	0	0	
Stolen Property Offenses	0	0	0	0	
Theft - Pocket-picking	0	0	0	0	
Theft - Purse Snatching	0	0	0	0	
Theft - Shoplifting	2	2	2	0	
Theft From Building	3	2	2	0	
Theft From Coin Machine	0	0	0	0	
Theft From Motor Vehicle	2	1	1	0	
Theft of Motor Vehicle Parts	5	0	0	0	
Theft - All Other Larceny	17	3	2	0	
Crimes Against Society					
Drug/Narcotic Violations	27	25	31	0	
Drug/Narcotic Equipment Violations	14	13	14	0	
Gambling - Betting/Wagering	0	0	0	0	
Gambling - Operating/Promoting	0	0	0	0	
Gambling - Equipment Violations	0	0	0	0	
Gambling - Sports Tampering	0	0	0	0	
Pornography/Obscene Material	0	0	0	0	
Prostitution	0	0	0	0	
Prostitution Assisting/Promoting	0	0	0	0	
Weapon Law Violations	2	2	1	0	
Total Group A Offenses	134	71	74	0	



Cumberland City Police Department - 2012

2011 Population Estimate	307
Offense Overview	
Offense Total	23
Number Cleared	16
Percent Cleared	69.57 %
Group A Crimes per 100,000 population	7,491.9
Arrest Overview	
Total Arrests	18
Adult Arrests	15
Juvenile Arrests	3
Unknown Age	0
Arrests per 100,000 population	5,863.2
Average number offenses/incident	1.53

Domestic Violence Victims		
Offense	Reported	Cleared
Murder	0	0
Aggravated Assault	0	0
Simple Assault	0	0
Intimidation	0	0
Stalking	0	0
Forcible Rape	0	0
Forcible Sodomy	0	0
Sexual Assault W/Object	0	0
Forcible Fondling	0	0
Incest	0	0
Statutory Rape	0	0
Kidnapping/Abduction	0	0
Total	0	0

TIBRS Group B Arrests		
Offense	Adult	Juvenile
Bad Checks	0	0
Curfew/Vagrancy	0	0
Disorderly Conduct	1	0
DUI	0	0
Drunkenness	0	0
Family-Non Violent	0	0
Liquor Law Violations	0	0
Peeping Tom	0	0
Runaway	0	0
Trespass	3	3
All Other Offenses	0	0
Total Group B	4	3

	Offenses		Arrests	
TIBRS Group A Offenses	Reported	Cleared	Adult	Juvenile
Crimes Against Persons				
Murder	0	0	0	0
Negligent Manslaughter	0	0	0	0
Kidnapping/Abduction	0	0	0	0
Forcible Rape	0	0	0	0
Forcible Sodomy	0	0	0	0
Sexual Assault W/Object	0	0	0	0
Forcible Fondling	0	0	0	0
Incest	0	0	0	0
Statutory Rape	0	0	0	0
Aggravated Assault	0	0	0	0
Simple Assault	1	1	1	0
Intimidation	0	0	0	0
Stalking	0	0	0	0
Crimes Against Property				
Arson	0	0	0	0
Bribery	0	0	0	0
Burglary	5	3	3	0
Counterfeiting/Forgery	5	4	6	0
Destruction/Damage/Vandalism	4	3	0	0
Embezzlement	0	0	0	0
Extortion/Blackmail		0	0	0
Fraud - False Pretenses	5	4	0	0
Fraud - Credit Card/ATM		0	0	0
Fraud - Impersonation		0	0	0
Fraud - Welfare		0	0	0
Fraud - Wire		0	0	0
Motor Vehicle Theft		0	0	0
Robbery		0	0	0
Stolen Property Offenses		0	0	0
Theft - Pocket-picking		0	0	
Theft - Purse Snatching		0	0	
Theft - Shoplifting		0	0	0
Theft From Building		0	0	0
Theft From Coin Machine		0	0	
Theft From Motor Vehicle	2	0	0	0
Theft of Motor Vehicle Parts		0		
Theft - All Other Larceny	0 0	0	0	0
Crimes Against Society	0	U	0	0
Drug/Narcotic Violations	0	0	0	0
"		1		
Drug/Narcotic Equipment Violations Gambling - Betting/Wagering		0	1 0	0
		_		
Gambling - Operating/Promoting	0	0	0	0
Gambling - Equipment Violations	0	0	0	0
Gambling - Sports Tampering	0	0	0	0
Pornography/Obscene Material	0	0	0	0
Prostitution	0	0	0	0
Prostitution Assisting/Promoting	0	0	0	0
Weapon Law Violations	0	0	0	0
Total Group A Offenses	23	16	11	0



Cumberland Gap Police Department - 2012

2011 Population Estimate	494
Offense Overview	
Offense Total	21
Number Cleared	9
Percent Cleared	42.86 %
Group A Crimes per 100,000 population	4,251.0
Arrest Overview	
Total Arrests	28
Adult Arrests	28
Juvenile Arrests	0
Unknown Age	0
Arrests per 100,000 population	5,668.0
Average number offenses/incident	1.40

Domestic Violence Victims		
Offense	Reported	Cleared
Murder	0	0
Aggravated Assault	1	1
Simple Assault	1	1
Intimidation	0	0
Stalking	0	0
Forcible Rape	0	0
Forcible Sodomy	0	0
Sexual Assault W/Object	0	0
Forcible Fondling	0	0
Incest	0	0
Statutory Rape	0	0
Kidnapping/Abduction	0	0
Total	2	2

TIBRS Group B Arrests		
Offense	Adult	Juvenile
Bad Checks	0	0
Curfew/Vagrancy	0	0
Disorderly Conduct	3	0
DUI	0	0
Drunkenness	5	0
Family-Non Violent	0	0
Liquor Law Violations	8	0
Peeping Tom	0	0
Runaway	0	0
Trespass	0	0
All Other Offenses	6	0
Total Group B	22	0

	Offenses		Arrests	
TIBRS Group A Offenses	Reported	Cleared	Adult	Juvenile
Crimes Against Persons				
Murder	0	0	0	0
Negligent Manslaughter	0	0	0	0
Kidnapping/Abduction	0	0	0	0
Forcible Rape	0	0	0	0
Forcible Sodomy	0	0	0	0
Sexual Assault W/Object	0	0	0	0
Forcible Fondling	0	0	0	0
Incest	0	0	0	0
Statutory Rape	0	0	0	0
Aggravated Assault	3	3	1	0
Simple Assault	1	1	0	0
Intimidation	3	0	0	0
Stalking	0	0	0	0
Crimes Against Property				
Arson	0	0	0	0
Bribery	0	0	0	0
Burglary	2	0	0	0
Counterfeiting/Forgery	0	0	0	0
Destruction/Damage/Vandalism		0	0	0
Embezzlement	0	0	0	0
Extortion/Blackmail		0	0	
Fraud - False Pretenses		0	0	
Fraud - Credit Card/ATM		0	0	
Fraud - Impersonation		0	0	0
Fraud - Welfare		0	0	
Fraud - Wire		0	0	0
Motor Vehicle Theft		0	0	
Robbery		0	0	0
Stolen Property Offenses		0	0	
Theft - Pocket-picking		0	0	
Theft - Purse Snatching		0	0	
Theft - Shoplifting		1	1	
Theft From Building	2	0	0	0
Theft From Coin Machine		0	0	
Theft From Motor Vehicle		0	0	
Theft of Motor Vehicle Parts		0	0	
Theft - All Other Larceny	3	0	0	
Crimes Against Society	3	O	O	O
Drug/Narcotic Violations	3	2	2	0
Drug/Narcotic Equipment Violations	2	2	2	
Gambling - Betting/Wagering	0	0	0	
Gambling - Operating/Promoting		0	0	
Gambling - Equipment Violations		0	0	
Gambling - Sports Tampering		0	0	
		0	0	
Prography/Obscene Material				
Prostitution Assisting/Promoting	0	0	0	
Prostitution Assisting/Promoting	0	0	0	0
Weapon Law Violations	0	0	0	0
Total Group A Offenses	21	9	6	0



Dandridge Police Department - 2012

2011 Population Estimate	2,825
Offense Overview	
Offense Total	237
Number Cleared	142
Percent Cleared	59.92 %
Group A Crimes per 100,000 population	8,389.4
Arrest Overview	
Total Arrests	186
Adult Arrests	174
Juvenile Arrests	12
Unknown Age	0
Arrests per 100,000 population	6,584.1
Average number offenses/incident	1.17

Domestic Violence Victims		
Offense	Reported	Cleared
Murder	0	0
Aggravated Assault	2	1
Simple Assault	11	10
Intimidation	2	0
Stalking	0	0
Forcible Rape	0	0
Forcible Sodomy	0	0
Sexual Assault W/Object	0	0
Forcible Fondling	0	0
Incest	0	0
Statutory Rape	0	0
Kidnapping/Abduction	0	0
Total	15	11

TIBRS Group B Arrests		
Offense	Adult	Juvenile
Bad Checks	0	0
Curfew/Vagrancy	0	0
Disorderly Conduct	1	0
DUI	29	0
Drunkenness	43	0
Family-Non Violent	0	0
Liquor Law Violations	9	4
Peeping Tom	0	0
Runaway	0	0
Trespass	0	0
All Other Offenses	2	0
Total Group B	84	4

	Offenses		Arrests	
TIBRS Group A Offenses	Reported	Cleared	Adult	Juvenile
Crimes Against Persons				
Murder	0	0	0	0
Negligent Manslaughter	0	0	0	0
Kidnapping/Abduction	0	0	0	0
Forcible Rape	1	0	0	0
Forcible Sodomy	0	0	0	0
Sexual Assault W/Object	0	0	0	0
Forcible Fondling	0	0	0	0
Incest	0	0	0	0
Statutory Rape	1	0	0	0
Aggravated Assault	12	8	5	1
Simple Assault	22	19	18	2
Intimidation	3	0	0	0
Stalking	0	0	0	0
Crimes Against Property				
Arson	0	0	0	0
Bribery	0	0	0	0
Burglary	16	4	2	0
Counterfeiting/Forgery	7	0	0	0
Destruction/Damage/Vandalism	15	2	1	1
Embezzlement	0	0	0	0
Extortion/Blackmail	0	0	0	0
Fraud - False Pretenses	10	4	3	0
Fraud - Credit Card/ATM	2	2	2	0
Fraud - Impersonation	0	0	0	0
Fraud - Welfare	0	0	0	0
Fraud - Wire	0	0	0	0
Motor Vehicle Theft	6	1	1	0
Robbery	4	2	1	0
Stolen Property Offenses	0	0	0	0
Theft - Pocket-picking	1	0	0	0
Theft - Purse Snatching	0	0	0	0
Theft - Shoplifting	11	10	8	1
Theft From Building	27	12	7	0
Theft From Coin Machine	0	0	0	0
Theft From Motor Vehicle	9	0	0	0
Theft of Motor Vehicle Parts	2	0	0	0
Theft - All Other Larceny	15	5	7	0
Crimes Against Society				
Drug/Narcotic Violations	42	42	24	0
Drug/Narcotic Equipment Violations	30	30	10	3
Gambling - Betting/Wagering	0	0	0	0
Gambling - Operating/Promoting	0	0	0	0
Gambling - Equipment Violations	0	0	0	0
Gambling - Sports Tampering	0	0	0	0
Pornography/Obscene Material	0	0	0	0
Prostitution	0	0	0	0
Prostitution Assisting/Promoting	0	0	0	0
Weapon Law Violations		1	1	0
Total Group A Offenses	237	142	90	8
Total Group A Orichaea	L 237	172	30	



Dayton Police Department - 2012

2011 Population Estimate	7,248
Offense Overview	
Offense Total	640
Number Cleared	309
Percent Cleared	48.28 %
Group A Crimes per 100,000 population	8,830.0
Arrest Overview	
Total Arrests	564
Adult Arrests	526
Juvenile Arrests	38
Unknown Age	0
Arrests per 100,000 population	7,781.5
Average number offenses/incident	1.11

Domestic Violence Victims		
Offense	Reported	Cleared
Murder	0	0
Aggravated Assault	3	2
Simple Assault	48	44
Intimidation	1	1
Stalking	0	0
Forcible Rape	2	0
Forcible Sodomy	0	0
Sexual Assault W/Object	0	0
Forcible Fondling	0	0
Incest	0	0
Statutory Rape	0	0
Kidnapping/Abduction	0	0
Total	54	47

TIBRS Group B Arrests		
Offense	Adult	Juvenile
Bad Checks	0	0
Curfew/Vagrancy	0	0
Disorderly Conduct	20	14
DUI	49	1
Drunkenness	125	2
Family-Non Violent	3	0
Liquor Law Violations	31	5
Peeping Tom	0	0
Runaway	0	3
Trespass	7	0
All Other Offenses	9	1
Total Group B	244	26

	Offenses		Arrests	
TIBRS Group A Offenses	Reported	Cleared	Adult	Juvenile
Crimes Against Persons				
Murder	0	0	0	0
Negligent Manslaughter	0	0	0	0
Kidnapping/Abduction	0	0	0	0
Forcible Rape	2	0	0	0
Forcible Sodomy	0	0	0	0
Sexual Assault W/Object	0	0	0	0
Forcible Fondling	0	0	0	0
Incest	0	0	0	0
Statutory Rape	0	0	0	0
Aggravated Assault	20	17	12	0
Simple Assault	90	69	60	4
Intimidation	2	2	2	0
Stalking	0	0	0	0
Crimes Against Property				
Arson	0	0	0	0
Bribery	0	0	0	0
Burglary	56	5	7	0
Counterfeiting/Forgery	18	4	4	0
Destruction/Damage/Vandalism	66	12	6	3
Embezzlement	3	3	3	0
Extortion/Blackmail	0	0	0	0
Fraud - False Pretenses	9	5	4	0
Fraud - Credit Card/ATM	14	6	8	1
Fraud - Impersonation	0	0	0	0
Fraud - Welfare	0	0	0	0
Fraud - Wire	1	0	0	0
Motor Vehicle Theft	26	7	7	0
Robbery	4	1	2	0
Stolen Property Offenses	0	0	0	0
Theft - Pocket-picking	0	0	0	0
Theft - Purse Snatching	0	0	0	0
Theft - Shoplifting	69	42	42	2
Theft From Building	43	12	10	1
Theft From Coin Machine	2	0	0	0
Theft From Motor Vehicle	39	8	3	0
Theft of Motor Vehicle Parts	18	0	0	0
Theft - All Other Larceny	53	12	12	1
Crimes Against Society				
Drug/Narcotic Violations	57	57	74	0
Drug/Narcotic Equipment Violations	43	43	23	0
Gambling - Betting/Wagering	0	0	0	0
Gambling - Operating/Promoting	0	0	0	0
Gambling - Equipment Violations	0	0	0	0
Gambling - Sports Tampering	0	0	0	0
Pornography/Obscene Material	0	0	0	0
Prostitution	0	0	0	0
Prostitution Assisting/Promoting	0	0	0	0
Weapon Law Violations	5	4	3	0
Total Group A Offenses	640	309	282	12
Total Group A Offenses	l 040	309	202	l 14



Decatur Police Department - 2012

2011 Population Estimate	1,596
Offense Overview	
Offense Total	121
Number Cleared	59
Percent Cleared	48.76 %
Group A Crimes per 100,000 population	7,581.5
Arrest Overview	
Total Arrests	62
Adult Arrests	62
Juvenile Arrests	0
Unknown Age	0
Arrests per 100,000 population	3,884.7
Average number offenses/incident	1.16

Domestic Violence Victims		
Offense	Reported	Cleared
Murder	0	0
Aggravated Assault	3	1
Simple Assault	12	7
Intimidation	3	1
Stalking	0	0
Forcible Rape	0	0
Forcible Sodomy	0	0
Sexual Assault W/Object	0	0
Forcible Fondling	0	0
Incest	0	0
Statutory Rape	0	0
Kidnapping/Abduction	0	0
Total	18	9

TIBRS Group B Arrests		
Offense	Adult	Juvenile
Bad Checks	0	0
Curfew/Vagrancy	0	0
Disorderly Conduct	0	0
DUI	8	0
Drunkenness	1	0
Family-Non Violent	0	0
Liquor Law Violations	0	0
Peeping Tom	0	0
Runaway	0	0
Trespass	0	0
All Other Offenses	1	0
Total Group B	10	0

	Offenses		Arrests	
TIBRS Group A Offenses	Reported	Cleared	Adult	Juvenile
Crimes Against Persons				
Murder	0	0	0	0
Negligent Manslaughter	0	0	0	0
Kidnapping/Abduction	0	0	0	0
Forcible Rape	0	0	0	0
Forcible Sodomy	0	0	0	0
Sexual Assault W/Object	0	0	0	0
Forcible Fondling	0	0	0	0
Incest	0	0	0	0
Statutory Rape	0	0	0	0
Aggravated Assault	9	1	1	0
Simple Assault	16	7	6	0
Intimidation	4	1	1	0
Stalking	0	0	0	0
Crimes Against Property				
Arson	0	0	0	0
Bribery	0	0	0	0
Burglary	10	1	0	0
Counterfeiting/Forgery	0	0	0	0
Destruction/Damage/Vandalism	4	2	2	0
Embezzlement	0	0	0	0
Extortion/Blackmail	0	0	0	0
Fraud - False Pretenses	0	0	0	0
Fraud - Credit Card/ATM	0	0	0	0
Fraud - Impersonation		1	1	0
Fraud - Welfare	0	0	0	0
Fraud - Wire		0	0	0
Motor Vehicle Theft	4	1	1	0
Robbery	1	0	0	0
Stolen Property Offenses	0	0	0	0
Theft - Pocket-picking		0	0	0
Theft - Purse Snatching		0	0	0
Theft - Shoplifting	'	9	9	0
Theft From Building	15	2	2	0
Theft From Coin Machine	0	0	0	0
Theft From Motor Vehicle	4	0	0	0
Theft of Motor Vehicle Parts	3	0	0	0
Theft - All Other Larceny	4	0	0	0
Crimes Against Society	-	Ü	Ü	O O
Drug/Narcotic Violations	21	21	22	0
Drug/Narcotic Equipment Violations	10	10	6	0
Gambling - Betting/Wagering	0	0	0	0
Gambling - Operating/Promoting		0	0	0
Gambling - Equipment Violations		0	0	0
Gambling - Sports Tampering		0	0	0
		0		0
Pornography/Obscene Material			0	0
Prostitution Assisting/Promoting	0	0	0	
Prostitution Assisting/Promoting	0	0	0	0
Weapon Law Violations	3	3	1	0
Total Group A Offenses	121	59	52	0



Decaturville Police Department - 2012

2011 Population Estimate	863
Offense Overview	
Offense Total	38
Number Cleared	16
Percent Cleared	42.11 %
Group A Crimes per 100,000 population	4,403.2
Arrest Overview	
Total Arrests	22
Adult Arrests	21
Juvenile Arrests	1
Unknown Age	0
Arrests per 100,000 population	2,549.2
Average number offenses/incident	1.06

Domestic Violence Victims		
Offense	Reported	Cleared
Murder	0	0
Aggravated Assault	2	2
Simple Assault	1	1
Intimidation	1	0
Stalking	0	0
Forcible Rape	0	0
Forcible Sodomy	0	0
Sexual Assault W/Object	0	0
Forcible Fondling	0	0
Incest	0	0
Statutory Rape	0	0
Kidnapping/Abduction	0	0
Total	4	3

TIBRS Group B Arrests		
Offense	Adult	Juvenile
Bad Checks	2	0
Curfew/Vagrancy	0	0
Disorderly Conduct	1	o
DUI	1	o
Drunkenness	1	o
Family-Non Violent	0	0
Liquor Law Violations	0	o
Peeping Tom	0	0
Runaway	0	0
Trespass	1	0
All Other Offenses	2	0
Total Group B	8	0

	Offenses		Arrests	
TIBRS Group A Offenses	Reported	Cleared	Adult	Juvenile
Crimes Against Persons				
Murder	0	0	0	0
Negligent Manslaughter	0	0	0	0
Kidnapping/Abduction	0	0	0	0
Forcible Rape	0	0	0	0
Forcible Sodomy	0	0	0	0
Sexual Assault W/Object	0	0	0	0
Forcible Fondling	0	0	0	0
Incest	0	0	0	0
Statutory Rape	0	0	0	0
Aggravated Assault	3	2	2	0
Simple Assault	5	3	2	0
Intimidation	6	0	0	0
Stalking	0	0	0	0
Crimes Against Property				
Arson	0	0	0	0
Bribery	0	0	0	0
Burglary	7	3	2	1
Counterfeiting/Forgery	1	1	1	0
Destruction/Damage/Vandalism	4	0	0	0
Embezzlement	0	0	0	0
Extortion/Blackmail	0	0	0	0
Fraud - False Pretenses	1	1	1	0
Fraud - Credit Card/ATM	0	0	0	0
Fraud - Impersonation	0	0	0	0
Fraud - Welfare	0	0	0	0
Fraud - Wire	0	0	0	0
Motor Vehicle Theft	2	2	1	0
Robbery	0	0	0	0
Stolen Property Offenses	0	0	0	0
Theft - Pocket-picking	0	0	0	0
Theft - Purse Snatching	0	0	0	0
Theft - Shoplifting	1	1	1	0
Theft From Building	1	0	0	0
Theft From Coin Machine	0	0	0	0
Theft From Motor Vehicle	1	0	0	0
Theft of Motor Vehicle Parts	0	0	0	0
Theft - All Other Larceny	4	1	1	0
Crimes Against Society				
Drug/Narcotic Violations	2	2	2	0
Drug/Narcotic Equipment Violations	0	0	0	0
Gambling - Betting/Wagering	0	0	0	0
Gambling - Operating/Promoting	0	0	0	0
Gambling - Equipment Violations	0	0	0	0
Gambling - Sports Tampering	0	0	0	0
Pornography/Obscene Material		0	0	0
Prostitution		0	0	0
Prostitution Assisting/Promoting		0	0	0
Weapon Law Violations		0	0	0
Total Group A Offenses	38	16	13	1
		. •		<u> </u>



Decherd Police Department - 2012

2011 Population Estimate	2,354
Offense Overview	
Offense Total	183
Number Cleared	87
Percent Cleared	47.54 %
Group A Crimes per 100,000 population	7,774.0
Arrest Overview	
Total Arrests	140
Adult Arrests	135
Juvenile Arrests	5
Unknown Age	0
Arrests per 100,000 population	5,947.3
Average number offenses/incident	1.17

Domestic Violence Victims		
Offense	Reported	Cleared
Murder	0	0
Aggravated Assault	5	3
Simple Assault	25	17
Intimidation	3	0
Stalking	0	0
Forcible Rape	0	0
Forcible Sodomy	0	0
Sexual Assault W/Object	0	0
Forcible Fondling	0	0
Incest	0	0
Statutory Rape	0	0
Kidnapping/Abduction	0	0
Total	33	20

TIBRS Group B Arrests		
Offense	Adult	Juvenile
Bad Checks	0	0
Curfew/Vagrancy	0	1
Disorderly Conduct	1	0
DUI	46	0
Drunkenness	5	0
Family-Non Violent	0	0
Liquor Law Violations	8	2
Peeping Tom	0	0
Runaway	0	0
Trespass	2	0
All Other Offenses	6	0
Total Group B	68	3

	Offer	nses	Arre	ests
TIBRS Group A Offenses	Reported	Cleared	Adult	Juvenile
Crimes Against Persons				
Murder	0	0	0	0
Negligent Manslaughter	0	0	0	0
Kidnapping/Abduction	0	0	0	0
Forcible Rape	2	0	0	0
Forcible Sodomy	0	0	0	0
Sexual Assault W/Object	0	0	0	0
Forcible Fondling	0	0	0	0
Incest	0	0	0	0
Statutory Rape	0	0	0	0
Aggravated Assault	8	4	3	0
Simple Assault	28	17	17	0
Intimidation	11	1	1	0
Stalking	0	0	0	0
Crimes Against Property				
Arson	0	0	0	0
Bribery	0	0	0	0
Burglary	24	3	2	1
Counterfeiting/Forgery	4	0	0	0
Destruction/Damage/Vandalism	14	1	1	0
Embezzlement	0	0	0	0
Extortion/Blackmail	0	0	0	0
Fraud - False Pretenses	4	0	0	0
Fraud - Credit Card/ATM	2	0	0	0
Fraud - Impersonation	3	3	3	0
Fraud - Welfare	0	0	0	0
Fraud - Wire	0	0	0	0
Motor Vehicle Theft	6	1	1	0
Robbery	1	0	0	0
Stolen Property Offenses	1	1	0	0
Theft - Pocket-picking	0	0	0	0
Theft - Purse Snatching	0	0	0	0
Theft - Shoplifting	5	5	6	0
Theft From Building	11	2	1	0
Theft From Coin Machine	0	0	0	0
Theft From Motor Vehicle	1	0	0	0
Theft of Motor Vehicle Parts	1	0	0	0
Theft - All Other Larceny	8	0	0	0
Crimes Against Society				
Drug/Narcotic Violations	30	30	28	1
Drug/Narcotic Equipment Violations	18	18	3	0
Gambling - Betting/Wagering	0	0	0	0
Gambling - Operating/Promoting	0	0	0	0
Gambling - Equipment Violations	0	0	0	0
Gambling - Sports Tampering	0	0	0	0
Pornography/Obscene Material	0	0	0	0
Prostitution	0	0	0	0
Prostitution Assisting/Promoting	0	0	0	0
Weapon Law Violations	1	1	1	0
Total Group A Offenses	183	87	67	2



Dickson Police Department - 2012

2011 Population Estimate	14,659
Offense Overview	
Offense Total	1,748
Number Cleared	1,030
Percent Cleared	58.92 %
Group A Crimes per 100,000 population	11,924.4
Arrest Overview	
Total Arrests	1,902
Adult Arrests	1,796
Juvenile Arrests	106
Unknown Age	0
Arrests per 100,000 population	12,975.0
Average number offenses/incident	1.09

Domestic Violence Victims		
Offense	Reported	Cleared
Murder	1	0
Aggravated Assault	24	24
Simple Assault	165	151
Intimidation	82	69
Stalking	2	1
Forcible Rape	1	1
Forcible Sodomy	0	0
Sexual Assault W/Object	0	0
Forcible Fondling	2	1
Incest	0	0
Statutory Rape	0	0
Kidnapping/Abduction	1	1
Total	278	248

TIBRS Group B Arrests		
Offense	Adult	Juvenile
Bad Checks	0	0
Curfew/Vagrancy	0	9
Disorderly Conduct	23	0
DUI	97	0
Drunkenness	79	0
Family-Non Violent	6	0
Liquor Law Violations	1	0
Peeping Tom	0	0
Runaway	0	5
Trespass	12	0
All Other Offenses	894	22
Total Group B	1,112	36

	Offenses		Arrests	
TIBRS Group A Offenses	Reported	Cleared	Adult	Juvenile
Crimes Against Persons				
Murder	1	0	0	0
Negligent Manslaughter	0	0	0	О
Kidnapping/Abduction	1	1	1	О
Forcible Rape	7	3	1	0
Forcible Sodomy	0	0	0	0
Sexual Assault W/Object	0	0	0	О
Forcible Fondling	7	4	2	0
Incest	0	0	0	О
Statutory Rape	0	0	0	О
Aggravated Assault	50	43	38	О
Simple Assault	258	226	125	11
Intimidation	152	116	50	0
Stalking	10	6	2	О
Crimes Against Property				
Arson	1	0	0	0
Bribery	0	0	0	0
Burglary	98	21	12	1
Counterfeiting/Forgery	54	19	12	o
Destruction/Damage/Vandalism	153	49	18	9
Embezzlement	12	9	6	o
Extortion/Blackmail	1	1	1	О
Fraud - False Pretenses	44	24	21	0
Fraud - Credit Card/ATM	27	3	2	0
Fraud - Impersonation	34	17	11	0
Fraud - Welfare	0	0	0	0
Fraud - Wire	5	0	0	0
Motor Vehicle Theft	22	9	5	0
Robbery	1	0	0	0
Stolen Property Offenses	3	2	2	0
Theft - Pocket-picking	1	0	4	0
Theft - Purse Snatching	1	0	0	0
Theft - Shoplifting	252	216	202	31
Theft From Building	166	60	24	o
Theft From Coin Machine	1	0	0	o
Theft From Motor Vehicle	90	15	5	О
Theft of Motor Vehicle Parts	43	3	0	o
Theft - All Other Larceny	88	23	15	О
Crimes Against Society				
Drug/Narcotic Violations	98	95	79	14
Drug/Narcotic Equipment Violations	59	57	39	4
Gambling - Betting/Wagering	0	0	0	0
Gambling - Operating/Promoting	0	0	0	О
Gambling - Equipment Violations	0	0	0	О
Gambling - Sports Tampering	0	0	0	О
Pornography/Obscene Material	0	0	0	0
Prostitution	1	1	4	0
Prostitution Assisting/Promoting	0	0	0	0
Weapon Law Violations	7	7	3	0
Total Group A Offenses	1,748	1,030	684	70



Dover Police Department - 2012

2011 Population Estimate	1,404
Offense Overview	
Offense Total	92
Number Cleared	44
Percent Cleared	47.83 %
Group A Crimes per 100,000 population	6,552.7
Arrest Overview	
Total Arrests	47
Adult Arrests	46
Juvenile Arrests	1
Unknown Age	0
Arrests per 100,000 population	3,347.6
Average number offenses/incident	1.30

Domestic Violence Victims		
Offense	Reported	Cleared
Murder	0	0
Aggravated Assault	1	0
Simple Assault	14	9
Intimidation	0	0
Stalking	0	0
Forcible Rape	0	0
Forcible Sodomy	0	0
Sexual Assault W/Object	0	0
Forcible Fondling	0	0
Incest	0	0
Statutory Rape	0	0
Kidnapping/Abduction	0	0
Total	15	9

TIBRS Group B Arrests		
Offense	Adult	Juvenile
Bad Checks	0	0
Curfew/Vagrancy	0	0
Disorderly Conduct	1	0
DUI	9	0
Drunkenness	1	0
Family-Non Violent	0	0
Liquor Law Violations	1	0
Peeping Tom	0	0
Runaway	0	0
Trespass	1	0
All Other Offenses	4	0
Total Group B	17	0

	Offenses		Arrests	
TIBRS Group A Offenses	Reported	Cleared	Adult	Juvenile
Crimes Against Persons				
Murder	0	0	0	0
Negligent Manslaughter	0	0	0	0
Kidnapping/Abduction	0	0	0	0
Forcible Rape	0	0	0	0
Forcible Sodomy	0	0	0	0
Sexual Assault W/Object	0	0	0	0
Forcible Fondling	1	0	0	0
Incest	0	0	0	0
Statutory Rape	0	0	0	0
Aggravated Assault	5	4	3	0
Simple Assault	17	11	7	1
Intimidation	3	0	0	0
Stalking	0	0	0	0
Crimes Against Property				
Arson	1	1	0	0
Bribery	0	0	0	0
Burglary	5	2	1	0
Counterfeiting/Forgery	3	0	0	0
Destruction/Damage/Vandalism	9	2	0	0
Embezzlement		0	0	0
Extortion/Blackmail		0	0	0
Fraud - False Pretenses	2	0	0	0
Fraud - Credit Card/ATM	1	0	0	
Fraud - Impersonation		0	0	0
Fraud - Welfare		0	0	0
Fraud - Wire		0	0	0
Motor Vehicle Theft		5	4	0
	6			0
Robbery		0	0	
Stolen Property Offenses	0	0	0	0
Theft - Pocket-picking	0	0	0	0
Theft - Purse Snatching	0	0	0	0
Theft - Shoplifting	8	4	3	0
Theft From Building	3	0	0	0
Theft From Coin Machine	1	0	0	0
Theft From Motor Vehicle	4	0	0	0
Theft of Motor Vehicle Parts	0	0	0	0
Theft - All Other Larceny	8	2	2	0
Crimes Against Society				^
Drug/Narcotic Violations	8	8	8	0
Drug/Narcotic Equipment Violations	5	5	1	0
Gambling - Betting/Wagering	0	0	0	0
Gambling - Operating/Promoting	0	0	0	0
Gambling - Equipment Violations	0	0	0	0
Gambling - Sports Tampering	0	0	0	0
Pornography/Obscene Material	0	0	0	0
Prostitution	0	0	0	0
Prostitution Assisting/Promoting	0	0	0	0
Weapon Law Violations	0	0	0	0
Total Group A Offenses	92	44	29	1



Dresden Police Department - 2012

2011 Population Estimate	3,002
Offense Overview	
Offense Total	196
Number Cleared	94
Percent Cleared	47.96 %
Group A Crimes per 100,000 population	6,529.0
Arrest Overview	
Total Arrests	150
Adult Arrests	136
Juvenile Arrests	14
Unknown Age	0
Arrests per 100,000 population	4,996.7
Average number offenses/incident	1.07

Domestic Violence Victims		
Offense	Reported	Cleared
Murder	0	0
Aggravated Assault	2	1
Simple Assault	13	10
Intimidation	0	0
Stalking	0	0
Forcible Rape	0	0
Forcible Sodomy	0	0
Sexual Assault W/Object	0	0
Forcible Fondling	0	0
Incest	0	0
Statutory Rape	0	0
Kidnapping/Abduction	0	0
Total	15	11

TIBRS Group B Arrests		
Offense	Adult	Juvenile
Bad Checks	0	0
Curfew/Vagrancy	0	1
Disorderly Conduct	4	1
DUI	21	1
Drunkenness	11	0
Family-Non Violent	0	0
Liquor Law Violations	5	1
Peeping Tom	0	0
Runaway	0	1
Trespass	1	0
All Other Offenses	9	0
Total Group B	51	5

	Offer	ises	Arrests		
TIBRS Group A Offenses	Reported	Cleared	Adult	Juvenile	
Crimes Against Persons					
Murder	0	0	0	0	
Negligent Manslaughter	0	0	0	0	
Kidnapping/Abduction	0	0	0	0	
Forcible Rape	0	0	0	0	
Forcible Sodomy	0	0	0	0	
Sexual Assault W/Object	0	0	0	0	
Forcible Fondling	0	0	0	0	
Incest	0	0	0	0	
Statutory Rape	0	0	0	0	
Aggravated Assault	4	3	3	0	
Simple Assault	28	15	11	2	
Intimidation	3	0	0	0	
Stalking	0	0	0	0	
Crimes Against Property					
Arson	1	0	0	0	
Bribery	0	0	0	0	
Burglary	18	1	2	0	
Counterfeiting/Forgery	0	0	0	0	
Destruction/Damage/Vandalism	17	2	1	5	
Embezzlement	1	0	0	0	
Extortion/Blackmail	0	0	0	0	
Fraud - False Pretenses	6	1	1	0	
Fraud - Credit Card/ATM	1	0	0	0	
Fraud - Impersonation	2	0	0	0	
Fraud - Welfare	0	0	0	0	
Fraud - Wire	0	0	0	0	
Motor Vehicle Theft	2	1	1	0	
Robbery	0	0	0	0	
Stolen Property Offenses	0	0	0	0	
Theft - Pocket-picking	0	0	0	0	
Theft - Purse Snatching	0	0	0	0	
Theft - Shoplifting	8	7	6	1	
Theft From Building	17	0	0	0	
Theft From Coin Machine	3	0	0	0	
Theft From Motor Vehicle	10	4	9	0	
Theft of Motor Vehicle Parts	0	0	0	0	
Theft - All Other Larceny	16	1	1	0	
Crimes Against Society					
Drug/Narcotic Violations	45	45	47	1	
Drug/Narcotic Equipment Violations	14	14	3	0	
Gambling - Betting/Wagering	0	0	0	0	
Gambling - Operating/Promoting	0	0	0	0	
Gambling - Equipment Violations	0	0	0	0	
Gambling - Sports Tampering	0	0	0	0	
Pornography/Obscene Material	0	0	0	0	
Prostitution	0	0	0	0	
Prostitution Assisting/Promoting	0	0	0	0	
Weapon Law Violations	0	0	0	0	
Total Group A Offenses	196	94	85	9	



Dunlap Police Department - 2012

2011 Population Estimate	4,893
Offense Overview	
Offense Total	469
Number Cleared	260
Percent Cleared	55.44 %
Group A Crimes per 100,000 population	9,585.1
Arrest Overview	
Total Arrests	510
Adult Arrests	495
Juvenile Arrests	15
Unknown Age	0
Arrests per 100,000 population	10,423.1
Average number offenses/incident	1.05

Domestic Violence Victims		
Offense	Reported	Cleared
Murder	0	0
Aggravated Assault	9	9
Simple Assault	48	44
Intimidation	7	4
Stalking	0	0
Forcible Rape	1	1
Forcible Sodomy	0	0
Sexual Assault W/Object	0	0
Forcible Fondling	0	0
Incest	0	0
Statutory Rape	0	0
Kidnapping/Abduction	0	0
Total	65	58

TIBRS Group B Arrests		
Offense	Adult	Juvenile
Bad Checks	0	0
Curfew/Vagrancy	0	0
Disorderly Conduct	28	1
DUI	40	0
Drunkenness	37	0
Family-Non Violent	0	0
Liquor Law Violations	12	0
Peeping Tom	0	0
Runaway	0	0
Trespass	8	0
All Other Offenses	128	0
Total Group B	253	1

	Offenses		Arrests	
TIBRS Group A Offenses	Reported	Cleared	Adult	Juvenile
Crimes Against Persons				
Murder	0	0	0	0
Negligent Manslaughter	0	0	0	0
Kidnapping/Abduction	0	0	0	0
Forcible Rape	1	1	1	0
Forcible Sodomy	0	0	0	0
Sexual Assault W/Object	0	0	0	0
Forcible Fondling	5	2	2	0
Incest	0	0	0	0
Statutory Rape	1	1	1	0
Aggravated Assault	20	18	11	2
Simple Assault	59	52	50	1
Intimidation	14	5	5	0
Stalking	0	0	0	0
Crimes Against Property				
Arson	1	0	0	0
Bribery	0	0	0	0
Burglary	54	9	9	0
Counterfeiting/Forgery	16	4	4	0
Destruction/Damage/Vandalism	46	6	4	2
Embezzlement	0	0	0	0
Extortion/Blackmail	0	0	0	0
Fraud - False Pretenses	8	6	5	0
Fraud - Credit Card/ATM	2	1	1	0
Fraud - Impersonation	2	1	1	0
Fraud - Welfare	0	0	0	0
Fraud - Wire	0	0	0	0
Motor Vehicle Theft	15	7	7	0
Robbery	2	0	0	0
Stolen Property Offenses	0	0	0	0
Theft - Pocket-picking	3	1	1	0
Theft - Purse Snatching	5	0	0	0
Theft - Shoplifting	101	96	100	4
Theft From Building	46	14	13	2
Theft From Coin Machine	1	0	0	0
Theft From Motor Vehicle	17	2	1	1
Theft of Motor Vehicle Parts	4	0	0	0
Theft - All Other Larceny	14	3	3	0
Crimes Against Society				
Drug/Narcotic Violations	21	20	18	2
Drug/Narcotic Equipment Violations	8	8	4	0
Gambling - Betting/Wagering	0	0	0	0
Gambling - Operating/Promoting	0	0	0	0
Gambling - Equipment Violations	0	0	0	0
Gambling - Sports Tampering	0	0	0	0
Pornography/Obscene Material	0	0	0	0
Prostitution	0	0	0	0
Prostitution Assisting/Promoting	0	0	0	0
Weapon Law Violations	3	3	1	0
Total Group A Offenses	469	260	242	14



Dyer Police Department - 2012

2011 Population Estimate	2,353
Offense Overview	
Offense Total	87
Number Cleared	30
Percent Cleared	34.48 %
Group A Crimes per 100,000 population	3,697.4
Arrest Overview	
Total Arrests	37
Adult Arrests	35
Juvenile Arrests	2
Unknown Age	0
Arrests per 100,000 population	1,572.5
Average number offenses/incident	1.04

Domestic Violence Victims		
Offense	Reported	Cleared
Murder	0	0
Aggravated Assault	2	2
Simple Assault	19	11
Intimidation	4	0
Stalking	0	0
Forcible Rape	0	0
Forcible Sodomy	0	0
Sexual Assault W/Object	0	0
Forcible Fondling	0	0
Incest	0	0
Statutory Rape	0	0
Kidnapping/Abduction	0	0
Total	25	13

TIBRS Group B Arrests		
Offense	Adult	Juvenile
Bad Checks	0	0
Curfew/Vagrancy	0	0
Disorderly Conduct	2	o
DUI	4	1
Drunkenness	0	o
Family-Non Violent	0	0
Liquor Law Violations	0	o
Peeping Tom	0	0
Runaway	0	1
Trespass	2	0
All Other Offenses	4	0
Total Group B	12	2

	Offenses		Arrests	
TIBRS Group A Offenses	Reported	Cleared	Adult	Juvenile
Crimes Against Persons				
Murder	0	0	0	0
Negligent Manslaughter	0	0	0	0
Kidnapping/Abduction	0	0	0	0
Forcible Rape	0	0	0	0
Forcible Sodomy	0	0	0	0
Sexual Assault W/Object	0	0	0	0
Forcible Fondling	0	0	0	0
Incest	0	0	0	0
Statutory Rape	0	0	0	0
Aggravated Assault	4	3	2	0
Simple Assault	21	12	8	0
Intimidation	6	0	0	0
Stalking	0	0	0	0
Crimes Against Property				
Arson	0	0	0	0
Bribery	0	0	0	0
Burglary	13	0	0	0
Counterfeiting/Forgery	2	1	1	0
Destruction/Damage/Vandalism	7	1	1	0
Embezzlement	0	0	0	0
Extortion/Blackmail	0	0	0	0
Fraud - False Pretenses	2	1	1	0
Fraud - Credit Card/ATM	0	0	0	0
Fraud - Impersonation	1	1	1	0
Fraud - Welfare	0	0	0	0
Fraud - Wire	0	0	0	0
Motor Vehicle Theft	2	0	0	0
Robbery	0	0	0	0
Stolen Property Offenses	0	0	0	0
Theft - Pocket-picking	0	0	0	0
Theft - Purse Snatching	2	2	1	0
Theft - Shoplifting	5	4	4	0
Theft From Building	11	2	2	0
Theft From Coin Machine	0	0	0	0
Theft From Motor Vehicle	5	0	0	0
Theft of Motor Vehicle Parts	1	0	0	0
Theft - All Other Larceny	3	1	0	0
Crimes Against Society				
Drug/Narcotic Violations	2	2	2	0
Drug/Narcotic Equipment Violations	0	0	0	0
Gambling - Betting/Wagering	0	0	0	0
Gambling - Operating/Promoting	0	0	0	0
Gambling - Equipment Violations	0	0	0	0
Gambling - Sports Tampering	0	0	0	0
Pornography/Obscene Material	0	0	0	0
Prostitution	0	0	0	0
Prostitution Assisting/Promoting	0	0	0	0
Weapon Law Violations	0	0	0	0
Total Group A Offenses	87	30	23	0



Dyersburg Police Department - 2012

2011 Population Estimate	17,082
Offense Overview	
Offense Total	3,349
Number Cleared	1,032
Percent Cleared	30.82 %
Group A Crimes per 100,000 population	19,605.4
Arrest Overview	
Total Arrests	2,081
Adult Arrests	1,791
Juvenile Arrests	290
Unknown Age	0
Arrests per 100,000 population	12,182.4
Average number offenses/incident	1.16

Domestic Violence Victims		
Offense	Reported	Cleared
Murder	0	0
Aggravated Assault	71	46
Simple Assault	465	232
Intimidation	41	10
Stalking	0	0
Forcible Rape	2	0
Forcible Sodomy	0	0
Sexual Assault W/Object	0	0
Forcible Fondling	4	0
Incest	0	0
Statutory Rape	0	0
Kidnapping/Abduction	6	4
Total	589	292

TIBRS Group B Arrests		
Offense	Adult	Juvenile
Bad Checks	2	0
Curfew/Vagrancy	0	20
Disorderly Conduct	68	25
DUI	66	0
Drunkenness	141	5
Family-Non Violent	1	0
Liquor Law Violations	51	16
Peeping Tom	0	0
Runaway	0	25
Trespass	34	7
All Other Offenses	672	66
Total Group B	1,035	164

	Offenses		Arrests	
TIBRS Group A Offenses	Reported	Cleared	Adult	Juvenile
Crimes Against Persons				
Murder	0	0	0	0
Negligent Manslaughter	0	0	0	0
Kidnapping/Abduction	7	4	3	0
Forcible Rape	7	1	0	0
Forcible Sodomy	2	1	0	1
Sexual Assault W/Object	0	0	0	0
Forcible Fondling	17	0	0	0
Incest	0	0	0	0
Statutory Rape	2	0	0	0
Aggravated Assault	157	81	50	10
Simple Assault	825	300	222	23
Intimidation	159	25	11	3
Stalking	0	0	0	0
Crimes Against Property				
Arson	3	0	0	0
Bribery	0	0	0	0
Burglary	270	28	13	5
Counterfeiting/Forgery	52	12	6	0
Destruction/Damage/Vandalism	423	58	20	19
Embezzlement	9	0	0	0
Extortion/Blackmail	0	0	0	0
Fraud - False Pretenses	69	11	13	0
Fraud - Credit Card/ATM	30	7	5	0
Fraud - Impersonation	31	15	11	1
Fraud - Welfare	0	0	0	0
Fraud - Wire	0	0	0	0
Motor Vehicle Theft	26	9	7	1
Robbery	20	3	3	0
Stolen Property Offenses	0	0	0	0
Theft - Pocket-picking	1	0	0	0
Theft - Purse Snatching	1	0	0	0
Theft - Shoplifting	228	131	128	37
Theft From Building	149	6	2	4
Theft From Coin Machine	0	0	0	0
Theft From Motor Vehicle	141	15	10	4
Theft of Motor Vehicle Parts	53	0	0	0
Theft - All Other Larceny	293	33	19	9
Crimes Against Society				
Drug/Narcotic Violations	315	244	202	8
Drug/Narcotic Equipment Violations	43	37	27	0
Gambling - Betting/Wagering	0	0	0	0
Gambling - Operating/Promoting	0	0	0	0
Gambling - Equipment Violations	0	0	0	0
Gambling - Sports Tampering	0	0	0	0
Pornography/Obscene Material	1	0	0	0
Prostitution	1	0	0	0
Prostitution Assisting/Promoting	2	0	0	0
Weapon Law Violations	12	11	4	1
Total Group A Offenses	3,349	1,032	756	126



Eagleville Police Department - 2012

2011 Population Estimate	618
Offense Overview	
Offense Total	13
Number Cleared	6
Percent Cleared	46.15 %
Group A Crimes per 100,000 population	2,103.6
Arrest Overview	
Total Arrests	3
Adult Arrests	3
Juvenile Arrests	0
Unknown Age	0
Arrests per 100,000 population	485.4
Average number offenses/incident	1.44

Domestic Violence Victims		
Offense	Reported	Cleared
Murder	0	0
Aggravated Assault	0	0
Simple Assault	0	0
Intimidation	0	0
Stalking	0	0
Forcible Rape	0	0
Forcible Sodomy	0	0
Sexual Assault W/Object	0	0
Forcible Fondling	0	0
Incest	0	0
Statutory Rape	0	0
Kidnapping/Abduction	0	0
Total	0	0

TIBRS Group B Arrests		
Offense	Adult	Juvenile
Bad Checks	0	0
Curfew/Vagrancy	0	0
Disorderly Conduct	0	o
DUI	0	o
Drunkenness	0	o
Family-Non Violent	0	0
Liquor Law Violations	0	o
Peeping Tom	0	0
Runaway	0	o
Trespass	0	o
All Other Offenses	0	0
Total Group B	0	0

Murder 0 0 0 0 Negligent Manslaughter 0 0 0 0 Kidnapping/Abduction 0 0 0 0 Forcible Rape 0 0 0 0 0 Forcible Rodomy 0		Offenses		Arrests	
Murder 0 0 0 0 Negligent Manslaughter 0 0 0 0 Kidnapping/Abduction 0 0 0 0 Forcible Rape 0 0 0 0 0 Forcible Sodomy 0	TIBRS Group A Offenses	Reported	Cleared	Adult	Juvenile
Negligent Manslaughter Kidnapping/Abduction Forcible Rape O O O Forcible Sodomy O Sexual Assault W/Object O Forcible Fondling O Incest Statutory Rape O Aggravated Assault O Simple Assault O O Stallking O Crimes Against Property Arson Bribery O Burglary O Counterfeiting/Forgery O Destruction/Damage/Vandalism Embezzlement Extortion/Blackmail O Fraud - False Pretenses Fraud - Welfare Fraud - Wire Motor Vehicle Theft Motor Vehicle Theft Motor Vehicle Parts Theft - Pocket-picking Theft - Porse Salatching Theft - Porse Salatching Theft - Porse Salating/Promoting Gambling - Sports Tampering Promography/Obscene Material Prostitution O Crimes Against Society O O O O O O O O O O O O O	Crimes Against Persons				
Kidnapping/Abduction 0	Murder	0	0	0	0
Forcible Rape Forcible Sodomy Forcible Sodomy Forcible Sodomy Forcible Sodomy Forcible Fondling Fondli	Negligent Manslaughter	0	0	0	0
Forcible Sodomy Sexual Assault W/Object Forcible Fondling Incest Statutory Rape O	Kidnapping/Abduction	0	0	0	0
Sexual Assault W/Object 0 0 0 0 Forcible Fondling 0 0 0 0 Incest 0 0 0 0 Statutory Rape 0 0 0 0 Aggravated Assault 0 0 0 0 Simple Assault 0 0 0 0 Intimidation 0 0 0 0 Stalking 0 0 0 0 Crimes Against Property 0 0 0 0 Arson 0 0 0 0 0 Bribery 0 0 0 0 0 0 Burglary 0 0 0 0 0 0 0 Counterfeiting/Forgery 0 0 0 0 0 0 0 0 0 0 0 0 0 0 0 0 0 0 0 <	Forcible Rape	0	0	0	0
Forcible Fondling	Forcible Sodomy	0	0	0	0
Incest	Sexual Assault W/Object	0	0	0	0
Incest	Forcible Fondling	0	0	0	0
Aggravated Assault 0 0 0 0 0 0 0 0 0 0 0 0 0 0 0 0 0 0 0	_	0	0	0	0
Aggravated Assault 0 0 0 0 0 0 0 0 0 0 0 0 0 0 0 0 0 0 0	Statutory Rape	0	0	0	0
Simple Assault 0		0	0	0	0
Intimidation					0
Stalking 0 0 0 0 Crimes Against Property 0 0 0 0 Arson 0 0 0 0 0 Bribery 0 0 0 0 0 0 Burglary 0	'				0
Crimes Against Property Arson 0 0 0 0 Bribery 0 0 0 0 Burglary 0 0 0 0 Counterfeiting/Forgery 0 0 0 0 Destruction/Damage/Vandalism 0 0 0 0 Embezzlement 0 0 0 0 0 Extortion/Blackmail 0					
Arson 0 0 0 0 Bribery 0 0 0 0 Burglary 0 0 0 0 Counterfeiting/Forgery 0 0 0 0 Destruction/Damage/Vandalism 0 0 0 0 Embezzlement 0 0 0 0 0 Extortion/Blackmail 0 0 0 0 0 0 Extortion/Blackmail 0	9	ŭ	Ü	Ü	· ·
Bribery		0	0	0	0
Burglary		1			
Counterfeiting/Forgery 0 0 0 0 Destruction/Damage/Vandalism 0 0 0 0 Embezzlement 0 0 0 0 0 Extortion/Blackmail 0 0 0 0 0 0 Fraud - False Pretenses 0 <td>,</td> <td></td> <td></td> <td></td> <td></td>	,				
Destruction/Damage/Vandalism 0 0 0 Embezzlement 0 0 0 Extortion/Blackmail 0 0 0 Fraud - False Pretenses 0 0 0 Fraud - False Pretenses 0 0 0 Fraud - Credit Card/ATM 2 0 0 Fraud - Impersonation 0 0 0 Fraud - Welfare 0 0 0 Robbery			_		
Embezzlement Extortion/Blackmail O Extortion/Blackmail O Fraud - False Pretenses Fraud - Credit Card/ATM Fraud - Impersonation O Fraud - Welfare Fraud - Welfare O O O O O O O O O O O O O O O O O O O					
Extortion/Blackmail	_				
Fraud - False Pretenses 0 0 0 Fraud - Credit Card/ATM 2 0 0 Fraud - Impersonation 0 0 0 Fraud - Welfare 0 0 0 Fraud - Wire 0 0 0 Motor Vehicle Theft 0 0 0 Robbery 0 0 0 Stolen Property Offenses 0 0 0 Theft - Pocket-picking 0 0 0 Theft - Poscet-picking 0 0 0 Theft - Shoplifting 1 0 0 0 Theft From Building 1 0					
Fraud - Credit Card/ATM 2 0 0 Fraud - Impersonation 0 0 0 Fraud - Welfare 0 0 0 Fraud - Wire 0 0 0 0 Motor Vehicle Theft 0 0 0 0 Robbery 0 0 0 0 0 Stolen Property Offenses 0 0 0 0 0 Theft - Pocket-picking 0					
Fraud - Impersonation 0 0 0 Fraud - Welfare 0 0 0 Fraud - Wire 0 0 0 Motor Vehicle Theft 0 0 0 Robbery 0 0 0 Stolen Property Offenses 0 0 0 Theft - Pocket-picking 0 0 0 Theft - Pocket-picking 0 0 0 Theft - Pose Snatching 0 0 0 Theft - Purse Snatching 0 0 0 Theft - Shoplifting 0 0 0 Theft - Shoplifting 1 0 0 0 Theft From Building 1 0 0 0 Theft From Motor Vehicle 0 0 0 0 Theft From Motor Vehicle Parts 0 0 0 0 Theft - All Other Larceny 0 0 0 0 Crimes Against Society 0 0 0 0 <td></td> <td></td> <td></td> <td></td> <td></td>					
Fraud - Welfare 0 0 0 Fraud - Wire 0 0 0 Motor Vehicle Theft 0 0 0 Robbery 0 0 0 0 Stolen Property Offenses 0 0 0 0 Theft - Pocket-picking 0 0 0 0 Theft - Purse Snatching 0 0 0 0 Theft - Shoplifting 0 0 0 0 Theft From Building 1 0 0 0 Theft From Motor Vehicle 0 0 0 0 Theft of Motor Vehicle Parts 0 0 0 0 Theft - All Other Larceny 0 0					
Fraud - Wire 0 0 0 Motor Vehicle Theft 0 0 0 Robbery 0 0 0 Stolen Property Offenses 0 0 0 Theft - Pocket-picking 0 0 0 Theft - Purse Snatching 0 0 0 Theft - Purse Snatching 0 0 0 Theft - Shoplifting 0 0 0 Theft - Shoplifting 1 0 0 0 Theft From Building 1 0 0 0 0 Theft From Building 1 0 <td>,</td> <td></td> <td></td> <td></td> <td></td>	,				
Motor Vehicle Theft 0 0 0 0 Robbery 0 0 0 0 Stolen Property Offenses 0 0 0 0 Theft - Pocket-picking 0 0 0 0 Theft - Purse Snatching 0 0 0 0 Theft - Purse Snatching 0 0 0 0 Theft - Shoplifting 0 0 0 0 Theft - Shoplifting 1 0 0 0 Theft From Building 1 0 0 0 Theft From Building 1 0 0 0 Theft From Motor Vehicle 0 0 0 0 Theft of Motor Vehicle Parts 0 0 0 0 Theft - All Other Larceny 0 0 0 0 Crimes Against Society 0 0 0 0 Drug/Narcotic Violations 5 3 3 0 Gambling -			_		
Robbery 0 0 0 0 Stolen Property Offenses 0 0 0 0 Theft - Pocket-picking 0 0 0 0 Theft - Purse Snatching 0 0 0 0 Theft - Purse Snatching 0 0 0 0 Theft - Shoplifting 0 0 0 0 Theft From Building 1 0 0 0 Theft From Building 1 0 0 0 Theft From Motor Vehicle 0 0 0 0 Theft of Motor Vehicle Parts 0 0 0 0 Theft - All Other Larceny 0 0 0 0 Orimes Against Society 0 0 0 0 Drug/Narcotic Violations 5 3 3 0 Gambling - Betting/Wagering 0 0 0 0 Gambling - Coperating/Promoting 0 0 0 0					
Stolen Property Offenses 0 0 0 Theft - Pocket-picking 0 0 0 Theft - Purse Snatching 0 0 0 Theft - Purse Snatching 0 0 0 Theft - Shoplifting 0 0 0 Theft From Building 1 0 0 0 Theft From Coin Machine 0 0 0 0 Theft From Motor Vehicle 0 0 0 0 Theft of Motor Vehicle Parts 0 0 0 0 Theft - All Other Larceny 0 0 0 0 Crimes Against Society 0 0 0 0 Drug/Narcotic Violations 5 3 3 0 Gambling - Betting/Wagering 0 0 0 0 Gambling - Operating/Promoting 0 0 0 0 Gambling - Sports Tampering 0 0 0 0 Pornography/Obscene Material 0 <t< td=""><td></td><td></td><td></td><td></td><td>0</td></t<>					0
Theft - Pocket-picking 0 0 0 0 Theft - Purse Snatching 0 0 0 0 Theft - Shoplifting 0 0 0 0 Theft From Building 1 0 0 0 Theft From Building 1 0 0 0 Theft From Coin Machine 0 0 0 0 Theft From Motor Vehicle 0 0 0 0 Theft of Motor Vehicle Parts 0 0 0 0 Theft - All Other Larceny 0 0 0 0 Theft - All Other Larceny 0 0 0 0 Oright - All Other Larceny 0 0 0 0 Oright - All Other Larceny 0 0 0 0 Oright - All Other Larceny 0 0 0 0 Oright - All Other Larceny 0 0 0 0 Oright - All Other Larceny 0 0 0 0	1	0	0	0	0
Theft - Purse Snatching 0 0 0 0 Theft - Shoplifting 0 0 0 0 Theft From Building 1 0 0 0 Theft From Coin Machine 0 0 0 0 Theft From Motor Vehicle 0 0 0 0 Theft of Motor Vehicle Parts 0 0 0 0 Theft - All Other Larceny 0 0 0 0 Crimes Against Society 0 0 0 0 Drug/Narcotic Violations 5 3 3 0 Gambling - Betting/Wagering 0 0 0 0 Gambling - Operating/Promoting 0 0 0 0 Gambling - Sports Tampering 0 0 0 0 Pornography/Obscene Material 0 0 0 0 Prostitution Assisting/Promoting 0 0 0 0		0	0	0	0
Theft - Shoplifting 0 0 0 0 Theft From Building 1 0 0 0 Theft From Coin Machine 0 0 0 0 Theft From Motor Vehicle 0 0 0 0 Theft of Motor Vehicle Parts 0 0 0 0 Theft - All Other Larceny 0 0 0 0 Crimes Against Society 0 0 0 0 Drug/Narcotic Violations 5 3 3 0 Gambling - Betting/Wagering 0 0 0 0 Gambling - Operating/Promoting 0 0 0 0 Gambling - Equipment Violations 0 0 0 0 Gambling - Sports Tampering 0 0 0 0 Pornography/Obscene Material 0 0 0 0 Prostitution Assisting/Promoting 0 0 0 0		0	0	0	0
Theft From Building 1 0 0 Theft From Coin Machine 0 0 0 Theft From Motor Vehicle 0 0 0 Theft of Motor Vehicle Parts 0 0 0 Theft - All Other Larceny 0 0 0 Crimes Against Society 0 0 0 Drug/Narcotic Violations 5 3 3 0 Drug/Narcotic Equipment Violations 5 3 0 0 Gambling - Betting/Wagering 0 0 0 0 Gambling - Operating/Promoting 0 0 0 0 Gambling - Equipment Violations 0 0 0 0 Gambling - Sports Tampering 0 0 0 0 Pornography/Obscene Material 0 0 0 0 Prostitution Assisting/Promoting 0 0 0 0	Theft - Purse Snatching	0	0	0	0
Theft From Coin Machine 0 0 0 0 Theft From Motor Vehicle 0 0 0 0 Theft of Motor Vehicle Parts 0 0 0 0 Theft - All Other Larceny 0 0 0 0 Crimes Against Society 0 0 0 0 Drug/Narcotic Violations 5 3 3 0 Gambling - Betting/Wagering 0 0 0 0 Gambling - Operating/Promoting 0 0 0 0 Gambling - Sports Tampering 0 0 0 0 Gambling - Sports Tampering 0 0 0 0 Pornography/Obscene Material 0 0 0 0 Prostitution 0 0 0 0	Theft - Shoplifting	0	0	0	0
Theft From Motor Vehicle 0 0 0 Theft of Motor Vehicle Parts 0 0 0 Theft - All Other Larceny 0 0 0 Crimes Against Society Drug/Narcotic Violations 5 3 3 0 Drug/Narcotic Equipment Violations 5 3 0 0 Gambling - Betting/Wagering 0 0 0 0 Gambling - Operating/Promoting 0 0 0 0 Gambling - Sports Tampering 0 0 0 0 Gambling - Sports Tampering 0 0 0 0 Pornography/Obscene Material 0 0 0 0 Prostitution 0 0 0 0	Theft From Building	1	0	0	0
Theft of Motor Vehicle Parts 0 0 0 0 Theft - All Other Larceny 0 0 0 0 Crimes Against Society 0 0 0 0 Drug/Narcotic Violations 5 3 3 0 Drug/Narcotic Equipment Violations 5 3 0 0 Gambling - Betting/Wagering 0 0 0 0 Gambling - Operating/Promoting 0 0 0 0 Gambling - Equipment Violations 0 0 0 0 Gambling - Sports Tampering 0 0 0 0 Pornography/Obscene Material 0 0 0 0 Prostitution 0 0 0 0 Prostitution Assisting/Promoting 0 0 0 0	Theft From Coin Machine	0	0	0	0
Theft - All Other Larceny 0 0 0 Crimes Against Society Drug/Narcotic Violations 5 3 3 0 Drug/Narcotic Equipment Violations 5 3 0 0 Gambling - Betting/Wagering 0 0 0 0 Gambling - Operating/Promoting 0 0 0 0 Gambling - Equipment Violations 0 0 0 0 Gambling - Sports Tampering 0 0 0 0 Pornography/Obscene Material 0 0 0 0 Prostitution 0 0 0 0 Prostitution Assisting/Promoting 0 0 0 0	Theft From Motor Vehicle	0	0	0	0
Crimes Against Society 5 3 3 0 Drug/Narcotic Violations 5 3 3 0 Drug/Narcotic Equipment Violations 5 3 0 0 Gambling - Betting/Wagering 0 0 0 0 Gambling - Operating/Promoting 0 0 0 0 Gambling - Equipment Violations 0 0 0 0 Gambling - Sports Tampering 0 0 0 0 Pornography/Obscene Material 0 0 0 0 Prostitution 0 0 0 0 Prostitution Assisting/Promoting 0 0 0 0	Theft of Motor Vehicle Parts	0	0	0	0
Drug/Narcotic Violations 5 3 3 0 Drug/Narcotic Equipment Violations 5 3 0 0 Gambling - Betting/Wagering 0 0 0 0 Gambling - Operating/Promoting 0 0 0 0 Gambling - Equipment Violations 0 0 0 0 Gambling - Sports Tampering 0 0 0 0 Pornography/Obscene Material 0 0 0 0 Prostitution 0 0 0 0 Prostitution Assisting/Promoting 0 0 0 0	-	0	0	0	0
Drug/Narcotic Equipment Violations 5 3 0 0 Gambling - Betting/Wagering 0 0 0 0 Gambling - Operating/Promoting 0 0 0 0 Gambling - Equipment Violations 0 0 0 0 Gambling - Sports Tampering 0 0 0 0 Pornography/Obscene Material 0 0 0 0 Prostitution 0 0 0 0 Prostitution Assisting/Promoting 0 0 0 0	Crimes Against Society				
Gambling - Betting/Wagering 0 0 0 0 Gambling - Operating/Promoting 0 0 0 0 Gambling - Equipment Violations 0 0 0 0 Gambling - Sports Tampering 0 0 0 0 Pornography/Obscene Material 0 0 0 0 Prostitution 0 0 0 0 Prostitution Assisting/Promoting 0 0 0 0	Drug/Narcotic Violations	5	3	3	0
Gambling - Operating/Promoting 0 0 0 0 Gambling - Equipment Violations 0 0 0 0 Gambling - Sports Tampering 0 0 0 0 Pornography/Obscene Material 0 0 0 0 Prostitution 0 0 0 0 Prostitution Assisting/Promoting 0 0 0 0	Drug/Narcotic Equipment Violations	5	3	0	0
Gambling - Equipment Violations 0 0 0 0 Gambling - Sports Tampering 0 0 0 0 Pornography/Obscene Material 0 0 0 0 Prostitution 0 0 0 0 Prostitution Assisting/Promoting 0 0 0 0	Gambling - Betting/Wagering	0	0	0	0
Gambling - Sports Tampering 0 0 0 0 Pornography/Obscene Material 0 0 0 0 Prostitution 0 0 0 0 Prostitution Assisting/Promoting 0 0 0 0	Gambling - Operating/Promoting	0	0	0	0
Pornography/Obscene Material 0 0 0 0 Prostitution 0 0 0 0 Prostitution Assisting/Promoting 0 0 0 0	Gambling - Equipment Violations	0	0	0	0
Prostitution 0 0 0 0 Prostitution Assisting/Promoting 0 0 0 0	Gambling - Sports Tampering	0	0	0	0
Prostitution Assisting/Promoting 0 0 0	Pornography/Obscene Material	0	0	0	0
	Prostitution	0	0	0	0
	Prostitution Assisting/Promoting	0	0	0	0
		0	0	0	0
	Total Group A Offenses	13	6	3	0



East Ridge Police Department - 2012

2011 Population Estimate	21,259
Offense Overview	
Offense Total	2,179
Number Cleared	527
Percent Cleared	24.19 %
Group A Crimes per 100,000 population	10,249.8
Arrest Overview	
Total Arrests	1,124
Adult Arrests	1,059
Juvenile Arrests	65
Unknown Age	0
Arrests per 100,000 population	5,287.2
Average number offenses/incident	1.14

Domestic Violence Victims		
Offense	Reported	Cleared
Murder	0	0
Aggravated Assault	39	24
Simple Assault	271	116
Intimidation	21	4
Stalking	5	1
Forcible Rape	1	o
Forcible Sodomy	0	0
Sexual Assault W/Object	0	0
Forcible Fondling	2	0
Incest	0	0
Statutory Rape	1	0
Kidnapping/Abduction	4	3
Total	344	148

TIBRS Group B Arrests		
Offense	Adult	Juvenile
Bad Checks	31	0
Curfew/Vagrancy	0	3
Disorderly Conduct	15	7
DUI	61	0
Drunkenness	70	0
Family-Non Violent	2	0
Liquor Law Violations	16	2
Peeping Tom	0	0
Runaway	0	3
Trespass	10	0
All Other Offenses	444	5
Total Group B	649	20

	Offenses		Arrests	
TIBRS Group A Offenses	Reported	Cleared	Adult	Juvenile
Crimes Against Persons				
Murder	0	0	0	0
Negligent Manslaughter	0	0	0	0
Kidnapping/Abduction	4	3	5	0
Forcible Rape	5	1	0	0
Forcible Sodomy	1	0	0	0
Sexual Assault W/Object	0	0	0	0
Forcible Fondling	15	2	1	1
Incest	0	0	0	0
Statutory Rape	2	0	0	0
Aggravated Assault	112	51	29	6
Simple Assault	410	145	119	15
Intimidation	73	11	5	0
Stalking	9	3	1	0
Crimes Against Property				
Arson	4	4	1	2
Bribery	0	0	0	0
Burglary	233	15	19	1
Counterfeiting/Forgery	68	15	15	0
Destruction/Damage/Vandalism	89	22	12	6
Embezzlement	10	2	2	0
Extortion/Blackmail	0	0	0	0
Fraud - False Pretenses	101	18	8	0
Fraud - Credit Card/ATM	36	3	3	0
Fraud - Impersonation	10	2	2	0
Fraud - Welfare	0	0	0	0
Fraud - Wire	0	0	0	0
Motor Vehicle Theft	85	7	8	0
Robbery	33	12	12	2
Stolen Property Offenses	8	8	8	0
Theft - Pocket-picking	2	1	0	0
Theft - Purse Snatching	2	1	0	0
Theft - Shoplifting	113	50	51	1
Theft From Building	187	9	7	0
Theft From Coin Machine	0	0	0	0
Theft From Motor Vehicle	211	9	10	0
Theft of Motor Vehicle Parts	91	4	3	0
Theft - All Other Larceny	138	7	8	0
Crimes Against Society				
Drug/Narcotic Violations	72	71	66	7
Drug/Narcotic Equipment Violations	32	29	8	1
Gambling - Betting/Wagering	0	0	0	0
Gambling - Operating/Promoting	0	0	0	0
Gambling - Equipment Violations	0	0	0	0
Gambling - Sports Tampering	0	0	0	0
Pornography/Obscene Material	0	0	0	0
Prostitution	1	1	2	0
Prostitution Assisting/Promoting	1	1	0	0
Weapon Law Violations	21	20	5	3
Total Group A Offenses	2,179	527	410	45



Elizabethton Police Department - 2012

2011 Population Estimate	14,123
Offense Overview	
Offense Total	1,660
Number Cleared	734
Percent Cleared	44.22 %
Group A Crimes per 100,000 population	11,753.9
Arrest Overview	
Total Arrests	1,030
Adult Arrests	981
Juvenile Arrests	49
Unknown Age	3
Arrests per 100,000 population	7,293.1
Average number offenses/incident	1.17

Domestic Violence Victims		
Offense	Reported	Cleared
Murder	0	0
Aggravated Assault	3	2
Simple Assault	105	46
Intimidation	48	8
Stalking	0	0
Forcible Rape	1	1
Forcible Sodomy	0	0
Sexual Assault W/Object	0	0
Forcible Fondling	1	1
Incest	0	0
Statutory Rape	1	1
Kidnapping/Abduction	0	0
Total	159	59

TIBRS Group B Arrests		
Offense	Adult	Juvenile
Bad Checks	3	0
Curfew/Vagrancy	0	0
Disorderly Conduct	10	0
DUI	153	0
Drunkenness	97	0
Family-Non Violent	8	0
Liquor Law Violations	8	2
Peeping Tom	0	0
Runaway	0	0
Trespass	19	5
All Other Offenses	172	2
Total Group B	470	9

	Offenses		Arrests	
TIBRS Group A Offenses	Reported	Cleared	Adult	Juvenile
Crimes Against Persons				
Murder	0	0	0	0
Negligent Manslaughter	1	1	1	0
Kidnapping/Abduction	1	1	0	0
Forcible Rape	1	1	0	1
Forcible Sodomy	0	0	0	0
Sexual Assault W/Object	1	1	0	0
Forcible Fondling	5	2	0	0
Incest	0	0	0	0
Statutory Rape	1	1	1	0
Aggravated Assault	29	25	17	О
Simple Assault	156	69	42	8
Intimidation	143	25	12	0
Stalking	1	1	1	0
Crimes Against Property				
Arson	1	0	0	0
Bribery	0	0	0	0
Burglary	122	11	8	1
Counterfeiting/Forgery	44	25	13	0
Destruction/Damage/Vandalism	134	33	15	3
Embezzlement	5	4	2	0
Extortion/Blackmail	0	0	0	0
Fraud - False Pretenses	44	22	11	0
Fraud - Credit Card/ATM	52	30	16	0
Fraud - Impersonation	15	12	6	0
Fraud - Welfare	0	0	0	0
Fraud - Wire	2	1	1	0
Motor Vehicle Theft	27	12	7	1
Robbery	5	2	4	0
Stolen Property Offenses	4	4	2	3
Theft - Pocket-picking	1	0	0	0
Theft - Purse Snatching	0	0	0	0
Theft - Shoplifting	201	156	169	9
Theft From Building	29	5	3	0
Theft From Coin Machine	0	0	0	0
Theft From Motor Vehicle	146	37	12	5
Theft of Motor Vehicle Parts	7	1	0	0
Theft - All Other Larceny	243	44	22	5
Crimes Against Society				
Drug/Narcotic Violations	133	114	110	3
Drug/Narcotic Equipment Violations	95	84	31	0
Gambling - Betting/Wagering	0	0	0	0
Gambling - Operating/Promoting	0	0	0	0
Gambling - Equipment Violations	0	0	0	0
Gambling - Sports Tampering	0	0	0	0
Pornography/Obscene Material	0	0	0	О
Prostitution	0	0	0	0
Prostitution Assisting/Promoting	0	0	0	O
Weapon Law Violations	11	10	5	1
Total Group A Offenses	1,660	734	511	40



Elkton Police Department - 2012

2011 Population Estimate	576
Offense Overview	
Offense Total	6
Number Cleared	2
Percent Cleared	33.33 %
Group A Crimes per 100,000 population	1,041.7
Arrest Overview	
Total Arrests	12
Adult Arrests	12
Juvenile Arrests	0
Unknown Age	0
Arrests per 100,000 population	2,083.3
Average number offenses/incident	1.00

Domestic Violence Victims		
Offense	Reported	Cleared
Murder	0	0
Aggravated Assault	1	0
Simple Assault	3	1
Intimidation	0	0
Stalking	0	0
Forcible Rape	0	0
Forcible Sodomy	0	0
Sexual Assault W/Object	0	0
Forcible Fondling	0	0
Incest	0	0
Statutory Rape	0	0
Kidnapping/Abduction	0	0
Total	4	1

TIBRS Group B Arrests		
Offense	Adult	Juvenile
Bad Checks	0	0
Curfew/Vagrancy	0	0
Disorderly Conduct	0	0
DUI	6	0
Drunkenness	3	0
Family-Non Violent	0	0
Liquor Law Violations	0	0
Peeping Tom	0	0
Runaway	0	0
Trespass	0	0
All Other Offenses	0	0
Total Group B	9	0

	Offenses		Arrests	
TIBRS Group A Offenses	Reported	Cleared	Adult	Juvenile
Crimes Against Persons				
Murder	0	0	0	0
Negligent Manslaughter	0	0	0	0
Kidnapping/Abduction	0	0	0	0
Forcible Rape	0	0	0	0
Forcible Sodomy	0	0	0	0
Sexual Assault W/Object	0	0	0	0
Forcible Fondling	0	0	0	0
Incest	0	0	0	0
Statutory Rape	0	0	0	0
Aggravated Assault	1	0	0	0
Simple Assault	3	1	1	0
Intimidation	0	0	0	0
Stalking	0	0	0	0
Crimes Against Property				
Arson	0	0	0	0
Bribery	0	0	0	0
Burglary	1	0	0	0
Counterfeiting/Forgery	0	0	0	0
Destruction/Damage/Vandalism	0	0	0	0
Embezzlement	0	0	0	0
Extortion/Blackmail	0	0	0	0
Fraud - False Pretenses	0	0	0	0
Fraud - Credit Card/ATM	0	0	0	0
Fraud - Impersonation	0	0	0	0
Fraud - Welfare	0	0	0	0
Fraud - Wire	0	0	0	0
Motor Vehicle Theft	0	0	0	0
Robbery	0	0	0	0
Stolen Property Offenses	0	0	0	0
Theft - Pocket-picking	0	0	0	0
Theft - Purse Snatching	0	0	0	0
Theft - Shoplifting	1	1	2	0
Theft From Building	0	0	0	0
Theft From Coin Machine	0	0	0	0
Theft From Motor Vehicle	0	0	0	0
Theft of Motor Vehicle Parts	0	0	0	0
Theft - All Other Larceny	0	0	0	0
Crimes Against Society				
Drug/Narcotic Violations	0	0	0	0
Drug/Narcotic Equipment Violations	0	0	0	0
Gambling - Betting/Wagering	0	0	0	0
Gambling - Operating/Promoting	0	0	0	0
Gambling - Equipment Violations	0	0	0	0
Gambling - Sports Tampering	0	0	0	0
Pornography/Obscene Material	0	0	0	0
Prostitution	0	0	0	0
Prostitution Assisting/Promoting	0	0	0	0
Weapon Law Violations	0	0	0	0
Total Group A Offenses	6	2	3	0



Englewood Police Department - 2012

2011 Population Estimate	1,539
Offense Overview	
Offense Total	166
Number Cleared	117
Percent Cleared	70.48 %
Group A Crimes per 100,000 population	10,786.2
Arrest Overview	
Total Arrests	128
Adult Arrests	128
Juvenile Arrests	0
Unknown Age	0
Arrests per 100,000 population	8,317.1
Average number offenses/incident	1.27

Domestic Violence Victims		
Offense	Reported	Cleared
Murder	0	C
Aggravated Assault	1	1
Simple Assault	4	4
Intimidation	0	0
Stalking	0	0
Forcible Rape	0	0
Forcible Sodomy	0	0
Sexual Assault W/Object	0	0
Forcible Fondling	0	0
Incest	0	0
Statutory Rape	0	0
Kidnapping/Abduction	0	0
Total	5	5

TIBRS Group B Arrests		
Offense	Adult	Juvenile
Bad Checks	0	0
Curfew/Vagrancy	0	0
Disorderly Conduct	1	0
DUI	21	0
Drunkenness	1	0
Family-Non Violent	0	0
Liquor Law Violations	1	0
Peeping Tom	0	0
Runaway	0	0
Trespass	1	0
All Other Offenses	3	0
Total Group B	28	0

	Offenses		Arrests	
TIBRS Group A Offenses	Reported	Cleared	Adult	Juvenile
Crimes Against Persons				
Murder	0	0	0	0
Negligent Manslaughter	0	0	0	0
Kidnapping/Abduction	0	0	0	0
Forcible Rape	0	0	0	0
Forcible Sodomy	0	0	0	0
Sexual Assault W/Object	0	0	0	0
Forcible Fondling	1	0	0	0
Incest	0	0	0	0
Statutory Rape	0	0	0	0
Aggravated Assault	2	2	2	0
Simple Assault	12	8	8	0
Intimidation	3	0	0	0
Stalking	0	0	0	0
Crimes Against Property				
Arson	0	0	0	0
Bribery	0	0	0	0
Burglary	7	0	0	0
Counterfeiting/Forgery	1	0	0	0
Destruction/Damage/Vandalism	8	1	1	0
Embezzlement	0	0	0	0
Extortion/Blackmail	0	0	0	0
Fraud - False Pretenses	1	0	0	0
Fraud - Credit Card/ATM	1	1	1	0
Fraud - Impersonation	7	5	6	0
Fraud - Welfare	0	0	0	0
Fraud - Wire	0	0	0	0
Motor Vehicle Theft	1	0	0	0
Robbery	0	0	0	0
Stolen Property Offenses	0	0	0	0
Theft - Pocket-picking	0	0	0	0
Theft - Purse Snatching	0	0	0	0
Theft - Shoplifting	3	3	3	0
Theft From Building	5	0	0	0
Theft From Coin Machine	0	0	0	0
Theft From Motor Vehicle	3	0	0	0
Theft of Motor Vehicle Parts	4	1	1	0
Theft - All Other Larceny	6	0	0	0
Crimes Against Society	Ü	O	Ü	o o
Drug/Narcotic Violations	50	48	57	0
Drug/Narcotic Equipment Violations	50	47	21	0
Gambling - Betting/Wagering	0	0	0	0
Gambling - Detaing/Wagering Gambling - Operating/Promoting	0	0	0	0
Gambling - Equipment Violations	0	0	0	0
Gambling - Sports Tampering	0	0	0	0
Pornography/Obscene Material	0	0	0	0
Prostitution	0	0	0	0
	0	_	0	0
Prostitution Assisting/Promoting Weapon Law Violations	1	0	0	
•	· ·		-	0
Total Group A Offenses	166	117	100	0



Erin Police Department - 2012

2011 Population Estimate	1,311
Offense Overview	
Offense Total	76
Number Cleared	39
Percent Cleared	51.32 %
Group A Crimes per 100,000 population	5,797.1
Arrest Overview	
Total Arrests	79
Adult Arrests	79
Juvenile Arrests	0
Unknown Age	0
Arrests per 100,000 population	6,025.9
Average number offenses/incident	1.12

Domestic Violence Victims		
Offense	Reported	Cleared
Murder	0	0
Aggravated Assault	3	3
Simple Assault	9	9
Intimidation	2	1
Stalking	0	0
Forcible Rape	0	0
Forcible Sodomy	0	0
Sexual Assault W/Object	0	0
Forcible Fondling	0	0
Incest	0	0
Statutory Rape	0	0
Kidnapping/Abduction	0	0
Total	14	13

TIBRS Group B Arrests		
Offense	Adult	Juvenile
Bad Checks	0	0
Curfew/Vagrancy	0	0
Disorderly Conduct	2	0
DUI	7	0
Drunkenness	5	0
Family-Non Violent	4	0
Liquor Law Violations	16	0
Peeping Tom	0	0
Runaway	0	0
Trespass	1	0
All Other Offenses	3	0
Total Group B	38	0

	Offenses		Arrests	
TIBRS Group A Offenses	Reported	Cleared	Adult	Juvenile
Crimes Against Persons				
Murder	0	0	0	0
Negligent Manslaughter	0	0	0	0
Kidnapping/Abduction	0	0	0	0
Forcible Rape	0	0	0	0
Forcible Sodomy	0	0	0	0
Sexual Assault W/Object	0	0	0	0
Forcible Fondling	0	0	0	0
Incest	0	0	0	0
Statutory Rape	0	0	0	0
Aggravated Assault	5	5	4	0
Simple Assault	18	13	13	0
Intimidation	2	1	1	0
Stalking	0	0	0	0
Crimes Against Property				
Arson	0	0	0	0
Bribery	0	0	0	0
Burglary	4	2	4	0
Counterfeiting/Forgery	1	1	1	0
Destruction/Damage/Vandalism	11	1	1	0
Embezzlement	0	0	0	0
Extortion/Blackmail	1	0	0	0
Fraud - False Pretenses	1	0	0	0
Fraud - Credit Card/ATM	1	0	0	0
Fraud - Impersonation	0	0	0	0
Fraud - Welfare	0	0	0	0
Fraud - Wire	0	0	0	0
Motor Vehicle Theft	6	4	5	0
Robbery	0	0	0	0
Stolen Property Offenses	0	0	0	0
Theft - Pocket-picking	0	0	0	0
Theft - Purse Snatching	0	0	0	0
Theft - Shoplifting	1	1	2	0
Theft From Building	4	0	0	0
Theft From Coin Machine	0	0	0	0
Theft From Motor Vehicle	4	0	0	0
Theft of Motor Vehicle Parts	1	0	0	0
Theft - All Other Larceny	5	0	0	0
Crimes Against Society				
Drug/Narcotic Violations	8	8	9	0
Drug/Narcotic Equipment Violations	2	2	0	0
Gambling - Betting/Wagering		0	0	0
Gambling - Operating/Promoting		0	0	0
Gambling - Equipment Violations		0	0	0
Gambling - Sports Tampering		0	0	0
Pornography/Obscene Material		0	0	0
Prostitution		0	0	0
Prostitution Assisting/Promoting		0	0	0
Weapon Law Violations		1	1	0
Total Group A Offenses	76	39	41	0
Total Group A Offenses	10	39	41	ı ^u



Erwin Police Department - 2012

2011 Population Estimate	6,086
Offense Overview	
Offense Total	355
Number Cleared	209
Percent Cleared	58.87 %
Group A Crimes per 100,000 population	5,833.1
Arrest Overview	
Total Arrests	310
Adult Arrests	301
Juvenile Arrests	9
Unknown Age	0
Arrests per 100,000 population	5,093.7
Average number offenses/incident	1.00

Domestic Violence Victims		
Offense	Reported	Cleared
Murder	0	0
Aggravated Assault	5	4
Simple Assault	39	32
Intimidation	6	0
Stalking	0	0
Forcible Rape	0	0
Forcible Sodomy	0	0
Sexual Assault W/Object	0	0
Forcible Fondling	0	0
Incest	0	0
Statutory Rape	0	0
Kidnapping/Abduction	1	1
Total	51	37

TIBRS Group B Arrests		
Offense	Adult	Juvenile
Bad Checks	1	0
Curfew/Vagrancy	0	o
Disorderly Conduct	3	2
DUI	25	1
Drunkenness	53	o
Family-Non Violent	1	0
Liquor Law Violations	8	o
Peeping Tom	0	0
Runaway	0	o
Trespass	6	o
All Other Offenses	9	1
Total Group B	106	4

	Offenses		Arrests	
TIBRS Group A Offenses	Reported	Cleared	Adult	Juvenile
Crimes Against Persons				
Murder	0	0	0	0
Negligent Manslaughter	0	0	0	0
Kidnapping/Abduction	3	2	1	0
Forcible Rape	0	0	0	0
Forcible Sodomy	0	0	0	0
Sexual Assault W/Object	0	0	0	0
Forcible Fondling	1	1	1	0
Incest	0	0	0	0
Statutory Rape	2	2	2	0
Aggravated Assault	14	10	9	0
Simple Assault	61	40	32	3
Intimidation	32	3	2	0
Stalking	1	1	1	0
Crimes Against Property				
Arson	1	1	1	0
Bribery	0	0	0	0
Burglary	20	15	19	0
Counterfeiting/Forgery	5	4	4	0
Destruction/Damage/Vandalism	31	9	8	0
Embezzlement	2	0	0	0
Extortion/Blackmail	0	0	0	0
Fraud - False Pretenses	8	7	8	0
Fraud - Credit Card/ATM	1	1	1	0
Fraud - Impersonation	2	0	0	0
Fraud - Welfare	0	0	0	0
Fraud - Wire	0	0	0	0
Motor Vehicle Theft	12	10	7	1
Robbery	1	0	0	0
Stolen Property Offenses	0	0	0	0
Theft - Pocket-picking	0	0	0	0
Theft - Purse Snatching	0	0	0	0
Theft - Shoplifting	7	6	6	0
Theft From Building	60	27	26	0
Theft From Coin Machine	1	0	0	0
Theft From Motor Vehicle	20	8	5	0
Theft of Motor Vehicle Parts	0	0	0	0
Theft - All Other Larceny	8	0	0	0
Crimes Against Society				
Drug/Narcotic Violations	34	34	34	1
Drug/Narcotic Equipment Violations	26	26	26	0
Gambling - Betting/Wagering	0	0	0	0
Gambling - Operating/Promoting	0	0	0	0
Gambling - Equipment Violations	0	0	0	0
Gambling - Sports Tampering	0	0	0	0
Pornography/Obscene Material	0	0	0	0
Prostitution	0	0	0	0
Prostitution Assisting/Promoting	0	0	0	0
Weapon Law Violations	2	2	2	0
Total Group A Offenses	355	209	195	5
Total Group A Officiaco	l 333	203	133	



Estill Springs Police Department - 2012

2011 Population Estimate	2,048
Offense Overview	
Offense Total	104
Number Cleared	39
Percent Cleared	37.50 %
Group A Crimes per 100,000 population	5,078.1
Arrest Overview	
Total Arrests	69
Adult Arrests	64
Juvenile Arrests	5
Unknown Age	0
Arrests per 100,000 population	3,369.1
Average number offenses/incident	1.16

Domestic Violence Victims		
Offense	Reported	Cleared
Murder	0	0
Aggravated Assault	2	1
Simple Assault	16	9
Intimidation	2	2
Stalking	0	0
Forcible Rape	0	0
Forcible Sodomy	0	0
Sexual Assault W/Object	0	0
Forcible Fondling	0	0
Incest	0	0
Statutory Rape	0	0
Kidnapping/Abduction	0	0
Total	20	12

TIBRS Group B Arrests		
Offense	Adult	Juvenile
Bad Checks	0	0
Curfew/Vagrancy	0	0
Disorderly Conduct	0	1
DUI	7	1
Drunkenness	4	0
Family-Non Violent	0	0
Liquor Law Violations	0	0
Peeping Tom	0	0
Runaway	0	0
Trespass	0	0
All Other Offenses	26	0
Total Group B	37	2

	Offenses		Arrests	
TIBRS Group A Offenses	Reported	Cleared	Adult	Juvenile
Crimes Against Persons				
Murder	0	0	0	0
Negligent Manslaughter	0	0	0	0
Kidnapping/Abduction	0	0	0	0
Forcible Rape	0	0	0	0
Forcible Sodomy	0	0	0	0
Sexual Assault W/Object	0	0	0	0
Forcible Fondling	0	0	0	0
Incest	0	0	0	0
Statutory Rape	2	2	1	0
Aggravated Assault	6	5	3	2
Simple Assault	26	13	11	1
Intimidation	7	2	1	0
Stalking	1	0	0	0
Crimes Against Property				
Arson	0	0	0	0
Bribery	0	0	0	0
Burglary	5	0	0	0
Counterfeiting/Forgery	0	0	0	0
Destruction/Damage/Vandalism	10	2	1	0
Embezzlement	15	3	2	0
Extortion/Blackmail	0	0	0	0
Fraud - False Pretenses	0	0	0	0
Fraud - Credit Card/ATM	1	0	0	0
Fraud - Impersonation	1	0	0	0
Fraud - Welfare	0	0	0	0
Fraud - Wire	0	0	0	0
Motor Vehicle Theft	4	1	0	0
Robbery	0	0	0	0
Stolen Property Offenses	0	0	0	0
Theft - Pocket-picking	0	0	0	0
Theft - Purse Snatching	0	0	0	0
Theft - Shoplifting	1	1	1	0
Theft From Building	2	0	0	0
Theft From Coin Machine	0	0	0	0
Theft From Motor Vehicle	4	0	0	0
Theft of Motor Vehicle Parts	0	0	0	0
Theft - All Other Larceny	8	0	0	0
Crimes Against Society				
Drug/Narcotic Violations	6	5	5	0
Drug/Narcotic Equipment Violations	4	4	1	0
Gambling - Betting/Wagering	0	0	0	0
Gambling - Operating/Promoting		0	0	0
Gambling - Equipment Violations		0	0	0
Gambling - Sports Tampering		0	0	0
Pornography/Obscene Material		0	0	0
Prostitution		0	0	0
Prostitution Assisting/Promoting		0	0	0
Weapon Law Violations		1	1	0
Total Group A Offenses	104	39	27	3
Total Group A Officiacs	104	39	21	۱ ،



Ethridge Police Department - 2012

2011 Population Estimate	468
Offense Overview	
Offense Total	56
Number Cleared	12
Percent Cleared	21.43 %
Group A Crimes per 100,000 population	11,965.8
Arrest Overview	
Total Arrests	13
Adult Arrests	13
Juvenile Arrests	0
Unknown Age	0
Arrests per 100,000 population	2,777.8
Average number offenses/incident	1.22

Domestic Violence Victims		
Offense	Reported	Cleared
Murder	0	0
Aggravated Assault	1	1
Simple Assault	6	3
Intimidation	1	0
Stalking	0	0
Forcible Rape	1	0
Forcible Sodomy	0	0
Sexual Assault W/Object	0	0
Forcible Fondling	0	0
Incest	0	0
Statutory Rape	0	0
Kidnapping/Abduction	0	0
Total	9	4

TIBRS Group B Arrests		
Offense	Adult	Juvenile
Bad Checks	0	0
Curfew/Vagrancy	0	0
Disorderly Conduct	0	0
DUI	1	0
Drunkenness	3	0
Family-Non Violent	0	0
Liquor Law Violations	0	0
Peeping Tom	0	0
Runaway	0	0
Trespass	0	0
All Other Offenses	1	0
Total Group B	5	0

	Offenses		Arrests	
TIBRS Group A Offenses	Reported	Cleared	Adult	Juvenile
Crimes Against Persons				
Murder	0	0	0	0
Negligent Manslaughter	0	0	0	0
Kidnapping/Abduction	0	0	0	0
Forcible Rape	2	1	0	0
Forcible Sodomy	0	0	0	0
Sexual Assault W/Object	0	0	0	0
Forcible Fondling	0	0	0	0
Incest	0	0	0	0
Statutory Rape	0	0	0	0
Aggravated Assault	1	1	1	0
Simple Assault	8	3	3	0
Intimidation	2	0	0	0
Stalking	0	0	0	0
Crimes Against Property			Ţ.	
Arson	0	0	0	0
Bribery		0	0	0
Burglary	8	1	1	0
Counterfeiting/Forgery	0	0	0	0
	10	1	0	0
Destruction/Damage/Vandalism Embezzlement		-		
Extortion/Blackmail	0	0	0	0
	0	_		
Fraud - False Pretenses Fraud - Credit Card/ATM	1 1	1	0	0
		0	0	0
Fraud - Impersonation Fraud - Welfare	0	_	0	0
Fraud - Wire	0	0	0	0
Motor Vehicle Theft	0	0	0	0
	0	0	0	0
Robbery	0	0	0	0
Stolen Property Offenses	0	0	0	0
Theft - Pocket-picking	0	0	0	0
Theft - Purse Snatching	0	0	0	0
Theft - Shoplifting	2	0	0	0
Theft From Building	2	0	0	0
Theft From Coin Machine	0	0	0	0
Theft From Motor Vehicle	4	0	0	0
Theft of Motor Vehicle Parts	2	0	0	0
Theft - All Other Larceny	9	0	0	0
Crimes Against Society				
Drug/Narcotic Violations	2	2	2	0
Drug/Narcotic Equipment Violations	2	2	1	0
Gambling - Betting/Wagering	0	0	0	0
Gambling - Operating/Promoting	0	0	0	0
Gambling - Equipment Violations	0	0	0	0
Gambling - Sports Tampering	0	0	0	0
Pornography/Obscene Material	0	0	0	0
Prostitution	0	0	0	0
Prostitution Assisting/Promoting	0	0	0	0
Weapon Law Violations	0	0	0	0
Total Group A Offenses	56	12	8	0



Etowah Police Department - 2012

2011 Population Estimate	3,506
Offense Overview	
Offense Total	402
Number Cleared	170
Percent Cleared	42.29 %
Group A Crimes per 100,000 population	11,466.1
Arrest Overview	
Total Arrests	213
Adult Arrests	190
Juvenile Arrests	23
Unknown Age	0
Arrests per 100,000 population	6,075.3
Average number offenses/incident	1.22

Domestic Violence Victims		
Offense	Reported	Cleared
Murder	0	0
Aggravated Assault	9	7
Simple Assault	25	14
Intimidation	6	4
Stalking	2	0
Forcible Rape	0	0
Forcible Sodomy	0	0
Sexual Assault W/Object	0	0
Forcible Fondling	0	0
Incest	0	0
Statutory Rape	0	0
Kidnapping/Abduction	0	0
Total	42	25

TIBRS Group B Arrests		
Offense	Adult	Juvenile
Bad Checks	0	0
Curfew/Vagrancy	0	12
Disorderly Conduct	1	0
DUI	37	0
Drunkenness	10	0
Family-Non Violent	4	0
Liquor Law Violations	1	2
Peeping Tom	0	0
Runaway	0	1
Trespass	4	0
All Other Offenses	10	2
Total Group B	67	17

	Offenses		Arrests	
TIBRS Group A Offenses	Reported	Cleared	Adult	Juvenile
Crimes Against Persons				
Murder	0	0	0	0
Negligent Manslaughter	0	0	0	0
Kidnapping/Abduction	0	0	0	0
Forcible Rape	6	5	4	0
Forcible Sodomy	1	1	0	0
Sexual Assault W/Object	0	0	0	0
Forcible Fondling	0	0	0	0
Incest	0	0	0	0
Statutory Rape	0	0	0	0
Aggravated Assault	19	9	7	0
Simple Assault	47	17	12	0
Intimidation	22	5	2	0
Stalking	3	0	0	0
Crimes Against Property				
Arson	3	0	0	0
Bribery	0	0	0	0
Burglary	42	5	5	0
Counterfeiting/Forgery	5	3	2	0
Destruction/Damage/Vandalism	43	8	0	1
Embezzlement	1	0	0	0
Extortion/Blackmail	0	0	0	0
Fraud - False Pretenses	7	3	0	0
Fraud - Credit Card/ATM	15	8	4	0
Fraud - Impersonation	2	1	0	0
Fraud - Welfare	0	0	0	0
Fraud - Wire	2	0	0	0
Motor Vehicle Theft	7	0	0	0
Robbery	1	1	0	0
Stolen Property Offenses	0	0	0	0
Theft - Pocket-picking	0	0	0	0
Theft - Purse Snatching	0	0	0	0
Theft - Shoplifting	20	15	12	0
Theft From Building	16	3	3	0
Theft From Coin Machine	0	0	0	0
Theft From Motor Vehicle	23	3	1	1
Theft of Motor Vehicle Parts	9	0	0	0
Theft - All Other Larceny	24	3	3	0
Crimes Against Society				
Drug/Narcotic Violations	59	56	62	4
Drug/Narcotic Equipment Violations	17	17	2	0
Gambling - Betting/Wagering	0	0	0	0
Gambling - Operating/Promoting		0	0	0
Gambling - Equipment Violations		0	0	0
Gambling - Sports Tampering		0	0	0
Pornography/Obscene Material	1	1	1	0
Prostitution		0	0	0
		0	0	
Prostitution Assisting/Promoting Weapon Law Violations	7	6	3	0
Total Group A Offenses	402	170	123	6
Total Group A Offenses	402	170	123	ן ס



Fairview Police Department - 2012

2011 Population Estimate	7,947
Offense Overview	
Offense Total	392
Number Cleared	179
Percent Cleared	45.66 %
Group A Crimes per 100,000 population	4,932.7
Arrest Overview	
Total Arrests	432
Adult Arrests	405
Juvenile Arrests	27
Unknown Age	0
Arrests per 100,000 population	5,436.0
Average number offenses/incident	1.16

Domestic Violence Victims		
Offense	Reported	Cleared
Murder	0	0
Aggravated Assault	10	10
Simple Assault	42	36
Intimidation	6	4
Stalking	1	0
Forcible Rape	0	0
Forcible Sodomy	0	0
Sexual Assault W/Object	0	0
Forcible Fondling	1	0
Incest	0	0
Statutory Rape	0	0
Kidnapping/Abduction	1	1
Total	61	51

TIBRS Group B Arrests		
Offense	Adult	Juvenile
Bad Checks	10	0
Curfew/Vagrancy	0	1
Disorderly Conduct	3	0
DUI	52	0
Drunkenness	11	0
Family-Non Violent	0	2
Liquor Law Violations	30	2
Peeping Tom	0	0
Runaway	0	1
Trespass	5	1
All Other Offenses	142	4
Total Group B	253	11

	Offenses		Arrests	
TIBRS Group A Offenses	Reported	Cleared	Adult	Juvenile
Crimes Against Persons				
Murder	0	0	0	0
Negligent Manslaughter	0	0	0	0
Kidnapping/Abduction	1	1	0	1
Forcible Rape	0	0	0	0
Forcible Sodomy	0	0	0	0
Sexual Assault W/Object	0	0	0	0
Forcible Fondling	1	0	0	0
Incest	0	0	0	0
Statutory Rape	1	1	0	0
Aggravated Assault	22	17	10	0
Simple Assault	59	44	37	5
Intimidation	17	6	5	0
Stalking	1	0	0	0
Crimes Against Property				
Arson	1	1	0	0
Bribery	0	0	0	0
Burglary	24	4	5	0
Counterfeiting/Forgery	12	3	3	0
Destruction/Damage/Vandalism	30	4	5	0
Embezzlement	0	0	0	0
Extortion/Blackmail	0	0	0	0
Fraud - False Pretenses	8	3	3	0
Fraud - Credit Card/ATM	3	0	0	0
Fraud - Impersonation	3	2	1	0
Fraud - Welfare	0	0	0	0
Fraud - Wire	24	0	0	0
Motor Vehicle Theft	4	2	2	0
Robbery	1	1	1	0
Stolen Property Offenses	0	0	0	0
Theft - Pocket-picking	0	0	0	0
Theft - Purse Snatching	1	0	0	0
Theft - Shoplifting	14	8	9	1
Theft From Building	21	2	2	0
Theft From Coin Machine	1	0	0	0
Theft From Motor Vehicle	36	8	8	7
Theft of Motor Vehicle Parts	4	0	0	0
Theft - All Other Larceny	20	3	2	1
Crimes Against Society				
Drug/Narcotic Violations	43	36	40	1
Drug/Narcotic Equipment Violations	33	27	14	0
Gambling - Betting/Wagering	0	0	0	0
Gambling - Operating/Promoting	0	0	0	0
Gambling - Equipment Violations	0	0	0	0
Gambling - Sports Tampering	0	0	0	0
Pornography/Obscene Material	0	0	0	0
Prostitution	0	0	0	0
Prostitution Assisting/Promoting	0	0	0	0
Weapon Law Violations	7	6	5	0
Total Group A Offenses	392	179	152	16



Fayetteville Police Department - 2012

2011 Population Estimate	6,840
Offense Overview	
Offense Total	1,190
Number Cleared	446
Percent Cleared	37.48 %
Group A Crimes per 100,000 population	17,397.7
Arrest Overview	
Total Arrests	719
Adult Arrests	635
Juvenile Arrests	84
Unknown Age	0
Arrests per 100,000 population	10,511.7
Average number offenses/incident	1.11

Domestic Violence Victims		
Offense	Reported	Cleared
Murder	1	1
Aggravated Assault	29	16
Simple Assault	101	81
Intimidation	39	7
Stalking	1	0
Forcible Rape	3	0
Forcible Sodomy	0	0
Sexual Assault W/Object	0	0
Forcible Fondling	0	0
Incest	0	0
Statutory Rape	0	0
Kidnapping/Abduction	3	3
Total	177	108

TIBRS Group B Arrests		
Offense	Adult	Juvenile
Bad Checks	56	0
Curfew/Vagrancy	0	8
Disorderly Conduct	15	11
DUI	29	0
Drunkenness	61	0
Family-Non Violent	3	0
Liquor Law Violations	7	6
Peeping Tom	0	0
Runaway	0	4
Trespass	14	0
All Other Offenses	111	11
Total Group B	296	40

	Offenses		Arrests	
TIBRS Group A Offenses	Reported	Cleared	Adult	Juvenile
Crimes Against Persons				
Murder	1	1	0	0
Negligent Manslaughter	0	0	0	0
Kidnapping/Abduction	3	3	3	0
Forcible Rape	3	0	0	0
Forcible Sodomy	1	1	0	0
Sexual Assault W/Object	0	0	0	0
Forcible Fondling	1	1	1	1
Incest	0	0	0	0
Statutory Rape	0	0	0	0
Aggravated Assault	62	31	25	6
Simple Assault	192	119	80	5
Intimidation	124	20	7	1
Stalking	3	0	0	0
Crimes Against Property				
Arson	1	1	1	0
Bribery	0	0	0	0
Burglary	45	5	3	3
Counterfeiting/Forgery	22	5	5	0
Destruction/Damage/Vandalism	139	10	6	1
Embezzlement	13	9	9	0
Extortion/Blackmail	0	0	0	0
Fraud - False Pretenses	30	16	10	0
Fraud - Credit Card/ATM	24	3	1	0
Fraud - Impersonation	1	1	1	0
Fraud - Welfare	0	0	0	0
Fraud - Wire	0	0	0	0
Motor Vehicle Theft	12	4	4	0
Robbery	5	1	0	1
Stolen Property Offenses	0	0	0	0
Theft - Pocket-picking	0	0	0	0
Theft - Purse Snatching	1	0	0	0
Theft - Shoplifting	75	56	54	5
Theft From Building	50	8	9	1
Theft From Coin Machine	5	0	0	0
Theft From Motor Vehicle	80	1	1	0
Theft of Motor Vehicle Parts	14	2	3	0
Theft - All Other Larceny	146	13	9	1
Crimes Against Society				
Drug/Narcotic Violations	87	86	84	14
Drug/Narcotic Equipment Violations	38	37	13	5
Gambling - Betting/Wagering	0	0	0	0
Gambling - Operating/Promoting	0	0	0	0
Gambling - Equipment Violations	0	0	0	0
Gambling - Sports Tampering	0	0	0	0
Pornography/Obscene Material		0	0	0
Prostitution	5	5	4	0
Prostitution Assisting/Promoting	1	1	3	0
Weapon Law Violations	6	6	3	0
Total Group A Offenses	1,190	446	339	44
	.,		555	



Franklin Police Department - 2012

2011 Population Estimate	64,317
Offense Overview	
Offense Total	2,653
Number Cleared	1,468
Percent Cleared	55.33 %
Group A Crimes per 100,000 population	4,124.9
Arrest Overview	
Total Arrests	2,395
Adult Arrests	2,030
Juvenile Arrests	365
Unknown Age	0
Arrests per 100,000 population	3,723.7
Average number offenses/incident	1.15

Domestic Violence Victims		
Offense	Reported	Cleared
Murder	1	1
Aggravated Assault	27	23
Simple Assault	211	120
Intimidation	22	13
Stalking	2	1
Forcible Rape	1	0
Forcible Sodomy	3	3
Sexual Assault W/Object	0	0
Forcible Fondling	4	3
Incest	0	0
Statutory Rape	1	1
Kidnapping/Abduction	5	4
Total	277	169

TIBRS Group B Arrests		
Offense	Adult	Juvenile
Bad Checks	1	0
Curfew/Vagrancy	0	3
Disorderly Conduct	13	46
DUI	350	5
Drunkenness	134	4
Family-Non Violent	3	o
Liquor Law Violations	81	26
Peeping Tom	0	0
Runaway	0	18
Trespass	39	5
All Other Offenses	338	48
Total Group B	959	155

	Offenses		Arrests	
TIBRS Group A Offenses	Reported	Cleared	Adult	Juvenile
Crimes Against Persons				
Murder	1	1	0	0
Negligent Manslaughter	0	0	0	0
Kidnapping/Abduction	6	5	4	0
Forcible Rape	7	2	1	0
Forcible Sodomy	3	3	0	1
Sexual Assault W/Object	1	1	0	0
Forcible Fondling	11	7	2	0
Incest	0	0	0	0
Statutory Rape	1	1	0	0
Aggravated Assault	67	57	42	5
Simple Assault	333	181	142	18
Intimidation	44	20	16	0
Stalking	5	3	3	0
Crimes Against Property	Ü	Ü	Ü	Ü
Arson	3	1	0	0
Bribery	0	0	0	0
Burglary	90	24	15	14
Counterfeiting/Forgery	41	24	23	
	180	36	23 22	0
Destruction/Damage/Vandalism				
Embezzlement Extortion/Blackmail	46	31 1	28	0
	3	-	0	0
Fraud - False Pretenses	79	31	20	1
Fraud - Credit Card/ATM	42	9	7	1
Fraud - Impersonation	130	28	14	1
Fraud - Welfare	0	0	0	0
Fraud - Wire	0	0	0	0
Motor Vehicle Theft	41	24	11	3
Robbery	11	4	2	1
Stolen Property Offenses	6	6	6	1
Theft - Pocket-picking	4	0	0	0
Theft - Purse Snatching	1	0	0	0
Theft - Shoplifting	389	326	289	94
Theft From Building	190	39	24	2
Theft From Coin Machine	0	0	0	0
Theft From Motor Vehicle	117	17	13	1
Theft of Motor Vehicle Parts	72	3	3	0
Theft - All Other Larceny	132	24	19	4
Crimes Against Society				
Drug/Narcotic Violations	352	320	274	54
Drug/Narcotic Equipment Violations	202	199	65	7
Gambling - Betting/Wagering	0	0	0	0
Gambling - Operating/Promoting	0	0	0	0
Gambling - Equipment Violations	0	0	0	0
Gambling - Sports Tampering	0	0	0	0
Pornography/Obscene Material	7	5	2	0
Prostitution	9	9	11	0
Prostitution Assisting/Promoting	1	0	0	0
Weapon Law Violations	26	26	13	0
Total Group A Offenses	2,653	1,468	1,071	210



Friendship Police Department - 2012

2011 Population Estimate	666
Offense Overview	
Offense Total	17
Number Cleared	9
Percent Cleared	52.94 %
Group A Crimes per 100,000 population	2,552.6
Arrest Overview	
Total Arrests	11
Adult Arrests	11
Juvenile Arrests	0
Unknown Age	0
Arrests per 100,000 population	1,651.7
Average number offenses/incident	1.21

Domestic Violence Victims		
Offense	Reported	Cleared
Murder	0	0
Aggravated Assault	1	1
Simple Assault	1	1
Intimidation	1	1
Stalking	0	0
Forcible Rape	0	0
Forcible Sodomy	0	0
Sexual Assault W/Object	0	0
Forcible Fondling	2	2
Incest	0	0
Statutory Rape	2	2
Kidnapping/Abduction	0	0
Total	7	7

TIBRS Group B Arrests		
Offense	Adult	Juvenile
Bad Checks	0	0
Curfew/Vagrancy	0	0
Disorderly Conduct	0	o
DUI	0	0
Drunkenness	1	o
Family-Non Violent	0	0
Liquor Law Violations	0	0
Peeping Tom	0	0
Runaway	0	0
Trespass	0	0
All Other Offenses	1	0
Total Group B	2	0

	Offenses		Arrests	
TIBRS Group A Offenses	Reported	Cleared	Adult	Juvenile
Crimes Against Persons				
Murder	0	0	0	0
Negligent Manslaughter	0	0	0	0
Kidnapping/Abduction	0	0	0	0
Forcible Rape	0	0	0	0
Forcible Sodomy	0	0	0	0
Sexual Assault W/Object	0	0	0	0
Forcible Fondling	2	2	0	0
Incest	0	0	0	0
Statutory Rape	2	2	2	0
Aggravated Assault	1	1	1	0
Simple Assault	1	1	1	0
Intimidation	2	1	2	0
Stalking	0	0	0	0
Crimes Against Property				
Arson	0	0	0	0
Bribery	0	0	0	0
Burglary	0	0	0	0
Counterfeiting/Forgery	2	0	0	0
Destruction/Damage/Vandalism	1	0	0	0
Embezzlement	0	0	0	0
Extortion/Blackmail	0	0	0	0
Fraud - False Pretenses	0	0	0	0
Fraud - Credit Card/ATM	0	0	0	0
Fraud - Impersonation	0	0	0	0
Fraud - Welfare	0	0	0	0
Fraud - Wire	0	0	0	0
Motor Vehicle Theft	0	0	0	0
Robbery	0	0	0	0
	0	0	0	0
Stolen Property Offenses Theft Poolest picking	0	0	0	0
Theft - Pocket-picking Theft - Purse Snatching	0	0	0	0
_		0		0
Theft - Shoplifting	0	1	0	0
Theft From Building Theft From Coin Machine	3	•	1	0
Theft From Motor Vehicle	0	0	0	0
Theft of Motor Vehicle Parts	1			0
	1	0	0	0
Theft - All Other Larceny Crimes Against Society	ı	U	U	0
Drug/Narcotic Violations	1	1	2	0
"				_
Drug/Narcotic Equipment Violations Gambling Botting/Waggring	0	0	0	0
Gambling - Betting/Wagering	0		0	
Gambling - Operating/Promoting	0	0	0	0
Gambling - Equipment Violations	0	0	0	0
Gambling - Sports Tampering	0	0	0	0
Pornography/Obscene Material	0	0	0	0
Prostitution	0	0	0	0
Prostitution Assisting/Promoting	0	0	0	0
Weapon Law Violations	0	0	0	0
Total Group A Offenses	17	9	9	0



Gadsden Police Department - 2012

2011 Population Estimate	468
Offense Overview	
Offense Total	36
Number Cleared	16
Percent Cleared	44.44 %
Group A Crimes per 100,000 population	7,692.3
Arrest Overview	
Total Arrests	14
Adult Arrests	13
Juvenile Arrests	1
Unknown Age	0
Arrests per 100,000 population	2,991.5
Average number offenses/incident	1.29

Domestic Violence Victims		
Offense	Reported	Cleared
Murder	0	0
Aggravated Assault	2	2
Simple Assault	4	4
Intimidation	0	0
Stalking	0	0
Forcible Rape	0	0
Forcible Sodomy	0	0
Sexual Assault W/Object	0	0
Forcible Fondling	0	0
Incest	0	0
Statutory Rape	0	0
Kidnapping/Abduction	0	0
Total	6	6

TIBRS Group B Arrests		
Offense	Adult	Juvenile
Bad Checks	0	0
Curfew/Vagrancy	0	o
Disorderly Conduct	0	o
DUI	1	0
Drunkenness	0	o
Family-Non Violent	0	0
Liquor Law Violations	0	0
Peeping Tom	0	0
Runaway	0	1
Trespass	0	0
All Other Offenses	0	0
Total Group B	1	1

	Offer	nses	Arre	ests
TIBRS Group A Offenses	Reported	Cleared	Adult	Juvenile
Crimes Against Persons				
Murder	0	0	0	0
Negligent Manslaughter	0	0	0	0
Kidnapping/Abduction	0	0	0	0
Forcible Rape	0	0	0	0
Forcible Sodomy	0	0	0	0
Sexual Assault W/Object	0	0	0	0
Forcible Fondling	0	0	0	0
Incest	0	0	0	0
Statutory Rape	0	0	0	0
Aggravated Assault	6	6	4	0
Simple Assault	5	5	5	0
Intimidation	1	0	0	0
Stalking	1	0	0	0
Crimes Against Property				
Arson	0	0	0	0
Bribery	0	0	0	0
Burglary	2	0	0	0
Counterfeiting/Forgery	1	1	0	0
Destruction/Damage/Vandalism	6	1	0	0
Embezzlement	0	0	0	0
Extortion/Blackmail	0	0	0	0
Fraud - False Pretenses	1	0	0	0
Fraud - Credit Card/ATM	0	0	0	0
Fraud - Impersonation	0	0	0	0
Fraud - Welfare	0	0	0	0
Fraud - Wire	0	0	0	0
Motor Vehicle Theft	0	0	0	0
Robbery	0	0	0	0
Stolen Property Offenses	0	0	0	0
Theft - Pocket-picking	0	0	0	0
Theft - Purse Snatching	0	0	0	0
Theft - Shoplifting	0	0	0	0
Theft From Building	3	1	1	0
Theft From Coin Machine	0	0	0	0
Theft From Motor Vehicle	0	0	0	0
Theft of Motor Vehicle Parts	1	0	0	0
Theft - All Other Larceny	6	0	0	0
Crimes Against Society				
Drug/Narcotic Violations	2	1	1	0
Drug/Narcotic Equipment Violations	1	1	1	0
Gambling - Betting/Wagering	0	0	0	0
Gambling - Operating/Promoting	0	0	0	0
Gambling - Equipment Violations	0	0	0	0
Gambling - Sports Tampering	0	0	0	0
Pornography/Obscene Material	0	0	0	0
Prostitution	0	0	0	0
Prostitution Assisting/Promoting	0	0	0	C
Weapon Law Violations	0	0	0	0
Total Group A Offenses	36	16	12	0



Gainesboro Police Department - 2012

2011 Population Estimate	944
Offense Overview	
Offense Total	98
Number Cleared	40
Percent Cleared	40.82 %
Group A Crimes per 100,000 population	10,381.4
Arrest Overview	
Total Arrests	54
Adult Arrests	54
Juvenile Arrests	0
Unknown Age	0
Arrests per 100,000 population	5,720.3
Average number offenses/incident	1.29

Domestic Violence Victims		
Offense	Reported	Cleared
Murder	0	0
Aggravated Assault	3	1
Simple Assault	9	6
Intimidation	1	1
Stalking	0	0
Forcible Rape	0	0
Forcible Sodomy	0	0
Sexual Assault W/Object	0	0
Forcible Fondling	0	0
Incest	0	0
Statutory Rape	0	0
Kidnapping/Abduction	0	0
Total	13	8

TIBRS Group B Arrests		
Offense	Adult	Juvenile
Bad Checks	0	0
Curfew/Vagrancy	0	0
Disorderly Conduct	1	0
DUI	9	0
Drunkenness	8	0
Family-Non Violent	1	0
Liquor Law Violations	2	0
Peeping Tom	0	0
Runaway	0	0
Trespass	1	0
All Other Offenses	1	0
Total Group B	23	0

	Offenses		Arrests	
TIBRS Group A Offenses	Reported	Cleared	Adult	Juvenile
Crimes Against Persons				
Murder	0	0	0	0
Negligent Manslaughter	0	0	0	0
Kidnapping/Abduction	0	0	0	0
Forcible Rape	0	0	0	0
Forcible Sodomy	0	0	0	0
Sexual Assault W/Object	0	0	0	0
Forcible Fondling	1	0	0	0
Incest	0	0	0	0
Statutory Rape	0	0	0	0
Aggravated Assault	9	1	1	0
Simple Assault	17	11	10	0
Intimidation	3	1	1	0
Stalking	0	0	0	0
Crimes Against Property				
Arson	0	0	0	0
Bribery	0	0	0	0
Burglary	3	1	1	0
Counterfeiting/Forgery	1	1	1	0
Destruction/Damage/Vandalism	17	2	1	0
Embezzlement	0	0	0	0
Extortion/Blackmail	0	0	0	0
Fraud - False Pretenses	2	1	0	0
Fraud - Credit Card/ATM	2	0	0	0
Fraud - Impersonation	0	0	0	0
Fraud - Welfare	0	0	0	0
Fraud - Wire	0	0	0	0
Motor Vehicle Theft	2	1	0	0
Robbery	1	0	0	0
Stolen Property Offenses	0	0	0	0
Theft - Pocket-picking	0	0	1	0
Theft - Purse Snatching	0	0	0	0
Theft - Shoplifting	4	2	2	0
Theft From Building	10	1	1	0
Theft From Coin Machine	0	0	0	0
Theft From Motor Vehicle	3	0	0	0
Theft of Motor Vehicle Parts	0	0	0	0
Theft - All Other Larceny	6	2	0	0
Crimes Against Society				
Drug/Narcotic Violations	8	8	8	0
Drug/Narcotic Equipment Violations	8	7	3	0
Gambling - Betting/Wagering	0	0	0	0
Gambling - Operating/Promoting	0	0	0	0
Gambling - Equipment Violations	0	0	0	0
Gambling - Sports Tampering	0	0	0	0
Pornography/Obscene Material	0	0	0	0
Prostitution	0	0	0	0
Prostitution Assisting/Promoting	0	0	0	0
Weapon Law Violations	1	1	1	0
Total Group A Offenses	98	40	31	0



Gallatin Police Department - 2012

2011 Population Estimate	30,838
Offense Overview	
Offense Total	2,226
Number Cleared	1,391
Percent Cleared	62.49 %
Group A Crimes per 100,000 population	7,218.4
Arrest Overview	
Total Arrests	2,057
Adult Arrests	1,826
Juvenile Arrests	231
Unknown Age	0
Arrests per 100,000 population	6,670.3
Average number offenses/incident	1.18

Domestic Violence Victims		
Offense	Reported	Cleared
Murder	0	0
Aggravated Assault	58	55
Simple Assault	324	264
Intimidation	46	31
Stalking	4	2
Forcible Rape	2	0
Forcible Sodomy	1	1
Sexual Assault W/Object	0	0
Forcible Fondling	5	4
Incest	0	0
Statutory Rape	1	1
Kidnapping/Abduction	1	1
Total	442	359

TIBRS Group B Arrests		
Offense	Adult	Juvenile
Bad Checks	0	0
Curfew/Vagrancy	0	32
Disorderly Conduct	35	8
DUI	232	1
Drunkenness	131	2
Family-Non Violent	3	0
Liquor Law Violations	33	2
Peeping Tom	0	0
Runaway	0	23
Trespass	12	o
All Other Offenses	257	57
Total Group B	703	125

	Offenses		Arrests	
TIBRS Group A Offenses	Reported	Cleared	Adult	Juvenile
Crimes Against Persons				
Murder	0	0	2	0
Negligent Manslaughter	0	0	0	0
Kidnapping/Abduction	5	5	4	0
Forcible Rape	5	2	1	0
Forcible Sodomy	1	1	0	1
Sexual Assault W/Object	0	0	0	0
Forcible Fondling	11	6	2	2
Incest	0	0	0	0
Statutory Rape	1	1	1	0
Aggravated Assault	115	96	74	5
Simple Assault	477	319	269	21
Intimidation	109	42	25	1
Stalking	6	3	3	0
Crimes Against Property				
Arson	1	1	1	0
Bribery	0	0	0	0
Burglary	100	41	34	19
Counterfeiting/Forgery	53	23	21	0
Destruction/Damage/Vandalism	171	40	20	4
Embezzlement	17	14	13	1
Extortion/Blackmail	1	1	0	0
Fraud - False Pretenses	48	23	11	0
Fraud - Credit Card/ATM	66	19	7	0
Fraud - Impersonation	47	32	20	1
Fraud - Welfare	0	0	0	0
Fraud - Wire	11	0	0	0
Motor Vehicle Theft	26	14	8	4
Robbery	13	9	8	0
Stolen Property Offenses	5	5	7	3
Theft - Pocket-picking	0	0	1	0
Theft - Purse Snatching	2	1	0	0
Theft - Shoplifting	156	127	134	10
Theft From Building	99	40	22	6
Theft From Coin Machine	0	0	0	0
Theft From Motor Vehicle	57	10	5	2
Theft of Motor Vehicle Parts	30	4	4	0
Theft - All Other Larceny	110	35	47	7
Crimes Against Society				
Drug/Narcotic Violations	274	273	281	17
Drug/Narcotic Equipment Violations	181	180	89	1
Gambling - Betting/Wagering	0	0	0	0
Gambling - Operating/Promoting	1	1	0	0
Gambling - Equipment Violations	1	1	0	0
Gambling - Sports Tampering	0	0	0	0
Pornography/Obscene Material	3	3	2	0
Prostitution	2	2	3	0
Prostitution Assisting/Promoting	0	0	0	0
Weapon Law Violations	21	17	4	1
Total Group A Offenses	2,226	1,391	1,123	106



Gallaway Police Department - 2012

2011 Population Estimate	682
Offense Overview	
Offense Total	30
Number Cleared	20
Percent Cleared	66.67 %
Group A Crimes per 100,000 population	4,398.8
Arrest Overview	
Total Arrests	35
Adult Arrests	35
Juvenile Arrests	0
Unknown Age	0
Arrests per 100,000 population	5,132.0
Average number offenses/incident	1.25

Domestic Violence Victims		
Offense	Reported	Cleared
Murder	0	0
Aggravated Assault	1	1
Simple Assault	2	2
Intimidation	0	0
Stalking	0	0
Forcible Rape	0	0
Forcible Sodomy	0	0
Sexual Assault W/Object	0	0
Forcible Fondling	0	0
Incest	0	0
Statutory Rape	0	0
Kidnapping/Abduction	0	0
Total	3	3

TIBRS Group B Arrests		
Offense	Adult	Juvenile
Bad Checks	1	0
Curfew/Vagrancy	0	0
Disorderly Conduct	5	0
DUI	3	0
Drunkenness	2	0
Family-Non Violent	0	0
Liquor Law Violations	1	0
Peeping Tom	0	0
Runaway	0	0
Trespass	0	0
All Other Offenses	7	0
Total Group B	19	0

	Offenses		Arrests	
TIBRS Group A Offenses	Reported	Cleared	Adult	Juvenile
Crimes Against Persons				
Murder	0	0	0	0
Negligent Manslaughter	0	0	0	0
Kidnapping/Abduction	0	0	0	0
Forcible Rape	0	0	0	0
Forcible Sodomy	0	0	0	0
Sexual Assault W/Object	0	0	0	0
Forcible Fondling	0	0	0	0
Incest	0	0	0	0
Statutory Rape	0	0	0	0
Aggravated Assault	4	4	4	0
Simple Assault	5	5	5	0
Intimidation	2	2	1	0
Stalking	0	0	0	0
Crimes Against Property				
Arson	0	0	0	0
Bribery	0	0	0	0
Burglary	2	0	0	0
Counterfeiting/Forgery	2	1	0	0
Destruction/Damage/Vandalism	3	0	0	0
Embezzlement		0	0	0
Extortion/Blackmail		0	0	0
Fraud - False Pretenses		0	0	0
Fraud - Credit Card/ATM		0	0	0
Fraud - Impersonation		1	1	0
Fraud - Welfare	0	0	0	0
Fraud - Wire		0	0	0
Motor Vehicle Theft		1	1	0
Robbery		0	0	0
Stolen Property Offenses		0	0	0
Theft - Pocket-picking		0	0	0
Theft - Purse Snatching		0	0	0
Theft - Shoplifting		0	0	_
, ,				0
Theft From Building	0	0	0	0
Theft From Coin Machine Theft From Motor Vehicle	0	0	0	0
	1	0	0	0
Theft of Motor Vehicle Parts Theft - All Other Larceny	0 4	0	0 2	0
Crimes Against Society	4	۷	۷	0
Drug/Narcotic Violations	2	2	2	0
	2	1	2	0
Drug/Narcotic Equipment Violations	1		0	0
Gambling - Betting/Wagering	0	0	0	0
Gambling - Operating/Promoting	0	0	0	0
Gambling - Equipment Violations	0	0	0	0
Gambling - Sports Tampering	0	0	0	0
Pornography/Obscene Material	0	0	0	0
Prostitution	0	0	0	0
Prostitution Assisting/Promoting	0	0	0	0
Weapon Law Violations	1	1	0	0
Total Group A Offenses	30	20	16	0



Gates Police Department - 2012

2011 Population Estimate	645
Offense Overview	
Offense Total	38
Number Cleared	3
Percent Cleared	7.89 %
Group A Crimes per 100,000 population	5,891.5
Arrest Overview	
Total Arrests	5
Adult Arrests	5
Juvenile Arrests	0
Unknown Age	0
Arrests per 100,000 population	775.2
Average number offenses/incident	1.09

Domestic Violence Victims		
Offense	Reported	Cleared
Murder	0	0
Aggravated Assault	1	1
Simple Assault	3	2
Intimidation	0	0
Stalking	0	0
Forcible Rape	0	0
Forcible Sodomy	0	0
Sexual Assault W/Object	0	0
Forcible Fondling	0	0
Incest	0	0
Statutory Rape	0	0
Kidnapping/Abduction	0	0
Total	4	3

TIBRS Group B Arrests		
Offense	Adult	Juvenile
Bad Checks	0	0
Curfew/Vagrancy	0	0
Disorderly Conduct	0	0
DUI	0	0
Drunkenness	0	0
Family-Non Violent	0	0
Liquor Law Violations	0	0
Peeping Tom	0	0
Runaway	0	0
Trespass	0	0
All Other Offenses	0	0
Total Group B	0	0

	Offenses		Arrests	
TIBRS Group A Offenses	Reported	Cleared	Adult	Juvenile
Crimes Against Persons				
Murder	0	0	0	0
Negligent Manslaughter	0	0	0	0
Kidnapping/Abduction	0	0	0	0
Forcible Rape	0	0	0	0
Forcible Sodomy	0	0	0	0
Sexual Assault W/Object	0	0	0	0
Forcible Fondling	0	0	0	0
Incest	0	0	0	0
Statutory Rape	0	0	0	0
Aggravated Assault	1	1	3	0
Simple Assault	7	2	2	0
Intimidation	5	0	0	0
Stalking	0	0	0	0
Crimes Against Property				
Arson	0	0	0	0
Bribery	0	0	0	0
Burglary	7	0	0	0
Counterfeiting/Forgery	1	0	0	0
Destruction/Damage/Vandalism	7	0	0	0
Embezzlement	0	0	0	0
Extortion/Blackmail	0	0	0	0
Fraud - False Pretenses	1	0	0	0
Fraud - Credit Card/ATM	0	0	0	0
Fraud - Impersonation	0	0	0	0
Fraud - Welfare	0	0	0	0
Fraud - Wire	0	0	0	0
Motor Vehicle Theft	1	0	0	0
Robbery	0	0	0	0
Stolen Property Offenses	0	0	0	0
Theft - Pocket-picking	0	0	0	0
Theft - Purse Snatching	0	0	0	0
Theft - Shoplifting	0	0	0	0
Theft From Building	0	0	0	0
Theft From Coin Machine	0	0	0	0
Theft From Motor Vehicle	3	0	0	0
Theft of Motor Vehicle Parts	1	0	0	0
Theft - All Other Larceny	4	0	0	0
Crimes Against Society				
Drug/Narcotic Violations	0	0	0	0
Drug/Narcotic Equipment Violations		0	0	0
Gambling - Betting/Wagering		0	0	0
Gambling - Operating/Promoting		0	0	0
Gambling - Equipment Violations		0	0	0
Gambling - Sports Tampering		0	0	0
Pornography/Obscene Material		0	0	0
Prostitution		0	0	0
Prostitution Assisting/Promoting		0	0	0
Weapon Law Violations		0	0	0
Total Group A Offenses	38	3	5	0
Total Group A Offenses	30	3	3	ı ^u



Gatlinburg Police Department - 2012

2011 Population Estimate	4,014
Offense Overview	
Offense Total	950
Number Cleared	333
Percent Cleared	35.05 %
Group A Crimes per 100,000 population	23,667.2
Arrest Overview	
Total Arrests	984
Adult Arrests	943
Juvenile Arrests	41
Unknown Age	0
Arrests per 100,000 population	24,514.2
Average number offenses/incident	1.11

Domestic Violence Victims		
Offense	Reported	Cleared
Murder	0	0
Aggravated Assault	5	5
Simple Assault	28	16
Intimidation	2	1
Stalking	1	0
Forcible Rape	0	0
Forcible Sodomy	0	0
Sexual Assault W/Object	0	0
Forcible Fondling	1	0
Incest	0	0
Statutory Rape	0	0
Kidnapping/Abduction	0	0
Total	37	22

TIBRS Group B Arrests		
Offense	Adult	Juvenile
Bad Checks	0	0
Curfew/Vagrancy	0	0
Disorderly Conduct	19	1
DUI	49	0
Drunkenness	514	0
Family-Non Violent	2	0
Liquor Law Violations	32	3
Peeping Tom	0	0
Runaway	0	3
Trespass	3	0
All Other Offenses	49	12
Total Group B	668	19

	Offenses		Arrests	
TIBRS Group A Offenses	Reported	Cleared	Adult	Juvenile
Crimes Against Persons				
Murder	0	0	0	0
Negligent Manslaughter	0	0	0	0
Kidnapping/Abduction	1	0	0	0
Forcible Rape	2	1	1	0
Forcible Sodomy	0	0	0	0
Sexual Assault W/Object	0	0	0	0
Forcible Fondling	10	4	1	2
Incest	0	0	0	0
Statutory Rape	1	1	0	0
Aggravated Assault	17	12	8	1
Simple Assault	86	36	28	2
Intimidation	19	4	3	0
Stalking	4	0	0	0
Crimes Against Property				
Arson	0	0	0	0
Bribery	0	0	0	0
Burglary	170	14	21	4
Counterfeiting/Forgery	21	3	3	0
Destruction/Damage/Vandalism	76	10	5	5
Embezzlement	20	7	7	0
Extortion/Blackmail	0	0	0	0
Fraud - False Pretenses	20	5	3	0
Fraud - Credit Card/ATM	14	2	2	0
Fraud - Impersonation	2	0	0	0
Fraud - Welfare	0	0	0	0
Fraud - Wire	3	0	0	0
Motor Vehicle Theft	20	8	6	2
Robbery	10	6	5	1
Stolen Property Offenses	0	0	0	0
Theft - Pocket-picking	0	0	0	0
Theft - Purse Snatching	0	0	0	0
Theft - Shoplifting	19	13	14	1
Theft From Building	102	14	11	0
Theft From Coin Machine	26	3	3	0
Theft From Motor Vehicle	60	7	8	0
Theft of Motor Vehicle Parts	5	1	1	0
Theft - All Other Larceny	66	11	17	0
Crimes Against Society				
Drug/Narcotic Violations	99	98	96	3
Drug/Narcotic Equipment Violations	62	59	22	1
Gambling - Betting/Wagering	1	1	2	0
Gambling - Operating/Promoting	0	0	0	0
Gambling - Equipment Violations	0	0	0	0
Gambling - Sports Tampering	0	0	0	0
Pornography/Obscene Material	0	0	0	0
Prostitution	0	0	0	0
Prostitution Assisting/Promoting	2	2	1	0
Weapon Law Violations	12	11	7	0
Total Group A Offenses	950	333	275	22



Germantown Police Department - 2012

2011 Population Estimate	39,161
Offense Overview	
Offense Total	1,279
Number Cleared	458
Percent Cleared	35.81 %
Group A Crimes per 100,000 population	3,266.0
Arrest Overview	
Total Arrests	1,482
Adult Arrests	1,311
Juvenile Arrests	171
Unknown Age	0
Arrests per 100,000 population	3,784.4
Average number offenses/incident	1.12

Domestic Violence Victims		
Offense	Reported	Cleared
Murder	0	0
Aggravated Assault	15	14
Simple Assault	82	63
Intimidation	13	6
Stalking	8	7
Forcible Rape	1	1
Forcible Sodomy	0	0
Sexual Assault W/Object	0	0
Forcible Fondling	0	0
Incest	0	0
Statutory Rape	0	0
Kidnapping/Abduction	0	0
Total	119	91

TIBRS Group B Arrests		
Offense	Adult	Juvenile
Bad Checks	20	1
Curfew/Vagrancy	0	20
Disorderly Conduct	4	2
DUI	82	2
Drunkenness	6	3
Family-Non Violent	0	0
Liquor Law Violations	2	11
Peeping Tom	0	0
Runaway	0	0
Trespass	9	10
All Other Offenses	943	8
Total Group B	1,066	57

	Offenses		Arrests	
TIBRS Group A Offenses	Reported	Cleared	Adult	Juvenile
Crimes Against Persons				
Murder	0	0	0	0
Negligent Manslaughter	0	0	0	0
Kidnapping/Abduction	0	0	0	0
Forcible Rape	1	1	0	0
Forcible Sodomy	0	0	0	0
Sexual Assault W/Object	0	0	0	0
Forcible Fondling	1	0	0	0
Incest	0	0	0	0
Statutory Rape	0	0	0	0
Aggravated Assault	23	20	13	4
Simple Assault	156	121	38	33
Intimidation	45	16	0	6
Stalking	17	13	7	1
Crimes Against Property				
Arson	6	2	0	3
Bribery	0	0	0	0
Burglary	134	12	11	3
Counterfeiting/Forgery	17	5	4	0
Destruction/Damage/Vandalism	99	15	3	4
Embezzlement	3	1	1	0
Extortion/Blackmail	2	2	2	1
Fraud - False Pretenses	22	9	8	0
Fraud - Credit Card/ATM	14	2	1	0
Fraud - Impersonation	108	20	8	0
Fraud - Welfare	0	0	0	0
Fraud - Wire	7	2	1	0
Motor Vehicle Theft	11	5	2	1
Robbery	5	2	1	0
Stolen Property Offenses	4	3	3	0
Theft - Pocket-picking	0	0	0	0
Theft - Purse Snatching	0	0	0	0
Theft - Shoplifting	44	18	21	2
Theft From Building	120	33	18	12
Theft From Coin Machine	1	0	0	0
Theft From Motor Vehicle	226	27	25	2
Theft of Motor Vehicle Parts	20	0	0	0
Theft - All Other Larceny	64	9	11	1
Crimes Against Society				
Drug/Narcotic Violations	61	60	45	31
Drug/Narcotic Equipment Violations	47	47	16	2
Gambling - Betting/Wagering	1	1	0	3
Gambling - Operating/Promoting	0	0	0	0
Gambling - Equipment Violations	0	0	0	0
Gambling - Sports Tampering	0	0	0	0
Pornography/Obscene Material	1	1	0	0
Prostitution	0	0	0	0
Prostitution Assisting/Promoting	0	0	0	0
Weapon Law Violations	19	11	6	5
Total Group A Offenses	1,279	458	245	114



Gibson Police Department - 2012

2011 Population Estimate	398
Offense Overview	
Offense Total	21
Number Cleared	5
Percent Cleared	23.81 %
Group A Crimes per 100,000 population	5,276.4
Arrest Overview	
Total Arrests	6
Adult Arrests	4
Juvenile Arrests	2
Unknown Age	0
Arrests per 100,000 population	1,507.5
Average number offenses/incident	1.05

Domestic Violence Victims		
Offense	Reported	Cleared
Murder	0	0
Aggravated Assault	0	0
Simple Assault	1	1
Intimidation	0	0
Stalking	0	0
Forcible Rape	0	0
Forcible Sodomy	0	0
Sexual Assault W/Object	0	0
Forcible Fondling	0	0
Incest	0	0
Statutory Rape	0	0
Kidnapping/Abduction	0	0
Total	1	1

TIBRS Group B Arrests		
Offense	Adult	Juvenile
Bad Checks	0	0
Curfew/Vagrancy	0	0
Disorderly Conduct	0	0
DUI	0	0
Drunkenness	1	2
Family-Non Violent	0	0
Liquor Law Violations	0	0
Peeping Tom	0	0
Runaway	0	0
Trespass	0	0
All Other Offenses	0	0
Total Group B	1	2

	Offenses		Arrests	
TIBRS Group A Offenses	Reported	Cleared	Adult	Juvenile
Crimes Against Persons				
Murder	0	0	0	0
Negligent Manslaughter	0	0	0	0
Kidnapping/Abduction	0	0	0	0
Forcible Rape	0	0	0	0
Forcible Sodomy	0	0	0	0
Sexual Assault W/Object	0	0	0	0
Forcible Fondling	0	0	0	0
Incest	0	0	0	0
Statutory Rape	0	0	0	0
Aggravated Assault	0	0	0	0
Simple Assault	2	1	0	0
Intimidation	2	0	0	0
Stalking	1	0	0	0
Crimes Against Property				
Arson	0	0	0	0
Bribery	0	0	0	0
Burglary	1	0	0	0
Counterfeiting/Forgery	0	0	0	0
Destruction/Damage/Vandalism	3	0	0	0
Embezzlement	1	1	1	0
Extortion/Blackmail	0	0	0	0
Fraud - False Pretenses	0	0	0	0
Fraud - Credit Card/ATM	0	0	0	0
Fraud - Impersonation	0	0	0	0
Fraud - Welfare	0	0	0	0
Fraud - Wire		0	0	0
Motor Vehicle Theft	1	1	1	0
Robbery	0	0	0	0
Stolen Property Offenses		0	0	0
Theft - Pocket-picking		0	0	0
Theft - Purse Snatching		0	0	0
Theft - Shoplifting	1	0	0	0
Theft From Building	2	1	0	0
Theft From Coin Machine	0	0	0	0
Theft From Motor Vehicle	1	0	0	0
Theft of Motor Vehicle Parts	0	0	0	
Theft - All Other Larceny	3	0	0	
Crimes Against Society				
Drug/Narcotic Violations	2	1	1	0
Drug/Narcotic Equipment Violations	1	0	0	
Gambling - Betting/Wagering	0	0	0	
Gambling - Operating/Promoting		0	0	0
Gambling - Equipment Violations		0	0	0
Gambling - Sports Tampering		0	0	0
Pornography/Obscene Material		0	0	
Prostitution		0	0	
Prostitution Assisting/Promoting		0	0	
Weapon Law Violations		0	0	
Total Group A Offenses	21	5	3	
Total Group A Offenses	21	5	3	۱ ^۷



Gleason Police Department - 2012

2011 Population Estimate	1,443
Offense Overview	
Offense Total	60
Number Cleared	31
Percent Cleared	51.67 %
Group A Crimes per 100,000 population	4,158.0
Arrest Overview	
Total Arrests	47
Adult Arrests	47
Juvenile Arrests	0
Unknown Age	0
Arrests per 100,000 population	3,257.1
Average number offenses/incident	1.15

Domestic Violence Victims		
Offense	Reported	Cleared
Murder	0	0
Aggravated Assault	1	1
Simple Assault	8	5
Intimidation	2	0
Stalking	0	0
Forcible Rape	0	0
Forcible Sodomy	0	0
Sexual Assault W/Object	0	0
Forcible Fondling	0	0
Incest	0	0
Statutory Rape	0	0
Kidnapping/Abduction	0	0
Total	11	6

TIBRS Group B Arrests		
Offense	Adult	Juvenile
Bad Checks	0	0
Curfew/Vagrancy	0	0
Disorderly Conduct	0	0
DUI	9	0
Drunkenness	1	0
Family-Non Violent	0	0
Liquor Law Violations	0	0
Peeping Tom	0	0
Runaway	0	0
Trespass	0	0
All Other Offenses	8	0
Total Group B	18	0

	Offenses		Arrests	
TIBRS Group A Offenses	Reported	Cleared	Adult	Juvenile
Crimes Against Persons				
Murder	0	0	0	0
Negligent Manslaughter	0	0	0	0
Kidnapping/Abduction	0	0	0	0
Forcible Rape	0	0	0	0
Forcible Sodomy	0	0	0	0
Sexual Assault W/Object	0	0	0	0
Forcible Fondling	0	0	0	0
Incest	0	0	0	0
Statutory Rape	0	0	0	0
Aggravated Assault	3	2	1	0
Simple Assault	14	9	9	0
Intimidation	8	2	2	0
Stalking	0	0	0	0
Crimes Against Property				
Arson	0	0	0	0
Bribery	0	0	0	0
Burglary	2	0	0	0
Counterfeiting/Forgery	0	0	0	0
Destruction/Damage/Vandalism	7	2	1	0
Embezzlement	0	0	0	0
Extortion/Blackmail	0	0	0	0
Fraud - False Pretenses	0	0	0	0
Fraud - Credit Card/ATM	0	0	0	0
Fraud - Impersonation	0	0	0	0
Fraud - Welfare	0	0	0	0
Fraud - Wire	0	0	0	0
Motor Vehicle Theft	0	0	0	0
Robbery	0	0	0	0
Stolen Property Offenses	0	0	0	0
Theft - Pocket-picking	0	0	0	0
Theft - Purse Snatching	0	0	0	0
Theft - Shoplifting	1	0	0	0
Theft From Building	1	0	0	0
Theft From Coin Machine	0	0	0	0
Theft From Motor Vehicle	0	0	0	0
Theft of Motor Vehicle Parts	1	0	0	0
Theft - All Other Larceny	10	3	4	0
Crimes Against Society				
Drug/Narcotic Violations	10	10	11	0
Drug/Narcotic Equipment Violations	3	3	1	0
Gambling - Betting/Wagering	0	0	0	0
Gambling - Operating/Promoting	0	0	0	0
Gambling - Equipment Violations	0	0	0	0
Gambling - Sports Tampering	0	0	0	0
Pornography/Obscene Material	0	0	0	0
Prostitution	0	0	0	0
Prostitution Assisting/Promoting	0	0	0	0
Weapon Law Violations	0	0	0	0
Total Group A Offenses	60	31	29	0



Goodlettsville Police Department - 2012

2011 Population Estimate	16,176
Offense Overview	
Offense Total	1,811
Number Cleared	934
Percent Cleared	51.57 %
Group A Crimes per 100,000 population	11,195.6
Arrest Overview	
Total Arrests	1,064
Adult Arrests	814
Juvenile Arrests	250
Unknown Age	0
Arrests per 100,000 population	6,577.6
Average number offenses/incident	1.15

Domestic Violence Victims		
Offense	Reported	Cleared
Murder	0	0
Aggravated Assault	22	18
Simple Assault	142	89
Intimidation	12	6
Stalking	2	0
Forcible Rape	1	0
Forcible Sodomy	2	0
Sexual Assault W/Object	0	0
Forcible Fondling	0	0
Incest	0	0
Statutory Rape	0	0
Kidnapping/Abduction	2	2
Total	183	115

TIBRS Group B Arrests		
Offense	Adult	Juvenile
Bad Checks	0	0
Curfew/Vagrancy	0	5
Disorderly Conduct	11	16
DUI	81	o
Drunkenness	29	o
Family-Non Violent	5	0
Liquor Law Violations	9	o
Peeping Tom	0	0
Runaway	0	o
Trespass	29	7
All Other Offenses	28	10
Total Group B	192	38

Intimidation Stalking Crimes Against Property Arson Bribery	3 0 3 4 2 1 7 0 1 59 251 64 3 134 20	Cleared 1 0 3 1 0 1 4 0 1 40 145 20 0	Adult 1 0 2 1 0 0 2 0 0 24 75 3 0	1 0
Murder Negligent Manslaughter Kidnapping/Abduction Forcible Rape Forcible Sodomy Sexual Assault W/Object Forcible Fondling Incest Statutory Rape Aggravated Assault Simple Assault Intimidation Stalking Crimes Against Property Arson Bribery Burglary	0 3 4 2 1 7 0 1 59 251 64 3 1 0	0 3 1 0 1 4 0 1 40 145 20 0	0 2 1 0 0 2 0 0 24 75 3 0	0 0 0 0 0 0 0 2 11 1
Negligent Manslaughter Kidnapping/Abduction Forcible Rape Forcible Sodomy Sexual Assault W/Object Forcible Fondling Incest Statutory Rape Aggravated Assault Simple Assault Intimidation Stalking Crimes Against Property Arson Bribery Burglary	0 3 4 2 1 7 0 1 59 251 64 3 1 0	0 3 1 0 1 4 0 1 40 145 20 0	0 2 1 0 0 2 0 0 24 75 3 0	0 0 0 0 0 0 0 2 11 1
Kidnapping/Abduction Forcible Rape Forcible Sodomy Sexual Assault W/Object Forcible Fondling Incest Statutory Rape Aggravated Assault Simple Assault Intimidation Stalking Crimes Against Property Arson Bribery Burglary	3 4 2 1 7 0 1 59 251 64 3 1 0	3 1 0 1 4 0 1 40 145 20 0	2 1 0 0 2 0 24 75 3 0	0 0 0 0 0 0 0 2 11 1
Forcible Rape Forcible Sodomy Sexual Assault W/Object Forcible Fondling Incest Statutory Rape Aggravated Assault Simple Assault Intimidation Stalking Crimes Against Property Arson Bribery Burglary	4 2 1 7 0 1 59 251 64 3 1 0	1 0 1 4 0 1 40 145 20 0	1 0 0 2 0 0 24 75 3 0	0 0 0 0 0 2 11 1
Forcible Sodomy Sexual Assault W/Object Forcible Fondling Incest Statutory Rape Aggravated Assault Simple Assault Intimidation Stalking Crimes Against Property Arson Bribery Burglary	2 1 7 0 1 59 251 64 3 1 0	0 1 4 0 1 40 145 20 0	0 0 2 0 0 24 75 3 0	0 0 0 0 0 2 11 1 0
Sexual Assault W/Object Forcible Fondling Incest Statutory Rape Aggravated Assault Simple Assault Intimidation Stalking Crimes Against Property Arson Bribery Burglary	1 7 0 1 59 251 64 3 1 0	1 4 0 1 40 145 20 0	0 2 0 0 24 75 3 0	0 0 0 0 2 11 1 0
Forcible Fondling Incest Statutory Rape Aggravated Assault Simple Assault Intimidation Stalking Crimes Against Property Arson Bribery Burglary	7 0 1 59 251 64 3 1 0	4 0 1 40 145 20 0	2 0 0 24 75 3 0	0 0 0 2 11 1 0
Incest Statutory Rape Aggravated Assault Simple Assault Intimidation Stalking Crimes Against Property Arson Bribery Burglary	0 1 59 251 64 3 1 0	0 1 40 145 20 0	0 0 24 75 3 0	0 0 2 11 1 0
Statutory Rape Aggravated Assault Simple Assault Intimidation Stalking Crimes Against Property Arson Bribery Burglary	1 59 251 64 3 1 0	1 40 145 20 0	0 24 75 3 0	0 2 11 1 0
Aggravated Assault Simple Assault Intimidation Stalking Crimes Against Property Arson Bribery Burglary	59 251 64 3 1 0	40 145 20 0	24 75 3 0	2 11 1 0
Simple Assault Intimidation Stalking Crimes Against Property Arson Bribery Burglary	251 64 3 1 0	145 20 0	75 3 0	11 1 0
Intimidation Stalking Crimes Against Property Arson Bribery Burglary	64 3 1 0	20 0	3 0 0	1 0
Stalking Crimes Against Property Arson Bribery Burglary	1 0 134	0	0	0
Crimes Against Property Arson Bribery Burglary	1 0 134	1	0	
Arson Bribery Burglary	0 134			0
Bribery Burglary	0 134			0
Burglary	134	0	_	
Burglary			0	0
• •	20	15	12	3
Countellelling/Forgery	20	9	10	1
	144	33	13	1
Embezzlement	10	6	5	0
Extortion/Blackmail	2	0	0	0
Fraud - False Pretenses	43	11	5	0
Fraud - Credit Card/ATM	2	2	2	0
Fraud - Impersonation	42	18	11	2
Fraud - Welfare	0	0	0	0
Fraud - Wire	0	0	0	0
Motor Vehicle Theft	19	2	0	1
Robbery	24	6	5	0
Stolen Property Offenses	4	4	5	1
Theft - Pocket-picking	1	0	0	0
Theft - Purse Snatching	1	0	0	0
Theft - Shoplifting	429	393	311	169
Theft From Building	81	6	4	0
Theft From Coin Machine	4	0	0	0
Theft From Motor Vehicle	110	17	9	0
Theft of Motor Vehicle Parts	52	5	1	0
Theft - All Other Larceny	78	11	10	0
Crimes Against Society				
Drug/Narcotic Violations	128	101	91	15
Drug/Narcotic Equipment Violations	67	62	14	3
Gambling - Betting/Wagering	0	0	0	0
Gambling - Operating/Promoting	0	0	0	0
Gambling - Equipment Violations	0	0	0	0
Gambling - Sports Tampering	0	0	0	0
Pornography/Obscene Material	0	0	0	0
Prostitution	0	0	0	0
Prostitution Assisting/Promoting	0	0	0	0
Weapon Law Violations	17	16	6	3
Total Group A Offenses 1,	811	934	622	212



Gordonsville Police Department - 2012

2011 Population Estimate	1,212
Offense Overview	
Offense Total	43
Number Cleared	22
Percent Cleared	51.16 %
Group A Crimes per 100,000 population	3,547.9
Arrest Overview	
Total Arrests	58
Adult Arrests	58
Juvenile Arrests	0
Unknown Age	0
Arrests per 100,000 population	4,785.5
Average number offenses/incident	1.08

Domestic Violence Victims		
Offense	Reported	Cleared
Murder	0	0
Aggravated Assault	1	1
Simple Assault	4	4
Intimidation	0	0
Stalking	0	0
Forcible Rape	0	0
Forcible Sodomy	0	0
Sexual Assault W/Object	1	1
Forcible Fondling	1	0
Incest	0	0
Statutory Rape	0	0
Kidnapping/Abduction	0	0
Total	7	6

TIBRS Group B Arrests		
Offense	Adult	Juvenile
Bad Checks	25	0
Curfew/Vagrancy	0	0
Disorderly Conduct	0	0
DUI	6	0
Drunkenness	8	0
Family-Non Violent	1	0
Liquor Law Violations	0	0
Peeping Tom	0	0
Runaway	0	0
Trespass	0	0
All Other Offenses	0	0
Total Group B	40	0

	Offenses		Arrests	
TIBRS Group A Offenses	Reported	Cleared	Adult	Juvenile
Crimes Against Persons				
Murder	0	0	0	0
Negligent Manslaughter	0	0	0	0
Kidnapping/Abduction	0	0	0	0
Forcible Rape	0	0	0	0
Forcible Sodomy	0	0	0	0
Sexual Assault W/Object	1	1	1	0
Forcible Fondling	1	0	0	0
Incest	0	0	0	0
Statutory Rape	0	0	0	0
Aggravated Assault	3	3	3	0
Simple Assault	6	6	5	0
Intimidation	1	0	0	0
Stalking	0	0	0	0
Crimes Against Property				
Arson	0	0	0	0
Bribery	0	0	0	0
Burglary	5	2	2	0
Counterfeiting/Forgery	1	1	1	0
Destruction/Damage/Vandalism	7	1	1	0
Embezzlement	1	1	1	0
Extortion/Blackmail	0	0	0	0
Fraud - False Pretenses	2	1	0	0
Fraud - Credit Card/ATM	0	0	0	0
Fraud - Impersonation	0	0	0	0
Fraud - Welfare	0	0	0	0
Fraud - Wire	0	0	0	0
Motor Vehicle Theft	0	0	0	0
Robbery	0	0	0	0
Stolen Property Offenses	0	0	0	0
Theft - Pocket-picking	0	0	0	0
Theft - Purse Snatching		0	0	0
Theft - Shoplifting	0	0	0	0
Theft From Building	4	0	0	0
Theft From Coin Machine	0	0	0	0
Theft From Motor Vehicle		0	0	0
Theft of Motor Vehicle Parts	2	1	1	0
Theft - All Other Larceny	3	0	0	0
Crimes Against Society				
Drug/Narcotic Violations	3	3	3	0
Drug/Narcotic Equipment Violations	2	2	0	0
Gambling - Betting/Wagering		0	0	0
Gambling - Operating/Promoting		0	0	0
Gambling - Equipment Violations	0	0	0	0
Gambling - Sports Tampering	0	0	0	0
Pornography/Obscene Material		0	0	0
Prostitution		0	0	0
Prostitution Assisting/Promoting		0	0	0
Weapon Law Violations		0	0	0
Total Group A Offenses	43	22	18	0
Total Group A Officiacs	70		.0	ľ



Grand Junction Police Department - 2012

2011 Population Estimate	319
Offense Overview	
Offense Total	57
Number Cleared	40
Percent Cleared	70.18 %
Group A Crimes per 100,000 population	17,868.3
Arrest Overview	
Total Arrests	65
Adult Arrests	61
Juvenile Arrests	4
Unknown Age	0
Arrests per 100,000 population	20,376.2
Average number offenses/incident	1.08

Domestic Violence Victims		
Offense	Reported	Cleared
Murder	0	0
Aggravated Assault	0	0
Simple Assault	4	4
Intimidation	4	4
Stalking	0	0
Forcible Rape	0	0
Forcible Sodomy	0	0
Sexual Assault W/Object	0	0
Forcible Fondling	0	0
Incest	0	0
Statutory Rape	0	0
Kidnapping/Abduction	0	0
Total	8	8

TIBRS Group B Arrests		
Offense	Adult	Juvenile
Bad Checks	0	0
Curfew/Vagrancy	0	0
Disorderly Conduct	0	o
DUI	4	o
Drunkenness	1	o
Family-Non Violent	0	0
Liquor Law Violations	1	o
Peeping Tom	0	0
Runaway	0	o
Trespass	0	o
All Other Offenses	12	2
Total Group B	18	2

	Offenses		Arrests	
TIBRS Group A Offenses	Reported	Cleared	Adult	Juvenile
Crimes Against Persons				
Murder	0	0	0	0
Negligent Manslaughter	0	0	0	0
Kidnapping/Abduction	0	0	0	0
Forcible Rape	0	0	0	0
Forcible Sodomy	0	0	0	0
Sexual Assault W/Object	0	0	0	0
Forcible Fondling	0	0	0	0
Incest	0	0	0	0
Statutory Rape	0	0	0	0
Aggravated Assault	0	0	0	0
Simple Assault	4	4	4	0
Intimidation	8	5	5	0
Stalking	0	0	0	0
Crimes Against Property				
Arson	1	0	0	0
Bribery	0	0	0	0
Burglary	4	1	2	0
Counterfeiting/Forgery	1	0	0	0
Destruction/Damage/Vandalism	2	0	0	0
Embezzlement	0	0	0	0
Extortion/Blackmail	0	0	0	0
Fraud - False Pretenses	0	0	0	0
Fraud - Credit Card/ATM	0	0	0	0
Fraud - Impersonation	1	1	3	0
Fraud - Welfare	0	0	0	0
Fraud - Wire	0	0	0	0
Motor Vehicle Theft	2	1	0	1
Robbery	0	0	0	0
Stolen Property Offenses	0	0	0	0
Theft - Pocket-picking	0	0	0	0
Theft - Purse Snatching	0	0	0	0
Theft - Shoplifting	9	9	9	1
Theft From Building	1	1	1	0
Theft From Coin Machine	0	0	0	0
Theft From Motor Vehicle	1	0	0	0
Theft of Motor Vehicle Parts	0	0	0	0
Theft - All Other Larceny	6	1	1	0
Crimes Against Society				
Drug/Narcotic Violations	13	13	14	0
Drug/Narcotic Equipment Violations	1	1	1	0
Gambling - Betting/Wagering	0	0	0	0
Gambling - Operating/Promoting	0	0	0	0
Gambling - Equipment Violations	0	0	0	0
Gambling - Sports Tampering	0	0	0	0
Pornography/Obscene Material	0	0	0	0
Prostitution	0	0	0	0
Prostitution Assisting/Promoting	0	0	0	0
Weapon Law Violations	3	3	3	0
Total Group A Offenses	57	40	43	2
	– • • • • • • • • • • • • • • • • • • •			_



Graysville Police Department - 2012

2011 Population Estimate	1,517
Offense Overview	
Offense Total	49
Number Cleared	33
Percent Cleared	67.35 %
Group A Crimes per 100,000 population	3,230.1
Arrest Overview	
Total Arrests	41
Adult Arrests	38
Juvenile Arrests	3
Unknown Age	0
Arrests per 100,000 population	2,702.7
Average number offenses/incident	1.07

Domestic Violence Victims		
Offense	Reported	Cleared
Murder	0	C
Aggravated Assault	2	2
Simple Assault	7	7
Intimidation	1	1
Stalking	0	0
Forcible Rape	0	0
Forcible Sodomy	0	0
Sexual Assault W/Object	0	0
Forcible Fondling	0	0
Incest	0	0
Statutory Rape	2	2
Kidnapping/Abduction	0	0
Total	12	12

TIBRS Group B Arrests		
Offense	Adult	Juvenile
Bad Checks	0	0
Curfew/Vagrancy	0	0
Disorderly Conduct	0	o
DUI	11	o
Drunkenness	2	2
Family-Non Violent	0	0
Liquor Law Violations	0	o
Peeping Tom	0	0
Runaway	0	o
Trespass	0	o
All Other Offenses	0	0
Total Group B	13	2

	Offenses		Arrests	
TIBRS Group A Offenses	Reported	Cleared	Adult	Juvenile
Crimes Against Persons				
Murder	0	0	0	0
Negligent Manslaughter	0	0	0	0
Kidnapping/Abduction	0	0	0	0
Forcible Rape	0	0	0	0
Forcible Sodomy	0	0	0	0
Sexual Assault W/Object	0	0	0	0
Forcible Fondling	0	0	0	0
Incest	0	0	0	0
Statutory Rape	2	2	2	0
Aggravated Assault	3	2	2	0
Simple Assault	9	9	7	0
Intimidation	2	1	1	0
Stalking	0	0	0	0
Crimes Against Property				
Arson	0	0	0	0
Bribery	0	0	0	0
Burglary	3	0	0	0
Counterfeiting/Forgery	0	0	0	0
Destruction/Damage/Vandalism	6	3	1	1
Embezzlement	0	0	0	0
Extortion/Blackmail		0	0	0
Fraud - False Pretenses		0	0	0
Fraud - Credit Card/ATM	0	0	0	0
Fraud - Impersonation		0	0	0
Fraud - Welfare		0	0	0
Fraud - Wire		0	0	0
Motor Vehicle Theft	2	2	1	0
Robbery	0	0	0	0
Stolen Property Offenses		0	0	0
Theft - Pocket-picking		0	0	0
Theft - Purse Snatching		0	0	0
Theft - Shoplifting		0	0	0
Theft From Building	2	0	0	0
Theft From Coin Machine		0	0	0
Theft From Motor Vehicle	4	1	0	0
Theft of Motor Vehicle Parts		0		
Theft - All Other Larceny	0 2	0	0	0
Crimes Against Society	2	U	0	0
Drug/Narcotic Violations	9	9	7	0
Drug/Narcotic Equipment Violations		4		
Gambling - Betting/Wagering	4 0	0	4	0
		_	_	
Gambling - Operating/Promoting	0	0	0	0
Gambling - Equipment Violations	0		0	
Gambling - Sports Tampering	0	0	0	0
Pornography/Obscene Material	0	0	0	0
Prostitution	0	0	0	0
Prostitution Assisting/Promoting	0	0	0	0
Weapon Law Violations	0 49	0	0	0 1
Total Group A Offenses	49	33	25	1



Greenbrier Police Department - 2012

2011 Population Estimate	6,514
Offense Overview	
Offense Total	353
Number Cleared	164
Percent Cleared	46.46 %
Group A Crimes per 100,000 population	5,419.1
Arrest Overview	
Total Arrests	152
Adult Arrests	117
Juvenile Arrests	35
Unknown Age	0
Arrests per 100,000 population	2,333.4
Average number offenses/incident	1.14

Domestic Violence Victims		
Offense	Reported	Cleared
Murder	0	0
Aggravated Assault	3	3
Simple Assault	43	37
Intimidation	12	9
Stalking	1	0
Forcible Rape	0	0
Forcible Sodomy	0	0
Sexual Assault W/Object	0	0
Forcible Fondling	0	0
Incest	0	0
Statutory Rape	0	0
Kidnapping/Abduction	0	0
Total	59	49

TIBRS Group B Arrests		
Offense	Adult	Juvenile
Bad Checks	0	0
Curfew/Vagrancy	0	5
Disorderly Conduct	6	1
DUI	23	0
Drunkenness	8	0
Family-Non Violent	0	0
Liquor Law Violations	7	2
Peeping Tom	0	0
Runaway	0	6
Trespass	2	1
All Other Offenses	9	8
Total Group B	55	23

	Offenses		Arrests	
TIBRS Group A Offenses	Reported	Cleared	Adult	Juvenile
Crimes Against Persons				
Murder	0	0	0	0
Negligent Manslaughter	0	0	0	0
Kidnapping/Abduction	0	0	0	0
Forcible Rape	0	0	0	0
Forcible Sodomy	0	0	0	0
Sexual Assault W/Object	0	0	0	0
Forcible Fondling	0	0	0	0
Incest	0	0	0	0
Statutory Rape	0	0	0	0
Aggravated Assault	9	8	4	0
Simple Assault	76	54	18	3
Intimidation	31	20	3	0
Stalking	2	0	0	0
Crimes Against Property				
Arson	0	0	0	0
Bribery	0	0	0	0
Burglary	31	5	1	0
Counterfeiting/Forgery	3	1	1	0
Destruction/Damage/Vandalism	52	5	2	1
Embezzlement	0	0	0	0
Extortion/Blackmail	0	0	0	0
Fraud - False Pretenses	5	2	1	0
Fraud - Credit Card/ATM	1	0	0	0
Fraud - Impersonation	2	1	0	0
Fraud - Welfare	0	0	0	0
Fraud - Wire	0	0	0	0
Motor Vehicle Theft	6	2	1	0
Robbery	1	0	0	0
Stolen Property Offenses	0	0	0	0
Theft - Pocket-picking	0	0	0	0
Theft - Purse Snatching	0	0	0	0
Theft - Shoplifting	5	3	0	0
Theft From Building	22	8	3	0
Theft From Coin Machine	0	0	0	0
Theft From Motor Vehicle	14	2	2	0
Theft of Motor Vehicle Parts	11	0	0	0
Theft - All Other Larceny	21	6	0	3
Crimes Against Society				
Drug/Narcotic Violations	48	36	23	5
Drug/Narcotic Equipment Violations	11	10	2	0
Gambling - Betting/Wagering	0	0	0	0
Gambling - Operating/Promoting	0	0	0	0
Gambling - Equipment Violations	0	0	0	0
Gambling - Sports Tampering	0	0	0	0
Pornography/Obscene Material	0	0	0	0
Prostitution	0	0	0	0
Prostitution Assisting/Promoting	0	0	0	0
Weapon Law Violations	2	1	1	0
Total Group A Offenses	353	164	62	12



Greeneville Police Department - 2012

2011 Population Estimate	15,170
Offense Overview	
Offense Total	2,262
Number Cleared	891
Percent Cleared	39.39 %
Group A Crimes per 100,000 population	14,911.0
Arrest Overview	
Total Arrests	938
Adult Arrests	905
Juvenile Arrests	33
Unknown Age	0
Arrests per 100,000 population	6,183.3
Average number offenses/incident	1.14

Domestic Violence Victims		
Offense	Reported	Cleared
Murder	0	0
Aggravated Assault	43	34
Simple Assault	119	90
Intimidation	54	32
Stalking	3	1
Forcible Rape	1	0
Forcible Sodomy	0	0
Sexual Assault W/Object	1	0
Forcible Fondling	4	4
Incest	2	0
Statutory Rape	0	0
Kidnapping/Abduction	2	2
Total	229	163

TIBRS Group B Arrests		
Offense	Adult	Juvenile
Bad Checks	0	0
Curfew/Vagrancy	0	0
Disorderly Conduct	7	0
DUI	97	0
Drunkenness	94	0
Family-Non Violent	1	0
Liquor Law Violations	5	0
Peeping Tom	0	0
Runaway	0	4
Trespass	13	0
All Other Offenses	150	2
Total Group B	367	6

Intimidation 1 Stalking Crimes Against Property Arson Bribery	1 0 6 5 1 1 9 2 3 92 214 157 8 0 191 138	Cleared 0 0 6 2 1 0 7 0 65 148 72 3	Adult 0 0 0 0 0 0 0 40 94 18 1	Juvenile 0 0 0 0 0 0 0 0 0 2 0 0 0 0 0 0 0 0 0
Murder Negligent Manslaughter Kidnapping/Abduction Forcible Rape Forcible Sodomy Sexual Assault W/Object Forcible Fondling Incest Statutory Rape Aggravated Assault Simple Assault Intimidation Stalking Crimes Against Property Arson Bribery	0 6 5 1 1 9 2 3 92 214 157 8 3 0 191	0 6 2 1 0 7 0 65 148 72 3	0 0 0 0 0 0 40 94 18 1	0 0 0 0 0 0 0 2 0
Negligent Manslaughter Kidnapping/Abduction Forcible Rape Forcible Sodomy Sexual Assault W/Object Forcible Fondling Incest Statutory Rape Aggravated Assault Simple Assault Intimidation 1 Stalking Crimes Against Property Arson Bribery	0 6 5 1 1 9 2 3 92 214 157 8 3 0 191	0 6 2 1 0 7 0 65 148 72 3	0 0 0 0 0 0 40 94 18 1	0 0 0 0 0 0 0 0 2 0
Kidnapping/Abduction Forcible Rape Forcible Sodomy Sexual Assault W/Object Forcible Fondling Incest Statutory Rape Aggravated Assault Simple Assault Intimidation 1 Stalking Crimes Against Property Arson Bribery	6 5 1 1 9 2 3 92 214 157 8 3 0 191	6 2 1 0 7 0 0 65 148 72 3	0 0 0 0 0 0 40 94 18 1	0 0 0 0 0 0 0 0 2
Forcible Rape Forcible Sodomy Sexual Assault W/Object Forcible Fondling Incest Statutory Rape Aggravated Assault Simple Assault Intimidation 1 Stalking Crimes Against Property Arson Bribery	5 1 1 9 2 3 92 214 157 8 3 0	2 1 0 7 0 0 65 148 72 3	0 0 0 0 0 40 94 18 1	0 0 0 0 0 0 2 0
Forcible Sodomy Sexual Assault W/Object Forcible Fondling Incest Statutory Rape Aggravated Assault Simple Assault Intimidation 1 Stalking Crimes Against Property Arson Bribery	1 9 2 3 92 214 157 8 3 0	1 0 7 0 0 65 148 72 3	0 0 0 0 40 94 18 1	0 0 0 0 0 2 0
Sexual Assault W/Object Forcible Fondling Incest Statutory Rape Aggravated Assault Simple Assault Intimidation Stalking Crimes Against Property Arson Bribery	1 9 2 3 92 214 157 8 3 0	0 7 0 0 65 148 72 3	0 0 0 0 40 94 18 1	0 0 0 0 0 2 0
Forcible Fondling Incest Statutory Rape Aggravated Assault Simple Assault Intimidation 1 Stalking Crimes Against Property Arson Bribery	9 2 3 92 214 157 8 3 0	7 0 0 65 148 72 3	0 0 40 94 18 1	0 0 0 0 2 0 0
Incest Statutory Rape Aggravated Assault Simple Assault Intimidation 1 Stalking Crimes Against Property Arson Bribery	2 3 92 214 157 8 3 0	0 0 65 148 72 3	0 0 40 94 18 1	0 0 0 2 0 0
Statutory Rape Aggravated Assault Simple Assault Intimidation 1 Stalking Crimes Against Property Arson Bribery	3 92 214 157 8 3 0	0 65 148 72 3	0 40 94 18 1	0 0 2 0 0
Aggravated Assault Simple Assault Intimidation Stalking Crimes Against Property Arson Bribery	92 214 157 8 3 0 191	65 148 72 3	40 94 18 1	0 2 0 0
Simple Assault 22 Intimidation 1 Stalking Crimes Against Property Arson Bribery	214 157 8 3 0	148 72 3	94 18 1 2	2 0 0
Intimidation 1 Stalking Crimes Against Property Arson Bribery	157 8 3 0 191	72 3 2	18 1 2	0
Stalking Crimes Against Property Arson Bribery	3 0 191	2	1	0
Crimes Against Property Arson Bribery	3 0 191	2	2	
Arson Bribery	0 191			0
Bribery	0 191			0
	0 191	0	0	1
			0	0
"	120	26	13	1
Counterfeiting/Forgery 1	ıoo	36	28	0
	231	42	15	5
Embezzlement	9	5	2	0
Extortion/Blackmail	0	0	0	0
Fraud - False Pretenses	93	38	5	0
Fraud - Credit Card/ATM	62	27	27	0
Fraud - Impersonation	37	13	5	0
Fraud - Welfare	0	0	0	0
Fraud - Wire	4	2	2	0
Motor Vehicle Theft	40	19	15	1
Robbery	18	5	3	0
Stolen Property Offenses	2	2	2	0
Theft - Pocket-picking	4	2	0	0
Theft - Purse Snatching	5	0	0	0
Theft - Shoplifting 1	192	132	124	10
Theft From Building 1	119	24	10	1
Theft From Coin Machine	11	0	0	0
Theft From Motor Vehicle 1	175	15	6	0
Theft of Motor Vehicle Parts	32	1	0	0
Theft - All Other Larceny 2	254	57	17	3
Crimes Against Society				
Drug/Narcotic Violations	79	77	69	4
Drug/Narcotic Equipment Violations	53	52	32	0
Gambling - Betting/Wagering	0	0	0	0
Gambling - Operating/Promoting	0	0	0	0
Gambling - Equipment Violations	0	0	0	0
Gambling - Sports Tampering	0	0	0	0
Pornography/Obscene Material	1	0	0	0
Prostitution	0	0	0	0
Prostitution Assisting/Promoting	0	0	0	0
Weapon Law Violations	10	10	8	0
Total Group A Offenses 2,2	262	891	538	27



Greenfield Police Department - 2012

2011 Population Estimate	2,180
Offense Overview	
Offense Total	73
Number Cleared	38
Percent Cleared	52.05 %
Group A Crimes per 100,000 population	3,348.6
Arrest Overview	
Total Arrests	73
Adult Arrests	67
Juvenile Arrests	6
Unknown Age	0
Arrests per 100,000 population	3,348.6
Average number offenses/incident	1.18

Domestic Violence Victims		
Offense	Reported	Cleared
Murder	0	0
Aggravated Assault	2	2
Simple Assault	7	5
Intimidation	2	0
Stalking	0	0
Forcible Rape	0	0
Forcible Sodomy	0	0
Sexual Assault W/Object	0	0
Forcible Fondling	0	0
Incest	0	0
Statutory Rape	0	0
Kidnapping/Abduction	0	0
Total	11	7

TIBRS Group B Arrests		
Offense	Adult	Juvenile
Bad Checks	1	0
Curfew/Vagrancy	0	o
Disorderly Conduct	4	o
DUI	15	o
Drunkenness	3	o
Family-Non Violent	0	0
Liquor Law Violations	2	o
Peeping Tom	0	0
Runaway	0	o
Trespass	0	o
All Other Offenses	1	0
Total Group B	26	0

	Offer	nses	Arre	ests
TIBRS Group A Offenses	Reported	Cleared	Adult	Juvenile
Crimes Against Persons				
Murder	0	0	0	0
Negligent Manslaughter	0	0	0	0
Kidnapping/Abduction	0	0	0	0
Forcible Rape	0	0	0	0
Forcible Sodomy	0	0	0	0
Sexual Assault W/Object	0	0	0	0
Forcible Fondling	0	0	0	0
Incest	0	0	0	0
Statutory Rape	0	0	0	0
Aggravated Assault	4	3	3	0
Simple Assault	16	7	8	0
Intimidation	4	0	0	0
Stalking	0	0	0	0
Crimes Against Property				
Arson	0	0	0	0
Bribery	0	0	0	0
Burglary	9	5	9	0
Counterfeiting/Forgery	0	0	0	0
Destruction/Damage/Vandalism	8	2	0	3
Embezzlement	1	1	1	0
Extortion/Blackmail	0	0	0	0
Fraud - False Pretenses	1	0	0	0
Fraud - Credit Card/ATM	0	0	0	0
Fraud - Impersonation	0	0	0	0
Fraud - Welfare	0	0	0	0
Fraud - Wire	0	0	0	0
Motor Vehicle Theft	1	1	1	0
Robbery	1	1	3	0
Stolen Property Offenses	0	0	0	0
Theft - Pocket-picking	0	0	0	0
Theft - Purse Snatching	0	0	0	0
Theft - Shoplifting	4	3	2	1
Theft From Building	3	1	1	0
Theft From Coin Machine	0	0	0	0
Theft From Motor Vehicle	0	0	0	0
Theft of Motor Vehicle Parts	1	1	4	0
Theft - All Other Larceny	8	1	1	0
Crimes Against Society				
Drug/Narcotic Violations	7	7	7	2
Drug/Narcotic Equipment Violations	4	4	0	0
Gambling - Betting/Wagering	0	0	0	0
Gambling - Operating/Promoting	0	0	0	0
Gambling - Equipment Violations	0	0	0	0
Gambling - Sports Tampering	0	0	0	0
Pornography/Obscene Material	0	0	0	0
Prostitution	0	0	0	0
Prostitution Assisting/Promoting	0	0	0	0
Weapon Law Violations	1	1	1	0
Total Group A Offenses	73	38	41	6



Halls Police Department - 2012

2011 Population Estimate	2,249
Offense Overview	
Offense Total	156
Number Cleared	95
Percent Cleared	60.90 %
Group A Crimes per 100,000 population	6,936.4
Arrest Overview	
Total Arrests	118
Adult Arrests	111
Juvenile Arrests	7
Unknown Age	0
Arrests per 100,000 population	5,246.8
Average number offenses/incident	1.23

Domestic Violence Victims		
Offense	Reported	Cleared
Murder	0	0
Aggravated Assault	2	2
Simple Assault	23	22
Intimidation	2	1
Stalking	0	0
Forcible Rape	0	0
Forcible Sodomy	0	0
Sexual Assault W/Object	0	0
Forcible Fondling	0	0
Incest	0	0
Statutory Rape	0	0
Kidnapping/Abduction	0	0
Total	27	25

TIBRS Group B Arrests		
Offense	Adult	Juvenile
Bad Checks	0	0
Curfew/Vagrancy	0	0
Disorderly Conduct	3	0
DUI	12	0
Drunkenness	13	0
Family-Non Violent	0	0
Liquor Law Violations	0	0
Peeping Tom	0	0
Runaway	0	0
Trespass	2	0
All Other Offenses	4	0
Total Group B	34	0

Crimes Against Persons		Offer	nses	Arre	ests
Murder 0 0 0 Negligent Manslaughter 0 0 0 Kidnapping/Abduction 0 0 0 Forcible Rape 0 0 0 Forcible Sodomy 0 0 0 Sexual Assault W/Object 0 0 0 Forcible Fondling 0 0 0 Incest 0 0 0 Statutory Rape 0 0 0 Aggravated Assault 10 9 12 Simple Assault 34 30 23 Intimidation 7 1 1 Stalking 1 0 0 Crimes Against Property Assault 30 23 Intimidation 7 1 1 1 Stalking 1 0 0 0 Burglast 1 0 0 0 Burglast 1 0 0 0	TIBRS Group A Offenses	Reported	Cleared	Adult	Juvenile
Negligent Manslaughter 0 0 0 Kidnapping/Abduction 0 0 0 0 Forcible Rape 0	Crimes Against Persons				
Kidnapping/Abduction 0 0 0 Forcible Rape 0 0 0 Forcible Sodomy 0 0 0 Sexual Assault W/Object 0 0 0 Forcible Fondling 0 0 0 Incest 0 0 0 Statutory Rape 0 0 0 Aggravated Assault 10 9 12 Simple Assault 34 30 23 Intimidation 7 1 1 Stalking 1 0 0 Crimss Against Property 0 0 0 Arson 1 0 0 Bribery 0 0 0 Burglary 19 2 2 Counterfeiting/Forgery 4 4 4 Destruction/Damage/Vandalism 15 4 3 Embezzlement 1 1 1 1 Extortion/Damage/Vandalism	Murder	0	0	0	0
Forcible Rape Forcible Sodomy Sexual Assault W/Object Forcible Fondling Fon	Negligent Manslaughter	0	0	0	0
Forcible Sodomy	Kidnapping/Abduction	0	0	0	0
Sexual Assault W/Object 0 0 0 Forcible Fondling 0 0 0 Incest 0 0 0 Statutory Rape 0 0 0 Aggravated Assault 10 9 12 Simple Assault 34 30 23 Intimidation 7 1 1 Stalking 1 0 0 Crimes Against Property 0 0 0 Arson 1 0 0 0 Burglary 19 2 2 2 Counterfeiting/Forgery 4 4 4 4 4 Destruction/Damage/Vandalism 15 4 3 4 Embezzlement 1	Forcible Rape	0	0	0	0
Forcible Fondling	Forcible Sodomy	0	0	0	0
Incest	Sexual Assault W/Object	0	0	0	0
Statutory Rape 0 0 0 Aggravated Assault 10 9 12 Simple Assault 34 30 23 Intimidation 7 1 1 Stalking 1 0 0 Crimes Against Property Arson 1 0 0 Bribery 0 0 0 Burglary 19 2 2 Counterfeiting/Forgery 4 4 4 Destruction/Damage/Vandalism 15 4 3 Embezzlement 1 1 1 1 Extortion/Blackmail 0 0 0 0 Fraud - False Pretenses 4 4 0 0 Fraud - Seape Pretenses 4 4 0 0 Fraud - Welfare 0 0 0 0 Fraud - Welfare 0 0 0 0 Fraud - Wire 0 0 0	Forcible Fondling	0	0	0	0
Aggravated Assault 10 9 12 Simple Assault 34 30 23 Intimidation 7 1 1 Stalking 1 0 0 Crimes Against Property Arson 1 0 0 Bribery 0 0 0 Burglary 19 2 2 Counterfeiting/Forgery 4 4 4 Destruction/Damage/Vandalism 15 4 3 Embezzlement 1 1 1 1 Extortion/Blackmail 0 0 0 0 Fraud - False Pretenses 4 4 0 0 Fraud - False Pretenses 4 4 0 0 Fraud - False Pretenses 4 4 0 0 Fraud - Welfare 0 0 0 0 Fraud - Welfare 0 0 0 0 Fraud - Welfare 0 0 </td <td>Incest</td> <td>0</td> <td>0</td> <td>0</td> <td>0</td>	Incest	0	0	0	0
Simple Assault 34 30 23 Intimidation 7 1 1 Stalking 1 0 0 Crimes Against Property Arson 1 0 0 Bribery 0 0 0 Burglary 19 2 2 Counterfeiting/Forgery 4 4 4 Destruction/Damage/Vandalism 15 4 3 Embezzlement 1 1 1 1 Embezzlement 1 2 2 1 1 1 <td>Statutory Rape</td> <td>0</td> <td>0</td> <td>0</td> <td>0</td>	Statutory Rape	0	0	0	0
Intimidation	Aggravated Assault	10	9	12	1
Stalking	Simple Assault	34	30	23	3
Crimes Against Property Arson 1 0 0 Bribery 0 0 0 Burglary 19 2 2 Counterfeiting/Forgery 4 4 4 Destruction/Damage/Vandalism 15 4 3 Embezzlement 1 1 1 1 Extortion/Blackmail 0 0 0 0 Fraud - False Pretenses 4 4 0 0 Fraud - False Pretenses 4 4 0 0 0 Fraud - False Pretenses 4 4 0	Intimidation	7	1	1	0
Arson 1 0 0 Bribery 0 0 0 Burglary 19 2 2 Counterfeiting/Forgery 4 4 4 Destruction/Damage/Vandalism 15 4 3 Embezzlement 1 1 1 1 Extortion/Blackmail 0 0 0 0 Fraud - False Pretenses 4 4 0 0 Fraud - False Pretenses 4 4 0 0 Fraud - Gredit Card/ATM 1 0 0 0 Fraud - Universal - Gredit Card/ATM 1 0 0 0 Fraud - Welfare 0	Stalking	1	0	0	0
Bribery 19	Crimes Against Property				
Bribery 0 0 0 Burglary 19 2 2 Counterfeiting/Forgery 4 4 4 Destruction/Damage/Vandalism 15 4 3 Embezzlement 1 1 1 1 Extortion/Blackmail 0 0 0 0 Fraud - False Pretenses 4 4 0 0 Fraud - False Pretenses 4 4 0 0 Fraud - Gredit Card/ATM 1 0 0 0 Fraud - User Protentses 4 4 0 0 Fraud - Welfare 0 0 0 0 0 Fraud - Wire 0	-	1	0	0	0
Burglary	Bribery	0	0	0	0
Counterfeiting/Forgery 4 4 4 Destruction/Damage/Vandalism 15 4 3 Embezzlement 1 1 1 Extortion/Blackmail 0 0 0 Fraud - False Pretenses 4 4 0 Fraud - Gredit Card/ATM 1 0 0 Fraud - Impersonation 1 0 0 Fraud - Welfare 0 0 0 Theft - Persetat-		19	2	2	0
Destruction/Damage/Vandalism		4	4	4	2
Embezzlement 1 1 1 Extortion/Blackmail 0 0 0 Fraud - False Pretenses 4 4 0 Fraud - Credit Card/ATM 1 0 0 Fraud - Impersonation 1 0 0 Fraud - Welfare 0 0 0 Fraud - Wire 0 0 0 Motor Vehicle Theft 0 0 0 Robbery 1 1 1 Stolen Property Offenses 2 2 1 Theft - Pocket-picking 0 0 0 Theft - Porse Snatching 0 0 0 Theft - Purse Snatching 0 0 0 Theft - Shoplifting 3 2 2 Theft From Building 5 1 0 Theft From Motor Vehicle 4 3 4 Theft From Motor Vehicle Parts 1 1 1 Theft - All Other Larceny 7 1 1		15	4	3	0
Fraud - False Pretenses 4 4 0 Fraud - Credit Card/ATM 1 0 0 Fraud - Impersonation 1 0 0 Fraud - Welfare 0 0 0 Fraud - Wire 0 0 0 Motor Vehicle Theft 0 0 0 Robbery 1 1 1 Stolen Property Offenses 2 2 1 Theft - Pocket-picking 0 0 0 Theft - Purse Snatching 0 0 0 Theft - Shoplifting 3 2 2 1 Theft - Shoplifting 3 2 2 2 Theft From Building 5 1 0 0 Theft From Motor Vehicle Parts 1 1 1 1 Theft -	_	1	1		0
Fraud - Credit Card/ATM 1 0 0 Fraud - Impersonation 1 0 0 Fraud - Welfare 0 0 0 Fraud - Wire 0 0 0 Motor Vehicle Theft 0 0 0 Robbery 1 1 1 Stolen Property Offenses 2 2 1 Theft - Pocket-picking 0 0 0 Theft - Pocket-picking 0 0 0 Theft - Purse Snatching 0 0 0 Theft - Purse Snatching 0 0 0 Theft - Shoplifting 3 2 2 Theft - Shoplifting 3 2 2 Theft From Building 5 1 0 Theft From Motor Vehicle 4 3 4 Theft of Motor Vehicle Parts 1 1 1 Theft - All Other Larceny 7 1 1 Crimes Against Society Drug/Narcotic Equipme	Extortion/Blackmail	0	0	0	0
Fraud - Impersonation 1 0 0 Fraud - Welfare 0 0 0 Fraud - Wire 0 0 0 Motor Vehicle Theft 0 0 0 Robbery 1 1 1 Stolen Property Offenses 2 2 1 Theft - Pocket-picking 0 0 0 Theft - Porse Snatching 0 0 0 Theft - Purse Snatching 0 0 0 Theft - Shoplifting 3 2 2 Theft - Shoplifting 3 2 2 Theft From Building 5 1 0 Theft From Motor Vehicle 4 3 4 Theft of Motor Vehicle Parts 1 1 1 Theft - All Other Larceny 7 1 1 Crimes Against Society Drug/Narcotic Equipment Violations 6 6 2 Gambling - Betting/Wagering 0 0 0 Gambl	Fraud - False Pretenses	4	4	0	0
Fraud - Welfare 0 0 0 Fraud - Wire 0 0 0 Motor Vehicle Theft 0 0 0 Robbery 1 1 1 Stolen Property Offenses 2 2 1 Theft - Pocket-picking 0 0 0 Theft - Pocket-picking 0 0 0 Theft - Purse Snatching 0 0 0 Theft - Purse Snatching 0 0 0 Theft - Shoplifting 3 2 2 Theft From Building 5 1 0 Theft From Building 5 1 0 Theft From Motor Vehicle 4 3 4 Theft of Motor Vehicle Parts 1 1 1 Theft - All Other Larceny 7 1 1 Trimes Against Society 7 1 1 Drug/Narcotic Equipment Violations 6 6 2 Gambling - Betting/Wagering 0 0 <td>Fraud - Credit Card/ATM</td> <td>1</td> <td>0</td> <td>0</td> <td>0</td>	Fraud - Credit Card/ATM	1	0	0	0
Fraud - Welfare 0 0 0 Fraud - Wire 0 0 0 Motor Vehicle Theft 0 0 0 Robbery 1 1 1 Stolen Property Offenses 2 2 1 Theft - Pocket-picking 0 0 0 Theft - Shoplifing 3 2 2 Theft - Shoplifing 3 2 2 Theft From Building 5 1 1 Theft From Motor Vehicle 4 3 4 <td>Fraud - Impersonation</td> <td>1</td> <td>0</td> <td>0</td> <td>0</td>	Fraud - Impersonation	1	0	0	0
Motor Vehicle Theft 0 0 0 Robbery 1 1 1 Stolen Property Offenses 2 2 1 Theft - Pocket-picking 0 0 0 Theft - Purse Snatching 0 0 0 Theft - Shoplifting 3 2 2 Theft From Building 5 1 0 Theft From Building 5 1 0 Theft From Motor Vehicle 4 3 4 Theft of Motor Vehicle Parts 1 1 1 Theft - All Other Larceny 7 1 1 Crimes Against Society 7 1 1 Drug/Narcotic Violations 23 17 17 Drug/Narcotic Violations 6 6 2 Gambling - Betting/Wagering 0 0 0 Gambling - Equipment Violations 1 1 0 Gambling - Sports Tampering 0 0 0 Pornography/Obscene Material		0	0	0	0
Robbery 1 </td <td>Fraud - Wire</td> <td>0</td> <td>0</td> <td>0</td> <td>0</td>	Fraud - Wire	0	0	0	0
Stolen Property Offenses 2 2 1 Theft - Pocket-picking 0 0 0 Theft - Purse Snatching 0 0 0 Theft - Shoplifting 3 2 2 Theft From Building 5 1 0 Theft From Coin Machine 0 0 0 Theft From Motor Vehicle 4 3 4 Theft of Motor Vehicle Parts 1 1 1 Theft - All Other Larceny 7 1 1 Crimes Against Society 7 1 1 Drug/Narcotic Violations 23 17 17 Drug/Narcotic Equipment Violations 6 6 2 Gambling - Betting/Wagering 0 0 0 Gambling - Equipment Violations 1 1 1 Gambling - Sports Tampering 0 0 0 Pornography/Obscene Material 0 0 0 Prostitution 0 0 0	Motor Vehicle Theft	0	0	0	0
Theft - Pocket-picking 0 0 0 Theft - Purse Snatching 0 0 0 Theft - Shoplifting 3 2 2 Theft From Building 5 1 0 Theft From Coin Machine 0 0 0 Theft From Motor Vehicle 4 3 4 Theft of Motor Vehicle Parts 1 1 1 Theft - All Other Larceny 7 1 1 Crimes Against Society Drug/Narcotic Violations 23 17 17 Drug/Narcotic Equipment Violations 6 6 2 Gambling - Betting/Wagering 0 0 0 Gambling - Operating/Promoting 1 1 1 Gambling - Equipment Violations 1 1 0 Gambling - Sports Tampering 0 0 0 Pornography/Obscene Material 0 0 0 Prostitution 0 0 0	Robbery	1	1	1	0
Theft - Pocket-picking 0 0 0 Theft - Purse Snatching 0 0 0 Theft - Shoplifting 3 2 2 Theft From Building 5 1 0 Theft From Coin Machine 0 0 0 Theft From Motor Vehicle 4 3 4 Theft of Motor Vehicle Parts 1 1 1 Theft - All Other Larceny 7 1 1 Crimes Against Society Drug/Narcotic Violations 23 17 17 Drug/Narcotic Equipment Violations 6 6 2 Gambling - Betting/Wagering 0 0 0 Gambling - Operating/Promoting 1 1 1 Gambling - Equipment Violations 1 1 0 Gambling - Sports Tampering 0 0 0 Pornography/Obscene Material 0 0 0 Prostitution 0 0 0	Stolen Property Offenses	2	2	1	0
Theft - Purse Snatching 0 0 0 Theft - Shoplifting 3 2 2 Theft From Building 5 1 0 Theft From Coin Machine 0 0 0 Theft From Motor Vehicle 4 3 4 Theft of Motor Vehicle Parts 1 1 1 Theft - All Other Larceny 7 1 1 Crimes Against Society Drug/Narcotic Violations 23 17 17 Drug/Narcotic Equipment Violations 6 6 2 Gambling - Betting/Wagering 0 0 0 Gambling - Operating/Promoting 1 1 1 Gambling - Equipment Violations 1 1 0 Gambling - Sports Tampering 0 0 0 Pornography/Obscene Material 0 0 0 Prostitution 0 0 0		0	0	0	0
Theft - Shoplifting 3 2 2 Theft From Building 5 1 0 Theft From Coin Machine 0 0 0 Theft From Motor Vehicle 4 3 4 Theft of Motor Vehicle Parts 1 1 1 Theft - All Other Larceny 7 1 1 Crimes Against Society Drug/Narcotic Violations 23 17 17 Drug/Narcotic Equipment Violations 6 6 2 Gambling - Betting/Wagering 0 0 0 Gambling - Operating/Promoting 1 1 1 Gambling - Equipment Violations 1 1 0 Gambling - Sports Tampering 0 0 0 Pornography/Obscene Material 0 0 0 Prostitution 0 0 0	-	0	0	0	0
Theft From Building 5 1 0 Theft From Coin Machine 0 0 0 Theft From Motor Vehicle 4 3 4 Theft of Motor Vehicle Parts 1 1 1 Theft - All Other Larceny 7 1 1 Crimes Against Society Drug/Narcotic Violations 23 17 17 Drug/Narcotic Equipment Violations 6 6 2 Gambling - Betting/Wagering 0 0 0 Gambling - Operating/Promoting 1 1 1 Gambling - Equipment Violations 1 1 0 Gambling - Sports Tampering 0 0 0 Pornography/Obscene Material 0 0 0 Prostitution 0 0 0		3	2	2	0
Theft From Coin Machine 0 0 0 Theft From Motor Vehicle 4 3 4 Theft of Motor Vehicle Parts 1 1 1 Theft - All Other Larceny 7 1 1 Crimes Against Society Drug/Narcotic Violations 23 17 17 Drug/Narcotic Equipment Violations 6 6 2 Gambling - Betting/Wagering 0 0 0 Gambling - Operating/Promoting 1 1 1 Gambling - Equipment Violations 1 1 0 Gambling - Sports Tampering 0 0 0 Pornography/Obscene Material 0 0 0 Prostitution 0 0 0	·		1		0
Theft From Motor Vehicle 4 3 4 Theft of Motor Vehicle Parts 1 1 1 Theft - All Other Larceny 7 1 1 Crimes Against Society Drug/Narcotic Violations 23 17 17 Drug/Narcotic Equipment Violations 6 6 2 Gambling - Betting/Wagering 0 0 0 Gambling - Operating/Promoting 1 1 1 Gambling - Equipment Violations 1 1 0 Gambling - Sports Tampering 0 0 0 Pornography/Obscene Material 0 0 0 Prostitution 0 0 0	_		0	0	0
Theft of Motor Vehicle Parts 1 1 1 Theft - All Other Larceny 7 1 1 Crimes Against Society Drug/Narcotic Violations 23 17 17 Drug/Narcotic Equipment Violations 6 6 2 Gambling - Betting/Wagering 0 0 0 Gambling - Operating/Promoting 1 1 1 Gambling - Equipment Violations 1 1 0 Gambling - Sports Tampering 0 0 0 Pornography/Obscene Material 0 0 0 Prostitution 0 0 0			3		0
Theft - All Other Larceny 7 1 1 Crimes Against Society 23 17 17 Drug/Narcotic Violations 6 6 2 Gambling - Betting/Wagering 0 0 0 Gambling - Operating/Promoting 1 1 1 Gambling - Equipment Violations 1 1 0 Gambling - Sports Tampering 0 0 0 Pornography/Obscene Material 0 0 0 Prostitution 0 0 0		1		1	0
Crimes Against Society 23 17 17 Drug/Narcotic Violations 23 17 17 Drug/Narcotic Equipment Violations 6 6 2 Gambling - Betting/Wagering 0 0 0 Gambling - Operating/Promoting 1 1 1 Gambling - Equipment Violations 1 1 0 Gambling - Sports Tampering 0 0 0 Pornography/Obscene Material 0 0 0 Prostitution 0 0 0			1	1	0
Drug/Narcotic Violations 23 17 17 Drug/Narcotic Equipment Violations 6 6 2 Gambling - Betting/Wagering 0 0 0 Gambling - Operating/Promoting 1 1 1 Gambling - Equipment Violations 1 1 0 Gambling - Sports Tampering 0 0 0 Pornography/Obscene Material 0 0 0 Prostitution 0 0 0	·	-			
Drug/Narcotic Equipment Violations 6 6 2 Gambling - Betting/Wagering 0 0 0 Gambling - Operating/Promoting 1 1 1 Gambling - Equipment Violations 1 1 0 Gambling - Sports Tampering 0 0 0 Pornography/Obscene Material 0 0 0 Prostitution 0 0 0		23	17	17	1
Gambling - Betting/Wagering 0 0 0 Gambling - Operating/Promoting 1 1 1 Gambling - Equipment Violations 1 1 0 Gambling - Sports Tampering 0 0 0 Pornography/Obscene Material 0 0 0 Prostitution 0 0 0					0
Gambling - Operating/Promoting 1 1 1 Gambling - Equipment Violations 1 1 0 Gambling - Sports Tampering 0 0 0 Pornography/Obscene Material 0 0 0 Prostitution 0 0 0	, ,				0
Gambling - Equipment Violations 1 1 0 Gambling - Sports Tampering 0 0 0 Pornography/Obscene Material 0 0 0 Prostitution 0 0 0			_		0
Gambling - Sports Tampering 0 0 0 Pornography/Obscene Material 0 0 0 Prostitution 0 0 0					0
Pornography/Obscene Material 0 0 0 0 Prostitution 0 0 0					0
Prostitution 0 0			_		0
					0
production recognity recognity i to the the the					0
					0
					7



Harriman Police Department - 2012

2011 Population Estimate	6,311
Offense Overview	
Offense Total	697
Number Cleared	345
Percent Cleared	49.50 %
Group A Crimes per 100,000 population	11,044.2
Arrest Overview	
Total Arrests	437
Adult Arrests	413
Juvenile Arrests	24
Unknown Age	0
Arrests per 100,000 population	6,924.4
Average number offenses/incident	1.10

Domestic Violence Victims		
Offense	Reported	Cleared
Murder	0	0
Aggravated Assault	8	4
Simple Assault	45	32
Intimidation	5	2
Stalking	0	0
Forcible Rape	0	0
Forcible Sodomy	0	0
Sexual Assault W/Object	0	0
Forcible Fondling	2	0
Incest	0	0
Statutory Rape	0	0
Kidnapping/Abduction	0	0
Total	60	38

TIBRS Group B Arrests		
Offense	Adult	Juvenile
Bad Checks	3	0
Curfew/Vagrancy	0	0
Disorderly Conduct	4	0
DUI	20	0
Drunkenness	32	0
Family-Non Violent	2	0
Liquor Law Violations	9	0
Peeping Tom	0	0
Runaway	0	0
Trespass	6	0
All Other Offenses	21	0
Total Group B	97	0

	Offenses		Arrests	
TIBRS Group A Offenses	Reported	Cleared	Adult	Juvenile
Crimes Against Persons				
Murder	0	0	0	0
Negligent Manslaughter	0	0	0	0
Kidnapping/Abduction	0	0	0	0
Forcible Rape	2	0	0	0
Forcible Sodomy	0	0	0	0
Sexual Assault W/Object	0	0	0	0
Forcible Fondling	7	1	0	1
Incest	0	0	0	0
Statutory Rape	3	2	2	0
Aggravated Assault	22	14	9	0
Simple Assault	70	42	37	2
Intimidation	11	4	3	0
Stalking	0	0	0	0
Crimes Against Property				
Arson	2	1	0	2
Bribery	0	0	0	0
Burglary	85	7	7	3
Counterfeiting/Forgery	20	6	8	0
Destruction/Damage/Vandalism	70	12	4	9
Embezzlement	1	1	0	0
Extortion/Blackmail	0	0	0	0
Fraud - False Pretenses	2	1	1	0
Fraud - Credit Card/ATM	9	5	1	0
Fraud - Impersonation	7	7	6	0
Fraud - Welfare	0	0	0	0
Fraud - Wire	0	0	0	0
Motor Vehicle Theft	15	4	3	0
Robbery	3	0	0	0
Stolen Property Offenses	0	0	0	0
Theft - Pocket-picking	0	0	0	0
Theft - Purse Snatching	0	0	0	0
Theft - Shoplifting	40	31	37	4
Theft From Building	58	12	12	0
Theft From Coin Machine	1	0	0	0
Theft From Motor Vehicle	24	3	3	0
Theft of Motor Vehicle Parts	2	0	0	0
Theft - All Other Larceny	58	11	12	2
Crimes Against Society				
Drug/Narcotic Violations	97	96	107	1
Drug/Narcotic Equipment Violations	84	81	61	0
Gambling - Betting/Wagering	0	0	0	0
Gambling - Operating/Promoting	0	0	0	0
Gambling - Equipment Violations	0	0	0	0
Gambling - Sports Tampering	0	0	0	0
Pornography/Obscene Material	1	1	0	0
Prostitution	0	0	0	0
Prostitution Assisting/Promoting	0	0	0	0
Weapon Law Violations	3	3	3	0
Total Group A Offenses	697	345	316	24



Henderson Police Department - 2012

2011 Population Estimate	6,311
Offense Overview	
Offense Total	519
Number Cleared	205
Percent Cleared	39.50 %
Group A Crimes per 100,000 population	8,223.7
Arrest Overview	
Total Arrests	248
Adult Arrests	222
Juvenile Arrests	26
Unknown Age	0
Arrests per 100,000 population	3,929.6
Average number offenses/incident	1.17

Domestic Violence Victims		
Offense	Reported	Cleared
Murder	0	0
Aggravated Assault	13	9
Simple Assault	42	32
Intimidation	15	3
Stalking	0	0
Forcible Rape	0	0
Forcible Sodomy	0	0
Sexual Assault W/Object	0	0
Forcible Fondling	0	0
Incest	0	0
Statutory Rape	0	0
Kidnapping/Abduction	0	0
Total	70	44

TIBRS Group B Arrests		
Offense	Adult	Juvenile
Bad Checks	0	0
Curfew/Vagrancy	0	0
Disorderly Conduct	13	2
DUI	18	0
Drunkenness	17	0
Family-Non Violent	1	0
Liquor Law Violations	21	4
Peeping Tom	0	0
Runaway	0	0
Trespass	3	0
All Other Offenses	4	0
Total Group B	77	6

	Offenses		Arrests	
TIBRS Group A Offenses	Reported	Cleared	Adult	Juvenile
Crimes Against Persons				
Murder	0	0	0	0
Negligent Manslaughter	0	0	0	0
Kidnapping/Abduction	2	2	1	0
Forcible Rape	1	1	0	0
Forcible Sodomy	1	0	0	0
Sexual Assault W/Object	0	0	0	0
Forcible Fondling	3	3	1	0
Incest	0	0	0	0
Statutory Rape	0	0	0	0
Aggravated Assault	26	20	12	1
Simple Assault	84	40	36	3
Intimidation	76	10	4	0
Stalking	0	0	0	0
Crimes Against Property				
Arson	1	0	0	0
Bribery	0	0	0	0
Burglary	74	6	5	2
Counterfeiting/Forgery	12	1	1	0
Destruction/Damage/Vandalism	70	26	16	4
Embezzlement	3	1	1	0
Extortion/Blackmail	0	0	0	0
Fraud - False Pretenses	2	0	0	0
Fraud - Credit Card/ATM	11	6	5	0
Fraud - Impersonation	4	3	2	0
Fraud - Welfare	0	0	0	0
Fraud - Wire	2	0	0	0
Motor Vehicle Theft	3	2	2	0
Robbery	0	0	0	0
Stolen Property Offenses	0	0	0	0
Theft - Pocket-picking	0	0	0	0
Theft - Purse Snatching	0	0	0	0
Theft - Shoplifting	8	7	7	0
Theft From Building	20	8	7	1
Theft From Coin Machine	1	0	0	0
Theft From Motor Vehicle	15	2	1	2
Theft of Motor Vehicle Parts	3	0	0	0
Theft - All Other Larceny	25	6	4	2
Crimes Against Society				
Drug/Narcotic Violations	43	37	32	4
Drug/Narcotic Equipment Violations	25	22	6	1
Gambling - Betting/Wagering	0	0	0	0
Gambling - Operating/Promoting	0	0	0	0
Gambling - Equipment Violations	0	0	0	0
Gambling - Sports Tampering	0	0	0	0
Pornography/Obscene Material	0	0	0	0
Prostitution	0	0	0	C
Prostitution Assisting/Promoting	0	0	0	C
Weapon Law Violations	4	2	2	0
Total Group A Offenses	519	205	145	20



Hendersonville Police Department - 2012

2011 Population Estimate	52,349
Offense Overview	
Offense Total	2,686
Number Cleared	1,533
Percent Cleared	57.07 %
Group A Crimes per 100,000 population	5,130.9
Arrest Overview	
Total Arrests	2,009
Adult Arrests	1,694
Juvenile Arrests	315
Unknown Age	0
Arrests per 100,000 population	3,837.7
Average number offenses/incident	1.19

Domestic Violence Victims		
Offense	Reported	Cleared
Murder	0	0
Aggravated Assault	24	21
Simple Assault	259	193
Intimidation	22	12
Stalking	9	1
Forcible Rape	2	2
Forcible Sodomy	0	0
Sexual Assault W/Object	0	0
Forcible Fondling	2	1
Incest	0	0
Statutory Rape	1	1
Kidnapping/Abduction	9	5
Total	328	236

TIBRS Group B Arrests		
Offense	Adult	Juvenile
Bad Checks	0	0
Curfew/Vagrancy	0	42
Disorderly Conduct	14	2
DUI	260	4
Drunkenness	76	2
Family-Non Violent	13	9
Liquor Law Violations	59	23
Peeping Tom	0	o
Runaway	0	16
Trespass	29	8
All Other Offenses	80	41
Total Group B	531	147

	Offenses		Arrests	
TIBRS Group A Offenses	Reported	Cleared	Adult	Juvenile
Crimes Against Persons				
Murder	0	0	0	0
Negligent Manslaughter	0	0	0	0
Kidnapping/Abduction	13	7	4	0
Forcible Rape	6	3	2	0
Forcible Sodomy	0	0	0	0
Sexual Assault W/Object	0	0	0	0
Forcible Fondling	10	6	3	0
Incest	0	0	0	0
Statutory Rape	2	1	1	0
Aggravated Assault	99	77	50	4
Simple Assault	402	275	181	19
Intimidation	68	21	14	0
Stalking	17	1	0	0
Crimes Against Property				
Arson	10	5	0	6
Bribery	0	0	0	0
Burglary	141	46	43	11
Counterfeiting/Forgery	54	28	17	0
Destruction/Damage/Vandalism	234	42	17	8
Embezzlement	27	17	15	0
Extortion/Blackmail	1	0	0	0
Fraud - False Pretenses	89	33	27	0
Fraud - Credit Card/ATM	78	15	9	1
Fraud - Impersonation	40	13	4	0
Fraud - Welfare	0	0	0	0
Fraud - Wire	9	0	0	0
Motor Vehicle Theft	30	19	16	5
Robbery	12	7	9	0
Stolen Property Offenses	15	14	10	1
Theft - Pocket-picking	1	0	0	0
Theft - Purse Snatching	2	2	3	0
Theft - Shoplifting	351	295	327	47
Theft From Building	137	42	35	4
Theft From Coin Machine	4	0	0	0
Theft From Motor Vehicle	81	12	6	8
Theft of Motor Vehicle Parts	54	10	9	0
Theft - All Other Larceny	140	18	8	8
Crimes Against Society				
Drug/Narcotic Violations	280	267	241	28
Drug/Narcotic Equipment Violations	246	232	95	16
Gambling - Betting/Wagering	1	0	0	0
Gambling - Operating/Promoting	0	0	0	0
Gambling - Equipment Violations	0	0	0	0
Gambling - Sports Tampering	0	0	0	0
Pornography/Obscene Material	1	1	1	0
Prostitution	1	1	2	0
Prostitution Assisting/Promoting	0	0	0	0
Weapon Law Violations	30	23	14	2
Total Group A Offenses	2,686	1,533	1,163	168



Henning Police Department - 2012

2011 Population Estimate	942
Offense Overview	
Offense Total	21
Number Cleared	5
Percent Cleared	23.81 %
Group A Crimes per 100,000 population	2,229.3
Arrest Overview	
Total Arrests	13
Adult Arrests	13
Juvenile Arrests	0
Unknown Age	0
Arrests per 100,000 population	1,380.0
Average number offenses/incident	1.00

Domestic Violence Victims		
Offense	Reported	Cleared
Murder	0	0
Aggravated Assault	0	0
Simple Assault	0	0
Intimidation	0	0
Stalking	0	0
Forcible Rape	0	0
Forcible Sodomy	0	0
Sexual Assault W/Object	0	0
Forcible Fondling	0	0
Incest	0	0
Statutory Rape	0	0
Kidnapping/Abduction	0	0
Total	0	0

TIBRS Group B Arrests		
Offense	Adult	Juvenile
Bad Checks	0	0
Curfew/Vagrancy	0	0
Disorderly Conduct	0	o
DUI	4	o
Drunkenness	0	o
Family-Non Violent	0	0
Liquor Law Violations	0	o
Peeping Tom	0	0
Runaway	0	0
Trespass	0	0
All Other Offenses	4	0
Total Group B	8	0

	Offenses		Arrests	
TIBRS Group A Offenses	Reported	Cleared	Adult	Juvenile
Crimes Against Persons				
Murder	0	0	0	0
Negligent Manslaughter	0	0	0	0
Kidnapping/Abduction	0	0	0	0
Forcible Rape	0	0	0	0
Forcible Sodomy	0	0	0	0
Sexual Assault W/Object	0	0	0	0
Forcible Fondling	0	0	0	0
Incest	0	0	0	0
Statutory Rape	0	0	0	0
Aggravated Assault	0	0	0	0
Simple Assault	2	1	1	0
Intimidation	0	0	0	0
Stalking	0	0	0	0
Crimes Against Property				
Arson	0	0	0	0
Bribery	0	0	0	0
Burglary	9	3	3	0
Counterfeiting/Forgery	0	0	0	0
Destruction/Damage/Vandalism	1	0	0	0
Embezzlement	0	0	0	0
Extortion/Blackmail	0	0	0	0
Fraud - False Pretenses	0	0	0	0
Fraud - Credit Card/ATM	0	0	0	0
Fraud - Impersonation	0	0	0	0
Fraud - Welfare	0	0	0	0
Fraud - Wire	0	0	0	0
Motor Vehicle Theft	0	0	0	0
Robbery	0	0	0	0
Stolen Property Offenses	0	0	0	0
Theft - Pocket-picking	0	0	0	0
Theft - Purse Snatching	0	0	0	0
Theft - Shoplifting	2	1	1	0
Theft From Building	6	0	0	0
Theft From Coin Machine	0	0	0	0
Theft From Motor Vehicle	0	0	0	0
Theft of Motor Vehicle Parts	0	0	0	0
Theft - All Other Larceny	1	0	0	0
Crimes Against Society				
Drug/Narcotic Violations	0	0	0	0
Drug/Narcotic Equipment Violations	0	0	0	0
Gambling - Betting/Wagering	0	0	0	0
Gambling - Operating/Promoting	0	0	0	0
Gambling - Equipment Violations	0	0	0	0
Gambling - Sports Tampering	0	0	0	0
Pornography/Obscene Material		0	0	0
Prostitution		0	0	0
Prostitution Assisting/Promoting		0	0	0
Weapon Law Violations		0	0	0
Total Group A Offenses	21	5	5	0



Data appears low for 2012. Check www.tncrimeonline.com for updates.

Henry Police Department - 2012

2011 Population Estimate	465
Offense Overview	
Offense Total	46
Number Cleared	19
Percent Cleared	41.30 %
Group A Crimes per 100,000 population	9,892.5
Arrest Overview	
Total Arrests	23
Adult Arrests	23
Juvenile Arrests	0
Unknown Age	0
Arrests per 100,000 population	4,946.2
Average number offenses/incident	1.12

Domestic Violence Victims		
Offense	Reported	Cleared
Murder	0	0
Aggravated Assault	0	0
Simple Assault	0	0
Intimidation	1	0
Stalking	0	0
Forcible Rape	0	0
Forcible Sodomy	0	0
Sexual Assault W/Object	0	0
Forcible Fondling	0	0
Incest	0	0
Statutory Rape	0	0
Kidnapping/Abduction	0	0
Total	1	0

TIBRS Group B Arrests		
Offense	Adult	Juvenile
Bad Checks	0	0
Curfew/Vagrancy	0	0
Disorderly Conduct	0	0
DUI	1	0
Drunkenness	1	0
Family-Non Violent	0	0
Liquor Law Violations	0	0
Peeping Tom	0	0
Runaway	0	0
Trespass	0	0
All Other Offenses	2	0
Total Group B	4	0

	Offer	nses	Arre	ests
TIBRS Group A Offenses	Reported	Cleared	Adult	Juvenile
Crimes Against Persons				
Murder	0	0	0	0
Negligent Manslaughter	0	0	0	0
Kidnapping/Abduction	0	0	0	0
Forcible Rape	0	0	0	0
Forcible Sodomy	0	0	0	0
Sexual Assault W/Object	0	0	0	0
Forcible Fondling	0	0	0	0
Incest	0	0	0	0
Statutory Rape	0	0	0	0
Aggravated Assault	0	0	0	0
Simple Assault	1	0	0	0
Intimidation	4	0	0	0
Stalking	0	0	0	0
Crimes Against Property				
Arson	0	0	0	0
Bribery	0	0	0	0
Burglary	3	1	1	0
Counterfeiting/Forgery	0	0	0	0
Destruction/Damage/Vandalism	6	0	0	0
Embezzlement	0	0	0	0
Extortion/Blackmail	0	0	0	0
Fraud - False Pretenses	0	0	0	0
Fraud - Credit Card/ATM	1	1	1	0
Fraud - Impersonation	0	0	0	0
Fraud - Welfare	0	0	0	0
Fraud - Wire	0	0	0	0
Motor Vehicle Theft	1	0	0	0
Robbery	0	0	0	0
Stolen Property Offenses	0	0	0	0
Theft - Pocket-picking	0	0	0	0
Theft - Purse Snatching	0	0	0	0
Theft - Shoplifting	0	0	0	0
Theft From Building	3	0	0	0
Theft From Coin Machine	0	0	0	0
Theft From Motor Vehicle	2	0	0	0
Theft of Motor Vehicle Parts	0	0	0	0
Theft - All Other Larceny	6	0	0	0
Crimes Against Society				
Drug/Narcotic Violations	17	16	17	0
Drug/Narcotic Equipment Violations	2	1	0	0
Gambling - Betting/Wagering	0	0	0	0
Gambling - Operating/Promoting	0	0	0	0
Gambling - Equipment Violations	0	0	0	0
Gambling - Sports Tampering	0	0	0	0
Pornography/Obscene Material	0	0	0	o
Prostitution	0	0	0	C
Prostitution Assisting/Promoting	0	0	0	C
Weapon Law Violations	0	0	0	C
Total Group A Offenses	46	19	19	0



Hohenwald Police Department - 2012

2011 Population Estimate	3,751
Offense Overview	
Offense Total	371
Number Cleared	238
Percent Cleared	64.15 %
Group A Crimes per 100,000 population	9,890.7
Arrest Overview	
Total Arrests	273
Adult Arrests	228
Juvenile Arrests	45
Unknown Age	0
Arrests per 100,000 population	7,278.1
Average number offenses/incident	1.24

Domestic Violence Victims		
Offense	Reported	Cleared
Murder	0	0
Aggravated Assault	9	7
Simple Assault	39	37
Intimidation	1	1
Stalking	0	0
Forcible Rape	0	0
Forcible Sodomy	0	0
Sexual Assault W/Object	0	0
Forcible Fondling	0	0
Incest	0	0
Statutory Rape	1	0
Kidnapping/Abduction	0	0
Total	50	45

TIBRS Group B Arrests		
Offense	Adult	Juvenile
Bad Checks	0	0
Curfew/Vagrancy	1	1
Disorderly Conduct	4	0
DUI	21	0
Drunkenness	5	0
Family-Non Violent	0	0
Liquor Law Violations	14	1
Peeping Tom	0	0
Runaway	0	0
Trespass	10	3
All Other Offenses	15	2
Total Group B	70	7

	Offenses		Arrests	
TIBRS Group A Offenses	Reported	Cleared	Adult	Juvenile
Crimes Against Persons				
Murder	0	0	0	0
Negligent Manslaughter	0	0	0	0
Kidnapping/Abduction	0	0	0	0
Forcible Rape	0	0	0	0
Forcible Sodomy	0	0	0	0
Sexual Assault W/Object	0	0	0	0
Forcible Fondling	1	1	1	0
Incest	0	0	0	0
Statutory Rape	1	0	0	0
Aggravated Assault	19	15	14	1
Simple Assault	81	76	64	10
Intimidation	3	1	1	0
Stalking	0	0	0	0
Crimes Against Property				
Arson	1	1	0	0
Bribery	0	0	0	0
Burglary	21	3	3	5
Counterfeiting/Forgery	14	8	2	0
Destruction/Damage/Vandalism	28	5	0	4
Embezzlement	6	6	1	0
Extortion/Blackmail	0	0	0	0
Fraud - False Pretenses	3	2	0	0
Fraud - Credit Card/ATM	12	12	4	0
Fraud - Impersonation	0	0	0	0
Fraud - Welfare	0	0	0	0
Fraud - Wire	1	0	0	0
Motor Vehicle Theft	6	4	3	1
Robbery	4	3	2	1
Stolen Property Offenses	0	0	0	0
Theft - Pocket-picking	0	0	0	0
Theft - Purse Snatching	0	0	0	0
Theft - Shoplifting	17	16	14	3
Theft From Building	29	11	7	4
Theft From Coin Machine	1	0	0	0
Theft From Motor Vehicle	17	2	1	0
Theft of Motor Vehicle Parts	6	3	3	0
Theft - All Other Larceny	35	6	3	2
Crimes Against Society				
Drug/Narcotic Violations	38	37	28	6
Drug/Narcotic Equipment Violations	21	20	5	1
Gambling - Betting/Wagering	0	0	0	0
Gambling - Operating/Promoting	0	0	0	0
Gambling - Equipment Violations	0	0	0	0
Gambling - Sports Tampering	0	0	0	0
Pornography/Obscene Material	0	0	0	0
Prostitution	0	0	0	0
Prostitution Assisting/Promoting	0	0	0	0
Weapon Law Violations	6	6	2	0
Total Group A Offenses	371	238	158	38
	Ţ.,			1



Hollow Rock Police Department - 2012

2011 Population Estimate	717
Offense Overview	
Offense Total	48
Number Cleared	31
Percent Cleared	64.58 %
Group A Crimes per 100,000 population	6,694.6
Arrest Overview	
Total Arrests	36
Adult Arrests	33
Juvenile Arrests	3
Unknown Age	0
Arrests per 100,000 population	5,020.9
Average number offenses/incident	1.30

Domestic Violence Victims		
Offense	Reported	Cleared
Murder	0	0
Aggravated Assault	2	2
Simple Assault	5	5
Intimidation	1	0
Stalking	0	0
Forcible Rape	0	0
Forcible Sodomy	0	0
Sexual Assault W/Object	0	0
Forcible Fondling	0	0
Incest	0	0
Statutory Rape	0	0
Kidnapping/Abduction	0	0
Total	8	7

TIBRS Group B Arrests		
Offense	Adult	Juvenile
Bad Checks	0	0
Curfew/Vagrancy	0	o
Disorderly Conduct	1	o
DUI	1	o
Drunkenness	1	o
Family-Non Violent	0	0
Liquor Law Violations	0	o
Peeping Tom	0	0
Runaway	0	0
Trespass	0	0
All Other Offenses	4	0
Total Group B	7	0

	Offenses		Arrests	
TIBRS Group A Offenses	Reported	Cleared	Adult	Juvenile
Crimes Against Persons				
Murder	0	0	0	0
Negligent Manslaughter	0	0	0	0
Kidnapping/Abduction	0	0	0	0
Forcible Rape	0	0	0	0
Forcible Sodomy	0	0	0	0
Sexual Assault W/Object	0	0	0	0
Forcible Fondling	0	0	0	0
Incest	0	0	0	0
Statutory Rape	0	0	0	0
Aggravated Assault	4	4	6	0
Simple Assault	5	5	4	0
Intimidation	2	1	0	1
Stalking	0	0	0	0
Crimes Against Property				
Arson	0	0	0	0
Bribery	0	0	0	0
Burglary	2	0	0	0
Counterfeiting/Forgery	3	3	2	0
Destruction/Damage/Vandalism	4	2	0	2
Embezzlement	0	0	0	0
Extortion/Blackmail	0	0	0	0
Fraud - False Pretenses	2	2	0	0
Fraud - Credit Card/ATM	6	0	0	0
Fraud - Impersonation	0	0	0	0
Fraud - Welfare	0	0	0	0
Fraud - Wire	0	0	0	0
Motor Vehicle Theft	1	0	0	0
Robbery	0	0	0	0
Stolen Property Offenses	0	0	0	0
Theft - Pocket-picking	0	0	0	0
Theft - Purse Snatching	0	0	0	0
Theft - Shoplifting	0	0	0	0
Theft From Building	2	2	2	0
Theft From Coin Machine	0	0	0	0
Theft From Motor Vehicle	0	0	0	0
Theft of Motor Vehicle Parts	2	0	0	0
Theft - All Other Larceny	4	1	1	0
Crimes Against Society				
Drug/Narcotic Violations	5	5	5	0
Drug/Narcotic Equipment Violations	4	4	4	0
Gambling - Betting/Wagering	0	0	0	0
Gambling - Operating/Promoting	0	0	0	0
Gambling - Equipment Violations	0	0	0	0
Gambling - Sports Tampering	0	0	0	0
Pornography/Obscene Material	0	0	0	0
Prostitution	0	0	0	0
Prostitution Assisting/Promoting	0	0	0	0
Weapon Law Violations	2	2	2	0
Total Group A Offenses	48	31	26	3



Hornbeak Police Department - 2012

2011 Population Estimate	423
Offense Overview	
Offense Total	3
Number Cleared	0
Percent Cleared	0.00 %
Group A Crimes per 100,000 population	709.2
Arrest Overview	
Total Arrests	5
Adult Arrests	5
Juvenile Arrests	0
Unknown Age	0
Arrests per 100,000 population	1,182.0
Average number offenses/incident	1.00

Domestic Violence Victims		
Offense	Reported	Cleared
Murder	0	0
Aggravated Assault	0	0
Simple Assault	0	0
Intimidation	0	0
Stalking	0	0
Forcible Rape	0	0
Forcible Sodomy	0	0
Sexual Assault W/Object	0	0
Forcible Fondling	0	0
Incest	0	0
Statutory Rape	0	0
Kidnapping/Abduction	0	0
Total	0	0

TIBRS Group B Arrests		
Offense	Adult	Juvenile
Bad Checks	3	0
Curfew/Vagrancy	0	0
Disorderly Conduct	0	0
DUI	1	0
Drunkenness	0	0
Family-Non Violent	0	0
Liquor Law Violations	0	0
Peeping Tom	0	0
Runaway	0	0
Trespass	1	0
All Other Offenses	0	0
Total Group B	5	0

	Offenses		Arrests	
TIBRS Group A Offenses	Reported	Cleared	Adult	Juvenile
Crimes Against Persons				
Murder	0	0	0	0
Negligent Manslaughter	0	0	0	0
Kidnapping/Abduction	0	0	0	0
Forcible Rape	0	0	0	0
Forcible Sodomy	0	0	0	0
Sexual Assault W/Object	0	0	0	0
Forcible Fondling	0	0	0	0
Incest	0	0	0	0
Statutory Rape	0	0	0	0
Aggravated Assault	0	0	0	0
Simple Assault	0	0	0	0
Intimidation	0	0	0	0
Stalking	0	0	0	0
Crimes Against Property				
Arson	0	0	0	0
Bribery	0	0	0	0
Burglary	2	0	0	0
Counterfeiting/Forgery	0	0	0	0
Destruction/Damage/Vandalism	0	0	0	0
Embezzlement	0	0	0	0
Extortion/Blackmail	0	0	0	0
Fraud - False Pretenses	0	0	0	0
Fraud - Credit Card/ATM	0	0	0	0
Fraud - Impersonation	0	0	0	0
Fraud - Welfare	0	0	0	0
Fraud - Wire	0	0	0	0
Motor Vehicle Theft	0	0	0	0
Robbery	0	0	0	0
Stolen Property Offenses	0	0	0	0
Theft - Pocket-picking	0	0	0	0
Theft - Purse Snatching	0	0	0	0
Theft - Shoplifting	0	0	0	0
Theft From Building	0	0	0	0
Theft From Coin Machine	0	0	0	0
Theft From Motor Vehicle	0	0	0	0
Theft of Motor Vehicle Parts	0	0	0	0
Theft - All Other Larceny	1	0	0	0
Crimes Against Society				
Drug/Narcotic Violations	0	0	0	0
Drug/Narcotic Equipment Violations	0	0	0	0
Gambling - Betting/Wagering	0	0	0	0
Gambling - Operating/Promoting	0	0	0	0
Gambling - Equipment Violations	0	0	0	0
Gambling - Sports Tampering	0	0	0	0
Pornography/Obscene Material		0	0	0
Prostitution		0	0	0
Prostitution Assisting/Promoting		0	0	0
Weapon Law Violations		0	0	0
Total Group A Offenses	3	0	0	0
	Ĭ			



Humboldt Police Department - 2012

2011 Population Estimate	8,493
Offense Overview	
Offense Total	1,141
Number Cleared	452
Percent Cleared	39.61 %
Group A Crimes per 100,000 population	13,434.6
Arrest Overview	
Total Arrests	618
Adult Arrests	528
Juvenile Arrests	90
Unknown Age	0
Arrests per 100,000 population	7,276.6
Average number offenses/incident	1.17

Domestic Violence Victims		
Offense	Reported	Cleared
Murder	0	0
Aggravated Assault	39	35
Simple Assault	167	90
Intimidation	16	2
Stalking	0	0
Forcible Rape	2	2
Forcible Sodomy	0	0
Sexual Assault W/Object	1	1
Forcible Fondling	2	2
Incest	1	1
Statutory Rape	1	1
Kidnapping/Abduction	1	1
Total	230	135

TIBRS Group B Arrests		
Offense	Adult	Juvenile
Bad Checks	0	0
Curfew/Vagrancy	0	6
Disorderly Conduct	27	15
DUI	75	o
Drunkenness	47	o
Family-Non Violent	2	0
Liquor Law Violations	8	1
Peeping Tom	0	0
Runaway	0	14
Trespass	6	o
All Other Offenses	27	4
Total Group B	192	40

	Offenses		Arrests	
TIBRS Group A Offenses	Reported	Cleared	Adult	Juvenile
Crimes Against Persons				
Murder	0	0	0	0
Negligent Manslaughter	0	0	0	0
Kidnapping/Abduction	2	1	1	0
Forcible Rape	3	3	2	0
Forcible Sodomy	1	0	0	0
Sexual Assault W/Object	1	1	1	0
Forcible Fondling	6	3	3	0
Incest	1	1	1	0
Statutory Rape	2	2	2	0
Aggravated Assault	94	57	49	2
Simple Assault	234	110	83	15
Intimidation	62	7	3	0
Stalking	1	0	0	0
Crimes Against Property				
Arson	7	1	1	0
Bribery	0	0	0	0
Burglary	88	12	10	6
Counterfeiting/Forgery	11	6	5	0
Destruction/Damage/Vandalism	154	18	7	4
Embezzlement	4	1	1	0
Extortion/Blackmail	0	0	0	0
Fraud - False Pretenses	9	5	2	0
Fraud - Credit Card/ATM	5	0	0	0
Fraud - Impersonation	8	8	4	1
Fraud - Welfare	0	o	0	0
Fraud - Wire	0	0	0	0
Motor Vehicle Theft	11	3	3	0
Robbery	11	2	2	0
Stolen Property Offenses	0	0	0	0
Theft - Pocket-picking	0	0	0	0
Theft - Purse Snatching	1	0	0	0
Theft - Shoplifting	90	21	18	7
Theft From Building	48	5	4	1
Theft From Coin Machine	1	0	0	0
Theft From Motor Vehicle	24	4	2	1
Theft of Motor Vehicle Parts	29	2	0	1
Theft - All Other Larceny	54	7	5	1
Crimes Against Society				
Drug/Narcotic Violations	117	112	110	11
Drug/Narcotic Equipment Violations	47	46	8	0
Gambling - Betting/Wagering	0	0	0	0
Gambling - Operating/Promoting	0	0	0	0
Gambling - Equipment Violations	0	0	0	0
Gambling - Sports Tampering	0	0	0	0
Pornography/Obscene Material	2	1	1	0
Prostitution	0	О	0	0
Prostitution Assisting/Promoting	0	0	0	0
Weapon Law Violations	13	13	8	0
Total Group A Offenses	1,141	452	336	50



Huntingdon Police Department - 2012

2011 Population Estimate	3,976
Offense Overview	
Offense Total	349
Number Cleared	222
Percent Cleared	63.61 %
Group A Crimes per 100,000 population	8,777.7
Arrest Overview	
Total Arrests	289
Adult Arrests	279
Juvenile Arrests	10
Unknown Age	0
Arrests per 100,000 population	7,268.6
Average number offenses/incident	1.14

Domestic Violence Victims		
Offense	Reported	Cleared
Murder	0	0
Aggravated Assault	4	4
Simple Assault	24	24
Intimidation	2	2
Stalking	2	1
Forcible Rape	0	0
Forcible Sodomy	1	1
Sexual Assault W/Object	0	0
Forcible Fondling	0	0
Incest	0	0
Statutory Rape	0	0
Kidnapping/Abduction	0	0
Total	33	32

TIBRS Group B Arrests		
Offense	Adult	Juvenile
Bad Checks	0	0
Curfew/Vagrancy	0	0
Disorderly Conduct	8	0
DUI	12	0
Drunkenness	25	0
Family-Non Violent	2	0
Liquor Law Violations	2	0
Peeping Tom	0	0
Runaway	0	2
Trespass	7	0
All Other Offenses	12	0
Total Group B	68	2

	Offenses		Arrests	
TIBRS Group A Offenses	Reported	Cleared	Adult	Juvenile
Crimes Against Persons				
Murder	0	0	0	0
Negligent Manslaughter	0	0	0	0
Kidnapping/Abduction	0	0	0	0
Forcible Rape	0	0	0	0
Forcible Sodomy	1	1	1	0
Sexual Assault W/Object	0	0	0	0
Forcible Fondling	0	0	0	0
Incest	0	0	0	0
Statutory Rape	0	0	0	0
Aggravated Assault	13	13	10	0
Simple Assault	50	48	43	0
Intimidation	6	6	5	0
Stalking	3	2	2	0
Crimes Against Property				
Arson	0	0	0	0
Bribery	0	0	0	0
Burglary	26	8	7	1
Counterfeiting/Forgery	6	3	5	0
Destruction/Damage/Vandalism	38	10	9	0
Embezzlement	1	1	1	0
Extortion/Blackmail	0	0	0	0
Fraud - False Pretenses	7	2	2	0
Fraud - Credit Card/ATM	21	2	2	0
Fraud - Impersonation	0	0	0	0
Fraud - Welfare	0	0	0	0
Fraud - Wire	0	0	0	0
Motor Vehicle Theft	3	1	1	0
Robbery	1	1	2	0
Stolen Property Offenses	1	0	0	0
Theft - Pocket-picking	0	0	0	0
Theft - Purse Snatching	0	0	0	0
Theft - Shoplifting	66	62	66	7
Theft From Building	16	3	3	0
Theft From Coin Machine	0	0	0	0
Theft From Motor Vehicle	8	1	0	0
Theft of Motor Vehicle Parts	6	0	0	0
Theft - All Other Larceny	29	12	13	0
Crimes Against Society				
Drug/Narcotic Violations	30	29	28	0
Drug/Narcotic Equipment Violations	16	16	4	0
Gambling - Betting/Wagering	0	0	0	0
Gambling - Operating/Promoting	0	0	0	0
Gambling - Equipment Violations	0	0	0	0
Gambling - Sports Tampering	0	0	0	0
Pornography/Obscene Material	0	0	0	0
Prostitution	0	0	0	0
Prostitution Assisting/Promoting	0	0	0	0
Weapon Law Violations	1	1	7	0
Total Group A Offenses	349	222	211	8



Huntland Police Department - 2012

2011 Population Estimate	870
Offense Overview	
Offense Total	52
Number Cleared	23
Percent Cleared	44.23 %
Group A Crimes per 100,000 population	5,977.0
Arrest Overview	
Total Arrests	55
Adult Arrests	55
Juvenile Arrests	0
Unknown Age	0
Arrests per 100,000 population	6,321.8
Average number offenses/incident	1.13

Domestic Violence Victims		
Offense	Reported	Cleared
Murder	0	0
Aggravated Assault	1	1
Simple Assault	6	4
Intimidation	2	1
Stalking	0	0
Forcible Rape	0	0
Forcible Sodomy	0	0
Sexual Assault W/Object	0	0
Forcible Fondling	0	0
Incest	0	0
Statutory Rape	0	0
Kidnapping/Abduction	1	0
Total	10	6

TIBRS Group B Arrests		
Offense	Adult	Juvenile
Bad Checks	7	0
Curfew/Vagrancy	0	0
Disorderly Conduct	1	0
DUI	8	0
Drunkenness	0	0
Family-Non Violent	1	0
Liquor Law Violations	0	0
Peeping Tom	0	0
Runaway	0	0
Trespass	4	0
All Other Offenses	13	0
Total Group B	34	0

	Offenses		Arrests	
TIBRS Group A Offenses	Reported	Cleared	Adult	Juvenile
Crimes Against Persons				
Murder	0	0	0	0
Negligent Manslaughter	0	0	0	0
Kidnapping/Abduction	1	0	0	0
Forcible Rape	0	0	0	0
Forcible Sodomy	0	0	0	0
Sexual Assault W/Object	0	0	0	0
Forcible Fondling	0	0	0	0
Incest	0	0	0	0
Statutory Rape	0	0	0	0
Aggravated Assault	3	3	3	0
Simple Assault	11	7	7	0
Intimidation	5	1	0	0
Stalking	0	0	0	0
Crimes Against Property				
Arson	0	0	0	0
Bribery	0	0	0	0
Burglary	4	2	5	0
Counterfeiting/Forgery	3	0	0	0
Destruction/Damage/Vandalism	7	3	1	0
Embezzlement	0	0	0	0
Extortion/Blackmail	0	0	0	0
Fraud - False Pretenses	0	0	0	0
Fraud - Credit Card/ATM	1	0	0	0
Fraud - Impersonation	0	0	0	0
Fraud - Welfare	0	0	0	0
Fraud - Wire	0	0	0	0
Motor Vehicle Theft	0	0	0	0
Robbery	0	0	0	0
Stolen Property Offenses	0	0	0	0
Theft - Pocket-picking	1	0	0	0
Theft - Purse Snatching		0	0	0
Theft - Shoplifting	0	0	0	0
Theft From Building	1	1	0	0
Theft From Coin Machine	0	0	0	0
Theft From Motor Vehicle		0	0	0
Theft of Motor Vehicle Parts	1	0	0	0
Theft - All Other Larceny	4	0	0	0
Crimes Against Society	·			
Drug/Narcotic Violations	7	4	4	0
Drug/Narcotic Equipment Violations	2	1	0	0
Gambling - Betting/Wagering	0	0	0	0
Gambling - Detting/Wagering Gambling - Operating/Promoting		0	0	0
Gambling - Equipment Violations		0	0	0
Gambling - Sports Tampering		0	0	0
Pornography/Obscene Material		0	0	0
Prostitution		0	0	0
		0	0	
Prostitution Assisting/Promoting Weapon Law Violations	1	1	1	
Total Group A Offenses	52	23	21	0
Total Group A Offenses	52	∠3	21	ı u



Jacksboro Police Department - 2012

2011 Population Estimate	2,010
Offense Overview	
Offense Total	290
Number Cleared	203
Percent Cleared	70.00 %
Group A Crimes per 100,000 population	14,427.9
Arrest Overview	
Total Arrests	249
Adult Arrests	246
Juvenile Arrests	3
Unknown Age	0
Arrests per 100,000 population	12,388.1
Average number offenses/incident	1.19

Domestic Violence Victims		
Offense	Reported	Cleared
Murder	0	0
Aggravated Assault	3	3
Simple Assault	18	17
Intimidation	5	0
Stalking	0	0
Forcible Rape	0	0
Forcible Sodomy	0	0
Sexual Assault W/Object	0	0
Forcible Fondling	0	0
Incest	0	0
Statutory Rape	0	0
Kidnapping/Abduction	0	0
Total	26	20

TIBRS Group B Arrests		
Offense	Adult	Juvenile
Bad Checks	0	0
Curfew/Vagrancy	0	0
Disorderly Conduct	8	0
DUI	33	0
Drunkenness	15	0
Family-Non Violent	0	0
Liquor Law Violations	0	0
Peeping Tom	0	0
Runaway	0	0
Trespass	2	0
All Other Offenses	8	0
Total Group B	66	0

	Offenses		Arrests	
TIBRS Group A Offenses	Reported	Cleared	Adult	Juvenile
Crimes Against Persons				
Murder	0	0	0	0
Negligent Manslaughter	0	0	0	0
Kidnapping/Abduction	0	0	0	0
Forcible Rape	0	0	0	0
Forcible Sodomy	0	0	0	0
Sexual Assault W/Object	0	0	0	0
Forcible Fondling	0	0	0	0
Incest	0	0	0	0
Statutory Rape	0	0	0	0
Aggravated Assault	7	6	5	0
Simple Assault	24	21	20	1
Intimidation	16	0	0	0
Stalking	0	0	0	0
Crimes Against Property				
Arson	0	0	0	0
Bribery	0	0	0	0
Burglary	9	4	5	0
Counterfeiting/Forgery	0	0	0	0
Destruction/Damage/Vandalism	39	8	4	0
Embezzlement	3	2	2	0
Extortion/Blackmail	0	0	0	0
Fraud - False Pretenses	2	0	0	0
Fraud - Credit Card/ATM	1	1	0	0
Fraud - Impersonation	1	1	1	0
Fraud - Welfare	0	0	0	0
Fraud - Wire	1	1	1	0
Motor Vehicle Theft	0	0	0	0
Robbery	0	0	0	0
Stolen Property Offenses	0	0	0	0
Theft - Pocket-picking	0	0	0	0
Theft - Purse Snatching	2	1	1	0
Theft - Shoplifting	96	91	95	2
Theft From Building	8	2	2	0
Theft From Coin Machine	0	0	0	0
Theft From Motor Vehicle	13	7	13	0
Theft of Motor Vehicle Parts	4	2	3	0
Theft - All Other Larceny	10	2	2	0
Crimes Against Society				
Drug/Narcotic Violations	27	27	18	0
Drug/Narcotic Equipment Violations	26	26	8	0
Gambling - Betting/Wagering	0	0	0	0
Gambling - Operating/Promoting	0	0	0	0
Gambling - Equipment Violations	0	0	0	0
Gambling - Sports Tampering	0	0	0	0
Pornography/Obscene Material	0	0	0	0
Prostitution	0	0	0	0
Prostitution Assisting/Promoting		0	0	0
Weapon Law Violations	1	1	0	0
Total Group A Offenses	290	203	180	3
Total Group A Offenses	290	203	100	ا ع



Jackson Police Department - 2012

2011 Population Estimate	65,187
Offense Overview	
Offense Total	10,103
Number Cleared	4,082
Percent Cleared	40.40 %
Group A Crimes per 100,000 population	15,498.5
Arrest Overview	
Total Arrests	4,854
Adult Arrests	4,311
Juvenile Arrests	543
Unknown Age	0
Arrests per 100,000 population	7,446.3
Average number offenses/incident	1.21

Domestic Violence Victims		
Offense	Reported	Cleared
Murder	1	1
Aggravated Assault	272	209
Simple Assault	1,075	719
Intimidation	140	67
Stalking	13	10
Forcible Rape	6	3
Forcible Sodomy	0	0
Sexual Assault W/Object	1	1
Forcible Fondling	6	4
Incest	0	0
Statutory Rape	3	1
Kidnapping/Abduction	15	11
Total	1,532	1,026

TIBRS Group B Arrests		
Offense	Adult	Juvenile
Bad Checks	0	0
Curfew/Vagrancy	0	1
Disorderly Conduct	77	56
DUI	214	1
Drunkenness	187	4
Family-Non Violent	6	0
Liquor Law Violations	59	5
Peeping Tom	0	0
Runaway	0	66
Trespass	63	3
All Other Offenses	958	15
Total Group B	1,564	151

	Offenses		Arrests	
TIBRS Group A Offenses	Reported	Cleared	Adult	Juvenile
Crimes Against Persons				
Murder	11	4	11	0
Negligent Manslaughter	1	1	1	0
Kidnapping/Abduction	26	18	8	0
Forcible Rape	21	12	9	2
Forcible Sodomy	0	0	0	0
Sexual Assault W/Object	4	4	0	0
Forcible Fondling	20	14	3	2
Incest	0	0	0	0
Statutory Rape	4	2	0	0
Aggravated Assault	758	448	326	29
Simple Assault	1,754	930	463	71
Intimidation	430	124	65	8
Stalking	29	13	6	0
Crimes Against Property				
Arson	21	4	3	0
Bribery	1	0	0	0
Burglary	970	116	65	19
Counterfeiting/Forgery	219	53	64	0
Destruction/Damage/Vandalism	1,409	350	127	49
Embezzlement	64	32	25	0
Extortion/Blackmail	2	0	0	0
Fraud - False Pretenses	233	50	24	0
Fraud - Credit Card/ATM	172	15	3	0
Fraud - Impersonation	157	82	67	4
Fraud - Welfare	1	0	0	0
Fraud - Wire	18	0	0	0
Motor Vehicle Theft	133	31	18	1
Robbery	183	55	62	7
Stolen Property Offenses	26	21	27	1
Theft - Pocket-picking	5	1	0	1
Theft - Purse Snatching	4	0	0	0
Theft - Shoplifting	565	429	414	104
Theft From Building	588	99	65	5
Theft From Coin Machine	12	3	1	0
Theft From Motor Vehicle	317	25	16	1
Theft of Motor Vehicle Parts	214	14	9	1
Theft - All Other Larceny	463	58	63	13
Crimes Against Society				
Drug/Narcotic Violations	724	595	525	58
Drug/Narcotic Equipment Violations	363	316	135	1
Gambling - Betting/Wagering	0	0	0	0
Gambling - Operating/Promoting	3	0	0	0
Gambling - Equipment Violations	0	0	0	0
Gambling - Sports Tampering	0	0	0	0
Pornography/Obscene Material	3	3	3	1
Prostitution	7	6	6	0
Prostitution Assisting/Promoting	0	0	0	0
Weapon Law Violations	168	154	133	14
Total Group A Offenses	10,103	4,082	2,747	392



Jamestown Police Department - 2012

2011 Population Estimate	1,966
Offense Overview	
Offense Total	282
Number Cleared	143
Percent Cleared	50.71 %
Group A Crimes per 100,000 population	14,343.8
Arrest Overview	
Total Arrests	207
Adult Arrests	204
Juvenile Arrests	3
Unknown Age	0
Arrests per 100,000 population	10,529.0
Average number offenses/incident	1.02

Domestic Violence Victims		
Offense	Reported	Cleared
Murder	0	0
Aggravated Assault	2	2
Simple Assault	13	9
Intimidation	2	1
Stalking	0	0
Forcible Rape	0	0
Forcible Sodomy	0	0
Sexual Assault W/Object	0	0
Forcible Fondling	0	0
Incest	0	0
Statutory Rape	0	0
Kidnapping/Abduction	0	0
Total	17	12

TIBRS Group B Arrests		
Offense	Adult	Juvenile
Bad Checks	0	0
Curfew/Vagrancy	0	0
Disorderly Conduct	10	0
DUI	13	0
Drunkenness	14	0
Family-Non Violent	0	0
Liquor Law Violations	0	0
Peeping Tom	0	0
Runaway	0	0
Trespass	11	0
All Other Offenses	15	0
Total Group B	63	0

	Offer	nses	Arre	ests
TIBRS Group A Offenses	Reported	Cleared	Adult	Juvenile
Crimes Against Persons				
Murder	0	0	0	0
Negligent Manslaughter	0	0	0	0
Kidnapping/Abduction	0	0	0	0
Forcible Rape	0	0	0	0
Forcible Sodomy	0	0	0	0
Sexual Assault W/Object	0	0	0	0
Forcible Fondling	0	0	0	0
Incest	0	0	0	0
Statutory Rape	1	1	1	0
Aggravated Assault	9	9	7	0
Simple Assault	23	17	17	0
Intimidation	3	1	1	0
Stalking		0	0	0
Crimes Against Property	ŭ	G	Ű	Ü
Arson	0	0	0	0
Bribery		0	0	0
Burglary	20	3	3	0
Counterfeiting/Forgery	1	0	0	0
Destruction/Damage/Vandalism	20	2	1	
Embezzlement		0	·	
Extortion/Blackmail	0	0	0	0
	0	_		0
Fraud - False Pretenses	0	0	0	0
Fraud - Credit Card/ATM	1	0	0	0
Fraud - Impersonation	1	1	1	0
Fraud - Welfare	0	0	0	0
Fraud - Wire	0	0	0	0
Motor Vehicle Theft	6	4	4	0
Robbery	0	0	0	0
Stolen Property Offenses	1	1	1	0
Theft - Pocket-picking	2	0	0	0
Theft - Purse Snatching	7	0	0	0
Theft - Shoplifting	71	41	40	3
Theft From Building	45	18	20	0
Theft From Coin Machine	0	0	0	0
Theft From Motor Vehicle	4	1	1	0
Theft of Motor Vehicle Parts	2	0	0	0
Theft - All Other Larceny	19	5	5	0
Crimes Against Society				
Drug/Narcotic Violations	28	26	26	0
Drug/Narcotic Equipment Violations	18	13	13	0
Gambling - Betting/Wagering	0	0	0	0
Gambling - Operating/Promoting	0	0	0	0
Gambling - Equipment Violations	0	0	0	0
Gambling - Sports Tampering	0	0	0	0
Pornography/Obscene Material	0	0	0	0
Prostitution	0	0	0	0
Prostitution Assisting/Promoting	0	0	0	0
Weapon Law Violations	0	0	0	0
Total Group A Offenses	282	143	141	3



Jasper Police Department - 2012

2011 Population Estimate	3,277
Offense Overview	
Offense Total	233
Number Cleared	153
Percent Cleared	65.67 %
Group A Crimes per 100,000 population	7,110.2
Arrest Overview	
Total Arrests	245
Adult Arrests	233
Juvenile Arrests	12
Unknown Age	0
Arrests per 100,000 population	7,476.4
Average number offenses/incident	1.20

Domestic Violence Victims		
Offense	Reported	Cleared
Murder	0	0
Aggravated Assault	1	0
Simple Assault	16	16
Intimidation	3	3
Stalking	0	0
Forcible Rape	0	0
Forcible Sodomy	0	0
Sexual Assault W/Object	0	0
Forcible Fondling	0	0
Incest	0	0
Statutory Rape	0	0
Kidnapping/Abduction	0	0
Total	20	19

TIBRS Group B Arrests		
Offense	Adult	Juvenile
Bad Checks	0	0
Curfew/Vagrancy	0	0
Disorderly Conduct	23	1
DUI	24	0
Drunkenness	24	0
Family-Non Violent	0	0
Liquor Law Violations	6	2
Peeping Tom	0	0
Runaway	0	0
Trespass	0	0
All Other Offenses	12	0
Total Group B	89	3

	Offenses		Arrests	
TIBRS Group A Offenses	Reported	Cleared	Adult	Juvenile
Crimes Against Persons				
Murder	0	0	0	0
Negligent Manslaughter	0	0	0	0
Kidnapping/Abduction	0	0	0	0
Forcible Rape	0	0	0	0
Forcible Sodomy	0	0	0	0
Sexual Assault W/Object	0	0	0	0
Forcible Fondling	2	1	1	0
Incest	0	0	0	0
Statutory Rape	0	0	0	0
Aggravated Assault	12	8	9	0
Simple Assault	41	32	23	0
Intimidation	12	6	4	1
Stalking	0	0	0	0
Crimes Against Property				
Arson	0	0	0	0
Bribery	0	0	0	0
Burglary	11	5	3	2
Counterfeiting/Forgery	4	2	1	0
Destruction/Damage/Vandalism	32	19	21	1
Embezzlement	0	0	0	0
Extortion/Blackmail	0	0	0	0
Fraud - False Pretenses	6	2	2	0
Fraud - Credit Card/ATM	2	1	1	0
Fraud - Impersonation	0	0	0	0
Fraud - Welfare	0	0	0	0
Fraud - Wire	0	0	0	0
Motor Vehicle Theft	5	3	3	0
Robbery	1	0	0	0
Stolen Property Offenses	0	0	0	0
Theft - Pocket-picking	0	0	0	0
Theft - Purse Snatching	0	0	0	0
Theft - Shoplifting	11	11	11	0
Theft From Building	16	4	4	0
Theft From Coin Machine	0	0	0	0
Theft From Motor Vehicle	10	5	5	0
Theft of Motor Vehicle Parts	5	0	0	0
Theft - All Other Larceny	13	4	6	0
Crimes Against Society				
Drug/Narcotic Violations	33	33	34	2
Drug/Narcotic Equipment Violations	9	9	10	3
Gambling - Betting/Wagering	0	0	0	0
Gambling - Operating/Promoting	0	0	0	0
Gambling - Equipment Violations	0	0	0	0
Gambling - Sports Tampering	0	0	0	0
Pornography/Obscene Material	0	0	0	0
Prostitution	0	0	0	0
Prostitution Assisting/Promoting	0	0	0	0
Weapon Law Violations	8	8	6	0
Total Group A Offenses	233	153	144	9
	ı			ا ا



Jefferson City Police Department - 2012

2011 Population Estimate	8,082
Offense Overview	
Offense Total	929
Number Cleared	467
Percent Cleared	50.27 %
Group A Crimes per 100,000 population	11,494.7
Arrest Overview	
Total Arrests	579
Adult Arrests	548
Juvenile Arrests	31
Unknown Age	2
Arrests per 100,000 population	7,164.1
Average number offenses/incident	1.20

Domestic Violence Victims		
Offense	Reported	Cleared
Murder	0	0
Aggravated Assault	2	2
Simple Assault	74	50
Intimidation	16	4
Stalking	0	0
Forcible Rape	1	1
Forcible Sodomy	0	0
Sexual Assault W/Object	0	0
Forcible Fondling	0	0
Incest	0	0
Statutory Rape	0	0
Kidnapping/Abduction	0	0
Total	93	57

TIBRS Group B Arrests		
Offense	Adult	Juvenile
Bad Checks	0	0
Curfew/Vagrancy	0	0
Disorderly Conduct	6	2
DUI	60	1
Drunkenness	54	o
Family-Non Violent	2	1
Liquor Law Violations	33	11
Peeping Tom	0	0
Runaway	0	0
Trespass	3	0
All Other Offenses	27	1
Total Group B	185	16

	Offenses		Arrests	
TIBRS Group A Offenses	Reported	Cleared	Adult	Juvenile
Crimes Against Persons				
Murder	0	0	0	0
Negligent Manslaughter	0	0	0	0
Kidnapping/Abduction	0	0	0	0
Forcible Rape	2	1	0	0
Forcible Sodomy	0	0	0	0
Sexual Assault W/Object	0	0	0	0
Forcible Fondling	0	0	0	0
Incest	0	0	0	0
Statutory Rape	0	0	0	0
Aggravated Assault	11	8	6	О
Simple Assault	114	60	41	2
Intimidation	42	4	3	0
Stalking	1	0	0	0
Crimes Against Property				
Arson	0	0	0	0
Bribery	0	0	0	0
Burglary	59	9	13	2
Counterfeiting/Forgery	24	10	4	0
Destruction/Damage/Vandalism	66	8	3	0
Embezzlement	9	8	6	0
Extortion/Blackmail	0	0	0	0
Fraud - False Pretenses	50	18	4	0
Fraud - Credit Card/ATM	11	2	0	0
Fraud - Impersonation	3	2	1	0
Fraud - Welfare	0	0	0	0
Fraud - Wire	0	0	0	0
Motor Vehicle Theft	12	2	0	О
Robbery	9	4	3	1
Stolen Property Offenses	0	0	0	О
Theft - Pocket-picking	1	0	0	0
Theft - Purse Snatching	1	0	0	О
Theft - Shoplifting	115	78	91	6
Theft From Building	65	21	12	2
Theft From Coin Machine	13	3	1	0
Theft From Motor Vehicle	27	7	5	0
Theft of Motor Vehicle Parts	11	1	2	0
Theft - All Other Larceny	61	11	7	0
Crimes Against Society				
Drug/Narcotic Violations	121	115	133	1
Drug/Narcotic Equipment Violations	90	85	24	1
Gambling - Betting/Wagering	0	0	0	0
Gambling - Operating/Promoting	0	0	0	0
Gambling - Equipment Violations	0	0	0	0
Gambling - Sports Tampering	0	0	0	0
Pornography/Obscene Material	0	0	0	О
Prostitution	0	0	0	0
Prostitution Assisting/Promoting	0	0	0	O
Weapon Law Violations	11	10	4	0
Total Group A Offenses	929	467	363	15



Jellico Police Department - 2012

2011 Population Estimate	2,347
Offense Overview	
Offense Total	203
Number Cleared	113
Percent Cleared	55.67 %
Group A Crimes per 100,000 population	8,649.3
Arrest Overview	
Total Arrests	247
Adult Arrests	246
Juvenile Arrests	1
Unknown Age	0
Arrests per 100,000 population	10,524.1
Average number offenses/incident	1.27

Domestic Violence Victims		
Offense	Reported	Cleared
Murder	0	0
Aggravated Assault	2	2
Simple Assault	7	7
Intimidation	1	0
Stalking	0	0
Forcible Rape	0	0
Forcible Sodomy	0	0
Sexual Assault W/Object	0	0
Forcible Fondling	0	0
Incest	0	0
Statutory Rape	0	0
Kidnapping/Abduction	2	2
Total	12	11

TIBRS Group B Arrests		
Offense	Adult	Juvenile
Bad Checks	0	0
Curfew/Vagrancy	0	0
Disorderly Conduct	10	0
DUI	31	0
Drunkenness	48	0
Family-Non Violent	3	0
Liquor Law Violations	4	0
Peeping Tom	0	0
Runaway	0	0
Trespass	10	0
All Other Offenses	46	1
Total Group B	152	1

	Offer	nses	Arre	ests
TIBRS Group A Offenses	Reported	Cleared	Adult	Juvenile
Crimes Against Persons				
Murder	0	0	0	0
Negligent Manslaughter	0	0	0	0
Kidnapping/Abduction	3	3	0	0
Forcible Rape	0	0	0	0
Forcible Sodomy	0	0	0	0
Sexual Assault W/Object	0	0	0	0
Forcible Fondling	0	0	0	0
Incest	0	0	0	0
Statutory Rape	0	0	0	0
Aggravated Assault	5	3	3	0
Simple Assault	14	14	14	0
Intimidation	5	1	0	0
Stalking	1	0	0	0
Crimes Against Property				
Arson	0	0	0	0
Bribery	0	0	0	0
Burglary	19	8	9	0
Counterfeiting/Forgery	0	0	0	0
Destruction/Damage/Vandalism	24	8	2	0
Embezzlement	1	1	1	0
Extortion/Blackmail	0	0	0	0
Fraud - False Pretenses	4	2	2	0
Fraud - Credit Card/ATM	3	2	2	0
Fraud - Impersonation	1	0	0	0
Fraud - Welfare	0	0	0	0
Fraud - Wire	0	0	0	0
Motor Vehicle Theft	3	1	3	0
Robbery	3	2	2	0
Stolen Property Offenses	0	0	0	0
Theft - Pocket-picking	0	0	0	0
Theft - Purse Snatching		0	0	0
Theft - Shoplifting	6	6	7	0
Theft From Building	22	3	2	0
Theft From Coin Machine	0	0	0	0
Theft From Motor Vehicle	18	4	4	0
Theft of Motor Vehicle Parts	1	0	0	0
Theft - All Other Larceny	18	3	4	0
Crimes Against Society				
Drug/Narcotic Violations	33	33	33	0
Drug/Narcotic Equipment Violations	15	15	4	0
Gambling - Betting/Wagering	0	0	0	0
Gambling - Operating/Promoting	0	0	0	0
Gambling - Equipment Violations	0	0	0	0
Gambling - Sports Tampering	0	0	0	0
Pornography/Obscene Material		0	0	
Prostitution		0	0	
Prostitution Assisting/Promoting		0	0	
Weapon Law Violations	4	4	2	
Total Group A Offenses	203	113	94	
Total Group A Offenses	203	113	94	۱ '



Johnson City Police Department - 2012

2011 Population Estimate	63,815
Offense Overview	
Offense Total	6,135
Number Cleared	3,759
Percent Cleared	61.27 %
Group A Crimes per 100,000 population	9,613.7
Arrest Overview	
Total Arrests	4,442
Adult Arrests	4,085
Juvenile Arrests	357
Unknown Age	0
Arrests per 100,000 population	6,960.7
Average number offenses/incident	1.15

Domestic Violence Victims		
Offense	Reported	Cleared
Murder	1	1
Aggravated Assault	102	97
Simple Assault	498	479
Intimidation	39	32
Stalking	8	7
Forcible Rape	4	4
Forcible Sodomy	1	1
Sexual Assault W/Object	0	0
Forcible Fondling	2	1
Incest	0	0
Statutory Rape	1	1
Kidnapping/Abduction	7	6
Total	663	629

TIBRS Group B Arrests		
Offense	Adult	Juvenile
Bad Checks	18	0
Curfew/Vagrancy	0	0
Disorderly Conduct	42	25
DUI	276	0
Drunkenness	723	8
Family-Non Violent	12	0
Liquor Law Violations	151	21
Peeping Tom	0	0
Runaway	0	29
Trespass	174	14
All Other Offenses	359	44
Total Group B	1,755	141

Crimes Against Persons Murder		Offenses		Arrests	
Murder 1 <th>TIBRS Group A Offenses</th> <th>Reported</th> <th>Cleared</th> <th>Adult</th> <th>Juvenile</th>	TIBRS Group A Offenses	Reported	Cleared	Adult	Juvenile
Negligent Manslaughter	Crimes Against Persons				
Kidnapping/Abduction 15 10 6 Forcible Rape 12 11 1 Forcible Sodomy 4 3 0 Sexual Assault W/Object 0 0 0 Forcible Fondling 12 9 1 Incest 0 0 0 Statutory Rape 4 4 2 Aggravated Assault 809 736 377 4 Intimidation 146 121 16 5 Stalking 24 17 3 377 4 Intimidation 146 121 16 5 Stalking 24 17 3 3 77 4 Assault 809 736 377 4 4 16 5 16 5 16 5 16 6 2 2 1 6 4 2 1 16 5 1 1 1 1 1	Murder	1	1	1	0
Forcible Rape	Negligent Manslaughter	0	0	1	0
Forcible Sodomy	Kidnapping/Abduction	15	10	6	0
Sexual Assault W/Object 0 0 0 Forcible Fondling 12 9 1 Incest 0 0 0 Statutory Rape 4 4 2 Aggravated Assault 251 223 134 Simple Assault 809 736 377 4 Intimidation 146 121 16 16 Stalking 24 17 3 7 4 Frimes Against Property 47 3 16 6 7 6 Stalking 24 17 3 1 6 7 16 8 7 0<	Forcible Rape	12	11	1	0
Forcible Fondling	Forcible Sodomy	4	3	0	0
Incest	Sexual Assault W/Object	0	0	0	0
Statutory Rape 4 4 2 Aggravated Assault 251 223 134 Simple Assault 809 736 377 4 Intimidation 146 121 16 5 Stalking 24 17 3 1 Crimes Against Property Arson 11 3 1 1 Bribery 0 0 0 0 0 Burglary 473 124 67 67 64 2 2 67 64 2 2 67 64 2 2 67 64 2 2 67 64 2 2 67 64 2 2 67 64 2 2 66 4 2 2 2 66 4 2 2 2 2 2 2 2 2 2 2 2 2 2 2 2 2 2	Forcible Fondling	12	9	1	0
Aggravated Assault 251 223 134 Simple Assault 809 736 377 4 Intimidation 146 121 16 5 Stalking 24 17 3 3 Crimes Against Property Arson 11 3 1 Bribery 0 0 0 Burglary 473 124 67 Counterfeiting/Forgery 158 97 50 Destruction/Damage/Vandalism 537 167 64 2 Embezzlement 35 29 20 20 Extortion/Blackmail 0 0 0 0 0 Fraud - False Pretenses 257 178 59 59 57 59 57 178 59 59 57 778 59 57 778 59 57 778 59 57 778 59 67 48 8 67 48 48 <td>Incest</td> <td>0</td> <td>0</td> <td>0</td> <td>0</td>	Incest	0	0	0	0
Simple Assault 809 736 377 4 Intimidation 146 121 16 Stalking 24 17 3 Crimes Against Property Arson 11 3 1 Bribery 0 0 0 Burglary 473 124 67 Counterfeiting/Forgery 158 97 50 Destruction/Damage/Vandalism 537 167 64 2 Embezzlement 35 29 20 20 Extortion/Blackmail 0 0 0 0 Fraud - False Pretenses 257 178 59 Fraud - Credit Card/ATM 153 108 48 Fraud - Welfare 0 0 0 0 0 0 Fraud - Welfare 0 0 0 0 0 0 0 0 0 0 0 0 0 0 0 0 0 0 0<	Statutory Rape	4	4	2	0
Intimidation	Aggravated Assault	251	223	134	6
Stalking	Simple Assault	809	736	377	47
Crimes Against Property Arson 11 3 1 Bribery 0 0 0 Burglary 473 124 67 Counterfeiting/Forgery 158 97 50 Destruction/Damage/Vandalism 537 167 64 2 Embezzlement 35 29 20 20 Extortion/Blackmail 0 0 0 0 Fraud - False Pretenses 257 178 59 Fraud - Credit Card/ATM 153 108 48 Fraud - Welfare 0 0 0 Fraud - Welfare 0 0 0 Fraud - Welfare 0 0 0 Fraud - Welfare 4 3 0 Motor Vehicle Theft 103 48 40 Robbery 47 23 20 Stolen Property Offenses 11 10 9 Theft - Pocket-picking 9 7 2	Intimidation	146	121	16	5
Arson 11 3 1 8 1 8 8 1 8 9 50 0 0 0 0 0 0 0 0	Stalking	24	17	3	1
Arson	Crimes Against Property				
Bribery 0 0 0 Burglary 473 124 67 Counterfeiting/Forgery 158 97 50 Destruction/Damage/Vandalism 537 167 64 2 Embezzlement 35 29 20 Extortion/Blackmail 0 0 0 0 Fraud - False Pretenses 257 178 59 Fraud - False Pretenses 257 178 59 Fraud - Credit Card/ATM 153 108 48 Fraud - Impersonation 85 67 48 Fraud - Welfare 0 0 0 Fraud - Welfare 1 1		11	3	1	1
Burglary Counterfeiting/Forgery Destruction/Damage/Vandalism Embezzlement Embezzlement Extortion/Blackmail Fraud - False Pretenses Fraud - Credit Card/ATM Fraud - Impersonation Fraud - Welfare Fraud - Wire Motor Vehicle Theft Purse Snatching Theft - Pocket-picking Theft From Building Theft From Motor Vehicle Theft of Motor Vehicle Parts Theft - All Other Larceny Drug/Narcotic Violations Cambling - Sports Tampering Pornography/Obscene Material Prostitution Prostitution Assisting/Promoting Quappon Law Violations Ros 29 20 20 20 21 20 21 21 20 31 31 48 40 40 47 20 48 40 40 40 40 40 40 40 40 40 40 40 40 40	Bribery	0	0	0	0
Counterfeiting/Forgery 158 97 50 Destruction/Damage/Vandalism 537 167 64 2 Embezzlement 35 29 20 Extortion/Blackmail 0 0 0 Fraud - False Pretenses 257 178 59 Fraud - False Pretenses 257 178 59 Fraud - Gredit Card/ATM 153 108 48 Fraud - Impersonation 85 67 48 Fraud - Welfare 0 0 0 Fraud - Wire 4 3 0 Motor Velicle Theft 103 48 40 Robbery 47 23 20 Stolen Property Offenses 11 10 9 Theft - Pocket-picking 9 7 2 Theft - Porse Snatching 3 1 1 Theft - Purse Snatching 737 639 636 55 Theft From Building 447 202 89 1	· ·	473	124	67	2
Destruction//Damage/Vandalism 537 167 64 2 Embezzlement 35 29 20 Extortion/Blackmail 0 0 0 Fraud - False Pretenses 257 178 59 Fraud - Gredit Card/ATM 153 108 48 Fraud - Impersonation 85 67 48 Fraud - Welfare 0 0 0 Fraud - Welfare 4 3 0 Motor Vehicle Theft 103 48 40 Robbery 3 1 1 1 </td <td></td> <td>158</td> <td>97</td> <td>50</td> <td>0</td>		158	97	50	0
Embezzlement 35 29 20 Extortion/Blackmail 0 0 0 Fraud - False Pretenses 257 178 59 Fraud - Credit Card/ATM 153 108 48 Fraud - Impersonation 85 67 48 Fraud - Welfare 0 0 0 Fraud - Wire 4 3 0 Motor Vehicle Theft 103 48 40 Robbery 47 23 20 Stolen Property Offenses 11 10 9 Theft - Pocket-picking 9 7 2 Theft - Pocket-picking 3 1 1 Theft - Porse Snatching 3 1 1 Theft - Postiling 737 639 636 5 Theft From Building 447 202 89 1 Theft From Motor Vehicle 557 111 52 1 Theft From Motor Vehicle Parts 157 11 4 1	, ,			64	23
Extortion/Blackmail 0 0 0 Fraud - False Pretenses 257 178 59 Fraud - Credit Card/ATM 153 108 48 Fraud - Impersonation 85 67 48 Fraud - Welfare 0 0 0 Fraud - Wire 4 3 0 Motor Vehicle Theft 103 48 40 Robbery 47 23 20 Stolen Property Offenses 11 10 9 Theft - Pocket-picking 9 7 2 Theft - Purse Snatching 3 1 1 Theft - Purse Snatching 737 639 636 55 Theft - Purse Snatching 737 639 636 55 Theft From Building 447 202 89 1 Theft From Coin Machine 14 1 1 Theft From Motor Vehicle 557 111 4 Theft of Motor Vehicle Parts 157 11 4	-		29	20	1
Fraud - Credit Card/ATM 153 108 48 Fraud - Impersonation 85 67 48 Fraud - Welfare 0 0 0 Fraud - Wire 4 3 0 Motor Vehicle Theft 103 48 40 Robbery 47 23 20 Stolen Property Offenses 11 10 9 Theft - Pocket-picking 9 7 2 Theft - Purse Snatching 3 1 1 Theft - Purse Snatching 737 639 636 5 Theft - Purse Snatching 737 639 636 5 Theft - Shoplifting 737 639 636 5 Theft From Building 447 202 89 1 Theft From Coin Machine 14 1 1 1 Theft From Motor Vehicle 557 111 52 1 Theft of Motor Vehicle Parts 157 11 4 1 Theft - All	Extortion/Blackmail				0
Fraud - Credit Card/ATM 153 108 48 Fraud - Impersonation 85 67 48 Fraud - Welfare 0 0 0 Fraud - Wire 4 3 0 Motor Vehicle Theft 103 48 40 Robbery 47 23 20 Stolen Property Offenses 11 10 9 Theft - Pocket-picking 9 7 2 Theft - Purse Snatching 3 1 1 Theft - Purse Snatching 737 639 636 5 Theft - Purse Snatching 737 639 636 5 Theft - Shoplifting 737 639 636 5 Theft From Building 447 202 89 1 Theft From Motor Vehicle 557 111 52 1 Theft of Motor Vehicle Parts 157 11 4 Theft - All Other Larceny 313 68 58 Crimes Against Society 5 <td>Fraud - False Pretenses</td> <td>257</td> <td>178</td> <td>59</td> <td>0</td>	Fraud - False Pretenses	257	178	59	0
Fraud - Welfare 0 0 0 Fraud - Wire 4 3 0 Motor Vehicle Theft 103 48 40 Robbery 47 23 20 Stolen Property Offenses 11 10 9 Theft - Pocket-picking 9 7 2 Theft - Purse Snatching 3 1 1 Theft - Shoplifting 737 639 636 5 Theft From Building 447 202 89 1 Theft From Motor Vehicle 557 111 52 1 Theft of Motor Vehicle Parts 157 11 4 Theft - All Other Larceny 313 68 58 Crimes Against Society 2 265 261	Fraud - Credit Card/ATM	153	108	48	0
Fraud - Welfare 0 0 0 Fraud - Wire 4 3 0 Motor Vehicle Theft 103 48 40 Robbery 47 23 20 Stolen Property Offenses 11 10 9 Theft - Pocket-picking 9 7 2 Theft - Purse Snatching 3 1 1 Theft - Shoplifting 737 639 636 5 Theft Form Building 447 202 89 1 Theft From Coin Machine 14 1 1 1 Theft From Motor Vehicle 557 111 52 1 Theft of Motor Vehicle Parts 157 11 4 Theft - All Other Larceny 313 68 58 Crimes Against Society 58 58 Drug/Narcotic Violations 403 397 382 2 Gambling - Betting/Wagering 0 0 0 0 Gambling - Sports Tampering 0 <td>Fraud - Impersonation</td> <td>85</td> <td>67</td> <td>48</td> <td>3</td>	Fraud - Impersonation	85	67	48	3
Motor Vehicle Theft 103 48 40 Robbery 47 23 20 Stolen Property Offenses 11 10 9 Theft - Pocket-picking 9 7 2 Theft - Purse Snatching 3 1 1 Theft - Purse Snatching 737 639 636 5 Theft - Shoplifting 737 639 636 5 Theft From Building 447 202 89 1 Theft From Coin Machine 14 1 1 1 Theft From Motor Vehicle 557 111 52 1 Theft of Motor Vehicle Parts 157 11 4 Theft - All Other Larceny 313 68 58 Crimes Against Society 5 58 Drug/Narcotic Violations 403 397 382 2 Gambling - Betting/Wagering 0 0 0 0 Gambling - Equipment Violations 0 0 0 0	,	0	0	0	0
Robbery 47 23 20 Stolen Property Offenses 11 10 9 Theft - Pocket-picking 9 7 2 Theft - Purse Snatching 3 1 1 Theft - Shoplifting 737 639 636 5 Theft From Building 447 202 89 1 Theft From Coin Machine 14 1 1 Theft From Motor Vehicle 557 111 52 1 Theft of Motor Vehicle Parts 157 11 4 Theft - All Other Larceny 313 68 58 Crimes Against Society Drug/Narcotic Violations 403 397 382 2 Drug/Narcotic Equipment Violations 265 261 102 Gambling - Betting/Wagering 0 0 0 Gambling - Equipment Violations 0 0 0 Gambling - Sports Tampering 0 0 0 Pornography/Obscene Material 5 4 1 Prostitution 4 4 4	Fraud - Wire	4	3	0	0
Stolen Property Offenses 11 10 9 Theft - Pocket-picking 9 7 2 Theft - Purse Snatching 3 1 1 Theft - Shoplifting 737 639 636 5 Theft From Building 447 202 89 1 Theft From Coin Machine 14 1 1 1 Theft From Motor Vehicle 557 111 52 1 Theft of Motor Vehicle Parts 157 11 4 1 Theft - All Other Larceny 313 68 58 Crimes Against Society 557 11 4 4 Drug/Narcotic Violations 403 397 382 2 Drug/Narcotic Equipment Violations 265 261 102 Gambling - Betting/Wagering 0 0 0 Gambling - Equipment Violations 0 0 0 Gambling - Sports Tampering 0 0 0 Pornography/Obscene Material 5 4<	Motor Vehicle Theft	103	48	40	1
Stolen Property Offenses 11 10 9 Theft - Pocket-picking 9 7 2 Theft - Purse Snatching 3 1 1 Theft - Shoplifting 737 639 636 5 Theft From Building 447 202 89 1 Theft From Coin Machine 14 1 1 1 Theft From Motor Vehicle 557 111 52 1 Theft of Motor Vehicle Parts 157 11 4 1 4 1 4 1 4 1 4 1 4 1 4 1 4 </td <td>Robbery</td> <td>47</td> <td>23</td> <td>20</td> <td>3</td>	Robbery	47	23	20	3
Theft - Pocket-picking 9 7 2 Theft - Purse Snatching 3 1 1 Theft - Shoplifting 737 639 636 5 Theft From Building 447 202 89 1 Theft From Coin Machine 14 1 1 Theft From Motor Vehicle 557 111 52 1 Theft of Motor Vehicle Parts 157 11 4 Theft - All Other Larceny 313 68 58 Crimes Against Society Drug/Narcotic Violations 403 397 382 2 Drug/Narcotic Equipment Violations 265 261 102 102 102 Gambling - Betting/Wagering 0 0 0 0 0 0 Gambling - Sports Tampering 0 0 0 0 0 0 Pornography/Obscene Material 5 4 1 1 1 1 1 Prostitution 4 4 4	,	11	10	9	2
Theft - Purse Snatching 3 1 1 Theft - Shoplifting 737 639 636 5 Theft From Building 447 202 89 1 Theft From Coin Machine 14 1 1 Theft From Motor Vehicle 557 111 52 1 Theft of Motor Vehicle Parts 157 11 4 Theft - All Other Larceny 313 68 58 Crimes Against Society Drug/Narcotic Violations 403 397 382 2 Drug/Narcotic Equipment Violations 265 261 102 3 382 2 3 382 2 3 382 2 3 382 3 3 382 2 3 382 3 3 382 3 3 382 3 3 382 3 3 382 3 3 382 3 3 3 382 3 3 3 3 3		9	7		2
Theft - Shoplifting 737 639 636 5 Theft From Building 447 202 89 1 Theft From Coin Machine 14 1 1 Theft From Motor Vehicle 557 111 52 1 Theft of Motor Vehicle Parts 157 11 4 Theft - All Other Larceny 313 68 58 Crimes Against Society Crimes Against Society 58 Drug/Narcotic Violations 403 397 382 2 Gambling - Betting/Wagering 0 0 0 0 Gambling - Operating/Promoting 0 0 0 0 Gambling - Equipment Violations 0 0 0 0 Gambling - Sports Tampering 0 0 0 0 Pornography/Obscene Material 5 4 1 1 Prostitution 4 4 4 4 Prostitution Assisting/Promoting 1 1 1 1	· -	3	1	1	0
Theft From Building 447 202 89 1 Theft From Coin Machine 14 1 1 Theft From Motor Vehicle 557 111 52 1 Theft of Motor Vehicle Parts 157 11 4 Theft - All Other Larceny 313 68 58 Crimes Against Society 58 58 Drug/Narcotic Violations 403 397 382 2 Drug/Narcotic Equipment Violations 265 261 102 102 Gambling - Betting/Wagering 0 <td>_</td> <td>737</td> <td>639</td> <td>636</td> <td>59</td>	_	737	639	636	59
Theft From Motor Vehicle 557 111 52 1 Theft of Motor Vehicle Parts 157 11 4 Theft - All Other Larceny 313 68 58 Crimes Against Society Drug/Narcotic Violations 403 397 382 2 Drug/Narcotic Equipment Violations 265 261 102 Gambling - Betting/Wagering 0 0 0 Gambling - Operating/Promoting 0 0 0 Gambling - Sports Tampering 0 0 0 Pornography/Obscene Material 5 4 1 Prostitution 4 4 4 Prostitution Assisting/Promoting 1 1 1 Weapon Law Violations 68 60 29		447	202	89	12
Theft of Motor Vehicle Parts 157 11 4 Theft - All Other Larceny 313 68 58 Crimes Against Society Drug/Narcotic Violations 403 397 382 2 Drug/Narcotic Equipment Violations 265 261 102 Gambling - Betting/Wagering 0 0 0 Gambling - Operating/Promoting 0 0 0 Gambling - Equipment Violations 0 0 0 Gambling - Sports Tampering 0 0 0 Pornography/Obscene Material 5 4 1 Prostitution 4 4 4 Prostitution Assisting/Promoting 1 1 1 Weapon Law Violations 68 60 29	Theft From Coin Machine	14	1	1	0
Theft - All Other Larceny 313 68 58 Crimes Against Society Drug/Narcotic Violations 403 397 382 2 Drug/Narcotic Equipment Violations 265 261 102 Gambling - Betting/Wagering 0 0 0 Gambling - Operating/Promoting 0 0 0 Gambling - Equipment Violations 0 0 0 Gambling - Sports Tampering 0 0 0 Pornography/Obscene Material 5 4 1 Prostitution 4 4 4 Prostitution Assisting/Promoting 1 1 1 Weapon Law Violations 68 60 29	Theft From Motor Vehicle	557	111	52	10
Crimes Against Society 403 397 382 2 Drug/Narcotic Violations 265 261 102 Gambling - Betting/Wagering 0 0 0 Gambling - Operating/Promoting 0 0 0 Gambling - Equipment Violations 0 0 0 Gambling - Sports Tampering 0 0 0 Pornography/Obscene Material 5 4 1 Prostitution 4 4 4 Prostitution Assisting/Promoting 1 1 1 Weapon Law Violations 68 60 29	Theft of Motor Vehicle Parts	157	11	4	0
Crimes Against Society 403 397 382 2 Drug/Narcotic Violations 265 261 102 Gambling - Betting/Wagering 0 0 0 Gambling - Operating/Promoting 0 0 0 Gambling - Equipment Violations 0 0 0 Gambling - Sports Tampering 0 0 0 Pornography/Obscene Material 5 4 1 Prostitution 4 4 4 Prostitution Assisting/Promoting 1 1 1 Weapon Law Violations 68 60 29	Theft - All Other Larceny	313	68	58	5
Drug/Narcotic Equipment Violations 265 261 102 Gambling - Betting/Wagering 0 0 0 Gambling - Operating/Promoting 0 0 0 Gambling - Equipment Violations 0 0 0 Gambling - Sports Tampering 0 0 0 Pornography/Obscene Material 5 4 1 Prostitution 4 4 4 Prostitution Assisting/Promoting 1 1 1 Weapon Law Violations 68 60 29					
Drug/Narcotic Equipment Violations 265 261 102 Gambling - Betting/Wagering 0 0 0 Gambling - Operating/Promoting 0 0 0 Gambling - Equipment Violations 0 0 0 Gambling - Sports Tampering 0 0 0 Pornography/Obscene Material 5 4 1 Prostitution 4 4 4 Prostitution Assisting/Promoting 1 1 1 Weapon Law Violations 68 60 29	Drug/Narcotic Violations	403	397	382	21
Gambling - Betting/Wagering 0 0 0 Gambling - Operating/Promoting 0 0 0 Gambling - Equipment Violations 0 0 0 Gambling - Sports Tampering 0 0 0 Pornography/Obscene Material 5 4 1 Prostitution 4 4 4 Prostitution Assisting/Promoting 1 1 1 Weapon Law Violations 68 60 29		265	261	102	5
Gambling - Operating/Promoting 0 0 0 Gambling - Equipment Violations 0 0 0 Gambling - Sports Tampering 0 0 0 Pornography/Obscene Material 5 4 1 Prostitution 4 4 4 Prostitution Assisting/Promoting 1 1 1 Weapon Law Violations 68 60 29					0
Gambling - Equipment Violations 0 0 0 Gambling - Sports Tampering 0 0 0 Pornography/Obscene Material 5 4 1 Prostitution 4 4 4 Prostitution Assisting/Promoting 1 1 1 Weapon Law Violations 68 60 29					0
Gambling - Sports Tampering 0 0 0 Pornography/Obscene Material 5 4 1 Prostitution 4 4 4 Prostitution Assisting/Promoting 1 1 1 Weapon Law Violations 68 60 29		1			0
Pornography/Obscene Material 5 4 1 Prostitution 4 4 4 Prostitution Assisting/Promoting 1 1 1 Weapon Law Violations 68 60 29	- ' '				0
Prostitution 4 4 4 4 4 4 4 Prostitution Assisting/Promoting 1 1 1 1 Weapon Law Violations 68 60 29		!	_		2
Prostitution Assisting/Promoting 1 1 1 1 Weapon Law Violations 68 60 29				·	0
Weapon Law Violations 68 60 29			•	-	0
·			-		5
Total Group A Offenses 6.135 3.759 2.330 21	Total Group A Offenses	6,135	3,759	2,330	



Jonesborough Police Department - 2012

2011 Population Estimate	5,104
Offense Overview	
Offense Total	376
Number Cleared	199
Percent Cleared	52.93 %
Group A Crimes per 100,000 population	7,366.8
Arrest Overview	
Total Arrests	296
Adult Arrests	290
Juvenile Arrests	6
Unknown Age	0
Arrests per 100,000 population	5,799.4
Average number offenses/incident	1.20

Domestic Violence Victims		
Offense	Reported	Cleared
Murder	0	0
Aggravated Assault	3	1
Simple Assault	26	25
Intimidation	3	1
Stalking	0	0
Forcible Rape	0	0
Forcible Sodomy	1	1
Sexual Assault W/Object	0	0
Forcible Fondling	0	0
Incest	0	0
Statutory Rape	0	0
Kidnapping/Abduction	1	1
Total	34	29

TIBRS Group B Arrests		
Offense	Adult	Juvenile
Bad Checks	0	0
Curfew/Vagrancy	0	0
Disorderly Conduct	14	0
DUI	27	0
Drunkenness	47	0
Family-Non Violent	5	0
Liquor Law Violations	2	0
Peeping Tom	0	0
Runaway	0	0
Trespass	3	1
All Other Offenses	33	0
Total Group B	131	1

	Offer	nses	Arrests	
TIBRS Group A Offenses	Reported	Cleared	Adult	Juvenile
Crimes Against Persons				
Murder	0	0	0	0
Negligent Manslaughter	0	0	0	0
Kidnapping/Abduction	2	2	2	0
Forcible Rape	0	0	0	0
Forcible Sodomy	1	1	0	1
Sexual Assault W/Object	0	0	0	0
Forcible Fondling	0	0	0	0
Incest	0	0	0	0
Statutory Rape	0	0	0	0
Aggravated Assault	12	4	1	0
Simple Assault	35	32	27	2
Intimidation	14	4	2	0
Stalking	3	0	0	0
Crimes Against Property				
Arson	2	1	1	0
Bribery	0	0	0	0
Burglary	17	4	6	0
Counterfeiting/Forgery	15	6	4	0
Destruction/Damage/Vandalism	30	9	7	0
Embezzlement	5	5	1	0
Extortion/Blackmail	0	0	0	0
Fraud - False Pretenses	9	4	1	0
Fraud - Credit Card/ATM	30	11	16	0
Fraud - Impersonation	9	5	3	1
Fraud - Welfare	0	0	0	0
Fraud - Wire	0	0	1	0
Motor Vehicle Theft	2	0	0	0
Robbery	0	0	0	0
Stolen Property Offenses	0	0	0	0
Theft - Pocket-picking	0	0	0	0
Theft - Purse Snatching	0	0	0	0
Theft - Shoplifting	13	9	9	0
Theft From Building	19	7	4	0
Theft From Coin Machine	0	0	0	0
Theft From Motor Vehicle	39	2	5	0
Theft of Motor Vehicle Parts	4	0	0	0
Theft - All Other Larceny	28	8	9	0
Crimes Against Society				
Drug/Narcotic Violations	56	55	52	1
Drug/Narcotic Equipment Violations	28	27	6	0
Gambling - Betting/Wagering	0	0	0	0
Gambling - Operating/Promoting	0	0	0	0
Gambling - Equipment Violations	0	0	0	0
Gambling - Sports Tampering	0	0	0	0
Pornography/Obscene Material	1	1	0	0
Prostitution	0	0	0	0
Prostitution Assisting/Promoting	0	0	0	0
Weapon Law Violations	2	2	2	0
Total Group A Offenses	376	199	159	5



Kenton Police Department - 2012

2011 Population Estimate	1,284
Offense Overview	
Offense Total	79
Number Cleared	25
Percent Cleared	31.65 %
Group A Crimes per 100,000 population	6,152.6
Arrest Overview	
Total Arrests	32
Adult Arrests	30
Juvenile Arrests	2
Unknown Age	0
Arrests per 100,000 population	2,492.2
Average number offenses/incident	1.13

Domestic Violence Victims		
Offense	Reported	Cleared
Murder	0	0
Aggravated Assault	3	2
Simple Assault	12	6
Intimidation	8	1
Stalking	0	0
Forcible Rape	1	0
Forcible Sodomy	0	0
Sexual Assault W/Object	0	0
Forcible Fondling	0	0
Incest	0	0
Statutory Rape	0	0
Kidnapping/Abduction	0	0
Total	24	9

TIBRS Group B Arrests		
Offense	Adult	Juvenile
Bad Checks	0	0
Curfew/Vagrancy	0	0
Disorderly Conduct	1	0
DUI	0	0
Drunkenness	1	0
Family-Non Violent	0	0
Liquor Law Violations	2	0
Peeping Tom	0	0
Runaway	0	0
Trespass	0	0
All Other Offenses	7	0
Total Group B	11	0

	Offenses			Arrests	
TIBRS Group A Offenses	Reported	Cleared	Adult	Juvenile	
Crimes Against Persons					
Murder	0	0	0	0	
Negligent Manslaughter	0	0	0	0	
Kidnapping/Abduction	0	0	0	0	
Forcible Rape	1	0	0	0	
Forcible Sodomy	0	0	0	0	
Sexual Assault W/Object	0	0	0	0	
Forcible Fondling	0	0	0	0	
Incest	0	0	0	0	
Statutory Rape	0	0	0	0	
Aggravated Assault	3	2	2	0	
Simple Assault	24	7	6	1	
Intimidation	12	1	1	0	
Stalking	0	0	0	0	
Crimes Against Property					
Arson	0	0	0	0	
Bribery	0	0	0	0	
Burglary	8	3	3	0	
Counterfeiting/Forgery	0	0	0	0	
Destruction/Damage/Vandalism	4	1	0	0	
Embezzlement	2	1	1	0	
Extortion/Blackmail		0	0	0	
Fraud - False Pretenses		0	0	0	
Fraud - Credit Card/ATM	1	1	1	0	
Fraud - Impersonation	1	1	0	0	
Fraud - Welfare	0	0	0	0	
Fraud - Wire		0	0	0	
Motor Vehicle Theft		0	0	0	
Robbery	0	0	0	0	
Stolen Property Offenses		0	0	0	
Theft - Pocket-picking		0	0		
Theft - Purse Snatching		0	0	0	
Theft - Shoplifting	3	2	2	0	
Theft From Building	2	1	0	1	
Theft From Coin Machine	0	0	0	0	
Theft From Motor Vehicle	7	1	0	0	
Theft of Motor Vehicle Parts	0	0	0		
Theft - All Other Larceny	7	1	1	0	
Crimes Against Society	1	ı	ı	0	
	0	0	0	0	
Drug/Narcotic Violations	2	2	2	0	
Drug/Narcotic Equipment Violations	1	1	0	0	
Gambling - Betting/Wagering	0	0	0	0	
Gambling - Operating/Promoting	0	0	0	0	
Gambling - Equipment Violations	0	0	0	0	
Gambling - Sports Tampering	0	0	0	0	
Pornography/Obscene Material	0	0	0	0	
Prostitution	0	0	0	0	
Prostitution Assisting/Promoting	0	0	0	0	
Weapon Law Violations	0	0	0	0	
Total Group A Offenses	79	25	19	2	



Kimball Police Department - 2012

2011 Population Estimate	1,395
Offense Overview	
Offense Total	224
Number Cleared	47
Percent Cleared	20.98 %
Group A Crimes per 100,000 population	16,057.3
Arrest Overview	
Total Arrests	111
Adult Arrests	103
Juvenile Arrests	8
Unknown Age	0
Arrests per 100,000 population	7,957.0
Average number offenses/incident	1.06

Domestic Violence Victims		
Offense	Reported	Cleared
Murder	0	0
Aggravated Assault	2	1
Simple Assault	2	0
Intimidation	5	0
Stalking	2	0
Forcible Rape	0	0
Forcible Sodomy	0	0
Sexual Assault W/Object	0	0
Forcible Fondling	0	0
Incest	0	0
Statutory Rape	0	0
Kidnapping/Abduction	0	0
Total	11	1

TIBRS Group B Arrests		
Offense	Adult	Juvenile
Bad Checks	0	0
Curfew/Vagrancy	0	0
Disorderly Conduct	8	0
DUI	14	0
Drunkenness	21	2
Family-Non Violent	0	0
Liquor Law Violations	1	1
Peeping Tom	0	0
Runaway	0	0
Trespass	3	0
All Other Offenses	0	0
Total Group B	47	3

TIBRS Group A Offenses Crimes Against Persons	Reported	Cleared		
Crimes Against Persons		Oloaloa	Adult	Juvenile
Murder	0	0	0	0
Negligent Manslaughter	0	0	0	0
Kidnapping/Abduction	0	0	0	0
Forcible Rape	0	0	0	0
Forcible Sodomy	0	0	0	0
Sexual Assault W/Object	0	0	0	0
Forcible Fondling	1	0	0	0
Incest	0	0	0	0
Statutory Rape	0	0	0	0
Aggravated Assault	5	1	1	0
Simple Assault	15	2	2	0
Intimidation	18	0	0	0
Stalking	4	0	0	0
Crimes Against Property				
Arson	0	0	0	0
Bribery	0	0	0	0
Burglary	8	0	0	0
Counterfeiting/Forgery	8	0	0	0
Destruction/Damage/Vandalism	23	1	0	1
Embezzlement	0	0	0	0
Extortion/Blackmail	0	0	0	0
Fraud - False Pretenses	1	0	0	0
Fraud - Credit Card/ATM	4	0	0	0
Fraud - Impersonation	2	1	1	0
Fraud - Welfare	0	0	0	0
Fraud - Wire	0	0	0	0
Motor Vehicle Theft	5	1	2	0
Robbery	0	0	0	0
Stolen Property Offenses	0	0	0	0
Theft - Pocket-picking	0	0	0	0
Theft - Purse Snatching	1	0	0	0
Theft - Shoplifting	41	18	27	3
Theft From Building	40	3	4	0
Theft From Coin Machine	1	0	0	0
Theft From Motor Vehicle	10	0	0	0
Theft of Motor Vehicle Parts	1	0	0	0
Theft - All Other Larceny	6	0	0	0
Crimes Against Society				
Drug/Narcotic Violations	22	14	17	1
Drug/Narcotic Equipment Violations	7	5	1	0
Gambling - Betting/Wagering	0	0	0	0
Gambling - Operating/Promoting	0	0	0	0
Gambling - Equipment Violations	0	0	0	0
Gambling - Sports Tampering	0	0	0	0
Pornography/Obscene Material	0	0	0	0
Prostitution	0	0	0	0
Prostitution Assisting/Promoting	0	0	0	0
Weapon Law Violations	1	1	1	0
Total Group A Offenses	224	47	56	5



Kingsport Police Department - 2012

2011 Population Estimate	49,232
Offense Overview	
Offense Total	7,557
Number Cleared	2,799
Percent Cleared	37.04 %
Group A Crimes per 100,000 population	15,349.8
Arrest Overview	
Total Arrests	3,602
Adult Arrests	3,321
Juvenile Arrests	281
Unknown Age	0
Arrests per 100,000 population	7,316.4
Average number offenses/incident	1.17

Domestic Violence Victims		
Offense	Reported	Cleared
Murder	2	2
Aggravated Assault	98	81
Simple Assault	707	281
Intimidation	29	3
Stalking	11	4
Forcible Rape	9	6
Forcible Sodomy	1	0
Sexual Assault W/Object	0	0
Forcible Fondling	21	11
Incest	0	0
Statutory Rape	4	2
Kidnapping/Abduction	17	12
Total	899	402

TIBRS Group B Arrests		
Offense	Adult	Juvenile
Bad Checks	4	0
Curfew/Vagrancy	0	3
Disorderly Conduct	34	11
DUI	254	o
Drunkenness	575	4
Family-Non Violent	13	0
Liquor Law Violations	25	19
Peeping Tom	0	0
Runaway	0	13
Trespass	128	9
All Other Offenses	240	61
Total Group B	1,273	120

	Offenses		Arrests	
TIBRS Group A Offenses	Reported	Cleared	Adult	Juvenile
Crimes Against Persons				
Murder	2	2	1	0
Negligent Manslaughter	2	2	0	1
Kidnapping/Abduction	20	15	8	0
Forcible Rape	26	21	2	0
Forcible Sodomy	1	0	0	0
Sexual Assault W/Object	1	0	0	0
Forcible Fondling	44	26	5	0
Incest	0	0	0	0
Statutory Rape	9	5	1	0
Aggravated Assault	274	178	122	2
Simple Assault	1,266	357	270	21
Intimidation	99	4	3	1
Stalking	14	5	2	0
Crimes Against Property				
Arson	14	4	3	1
Bribery	0	0	0	0
Burglary	417	94	83	13
Counterfeiting/Forgery	370	144	72	1
Destruction/Damage/Vandalism	814	135	55	14
Embezzlement	50	32	23	0
Extortion/Blackmail	2	0	0	0
Fraud - False Pretenses	258	97	4	0
Fraud - Credit Card/ATM	389	135	52	1
Fraud - Impersonation	122	64	42	4
Fraud - Welfare	1	0	0	0
Fraud - Wire	8	1	0	0
Motor Vehicle Theft	135	42	25	1
Robbery	50	29	23	4
Stolen Property Offenses	17	17	23	1
Theft - Pocket-picking	4	1	9	0
Theft - Purse Snatching	1	0	2	0
Theft - Shoplifting	741	544	586	45
Theft From Building	579	86	34	5
Theft From Coin Machine	10	1	2	1
Theft From Motor Vehicle	412	46	33	5
Theft of Motor Vehicle Parts	157	8	7	0
Theft - All Other Larceny	485	40	79	4
Crimes Against Society				
Drug/Narcotic Violations	462	384	366	26
Drug/Narcotic Equipment Violations	246	233	87	10
Gambling - Betting/Wagering	0	0	0	0
Gambling - Operating/Promoting	0	0	0	0
Gambling - Equipment Violations	0	0	0	0
Gambling - Sports Tampering	0	0	0	0
Pornography/Obscene Material	3	3	2	0
Prostitution	4	3	3	0
Prostitution Assisting/Promoting	2	0	0	0
Weapon Law Violations	46	41	19	0
Total Group A Offenses	7,557	2,799	2,048	161



Kingston Police Department - 2012

2011 Population Estimate	5,897
Offense Overview	
Offense Total	253
Number Cleared	69
Percent Cleared	27.27 %
Group A Crimes per 100,000 population	4,290.3
Arrest Overview	
Total Arrests	240
Adult Arrests	238
Juvenile Arrests	2
Unknown Age	0
Arrests per 100,000 population	4,069.9
Average number offenses/incident	1.02

Domestic Violence Victims		
Offense	Reported	Cleared
Murder	1	1
Aggravated Assault	3	3
Simple Assault	20	18
Intimidation	1	0
Stalking	0	0
Forcible Rape	0	0
Forcible Sodomy	0	0
Sexual Assault W/Object	0	0
Forcible Fondling	0	0
Incest	0	0
Statutory Rape	0	0
Kidnapping/Abduction	0	0
Total	25	22

TIBRS Group B Arrests		
Offense	Adult	Juvenile
Bad Checks	0	0
Curfew/Vagrancy	0	0
Disorderly Conduct	0	1
DUI	29	0
Drunkenness	36	0
Family-Non Violent	0	0
Liquor Law Violations	1	0
Peeping Tom	0	0
Runaway	0	0
Trespass	1	0
All Other Offenses	105	1
Total Group B	172	2

	Offenses		Arrests	
TIBRS Group A Offenses	Reported	Cleared	Adult	Juvenile
Crimes Against Persons				
Murder	1	1	1	0
Negligent Manslaughter	0	0	0	0
Kidnapping/Abduction	1	1	1	0
Forcible Rape	1	0	0	0
Forcible Sodomy	0	0	0	0
Sexual Assault W/Object	0	0	0	0
Forcible Fondling	1	0	0	0
Incest	0	0	0	0
Statutory Rape	0	0	0	0
Aggravated Assault	4	4	4	0
Simple Assault	32	20	20	0
Intimidation	29	2	2	0
Stalking	0	0	0	0
Crimes Against Property				
Arson	4	0	0	0
Bribery	0	0	0	0
Burglary	20	1	1	0
Counterfeiting/Forgery	3	0	0	0
Destruction/Damage/Vandalism	28	3	3	0
Embezzlement	1	0	0	0
Extortion/Blackmail	1	0	0	0
Fraud - False Pretenses	8	0	0	0
Fraud - Credit Card/ATM	5	0	0	0
Fraud - Impersonation	3	1	1	0
Fraud - Welfare	0	0	0	0
Fraud - Wire	0	0	0	0
Motor Vehicle Theft	5	1	1	0
Robbery	6	4	4	0
Stolen Property Offenses	0	0	0	0
Theft - Pocket-picking	0	0	0	0
Theft - Purse Snatching	0	0	0	0
Theft - Shoplifting	6	5	5	0
Theft From Building	18	1	1	0
Theft From Coin Machine	1	0	0	0
Theft From Motor Vehicle	15	1	0	0
Theft of Motor Vehicle Parts	3	1	1	0
Theft - All Other Larceny	35	1	1	0
Crimes Against Society				
Drug/Narcotic Violations	16	16	16	0
Drug/Narcotic Equipment Violations	6	6	4	0
Gambling - Betting/Wagering	0	0	0	0
Gambling - Operating/Promoting	0	0	0	0
Gambling - Equipment Violations	0	0	0	0
Gambling - Sports Tampering	0	0	0	0
Pornography/Obscene Material	0	0	0	0
Prostitution	0	0	0	0
Prostitution Assisting/Promoting	0	0	0	0
Weapon Law Violations	0	0	0	0
Total Group A Offenses	253	69	66	0



Kingston Springs Police Department - 2012

2011 Population Estimate	2,754
Offense Overview	
Offense Total	30
Number Cleared	16
Percent Cleared	53.33 %
Group A Crimes per 100,000 population	1,089.3
Arrest Overview	
Total Arrests	15
Adult Arrests	14
Juvenile Arrests	1
Unknown Age	0
Arrests per 100,000 population	544.7
Average number offenses/incident	1.20

Domestic Violence Victims		
Offense	Reported	Cleared
Murder	0	0
Aggravated Assault	0	0
Simple Assault	0	0
Intimidation	0	0
Stalking	0	0
Forcible Rape	0	0
Forcible Sodomy	0	0
Sexual Assault W/Object	0	0
Forcible Fondling	0	0
Incest	0	0
Statutory Rape	0	0
Kidnapping/Abduction	0	0
Total	0	0

TIBRS Group B Arrests		
Offense	Adult	Juvenile
Bad Checks	0	0
Curfew/Vagrancy	0	0
Disorderly Conduct	0	0
DUI	1	0
Drunkenness	0	0
Family-Non Violent	0	0
Liquor Law Violations	0	1
Peeping Tom	0	0
Runaway	0	0
Trespass	0	0
All Other Offenses	0	0
Total Group B	1	1

	Offer	nses	Arrests	
TIBRS Group A Offenses	Reported	Cleared	Adult	Juvenile
Crimes Against Persons				
Murder	0	0	0	0
Negligent Manslaughter	0	0	0	0
Kidnapping/Abduction	0	0	0	0
Forcible Rape	0	0	0	0
Forcible Sodomy	0	0	0	0
Sexual Assault W/Object	0	0	0	0
Forcible Fondling	0	0	0	0
Incest	0	0	0	0
Statutory Rape	0	0	0	0
Aggravated Assault	0	0	0	0
Simple Assault	5	2	2	0
Intimidation	1	0	0	0
Stalking	0	0	0	0
Crimes Against Property				
Arson	0	0	0	0
Bribery	0	0	0	0
Burglary	0	0	0	0
Counterfeiting/Forgery	0	0	0	0
Destruction/Damage/Vandalism	2	0	0	0
Embezzlement	0	0	0	0
Extortion/Blackmail	0	0	0	0
Fraud - False Pretenses	0	0	0	0
Fraud - Credit Card/ATM	0	0	0	0
Fraud - Impersonation	0	0	0	0
Fraud - Welfare	0	0	0	0
Fraud - Wire	0	0	0	0
Motor Vehicle Theft	1	0	0	0
Robbery	0	0	0	0
Stolen Property Offenses	0	0	0	0
Theft - Pocket-picking	0	0	0	0
Theft - Purse Snatching	0	0	0	0
Theft - Shoplifting	1	1	1	0
Theft From Building	2	0	0	0
Theft From Coin Machine	0	0	0	0
Theft From Motor Vehicle	0	0	0	0
Theft of Motor Vehicle Parts	2	0	0	0
Theft - All Other Larceny	3	0	0	0
Crimes Against Society				
Drug/Narcotic Violations	8	8	8	0
Drug/Narcotic Equipment Violations	5	5	2	0
Gambling - Betting/Wagering	0	0	0	0
Gambling - Operating/Promoting	0	0	0	0
Gambling - Equipment Violations	0	0	0	0
Gambling - Sports Tampering	0	0	0	0
Pornography/Obscene Material	0	0	0	0
Prostitution	0	0	0	0
Prostitution Assisting/Promoting	0	0	0	0
Weapon Law Violations	0	0	0	0
Total Group A Offenses	30	16	13	0



Data appears low for 2012. Check www.tncrimeonline.com for updates.

Knoxville Police Department - 2012

2011 Population Estimate	180,761
Offense Overview	
Offense Total	24,064
Number Cleared	11,054
Percent Cleared	45.94 %
Group A Crimes per 100,000 population	13,312.6
Arrest Overview	
Total Arrests	15,510
Adult Arrests	14,522
Juvenile Arrests	988
Unknown Age	0
Arrests per 100,000 population	8,580.4
Average number offenses/incident	1.09

Domestic Violence Victims		
Offense	Reported	Cleared
Murder	1	1
Aggravated Assault	369	242
Simple Assault	1,635	819
Intimidation	64	21
Stalking	10	5
Forcible Rape	29	13
Forcible Sodomy	11	10
Sexual Assault W/Object	1	0
Forcible Fondling	36	5
Incest	2	0
Statutory Rape	5	1
Kidnapping/Abduction	19	10
Total	2,182	1,127

TIBRS Group B Arrests		
Offense	Adult	Juvenile
Bad Checks	1	0
Curfew/Vagrancy	0	16
Disorderly Conduct	509	69
DUI	1,318	3
Drunkenness	2,252	35
Family-Non Violent	2	0
Liquor Law Violations	27	39
Peeping Tom	1	0
Runaway	0	63
Trespass	273	13
All Other Offenses	2,690	166
Total Group B	7,073	404

	Offenses		Arrests	
TIBRS Group A Offenses	Reported	Cleared	Adult	Juvenile
Crimes Against Persons				
Murder	18	9	9	0
Negligent Manslaughter	0	0	0	0
Kidnapping/Abduction	45	24	18	0
Forcible Rape	120	44	10	2
Forcible Sodomy	21	15	2	0
Sexual Assault W/Object	5	0	0	0
Forcible Fondling	97	23	4	0
Incest	2	0	0	0
Statutory Rape	12	5	0	0
Aggravated Assault	1,117	600	305	17
Simple Assault	2,966	1,504	605	81
Intimidation	216	69	4	2
Stalking	22	9	0	0
Crimes Against Property				
Arson	23	15	7	6
Bribery	2	2	1	0
Burglary	2,870	437	280	23
Counterfeiting/Forgery	230	104	62	0
Destruction/Damage/Vandalism	2,009	454	115	24
Embezzlement	84	60	30	0
Extortion/Blackmail	1	1	1	0
Fraud - False Pretenses	160	86	40	7
Fraud - Credit Card/ATM	193	68	16	0
Fraud - Impersonation	133	101	74	2
Fraud - Welfare	0	0	0	0
Fraud - Wire	11	3	0	0
Motor Vehicle Theft	940	293	150	8
Robbery	532	170	120	14
Stolen Property Offenses	64	55	52	3
Theft - Pocket-picking	13	3	1	2
Theft - Purse Snatching	16	8	7	0
Theft - Shoplifting	2,888	2,354	2,136	235
Theft From Building	1,310	421	148	14
Theft From Coin Machine	47	14	11	14
Theft From Motor Vehicle	1,608	125	73	7
Theft of Motor Vehicle Parts	650	27	22	1
Theft - All Other Larceny	1,996	385	184	17
Crimes Against Society				
Drug/Narcotic Violations	1,879	1,843	1,755	81
Drug/Narcotic Equipment Violations	1,410	1,389	986	15
Gambling - Betting/Wagering	4	4	3	0
Gambling - Operating/Promoting	0	0	0	0
Gambling - Equipment Violations	2	1	1	0
Gambling - Sports Tampering	0	0	0	0
Pornography/Obscene Material	7	3	0	0
Prostitution	120	116	106	0
Prostitution Assisting/Promoting	4	4	2	0
Weapon Law Violations	217	206	109	9
Total Group A Offenses	24,064	11,054	7,449	584



LaFayette Police Department - 2012

2011 Population Estimate	4,520
Offense Overview	
Offense Total	191
Number Cleared	126
Percent Cleared	65.97 %
Group A Crimes per 100,000 population	4,225.7
Arrest Overview	
Total Arrests	182
Adult Arrests	172
Juvenile Arrests	10
Unknown Age	0
Arrests per 100,000 population	4,026.5
Average number offenses/incident	1.25

Domestic Violence Victims		
Offense	Reported	Cleared
Murder	0	0
Aggravated Assault	4	4
Simple Assault	22	21
Intimidation	3	2
Stalking	0	0
Forcible Rape	1	0
Forcible Sodomy	0	0
Sexual Assault W/Object	0	0
Forcible Fondling	0	0
Incest	0	0
Statutory Rape	0	0
Kidnapping/Abduction	0	0
Total	30	27

TIBRS Group B Arrests		
Offense	Adult	Juvenile
Bad Checks	0	0
Curfew/Vagrancy	0	0
Disorderly Conduct	4	o
DUI	24	0
Drunkenness	26	2
Family-Non Violent	0	0
Liquor Law Violations	4	2
Peeping Tom	0	0
Runaway	0	0
Trespass	3	0
All Other Offenses	4	0
Total Group B	65	4

	Offenses		Arrests	
TIBRS Group A Offenses	Reported	Cleared	Adult	Juvenile
Crimes Against Persons				
Murder	0	0	0	0
Negligent Manslaughter	0	0	0	0
Kidnapping/Abduction	0	0	0	0
Forcible Rape	1	0	0	0
Forcible Sodomy	0	0	0	0
Sexual Assault W/Object	0	0	0	0
Forcible Fondling	2	1	2	0
Incest	0	0	0	0
Statutory Rape	2	1	1	0
Aggravated Assault	11	11	9	0
Simple Assault	36	33	31	0
Intimidation	5	4	2	1
Stalking	0	0	0	0
Crimes Against Property				
Arson	1	0	0	0
Bribery	0	0	0	0
Burglary	17	2	0	2
Counterfeiting/Forgery	4	1	1	0
Destruction/Damage/Vandalism	15	7	5	0
Embezzlement	0	0	0	0
Extortion/Blackmail	0	0	0	0
Fraud - False Pretenses	3	2	1	0
Fraud - Credit Card/ATM	1	0	0	0
Fraud - Impersonation	2	1	1	0
Fraud - Welfare	0	0	0	0
Fraud - Wire	0	0	0	0
Motor Vehicle Theft	10	4	3	1
Robbery	0	0	0	0
Stolen Property Offenses	0	0	0	0
Theft - Pocket-picking	0	0	0	0
Theft - Purse Snatching	0	0	0	0
Theft - Shoplifting	9	8	6	2
Theft From Building	3	2	2	0
Theft From Coin Machine	1	0	0	0
Theft From Motor Vehicle	8	1	1	0
Theft of Motor Vehicle Parts	4	0	0	0
Theft - All Other Larceny	10	2	1	0
Crimes Against Society				
Drug/Narcotic Violations	32	32	33	0
Drug/Narcotic Equipment Violations	12	12	7	0
Gambling - Betting/Wagering	0	0	0	0
Gambling - Operating/Promoting	0	0	0	0
Gambling - Equipment Violations	0	0	0	0
Gambling - Sports Tampering	0	0	0	0
Pornography/Obscene Material	0	0	0	0
Prostitution	0	0	0	0
Prostitution Assisting/Promoting	0	0	0	0
Weapon Law Violations	2	2	1	0
Total Group A Offenses	191	126	107	6



LaFollette Police Department - 2012

2011 Population Estimate	7,420
Offense Overview	
Offense Total	1,747
Number Cleared	763
Percent Cleared	43.67 %
Group A Crimes per 100,000 population	23,544.5
Arrest Overview	
Total Arrests	976
Adult Arrests	938
Juvenile Arrests	38
Unknown Age	0
Arrests per 100,000 population	13,153.6
Average number offenses/incident	1.18

Domestic Violence Victims		
Offense	Reported	Cleared
Murder	0	0
Aggravated Assault	26	18
Simple Assault	123	82
Intimidation	119	36
Stalking	1	1
Forcible Rape	3	0
Forcible Sodomy	1	0
Sexual Assault W/Object	0	0
Forcible Fondling	0	0
Incest	0	0
Statutory Rape	0	0
Kidnapping/Abduction	0	0
Total	273	137

TIBRS Group B Arrests		
Offense	Adult	Juvenile
Bad Checks	0	0
Curfew/Vagrancy	0	0
Disorderly Conduct	38	7
DUI	74	0
Drunkenness	110	2
Family-Non Violent	4	0
Liquor Law Violations	15	5
Peeping Tom	0	0
Runaway	0	4
Trespass	24	0
All Other Offenses	56	7
Total Group B	321	25

	Offenses		Arrests	
TIBRS Group A Offenses	Reported	Cleared	Adult	Juvenile
Crimes Against Persons				
Murder	0	0	0	0
Negligent Manslaughter	0	0	0	0
Kidnapping/Abduction	4	4	2	0
Forcible Rape	5	0	0	0
Forcible Sodomy	4	2	1	0
Sexual Assault W/Object	0	0	0	0
Forcible Fondling	4	0	0	0
Incest	0	0	0	0
Statutory Rape	0	0	0	0
Aggravated Assault	51	34	33	О
Simple Assault	187	113	106	1
Intimidation	149	43	5	2
Stalking	1	1	1	0
Crimes Against Property				
Arson	5	1	1	0
Bribery	0	0	0	0
Burglary	204	24	21	1
Counterfeiting/Forgery	29	12	9	0
Destruction/Damage/Vandalism	191	31	15	1
Embezzlement	9	7	7	0
Extortion/Blackmail	0	0	0	0
Fraud - False Pretenses	35	12	8	0
Fraud - Credit Card/ATM	24	7	6	0
Fraud - Impersonation	23	20	19	0
Fraud - Welfare	0	0	0	0
Fraud - Wire	2	0	0	0
Motor Vehicle Theft	17	3	2	О
Robbery	14	5	6	О
Stolen Property Offenses	0	0	0	О
Theft - Pocket-picking	0	0	0	0
Theft - Purse Snatching	0	0	0	О
Theft - Shoplifting	75	47	46	2
Theft From Building	170	32	27	0
Theft From Coin Machine	3	0	0	0
Theft From Motor Vehicle	80	13	7	0
Theft of Motor Vehicle Parts	40	6	8	0
Theft - All Other Larceny	88	13	10	0
Crimes Against Society				
Drug/Narcotic Violations	167	167	183	6
Drug/Narcotic Equipment Violations	146	146	81	О
Gambling - Betting/Wagering	0	0	0	О
Gambling - Operating/Promoting	0	0	0	О
Gambling - Equipment Violations	0	0	0	О
Gambling - Sports Tampering	0	0	0	0
Pornography/Obscene Material	1	1	1	О
Prostitution	3	3	3	0
Prostitution Assisting/Promoting	1	1	1	0
Weapon Law Violations	15	15	8	О
Total Group A Offenses	1,747	763	617	13



LaGrange Police Department - 2012

2011 Population Estimate	134
Offense Overview	
Offense Total	0
Number Cleared	0
Percent Cleared	0.00 %
Group A Crimes per 100,000 population	0.0
Arrest Overview	
Total Arrests	0
Adult Arrests	0
Juvenile Arrests	0
Unknown Age	0
Arrests per 100,000 population	0.0
Average number offenses/incident	0.00

Domestic Violence Victims		
Offense	Reported	Cleared
Murder	0	0
Aggravated Assault	0	0
Simple Assault	0	0
Intimidation	0	0
Stalking	0	0
Forcible Rape	0	0
Forcible Sodomy	0	0
Sexual Assault W/Object	0	0
Forcible Fondling	0	0
Incest	0	0
Statutory Rape	0	0
Kidnapping/Abduction	0	0
Total	0	0

TIBRS Group B Arrests		
Offense	Adult	Juvenile
Bad Checks	0	0
Curfew/Vagrancy	0	0
Disorderly Conduct	0	0
DUI	0	0
Drunkenness	0	0
Family-Non Violent	0	0
Liquor Law Violations	0	0
Peeping Tom	0	0
Runaway	0	0
Trespass	0	0
All Other Offenses	0	0
Total Group B	0	0

	Offenses		Arrests	
TIBRS Group A Offenses	Reported	Cleared	Adult	Juvenile
Crimes Against Persons				
Murder	0	0	0	0
Negligent Manslaughter	0	0	0	0
Kidnapping/Abduction	0	0	0	0
Forcible Rape	0	0	0	0
Forcible Sodomy	0	0	0	0
Sexual Assault W/Object	0	0	0	0
Forcible Fondling	0	0	0	0
Incest	0	0	0	0
Statutory Rape	0	0	0	0
Aggravated Assault	0	0	0	0
Simple Assault	0	0	0	0
Intimidation	0	0	0	0
Stalking	0	0	0	0
Crimes Against Property				
Arson	0	0	0	0
Bribery	0	0	0	0
Burglary	0	0	0	0
Counterfeiting/Forgery	0	0	0	0
Destruction/Damage/Vandalism	0	0	0	0
Embezzlement	0	0	0	0
Extortion/Blackmail	0	0	0	0
Fraud - False Pretenses	0	0	0	0
Fraud - Credit Card/ATM	0	0	0	0
Fraud - Impersonation	0	0	0	0
Fraud - Welfare	0	0	0	0
Fraud - Wire	0	0	0	0
Motor Vehicle Theft	0	0	0	0
Robbery	0	0	0	0
Stolen Property Offenses	0	0	0	0
Theft - Pocket-picking	0	0	0	0
Theft - Purse Snatching	0	0	0	0
Theft - Shoplifting	0	0	0	0
Theft From Building	0	0	0	0
Theft From Coin Machine	0	0	0	0
Theft From Motor Vehicle	0	0	0	0
Theft of Motor Vehicle Parts	0	0	0	0
Theft - All Other Larceny	0	0	0	0
Crimes Against Society				
Drug/Narcotic Violations	0	0	0	0
Drug/Narcotic Equipment Violations	0	0	0	0
Gambling - Betting/Wagering	0	0	0	0
Gambling - Operating/Promoting	0	0	0	0
Gambling - Equipment Violations	0	0	0	0
Gambling - Sports Tampering	0	0	0	0
Pornography/Obscene Material	0	0	0	0
Prostitution	0	0	0	0
Prostitution Assisting/Promoting	0	0	0	0
Weapon Law Violations	0	0	0	0
Total Group A Offenses	0	0	0	0



Lake City Police Department - 2012

2011 Population Estimate	1,783
Offense Overview	
Offense Total	197
Number Cleared	85
Percent Cleared	43.15 %
Group A Crimes per 100,000 population	11,048.8
Arrest Overview	
Total Arrests	167
Adult Arrests	167
Juvenile Arrests	0
Unknown Age	0
Arrests per 100,000 population	9,366.2
Average number offenses/incident	1.05

Domestic Violence Victims		
Offense	Reported	Cleared
Murder	0	0
Aggravated Assault	1	1
Simple Assault	13	13
Intimidation	1	1
Stalking	0	0
Forcible Rape	0	0
Forcible Sodomy	0	0
Sexual Assault W/Object	0	0
Forcible Fondling	0	0
Incest	0	0
Statutory Rape	0	0
Kidnapping/Abduction	0	0
Total	15	15

TIBRS Group B Arrests		
Offense	Adult	Juvenile
Bad Checks	0	0
Curfew/Vagrancy	0	0
Disorderly Conduct	3	0
DUI	4	0
Drunkenness	11	0
Family-Non Violent	0	0
Liquor Law Violations	0	0
Peeping Tom	0	0
Runaway	0	0
Trespass	5	0
All Other Offenses	58	0
Total Group B	81	0

	Offenses		Arrests	
TIBRS Group A Offenses	Reported	Cleared	Adult	Juvenile
Crimes Against Persons				
Murder	0	0	0	0
Negligent Manslaughter	0	0	0	0
Kidnapping/Abduction	0	0	0	0
Forcible Rape	0	0	0	0
Forcible Sodomy	0	0	0	0
Sexual Assault W/Object	0	0	0	0
Forcible Fondling	0	0	0	0
Incest	0	0	0	0
Statutory Rape	0	0	0	0
Aggravated Assault	3	2	0	0
Simple Assault	23	20	17	0
Intimidation	2	2	1	0
Stalking	0	0	0	0
Crimes Against Property				
Arson	2	0	0	0
Bribery	0	0	0	0
Burglary	35	1	0	0
Counterfeiting/Forgery	4	0	0	0
Destruction/Damage/Vandalism	17	3	4	0
Embezzlement	0	0	0	0
Extortion/Blackmail	0	0	0	0
Fraud - False Pretenses	2	1	1	0
Fraud - Credit Card/ATM	21	15	19	0
Fraud - Impersonation	1	0	0	0
Fraud - Welfare	0	0	0	0
Fraud - Wire	0	0	0	0
Motor Vehicle Theft	4	2	1	0
Robbery	1	0	0	0
Stolen Property Offenses	0	0	0	0
Theft - Pocket-picking	0	0	0	0
Theft - Purse Snatching	0	0	0	0
Theft - Shoplifting	25	24	26	0
Theft From Building	20	2	2	0
Theft From Coin Machine	0	0	0	0
Theft From Motor Vehicle	12	1	2	0
Theft of Motor Vehicle Parts	6	1	1	0
Theft - All Other Larceny	12	4	5	0
Crimes Against Society				
Drug/Narcotic Violations	2	2	5	0
Drug/Narcotic Equipment Violations	5	5	2	0
Gambling - Betting/Wagering	0	0	0	0
Gambling - Operating/Promoting	0	0	0	0
Gambling - Equipment Violations	0	0	0	0
Gambling - Sports Tampering	0	0	0	0
Pornography/Obscene Material	0	0	0	0
Prostitution	0	0	0	0
Prostitution Assisting/Promoting		0	0	0
Weapon Law Violations	0	0	0	0
Total Group A Offenses	197	85	86	0



LaVergne Police Department - 2012

2011 Population Estimate	33,389
Offense Overview	
Offense Total	1,730
Number Cleared	420
Percent Cleared	24.28 %
Group A Crimes per 100,000 population	5,181.3
Arrest Overview	
Total Arrests	510
Adult Arrests	442
Juvenile Arrests	68
Unknown Age	0
Arrests per 100,000 population	1,527.4
Average number offenses/incident	1.22

Domestic Violence Victims		
Offense	Reported	Cleared
Murder	0	0
Aggravated Assault	65	43
Simple Assault	276	122
Intimidation	17	0
Stalking	2	1
Forcible Rape	4	1
Forcible Sodomy	3	0
Sexual Assault W/Object	8	1
Forcible Fondling	0	0
Incest	1	1
Statutory Rape	0	0
Kidnapping/Abduction	5	4
Total	381	173

TIBRS Group B Arrests		
Offense	Adult	Juvenile
Bad Checks	0	0
Curfew/Vagrancy	0	0
Disorderly Conduct	6	2
DUI	85	0
Drunkenness	14	2
Family-Non Violent	1	0
Liquor Law Violations	2	0
Peeping Tom	0	0
Runaway	0	0
Trespass	2	0
All Other Offenses	36	9
Total Group B	146	13

	Offenses		Arrests	
TIBRS Group A Offenses	Reported	Cleared	Adult	Juvenile
Crimes Against Persons				
Murder	0	0	0	0
Negligent Manslaughter	0	0	0	0
Kidnapping/Abduction	11	4	3	0
Forcible Rape	12	1	1	1
Forcible Sodomy	4	0	0	0
Sexual Assault W/Object	16	1	0	0
Forcible Fondling	0	0	0	0
Incest	1	1	0	0
Statutory Rape	0	0	0	0
Aggravated Assault	128	65	40	7
Simple Assault	403	135	103	16
Intimidation	55	0	0	0
Stalking	7	1	1	0
Crimes Against Property				
Arson	3	1	0	0
Bribery	o	0	0	0
Burglary	170	12	14	5
Counterfeiting/Forgery	11	1	0	0
Destruction/Damage/Vandalism	241	19	2	3
Embezzlement	0	0	0	0
Extortion/Blackmail	1	0	0	0
Fraud - False Pretenses	4	1	1	0
Fraud - Credit Card/ATM	29	1	0	0
Fraud - Impersonation	5	0	0	0
Fraud - Welfare	0	0	0	0
Fraud - Wire	0	0	0	0
Motor Vehicle Theft	43	4	1	3
Robbery	18	2	2	4
Stolen Property Offenses	0	0	0	0
Theft - Pocket-picking	0	0	0	0
Theft - Purse Snatching	0	0	0	0
Theft - Shoplifting	24	9	7	1
Theft From Building	4	1	1	0
Theft From Coin Machine	0	0	0	0
Theft From Motor Vehicle	78	2	0	1
Theft of Motor Vehicle Parts	22	0	0	0
Theft - All Other Larceny	223	12	9	5
Crimes Against Society				
Drug/Narcotic Violations	154	88	87	4
Drug/Narcotic Equipment Violations	36	34	11	1
Gambling - Betting/Wagering	0	0	0	0
Gambling - Operating/Promoting		0	0	0
Gambling - Equipment Violations		0	0	0
Gambling - Sports Tampering		0	0	0
Pornography/Obscene Material		0	0	0
Prostitution	0	0	0	0
Prostitution Assisting/Promoting		0	0	0
Weapon Law Violations	27	25	13	4
Total Group A Offenses		420	296	55
Total Group A Offenses	1,730	420	296	55



Lawrenceburg Police Department - 2012

Offense Overview	
Offense Total	1,683
Number Cleared	611
Percent Cleared 36	.30 %
Group A Crimes per 100,000 16, population	,045.4
Arrest Overview	
Total Arrests	483
Adult Arrests	447
Juvenile Arrests	36
Unknown Age	0
Arrests per 100,000 population 4,	,604.8
Average number offenses/incident	1.19

Domestic Violence Victims		
Offense	Reported	Cleared
Murder	0	0
Aggravated Assault	25	20
Simple Assault	185	135
Intimidation	56	32
Stalking	5	2
Forcible Rape	2	1
Forcible Sodomy	0	0
Sexual Assault W/Object	1	1
Forcible Fondling	2	0
Incest	0	0
Statutory Rape	2	2
Kidnapping/Abduction	1	1
Total	279	194

TIBRS Group B Arrests		
Offense	Adult	Juvenile
Bad Checks	5	0
Curfew/Vagrancy	0	0
Disorderly Conduct	3	o
DUI	59	0
Drunkenness	79	o
Family-Non Violent	7	0
Liquor Law Violations	23	7
Peeping Tom	0	0
Runaway	0	7
Trespass	3	o
All Other Offenses	20	4
Total Group B	199	18

	Offenses		Arrests	
TIBRS Group A Offenses	Reported	Cleared	Adult	Juvenile
Crimes Against Persons				
Murder	0	0	0	0
Negligent Manslaughter	0	0	0	0
Kidnapping/Abduction	1	1	1	0
Forcible Rape	4	3	1	0
Forcible Sodomy	1	0	0	0
Sexual Assault W/Object	1	1	1	0
Forcible Fondling	8	1	1	0
Incest	0	0	0	0
Statutory Rape	6	4	4	0
Aggravated Assault	60	34	15	1
Simple Assault	288	170	68	4
Intimidation	151	64	10	0
Stalking	11	5	1	0
Crimes Against Property				
Arson	5	0	0	0
Bribery	0	0	0	0
Burglary	122	10	2	0
Counterfeiting/Forgery	20	5	3	0
Destruction/Damage/Vandalism	209	41	5	1
Embezzlement	8	0	0	0
Extortion/Blackmail	0	0	0	0
Fraud - False Pretenses	69	14	6	0
Fraud - Credit Card/ATM	33	12	2	0
Fraud - Impersonation	10	1	1	0
Fraud - Welfare	0	0	0	0
Fraud - Wire	0	0	0	0
Motor Vehicle Theft	13	4	1	0
Robbery	6	2	5	0
Stolen Property Offenses	0	0	0	0
Theft - Pocket-picking	0	0	0	0
Theft - Purse Snatching	0	0	0	0
Theft - Shoplifting	122	21	8	2
Theft From Building	171	31	2	0
Theft From Coin Machine	0	0	0	0
Theft From Motor Vehicle	67	9	7	0
Theft of Motor Vehicle Parts	31	2	0	0
Theft - All Other Larceny	66	15	2	0
Crimes Against Society				
Drug/Narcotic Violations	130	100	80	6
Drug/Narcotic Equipment Violations	56	49	15	4
Gambling - Betting/Wagering	0	0	0	0
Gambling - Operating/Promoting	0	0	0	0
Gambling - Equipment Violations	0	0	0	0
Gambling - Sports Tampering	0	0	0	0
Pornography/Obscene Material	3	1	1	0
Prostitution	0	0	0	0
Prostitution Assisting/Promoting		0	0	0
Weapon Law Violations	11	11	6	0
Total Group A Offenses	1,683	611	248	18
	,			l



Lebanon Police Department - 2012

2011 Population Estimate	26,770
Offense Overview	
Offense Total	3,008
Number Cleared	1,555
Percent Cleared	51.70 %
Group A Crimes per 100,000 population	11,236.5
Arrest Overview	
Total Arrests	1,646
Adult Arrests	1,562
Juvenile Arrests	84
Unknown Age	0
Arrests per 100,000 population	6,148.7
Average number offenses/incident	1.16

Domestic Violence Victims		
Offense	Reported	Cleared
Murder	1	1
Aggravated Assault	62	41
Simple Assault	293	232
Intimidation	15	5
Stalking	0	0
Forcible Rape	3	2
Forcible Sodomy	0	0
Sexual Assault W/Object	1	1
Forcible Fondling	3	1
Incest	0	0
Statutory Rape	1	0
Kidnapping/Abduction	1	1
Total	380	284

TIBRS Group B Arrests		
Offense	Adult	Juvenile
Bad Checks	0	0
Curfew/Vagrancy	0	2
Disorderly Conduct	22	3
DUI	146	1
Drunkenness	193	2
Family-Non Violent	3	o
Liquor Law Violations	10	2
Peeping Tom	0	o
Runaway	0	11
Trespass	50	2
All Other Offenses	166	12
Total Group B	590	35

	Offenses		Arrests	
TIBRS Group A Offenses	Reported	Cleared	Adult	Juvenile
Crimes Against Persons				
Murder	2	2	2	0
Negligent Manslaughter	0	0	0	0
Kidnapping/Abduction	2	1	1	0
Forcible Rape	10	5	1	1
Forcible Sodomy	1	1	0	0
Sexual Assault W/Object	4	3	0	0
Forcible Fondling	5	3	0	0
Incest	0	0	0	0
Statutory Rape	3	2	1	1
Aggravated Assault	161	114	68	4
Simple Assault	443	322	167	11
Intimidation	66	21	0	0
Stalking	0	0	0	0
Crimes Against Property				
Arson	1	0	0	0
Bribery	0	0	0	0
Burglary	191	34	24	0
Counterfeiting/Forgery	66	30	14	0
Destruction/Damage/Vandalism	222	59	27	4
Embezzlement	22	7	4	0
Extortion/Blackmail	1	0	0	0
Fraud - False Pretenses	101	36	12	0
Fraud - Credit Card/ATM	231	81	7	0
Fraud - Impersonation	24	20	17	1
Fraud - Welfare	0	0	0	0
Fraud - Wire	0	0	0	0
Motor Vehicle Theft	56	28	14	2
Robbery	24	12	12	1
Stolen Property Offenses	2	2	1	1
Theft - Pocket-picking	0	0	0	0
Theft - Purse Snatching	3	3	2	0
Theft - Shoplifting	233	182	186	9
Theft From Building	41	8	4	0
Theft From Coin Machine	7	1	1	0
Theft From Motor Vehicle	198	24	14	0
Theft of Motor Vehicle Parts	14	0	0	0
Theft - All Other Larceny	407	113	67	2
Crimes Against Society				
Drug/Narcotic Violations	281	266	254	10
Drug/Narcotic Equipment Violations	148	141	53	1
Gambling - Betting/Wagering	0	0	0	0
Gambling - Operating/Promoting	0	0	0	0
Gambling - Equipment Violations	0	0	0	0
Gambling - Sports Tampering	0	0	0	0
Pornography/Obscene Material	1	1	0	0
Prostitution	0	0	0	0
Prostitution Assisting/Promoting	0	0	0	0
Weapon Law Violations	37	33	19	1
Total Group A Offenses	3,008	1,555	972	49



Lenoir City Police Department - 2012

2011 Population Estimate	8,764
Offense Overview	
Offense Total	1,177
Number Cleared	397
Percent Cleared	33.73 %
Group A Crimes per 100,000 population	13,429.9
Arrest Overview	
Total Arrests	942
Adult Arrests	878
Juvenile Arrests	64
Unknown Age	0
Arrests per 100,000 population	10,748.5
Average number offenses/incident	1.09

Domestic Violence Victims		
Offense	Reported	Cleared
Murder	0	0
Aggravated Assault	17	10
Simple Assault	129	54
Intimidation	22	7
Stalking	1	1
Forcible Rape	0	0
Forcible Sodomy	0	0
Sexual Assault W/Object	0	0
Forcible Fondling	0	0
Incest	0	0
Statutory Rape	0	0
Kidnapping/Abduction	2	2
Total	171	74

TIBRS Group B Arrests		
Offense	Adult	Juvenile
Bad Checks	1	0
Curfew/Vagrancy	0	1
Disorderly Conduct	9	5
DUI	89	1
Drunkenness	64	3
Family-Non Violent	5	0
Liquor Law Violations	7	3
Peeping Tom	0	0
Runaway	0	7
Trespass	11	o
All Other Offenses	356	4
Total Group B	542	24

	Offenses		Arrests	
TIBRS Group A Offenses	Reported	Cleared	Adult	Juvenile
Crimes Against Persons				
Murder	0	0	0	0
Negligent Manslaughter	0	0	0	0
Kidnapping/Abduction	3	2	2	0
Forcible Rape	3	1	1	0
Forcible Sodomy	0	0	0	0
Sexual Assault W/Object	0	0	0	0
Forcible Fondling	5	2	1	1
Incest	0	0	0	0
Statutory Rape	1	0	0	0
Aggravated Assault	34	17	12	3
Simple Assault	203	77	50	22
Intimidation	114	14	9	3
Stalking	7	3	3	0
Crimes Against Property				
Arson	1	1	1	0
Bribery	0	0	0	0
Burglary	113	7	8	0
Counterfeiting/Forgery	37	7	6	0
Destruction/Damage/Vandalism	40	2	2	0
Embezzlement	8	4	3	0
Extortion/Blackmail	0	0	0	0
Fraud - False Pretenses	51	12	4	0
Fraud - Credit Card/ATM	37	3	3	0
Fraud - Impersonation	3	0	0	0
Fraud - Welfare	0	0	0	0
Fraud - Wire	0	0	0	0
Motor Vehicle Theft	20	6	7	0
Robbery	14	6	9	0
Stolen Property Offenses	0	0	0	0
Theft - Pocket-picking	1	0	0	0
Theft - Purse Snatching	0	0	0	0
Theft - Shoplifting	133	120	134	0
Theft From Building	72	8	5	2
Theft From Coin Machine	12	0	0	0
Theft From Motor Vehicle	53	1	1	0
Theft of Motor Vehicle Parts	33	0	0	0
Theft - All Other Larceny	81	8	7	1
Crimes Against Society				
Drug/Narcotic Violations	58	57	51	5
Drug/Narcotic Equipment Violations	34	33	14	3
Gambling - Betting/Wagering	0	О	0	0
Gambling - Operating/Promoting	0	0	0	0
Gambling - Equipment Violations	0	О	0	0
Gambling - Sports Tampering	0	О	0	0
Pornography/Obscene Material	0	0	0	0
Prostitution	0	0	0	0
Prostitution Assisting/Promoting	0	0	0	0
Weapon Law Violations	6	6	3	0
Total Group A Offenses	1,177	397	336	40
	·			



Lewisburg Police Department - 2012

2011 Population Estimate	11,195
Offense Overview	
Offense Total	918
Number Cleared	387
Percent Cleared	42.16 %
Group A Crimes per 100,000 population	8,200.1
Arrest Overview	
Total Arrests	707
Adult Arrests	657
Juvenile Arrests	50
Unknown Age	0
Arrests per 100,000 population	6,315.3
Average number offenses/incident	1.20

Domestic Violence Victims		
Offense	Reported	Cleared
Murder	1	1
Aggravated Assault	14	14
Simple Assault	144	100
Intimidation	16	8
Stalking	0	0
Forcible Rape	2	2
Forcible Sodomy	1	0
Sexual Assault W/Object	0	0
Forcible Fondling	0	0
Incest	0	0
Statutory Rape	0	0
Kidnapping/Abduction	0	0
Total	178	125

TIBRS Group B Arrests		
Offense	Adult	Juvenile
Bad Checks	0	0
Curfew/Vagrancy	0	0
Disorderly Conduct	11	1
DUI	80	0
Drunkenness	75	1
Family-Non Violent	1	0
Liquor Law Violations	34	14
Peeping Tom	0	0
Runaway	0	3
Trespass	9	0
All Other Offenses	161	0
Total Group B	371	19

	Offenses		Arrests	
TIBRS Group A Offenses	Reported	Cleared	Adult	Juvenile
Crimes Against Persons				
Murder	1	1	1	0
Negligent Manslaughter	0	0	0	0
Kidnapping/Abduction	0	0	0	0
Forcible Rape	7	4	3	0
Forcible Sodomy	1	0	0	0
Sexual Assault W/Object	0	0	0	0
Forcible Fondling	3	2	2	0
Incest	0	0	0	0
Statutory Rape	2	1	1	0
Aggravated Assault	55	43	21	6
Simple Assault	202	118	106	6
Intimidation	41	8	7	1
Stalking	0	0	0	0
Crimes Against Property				
Arson	4	1	0	0
Bribery	0	0	0	0
Burglary	91	19	11	1
Counterfeiting/Forgery	21	6	6	0
Destruction/Damage/Vandalism	149	33	8	3
Embezzlement	4	1	2	0
Extortion/Blackmail	0	0	0	0
Fraud - False Pretenses	24	6	1	0
Fraud - Credit Card/ATM	21	2	2	0
Fraud - Impersonation	8	3	2	0
Fraud - Welfare	0	0	0	0
Fraud - Wire	1	0	0	0
Motor Vehicle Theft	10	3	3	0
Robbery	1	1	1	0
Stolen Property Offenses	0	0	0	0
Theft - Pocket-picking	0	0	0	0
Theft - Purse Snatching	0	0	0	0
Theft - Shoplifting	58	49	48	9
Theft From Building	46	4	4	0
Theft From Coin Machine	3	0	0	0
Theft From Motor Vehicle	27	1	2	0
Theft of Motor Vehicle Parts	11	0	0	0
Theft - All Other Larceny	45	5	4	1
Crimes Against Society				
Drug/Narcotic Violations	49	43	41	3
Drug/Narcotic Equipment Violations	23	23	9	0
Gambling - Betting/Wagering	0	0	0	0
Gambling - Operating/Promoting	0	0	0	0
Gambling - Equipment Violations		0	0	0
Gambling - Sports Tampering		0	0	0
Pornography/Obscene Material	0	0	0	0
Prostitution	0	0	0	0
Prostitution Assisting/Promoting		0	0	0
Weapon Law Violations	10	10	1	1
Total Group A Offenses	918	387	286	31
7.0101000	J	007	200	, vi



Lexington Police Department - 2012

2011 Population Estimate	7,691
Offense Overview	
Offense Total	1,351
Number Cleared	773
Percent Cleared	57.22 %
Group A Crimes per 100,000 population	17,566.0
Arrest Overview	
Total Arrests	784
Adult Arrests	677
Juvenile Arrests	107
Unknown Age	0
Arrests per 100,000 population	10,193.7
Average number offenses/incident	1.24

Domestic Violence Victims		
Offense	Reported	Cleared
Murder	0	0
Aggravated Assault	29	26
Simple Assault	167	136
Intimidation	45	36
Stalking	2	2
Forcible Rape	0	0
Forcible Sodomy	0	0
Sexual Assault W/Object	2	2
Forcible Fondling	4	3
Incest	0	0
Statutory Rape	1	1
Kidnapping/Abduction	1	1
Total	251	207

TIBRS Group B Arrests		
Offense	Adult	Juvenile
Bad Checks	0	0
Curfew/Vagrancy	0	32
Disorderly Conduct	6	2
DUI	95	2
Drunkenness	94	1
Family-Non Violent	2	0
Liquor Law Violations	23	5
Peeping Tom	0	0
Runaway	0	5
Trespass	7	0
All Other Offenses	31	12
Total Group B	258	59

Negligent Manslaughter Kidnapping/Abduction Forcible Rape Forcible Sodomy Sexual Assault W/Object Forcible Fondling Incest Statutory Rape Aggravated Assault Simple Assault Intimidation Stalking Crimes Against Property Arson Bribery Burglary Counterfeiting/Forgery Destruction/Damage/Vandalism Embezzlement Extortion/Blackmail Fraud - False Pretenses 1 Fraud - Urgent Card/ATM 2 Fraud - Welfare Fraud - Wire Motor Vehicle Theft 1 Intimidation 10 11 12 13 14 15 16 17 18 18 18 18 18 18 18 18 18	0 0 0 0 3 2 5 3 0 0	Adult 0 0 0 1 1 0 0 1 1	0 0 0 1 0 0 0 0 0 0 0 0 0 0 0 0 0 0 0 0
Murder Negligent Manslaughter Kidnapping/Abduction Forcible Rape Forcible Sodomy Sexual Assault W/Object Forcible Fondling Incest Statutory Rape Aggravated Assault Simple Assault Intimidation Stalking Crimes Against Property Arson Bribery Burglary Counterfeiting/Forgery Destruction/Damage/Vandalism Embezzlement Extortion/Blackmail Fraud - False Pretenses 1 Fraud - Uredit Card/ATM Fraud - Welfare Fraud - Wire Motor Vehicle Theft 1 Forcible Rape Forcible Assault 10 11 12 15 16 17 17 17 18 18 19 19 10 11 11 11 11 11 11 11 11 11 11 11 11	0 0 0 0 0 0 0 0 0 0 0 0 0 0 0 0 0 0 0	0 0 1 0	0 0 1 0
Negligent Manslaughter Kidnapping/Abduction Forcible Rape Forcible Sodomy Sexual Assault W/Object Forcible Fondling Incest Statutory Rape Aggravated Assault Simple Assault Intimidation Stalking Crimes Against Property Arson Bribery Burglary Counterfeiting/Forgery Destruction/Damage/Vandalism Embezzlement Extortion/Blackmail Fraud - False Pretenses Fraud - Urgent Card/ATM Fraud - Welfare Fraud - Wire Motor Vehicle Theft 1	0 0 0 0 0 0 0 0 0 0 0 0 0 0 0 0 0 0 0	0 0 1 0	0 0 1 0
Kidnapping/Abduction Forcible Rape Forcible Sodomy Sexual Assault W/Object Forcible Fondling 1 Incest Statutory Rape Aggravated Assault 25 Intimidation 13 Stalking Crimes Against Property Arson Bribery Burglary 5 Counterfeiting/Forgery 2 Destruction/Damage/Vandalism 12 Embezzlement Extortion/Blackmail Fraud - False Pretenses 1 Fraud - Urgen Card/ATM 2 Fraud - Welfare Fraud - Wire Motor Vehicle Theft 1	3 2 5 3 0 0 2 2 0 8 0 0	0 1 0 0	0 1 0
Forcible Rape Forcible Sodomy Sexual Assault W/Object Forcible Fondling Incest Statutory Rape Aggravated Assault Simple Assault Intimidation Stalking Crimes Against Property Arson Bribery Burglary Counterfeiting/Forgery Destruction/Damage/Vandalism Embezzlement Extortion/Blackmail Fraud - False Pretenses 1 Fraud - Urent Card/ATM Fraud - Welfare Fraud - Wire Motor Vehicle Theft 1 Incest Ince	5 3 0 0 2 2 0 8 0 0	1 0	1 0
Forcible Sodomy Sexual Assault W/Object Forcible Fondling 1 Incest Statutory Rape Aggravated Assault 25 Intimidation 13 Stalking Crimes Against Property Arson Bribery Burglary 5 Counterfeiting/Forgery 2 Destruction/Damage/Vandalism 12 Embezzlement Extortion/Blackmail Fraud - False Pretenses 1 Fraud - Urgensonation 1 Fraud - Welfare Fraud - Wire Motor Vehicle Theft 1	0 0 2 2 2 0 8 0 0	0	0
Sexual Assault W/Object Forcible Fondling 1 Incest Statutory Rape Aggravated Assault 10 Simple Assault 25 Intimidation 13 Stalking Crimes Against Property Arson Bribery Burglary 5 Counterfeiting/Forgery 2 Destruction/Damage/Vandalism 12 Embezzlement Extortion/Blackmail Fraud - False Pretenses 1 Fraud - Credit Card/ATM 2 Fraud - Welfare Fraud - Wire Motor Vehicle Theft 1	2 2 2 0 8 0 0	0	
Forcible Fondling 1 Incest Statutory Rape Aggravated Assault 10 Simple Assault 25 Intimidation 13 Stalking Crimes Against Property Arson Bribery Burglary 5 Counterfeiting/Forgery 2 Destruction/Damage/Vandalism 12 Embezzlement Extortion/Blackmail Fraud - False Pretenses 1 Fraud - Credit Card/ATM 2 Fraud - Impersonation 1 Fraud - Welfare Fraud - Wire Motor Vehicle Theft 1	8	_	
Incest Statutory Rape Aggravated Assault Simple Assault Intimidation Stalking Crimes Against Property Arson Bribery Burglary Counterfeiting/Forgery Destruction/Damage/Vandalism Embezzlement Extortion/Blackmail Fraud - False Pretenses 1 Fraud - Credit Card/ATM 2 Fraud - Welfare Fraud - Wire Motor Vehicle Theft 1 10 10 10 10 11 10 11 10 11 10 11 10 11 11	0	1	0
Statutory Rape Aggravated Assault 10 Simple Assault 25 Intimidation 13 Stalking Crimes Against Property Arson Bribery Burglary 5 Counterfeiting/Forgery 2 Destruction/Damage/Vandalism 12 Embezzlement Extortion/Blackmail Fraud - False Pretenses 1 Fraud - Credit Card/ATM 2 Fraud - Impersonation 1 Fraud - Welfare Fraud - Wire Motor Vehicle Theft 1		. '	1
Aggravated Assault 25 Intimidation 13 Stalking Crimes Against Property Arson Bribery Burglary 5 Counterfeiting/Forgery 2 Destruction/Damage/Vandalism 12 Embezzlement Extortion/Blackmail Fraud - False Pretenses 1 Fraud - Credit Card/ATM 2 Fraud - Welfare Fraud - Welfare Fraud - Wire Motor Vehicle Theft 1	4	0	0
Simple Assault 25 Intimidation 13 Stalking Crimes Against Property Arson Bribery Burglary 5 Counterfeiting/Forgery 2 Destruction/Damage/Vandalism 12 Embezzlement Extortion/Blackmail Fraud - False Pretenses 1 Fraud - Credit Card/ATM 2 Fraud - Impersonation 1 Fraud - Welfare Fraud - Wire Motor Vehicle Theft 1		3	0
Intimidation 13 Stalking Crimes Against Property Arson Bribery Burglary 5 Counterfeiting/Forgery 2 Destruction/Damage/Vandalism 12 Embezzlement Extortion/Blackmail Fraud - False Pretenses 1 Fraud - Credit Card/ATM 2 Fraud - Impersonation 1 Fraud - Welfare Fraud - Wire Motor Vehicle Theft 1	1 75	48	4
Stalking Crimes Against Property Arson Bribery Burglary Counterfeiting/Forgery Destruction/Damage/Vandalism Embezzlement Extortion/Blackmail Fraud - False Pretenses 1 Fraud - Credit Card/ATM 2 Fraud - Impersonation 1 Fraud - Welfare Fraud - Wire Motor Vehicle Theft 1	208	96	3
Crimes Against Property Arson Bribery Burglary Counterfeiting/Forgery Destruction/Damage/Vandalism 12 Embezzlement Extortion/Blackmail Fraud - False Pretenses Fraud - Credit Card/ATM 2 Fraud - Impersonation Fraud - Welfare Fraud - Wire Motor Vehicle Theft 1	102	24	0
Arson Bribery Burglary Counterfeiting/Forgery Destruction/Damage/Vandalism Embezzlement Extortion/Blackmail Fraud - False Pretenses 1 Fraud - Credit Card/ATM 2 Fraud - Impersonation 1 Fraud - Welfare Fraud - Wire Motor Vehicle Theft 1	5 3	1	0
Bribery Burglary Counterfeiting/Forgery Destruction/Damage/Vandalism 12 Embezzlement Extortion/Blackmail Fraud - False Pretenses 1 Fraud - Credit Card/ATM 2 Fraud - Impersonation 1 Fraud - Welfare Fraud - Wire Motor Vehicle Theft 1			
Burglary 5 Counterfeiting/Forgery 2 Destruction/Damage/Vandalism 12 Embezzlement Extortion/Blackmail Fraud - False Pretenses 1 Fraud - Credit Card/ATM 2 Fraud - Impersonation 1 Fraud - Welfare Fraud - Wire Motor Vehicle Theft 1	1 0	0	0
Counterfeiting/Forgery Destruction/Damage/Vandalism 12 Embezzlement Extortion/Blackmail Fraud - False Pretenses 11 Fraud - Credit Card/ATM 22 Fraud - Impersonation 11 Fraud - Welfare Fraud - Wire Motor Vehicle Theft 12	0	0	0
Counterfeiting/Forgery 2 Destruction/Damage/Vandalism 12 Embezzlement Extortion/Blackmail Fraud - False Pretenses 1 Fraud - Credit Card/ATM 2 Fraud - Impersonation 1 Fraud - Welfare Fraud - Wire Motor Vehicle Theft 1	7 13	11	3
Destruction/Damage/Vandalism Embezzlement Extortion/Blackmail Fraud - False Pretenses Fraud - Credit Card/ATM 2 Fraud - Impersonation Fraud - Welfare Fraud - Wire Motor Vehicle Theft 1 12 13 14 15 16 17 18 18 19 19 10 10 10 10 10 10 10 10	8	6	0
Embezzlement Extortion/Blackmail Fraud - False Pretenses 1 Fraud - Credit Card/ATM 2 Fraud - Impersonation 1 Fraud - Welfare Fraud - Wire Motor Vehicle Theft 1	5 24	5	3
Fraud - False Pretenses 1 Fraud - Credit Card/ATM 2 Fraud - Impersonation 1 Fraud - Welfare Fraud - Wire Motor Vehicle Theft 1	2 1	0	0
Fraud - Credit Card/ATM 2 Fraud - Impersonation 1 Fraud - Welfare Fraud - Wire Motor Vehicle Theft 1	o o	0	0
Fraud - Impersonation 1. Fraud - Welfare Fraud - Wire Motor Vehicle Theft 1.	10	7	0
Fraud - Welfare Fraud - Wire Motor Vehicle Theft 1	2	0	1
Fraud - Welfare Fraud - Wire Motor Vehicle Theft 1	2 6	3	0
Motor Vehicle Theft 1	0	0	0
	0	0	0
Robbery	6	4	0
i robbot y	3	3	0
Stolen Property Offenses	1 1	0	0
Theft - Pocket-picking	0	0	0
	1 1	0	0
Theft - Shoplifting 8	65	67	13
Theft From Building 6	10	8	0
Theft From Coin Machine	1 0	0	0
Theft From Motor Vehicle 3	12	6	7
Theft of Motor Vehicle Parts	3 1	2	0
Theft - All Other Larceny	13	5	3
Crimes Against Society			
Drug/Narcotic Violations 13	121	92	8
Drug/Narcotic Equipment Violations 5	52	11	1
Gambling - Betting/Wagering	0	0	0
Gambling - Operating/Promoting	0	0	0
Gambling - Equipment Violations	0	0	0
Gambling - Sports Tampering	0	0	0
	3 1	1	0
I I	2 2	4	0
	o l	0	0
Weapon Law Violations 1	· · · ·	10	1
Total Group A Offenses 1,35			48



Livingston Police Department - 2012

2011 Population Estimate	4,072
Offense Overview	
Offense Total	258
Number Cleared	172
Percent Cleared	66.67 %
Group A Crimes per 100,000 population	6,336.0
Arrest Overview	
Total Arrests	337
Adult Arrests	320
Juvenile Arrests	17
Unknown Age	0
Arrests per 100,000 population	8,276.0
Average number offenses/incident	1.22

Domestic Violence Victims		
Offense	Reported	Cleared
Murder	0	0
Aggravated Assault	15	14
Simple Assault	13	11
Intimidation	1	1
Stalking	4	3
Forcible Rape	0	0
Forcible Sodomy	0	0
Sexual Assault W/Object	0	0
Forcible Fondling	0	0
Incest	0	0
Statutory Rape	0	0
Kidnapping/Abduction	0	0
Total	33	29

TIBRS Group B Arrests		
Offense	Adult	Juvenile
Bad Checks	2	0
Curfew/Vagrancy	0	0
Disorderly Conduct	17	7
DUI	47	0
Drunkenness	52	0
Family-Non Violent	4	0
Liquor Law Violations	7	2
Peeping Tom	0	0
Runaway	1	1
Trespass	4	0
All Other Offenses	38	0
Total Group B	172	10

	Offenses		Arrests	
TIBRS Group A Offenses	Reported	Cleared	Adult	Juvenile
Crimes Against Persons				
Murder	0	0	0	0
Negligent Manslaughter	0	0	0	0
Kidnapping/Abduction	0	0	0	0
Forcible Rape	0	0	0	0
Forcible Sodomy	0	0	0	0
Sexual Assault W/Object	0	0	0	0
Forcible Fondling	2	2	1	0
Incest	0	0	0	0
Statutory Rape	0	0	0	0
Aggravated Assault	18	17	14	1
Simple Assault	19	16	14	1
Intimidation	5	5	5	0
Stalking	4	3	2	0
Crimes Against Property				
Arson	2	1	1	0
Bribery	0	0	0	0
Burglary	6	2	2	0
Counterfeiting/Forgery	9	7	7	0
Destruction/Damage/Vandalism	34	7	4	0
Embezzlement	0	0	0	0
Extortion/Blackmail	0	0	0	0
Fraud - False Pretenses	14	11	3	0
Fraud - Credit Card/ATM	0	0	0	0
Fraud - Impersonation	3	2	2	0
Fraud - Welfare	0	0	0	0
Fraud - Wire	0	0	0	0
Motor Vehicle Theft	4	2	1	0
Robbery	1	1	1	0
Stolen Property Offenses	0	0	0	0
Theft - Pocket-picking	0	0	0	0
Theft - Purse Snatching	1	1	1	0
Theft - Shoplifting	10	9	9	0
Theft From Building	37	19	16	2
Theft From Coin Machine	0	0	0	0
Theft From Motor Vehicle	11	2	1	0
Theft of Motor Vehicle Parts	2	0	0	0
Theft - All Other Larceny	20	9	8	0
Crimes Against Society				
Drug/Narcotic Violations	30	30	42	3
Drug/Narcotic Equipment Violations	23	23	11	0
Gambling - Betting/Wagering	0	0	0	0
Gambling - Operating/Promoting		0	0	0
Gambling - Equipment Violations		0	0	0
Gambling - Sports Tampering		0	0	0
Pornography/Obscene Material		0	0	0
Prostitution	0	0	0	0
Prostitution Assisting/Promoting		0	0	0
Weapon Law Violations	3	3	3	0
Total Group A Offenses	258	172	148	7
Total Group A Officiacs	230	172	1-10	· '



Lookout Mountain Police Department - 2012

2011 Population Estimate	1,856
Offense Overview	
Offense Total	38
Number Cleared	10
Percent Cleared	26.32 %
Group A Crimes per 100,000 population	2,047.4
Arrest Overview	
Total Arrests	9
Adult Arrests	9
Juvenile Arrests	0
Unknown Age	0
Arrests per 100,000 population	484.9
Average number offenses/incident	1.00

Domestic Violence Victims		
Offense	Reported	Cleared
Murder	0	0
Aggravated Assault	2	2
Simple Assault	1	0
Intimidation	0	0
Stalking	0	0
Forcible Rape	0	0
Forcible Sodomy	0	0
Sexual Assault W/Object	0	0
Forcible Fondling	0	0
Incest	0	0
Statutory Rape	0	0
Kidnapping/Abduction	0	0
Total	3	2

TIBRS Group B Arrests		
Offense	Adult	Juvenile
Bad Checks	0	0
Curfew/Vagrancy	0	0
Disorderly Conduct	0	o
DUI	1	o
Drunkenness	0	o
Family-Non Violent	1	0
Liquor Law Violations	0	o
Peeping Tom	0	0
Runaway	0	0
Trespass	0	0
All Other Offenses	0	0
Total Group B	2	0

	Offenses		Arrests	
TIBRS Group A Offenses	Reported	Cleared	Adult	Juvenile
Crimes Against Persons				
Murder	0	0	0	0
Negligent Manslaughter	0	0	0	0
Kidnapping/Abduction	0	0	0	0
Forcible Rape	0	0	0	0
Forcible Sodomy	0	0	0	0
Sexual Assault W/Object	0	0	0	0
Forcible Fondling	0	0	0	0
Incest	0	0	0	0
Statutory Rape	0	0	0	0
Aggravated Assault	2	2	2	0
Simple Assault	2	0	0	0
Intimidation	0	0	0	0
Stalking	0	0	0	0
Crimes Against Property				
Arson	0	0	0	0
Bribery	0	0	0	0
Burglary	2	1	1	0
Counterfeiting/Forgery	0	0	0	0
Destruction/Damage/Vandalism	4	0	0	0
Embezzlement	0	0	0	0
Extortion/Blackmail	0	0	0	0
Fraud - False Pretenses	3	1	1	0
Fraud - Credit Card/ATM	2	0	0	0
Fraud - Impersonation	1	1	0	0
Fraud - Welfare	0	0	0	0
Fraud - Wire	0	0	0	0
Motor Vehicle Theft	2	0	0	0
Robbery	0	0	0	0
Stolen Property Offenses	0	0	0	0
Theft - Pocket-picking	0	0	0	0
Theft - Purse Snatching	0	0	0	0
Theft - Shoplifting	0	0	0	0
Theft From Building	12	0	0	0
Theft From Coin Machine	0	0	0	0
Theft From Motor Vehicle	0	0	0	0
Theft of Motor Vehicle Parts	0	0	0	0
Theft - All Other Larceny	3	0	0	0
Crimes Against Society				
Drug/Narcotic Violations	5	5	3	0
Drug/Narcotic Equipment Violations	0	0	0	0
Gambling - Betting/Wagering	0	0	0	0
Gambling - Operating/Promoting	0	0	0	0
Gambling - Equipment Violations	0	0	0	0
Gambling - Sports Tampering	0	0	0	0
Pornography/Obscene Material	0	0	0	0
Prostitution		0	0	0
Prostitution Assisting/Promoting		0	0	0
Weapon Law Violations		0	0	0
Total Group A Offenses	38	10	7	0
	J 30		•	



Loretto Police Department - 2012

2011 Population Estimate	1,723
Offense Overview	
Offense Total	57
Number Cleared	11
Percent Cleared	19.30 %
Group A Crimes per 100,000 population	3,308.2
Arrest Overview	
Total Arrests	13
Adult Arrests	12
Juvenile Arrests	1
Unknown Age	0
Arrests per 100,000 population	754.5
Average number offenses/incident	1.12

Domestic Violence Victims		
Offense	Reported	Cleared
Murder	0	0
Aggravated Assault	0	0
Simple Assault	1	1
Intimidation	4	2
Stalking	0	0
Forcible Rape	0	0
Forcible Sodomy	0	0
Sexual Assault W/Object	0	0
Forcible Fondling	0	0
Incest	0	0
Statutory Rape	0	0
Kidnapping/Abduction	0	0
Total	5	3

TIBRS Group B Arrests		
Offense	Adult	Juvenile
Bad Checks	0	0
Curfew/Vagrancy	0	0
Disorderly Conduct	0	0
DUI	3	1
Drunkenness	1	0
Family-Non Violent	0	0
Liquor Law Violations	0	0
Peeping Tom	0	0
Runaway	0	0
Trespass	0	0
All Other Offenses	0	0
Total Group B	4	1

	Offenses		Arrests	
TIBRS Group A Offenses	Reported	Cleared	Adult	Juvenile
Crimes Against Persons				
Murder	0	0	0	0
Negligent Manslaughter	0	0	0	0
Kidnapping/Abduction	0	0	0	0
Forcible Rape	0	0	0	0
Forcible Sodomy	0	0	0	0
Sexual Assault W/Object	0	0	0	0
Forcible Fondling	0	0	0	0
Incest	0	0	0	0
Statutory Rape	2	1	1	0
Aggravated Assault	1	0	0	0
Simple Assault	5	1	1	0
Intimidation	7	2	0	0
Stalking	0	0	0	0
Crimes Against Property				
Arson	0	0	0	0
Bribery	0	0	0	0
Burglary	4	0	0	0
Counterfeiting/Forgery	2	0	0	0
Destruction/Damage/Vandalism	6	1	0	0
Embezzlement	0	0	0	0
Extortion/Blackmail	0	0	0	0
Fraud - False Pretenses	0	0	0	0
Fraud - Credit Card/ATM	2	0	0	0
Fraud - Impersonation	2	0	0	0
Fraud - Welfare	0	0	0	0
Fraud - Wire	0	0	0	0
Motor Vehicle Theft	0	0	0	0
Robbery	0	0	0	0
Stolen Property Offenses	0	0	0	0
Theft - Pocket-picking	0	0	0	0
Theft - Purse Snatching	0	0	0	0
Theft - Shoplifting	1	1	0	0
Theft From Building	11	0	0	0
Theft From Coin Machine	0	0	0	0
Theft From Motor Vehicle	3	0	0	0
Theft of Motor Vehicle Parts	1	0	0	0
Theft - All Other Larceny	5	1	2	0
Crimes Against Society				
Drug/Narcotic Violations	4	3	4	0
Drug/Narcotic Equipment Violations	1	1	0	0
Gambling - Betting/Wagering	0	0	0	0
Gambling - Operating/Promoting	0	0	0	0
Gambling - Equipment Violations	0	0	0	0
Gambling - Sports Tampering	0	0	0	0
Pornography/Obscene Material	0	0	0	C
Prostitution	0	0	0	C
Prostitution Assisting/Promoting	0	0	0	C
Weapon Law Violations	0	0	0	C
Total Group A Offenses	57	11	8	0



Loudon Police Department - 2012

2011 Population Estimate	5,454
Offense Overview	
Offense Total	151
Number Cleared	46
Percent Cleared	30.46 %
Group A Crimes per 100,000 population	2,768.6
Arrest Overview	
Total Arrests	134
Adult Arrests	124
Juvenile Arrests	10
Unknown Age	0
Arrests per 100,000 population	2,456.9
Average number offenses/incident	1.04

Domestic Violence Victims		
Offense	Reported	Cleared
Murder	0	0
Aggravated Assault	1	1
Simple Assault	5	4
Intimidation	2	0
Stalking	0	0
Forcible Rape	0	0
Forcible Sodomy	0	0
Sexual Assault W/Object	0	0
Forcible Fondling	0	0
Incest	0	0
Statutory Rape	0	0
Kidnapping/Abduction	0	0
Total	8	5

TIBRS Group B Arrests		
Offense	Adult	Juvenile
Bad Checks	0	0
Curfew/Vagrancy	0	o
Disorderly Conduct	3	o
DUI	42	1
Drunkenness	41	2
Family-Non Violent	0	0
Liquor Law Violations	0	o
Peeping Tom	0	0
Runaway	0	o
Trespass	0	o
All Other Offenses	0	0
Total Group B	86	3

	Offenses		Arrests	
TIBRS Group A Offenses	Reported	Cleared	Adult	Juvenile
Crimes Against Persons				
Murder	0	0	0	0
Negligent Manslaughter	0	0	0	0
Kidnapping/Abduction	0	0	0	0
Forcible Rape	0	0	0	0
Forcible Sodomy	0	0	0	0
Sexual Assault W/Object	0	0	0	0
Forcible Fondling	0	0	0	0
Incest	0	0	0	0
Statutory Rape	0	0	0	0
Aggravated Assault	3	3	3	0
Simple Assault	19	10	9	1
Intimidation	32	0	0	0
Stalking	0	0	0	0
Crimes Against Property				
Arson	0	0	0	0
Bribery	0	0	0	0
Burglary	9	4	3	0
Counterfeiting/Forgery	0	0	0	0
Destruction/Damage/Vandalism	39	6	3	4
Embezzlement	0	0	0	0
Extortion/Blackmail		0	0	0
Fraud - False Pretenses		0	0	0
Fraud - Credit Card/ATM		1	1	0
Fraud - Impersonation		0	0	0
Fraud - Welfare		0	0	0
Fraud - Wire		0	0	0
Motor Vehicle Theft		0	0	0
Robbery		0	0	0
Stolen Property Offenses		0	0	0
Theft - Pocket-picking		0	0	
Theft - Purse Snatching		0	0	
_	5	4	4	
Theft - Shoplifting			•	0
Theft From Building Theft From Coin Machine	18	2	4	0
Theft From Motor Vehicle	0	0 4	0	0
	8		3	1
Theft of Motor Vehicle Parts Theft - All Other Larceny	0 3	0	0	0
Crimes Against Society	3	0	0	0
Drug/Narcotic Violations	7	7	6	1
				1
Drug/Narcotic Equipment Violations Gambling Retting/Magazing	4	4	1	0
Gambling - Betting/Wagering	0	0	0	0
Gambling - Operating/Promoting	0	0	0	0
Gambling - Equipment Violations	0	0	0	0
Gambling - Sports Tampering	0	0	0	0
Pornography/Obscene Material	0	0	0	0
Prostitution	0	0	0	0
Prostitution Assisting/Promoting	0	0	0	0
Weapon Law Violations	1	1	1	0
Total Group A Offenses	151	46	38	7



Madisonville Police Department - 2012

2011 Population Estimate	4,613
Offense Overview	
Offense Total	597
Number Cleared	171
Percent Cleared	28.64 %
Group A Crimes per 100,000 population	12,941.7
Arrest Overview	
Total Arrests	290
Adult Arrests	287
Juvenile Arrests	3
Unknown Age	0
Arrests per 100,000 population	6,286.6
Average number offenses/incident	1.03

Domestic Violence Victims		
Offense	Reported	Cleared
Murder	0	0
Aggravated Assault	3	2
Simple Assault	39	18
Intimidation	13	1
Stalking	2	0
Forcible Rape	0	0
Forcible Sodomy	0	0
Sexual Assault W/Object	0	0
Forcible Fondling	0	0
Incest	0	0
Statutory Rape	0	0
Kidnapping/Abduction	0	0
Total	57	21

TIBRS Group B Arrests		
Offense	Adult	Juvenile
Bad Checks	0	0
Curfew/Vagrancy	0	0
Disorderly Conduct	1	0
DUI	22	0
Drunkenness	41	0
Family-Non Violent	1	0
Liquor Law Violations	0	0
Peeping Tom	0	0
Runaway	0	0
Trespass	2	0
All Other Offenses	56	1
Total Group B	123	1

	Offenses		Arrests	
TIBRS Group A Offenses	Reported	Cleared	Adult	Juvenile
Crimes Against Persons				
Murder	1	1	1	0
Negligent Manslaughter	0	0	0	0
Kidnapping/Abduction	0	0	0	0
Forcible Rape	1	0	0	0
Forcible Sodomy	0	0	0	0
Sexual Assault W/Object	0	0	0	0
Forcible Fondling	0	0	0	0
Incest	0	0	0	0
Statutory Rape	0	0	0	0
Aggravated Assault	12	7	6	0
Simple Assault	73	26	27	0
Intimidation	53	2	2	0
Stalking	5	0	0	0
Crimes Against Property				
Arson	0	0	0	0
Bribery	0	0	0	0
Burglary	49	4	4	1
Counterfeiting/Forgery	13	4	4	0
Destruction/Damage/Vandalism	53	4	4	0
Embezzlement	0	0	0	0
Extortion/Blackmail	0	0	0	0
Fraud - False Pretenses	0	0	0	0
Fraud - Credit Card/ATM	18	4	4	0
Fraud - Impersonation	6	0	0	0
Fraud - Welfare	0	0	0	0
Fraud - Wire	2	0	0	0
Motor Vehicle Theft	13	5	4	0
Robbery	5	3	3	0
Stolen Property Offenses	0	0	0	0
Theft - Pocket-picking	0	0	0	0
Theft - Purse Snatching	1	0	0	0
Theft - Shoplifting	74	48	52	0
Theft From Building	63	10	9	0
Theft From Coin Machine	1	0	0	0
Theft From Motor Vehicle	38	1	0	0
Theft of Motor Vehicle Parts	5	0	0	0
Theft - All Other Larceny	61	2	2	0
Crimes Against Society				
Drug/Narcotic Violations	37	37	34	1
Drug/Narcotic Equipment Violations	12	12	8	0
Gambling - Betting/Wagering	0	0	0	0
Gambling - Operating/Promoting	0	0	0	0
Gambling - Equipment Violations		0	0	0
Gambling - Sports Tampering		0	0	0
Pornography/Obscene Material		0	0	0
Prostitution		0	0	0
Prostitution Assisting/Promoting		0	0	0
Weapon Law Violations		1	0	0
Total Group A Offenses	597	171	164	
				· ~



Manchester Police Department - 2012

2011 Population Estimate	10,142
Offense Overview	
Offense Total	1,515
Number Cleared	673
Percent Cleared	44.42 %
Group A Crimes per 100,000 population	14,937.9
Arrest Overview	
Total Arrests	798
Adult Arrests	706
Juvenile Arrests	92
Unknown Age	0
Arrests per 100,000 population	7,868.3
Average number offenses/incident	1.20

Domestic Violence Victims		
Offense	Reported	Cleared
Murder	0	0
Aggravated Assault	41	19
Simple Assault	158	65
Intimidation	40	5
Stalking	2	2
Forcible Rape	2	1
Forcible Sodomy	0	0
Sexual Assault W/Object	0	0
Forcible Fondling	2	1
Incest	0	0
Statutory Rape	0	0
Kidnapping/Abduction	0	0
Total	245	93

TIBRS Group B Arrests		
Offense	Adult	Juvenile
Bad Checks	0	0
Curfew/Vagrancy	0	0
Disorderly Conduct	24	3
DUI	35	0
Drunkenness	110	2
Family-Non Violent	1	1
Liquor Law Violations	4	5
Peeping Tom	0	0
Runaway	0	10
Trespass	2	4
All Other Offenses	31	4
Total Group B	207	29

	Offenses		Arrests	
TIBRS Group A Offenses	Reported	Cleared	Adult	Juvenile
Crimes Against Persons				
Murder	0	0	0	0
Negligent Manslaughter	0	0	0	0
Kidnapping/Abduction	1	1	2	0
Forcible Rape	5	3	3	0
Forcible Sodomy	1	0	0	0
Sexual Assault W/Object	0	0	0	0
Forcible Fondling	6	2	2	0
Incest	0	0	0	0
Statutory Rape	1	1	1	0
Aggravated Assault	68	32	13	1
Simple Assault	238	93	67	8
Intimidation	111	10	2	0
Stalking	4	2	2	0
Crimes Against Property				
Arson	1	1	0	4
Bribery	0	0	0	0
Burglary	74	12	8	0
Counterfeiting/Forgery	49	22	24	0
Destruction/Damage/Vandalism	161	25	7	8
Embezzlement	15	13	11	0
Extortion/Blackmail	0	0	0	0
Fraud - False Pretenses	63	37	6	0
Fraud - Credit Card/ATM	20	8	1	0
Fraud - Impersonation	4	3	2	0
Fraud - Welfare	6	1	0	0
Fraud - Wire	1	0	0	0
Motor Vehicle Theft	15	5	5	2
Robbery	7	3	2	1
Stolen Property Offenses	0	0	0	0
Theft - Pocket-picking	1	0	0	0
Theft - Purse Snatching	0	0	0	0
Theft - Shoplifting	125	100	104	19
Theft From Building	91	22	11	3
Theft From Coin Machine	1	0	0	0
Theft From Motor Vehicle	98	25	13	4
Theft of Motor Vehicle Parts	24	2	3	0
Theft - All Other Larceny	75	14	23	2
Crimes Against Society				
Drug/Narcotic Violations	172	168	171	9
Drug/Narcotic Equipment Violations	63	57	11	2
Gambling - Betting/Wagering	0	0	0	0
Gambling - Operating/Promoting	0	0	0	0
Gambling - Equipment Violations	0	0	0	0
Gambling - Sports Tampering	0	0	0	0
Pornography/Obscene Material	2	1	0	0
Prostitution	0	0	0	0
Prostitution Assisting/Promoting	4	3	0	0
Weapon Law Violations	8	7	5	0
Total Group A Offenses	1,515	673	499	63



Martin Police Department - 2012

2011 Population Estimate	11,461
Offense Overview	
Offense Total	804
Number Cleared	264
Percent Cleared	32.84 %
Group A Crimes per 100,000 population	7,015.1
Arrest Overview	
Total Arrests	454
Adult Arrests	422
Juvenile Arrests	32
Unknown Age	0
Arrests per 100,000 population	3,961.3
Average number offenses/incident	1.09

Domestic Violence Victims		
Offense	Reported	Cleared
Murder	0	0
Aggravated Assault	15	12
Simple Assault	95	43
Intimidation	11	2
Stalking	1	0
Forcible Rape	0	0
Forcible Sodomy	0	0
Sexual Assault W/Object	0	0
Forcible Fondling	0	0
Incest	0	0
Statutory Rape	0	0
Kidnapping/Abduction	0	0
Total	122	57

TIBRS Group B Arrests		
Offense	Adult	Juvenile
Bad Checks	0	0
Curfew/Vagrancy	0	0
Disorderly Conduct	6	7
DUI	45	0
Drunkenness	42	0
Family-Non Violent	3	0
Liquor Law Violations	87	6
Peeping Tom	0	0
Runaway	0	1
Trespass	0	0
All Other Offenses	5	2
Total Group B	188	16

	Offenses		Arrests	
TIBRS Group A Offenses	Reported	Cleared	Adult	Juvenile
Crimes Against Persons				
Murder	0	0	0	0
Negligent Manslaughter	0	0	0	0
Kidnapping/Abduction	0	0	0	0
Forcible Rape	0	0	0	0
Forcible Sodomy	0	0	0	0
Sexual Assault W/Object	0	0	0	0
Forcible Fondling	1	0	0	0
Incest	0	0	0	0
Statutory Rape	0	0	0	0
Aggravated Assault	32	25	22	0
Simple Assault	165	53	51	1
Intimidation	41	4	2	0
Stalking	1	0	0	0
Crimes Against Property				
Arson	3	0	0	0
Bribery	0	0	0	0
Burglary	55	3	3	0
Counterfeiting/Forgery	12	2	2	0
Destruction/Damage/Vandalism	79	16	9	3
Embezzlement	5	4	5	0
Extortion/Blackmail	0	0	0	0
Fraud - False Pretenses	12	1	0	0
Fraud - Credit Card/ATM	14	6	6	0
Fraud - Impersonation	3	0	0	0
Fraud - Welfare	0	0	0	0
Fraud - Wire	0	0	0	0
Motor Vehicle Theft	4	1	1	0
Robbery	1	1	2	0
Stolen Property Offenses	0	0	0	0
Theft - Pocket-picking	2	0	0	0
Theft - Purse Snatching	0	0	0	0
Theft - Shoplifting	59	48	50	3
Theft From Building	54	5	3	2
Theft From Coin Machine	1	0	0	0
Theft From Motor Vehicle	85	4	5	0
Theft of Motor Vehicle Parts	1	0	0	0
Theft - All Other Larceny	87	9	9	0
Crimes Against Society				
Drug/Narcotic Violations	60	57	59	7
Drug/Narcotic Equipment Violations	18	17	1	0
Gambling - Betting/Wagering	0	0	0	0
Gambling - Operating/Promoting	0	0	0	0
Gambling - Equipment Violations	0	0	0	0
Gambling - Sports Tampering	0	0	0	0
Pornography/Obscene Material	1	0	0	0
Prostitution	0	0	0	0
Prostitution Assisting/Promoting	0	0	0	0
Weapon Law Violations	8	8	4	0
Total Group A Offenses	804	264	234	16
Total Group A Orichises	004	204	234	۱۰



Maryville Police Department - 2012

2011 Population Estimate	27,646
Offense Overview	
Offense Total	1,628
Number Cleared	872
Percent Cleared	53.56 %
Group A Crimes per 100,000 population	5,888.7
Arrest Overview	
Total Arrests	1,088
Adult Arrests	949
Juvenile Arrests	139
Unknown Age	0
Arrests per 100,000 population	3,935.5
Average number offenses/incident	1.14

Domestic Violence Victims		
Offense	Reported	Cleared
Murder	0	0
Aggravated Assault	16	16
Simple Assault	146	121
Intimidation	8	5
Stalking	1	1
Forcible Rape	0	0
Forcible Sodomy	3	3
Sexual Assault W/Object	0	0
Forcible Fondling	1	1
Incest	1	1
Statutory Rape	2	2
Kidnapping/Abduction	0	0
Total	178	150

TIBRS Group B Arrests		
Offense	Adult	Juvenile
Bad Checks	0	0
Curfew/Vagrancy	0	o
Disorderly Conduct	8	1
DUI	175	o
Drunkenness	133	o
Family-Non Violent	0	0
Liquor Law Violations	9	3
Peeping Tom	0	0
Runaway	0	33
Trespass	9	o
All Other Offenses	91	33
Total Group B	425	70

	Offenses		Arrests	
TIBRS Group A Offenses	Reported	Cleared	Adult	Juvenile
Crimes Against Persons				
Murder	0	0	0	0
Negligent Manslaughter	0	0	0	0
Kidnapping/Abduction	0	0	0	0
Forcible Rape	4	2	0	0
Forcible Sodomy	3	3	0	1
Sexual Assault W/Object	0	0	0	0
Forcible Fondling	4	4	2	1
Incest	1	1	1	0
Statutory Rape	2	2	1	0
Aggravated Assault	42	37	14	1
Simple Assault	222	175	68	21
Intimidation	17	12	0	0
Stalking	2	2	0	0
Crimes Against Property				
Arson	1	1	1	0
Bribery	0	0	0	0
Burglary	187	59	32	0
Counterfeiting/Forgery	45	21	16	0
Destruction/Damage/Vandalism	136	42	9	10
Embezzlement	16	14	10	0
Extortion/Blackmail	0	0	0	0
Fraud - False Pretenses	54	26	7	0
Fraud - Credit Card/ATM	39	24	15	0
Fraud - Impersonation	10	8	5	0
Fraud - Welfare	0	0	0	0
Fraud - Wire	0	0	0	0
Motor Vehicle Theft	25	12	4	1
Robbery	13	8	4	1
Stolen Property Offenses	0	0	0	0
Theft - Pocket-picking	0	0	0	0
Theft - Purse Snatching	0	0	0	0
Theft - Shoplifting	198	145	157	15
Theft From Building	161	45	19	6
Theft From Coin Machine	2	0	0	0
Theft From Motor Vehicle	116	31	19	0
Theft of Motor Vehicle Parts	38	12	6	0
Theft - All Other Larceny	116	20	6	0
Crimes Against Society				
Drug/Narcotic Violations	79	76	71	9
Drug/Narcotic Equipment Violations	87	83	51	3
Gambling - Betting/Wagering	0	0	0	0
Gambling - Operating/Promoting	0	0	0	0
Gambling - Equipment Violations	0	0	0	0
Gambling - Sports Tampering	0	0	0	0
Pornography/Obscene Material	2	1	1	0
Prostitution	0	0	0	0
Prostitution Assisting/Promoting	0	0	0	0
Weapon Law Violations	6	6	5	0
Total Group A Offenses	1,628	872	524	69



Mason Police Department - 2012

2011 Population Estimate	1,613
Offense Overview	
Offense Total	178
Number Cleared	60
Percent Cleared	33.71 %
Group A Crimes per 100,000 population	11,035.3
Arrest Overview	
Total Arrests	145
Adult Arrests	134
Juvenile Arrests	11
Unknown Age	0
Arrests per 100,000 population	8,989.5
Average number offenses/incident	1.11

Domestic Violence Victims		
Offense	Reported	Cleared
Murder	0	0
Aggravated Assault	5	5
Simple Assault	16	7
Intimidation	4	1
Stalking	0	0
Forcible Rape	0	0
Forcible Sodomy	0	0
Sexual Assault W/Object	0	0
Forcible Fondling	0	0
Incest	0	0
Statutory Rape	0	0
Kidnapping/Abduction	0	0
Total	25	13

TIBRS Group B Arrests		
Offense	Adult	Juvenile
Bad Checks	1	0
Curfew/Vagrancy	0	1
Disorderly Conduct	4	1
DUI	18	o
Drunkenness	8	o
Family-Non Violent	0	0
Liquor Law Violations	1	o
Peeping Tom	0	0
Runaway	0	o
Trespass	4	o
All Other Offenses	45	2
Total Group B	81	4

	Offenses		Arrests	
TIBRS Group A Offenses	Reported	Cleared	Adult	Juvenile
Crimes Against Persons				
Murder	3	0	0	0
Negligent Manslaughter	0	0	0	0
Kidnapping/Abduction	0	0	0	0
Forcible Rape	1	1	1	0
Forcible Sodomy	0	0	0	0
Sexual Assault W/Object	0	0	0	0
Forcible Fondling	2	2	1	1
Incest	0	0	0	0
Statutory Rape	2	1	1	0
Aggravated Assault	18	11	8	0
Simple Assault	38	10	7	1
Intimidation	9	1	1	0
Stalking	0	0	0	0
Crimes Against Property				
Arson	0	0	0	0
Bribery	0	0	0	0
Burglary	10	2	4	0
Counterfeiting/Forgery	8	0	0	0
Destruction/Damage/Vandalism	11	3	0	4
Embezzlement	0	0	0	0
Extortion/Blackmail		0	0	0
Fraud - False Pretenses		1	1	0
Fraud - Credit Card/ATM	2	0	0	0
Fraud - Impersonation		0	0	0
Fraud - Welfare	0	0	0	0
Fraud - Wire		0	0	0
Motor Vehicle Theft	9	4	4	0
Robbery	2	0	0	0
Stolen Property Offenses		1	0	1
Theft - Pocket-picking		0	0	0
Theft - Purse Snatching		0	0	0
Theft - Shoplifting	3	2	3	0
Theft From Building	3	0	0	0
Theft From Coin Machine		0	0	0
Theft From Motor Vehicle	6	0	0	0
Theft of Motor Vehicle Parts		0	0	0
Theft - All Other Larceny	14	4	5	0
Crimes Against Society		·	Ü	
Drug/Narcotic Violations	29	13	13	0
Drug/Narcotic Equipment Violations	1	1	1	0
Gambling - Betting/Wagering		0	0	0
Gambling - Operating/Promoting		0	0	0
Gambling - Equipment Violations		0	0	0
Gambling - Sports Tampering		0	0	0
Pornography/Obscene Material		0	0	
Prostitution		0	0	0
Prostitution Assisting/Promoting		0	0	
Weapon Law Violations	3	3	3	0
Total Group A Offenses	178	60	53	7
Total Group A Offenses	1/0	90	33	·



Maury City Police Department - 2012

2011 Population Estimate	672
Offense Overview	
Offense Total	41
Number Cleared	19
Percent Cleared	46.34 %
Group A Crimes per 100,000 population	6,101.2
Arrest Overview	
Total Arrests	19
Adult Arrests	18
Juvenile Arrests	1
Unknown Age	0
Arrests per 100,000 population	2,827.4
Average number offenses/incident	1.11

Domestic Violence Victims		
Offense	Reported	Cleared
Murder	0	0
Aggravated Assault	3	3
Simple Assault	1	1
Intimidation	0	0
Stalking	0	0
Forcible Rape	0	0
Forcible Sodomy	0	0
Sexual Assault W/Object	0	0
Forcible Fondling	0	0
Incest	0	0
Statutory Rape	0	0
Kidnapping/Abduction	0	0
Total	4	4

TIBRS Group B Arrests		
Offense	Adult	Juvenile
Bad Checks	0	0
Curfew/Vagrancy	0	0
Disorderly Conduct	1	0
DUI	0	0
Drunkenness	1	0
Family-Non Violent	0	0
Liquor Law Violations	0	0
Peeping Tom	0	0
Runaway	0	0
Trespass	0	0
All Other Offenses	1	0
Total Group B	3	0

	Offenses		Arrests	
TIBRS Group A Offenses	Reported	Cleared	Adult	Juvenile
Crimes Against Persons				
Murder	0	0	0	0
Negligent Manslaughter	0	0	0	0
Kidnapping/Abduction	0	0	0	0
Forcible Rape	0	0	0	0
Forcible Sodomy	0	0	0	0
Sexual Assault W/Object	0	0	0	0
Forcible Fondling	0	0	0	0
Incest	0	0	0	0
Statutory Rape	0	0	0	0
Aggravated Assault	5	3	3	0
Simple Assault	4	4	4	0
Intimidation	2	2	1	1
Stalking	0	0	0	0
Crimes Against Property				
Arson	0	0	0	0
Bribery	0	0	0	0
Burglary	4	0	0	0
Counterfeiting/Forgery	2	1	0	0
Destruction/Damage/Vandalism	7	2	0	0
Embezzlement	0	0	0	0
Extortion/Blackmail	0	0	0	0
Fraud - False Pretenses	2	0	0	0
Fraud - Credit Card/ATM	0	0	0	0
Fraud - Impersonation	1	1	1	0
Fraud - Welfare	0	0	0	0
Fraud - Wire	0	0	0	0
Motor Vehicle Theft	1	1	1	0
Robbery	0	0	0	0
Stolen Property Offenses	0	0	0	0
Theft - Pocket-picking	0	0	0	0
Theft - Purse Snatching	0	0	0	0
Theft - Shoplifting	0	0	0	0
Theft From Building	6	3	3	0
Theft From Coin Machine		0	0	0
Theft From Motor Vehicle	2	0	0	0
Theft of Motor Vehicle Parts	1	0	0	0
Theft - All Other Larceny	2	0	0	0
Crimes Against Society	_			
Drug/Narcotic Violations	2	2	2	0
Drug/Narcotic Equipment Violations		0	0	0
Gambling - Betting/Wagering		0	0	0
Gambling - Derating/Promoting		0	0	0
Gambling - Operating/Promoting Gambling - Equipment Violations		0	0	0
		0	0	0
Gambling - Sports Tampering	0			
Prostitution	0	0	0	0
Prostitution Assisting/Promoting	0	0	0	0
Prostitution Assisting/Promoting	0	0	0	0
Weapon Law Violations	0	0	0	0
Total Group A Offenses	41	19	15	1



Maynardville Police Department - 2012

2011 Population Estimate	2,423
Offense Overview	
Offense Total	305
Number Cleared	191
Percent Cleared	62.62 %
Group A Crimes per 100,000 population	12,587.7
Arrest Overview	
Total Arrests	591
Adult Arrests	564
Juvenile Arrests	27
Unknown Age	0
Arrests per 100,000 population	24,391.3
Average number offenses/incident	1.13

Domestic Violence Victims		
Offense	Reported	Cleared
Murder	0	0
Aggravated Assault	3	3
Simple Assault	21	19
Intimidation	3	3
Stalking	0	0
Forcible Rape	0	0
Forcible Sodomy	0	0
Sexual Assault W/Object	0	0
Forcible Fondling	0	0
Incest	0	0
Statutory Rape	0	0
Kidnapping/Abduction	0	0
Total	27	25

TIBRS Group B Arrests		
Offense	Adult	Juvenile
Bad Checks	8	0
Curfew/Vagrancy	0	0
Disorderly Conduct	16	1
DUI	36	0
Drunkenness	25	o
Family-Non Violent	25	0
Liquor Law Violations	9	13
Peeping Tom	0	0
Runaway	0	1
Trespass	2	0
All Other Offenses	271	3
Total Group B	392	18

	Offer	nses	Arre	ests
TIBRS Group A Offenses	Reported	Cleared	Adult	Juvenile
Crimes Against Persons				
Murder	0	0	0	0
Negligent Manslaughter	0	0	0	0
Kidnapping/Abduction	0	0	0	0
Forcible Rape	0	0	0	0
Forcible Sodomy	0	0	0	0
Sexual Assault W/Object	0	0	0	0
Forcible Fondling	0	0	0	0
Incest	0	0	0	0
Statutory Rape	1	0	0	0
Aggravated Assault	6	6	6	0
Simple Assault	30	26	21	2
Intimidation	4	4	4	0
Stalking	0	0	0	0
Crimes Against Property				
Arson	1	1	1	0
Bribery	0	0	0	0
Burglary	25	5	8	0
Counterfeiting/Forgery	4	3	3	0
Destruction/Damage/Vandalism	29	9	4	5
Embezzlement	2	1	1	0
Extortion/Blackmail	0	0	0	0
Fraud - False Pretenses	12	11	11	0
Fraud - Credit Card/ATM	0	0	0	0
Fraud - Impersonation	2	2	2	0
Fraud - Welfare	0	0	0	0
Fraud - Wire	0	0	0	0
Motor Vehicle Theft	8	3	2	0
Robbery	1	1	1	0
Stolen Property Offenses	1	1	1	0
Theft - Pocket-picking	0	0	0	0
Theft - Purse Snatching	0	0	0	0
Theft - Shoplifting	21	20	19	0
Theft From Building	24	9	14	0
Theft From Coin Machine	0	0	0	0
Theft From Motor Vehicle	15	1	1	0
Theft of Motor Vehicle Parts	7	0	0	0
Theft - All Other Larceny	32	9	14	0
Crimes Against Society				
Drug/Narcotic Violations	43	42	40	1
Drug/Narcotic Equipment Violations	35	35	18	0
Gambling - Betting/Wagering	0	0	0	0
Gambling - Operating/Promoting	0	0	0	0
Gambling - Equipment Violations	0	0	0	0
Gambling - Sports Tampering	0	0	0	0
Pornography/Obscene Material	0	0	0	0
Prostitution	0	0	0	0
Prostitution Assisting/Promoting	0	0	0	0
Weapon Law Violations	2	2	1	1
Total Group A Offenses	305	191	172	9



McEwen Police Department - 2012

2011 Population Estimate	1,743
Offense Overview	
Offense Total	78
Number Cleared	74
Percent Cleared	94.87 %
Group A Crimes per 100,000 population	4,475.0
Arrest Overview	
Total Arrests	115
Adult Arrests	109
Juvenile Arrests	6
Unknown Age	0
Arrests per 100,000 population	6,597.8
Average number offenses/incident	1.13

Domestic Violence Victims		
Offense	Reported	Cleared
Murder	0	0
Aggravated Assault	3	3
Simple Assault	13	12
Intimidation	0	0
Stalking	0	0
Forcible Rape	0	0
Forcible Sodomy	0	0
Sexual Assault W/Object	0	0
Forcible Fondling	0	0
Incest	0	0
Statutory Rape	0	0
Kidnapping/Abduction	0	0
Total	16	15

TIBRS Group B Arrests		
Offense	Adult	Juvenile
Bad Checks	16	0
Curfew/Vagrancy	0	0
Disorderly Conduct	4	0
DUI	11	0
Drunkenness	1	0
Family-Non Violent	0	0
Liquor Law Violations	9	1
Peeping Tom	0	0
Runaway	0	0
Trespass	1	0
All Other Offenses	7	0
Total Group B	49	1

	Offenses		Arrests	
TIBRS Group A Offenses	Reported	Cleared	Adult	Juvenile
Crimes Against Persons				
Murder	0	0	0	0
Negligent Manslaughter	0	0	0	0
Kidnapping/Abduction	0	0	0	0
Forcible Rape	0	0	0	0
Forcible Sodomy	0	0	0	0
Sexual Assault W/Object	0	0	0	0
Forcible Fondling	0	0	0	0
Incest	0	0	0	0
Statutory Rape	0	0	0	0
Aggravated Assault	4	4	4	0
Simple Assault	17	16	16	0
Intimidation	0	0	0	0
Stalking	0	0	0	0
Crimes Against Property				
Arson	0	0	0	0
Bribery	0	0	0	0
Burglary	1	0	0	0
Counterfeiting/Forgery	0	0	0	0
Destruction/Damage/Vandalism	4	4	2	1
Embezzlement	0	0	0	0
Extortion/Blackmail	0	0	0	0
Fraud - False Pretenses	0	0	0	0
Fraud - Credit Card/ATM	0	0	0	0
Fraud - Impersonation	0	0	0	0
Fraud - Welfare	0	0	0	0
Fraud - Wire	0	0	0	0
Motor Vehicle Theft	0	0	0	0
Robbery	0	0	0	0
Stolen Property Offenses	9	9	9	0
Theft - Pocket-picking	0	0	0	0
Theft - Purse Snatching	0	0	0	0
Theft - Shoplifting	10	10	8	2
Theft From Building	0	0	0	0
Theft From Coin Machine	0	0	0	0
Theft From Motor Vehicle	0	0	0	0
Theft of Motor Vehicle Parts	0	0	0	0
Theft - All Other Larceny	0	0	0	0
Crimes Against Society				
Drug/Narcotic Violations	19	17	16	1
Drug/Narcotic Equipment Violations	10	10	1	1
Gambling - Betting/Wagering	0	0	0	0
Gambling - Operating/Promoting		0	0	0
Gambling - Equipment Violations		0	0	0
Gambling - Sports Tampering		0	0	0
Pornography/Obscene Material		0	0	0
Prostitution		0	0	0
Prostitution Assisting/Promoting		0	0	0
Weapon Law Violations	4	4	4	0
Total Group A Offenses	78	74	60	5
Total Group A Officiacs	,,,	, 4	00	



McKenzie Police Department - 2012

2011 Population Estimate	5,300
Offense Overview	
Offense Total	488
Number Cleared	309
Percent Cleared	63.32 %
Group A Crimes per 100,000 population	9,207.5
Arrest Overview	
Total Arrests	407
Adult Arrests	380
Juvenile Arrests	27
Unknown Age	0
Arrests per 100,000 population	7,679.2
Average number offenses/incident	1.12

Domestic Violence Victims		
Offense	Reported	Cleared
Murder	0	0
Aggravated Assault	11	11
Simple Assault	50	48
Intimidation	1	1
Stalking	1	0
Forcible Rape	1	1
Forcible Sodomy	0	0
Sexual Assault W/Object	0	0
Forcible Fondling	2	2
Incest	0	0
Statutory Rape	0	0
Kidnapping/Abduction	0	0
Total	66	63

TIBRS Group B Arrests		
Offense	Adult	Juvenile
Bad Checks	4	0
Curfew/Vagrancy	0	o
Disorderly Conduct	6	o
DUI	23	o
Drunkenness	16	o
Family-Non Violent	2	o
Liquor Law Violations	5	4
Peeping Tom	0	o
Runaway	0	1
Trespass	14	0
All Other Offenses	26	4
Total Group B	96	9

	Offenses		Arrests	
TIBRS Group A Offenses	Reported	Cleared	Adult	Juvenile
Crimes Against Persons				
Murder	0	0	0	0
Negligent Manslaughter	0	0	0	0
Kidnapping/Abduction	0	0	0	0
Forcible Rape	2	2	2	0
Forcible Sodomy	0	0	0	0
Sexual Assault W/Object	0	0	0	0
Forcible Fondling	5	4	3	0
Incest	0	0	0	0
Statutory Rape	0	0	0	0
Aggravated Assault	15	13	9	1
Simple Assault	79	69	69	4
Intimidation	7	4	3	1
Stalking	2	0	0	0
Crimes Against Property				
Arson	1	0	0	0
Bribery	0	0	0	0
Burglary	52	11	12	4
Counterfeiting/Forgery	20	14	14	0
Destruction/Damage/Vandalism	34	13	8	2
Embezzlement	3	2	2	0
Extortion/Blackmail	1	1	1	0
Fraud - False Pretenses	20	13	0	0
Fraud - Credit Card/ATM	39	37	32	0
Fraud - Impersonation	3	1	1	0
Fraud - Welfare	0	0	0	0
Fraud - Wire	0	0	0	0
Motor Vehicle Theft	4	0	1	0
Robbery	1	0	0	0
Stolen Property Offenses	3	3	1	0
Theft - Pocket-picking	2	1	1	0
Theft - Purse Snatching	0	0	0	0
Theft - Shoplifting	22	22	20	4
Theft From Building	31	5	4	1
Theft From Coin Machine	1	0	0	0
Theft From Motor Vehicle	26	6	5	0
Theft of Motor Vehicle Parts	8	1	0	0
Theft - All Other Larceny	24	7	19	0
Crimes Against Society				
Drug/Narcotic Violations	58	56	64	1
Drug/Narcotic Equipment Violations	24	23	12	0
Gambling - Betting/Wagering	0	0	0	0
Gambling - Operating/Promoting	0	0	0	0
Gambling - Equipment Violations	0	0	0	0
Gambling - Sports Tampering	0	0	0	0
Pornography/Obscene Material	0	0	0	0
Prostitution	0	0	0	0
Prostitution Assisting/Promoting	0	0	0	0
Weapon Law Violations	1	1	1	0
Total Group A Offenses	488	309	284	18



McMinnville Police Department - 2012

2011 Population Estimate	13,633
Offense Overview	
Offense Total	1,697
Number Cleared	817
Percent Cleared	48.14 %
Group A Crimes per 100,000 population	12,447.7
Arrest Overview	
Total Arrests	1,078
Adult Arrests	950
Juvenile Arrests	128
Unknown Age	0
Arrests per 100,000 population	7,907.3
Average number offenses/incident	1.09

Domestic Violence Victims		
Offense	Reported	Cleared
Murder	0	0
Aggravated Assault	53	43
Simple Assault	170	141
Intimidation	17	11
Stalking	3	0
Forcible Rape	2	1
Forcible Sodomy	0	0
Sexual Assault W/Object	0	0
Forcible Fondling	2	2
Incest	0	0
Statutory Rape	5	3
Kidnapping/Abduction	0	0
Total	252	201

TIBRS Group B Arrests		
Offense	Adult	Juvenile
Bad Checks	3	0
Curfew/Vagrancy	0	6
Disorderly Conduct	9	3
DUI	105	o
Drunkenness	56	o
Family-Non Violent	4	6
Liquor Law Violations	27	16
Peeping Tom	0	0
Runaway	0	2
Trespass	7	0
All Other Offenses	174	29
Total Group B	385	62

	Offer	nses	Arrests	
TIBRS Group A Offenses	Reported	Cleared	Adult	Juvenile
Crimes Against Persons				
Murder	1	1	1	0
Negligent Manslaughter	0	0	0	o
Kidnapping/Abduction	0	0	0	o
Forcible Rape	14	3	0	o
Forcible Sodomy	0	0	0	o
Sexual Assault W/Object	0	0	0	o
Forcible Fondling	10	3	1	o
Incest	0	0	0	o
Statutory Rape	5	3	0	o
Aggravated Assault	88	63	32	6
Simple Assault	249	190	101	9
Intimidation	72	29	6	o
Stalking	7	0	0	o
Crimes Against Property				
Arson	6	0	0	0
Bribery	0	О	0	0
Burglary	133	21	28	3
Counterfeiting/Forgery	29	12	16	o
Destruction/Damage/Vandalism	185	24	11	3
Embezzlement	6	1	1	o
Extortion/Blackmail	0	0	0	o
Fraud - False Pretenses	62	31	20	1
Fraud - Credit Card/ATM	23	5	2	2
Fraud - Impersonation	33	27	21	1
Fraud - Welfare	0	0	0	o
Fraud - Wire	1	0	0	o
Motor Vehicle Theft	39	14	13	1
Robbery	8	3	3	o
Stolen Property Offenses	4	3	2	o
Theft - Pocket-picking	2	0	0	o
Theft - Purse Snatching	0	0	0	o
Theft - Shoplifting	161	129	116	30
Theft From Building	113	11	8	1
Theft From Coin Machine	1	0	0	o
Theft From Motor Vehicle	60	6	6	0
Theft of Motor Vehicle Parts	30	0	0	0
Theft - All Other Larceny	109	6	2	0
Crimes Against Society				
Drug/Narcotic Violations	146	139	123	5
Drug/Narcotic Equipment Violations	85	80	45	3
Gambling - Betting/Wagering	0	0	0	0
Gambling - Operating/Promoting	0	0	0	0
Gambling - Equipment Violations	0	0	0	0
Gambling - Sports Tampering	0	0	0	0
Pornography/Obscene Material	1	0	0	0
Prostitution	0	0	0	0
Prostitution Assisting/Promoting	0	0	0	0
Weapon Law Violations	14	13	7	1
Total Group A Offenses	1,697	817	565	66
Total Group A Griciiscs	1,037	0.7	505	30



Medina Police Department - 2012

2011 Population Estimate	3,498
Offense Overview	
Offense Total	104
Number Cleared	36
Percent Cleared	34.62 %
Group A Crimes per 100,000 population	2,973.1
Arrest Overview	
Total Arrests	48
Adult Arrests	37
Juvenile Arrests	11
Unknown Age	0
Arrests per 100,000 population	1,372.2
Average number offenses/incident	1.14

Domestic Violence Victims		
Offense	Reported	Cleared
Murder	0	0
Aggravated Assault	0	0
Simple Assault	21	10
Intimidation	10	4
Stalking	0	0
Forcible Rape	0	0
Forcible Sodomy	0	0
Sexual Assault W/Object	0	0
Forcible Fondling	0	0
Incest	0	0
Statutory Rape	0	0
Kidnapping/Abduction	0	0
Total	31	14

TIBRS Group B Arrests		
Offense	Adult	Juvenile
Bad Checks	0	0
Curfew/Vagrancy	0	0
Disorderly Conduct	0	0
DUI	15	0
Drunkenness	3	0
Family-Non Violent	0	0
Liquor Law Violations	1	2
Peeping Tom	0	0
Runaway	0	0
Trespass	0	4
All Other Offenses	4	2
Total Group B	23	8

	Offenses		Arrests	
TIBRS Group A Offenses	Reported	Cleared	Adult	Juvenile
Crimes Against Persons				
Murder	0	0	0	0
Negligent Manslaughter	0	0	0	0
Kidnapping/Abduction	0	0	0	0
Forcible Rape	0	0	0	0
Forcible Sodomy	0	0	0	0
Sexual Assault W/Object	0	0	0	0
Forcible Fondling	0	0	0	0
Incest	0	0	0	0
Statutory Rape	0	0	0	0
Aggravated Assault	1	0	0	0
Simple Assault	24	11	3	2
Intimidation	20	9	2	0
Stalking	2	0	0	0
Crimes Against Property				
Arson	0	0	0	0
Bribery		0	0	0
Burglary	8	0	0	0
Counterfeiting/Forgery	2	0	0	0
Destruction/Damage/Vandalism	11	2	0	0
Embezzlement	0	0	0	0
Extortion/Blackmail		0	0	0
Fraud - False Pretenses	5	0	0	0
Fraud - Credit Card/ATM	1	0	0	0
Fraud - Impersonation		0	0	0
Fraud - Welfare		0	0	0
Fraud - Wire		0	0	0
Motor Vehicle Theft				0
	0 0	0	0	0
Robbery Stolen Bronerty Offenses				
Stolen Property Offenses	0	0	0	0
Theft - Pocket-picking	0	0	0	0
Theft - Purse Snatching	0	0	0	0
Theft - Shoplifting	0	0	0	0
Theft From Building	2	0	0	0
Theft From Coin Machine	0	0	0	0
Theft From Motor Vehicle	3	0	0	0
Theft of Motor Vehicle Parts	0	0	0	0
Theft - All Other Larceny	11	0	0	0
Crimes Against Society			7	4
Drug/Narcotic Violations	8	8	7	1
Drug/Narcotic Equipment Violations	5	5	1	0
Gambling - Betting/Wagering	0	0	0	0
Gambling - Operating/Promoting	0	0	0	0
Gambling - Equipment Violations	0	0	0	0
Gambling - Sports Tampering	0	0	0	0
Pornography/Obscene Material	0	0	0	0
Prostitution	0	0	0	0
Prostitution Assisting/Promoting	0	0	0	0
Weapon Law Violations	1	1	1	0
Total Group A Offenses	104	36	14	3



Memphis Police Department - 2012

2011 Population Estimate	652,050
Offense Overview	
Offense Total	113,710
Number Cleared	27,426
Percent Cleared	24.12 %
Group A Crimes per 100,000 population	17,438.8
Arrest Overview	
Total Arrests	50,455
Adult Arrests	42,733
Juvenile Arrests	7,722
Unknown Age	0
Arrests per 100,000 population	7,737.9
Average number offenses/incident	1.12

Domestic Violence Victims		
Offense	Reported	Cleared
Murder	23	18
Aggravated Assault	2,236	851
Simple Assault	13,544	4,867
Intimidation	3,187	342
Stalking	291	26
Forcible Rape	103	51
Forcible Sodomy	41	21
Sexual Assault W/Object	10	3
Forcible Fondling	116	48
Incest	2	2
Statutory Rape	38	17
Kidnapping/Abduction	256	30
Total	19,847	6,276

TIBRS Group B Arrests		
Offense	Adult	Juvenile
Bad Checks	12	0
Curfew/Vagrancy	6	449
Disorderly Conduct	4,312	1,000
DUI	1,344	2
Drunkenness	1,558	35
Family-Non Violent	10	0
Liquor Law Violations	1,896	47
Peeping Tom	2	0
Runaway	0	26
Trespass	2,442	568
All Other Offenses	9,481	716
Total Group B	21,063	2,843

	Offenses		Arrests	
TIBRS Group A Offenses	Reported	Cleared	Adult	Juvenile
Crimes Against Persons				
Murder	133	70	63	2
Negligent Manslaughter	6	5	4	2
Kidnapping/Abduction	383	57	64	5
Forcible Rape	411	143	69	41
Forcible Sodomy	109	41	3	3
Sexual Assault W/Object	28	6	1	0
Forcible Fondling	401	138	49	25
Incest	2	2	1	0
Statutory Rape	94	50	49	0
Aggravated Assault	7,606	2,760	1,449	186
Simple Assault	22,316	7,089	4,605	1,902
Intimidation	8,639	585	228	69
Stalking	438	40	22	0
Crimes Against Property				
Arson	407	38	19	29
Bribery	3	2	6	0
Burglary	12,499	969	1,041	371
Counterfeiting/Forgery	1,280	243	279	12
Destruction/Damage/Vandalism	13,026	988	364	208
Embezzlement	425	118	72	2
Extortion/Blackmail	18	9	9	0
Fraud - False Pretenses	878	165	161	5
Fraud - Credit Card/ATM	1,603	20	8	7
Fraud - Impersonation	1,014	139	129	11
Fraud - Welfare	3	0	0	0
Fraud - Wire	29	2	2	0
Motor Vehicle Theft	3,006	207	212	32
Robbery	3,398	679	499	225
Stolen Property Offenses	113	90	144	25
Theft - Pocket-picking	140	4	82	16
Theft - Purse Snatching	101	11	6	6
Theft - Shoplifting	6,011	3,222	3,165	816
Theft From Building	2,843	143	134	37
Theft From Coin Machine	35	4	6	0
Theft From Motor Vehicle	5,585	166	156	31
Theft of Motor Vehicle Parts	4,590	57	35	7
Theft - All Other Larceny	6,917	444	377	93
Crimes Against Society				
Drug/Narcotic Violations	5,529	5,221	5,773	415
Drug/Narcotic Equipment Violations	1,328	1,267	627	15
Gambling - Betting/Wagering	42	41	82	37
Gambling - Operating/Promoting	9	9	2	3
Gambling - Equipment Violations	11	10	1	1
Gambling - Sports Tampering	0	0	0	0
Pornography/Obscene Material	41	16	6	12
Prostitution	831	824	878	1
Prostitution Assisting/Promoting	37	36	18	1
Weapon Law Violations	1,392	1,296	770	226
Total Group A Offenses	113,710	27,426	21,670	4,879
	I	, -= 0	,	ļ



Middleton Police Department - 2012

2011 Population Estimate	692
Offense Overview	
Offense Total	30
Number Cleared	15
Percent Cleared	50.00 %
Group A Crimes per 100,000 population	4,335.3
Arrest Overview	
Total Arrests	19
Adult Arrests	15
Juvenile Arrests	4
Unknown Age	0
Arrests per 100,000 population	2,745.7
Average number offenses/incident	1.15

Domestic Violence Victims		
Offense	Reported	Cleared
Murder	0	0
Aggravated Assault	0	0
Simple Assault	2	2
Intimidation	1	0
Stalking	0	0
Forcible Rape	0	0
Forcible Sodomy	0	0
Sexual Assault W/Object	0	0
Forcible Fondling	0	0
Incest	0	0
Statutory Rape	0	0
Kidnapping/Abduction	0	0
Total	3	2

TIBRS Group B Arrests		
Offense	Adult	Juvenile
Bad Checks	0	0
Curfew/Vagrancy	0	1
Disorderly Conduct	0	0
DUI	2	0
Drunkenness	0	0
Family-Non Violent	0	0
Liquor Law Violations	1	0
Peeping Tom	0	0
Runaway	0	0
Trespass	0	0
All Other Offenses	1	0
Total Group B	4	1

	Offenses		Arrests	
TIBRS Group A Offenses	Reported	Cleared	Adult	Juvenile
Crimes Against Persons				
Murder	0	0	0	0
Negligent Manslaughter	0	0	0	0
Kidnapping/Abduction	0	0	0	0
Forcible Rape	0	0	0	0
Forcible Sodomy	0	0	0	0
Sexual Assault W/Object	0	0	0	0
Forcible Fondling	0	0	0	0
Incest	0	0	0	0
Statutory Rape	0	0	0	0
Aggravated Assault	0	0	0	0
Simple Assault	11	10	6	2
Intimidation	5	0	0	0
Stalking	0	0	0	0
Crimes Against Property				
Arson	0	0	0	0
Bribery	0	0	0	0
Burglary		0	0	0
Counterfeiting/Forgery	0	0	0	0
Destruction/Damage/Vandalism	2	1	0	1
Embezzlement		0	0	0
Extortion/Blackmail		0	0	0
Fraud - False Pretenses		1	1	0
Fraud - Credit Card/ATM		0	0	0
Fraud - Impersonation		0	0	0
Fraud - Welfare		0	0	0
Fraud - Wire		0	0	0
Motor Vehicle Theft		0	0	0
Robbery		0	0	0
Stolen Property Offenses		0	0	0
Theft - Pocket-picking		0	0	0
Theft - Purse Snatching		0	0	0
Theft - Shoplifting		0	0	0
Theft From Building	7	1	2	0
Theft From Coin Machine	0	0	0	0
Theft From Motor Vehicle		0	0	0
Theft of Motor Vehicle Parts		0		0
Theft - All Other Larceny	0	0	0	0
Crimes Against Society	ı ı	U	0	0
Drug/Narcotic Violations	1	1	1	0
Drug/Narcotic Equipment Violations		0	0	0
Gambling - Betting/Wagering		0	0	0
		_		
Gambling - Operating/Promoting	0	0	0	0
Gambling - Equipment Violations	0	0	0	
Gambling - Sports Tampering	0	0	0	0
Pornography/Obscene Material	0	0	0	0
Prostitution	0	0	0	0
Prostitution Assisting/Promoting	0	0	0	0
Weapon Law Violations	1	1 15	1	0
Total Group A Offenses	30	15	11	3



Milan Police Department - 2012

2011 Population Estimate	7,890
Offense Overview	
Offense Total	996
Number Cleared	486
Percent Cleared	48.80 %
Group A Crimes per 100,000 population	12,623.6
Arrest Overview	
Total Arrests	930
Adult Arrests	901
Juvenile Arrests	29
Unknown Age	0
Arrests per 100,000 population	11,787.1
Average number offenses/incident	1.18

Domestic Violence Victims		
Offense	Reported	Cleared
Murder	0	0
Aggravated Assault	14	11
Simple Assault	91	64
Intimidation	17	10
Stalking	3	1
Forcible Rape	0	0
Forcible Sodomy	0	0
Sexual Assault W/Object	0	0
Forcible Fondling	1	1
Incest	0	0
Statutory Rape	0	0
Kidnapping/Abduction	2	2
Total	128	89

TIBRS Group B Arrests		
Offense	Adult	Juvenile
Bad Checks	90	0
Curfew/Vagrancy	0	2
Disorderly Conduct	8	2
DUI	27	1
Drunkenness	28	1
Family-Non Violent	2	0
Liquor Law Violations	6	o
Peeping Tom	0	0
Runaway	0	2
Trespass	10	o
All Other Offenses	379	0
Total Group B	550	8

	Offenses		Arrests	
TIBRS Group A Offenses	Reported	Cleared	Adult	Juvenile
Crimes Against Persons				
Murder	0	0	0	0
Negligent Manslaughter	0	0	0	0
Kidnapping/Abduction	2	2	0	0
Forcible Rape	2	1	1	0
Forcible Sodomy	0	0	0	0
Sexual Assault W/Object	0	0	0	0
Forcible Fondling	5	2	1	0
Incest	0	0	0	0
Statutory Rape	3	3	3	0
Aggravated Assault	56	39	34	3
Simple Assault	139	76	58	6
Intimidation	64	25	17	3
Stalking	8	2	2	0
Crimes Against Property				
Arson	2	0	0	0
Bribery	0	0	0	0
Burglary	80	14	11	0
Counterfeiting/Forgery	49	42	31	0
Destruction/Damage/Vandalism	82	14	7	2
Embezzlement	14	13	7	0
Extortion/Blackmail	0	0	0	0
Fraud - False Pretenses	68	56	14	0
Fraud - Credit Card/ATM	100	44	42	0
Fraud - Impersonation	4	3	2	0
Fraud - Welfare	0	0	0	0
Fraud - Wire	2	0	0	0
Motor Vehicle Theft	9	4	2	0
Robbery	6	2	3	0
Stolen Property Offenses		0	0	0
Theft - Pocket-picking		0	0	0
Theft - Purse Snatching		0	0	0
Theft - Shoplifting	45	36	33	5
Theft From Building	60	14	11	0
Theft From Coin Machine	2	0	0	0
Theft From Motor Vehicle	32	4	3	0
Theft of Motor Vehicle Parts	10	0	0	0
Theft - All Other Larceny	60	4	4	0
Crimes Against Society	00	·	·	
Drug/Narcotic Violations	50	47	53	2
Drug/Narcotic Equipment Violations	27	27	3	0
Gambling - Betting/Wagering	0	0	0	0
Gambling - Operating/Promoting		0	0	0
Gambling - Equipment Violations		0	0	0
Gambling - Sports Tampering		0	0	0
			0	0
Pornography/Obscene Material Prostitution		0	0	0
	0	0		
Prostitution Assisting/Promoting Weapon Law Violations	0	0 12	9	0
-	996	486	3 51	0 21
Total Group A Offenses	996	486	351	∠1



Millersville Police Department - 2012

2011 Population Estimate	6,555
Offense Overview	
Offense Total	264
Number Cleared	142
Percent Cleared	53.79 %
Group A Crimes per 100,000 population	4,027.5
Arrest Overview	
Total Arrests	138
Adult Arrests	130
Juvenile Arrests	8
Unknown Age	0
Arrests per 100,000 population	2,105.3
Average number offenses/incident	1.30

Domestic Violence Victims		
Offense	Reported	Cleared
Murder	0	0
Aggravated Assault	5	3
Simple Assault	34	21
Intimidation	14	7
Stalking	0	0
Forcible Rape	1	1
Forcible Sodomy	0	0
Sexual Assault W/Object	0	0
Forcible Fondling	0	0
Incest	0	0
Statutory Rape	0	0
Kidnapping/Abduction	0	0
Total	54	32

TIBRS Group B Arrests		
Offense	Adult	Juvenile
Bad Checks	0	0
Curfew/Vagrancy	0	0
Disorderly Conduct	4	0
DUI	7	0
Drunkenness	2	0
Family-Non Violent	0	0
Liquor Law Violations	2	0
Peeping Tom	0	0
Runaway	0	0
Trespass	3	0
All Other Offenses	18	0
Total Group B	36	0

	Offenses		Arrests	
TIBRS Group A Offenses	Reported	Cleared	Adult	Juvenile
Crimes Against Persons				
Murder	0	0	0	0
Negligent Manslaughter	0	0	0	0
Kidnapping/Abduction	1	1	0	1
Forcible Rape	1	1	1	0
Forcible Sodomy	0	0	0	0
Sexual Assault W/Object	0	0	0	0
Forcible Fondling	2	1	0	0
Incest	0	0	0	0
Statutory Rape	1	1	1	0
Aggravated Assault	13	6	4	0
Simple Assault	47	34	23	3
Intimidation	20	9	3	1
Stalking	0	0	0	0
Crimes Against Property				
Arson	1	0	0	0
Bribery	0	0	0	0
Burglary	30	8	7	0
Counterfeiting/Forgery	5	2	1	0
Destruction/Damage/Vandalism	15	6	5	0
Embezzlement	1	1	1	0
Extortion/Blackmail	0	0	0	0
Fraud - False Pretenses	3	0	0	0
Fraud - Credit Card/ATM	0	0	0	0
Fraud - Impersonation	1	1	1	0
Fraud - Welfare	0	0	0	0
Fraud - Wire	0	0	0	0
Motor Vehicle Theft	6	1	0	0
Robbery	1	0	0	0
Stolen Property Offenses	0	0	0	0
Theft - Pocket-picking	0	0	0	0
Theft - Purse Snatching	0	0	0	0
Theft - Shoplifting	5	5	4	0
Theft From Building	17	2	1	0
Theft From Coin Machine	0	0	0	0
Theft From Motor Vehicle	10	2	1	0
Theft of Motor Vehicle Parts	8	3	4	0
Theft - All Other Larceny	20	2	3	0
Crimes Against Society			J	, and the second
Drug/Narcotic Violations	28	28	23	3
Drug/Narcotic Equipment Violations	28	28	11	0
Gambling - Betting/Wagering	0	0	0	0
Gambling - Detting/Wagering Gambling - Operating/Promoting		0	0	0
Gambling - Equipment Violations		0	0	0
Gambling - Sports Tampering		0	0	0
Pornography/Obscene Material		0	0	0
Prostitution		0	0	0
Prostitution Assisting/Promoting		0	0	0
Weapon Law Violations		0	0	0
Total Group A Offenses	264	142	94	
Total Group A Offenses	204	142	94	l 8



Millington Police Department - 2012

2011 Population Estimate	10,257
Offense Overview	
Offense Total	1,344
Number Cleared	503
Percent Cleared	37.43 %
Group A Crimes per 100,000 population	13,103.2
Arrest Overview	
Total Arrests	1,046
Adult Arrests	998
Juvenile Arrests	48
Unknown Age	0
Arrests per 100,000 population	10,197.9
Average number offenses/incident	1.14

Domestic Violence Victims		
Offense	Reported	Cleared
Murder	0	0
Aggravated Assault	16	14
Simple Assault	141	99
Intimidation	31	9
Stalking	6	2
Forcible Rape	2	1
Forcible Sodomy	0	0
Sexual Assault W/Object	0	0
Forcible Fondling	4	0
Incest	0	0
Statutory Rape	0	0
Kidnapping/Abduction	1	0
Total	201	125

TIBRS Group B Arrests		
Offense	Adult	Juvenile
Bad Checks	1	0
Curfew/Vagrancy	0	2
Disorderly Conduct	31	o
DUI	86	1
Drunkenness	90	1
Family-Non Violent	3	0
Liquor Law Violations	6	o
Peeping Tom	0	0
Runaway	0	1
Trespass	21	o
All Other Offenses	343	8
Total Group B	581	13

	Offenses		Arrests	
TIBRS Group A Offenses	Reported	Cleared	Adult	Juvenile
Crimes Against Persons				
Murder	0	0	0	0
Negligent Manslaughter	0	0	0	0
Kidnapping/Abduction	1	0	0	0
Forcible Rape	4	2	2	0
Forcible Sodomy	1	0	0	0
Sexual Assault W/Object	0	0	0	0
Forcible Fondling	12	5	4	1
Incest	0	0	0	0
Statutory Rape	1	0	0	0
Aggravated Assault	51	25	16	2
Simple Assault	259	131	115	5
Intimidation	96	16	10	0
Stalking	10	2	2	0
Crimes Against Property				
Arson	2	1	1	0
Bribery	0	0	0	0
Burglary	68	9	12	1
Counterfeiting/Forgery	22	7	7	0
Destruction/Damage/Vandalism	144	22	10	3
Embezzlement	8	6	5	0
Extortion/Blackmail	0	0	0	0
Fraud - False Pretenses	34	8	3	0
Fraud - Credit Card/ATM	15	5	5	1
Fraud - Impersonation	37	16	12	0
Fraud - Welfare	0	0	0	0
Fraud - Wire	8	2	2	0
Motor Vehicle Theft	20	0	1	0
Robbery	14	4	4	0
Stolen Property Offenses	1	1	2	0
Theft - Pocket-picking	9	0	0	0
Theft - Purse Snatching	1	0	0	0
Theft - Shoplifting	104	58	56	11
Theft From Building	71	10	11	0
Theft From Coin Machine	2	0	0	0
Theft From Motor Vehicle	36	0	1	0
Theft of Motor Vehicle Parts	21	0	0	0
Theft - All Other Larceny	86	5	4	1
Crimes Against Society				
Drug/Narcotic Violations	140	111	108	10
Drug/Narcotic Equipment Violations	45	43	18	0
Gambling - Betting/Wagering	0	0	0	0
Gambling - Operating/Promoting	0	0	0	0
Gambling - Equipment Violations	0	0	0	0
Gambling - Sports Tampering	0	0	0	0
Pornography/Obscene Material	1	0	0	0
Prostitution	0	0	0	0
Prostitution Assisting/Promoting	0	0	0	0
Weapon Law Violations	20	14	6	0
Total Group A Offenses	1,344	503	417	35



Minor Hill Police Department - 2012

2011 Population Estimate	535
Offense Overview	
Offense Total	3
Number Cleared	0
Percent Cleared	0.00 %
Group A Crimes per 100,000 population	560.7
Arrest Overview	
Total Arrests	0
Adult Arrests	0
Juvenile Arrests	0
Unknown Age	0
Arrests per 100,000 population	0.0
Average number offenses/incident	1.00

Domestic Violence Victims		
Offense	Reported	Cleared
Murder	0	0
Aggravated Assault	0	0
Simple Assault	0	0
Intimidation	0	0
Stalking	0	0
Forcible Rape	0	0
Forcible Sodomy	0	0
Sexual Assault W/Object	0	0
Forcible Fondling	0	0
Incest	0	0
Statutory Rape	0	0
Kidnapping/Abduction	0	0
Total	0	0

TIBRS Group B Arrests		
Offense	Adult	Juvenile
Bad Checks	0	0
Curfew/Vagrancy	0	0
Disorderly Conduct	0	0
DUI	0	0
Drunkenness	0	0
Family-Non Violent	0	0
Liquor Law Violations	0	0
Peeping Tom	0	0
Runaway	0	0
Trespass	0	0
All Other Offenses	0	0
Total Group B	0	0

	Offenses		Arrests	
TIBRS Group A Offenses	Reported	Cleared	Adult	Juvenile
Crimes Against Persons				
Murder	0	0	0	0
Negligent Manslaughter	0	0	0	0
Kidnapping/Abduction	0	0	0	0
Forcible Rape	0	0	0	0
Forcible Sodomy	0	0	0	0
Sexual Assault W/Object	0	0	0	0
Forcible Fondling	0	0	0	0
Incest	0	0	0	0
Statutory Rape	0	0	0	0
Aggravated Assault	0	0	0	0
Simple Assault	0	0	0	0
Intimidation	0	0	0	0
Stalking	0	0	0	0
Crimes Against Property				
Arson	0	0	0	0
Bribery	0	0	0	0
Burglary	0	0	0	0
Counterfeiting/Forgery	0	0	0	0
Destruction/Damage/Vandalism	0	0	0	0
Embezzlement	0	0	0	0
Extortion/Blackmail	0	0	0	0
Fraud - False Pretenses	0	0	0	0
Fraud - Credit Card/ATM		0	0	0
Fraud - Impersonation	0	0	0	0
Fraud - Welfare	0	0	0	0
Fraud - Wire		0	0	0
Motor Vehicle Theft	0	0	0	0
Robbery	0	0	0	0
Stolen Property Offenses	0	0	0	0
Theft - Pocket-picking	0	0	0	0
Theft - Purse Snatching	0	0	0	0
Theft - Shoplifting		0	0	0
Theft From Building	0	0	0	0
Theft From Coin Machine	0	0	0	0
Theft From Motor Vehicle		0	0	0
Theft of Motor Vehicle Parts	0	0	0	0
Theft - All Other Larceny	0	0	0	0
Crimes Against Society				
Drug/Narcotic Violations	3	0	0	0
Drug/Narcotic Equipment Violations		0	0	0
Gambling - Betting/Wagering		0	0	0
Gambling - Operating/Promoting		0	0	0
Gambling - Equipment Violations		0	0	0
Gambling - Sports Tampering		0	0	0
Pornography/Obscene Material		0	0	0
Prostitution		0	0	0
Prostitution Assisting/Promoting		0	0	
Weapon Law Violations		0	0	
Total Group A Offenses	3	0	0	0
Total Group A Offenses	3	U	U	۱ (



Monteagle Police Department - 2012

2011 Population Estimate	1,182
Offense Overview	
Offense Total	38
Number Cleared	17
Percent Cleared	44.74 %
Group A Crimes per 100,000 population	3,214.9
Arrest Overview	
Total Arrests	26
Adult Arrests	26
Juvenile Arrests	0
Unknown Age	0
Arrests per 100,000 population	2,199.7
Average number offenses/incident	1.19

Domestic Violence Victims		
Offense	Reported	Cleared
Murder	0	0
Aggravated Assault	5	5
Simple Assault	0	0
Intimidation	0	0
Stalking	0	0
Forcible Rape	0	0
Forcible Sodomy	0	0
Sexual Assault W/Object	0	0
Forcible Fondling	0	0
Incest	0	0
Statutory Rape	0	0
Kidnapping/Abduction	0	0
Total	5	5

TIBRS Group B Arrests		
Offense	Adult	Juvenile
Bad Checks	0	0
Curfew/Vagrancy	0	0
Disorderly Conduct	0	0
DUI	6	0
Drunkenness	5	0
Family-Non Violent	0	0
Liquor Law Violations	0	0
Peeping Tom	0	0
Runaway	0	0
Trespass	0	0
All Other Offenses	0	0
Total Group B	11	0

	Offenses		Arrests	
TIBRS Group A Offenses	Reported	Cleared	Adult	Juvenile
Crimes Against Persons				
Murder	0	0	0	0
Negligent Manslaughter	0	0	0	0
Kidnapping/Abduction	0	0	0	0
Forcible Rape	0	0	0	0
Forcible Sodomy	0	0	0	0
Sexual Assault W/Object	0	0	0	0
Forcible Fondling	0	0	0	0
Incest	0	0	0	0
Statutory Rape	0	0	0	0
Aggravated Assault	9	9	8	0
Simple Assault	2	0	0	0
Intimidation	0	0	0	0
Stalking	0	0	0	0
Crimes Against Property				
Arson	0	0	0	0
Bribery	0	0	0	0
Burglary	1	0	0	0
Counterfeiting/Forgery	0	0	0	0
Destruction/Damage/Vandalism	11	1	0	0
Embezzlement	0	0	0	0
Extortion/Blackmail	0	0	0	0
Fraud - False Pretenses	0	0	0	0
Fraud - Credit Card/ATM	0	0	0	0
Fraud - Impersonation	1	1	2	0
Fraud - Welfare	0	0	0	0
Fraud - Wire	0	0	0	0
Motor Vehicle Theft	0	0	0	0
Robbery	0	0	0	0
Stolen Property Offenses	0	0	0	0
Theft - Pocket-picking	0	0	0	0
Theft - Purse Snatching	0	0	0	0
Theft - Shoplifting	1	1	1	0
Theft From Building	3	0	0	0
Theft From Coin Machine	0	0	0	0
Theft From Motor Vehicle	0	0	0	0
Theft of Motor Vehicle Parts	2	0	0	0
Theft - All Other Larceny	4	1	1	0
Crimes Against Society				
Drug/Narcotic Violations	0	0	0	0
Drug/Narcotic Equipment Violations	4	4	3	0
Gambling - Betting/Wagering	0	0	0	0
Gambling - Operating/Promoting	0	0	0	0
Gambling - Equipment Violations	0	0	0	0
Gambling - Sports Tampering	0	0	0	0
Pornography/Obscene Material	0	0	0	0
Prostitution	0	0	0	O
Prostitution Assisting/Promoting	0	0	0	o
Weapon Law Violations	0	0	0	0
Total Group A Offenses	38	17	15	0



Monterey Police Department - 2012

2011 Population Estimate	2,874
Offense Overview	
Offense Total	136
Number Cleared	23
Percent Cleared	16.91 %
Group A Crimes per 100,000 population	4,732.1
Arrest Overview	
Total Arrests	54
Adult Arrests	51
Juvenile Arrests	3
Unknown Age	0
Arrests per 100,000 population	1,878.9
Average number offenses/incident	1.03

Domestic Violence Victims		
Offense	Reported	Cleared
Murder	0	0
Aggravated Assault	1	1
Simple Assault	9	6
Intimidation	5	1
Stalking	0	0
Forcible Rape	0	0
Forcible Sodomy	0	0
Sexual Assault W/Object	0	0
Forcible Fondling	0	0
Incest	0	0
Statutory Rape	0	0
Kidnapping/Abduction	0	0
Total	15	8

TIBRS Group B Arrests		
Offense	Adult	Juvenile
Bad Checks	0	0
Curfew/Vagrancy	0	0
Disorderly Conduct	3	0
DUI	12	0
Drunkenness	8	0
Family-Non Violent	0	0
Liquor Law Violations	1	0
Peeping Tom	0	0
Runaway	0	2
Trespass	0	0
All Other Offenses	5	1
Total Group B	29	3

	Offenses		Arrests	
TIBRS Group A Offenses	Reported	Cleared	Adult	Juvenile
Crimes Against Persons				
Murder	0	0	0	0
Negligent Manslaughter	0	0	0	0
Kidnapping/Abduction	0	0	0	0
Forcible Rape	0	0	0	0
Forcible Sodomy	0	0	0	0
Sexual Assault W/Object	0	0	0	0
Forcible Fondling	0	0	0	0
Incest	0	0	0	0
Statutory Rape	0	0	0	0
Aggravated Assault	2	2	2	0
Simple Assault	14	8	7	0
Intimidation	5	1	1	0
Stalking	0	0	0	0
Crimes Against Property				
Arson	0	0	0	0
Bribery	0	0	0	0
Burglary	4	0	0	0
Counterfeiting/Forgery	4	1	1	0
Destruction/Damage/Vandalism	19	0	0	0
Embezzlement	0	0	0	0
Extortion/Blackmail	0	0	0	0
Fraud - False Pretenses	3	0	0	0
Fraud - Credit Card/ATM	4	0	0	0
Fraud - Impersonation	2	0	0	0
Fraud - Welfare	0	0	0	0
Fraud - Wire	0	0	0	0
Motor Vehicle Theft	3	1	2	0
Robbery	0	0	0	0
Stolen Property Offenses	0	0	0	0
Theft - Pocket-picking	0	0	0	0
Theft - Purse Snatching	1	0	0	0
Theft - Shoplifting	5	2	2	0
Theft From Building	21	1	1	0
Theft From Coin Machine	3	0	0	0
Theft From Motor Vehicle	11	0	0	0
Theft of Motor Vehicle Parts	1	0	0	0
Theft - All Other Larceny	25	1	1	0
Crimes Against Society				
Drug/Narcotic Violations	8	6	5	0
Drug/Narcotic Equipment Violations	1	0	0	0
Gambling - Betting/Wagering	0	0	0	0
Gambling - Operating/Promoting		0	0	0
Gambling - Equipment Violations		0	0	0
Gambling - Sports Tampering		0	0	0
Pornography/Obscene Material		0	0	0
Prostitution		0	0	0
Prostitution Assisting/Promoting		0	0	0
Weapon Law Violations		0	0	0
Total Group A Offenses	136	23	22	0
Total Group A Offenses	130	23	22	ı "



Morristown Police Department - 2012

2011 Population Estimate	29,374
Offense Overview	
Offense Total	3,603
Number Cleared	2,180
Percent Cleared	60.51 %
Group A Crimes per 100,000 population	12,265.9
Arrest Overview	
Total Arrests	2,136
Adult Arrests	1,963
Juvenile Arrests	173
Unknown Age	0
Arrests per 100,000 population	7,271.7
Average number offenses/incident	1.09

Domestic Violence Victims		
Offense	Reported	Cleared
Murder	0	0
Aggravated Assault	54	48
Simple Assault	320	244
Intimidation	7	6
Stalking	2	2
Forcible Rape	3	1
Forcible Sodomy	0	0
Sexual Assault W/Object	0	0
Forcible Fondling	7	5
Incest	0	0
Statutory Rape	1	1
Kidnapping/Abduction	0	0
Total	394	307

TIBRS Group B Arrests		
Offense	Adult	Juvenile
Bad Checks	0	0
Curfew/Vagrancy	0	0
Disorderly Conduct	61	28
DUI	212	0
Drunkenness	403	1
Family-Non Violent	1	0
Liquor Law Violations	16	17
Peeping Tom	0	0
Runaway	0	0
Trespass	47	13
All Other Offenses	21	2
Total Group B	761	61

	Offenses		Arrests	
TIBRS Group A Offenses	Reported	Cleared	Adult	Juvenile
Crimes Against Persons				
Murder	0	0	0	0
Negligent Manslaughter	0	0	0	0
Kidnapping/Abduction	4	4	1	0
Forcible Rape	13	8	3	0
Forcible Sodomy	0	0	0	0
Sexual Assault W/Object	0	0	0	0
Forcible Fondling	18	13	1	0
Incest	0	0	0	0
Statutory Rape	4	3	0	0
Aggravated Assault	143	125	53	8
Simple Assault	551	408	117	27
Intimidation	26	20	2	0
Stalking	3	3	0	0
Crimes Against Property				
Arson	4	3	1	2
Bribery	0	0	0	0
Burglary	159	44	23	4
Counterfeiting/Forgery	109	42	25	0
Destruction/Damage/Vandalism	291	118	17	14
Embezzlement	21	15	9	0
Extortion/Blackmail	1	1	0	0
Fraud - False Pretenses	171	109	34	0
Fraud - Credit Card/ATM	144	57	15	0
Fraud - Impersonation	16	5	4	0
Fraud - Welfare	0	0	0	0
Fraud - Wire	2	0	0	0
Motor Vehicle Theft	82	52	25	2
Robbery	45	28	14	2
Stolen Property Offenses	4	4	5	0
Theft - Pocket-picking	0	0	0	0
Theft - Purse Snatching	1	0	0	0
Theft - Shoplifting	512	457	486	36
Theft From Building	461	229	70	4
Theft From Coin Machine	30	0	0	0
Theft From Motor Vehicle	177	51	27	2
Theft of Motor Vehicle Parts	80	9	5	0
Theft - All Other Larceny	239	80	35	1
Crimes Against Society				
Drug/Narcotic Violations	190	190	183	8
Drug/Narcotic Equipment Violations	87	87	40	1
Gambling - Betting/Wagering	0	0	0	0
Gambling - Operating/Promoting	0	0	0	0
Gambling - Equipment Violations	0	0	0	0
Gambling - Sports Tampering	0	0	0	0
Pornography/Obscene Material	1	1	1	0
Prostitution	0	0	0	0
Prostitution Assisting/Promoting	0	0	0	0
Weapon Law Violations	14	14	6	1
Total Group A Offenses	3,603	2,180	1,202	112



Moscow Police Department - 2012

2011 Population Estimate	557
Offense Overview	
Offense Total	45
Number Cleared	31
Percent Cleared	68.89 %
Group A Crimes per 100,000 population	8,079.0
Arrest Overview	
Total Arrests	50
Adult Arrests	50
Juvenile Arrests	0
Unknown Age	0
Arrests per 100,000 population	8,976.7
Average number offenses/incident	1.15

Domestic Violence Victims		
Offense	Reported	Cleared
Murder	0	0
Aggravated Assault	1	1
Simple Assault	5	4
Intimidation	0	0
Stalking	0	0
Forcible Rape	0	0
Forcible Sodomy	0	0
Sexual Assault W/Object	0	0
Forcible Fondling	0	0
Incest	0	0
Statutory Rape	0	0
Kidnapping/Abduction	0	0
Total	6	5

TIBRS Group B Arrests		
Offense	Adult	Juvenile
Bad Checks	0	0
Curfew/Vagrancy	0	0
Disorderly Conduct	1	0
DUI	8	0
Drunkenness	2	0
Family-Non Violent	2	0
Liquor Law Violations	4	0
Peeping Tom	0	0
Runaway	0	0
Trespass	1	0
All Other Offenses	6	0
Total Group B	24	0

	Offenses		Arre	ests
TIBRS Group A Offenses	Reported	Cleared	Adult	Juvenile
Crimes Against Persons				
Murder	0	0	0	0
Negligent Manslaughter	0	0	0	0
Kidnapping/Abduction	0	0	0	0
Forcible Rape	0	0	0	0
Forcible Sodomy	0	0	0	0
Sexual Assault W/Object	0	0	0	0
Forcible Fondling	0	0	0	0
Incest	0	0	0	0
Statutory Rape	0	0	0	0
Aggravated Assault	3	3	3	0
Simple Assault	8	7	5	0
Intimidation	2	0	0	0
Stalking		0	0	0
Crimes Against Property	ŭ	G	Ű	
Arson	0	0	0	0
Bribery		0	0	0
Burglary	4	0	0	
Counterfeiting/Forgery	1	0	0	
Destruction/Damage/Vandalism		0	0	
Embezzlement	0	0	0	
Extortion/Blackmail		0	0	
Fraud - False Pretenses		_		
Fraud - Faise Pretenses Fraud - Credit Card/ATM	0	0	0	0
	0	_		0
Fraud - Impersonation	0	0	0	0
Fraud - Welfare Fraud - Wire	0	0	0	0
	0	0	0	0
Motor Vehicle Theft	1	1	1	0
Robbery	1	0	0	0
Stolen Property Offenses	0	0	0	0
Theft - Pocket-picking	0	0	0	0
Theft - Purse Snatching	0	0	0	0
Theft - Shoplifting	3	3	4	0
Theft From Building	2	1	1	0
Theft From Coin Machine	0	0	0	0
Theft From Motor Vehicle	0	0	0	0
Theft of Motor Vehicle Parts	1	0	0	0
Theft - All Other Larceny	1	1	1	0
Crimes Against Society	10	0		•
Drug/Narcotic Violations	10	9	8	
Drug/Narcotic Equipment Violations	5	4	1	0
Gambling - Betting/Wagering	0	0	0	0
Gambling - Operating/Promoting	0	0	0	0
Gambling - Equipment Violations	0	0	0	0
Gambling - Sports Tampering	0	0	0	0
Pornography/Obscene Material	0	0	0	0
Prostitution	0	0	0	C
Prostitution Assisting/Promoting	0	0	0	C
Weapon Law Violations	2	2	2	C
Total Group A Offenses	45	31	26	0



Mount Carmel Police Department - 2012

2011 Population Estimate	5,413
Offense Overview	
Offense Total	240
Number Cleared	175
Percent Cleared	72.92 %
Group A Crimes per 100,000 population	4,433.8
Arrest Overview	
Total Arrests	181
Adult Arrests	170
Juvenile Arrests	11
Unknown Age	0
Arrests per 100,000 population	3,343.8
Average number offenses/incident	1.22

Domestic Violence Victims		
Offense	Reported	Cleared
Murder	0	0
Aggravated Assault	4	4
Simple Assault	15	14
Intimidation	0	0
Stalking	0	0
Forcible Rape	0	0
Forcible Sodomy	0	0
Sexual Assault W/Object	0	0
Forcible Fondling	0	0
Incest	0	0
Statutory Rape	0	0
Kidnapping/Abduction	0	0
Total	19	18

TIBRS Group B Arrests		
Offense	Adult	Juvenile
Bad Checks	1	0
Curfew/Vagrancy	0	0
Disorderly Conduct	0	0
DUI	17	1
Drunkenness	3	0
Family-Non Violent	0	0
Liquor Law Violations	1	0
Peeping Tom	0	0
Runaway	0	0
Trespass	4	0
All Other Offenses	46	2
Total Group B	72	3

	Offenses			Arrests	
TIBRS Group A Offenses	Reported	Cleared	Adult	Juvenile	
Crimes Against Persons					
Murder	0	0	0	0	
Negligent Manslaughter	0	0	0	0	
Kidnapping/Abduction	0	0	0	0	
Forcible Rape	1	0	0	0	
Forcible Sodomy	0	0	0	0	
Sexual Assault W/Object	0	0	0	0	
Forcible Fondling	0	0	0	0	
Incest	0	0	0	0	
Statutory Rape	0	0	0	0	
Aggravated Assault	11	7	6	0	
Simple Assault	31	29	13	1	
Intimidation	0	0	0	0	
Stalking	0	0	0	0	
Crimes Against Property					
Arson	0	0	0	0	
Bribery	0	0	0	0	
Burglary	16	5	5	0	
Counterfeiting/Forgery	15	12	11	0	
Destruction/Damage/Vandalism	12	5	1	2	
Embezzlement	14	14	1	0	
Extortion/Blackmail	0	0	0	0	
Fraud - False Pretenses	2	1	0	0	
Fraud - Credit Card/ATM	4	1	0	0	
Fraud - Impersonation	4	3	3	0	
Fraud - Welfare	0	0	0	0	
Fraud - Wire	0	0	0	0	
Motor Vehicle Theft	5	3	3	0	
Robbery	0	0	0	0	
Stolen Property Offenses	1	1	0	0	
Theft - Pocket-picking	0	0	0	0	
Theft - Purse Snatching	0	0	0	0	
Theft - Shoplifting	0	0	0	0	
Theft From Building	23	10	5	0	
Theft From Coin Machine	0	0	0	0	
Theft From Motor Vehicle	8	0	0	0	
Theft of Motor Vehicle Parts	3	0	0	0	
Theft - All Other Larceny	19	13	15	0	
Crimes Against Society					
Drug/Narcotic Violations	34	34	25	3	
Drug/Narcotic Equipment Violations	33	33	9	1	
Gambling - Betting/Wagering	0	0	0	О	
Gambling - Operating/Promoting	0	0	0	0	
Gambling - Equipment Violations	0	О	0	0	
Gambling - Sports Tampering	0	О	0	0	
Pornography/Obscene Material	0	o	0	0	
Prostitution	0	О	0	0	
Prostitution Assisting/Promoting	0	О	0	0	
Weapon Law Violations	4	4	1	1	
Total Group A Offenses	240	175	98	8	



Mount Juliet Police Department - 2012

2011 Population Estimate	24,219
Offense Overview	
Offense Total	1,261
Number Cleared	729
Percent Cleared	57.81 %
Group A Crimes per 100,000 population	5,206.7
Arrest Overview	
Total Arrests	774
Adult Arrests	660
Juvenile Arrests	114
Unknown Age	0
Arrests per 100,000 population	3,195.8
Average number offenses/incident	1.16

Domestic Violence Victims		
Offense	Reported	Cleared
Murder	0	0
Aggravated Assault	29	26
Simple Assault	108	97
Intimidation	7	7
Stalking	0	o
Forcible Rape	1	o
Forcible Sodomy	1	o
Sexual Assault W/Object	0	o
Forcible Fondling	0	o
Incest	1	1
Statutory Rape	2	2
Kidnapping/Abduction	0	0
Total	149	133

TIBRS Group B Arrests		
Offense	Adult	Juvenile
Bad Checks	0	0
Curfew/Vagrancy	0	0
Disorderly Conduct	10	2
DUI	102	0
Drunkenness	44	0
Family-Non Violent	1	0
Liquor Law Violations	9	3
Peeping Tom	0	0
Runaway	0	0
Trespass	7	0
All Other Offenses	36	30
Total Group B	209	35

	Offenses		Arrests	
TIBRS Group A Offenses	Reported	Cleared	Adult	Juvenile
Crimes Against Persons				
Murder	1	0	0	0
Negligent Manslaughter	0	0	0	0
Kidnapping/Abduction	2	1	0	2
Forcible Rape	3	0	0	0
Forcible Sodomy	1	0	0	0
Sexual Assault W/Object	5	2	0	0
Forcible Fondling	0	0	0	0
Incest	2	1	1	0
Statutory Rape	3	3	1	1
Aggravated Assault	46	38	24	0
Simple Assault	146	127	51	8
Intimidation	28	27	6	0
Stalking	0	0	0	0
Crimes Against Property				
Arson	2	0	0	0
Bribery	1	1	0	0
Burglary	69	18	8	2
Counterfeiting/Forgery	11	4	0	1
Destruction/Damage/Vandalism	79	30	6	4
Embezzlement	12	8	6	1
Extortion/Blackmail	0	0	0	0
Fraud - False Pretenses	32	7	5	0
Fraud - Credit Card/ATM	26	2	1	0
Fraud - Impersonation	18	17	11	1
Fraud - Welfare	1	0	0	0
Fraud - Wire	0	0	0	0
Motor Vehicle Theft	14	8	5	3
Robbery	5	3	0	1
Stolen Property Offenses	0	0	0	0
Theft - Pocket-picking	1	0	0	0
Theft - Purse Snatching	0	0	0	0
Theft - Shoplifting	115	76	69	26
Theft From Building	91	20	6	1
Theft From Coin Machine	6	3	5	0
Theft From Motor Vehicle	70	7	0	2
Theft of Motor Vehicle Parts	18	2	2	0
Theft - All Other Larceny	73	15	7	1
Crimes Against Society				
Drug/Narcotic Violations	226	174	182	14
Drug/Narcotic Equipment Violations	126	110	34	11
Gambling - Betting/Wagering	0	0	0	0
Gambling - Operating/Promoting	0	0	0	0
Gambling - Equipment Violations	0	0	0	0
Gambling - Sports Tampering	0	0	0	0
Pornography/Obscene Material	2	1	0	0
Prostitution	8	8	9	0
Prostitution Assisting/Promoting	3	3	3	0
Weapon Law Violations	15	13	9	0
Total Group A Offenses	1,261	729	451	79



Mount Pleasant Police Department - 2012

2011 Population Estimate	4,591
Offense Overview	
Offense Total	490
Number Cleared	204
Percent Cleared	41.63 %
Group A Crimes per 100,000 population	10,673.1
Arrest Overview	
Total Arrests	289
Adult Arrests	264
Juvenile Arrests	25
Unknown Age	0
Arrests per 100,000 population	6,294.9
Average number offenses/incident	1.14

Domestic Violence Victims		
Offense	Reported	Cleared
Murder	0	0
Aggravated Assault	12	11
Simple Assault	79	58
Intimidation	4	0
Stalking	0	0
Forcible Rape	0	0
Forcible Sodomy	0	0
Sexual Assault W/Object	0	0
Forcible Fondling	0	0
Incest	0	0
Statutory Rape	0	0
Kidnapping/Abduction	0	0
Total	95	69

TIBRS Group B Arrests		
Offense	Adult	Juvenile
Bad Checks	0	0
Curfew/Vagrancy	0	0
Disorderly Conduct	2	0
DUI	35	0
Drunkenness	17	0
Family-Non Violent	1	0
Liquor Law Violations	15	1
Peeping Tom	0	0
Runaway	0	2
Trespass	7	5
All Other Offenses	24	2
Total Group B	101	10

	Offenses		Arrests	
TIBRS Group A Offenses	Reported	Cleared	Adult	Juvenile
Crimes Against Persons				
Murder	0	0	0	0
Negligent Manslaughter	0	0	0	0
Kidnapping/Abduction	1	1	1	0
Forcible Rape	2	1	1	0
Forcible Sodomy	0	0	0	0
Sexual Assault W/Object	0	0	0	0
Forcible Fondling	0	0	0	0
Incest	0	0	0	0
Statutory Rape	0	0	0	0
Aggravated Assault	29	23	19	1
Simple Assault	108	65	51	7
Intimidation	18	0	0	0
Stalking	0	0	0	0
Crimes Against Property				
Arson	0	0	0	0
Bribery	0	0	0	0
Burglary	23	2	2	0
Counterfeiting/Forgery	8	0	0	0
Destruction/Damage/Vandalism	76	6	3	0
Embezzlement	0	0	0	0
Extortion/Blackmail		0	0	0
Fraud - False Pretenses	4	1	2	0
Fraud - Credit Card/ATM	5	2	1	0
Fraud - Impersonation	4	3	2	1
Fraud - Welfare	0	0	0	0
Fraud - Wire		0	0	0
Motor Vehicle Theft	4	1	1	0
Robbery	1	0	0	0
Stolen Property Offenses		0	0	0
Theft - Pocket-picking		0	0	0
Theft - Purse Snatching		0	0	0
Theft - Shoplifting	4	3	3	0
Theft From Building	58	5	5	1
Theft From Coin Machine		0	0	0
Theft From Motor Vehicle	18	2	1	0
Theft of Motor Vehicle Parts	4	2	5	0
Theft - All Other Larceny	40	7	5	0
Crimes Against Society	10	•	Ü	
Drug/Narcotic Violations	52	51	50	5
Drug/Narcotic Equipment Violations	23	23	8	0
Gambling - Betting/Wagering	0	0	0	
Gambling - Operating/Promoting		0	0	0
Gambling - Equipment Violations		0	0	0
Gambling - Sports Tampering		0	0	0
Pornography/Obscene Material		0	0	0
Prostitution		0	0	
		0	0	
Prostitution Assisting/Promoting Weapon Law Violations	0 7	6	3	0
-	490	204	1 63	0 15
Total Group A Offenses	490	204	163	15



Mountain City Police Department - 2012

2011 Population Estimate	2,529
Offense Overview	
Offense Total	119
Number Cleared	35
Percent Cleared	29.41 %
Group A Crimes per 100,000 population	4,705.4
Arrest Overview	
Total Arrests	37
Adult Arrests	36
Juvenile Arrests	1
Unknown Age	0
Arrests per 100,000 population	1,463.0
Average number offenses/incident	1.09

Domestic Violence Victims		
Offense	Reported	Cleared
Murder	0	0
Aggravated Assault	4	2
Simple Assault	10	7
Intimidation	0	0
Stalking	0	0
Forcible Rape	0	0
Forcible Sodomy	0	0
Sexual Assault W/Object	0	0
Forcible Fondling	0	0
Incest	0	0
Statutory Rape	0	0
Kidnapping/Abduction	0	0
Total	14	9

TIBRS Group B Arrests		
Offense	Adult	Juvenile
Bad Checks	0	0
Curfew/Vagrancy	0	0
Disorderly Conduct	0	0
DUI	5	0
Drunkenness	2	0
Family-Non Violent	0	0
Liquor Law Violations	0	0
Peeping Tom	0	0
Runaway	0	0
Trespass	0	0
All Other Offenses	0	0
Total Group B	7	0

	Offenses		Arrests	
TIBRS Group A Offenses	Reported	Cleared	Adult	Juvenile
Crimes Against Persons				
Murder	0	0	0	0
Negligent Manslaughter	0	0	0	0
Kidnapping/Abduction	0	0	0	0
Forcible Rape	1	0	0	0
Forcible Sodomy	0	0	0	0
Sexual Assault W/Object	0	0	0	0
Forcible Fondling	1	0	0	0
Incest	0	0	0	0
Statutory Rape	0	0	0	0
Aggravated Assault	11	6	4	0
Simple Assault	13	8	8	0
Intimidation	1	0	0	0
Stalking	1	0	0	0
Crimes Against Property				
Arson	0	0	0	0
Bribery	0	0	0	0
Burglary	8	0	0	0
Counterfeiting/Forgery	4	0	0	0
Destruction/Damage/Vandalism	18	0	0	0
Embezzlement	0	0	0	0
Extortion/Blackmail		0	0	0
Fraud - False Pretenses		0	0	0
Fraud - Credit Card/ATM		0	0	0
Fraud - Impersonation	'1	0	0	0
Fraud - Welfare	0	0	0	0
Fraud - Wire		0	0	0
Motor Vehicle Theft	2	0	0	0
Robbery	0	0	0	0
Stolen Property Offenses		0	0	0
Theft - Pocket-picking		0	0	0
Theft - Purse Snatching	1	1	1	0
	8	6	5	_
Theft - Shoplifting				1
Theft From Building Theft From Coin Machine	11	1	2	0
Theft From Motor Vehicle	1	0	0 2	0
	8	3		
Theft of Motor Vehicle Parts Theft - All Other Larceny	6	0	0	0
Crimes Against Society	11	0	0	0
	4	1	4	0
Drug/Narcotic Violations Drug/Narcotic Equipment Violations	4	4	4	0
Drug/Narcotic Equipment Violations	6	6	3	0
Gambling - Betting/Wagering	0	0	0	0
Gambling - Operating/Promoting	0	0	0	0
Gambling - Equipment Violations	0	0	0	0
Gambling - Sports Tampering	0	0	0	0
Pornography/Obscene Material	0	0	0	0
Prostitution	0	0	0	0
Prostitution Assisting/Promoting	0	0	0	0
Weapon Law Violations	0 119	0	0	0 1
Total Group A Offenses	119	35	29	1



Munford Police Department - 2012

2011 Population Estimate	5,953
Offense Overview	
Offense Total	447
Number Cleared	163
Percent Cleared	36.47 %
Group A Crimes per 100,000 population	7,508.8
Arrest Overview	
Total Arrests	261
Adult Arrests	206
Juvenile Arrests	55
Unknown Age	0
Arrests per 100,000 population	4,384.3
Average number offenses/incident	1.20

Domestic Violence Victims		
Offense	Reported	Cleared
Murder	0	0
Aggravated Assault	9	7
Simple Assault	46	27
Intimidation	23	4
Stalking	0	0
Forcible Rape	0	0
Forcible Sodomy	0	0
Sexual Assault W/Object	0	0
Forcible Fondling	0	0
Incest	0	0
Statutory Rape	0	0
Kidnapping/Abduction	1	0
Total	79	38

TIBRS Group B Arrests		
Offense	Adult	Juvenile
Bad Checks	0	0
Curfew/Vagrancy	0	3
Disorderly Conduct	4	1
DUI	15	0
Drunkenness	7	0
Family-Non Violent	0	0
Liquor Law Violations	6	1
Peeping Tom	0	0
Runaway	0	0
Trespass	2	0
All Other Offenses	79	2
Total Group B	113	7

	Offenses		Arrests	
TIBRS Group A Offenses	Reported	Cleared	Adult	Juvenile
Crimes Against Persons				
Murder	0	0	0	0
Negligent Manslaughter	0	0	0	0
Kidnapping/Abduction	1	0	0	0
Forcible Rape	0	0	0	0
Forcible Sodomy	1	0	0	0
Sexual Assault W/Object	0	0	0	0
Forcible Fondling	4	1	0	1
Incest	0	0	0	0
Statutory Rape	2	0	0	0
Aggravated Assault	23	17	12	2
Simple Assault	85	41	28	8
Intimidation	44	5	5	1
Stalking	0	0	0	0
Crimes Against Property				
Arson	0	0	0	0
Bribery	0	0	0	0
Burglary	23	3	2	1
Counterfeiting/Forgery	7	0	0	0
Destruction/Damage/Vandalism	57	6	5	1
Embezzlement	0	0	0	0
Extortion/Blackmail	0	0	0	0
Fraud - False Pretenses	1	0	0	0
Fraud - Credit Card/ATM	6	0	0	0
Fraud - Impersonation	9	2	1	1
Fraud - Welfare	0	0	0	0
Fraud - Wire	4	0	0	0
Motor Vehicle Theft	10	5	0	0
Robbery	4	3	3	4
Stolen Property Offenses	3	2	3	0
Theft - Pocket-picking	0	0	0	0
Theft - Purse Snatching	0	0	0	0
Theft - Shoplifting	2	1	1	0
Theft From Building	16	2	0	3
Theft From Coin Machine	1	0	0	0
Theft From Motor Vehicle	32	2	1	0
Theft of Motor Vehicle Parts	1	0	0	0
Theft - All Other Larceny	33	3	2	1
Crimes Against Society	00		_	•
Drug/Narcotic Violations	45	42	26	20
Drug/Narcotic Equipment Violations	22	21	3	20
Gambling - Betting/Wagering	0	0	0	0
Gambling - Operating/Promoting	0	0	0	0
Gambling - Equipment Violations	0	0	0	0
	0	0	0	0
Gambling - Sports Tampering Perpagraphy/Obscapa Material				
Pornography/Obscene Material Prostitution	2	0	0	0
	0	0	0	0
Prostitution Assisting/Promoting	0 9	0 7	0	0
Weapon Law Violations	_			3
Total Group A Offenses	447	163	93	48



Murfreesboro Police Department - 2012

2011 Population Estimate	111,327
Offense Overview	
Offense Total	11,653
Number Cleared	3,846
Percent Cleared	33.00 %
Group A Crimes per 100,000 population	10,467.4
Arrest Overview	
Total Arrests	5,561
Adult Arrests	5,246
Juvenile Arrests	315
Unknown Age	0
Arrests per 100,000 population	4,995.2
Average number offenses/incident	1.19

Domestic Violence Victims		
Offense	Reported	Cleared
Murder	0	0
Aggravated Assault	267	161
Simple Assault	1,222	387
Intimidation	884	80
Stalking	25	4
Forcible Rape	6	2
Forcible Sodomy	1	0
Sexual Assault W/Object	3	0
Forcible Fondling	13	7
Incest	0	0
Statutory Rape	0	0
Kidnapping/Abduction	43	27
Total	2,464	668

TIBRS Group B Arrests		
Offense	Adult	Juvenile
Bad Checks	0	0
Curfew/Vagrancy	0	29
Disorderly Conduct	47	2
DUI	709	1
Drunkenness	473	1
Family-Non Violent	4	0
Liquor Law Violations	647	8
Peeping Tom	0	0
Runaway	0	7
Trespass	32	1
All Other Offenses	379	16
Total Group B	2,291	65

	Offenses		Arrests	
TIBRS Group A Offenses	Reported	Cleared	Adult	Juvenile
Crimes Against Persons				
Murder	3	0	0	0
Negligent Manslaughter	0	0	0	0
Kidnapping/Abduction	53	28	28	0
Forcible Rape	56	17	11	1
Forcible Sodomy	6	1	0	0
Sexual Assault W/Object	15	2	2	0
Forcible Fondling	34	14	9	2
Incest	0	0	0	0
Statutory Rape	13	6	5	0
Aggravated Assault	503	253	183	19
Simple Assault	1,748	502	370	28
Intimidation	1,118	99	38	3
Stalking	45	6	4	0
Crimes Against Property				
Arson	4	1	0	0
Bribery	2	2	2	0
Burglary	914	74	45	13
Counterfeiting/Forgery	160	22	21	1
Destruction/Damage/Vandalism	1,072	112	30	10
Embezzlement	38	12	9	0
Extortion/Blackmail	4	2	1	0
Fraud - False Pretenses	455	56	43	1
Fraud - Credit Card/ATM	164	3	3	0
Fraud - Impersonation	156	134	113	11
Fraud - Welfare	0	0	0	0
Fraud - Wire	11	0	0	0
Motor Vehicle Theft	188	26	17	11
Robbery	135	31	23	4
Stolen Property Offenses	7	6	7	0
Theft - Pocket-picking	3	0	0	0
Theft - Purse Snatching	0	0	0	0
Theft - Shoplifting	885	584	592	102
Theft From Building	546	33	18	1
Theft From Coin Machine	11	1	1	0
Theft From Motor Vehicle	622	23	9	7
Theft of Motor Vehicle Parts	211	1	1	0
Theft - All Other Larceny	669	33	17	2
Crimes Against Society				
Drug/Narcotic Violations	1,022	995	1,020	29
Drug/Narcotic Equipment Violations	667	661	273	4
Gambling - Betting/Wagering	0	0	0	0
Gambling - Operating/Promoting	0	0	0	0
Gambling - Equipment Violations	0	0	0	0
Gambling - Sports Tampering	0	0	0	0
Pornography/Obscene Material	6	2	2	0
Prostitution	8	8	7	0
Prostitution Assisting/Promoting	0	0	0	0
Weapon Law Violations	99	96	51	1
Total Group A Offenses	11,653	3,846	2,955	250



Nashville Metro Police Department - 2012

2011 Population Estimate	609,644
Offense Overview	
Offense Total	82,541
Number Cleared	28,436
Percent Cleared	34.45 %
Group A Crimes per 100,000 population	13,539.2
Arrest Overview	
Total Arrests	49,335
Adult Arrests	44,610
Juvenile Arrests	4,725
Unknown Age	1
Arrests per 100,000 population	8,092.4
Average number offenses/incident	1.19

Domestic Violence Victims		
Offense	Reported	Cleared
Murder	5	4
Aggravated Assault	2,073	1,407
Simple Assault	7,605	4,912
Intimidation	1,817	1,013
Stalking	90	47
Forcible Rape	72	19
Forcible Sodomy	30	5
Sexual Assault W/Object	18	2
Forcible Fondling	66	14
Incest	0	0
Statutory Rape	28	5
Kidnapping/Abduction	91	67
Total	11,895	7,495

TIBRS Group B Arrests		
Offense	Adult	Juvenile
Bad Checks	15	0
Curfew/Vagrancy	2	566
Disorderly Conduct	615	798
DUI	2,958	4
Drunkenness	3,089	6
Family-Non Violent	0	o
Liquor Law Violations	335	42
Peeping Tom	0	o
Runaway	0	235
Trespass	3,360	180
All Other Offenses	15,875	772
Total Group B	26,249	2,603

Negligent Manslaughter		Offenses		Arrests	
Murder 62 29 57 Negligent Manslaughter 1 0 1 Kldnapping/Abduction 196 99 67 Forcible Rape 303 52 10 Forcible Sodomy 119 12 0 6 Sexual Assault W/Object 64 5 1 6 Forcible Fondling 369 73 24 6 Incest 0 0 0 0 Incest 0 0 0 0 Statutory Rape 54 9 3 46 Aggravated Assault 5,410 2,564 3,838 46 Simple Assault 13,479 6,934 283 9 Intimidation 4,976 1,579 906 21: Staking 219 67 40 22: Stalking 219 67 40 22: Stalking 219 67 40 22: Crimes	TIBRS Group A Offenses	Reported	Cleared	Adult	Juvenile
Negligent Manslaughter	Crimes Against Persons				
Kidnapping/Abduction 196 99 67 Forcible Rape 303 52 10 Forcible Sodomy 119 12 0 Sexual Assault W/Object 64 5 1 Forcible Fondling 369 73 24 Incest 0 0 0 Statutory Rape 54 9 3 Aggravated Assault 5,410 2,564 3,838 46 Simple Assault 13,479 6,934 283 9 Intimidation 4,976 1,579 906 21: Stalking 219 67 40 21: Stalking 219 67 40 60 Crimes Against Property Arson 93 17 5 5 Bribery 0 0 0 6 Bribery 0 0 0 6 Bribery 5,763 354 353 111 Destru	Murder	62	29	57	1
Forcible Rape Forcible Sodomy Forcible Fondling Fondling Forcible Fondling Fondling Fondling Forcible Fondling Fondling Fondling Forcible Fondling Fondling Fondling Forcible Fondling Fondling Fondling Fondling Fondling Forcible Fondling Fondling Fondling Fon	Negligent Manslaughter	1	0	1	0
Forcible Sodomy	Kidnapping/Abduction	196	99	67	0
Sexual Assault W/Object 64 5 1 Forcible Fondling 369 73 24 Incest 0 0 0 Statutory Rape 54 9 3 Aggravated Assault 13,479 6,934 283 Intimidation 4,976 1,579 906 213 Stalking 219 67 40 67 Crimes Against Property Arson 93 17 5 5 Bribery 0 0 0 0 0 Burglary 5,763 574 353 113 116 146 1 146 1 160 146 1 161 160 146 1 161<	Forcible Rape	303	52	10	1
Forcible Fondling 369 73 24 10 10 10 10 10 10 10 1	Forcible Sodomy	119	12	0	0
Incest	Sexual Assault W/Object	64	5	1	0
Statutory Rape 54 9 3 6 Aggravated Assault 5,410 2,564 3,838 466 Simple Assault 13,479 6,934 283 9 Intimidation 4,976 1,579 906 213 Stalking 219 67 40 6 Crimes Against Property Arson 93 17 5 Bribery 0 0 0 0 Burglary 5,763 574 353 113 Counterfeiting/Forgery 653 160 146 2 Destruction/Damage/Vandalism 8,786 1,512 560 13 Embezzlement 387 110 1 6 Extortion/Blackmail 14 4 1 1 Fraud - False Pretenses 1,235 109 156 2 Fraud - False Pretenses 1,235 109 156 2 Fraud - Under Grad/ATM 370 15 9<	Forcible Fondling	369	73	24	0
Aggravated Assault 5,410 2,564 3,838 466 Simple Assault 13,479 6,934 283 99 Intimidation 4,976 1,579 906 213 Stalking 219 67 40 67 Crimes Against Property Arson 93 17 5 67 Bribery 0 0 0 0 0 Burglary 5,763 574 353 113 Counterfeiting/Forgery 653 160 146 Destruction/Damage/Vandalism 8,786 1,512 560 133 Embezzlement 387 110 1 67 Extortion/Blackmail 14 4 1 67 Fraud - False Pretenses 1,235 109 156 Fraud - Credit Card/ATM 370 15 9 67 Fraud - Impersonation 569 187 197 Fraud - Wifere 163 5 0 67 Motor Vehicle Theft 1,457 127 59 33 Robbery 1,714 287 255 66 Stolen Property Offenses 14 9 2 67 Theft - Pocket-picking 101 6 0 67 Theft - Purse Snatching 56 13 0 67 Theft - Shoplifting 4,146 1,845 1,757 30 Theft From Coin Machine 52 0 0 67 Theft - All Other Larceny 3,374 325 787 9 Crimes Against Society Drug/Narcotic Equipment Violations 5,306 3,627 2,211 99 Gambling - Betting/Wagering 10 7 7 6 Gambling - Sports Tampering 3 2 0 0 67 Gambling - Sports Tampering 3 2 0 0 67 Prostitution Assisting/Promoting 4,049 809 476 88	Incest	0	0	0	0
Simple Assault 13,479 6,934 283 99 Intimidation 4,976 1,579 906 21 Stalking 219 67 40 67 Arson 93 17 5 5 Bribery 0 0 0 0 Burglary 5,763 574 353 11 Counterfeiting/Forgery 653 160 146 16 Destruction/Damage/Vandalism 8,786 1,512 560 13 Embezzlement 387 110 1 6 Embezzlement 387 110 1 6 Extortion/Blackmail 14 4 1 1 Fraud - False Pretenses 1,235 109 156 13 Fraud - Credit Card/ATM 370 15 9 6 Fraud - Welfare 4 1 1 1 1 1 1 1 1 1 1 1 1 1 </td <td>Statutory Rape</td> <td>54</td> <td>9</td> <td>3</td> <td>0</td>	Statutory Rape	54	9	3	0
Intimidation 4,976 1,579 906 21: Stalking 219 67 40 67 Stalking 219 67 40 67 Crimes Against Property	Aggravated Assault	5,410	2,564	3,838	460
Stalking 219 67 40 Crimes Against Property Arson 93 17 5 Bribery 0 0 0 Burglary 5,763 574 353 113 Counterfeiting/Forgery 653 160 146 353 113 Destruction/Damage/Vandalism 8,786 1,512 560 133 Embezzlement 387 110 1	Simple Assault	13,479	6,934	283	94
Crimes Against Property Arson 93 17 5 3 Bribery 0	Intimidation	4,976	1,579	906	213
Arson 93 17 5 Bribery 0 0 0 Burglary 5,763 574 353 11: Counterfeiting/Forgery 653 160 146 35 Destruction/Damage/Vandalism 8,786 1,512 560 13 Embezzlement 387 110 1 1 Extortion/Blackmail 14 4 1 1 Fraud - Credit Card/ATM 370 15 9 6 Fraud - Impersonation 569 187 197 6 Motor Velifare 1,457 12	Stalking	219	67	40	0
Bribery 0 0 0 0 Burglary 5,763 574 353 113 Counterfeiting/Forgery 653 160 146 3 Destruction/Damage/Vandalism 8,786 1,512 560 13 Embezzlement 387 110 1 6 Embezzlement 387 110 1 6 Extortion/Blackmail 14 4 1 1 Extortion/Blackmail 14 4 1 1 1 Fraud - Credit Card/ATM 370 15 9 156 2 Fraud - Impersonation 569 187 197 4 197 197 2 Fraud - Welfare 4	Crimes Against Property				
Burglary 5,763 574 353 113 Counterfeiting/Forgery 653 160 146 35 Destruction/Damage/Vandalism 8,786 1,512 560 133 Embezzlement 387 110 1 663 Embezzlement 387 110 1 663 Embezzlement 387 110 1 663 Extortion/Blackmail 14 4 1 663 Fraud - False Pretenses 1,235 109 156 35 Fraud - Credit Card/ATM 370 15 9 66 Fraud - Impersonation 569 187 197 66 Fraud - Welfare 4 1 1 66 Fraud - Welfare 4 1 1 66 Fraud - Welfare 4 1 1 67 Fraud - Wile 163 5 0 66 Motor Velicle Theft 1,457 127 59 33	Arson	93	17	5	2
Counterfeiting/Forgery 653 160 146 ::::::::::::::::::::::::::::::::::::	Bribery	0	0	0	0
Destruction/Damage/Vandalism 8,786 1,512 560 13 Embezzlement 387 110 1 1 Extortion/Blackmail 14 4 1 6 Fraud - False Pretenses 1,235 109 156 3 Fraud - Credit Card/ATM 370 15 9 6 Fraud - Impersonation 569 187 197 3 Fraud - Welfare 4 1 1 1 6 Fraud - Wire 163 5 0 6 6 197 33 6 6 197 34 255 63 36 6 6 36 6 36 8 6 6 3 6 6 36 7 6 6 3 6 6 3 7 7 6 6 3 6 6 3 7 6 6 13 0 6 6 7 7 3 0 6 <td>Burglary</td> <td>5,763</td> <td>574</td> <td>353</td> <td>113</td>	Burglary	5,763	574	353	113
Embezzlement 387 110 1	Counterfeiting/Forgery	653	160	146	2
Extortion/Blackmail 14 4 1 1 Fraud - False Pretenses 1,235 109 156 2 2 0 109 156 2 2 0 109 156 2 2 0 109 156 2 2 0 109 156 2 2 0 109 156 2 2 0 109 156 2 2 0 109 156 2 2 0 109 156 2 2 0 109 156 2 2 0 109 156 2 2 0 109 156 2 2 0 109 156 2 2 0 109 156 2 2 0 109 156 2 2 0 109 156 2 2 0 109 159 159 150 150 150 150 150 150 150 150 150 150		8,786	1,512	560	132
Fraud - False Pretenses 1,235 109 156 3 Fraud - Credit Card/ATM 370 15 9 3 Fraud - Impersonation 569 187 197 3 Fraud - Welfare 4 1 1 6 Fraud - Wire 163 5 0 6 Motor Vehicle Theft 1,457 127 59 3 Robbery 1,714 287 255 6 Stolen Property Offenses 14 9 2 6 Stolen Property Offenses 14 9 2 6 Theft - Pocket-picking 101 6 0 6 Theft - Porse Snatching 56 13 0 6 Theft - Purse Snatching 4,146 1,845 1,757 30 Theft - Shoplifting 4,146 1,845 1,757 30 Theft From Building 4,632 532 0 6 Theft From Motor Vehicle 4,194 170 97	Embezzlement	387	110	1	0
Fraud - Credit Card/ATM 370 15 9 6 Fraud - Impersonation 569 187 197 3 Fraud - Welfare 4 1 1 6 Fraud - Wire 163 5 0 6 Motor Vehicle Theft 1,457 127 59 3 Robbery 1,714 287 255 6 Stolen Property Offenses 14 9 2 6 Theft - Pocket-picking 101 6 0 6 Theft - Purse Snatching 4,146 1,845 1,757 30	Extortion/Blackmail	14	4	1	0
Fraud - Impersonation 569 187 197 3 Fraud - Welfare 4 1 1 1 6 Fraud - Wire 163 5 0 0 Motor Vehicle Theft 1,457 127 59 33 Robbery 1,714 287 255 65 Stolen Property Offenses 14 9 2 6 Theft - Pocket-picking 101 6 0 6 Theft - Purse Snatching 56 13 0 6 Theft - Shoplifting 4,146 1,845 1,757 30 Theft From Building 4,632 532 0 6 Theft From Motor Vehicle 4,194 170 97 2 Theft of Motor Vehicle Parts 2,556 18 0 6 Theft - All Other Larceny 3,374 325 787 9 Crimes Against Society 5 5,970 5,487 39 Drug/Narcotic Violations 5,306 <td< td=""><td>Fraud - False Pretenses</td><td>1,235</td><td>109</td><td>156</td><td>2</td></td<>	Fraud - False Pretenses	1,235	109	156	2
Fraud - Welfare 4 1 1 1 Fraud - Wire 163 5 0 0 Motor Vehicle Theft 1,457 127 59 36 Robbery 1,714 287 255 66 Stolen Property Offenses 14 9 2 6 Theft - Pocket-picking 101 6 0 6 Theft - Purse Snatching 56 13 0 6 Theft - Shoplifting 4,146 1,845 1,757 30 Theft From Building 4,632 532 0 6 Theft From Motor Vehicle 4,194 170 97 2 Theft From Motor Vehicle Parts 2,556 18 0 6 Theft - All Other Larceny 3,374 325 787 9 Crimes Against Society 9 520 5,970 5,487 39 Drug/Narcotic Violations 9,520 5,970 5,487 39 Gambling - Betting/Wagering 10 <td>Fraud - Credit Card/ATM</td> <td>370</td> <td>15</td> <td>9</td> <td>0</td>	Fraud - Credit Card/ATM	370	15	9	0
Fraud - Wire 163 5 0 6 Motor Vehicle Theft 1,457 127 59 36 Robbery 1,714 287 255 66 Stolen Property Offenses 14 9 2 6 Theft - Pocket-picking 101 6 0 6 Theft - Purse Snatching 56 13 0 6 Theft - Purse Snatching 56 13 0 6 Theft - Purse Snatching 4,146 1,845 1,757 30 Theft - Shoplifting 4,632 532 0 6 Theft From Building 4,632 532 0 6 Theft From Motor Vehicle 4,194 170 97 2 Theft of Motor Vehicle Parts 2,556 18 0 6 Theft - All Other Larceny 3,374 325 787 9 Crimes Against Society 9 5,970 5,487 39 Drug/Narcotic Equipment Violations 5,306	Fraud - Impersonation	569	187	197	8
Motor Vehicle Theft 1,457 127 59 36 Robbery 1,714 287 255 66 Stolen Property Offenses 14 9 2 6 Theft - Pocket-picking 101 6 0 6 Theft - Purse Snatching 56 13 0 6 Theft - Purse Snatching 4,146 1,845 1,757 30 Theft - Shoplifting 4,146 1,845 1,757 30 Theft From Building 4,632 532 0 6 Theft From Coin Machine 52 2 0 6 Theft From Motor Vehicle 4,194 170 97 2 Theft of Motor Vehicle Parts 2,556 18 0 6 Theft - All Other Larceny 3,374 325 787 9 Crimes Against Society 9 5,970 5,487 39 Drug/Narcotic Violations 9,520 5,970 5,487 39 Gambling - Betting/Wagering <	Fraud - Welfare	4	1	1	0
Robbery 1,714 287 255 63 Stolen Property Offenses 14 9 2 63 Theft - Pocket-picking 101 6 0 6 Theft - Purse Snatching 56 13 0 6 Theft - Purse Snatching 4,146 1,845 1,757 30 Theft - Shoplifting 4,146 1,845 1,757 30 Theft From Building 4,632 532 0 6 Theft From Coin Machine 52 2 0 6 Theft From Motor Vehicle 4,194 170 97 2 Theft of Motor Vehicle Parts 2,556 18 0 6 Theft - All Other Larceny 3,374 325 787 9 Crimes Against Society Drug/Narcotic Violations 9,520 5,970 5,487 39 Gambling - Betting/Wagering 10 7 7 3 Gambling - Operating/Promoting 14 8 5 6 Gambling - Sports Tampering 3 2 0	Fraud - Wire	163	5	0	0
Stolen Property Offenses 14 9 2 6 Theft - Pocket-picking 101 6 0 6 Theft - Purse Snatching 56 13 0 6 Theft - Shoplifting 4,146 1,845 1,757 30 Theft From Building 4,632 532 0 6 Theft From Coin Machine 52 2 0 6 Theft From Motor Vehicle 4,194 170 97 2 Theft of Motor Vehicle Parts 2,556 18 0 6 Theft - All Other Larceny 3,374 325 787 9 Crimes Against Society 9,520 5,970 5,487 39 Drug/Narcotic Violations 9,520 5,970 5,487 39 Gambling - Betting/Wagering 10 7 7 3 Gambling - Operating/Promoting 14 8 5 6 Gambling - Sports Tampering 3 2 0 6 Gambling - Sports Tampering <td>Motor Vehicle Theft</td> <td>1,457</td> <td>127</td> <td>59</td> <td>38</td>	Motor Vehicle Theft	1,457	127	59	38
Theft - Pocket-picking 101 6 0 6 Theft - Purse Snatching 56 13 0 6 Theft - Shoplifting 4,146 1,845 1,757 30 Theft From Building 4,632 532 0 6 Theft From Coin Machine 52 2 0 6 Theft From Motor Vehicle 4,194 170 97 2 Theft of Motor Vehicle Parts 2,556 18 0 6 Theft - All Other Larceny 3,374 325 787 9 Crimes Against Society Drug/Narcotic Violations 9,520 5,970 5,487 39 Gambling - Betting/Wagering 10 7 7 3 Gambling - Operating/Promoting 14 8 5 6 Gambling - Equipment Violations 66 44 23 6 Gambling - Sports Tampering 3 2 0 6 Pornography/Obscene Material 897 507 516	Robbery	1,714	287	255	63
Theft - Purse Snatching 56 13 0 0 Theft - Shoplifting 4,146 1,845 1,757 30 Theft From Building 4,632 532 0 0 Theft From Coin Machine 52 2 0 0 Theft From Motor Vehicle 4,194 170 97 2 Theft of Motor Vehicle Parts 2,556 18 0 0 Theft - All Other Larceny 3,374 325 787 9 Crimes Against Society Drug/Narcotic Violations 9,520 5,970 5,487 39 Drug/Narcotic Equipment Violations 5,306 3,627 2,211 9 Gambling - Betting/Wagering 10 7 7 3 Gambling - Operating/Promoting 14 8 5 6 Gambling - Sports Tampering 3 2 0 6 Gambling - Sports Tampering 89 10 1 6 Prostitution 897 507 516 3	Stolen Property Offenses	14	9	2	0
Theft - Shoplifting 4,146 1,845 1,757 30 Theft From Building 4,632 532 0 0 Theft From Coin Machine 52 2 0 0 Theft From Motor Vehicle 4,194 170 97 2 Theft of Motor Vehicle Parts 2,556 18 0 0 Theft - All Other Larceny 3,374 325 787 9 Crimes Against Society 9,520 5,970 5,487 39 Drug/Narcotic Violations 9,520 5,970 5,487 39 Gambling - Betting/Wagering 10 7 7 3 Gambling - Operating/Promoting 14 8 5 6 Gambling - Equipment Violations 66 44 23 6 Gambling - Sports Tampering 3 2 0 6 Pornography/Obscene Material 897 507 516 3 Prostitution 897 507 516 3 Prostitution Assist	Theft - Pocket-picking	101	6	0	0
Theft From Building 4,632 532 0 0 Theft From Coin Machine 52 2 0 0 Theft From Motor Vehicle 4,194 170 97 2 Theft of Motor Vehicle Parts 2,556 18 0 0 Theft - All Other Larceny 3,374 325 787 9 Crimes Against Society Drug/Narcotic Violations 9,520 5,970 5,487 39 Drug/Narcotic Equipment Violations 5,306 3,627 2,211 90 Gambling - Betting/Wagering 10 7 7 3 Gambling - Operating/Promoting 14 8 5 6 Gambling - Equipment Violations 66 44 23 6 Gambling - Sports Tampering 3 2 0 6 Pornography/Obscene Material 897 507 516 3 Prostitution 897 507 516 3 Prostitution Assisting/Promoting 2 1	Theft - Purse Snatching	56	13	0	0
Theft From Coin Machine 52 2 0 0 Theft From Motor Vehicle 4,194 170 97 2 Theft of Motor Vehicle Parts 2,556 18 0 0 Theft - All Other Larceny 3,374 325 787 9 Crimes Against Society Drug/Narcotic Violations 9,520 5,970 5,487 390 Drug/Narcotic Equipment Violations 5,306 3,627 2,211 90 Gambling - Betting/Wagering 10 7 7 3 Gambling - Operating/Promoting 14 8 5 6 Gambling - Equipment Violations 66 44 23 6 Gambling - Sports Tampering 3 2 0 6 Pornography/Obscene Material 89 10 1 6 Prostitution 897 507 516 3 Prostitution Assisting/Promoting 2 1 19 6 Weapon Law Violations 1,049 809	Theft - Shoplifting	4,146	1,845	1,757	301
Theft From Motor Vehicle 4,194 170 97 2 Theft of Motor Vehicle Parts 2,556 18 0 0 Theft - All Other Larceny 3,374 325 787 9 Crimes Against Society Drug/Narcotic Violations 9,520 5,970 5,487 390 Drug/Narcotic Equipment Violations 5,306 3,627 2,211 90 Gambling - Betting/Wagering 10 7 7 3 Gambling - Operating/Promoting 14 8 5 6 Gambling - Equipment Violations 66 44 23 6 Gambling - Sports Tampering 3 2 0 6 Pornography/Obscene Material 89 10 1 6 Prostitution 897 507 516 3 Prostitution Assisting/Promoting 2 1 19 6 Weapon Law Violations 1,049 809 476 88	Theft From Building	4,632	532	0	0
Theft of Motor Vehicle Parts 2,556 18 0 0 Theft - All Other Larceny 3,374 325 787 9 Crimes Against Society Drug/Narcotic Violations 9,520 5,970 5,487 390 Drug/Narcotic Equipment Violations 5,306 3,627 2,211 90 Gambling - Betting/Wagering 10 7 7 5 Gambling - Operating/Promoting 14 8 5 6 Gambling - Equipment Violations 66 44 23 6 Gambling - Sports Tampering 3 2 0 6 Pornography/Obscene Material 89 10 1 6 Prostitution 897 507 516 3 Prostitution Assisting/Promoting 2 1 19 6 Weapon Law Violations 1,049 809 476 88	Theft From Coin Machine	52	2	0	0
Theft - All Other Larceny 3,374 325 787 9 Crimes Against Society Drug/Narcotic Violations 9,520 5,970 5,487 396 Drug/Narcotic Equipment Violations 5,306 3,627 2,211 96 Gambling - Betting/Wagering 10 7 7 3 Gambling - Operating/Promoting 14 8 5 6 Gambling - Equipment Violations 66 44 23 6 Gambling - Sports Tampering 3 2 0 6 Pornography/Obscene Material 89 10 1 6 Prostitution 897 507 516 3 Prostitution Assisting/Promoting 2 1 19 6 Weapon Law Violations 1,049 809 476 88	Theft From Motor Vehicle	4,194	170	97	21
Crimes Against Society 9,520 5,970 5,487 390 Drug/Narcotic Violations 9,520 5,970 5,487 390 Drug/Narcotic Equipment Violations 5,306 3,627 2,211 90 Gambling - Betting/Wagering 10 7 7 3 Gambling - Operating/Promoting 14 8 5 6 Gambling - Equipment Violations 66 44 23 6 Gambling - Sports Tampering 3 2 0 6 Pornography/Obscene Material 89 10 1 6 Prostitution 897 507 516 3 Prostitution Assisting/Promoting 2 1 19 6 Weapon Law Violations 1,049 809 476 88	Theft of Motor Vehicle Parts	2,556	18	0	0
Drug/Narcotic Violations 9,520 5,970 5,487 390 Drug/Narcotic Equipment Violations 5,306 3,627 2,211 90 Gambling - Betting/Wagering 10 7 7 3 Gambling - Operating/Promoting 14 8 5 6 Gambling - Equipment Violations 66 44 23 6 Gambling - Sports Tampering 3 2 0 6 Pornography/Obscene Material 89 10 1 6 Prostitution 897 507 516 3 Prostitution Assisting/Promoting 2 1 19 6 Weapon Law Violations 1,049 809 476 88	Theft - All Other Larceny	3,374	325	787	91
Drug/Narcotic Equipment Violations 5,306 3,627 2,211 90 Gambling - Betting/Wagering 10 7 7 3 Gambling - Operating/Promoting 14 8 5 6 Gambling - Equipment Violations 66 44 23 6 Gambling - Sports Tampering 3 2 0 6 Pornography/Obscene Material 89 10 1 6 Prostitution 897 507 516 3 Prostitution Assisting/Promoting 2 1 19 6 Weapon Law Violations 1,049 809 476 88	Crimes Against Society				
Gambling - Betting/Wagering 10 7 7 Gambling - Operating/Promoting 14 8 5 Gambling - Equipment Violations 66 44 23 Gambling - Sports Tampering 3 2 0 Pornography/Obscene Material 89 10 1 Prostitution 897 507 516 Prostitution Assisting/Promoting 2 1 19 Weapon Law Violations 1,049 809 476 88	Drug/Narcotic Violations	9,520	5,970	5,487	390
Gambling - Operating/Promoting 14 8 5 Gambling - Equipment Violations 66 44 23 Gambling - Sports Tampering 3 2 0 Pornography/Obscene Material 89 10 1 Prostitution 897 507 516 Prostitution Assisting/Promoting 2 1 19 Weapon Law Violations 1,049 809 476 88	Drug/Narcotic Equipment Violations	5,306	3,627	2,211	90
Gambling - Equipment Violations 66 44 23 6 Gambling - Sports Tampering 3 2 0 0 Pornography/Obscene Material 89 10 1 0 Prostitution 897 507 516 3 Prostitution Assisting/Promoting 2 1 19 0 Weapon Law Violations 1,049 809 476 88	Gambling - Betting/Wagering	10	7	7	3
Gambling - Sports Tampering 3 2 0 0 Pornography/Obscene Material 89 10 1 0 Prostitution 897 507 516 3 Prostitution Assisting/Promoting 2 1 19 0 Weapon Law Violations 1,049 809 476 86	Gambling - Operating/Promoting	14	8	5	0
Pornography/Obscene Material 89 10 1 0 Prostitution 897 507 516 3 Prostitution Assisting/Promoting 2 1 19 0 Weapon Law Violations 1,049 809 476 86	Gambling - Equipment Violations	66	44	23	6
Prostitution 897 507 516 3 Prostitution Assisting/Promoting 2 1 19 0 Weapon Law Violations 1,049 809 476 86	Gambling - Sports Tampering	3	2	0	0
Prostitution 897 507 516 3 Prostitution Assisting/Promoting 2 1 19 0 Weapon Law Violations 1,049 809 476 86	Pornography/Obscene Material	89	10	1	0
Weapon Law Violations 1,049 809 476 86	Prostitution	897	507	516	3
Weapon Law Violations 1,049 809 476 86	Prostitution Assisting/Promoting	2	1	19	0
Total Croup A Offences 99 E44 99 490 49 904	Weapon Law Violations	1,049	809	476	88
70tar Group A Orienses 82,341 28,436 18,361 2,123	Total Group A Offenses	82,541	28,436	18,361	2,122



New Hope Police Department - 2012

2011 Population Estimate	1,083
Offense Overview	
Offense Total	0
Number Cleared	0
Percent Cleared	0.00 %
Group A Crimes per 100,000 population	0.0
Arrest Overview	
Total Arrests	0
Adult Arrests	0
Juvenile Arrests	0
Unknown Age	0
Arrests per 100,000 population	0.0
Average number offenses/incident	0.00

Domestic Violence Victims		
Offense	Reported	Cleared
Murder	0	0
Aggravated Assault	0	0
Simple Assault	0	0
Intimidation	0	0
Stalking	0	0
Forcible Rape	0	0
Forcible Sodomy	0	0
Sexual Assault W/Object	0	0
Forcible Fondling	0	0
Incest	0	0
Statutory Rape	0	0
Kidnapping/Abduction	0	0
Total	0	0

TIBRS Group B Arrests		
Offense	Adult	Juvenile
Bad Checks	0	0
Curfew/Vagrancy	0	0
Disorderly Conduct	0	0
DUI	0	0
Drunkenness	0	0
Family-Non Violent	0	0
Liquor Law Violations	0	0
Peeping Tom	0	0
Runaway	0	0
Trespass	0	0
All Other Offenses	0	0
Total Group B	0	0

	Offer	ises	Arre	ests
TIBRS Group A Offenses	Reported	Cleared	Adult	Juvenile
Crimes Against Persons				
Murder	0	0	0	0
Negligent Manslaughter	0	0	0	O
Kidnapping/Abduction	0	0	0	O
Forcible Rape	0	0	0	C
Forcible Sodomy	0	0	0	c
Sexual Assault W/Object	0	0	0	c
Forcible Fondling	0	0	0	c
Incest	0	0	0	c
Statutory Rape	0	0	0	C
Aggravated Assault	0	0	0	C
Simple Assault	0	0	0	c
Intimidation	0	0	0	C
Stalking	0	0	0	c
Crimes Against Property				
Arson	0	0	0	C
Bribery	0	0	0	C
Burglary	0	0	0	C
Counterfeiting/Forgery	0	0	0	C
Destruction/Damage/Vandalism	0	0	0	C
Embezzlement	0	0	0	C
Extortion/Blackmail	0	0	0	C
Fraud - False Pretenses	0	0	0	C
Fraud - Credit Card/ATM	0	0	0	C
Fraud - Impersonation	0	0	0	c
Fraud - Welfare	0	0	0	c
Fraud - Wire	0	0	0	C
Motor Vehicle Theft	0	0	0	(
Robbery	0	0	0	C
Stolen Property Offenses	0	0	0	C
Theft - Pocket-picking	0	0	0	C
Theft - Purse Snatching	0	0	0	C
Theft - Shoplifting	0	0	0	C
Theft From Building	0	0	0	(
Theft From Coin Machine	0	0	0	C
Theft From Motor Vehicle	0	0	0	(
Theft of Motor Vehicle Parts	0	0	0	
Theft - All Other Larceny	0	0	0	C
Crimes Against Society				
Drug/Narcotic Violations	0	0	0	(
Drug/Narcotic Equipment Violations	0	0	0	C
Gambling - Betting/Wagering	0	0	0	(
Gambling - Operating/Promoting	0	0	0	C
Gambling - Equipment Violations	0	0	0	(
Gambling - Sports Tampering	0	0	0	(
Pornography/Obscene Material	0	0	0	(
Prostitution	0	0	0	(
Prostitution Assisting/Promoting	0	0	0	(
Weapon Law Violations	0	0	0	(
Total Group A Offenses	0	0	0	(



New Johnsonville Police Department - 2012

2011 Population Estimate	1,943
Offense Overview	
Offense Total	56
Number Cleared	42
Percent Cleared	75.00 %
Group A Crimes per 100,000 population	2,882.1
Arrest Overview	
Total Arrests	49
Adult Arrests	41
Juvenile Arrests	8
Unknown Age	0
Arrests per 100,000 population	2,521.9
Average number offenses/incident	1.06

Domestic Violence Victims		
Offense	Reported	Cleared
Murder	0	0
Aggravated Assault	0	0
Simple Assault	12	12
Intimidation	0	0
Stalking	0	0
Forcible Rape	0	0
Forcible Sodomy	0	0
Sexual Assault W/Object	0	0
Forcible Fondling	0	0
Incest	0	0
Statutory Rape	0	0
Kidnapping/Abduction	0	0
Total	12	12

TIBRS Group B Arrests		
Offense	Adult	Juvenile
Bad Checks	0	0
Curfew/Vagrancy	0	0
Disorderly Conduct	1	o
DUI	4	o
Drunkenness	2	o
Family-Non Violent	0	0
Liquor Law Violations	0	o
Peeping Tom	0	0
Runaway	0	0
Trespass	0	0
All Other Offenses	0	3
Total Group B	7	3

	Offenses		Arrests	
TIBRS Group A Offenses	Reported	Cleared	Adult	Juvenile
Crimes Against Persons				
Murder	0	0	0	0
Negligent Manslaughter	0	0	0	0
Kidnapping/Abduction	0	0	0	0
Forcible Rape	0	0	0	0
Forcible Sodomy	0	0	0	0
Sexual Assault W/Object	0	0	0	0
Forcible Fondling	0	0	0	0
Incest	0	0	0	0
Statutory Rape	0	0	0	0
Aggravated Assault	2	2	2	0
Simple Assault	14	13	11	2
Intimidation	1	1	1	0
Stalking	0	0	0	0
Crimes Against Property				
Arson	0	0	0	0
Bribery	0	0	0	0
Burglary	1	0	0	0
Counterfeiting/Forgery	0	0	0	0
Destruction/Damage/Vandalism	3	1	1	0
Embezzlement	0	0	0	0
Extortion/Blackmail	0	0	0	0
Fraud - False Pretenses	1	0	0	0
Fraud - Credit Card/ATM	2	0	0	0
Fraud - Impersonation	0	0	0	0
Fraud - Welfare	0	0	0	0
Fraud - Wire	0	0	0	0
Motor Vehicle Theft	0	0	0	0
Robbery	0	0	0	0
Stolen Property Offenses	0	0	0	0
Theft - Pocket-picking	0	0	0	0
Theft - Purse Snatching	0	0	0	0
Theft - Shoplifting	3	3	0	2
Theft From Building	4	1	1	0
Theft From Coin Machine	0	0	0	0
Theft From Motor Vehicle	0	0	0	0
Theft of Motor Vehicle Parts	0	0	0	0
Theft - All Other Larceny	5	1	1	0
Crimes Against Society				
Drug/Narcotic Violations	13	13	12	1
Drug/Narcotic Equipment Violations	6	6	4	0
Gambling - Betting/Wagering	0	0	0	0
Gambling - Operating/Promoting	0	0	0	0
Gambling - Equipment Violations	0	0	0	0
Gambling - Sports Tampering	0	0	0	0
Pornography/Obscene Material	0	0	0	0
Prostitution	0	0	0	0
Prostitution Assisting/Promoting	0	0	0	0
Weapon Law Violations	1	1	1	0
Total Group A Offenses	56	42	34	5



New Market Police Department - 2012

2011 Population Estimate	1,341
Offense Overview	
Offense Total	35
Number Cleared	34
Percent Cleared	97.14 %
Group A Crimes per 100,000 population	2,610.0
Arrest Overview	
Total Arrests	45
Adult Arrests	43
Juvenile Arrests	2
Unknown Age	0
Arrests per 100,000 population	3,355.7
Average number offenses/incident	1.21

Domestic Violence Victims		
Offense	Reported	Cleared
Murder	0	0
Aggravated Assault	0	0
Simple Assault	4	4
Intimidation	0	0
Stalking	0	0
Forcible Rape	0	0
Forcible Sodomy	0	0
Sexual Assault W/Object	0	0
Forcible Fondling	0	0
Incest	0	0
Statutory Rape	0	0
Kidnapping/Abduction	0	0
Total	4	4

TIBRS Group B Arrests		
Offense	Adult	Juvenile
Bad Checks	1	0
Curfew/Vagrancy	0	0
Disorderly Conduct	0	0
DUI	7	0
Drunkenness	1	0
Family-Non Violent	0	0
Liquor Law Violations	0	0
Peeping Tom	0	0
Runaway	0	1
Trespass	0	0
All Other Offenses	2	0
Total Group B	11	1

	Offer	nses	Arre	ests
TIBRS Group A Offenses	Reported	Cleared	Adult	Juvenile
Crimes Against Persons				
Murder	0	0	0	0
Negligent Manslaughter	0	0	0	0
Kidnapping/Abduction	0	0	0	0
Forcible Rape	0	0	0	0
Forcible Sodomy	0	0	0	0
Sexual Assault W/Object	0	0	0	0
Forcible Fondling	0	0	0	0
Incest	0	0	0	0
Statutory Rape	0	0	0	0
Aggravated Assault	0	0	0	0
Simple Assault	4	4	4	0
Intimidation	0	0	0	0
Stalking	0	0	0	0
Crimes Against Property				
Arson	0	0	0	0
Bribery		0	0	0
Burglary	2	1	3	0
Counterfeiting/Forgery	0	0	0	0
Destruction/Damage/Vandalism		0	0	0
Embezzlement		0	0	0
Extortion/Blackmail		0	0	0
Fraud - False Pretenses		0	0	0
Fraud - Credit Card/ATM		0	0	0
Fraud - Impersonation		0	0	0
Fraud - Welfare		0	0	0
Fraud - Wire		0	0	0
Motor Vehicle Theft				
Robbery	0 0	0	0	0
1				
Stolen Property Offenses	0	0	0	0
Theft - Pocket-picking Theft - Purse Snatching	0 0	0	0	0
		0	0	0
Theft - Shoplifting	2	2	2	0
Theft From Building	1	1	2	0
Theft From Coin Machine	0	0	0	0
Theft From Motor Vehicle	0	0	0	0
Theft of Motor Vehicle Parts	0	0	0	0
Theft - All Other Larceny Crimes Against Society	2	2	2	0
	40	40	4.5	0
Drug/Narcotic Violations	13	13	15	0
Drug/Narcotic Equipment Violations	9	9	3	0
Gambling - Betting/Wagering	0	0	0	0
Gambling - Operating/Promoting	0	0	0	0
Gambling - Equipment Violations	0	0	0	0
Gambling - Sports Tampering	0	0	0	0
Pornography/Obscene Material	1	1	0	1
Prostitution	0	0	0	0
Prostitution Assisting/Promoting	0	0	0	0
Weapon Law Violations	1	1	1	0
Total Group A Offenses	35	34	32	1



New Tazewell Police Department - 2012

2011 Population Estimate	3,034
Offense Overview	
Offense Total	111
Number Cleared	81
Percent Cleared	72.97 %
Group A Crimes per 100,000 population	3,658.5
Arrest Overview	
Total Arrests	102
Adult Arrests	101
Juvenile Arrests	1
Unknown Age	0
Arrests per 100,000 population	3,361.9
Average number offenses/incident	1.22

Domestic Violence Victims		
Offense	Reported	Cleared
Murder	0	0
Aggravated Assault	3	3
Simple Assault	8	8
Intimidation	0	0
Stalking	0	0
Forcible Rape	0	0
Forcible Sodomy	0	0
Sexual Assault W/Object	0	0
Forcible Fondling	0	0
Incest	0	0
Statutory Rape	0	0
Kidnapping/Abduction	1	1
Total	12	12

TIBRS Group B Arrests		
Offense	Adult	Juvenile
Bad Checks	0	0
Curfew/Vagrancy	0	0
Disorderly Conduct	0	0
DUI	17	0
Drunkenness	15	0
Family-Non Violent	0	0
Liquor Law Violations	0	0
Peeping Tom	0	0
Runaway	0	0
Trespass	1	0
All Other Offenses	0	0
Total Group B	33	0

Crimes Against Persons Murder 0 0 0 Murder 0 0 0 0 0 Kidnapping/Abduction 1 1 1 0 <		Offenses		Arrests	
Murder 0 0 0 Negligent Manslaughter 0 0 0 Kidnapping/Abduction 1 1 0 Forcible Rape 0 0 0 Forcible Sodomy 0 0 0 Sexual Assault W/Object 0 0 0 Forcible Fondling 0 0 0 Incest 0 0 0 Statutory Rape 0 0 0 Aggravated Assault 5 4 5 Simple Assault 12 11 8 Intimidation 0 0 0 Stalking 0 0 0 Crimes Against Property 0 0 0 Arson 0 0 0 0 Bribery 0 0 0 0 Burglary 0 0 0 0 Burglary 1 1 0 0 Counterfeiting	TIBRS Group A Offenses	Reported	Cleared	Adult	Juvenile
Negligent Manslaughter 0 0 0 Kidnapping/Abduction 1 1 0 Forcible Rape 0 0 0 Forcible Sodomy 0 0 0 Sexual Assault W/Object 0 0 0 Forcible Fondling 0 0 0 Incest 0 0 0 Statutory Rape 0 0 0 Aggravated Assault 5 4 5 Simple Assault 12 11 8 Intimidation 0 0 0 Stalking 0 0 0 Crimes Against Property 0 0 0 Arson 0 0 0 0 Bribery 0 0 0 0 Burglary 0 0 0 0 Counterfeiting/Forgery 1 1 0 0 Burglary 2 1 1 0 <t< th=""><th>Crimes Against Persons</th><th></th><th></th><th></th><th></th></t<>	Crimes Against Persons				
Kidnapping/Abduction 1 1 0 Forcible Rape 0 0 0 Forcible Sodomy 0 0 0 Sexual Assault W/Object 0 0 0 Forcible Fondling 0 0 0 Incest 0 0 0 Statutory Rape 0 0 0 Aggravated Assault 5 4 5 Simple Assault 12 11 8 Intimidation 0 0 0 Stalking 0 0 0 Crimes Against Property 0 0 0 Arson 0 0 0 0 Bribery 0 0 0 0 Burglary 0 0 0 0 Burglary 1 1 0 0 Counterfeiting/Forgery 1 1 0 0 Destruction/Damage/Vandalism 4 0 0	Murder	0	0	0	0
Forcible Rape Forcible Sodomy Sexual Assault W/Object Forcible Fondling O Crimes Against Property Arson Bribery Burglary Counterfeiting/Forgery Destruction/Damage/Vandalism Extortion/Blackmail Fraud - False Pretenses Fraud - Welfare Fraud - Wire Motor Vehicle Theft Robbery Stolen Property Offenses Theft - Pocket-picking O C O C O C O C O C O C O C O C O C O C	Negligent Manslaughter	0	0	0	0
Forcible Sodomy	Kidnapping/Abduction	1	1	0	0
Sexual Assault W/Object 0 0 0 Forcible Fondling 0 0 0 Incest 0 0 0 Statutory Rape 0 0 0 Aggravated Assault 5 4 5 Simple Assault 12 11 8 Intimidation 0 0 0 Stalking 0 0 0 Crimes Against Property 0 0 0 Arson 0 0 0 Bribery 0 0 0 Burglary 8 2 1 Counterfeiting/Forgery 1 1 0 Destruction/Damage/Vandalism 4 0 0 Embezzlement 2 1 1 Extortion/Blackmail 0 0 0 Fraud - False Pretenses 1 1 1 Fraud - Credit Card/ATM 0 0 0 Fraud - Welfare 0	Forcible Rape	0	0	0	0
Forcible Fondling	Forcible Sodomy	0	0	0	0
Incest	Sexual Assault W/Object	0	0	0	0
Statutory Rape 0 0 0 Aggravated Assault 5 4 5 Simple Assault 12 11 8 Intimidation 0 0 0 Stalking 0 0 0 Crimes Against Property 0 0 0 Bribery 0 0 0 Burglary 8 2 1 Counterfeiting/Forgery 1 1 0 Destruction/Damage/Vandalism 4 0 0 Embezzlement 2 1 1 Extortion/Blackmail 0 0 0 Fraud - False Pretenses 1 1 1 Fraud - Gredit Card/ATM 0 0 0 Fraud - Welfare 0 0 0 Fraud - Wire 0 0 0 Motor Vehicle Theft 0 0 0 Robbery 1 1 1 2 Stolen Property Offenses 1 0 0 Theft - Pocket-picking 0 <td< td=""><td>Forcible Fondling</td><td>0</td><td>0</td><td>0</td><td>0</td></td<>	Forcible Fondling	0	0	0	0
Aggravated Assault 5 4 5 Simple Assault 12 11 8 Intimidation 0 0 0 Stalking 0 0 0 Crimes Against Property 0 0 0 Arson 0 0 0 Bribery 0 0 0 Burglary 8 2 1 Counterfeiting/Forgery 1 1 0 Destruction/Damage/Vandalism 4 0 0 Embezzlement 2 1 1 Extortion/Blackmail 0 0 0 Fraud - False Pretenses 1 1 1 Fraud - Credit Card/ATM 0 0 0 Fraud - Impersonation 0 0 0 Fraud - Welfare 0 0 0 Fraud - Wire 0 0 0 Motor Vehicle Theft 0 0 0 Robbery 1 1 2 Stolen Property Offenses 1 0 0	Incest	0	0	0	0
Simple Assault 12 11 8 Intimidation 0 0 0 Stalking 0 0 0 Crimes Against Property 0 0 0 Bribery 0 0 0 Burglary 8 2 1 Counterfeiting/Forgery 1 1 0 Destruction/Damage/Vandalism 4 0 0 Embezzlement 2 1 1 Extortion/Blackmail 0 0 0 Fraud - False Pretenses 1 1 1 Fraud - Credit Card/ATM 0 0 0 Fraud - Welfare 0 0 0 Fraud - Welfare 0 0 0 Motor Vehicle Theft 0 0 0 Robbery 1 1 2 Stolen Property Offenses 1 0 0 Theft - Pocket-picking 0 0 0	Statutory Rape	0	0	0	0
Intimidation	Aggravated Assault	5	4	5	0
Stalking 0 0 0 Crimes Against Property 0 0 0 Arson 0 0 0 Bribery 0 0 0 Burglary 8 2 1 Counterfeiting/Forgery 1 1 0 Destruction/Damage/Vandalism 4 0 0 Embezzlement 2 1 1 Extortion/Blackmail 0 0 0 Fraud - False Pretenses 1 1 1 Fraud - Credit Card/ATM 0 0 0 Fraud - Impersonation 0 0 0 Fraud - Welfare 0 0 0 Fraud - Wire 0 0 0 Motor Vehicle Theft 0 0 0 Robbery 1 1 2 Stolen Property Offenses 1 0 0 Theft - Pocket-picking 0 0 0	Simple Assault	12	11	8	1
Crimes Against Property Arson 0 0 0 Bribery 0 0 0 Burglary 8 2 1 Counterfeiting/Forgery 1 1 0 Destruction/Damage/Vandalism 4 0 0 Embezzlement 2 1 1 Extortion/Blackmail 0 0 0 Fraud - False Pretenses 1 1 1 Fraud - Credit Card/ATM 0 0 0 Fraud - Impersonation 0 0 0 Fraud - Welfare 0 0 0 Fraud - Wire 0 0 0 Motor Vehicle Theft 0 0 0 Robbery 1 1 2 Stolen Property Offenses 1 0 0 Theft - Pocket-picking 0 0 0	Intimidation	0	0	0	0
Arson 0 0 0 Bribery 0 0 0 Burglary 8 2 1 Counterfeiting/Forgery 1 1 0 Destruction/Damage/Vandalism 4 0 0 Embezzlement 2 1 1 Extortion/Blackmail 0 0 0 Fraud - False Pretenses 1 1 1 Fraud - Credit Card/ATM 0 0 0 Fraud - Impersonation 0 0 0 Fraud - Welfare 0 0 0 Fraud - Wire 0 0 0 Motor Vehicle Theft 0 0 0 Robbery 1 1 2 Stolen Property Offenses 1 0 0 Theft - Pocket-picking 0 0 0	Stalking	0	0	0	0
Bribery 0 0 0 Burglary 8 2 1 Counterfeiting/Forgery 1 1 0 Destruction/Damage/Vandalism 4 0 0 Embezzlement 2 1 1 Extortion/Blackmail 0 0 0 Fraud - False Pretenses 1 1 1 Fraud - Credit Card/ATM 0 0 0 Fraud - Impersonation 0 0 0 Fraud - Welfare 0 0 0 Fraud - Wire 0 0 0 Motor Vehicle Theft 0 0 0 Robbery 1 1 2 Stolen Property Offenses 1 0 0 Theft - Pocket-picking 0 0 0	Crimes Against Property				
Burglary 8 2 1 Counterfeiting/Forgery 1 1 0 Destruction/Damage/Vandalism 4 0 0 Embezzlement 2 1 1 Extortion/Blackmail 0 0 0 Fraud - False Pretenses 1 1 1 Fraud - Credit Card/ATM 0 0 0 Fraud - Impersonation 0 0 0 Fraud - Welfare 0 0 0 Fraud - Wire 0 0 0 Motor Vehicle Theft 0 0 0 Robbery 1 1 2 Stolen Property Offenses 1 0 0 Theft - Pocket-picking 0 0 0		0	0	0	0
Counterfeiting/Forgery 1 1 0 Destruction/Damage/Vandalism 4 0 0 Embezzlement 2 1 1 Extortion/Blackmail 0 0 0 Fraud - False Pretenses 1 1 1 Fraud - Credit Card/ATM 0 0 0 Fraud - Impersonation 0 0 0 Fraud - Welfare 0 0 0 Fraud - Wire 0 0 0 Motor Vehicle Theft 0 0 0 Robbery 1 1 2 Stolen Property Offenses 1 0 0 Theft - Pocket-picking 0 0 0	Bribery	0	0	0	0
Counterfeiting/Forgery 1 1 0 Destruction/Damage/Vandalism 4 0 0 Embezzlement 2 1 1 Extortion/Blackmail 0 0 0 Fraud - False Pretenses 1 1 1 Fraud - Credit Card/ATM 0 0 0 Fraud - Impersonation 0 0 0 Fraud - Welfare 0 0 0 Fraud - Wire 0 0 0 Motor Vehicle Theft 0 0 0 Robbery 1 1 2 Stolen Property Offenses 1 0 0 Theft - Pocket-picking 0 0 0	Burglary	8	2	1	0
Embezzlement 2 1 1 Extortion/Blackmail 0 0 0 Fraud - False Pretenses 1 1 1 Fraud - Credit Card/ATM 0 0 0 Fraud - Impersonation 0 0 0 Fraud - Welfare 0 0 0 Fraud - Wire 0 0 0 Motor Vehicle Theft 0 0 0 Robbery 1 1 2 Stolen Property Offenses 1 0 0 Theft - Pocket-picking 0 0 0	= -	1	1	0	0
Embezzlement 2 1 1 Extortion/Blackmail 0 0 0 Fraud - False Pretenses 1 1 1 Fraud - Credit Card/ATM 0 0 0 Fraud - Impersonation 0 0 0 Fraud - Welfare 0 0 0 Fraud - Wire 0 0 0 Motor Vehicle Theft 0 0 0 Robbery 1 1 2 Stolen Property Offenses 1 0 0 Theft - Pocket-picking 0 0 0	• • •	4	0	0	0
Fraud - False Pretenses 1 1 1 Fraud - Credit Card/ATM 0 0 0 Fraud - Impersonation 0 0 0 Fraud - Welfare 0 0 0 Fraud - Wire 0 0 0 Motor Vehicle Theft 0 0 0 Robbery 1 1 2 Stolen Property Offenses 1 0 0 Theft - Pocket-picking 0 0 0	=	2	1	1	0
Fraud - Credit Card/ATM 0 0 0 Fraud - Impersonation 0 0 0 Fraud - Welfare 0 0 0 Fraud - Wire 0 0 0 Motor Vehicle Theft 0 0 0 Robbery 1 1 2 Stolen Property Offenses 1 0 0 Theft - Pocket-picking 0 0 0	Extortion/Blackmail	0	0	0	0
Fraud - Impersonation 0 0 0 Fraud - Welfare 0 0 0 Fraud - Wire 0 0 0 Motor Vehicle Theft 0 0 0 Robbery 1 1 2 Stolen Property Offenses 1 0 0 Theft - Pocket-picking 0 0 0	Fraud - False Pretenses	1	1	1	0
Fraud - Welfare 0 0 0 Fraud - Wire 0 0 0 Motor Vehicle Theft 0 0 0 Robbery 1 1 2 Stolen Property Offenses 1 0 0 Theft - Pocket-picking 0 0 0	Fraud - Credit Card/ATM	0	0	0	0
Fraud - Wire 0 0 0 Motor Vehicle Theft 0 0 0 Robbery 1 1 2 Stolen Property Offenses 1 0 0 Theft - Pocket-picking 0 0 0	Fraud - Impersonation	0	0	0	0
Motor Vehicle Theft 0 0 0 Robbery 1 1 2 Stolen Property Offenses 1 0 0 Theft - Pocket-picking 0 0 0	Fraud - Welfare	0	0	0	0
Robbery 1 1 2 Stolen Property Offenses 1 0 0 Theft - Pocket-picking 0 0 0	Fraud - Wire	0	0	0	0
Stolen Property Offenses 1 0 0 Theft - Pocket-picking 0 0	Motor Vehicle Theft	0	0	0	0
Stolen Property Offenses 1 0 0 Theft - Pocket-picking 0 0	Robbery	1	1	2	0
Theft - Pocket-picking 0 0	•	1	0		0
		0	0		0
THORE I GOOD CHARGING TO THE TOTAL CONTROL OF THE T	Theft - Purse Snatching	1	1	1	0
Theft - Shoplifting 24 18 17	•	24	18	17	0
Theft From Building 3 1 1	. •	3	1	1	0
Theft From Coin Machine	· ·		0	0	0
Theft From Motor Vehicle 3 0 0	Theft From Motor Vehicle	3	0	0	0
Theft of Motor Vehicle Parts 2 0 0	Theft of Motor Vehicle Parts		0	0	0
Theft - All Other Larceny 3 1 1	Theft - All Other Larceny				0
Crimes Against Society					
Drug/Narcotic Violations 17 17 17		17	17	17	0
Drug/Narcotic Equipment Violations 18 18 10	=	18	18		0
Gambling - Betting/Wagering 0 0 0	- · · ·				0
Gambling - Operating/Promoting 0 0 0					0
Gambling - Equipment Violations 0 0					0
Gambling - Sports Tampering 0 0 0	- ' '				0
Pornography/Obscene Material 0 0 0			_		0
Prostitution 0 0					0
Prostitution Assisting/Promoting 0 0 0					0
Weapon Law Violations 3 3 3	_				0
Total Group A Offenses 111 81 68	•				1



Newbern Police Department - 2012

2011 Population Estimate	3,302
Offense Overview	
Offense Total	278
Number Cleared	133
Percent Cleared	47.84 %
Group A Crimes per 100,000 population	8,419.1
Arrest Overview	
Total Arrests	284
Adult Arrests	242
Juvenile Arrests	42
Unknown Age	0
Arrests per 100,000 population	8,600.8
Average number offenses/incident	1.17

Domestic Violence Victims		
Offense	Reported	Cleared
Murder	0	0
Aggravated Assault	6	5
Simple Assault	46	39
Intimidation	4	4
Stalking	0	0
Forcible Rape	1	1
Forcible Sodomy	0	0
Sexual Assault W/Object	0	0
Forcible Fondling	0	0
Incest	0	0
Statutory Rape	0	0
Kidnapping/Abduction	1	0
Total	58	49

TIBRS Group B Arrests		
Offense	Adult	Juvenile
Bad Checks	51	0
Curfew/Vagrancy	0	3
Disorderly Conduct	6	6
DUI	20	0
Drunkenness	11	0
Family-Non Violent	0	0
Liquor Law Violations	3	4
Peeping Tom	0	0
Runaway	0	5
Trespass	2	0
All Other Offenses	55	2
Total Group B	148	20

	Offer	nses	Arre	ests
TIBRS Group A Offenses	Reported	Cleared	Adult	Juvenile
Crimes Against Persons				
Murder	0	0	0	0
Negligent Manslaughter	0	0	0	0
Kidnapping/Abduction	1	0	0	0
Forcible Rape	1	1	0	1
Forcible Sodomy	0	0	0	0
Sexual Assault W/Object	0	0	0	0
Forcible Fondling	0	0	0	0
Incest	0	0	0	C
Statutory Rape	0	0	0	C
Aggravated Assault	16	11	7	4
Simple Assault	68	54	39	9
Intimidation	6	6	4	1
Stalking	0	0	0	0
Crimes Against Property				
Arson	0	0	0	0
Bribery	0	0	0	0
Burglary	38	3	3	0
Counterfeiting/Forgery	2	1	1	0
Destruction/Damage/Vandalism	52	9	2	5
Embezzlement	1	0	0	0
Extortion/Blackmail	0	0	0	0
Fraud - False Pretenses	12	11	10	0
Fraud - Credit Card/ATM	1	1	0	0
Fraud - Impersonation	1	1	1	0
Fraud - Welfare	0	0	0	0
Fraud - Wire		0	0	0
Motor Vehicle Theft	1	1	1	0
Robbery	1	1	2	1
Stolen Property Offenses	0	0	0	0
Theft - Pocket-picking		0	0	0
Theft - Purse Snatching		0	0	0
Theft - Shoplifting	15	10	11	0
Theft From Building	9	1	1	0
Theft From Coin Machine		0	0	0
Theft From Motor Vehicle	8	0	0	0
Theft of Motor Vehicle Parts		0	0	0
Theft - All Other Larceny	24	2	2	0
Crimes Against Society				
Drug/Narcotic Violations	10	10	8	1
Drug/Narcotic Equipment Violations	6	6	0	0
Gambling - Betting/Wagering		1	0	0
Gambling - Operating/Promoting	0	0	0	0
Gambling - Equipment Violations		0	0	0
Gambling - Sports Tampering		0	0	0
Pornography/Obscene Material		0	0	
Prostitution		0	0	
Prostitution Assisting/Promoting		0	0	
Weapon Law Violations	3	3	2	
Total Group A Offenses	278	133	94	22
Total Group A Offenses	210	133	54	l 24



Newport Police Department - 2012

2011 Population Estimate	6,922
Offense Overview	
Offense Total	1,469
Number Cleared	603
Percent Cleared	41.05 %
Group A Crimes per 100,000 population	21,222.2
Arrest Overview	
Total Arrests	989
Adult Arrests	962
Juvenile Arrests	27
Unknown Age	0
Arrests per 100,000 population	14,287.8
Average number offenses/incident	1.09

Domestic Violence Victims		
Offense	Reported	Cleared
Murder	0	0
Aggravated Assault	19	13
Simple Assault	86	53
Intimidation	50	7
Stalking	1	0
Forcible Rape	0	0
Forcible Sodomy	0	0
Sexual Assault W/Object	0	0
Forcible Fondling	2	1
Incest	1	0
Statutory Rape	0	0
Kidnapping/Abduction	0	0
Total	159	74

TIBRS Group B Arrests		
Offense	Adult	Juvenile
Bad Checks	0	0
Curfew/Vagrancy	0	1
Disorderly Conduct	16	1
DUI	138	0
Drunkenness	85	0
Family-Non Violent	5	0
Liquor Law Violations	16	1
Peeping Tom	0	0
Runaway	0	2
Trespass	13	1
All Other Offenses	186	1
Total Group B	459	7

	Offenses		Arrests	
TIBRS Group A Offenses	Reported	Cleared	Adult	Juvenile
Crimes Against Persons				
Murder	0	0	0	0
Negligent Manslaughter	0	0	0	0
Kidnapping/Abduction	0	0	0	0
Forcible Rape	3	1	1	0
Forcible Sodomy	0	0	0	0
Sexual Assault W/Object	1	1	0	0
Forcible Fondling	7	2	2	0
Incest	1	0	0	0
Statutory Rape	0	0	0	0
Aggravated Assault	49	29	24	1
Simple Assault	172	83	62	3
Intimidation	106	11	7	1
Stalking	10	3	3	0
Crimes Against Property				
Arson	0	0	0	0
Bribery	0	0	0	0
Burglary	86	8	9	0
Counterfeiting/Forgery	39	7	6	0
Destruction/Damage/Vandalism	126	21	9	2
Embezzlement	10	7	7	0
Extortion/Blackmail	1	0	0	0
Fraud - False Pretenses	9	2	1	0
Fraud - Credit Card/ATM	24	7	9	0
Fraud - Impersonation	15	6	6	0
Fraud - Welfare	0	0	0	0
Fraud - Wire	4	0	0	0
Motor Vehicle Theft	24	3	1	0
Robbery	12	3	2	0
Stolen Property Offenses	0	0	0	0
Theft - Pocket-picking	0	0	0	0
Theft - Purse Snatching	3	2	2	0
Theft - Shoplifting	196	159	159	12
Theft From Building	194	48	39	1
Theft From Coin Machine	13	8	8	0
Theft From Motor Vehicle	90	9	8	0
Theft of Motor Vehicle Parts	16	1	3	0
Theft - All Other Larceny	86	17	14	0
Crimes Against Society				
Drug/Narcotic Violations	91	87	73	0
Drug/Narcotic Equipment Violations	68	65	40	0
Gambling - Betting/Wagering	0	0	0	0
Gambling - Operating/Promoting	0	0	0	0
Gambling - Equipment Violations	0	0	0	0
Gambling - Sports Tampering	0	0	0	0
Pornography/Obscene Material	1	1	1	0
Prostitution	0	0	0	0
Prostitution Assisting/Promoting	0	0	0	0
Weapon Law Violations	12	12	7	0
Total Group A Offenses	1,469	603	503	20



Niota Police Department - 2012

2011 Population Estimate	722
Offense Overview	
Offense Total	65
Number Cleared	10
Percent Cleared	15.38 %
Group A Crimes per 100,000 population	9,002.8
Arrest Overview	
Total Arrests	12
Adult Arrests	12
Juvenile Arrests	0
Unknown Age	0
Arrests per 100,000 population	1,662.0
Average number offenses/incident	1.12

Domestic Violence Victims		
Offense	Reported	Cleared
Murder	0	0
Aggravated Assault	0	0
Simple Assault	3	0
Intimidation	1	0
Stalking	0	0
Forcible Rape	0	0
Forcible Sodomy	0	0
Sexual Assault W/Object	0	0
Forcible Fondling	0	0
Incest	0	0
Statutory Rape	0	0
Kidnapping/Abduction	0	0
Total	4	0

TIBRS Group B Arrests		
Offense	Adult	Juvenile
Bad Checks	0	0
Curfew/Vagrancy	0	0
Disorderly Conduct	0	0
DUI	1	0
Drunkenness	0	0
Family-Non Violent	0	0
Liquor Law Violations	0	0
Peeping Tom	0	0
Runaway	0	0
Trespass	0	0
All Other Offenses	0	0
Total Group B	1	0

	Offenses		Arrests	
TIBRS Group A Offenses	Reported	Cleared	Adult	Juvenile
Crimes Against Persons				
Murder	0	0	0	0
Negligent Manslaughter	0	0	0	0
Kidnapping/Abduction	0	0	0	0
Forcible Rape	0	0	0	0
Forcible Sodomy	0	0	0	0
Sexual Assault W/Object	0	0	0	0
Forcible Fondling	0	0	0	0
Incest	0	0	0	0
Statutory Rape	0	0	0	0
Aggravated Assault	0	0	0	0
Simple Assault	6	0	0	0
Intimidation	3	1	1	0
Stalking	0	0	0	0
Crimes Against Property	O	0	O	0
Arson	0	0	0	0
		_		
Bribery	0	0	0	0
Burglary	8	0	0	0
Counterfeiting/Forgery	1	0	0	0
Destruction/Damage/Vandalism	9	0	0	0
Embezzlement	0	0	0	0
Extortion/Blackmail	0	0	0	0
Fraud - False Pretenses	1	0	0	0
Fraud - Credit Card/ATM	1	0	0	0
Fraud - Impersonation	0	0	0	0
Fraud - Welfare	0	0	0	0
Fraud - Wire	0	0	0	0
Motor Vehicle Theft	2	0	0	0
Robbery	0	0	0	0
Stolen Property Offenses	0	0	0	0
Theft - Pocket-picking	0	0	0	0
Theft - Purse Snatching	0	0	0	0
Theft - Shoplifting	6	4	4	0
Theft From Building	9	0	0	0
Theft From Coin Machine	0	0	0	0
Theft From Motor Vehicle	1	0	0	0
Theft of Motor Vehicle Parts	0	0	0	0
Theft - All Other Larceny	12	0	0	0
Crimes Against Society				
Drug/Narcotic Violations	3	2	3	0
Drug/Narcotic Equipment Violations	2	2	2	0
Gambling - Betting/Wagering	0	0	0	0
Gambling - Operating/Promoting	0	0	0	0
Gambling - Equipment Violations	0	0	0	0
Gambling - Sports Tampering	0	0	0	0
Pornography/Obscene Material	0	0	0	0
Prostitution	0	0	0	0
Prostitution Assisting/Promoting	0	0	0	0
Weapon Law Violations	1	1	1	0
Total Group A Offenses	65	10	11	0



Nolensville Police Department - 2012

2011 Population Estimate	6,036
Offense Overview	
Offense Total	88
Number Cleared	38
Percent Cleared	43.18 %
Group A Crimes per 100,000 population	1,457.9
Arrest Overview	
Total Arrests	57
Adult Arrests	50
Juvenile Arrests	7
Unknown Age	0
Arrests per 100,000 population	944.3
Average number offenses/incident	1.14

Domestic Violence Victims		
Offense	Reported	Cleared
Murder	0	0
Aggravated Assault	3	3
Simple Assault	7	7
Intimidation	0	0
Stalking	0	0
Forcible Rape	0	0
Forcible Sodomy	0	0
Sexual Assault W/Object	0	0
Forcible Fondling	0	0
Incest	0	0
Statutory Rape	0	0
Kidnapping/Abduction	0	0
Total	10	10

TIBRS Group B Arrests		
Offense	Adult	Juvenile
Bad Checks	0	0
Curfew/Vagrancy	0	0
Disorderly Conduct	0	0
DUI	10	0
Drunkenness	4	0
Family-Non Violent	0	0
Liquor Law Violations	2	2
Peeping Tom	0	0
Runaway	0	0
Trespass	0	0
All Other Offenses	8	0
Total Group B	24	2

	Offenses		Arrests	
TIBRS Group A Offenses	Reported	Cleared	Adult	Juvenile
Crimes Against Persons				
Murder	0	0	0	0
Negligent Manslaughter	0	0	0	0
Kidnapping/Abduction	0	0	0	0
Forcible Rape	0	0	0	0
Forcible Sodomy	0	0	0	0
Sexual Assault W/Object	0	0	0	0
Forcible Fondling	0	0	0	0
Incest	0	0	0	0
Statutory Rape	0	0	0	0
Aggravated Assault	3	3	3	0
Simple Assault	8	8	6	0
Intimidation	1	1	0	0
Stalking	0	0	0	0
Crimes Against Property				
Arson	0	0	0	0
Bribery	0	0	0	0
Burglary	3	0	0	0
Counterfeiting/Forgery	1	1	0	1
Destruction/Damage/Vandalism	11	2	0	3
Embezzlement	1	1	1	0
Extortion/Blackmail	0	0	0	0
Fraud - False Pretenses	0	0	0	0
Fraud - Credit Card/ATM	2	0	0	0
Fraud - Impersonation	_ 1	0	0	0
Fraud - Welfare	0	0	0	0
Fraud - Wire		0	0	0
Motor Vehicle Theft	1	0	0	0
Robbery	0	0	0	0
Stolen Property Offenses	0	0	0	0
Theft - Pocket-picking	0	0	0	0
Theft - Purse Snatching	0	0	0	0
Theft - Shoplifting	1	0	0	0
Theft From Building	7	0	0	0
Theft From Coin Machine	1	0	0	0
Theft From Motor Vehicle	9	0	0	0
Theft of Motor Vehicle Parts	3	0	0	0
Theft - All Other Larceny	13	3	0	0
Crimes Against Society				
Drug/Narcotic Violations	14	12	11	1
Drug/Narcotic Equipment Violations	7	7	5	0
Gambling - Betting/Wagering	0	0	0	
Gambling - Operating/Promoting	0	0	0	0
Gambling - Equipment Violations	0	0	0	0
Gambling - Sports Tampering	0	0	0	0
Pornography/Obscene Material	0	0	0	0
Prostitution	0	0	0	0
Prostitution Assisting/Promoting	0	0	0	0
Weapon Law Violations	0	0	0	0
Total Group A Offenses	88	38	26	5
Total Oroup A Orichses	l so	30	20	١



Norris Police Department - 2012

2011 Population Estimate	1,493
Offense Overview	
Offense Total	38
Number Cleared	3
Percent Cleared	7.89 %
Group A Crimes per 100,000 population	2,545.2
Arrest Overview	
Total Arrests	4
Adult Arrests	4
Juvenile Arrests	0
Unknown Age	0
Arrests per 100,000 population	267.9
Average number offenses/incident	1.23

Domestic Violence Victims		
Offense	Reported	Cleared
Murder	0	0
Aggravated Assault	0	0
Simple Assault	2	2
Intimidation	0	0
Stalking	0	0
Forcible Rape	0	0
Forcible Sodomy	0	0
Sexual Assault W/Object	0	0
Forcible Fondling	0	0
Incest	0	0
Statutory Rape	0	0
Kidnapping/Abduction	0	0
Total	2	2

TIBRS Group B Arrests		
Offense	Adult	Juvenile
Bad Checks	0	0
Curfew/Vagrancy	0	0
Disorderly Conduct	0	0
DUI	1	0
Drunkenness	0	0
Family-Non Violent	0	0
Liquor Law Violations	0	0
Peeping Tom	0	0
Runaway	0	0
Trespass	0	0
All Other Offenses	0	0
Total Group B	1	0

	Offenses		Arrests	
TIBRS Group A Offenses	Reported	Cleared	Adult	Juvenile
Crimes Against Persons				
Murder	0	0	0	0
Negligent Manslaughter	0	0	0	0
Kidnapping/Abduction	0	0	0	0
Forcible Rape	0	0	0	0
Forcible Sodomy	0	0	0	0
Sexual Assault W/Object	0	0	0	0
Forcible Fondling	0	0	0	0
Incest	0	0	0	0
Statutory Rape	0	0	0	0
Aggravated Assault	0	0	0	0
Simple Assault	3	2	2	0
Intimidation	2	0	0	0
Stalking	0	0	0	0
Crimes Against Property				
Arson	0	0	0	0
Bribery	0	0	0	0
Burglary	4	0	0	0
Counterfeiting/Forgery	0	0	0	0
Destruction/Damage/Vandalism	7	0	0	0
Embezzlement	0	0	0	0
Extortion/Blackmail	0	0	0	0
Fraud - False Pretenses	0	0	0	0
Fraud - Credit Card/ATM	1	0	0	0
Fraud - Impersonation	0	0	0	0
Fraud - Welfare	0	0	0	0
Fraud - Wire	0	0	0	0
Motor Vehicle Theft	0	0	0	0
Robbery	0	0	0	0
Stolen Property Offenses	0	0	0	0
Theft - Pocket-picking	0	0	0	0
Theft - Purse Snatching	0	0	0	0
Theft - Shoplifting	2	0	0	0
Theft From Building	1	0	0	0
Theft From Coin Machine	1	0	0	0
Theft From Motor Vehicle	5	0	0	0
Theft of Motor Vehicle Parts	1	0	0	0
Theft - All Other Larceny	11	1	1	0
Crimes Against Society				
Drug/Narcotic Violations	0	0	0	0
Drug/Narcotic Equipment Violations	0	0	0	0
Gambling - Betting/Wagering	0	0	0	0
Gambling - Operating/Promoting	0	0	0	0
Gambling - Equipment Violations	0	0	0	0
Gambling - Sports Tampering	0	0	0	0
Pornography/Obscene Material	0	0	0	0
Prostitution	0	0	0	0
Prostitution Assisting/Promoting		0	0	0
Weapon Law Violations	0	0	0	0
Total Group A Offenses	38	3	3	0
		_		·



Oak Ridge Police Department - 2012

2011 Population Estimate	29,351
Offense Overview	
Offense Total	2,319
Number Cleared	1,028
Percent Cleared	44.33 %
Group A Crimes per 100,000 population	7,900.9
Arrest Overview	
Total Arrests	1,207
Adult Arrests	1,081
Juvenile Arrests	126
Unknown Age	0
Arrests per 100,000 population	4,112.3
Average number offenses/incident	1.13

Domestic Violence Victims		
Offense	Reported	Cleared
Murder	0	0
Aggravated Assault	13	12
Simple Assault	199	141
Intimidation	13	9
Stalking	2	2
Forcible Rape	1	0
Forcible Sodomy	3	1
Sexual Assault W/Object	1	0
Forcible Fondling	3	0
Incest	0	0
Statutory Rape	0	0
Kidnapping/Abduction	1	1
Total	236	166

TIBRS Group B Arrests		
Offense	Adult	Juvenile
Bad Checks	0	0
Curfew/Vagrancy	0	o
Disorderly Conduct	23	12
DUI	65	o
Drunkenness	96	o
Family-Non Violent	6	0
Liquor Law Violations	7	2
Peeping Tom	0	0
Runaway	0	13
Trespass	43	5
All Other Offenses	55	14
Total Group B	295	46

	Offenses		Arrests	
TIBRS Group A Offenses	Reported	Cleared	Adult	Juvenile
Crimes Against Persons				
Murder	1	1	1	0
Negligent Manslaughter	1	0	0	0
Kidnapping/Abduction	3	3	3	0
Forcible Rape	8	0	0	0
Forcible Sodomy	3	1	0	0
Sexual Assault W/Object	1	0	0	0
Forcible Fondling	12	3	1	0
Incest	0	0	0	0
Statutory Rape	4	0	0	0
Aggravated Assault	55	41	35	1
Simple Assault	338	207	139	27
Intimidation	32	18	10	0
Stalking	4	2	1	0
Crimes Against Property				
Arson	5	1	0	4
Bribery	0	0	0	0
Burglary	215	21	16	4
Counterfeiting/Forgery	64	38	32	0
Destruction/Damage/Vandalism	176	25	12	2
Embezzlement	19	16	19	0
Extortion/Blackmail	0	0	0	0
Fraud - False Pretenses	60	28	10	0
Fraud - Credit Card/ATM	126	28	11	1
Fraud - Impersonation	34	17	12	0
Fraud - Welfare	0	0	0	0
Fraud - Wire	3	2	2	0
Motor Vehicle Theft	64	16	11	1
Robbery	21	4	5	1
Stolen Property Offenses	34	31	18	1
Theft - Pocket-picking	2	0	0	0
Theft - Purse Snatching	0	0	0	0
Theft - Shoplifting	161	156	154	10
Theft From Building	272	75	59	6
Theft From Coin Machine	5	1	1	0
Theft From Motor Vehicle	123	13	9	4
Theft of Motor Vehicle Parts	51	2	1	0
Theft - All Other Larceny	146	24	27	0
Crimes Against Society				
Drug/Narcotic Violations	166	154	151	12
Drug/Narcotic Equipment Violations	88	82	37	2
Gambling - Betting/Wagering	0	0	0	0
Gambling - Operating/Promoting	0	0	0	0
Gambling - Equipment Violations	0	0	0	0
Gambling - Sports Tampering	0	0	0	0
Pornography/Obscene Material	3	1	0	3
Prostitution	1	0	0	0
Prostitution Assisting/Promoting	0	0	0	0
Weapon Law Violations	18	17	9	1
Total Group A Offenses	2,319	1,028	786	80



Oakland Police Department - 2012

2011 Population Estimate	6,640
Offense Overview	
Offense Total	161
Number Cleared	70
Percent Cleared	43.48 %
Group A Crimes per 100,000 population	2,424.7
Arrest Overview	
Total Arrests	143
Adult Arrests	129
Juvenile Arrests	14
Unknown Age	0
Arrests per 100,000 population	2,153.6
Average number offenses/incident	1.06

Domestic Violence Victims		
Offense	Reported	Cleared
Murder	0	0
Aggravated Assault	0	0
Simple Assault	26	19
Intimidation	0	0
Stalking	0	0
Forcible Rape	0	0
Forcible Sodomy	0	0
Sexual Assault W/Object	0	0
Forcible Fondling	0	0
Incest	0	0
Statutory Rape	0	0
Kidnapping/Abduction	0	0
Total	26	19

TIBRS Group B Arrests		
Offense	Adult	Juvenile
Bad Checks	1	0
Curfew/Vagrancy	0	0
Disorderly Conduct	2	0
DUI	49	0
Drunkenness	4	0
Family-Non Violent	0	0
Liquor Law Violations	2	1
Peeping Tom	0	0
Runaway	0	1
Trespass	1	0
All Other Offenses	10	1
Total Group B	69	3

	Offenses		Arrests	
TIBRS Group A Offenses	Reported	Cleared	Adult	Juvenile
Crimes Against Persons				
Murder	1	0	0	0
Negligent Manslaughter	0	0	0	0
Kidnapping/Abduction	0	0	0	0
Forcible Rape	0	0	0	0
Forcible Sodomy	0	0	0	0
Sexual Assault W/Object	0	0	0	0
Forcible Fondling	0	0	0	0
Incest	0	0	0	0
Statutory Rape	0	0	0	0
Aggravated Assault	3	2	1	0
Simple Assault	32	20	19	0
Intimidation	0	0	0	0
Stalking	0	0	0	0
Crimes Against Property				
Arson	0	0	0	0
Bribery	0	0	0	0
Burglary	8	1	1	1
Counterfeiting/Forgery	1	0	0	0
Destruction/Damage/Vandalism	14	0	0	0
Embezzlement	1	0	0	0
Extortion/Blackmail	0	0	0	0
Fraud - False Pretenses	0	0	0	0
Fraud - Credit Card/ATM	7	1	0	1
Fraud - Impersonation	1	0	0	0
Fraud - Welfare	0	0	0	0
Fraud - Wire	0	0	0	0
Motor Vehicle Theft	1	0	0	0
Robbery	2	1	1	0
Stolen Property Offenses	0	0	0	0
Theft - Pocket-picking	2	0	0	0
Theft - Purse Snatching	1	0	0	0
Theft - Shoplifting	21	19	19	6
Theft From Building	3	0	0	0
Theft From Coin Machine	0	0	0	0
Theft From Motor Vehicle	19	0	0	0
Theft of Motor Vehicle Parts	0	0	0	0
Theft - All Other Larceny	20	3	3	1
Crimes Against Society				
Drug/Narcotic Violations	14	14	14	0
Drug/Narcotic Equipment Violations	10	9	2	2
Gambling - Betting/Wagering	0	0	0	0
Gambling - Operating/Promoting		0	0	0
Gambling - Equipment Violations		0	0	0
Gambling - Sports Tampering		0	0	0
Pornography/Obscene Material		0	0	0
Prostitution		0	0	0
Prostitution Assisting/Promoting		0	0	0
Weapon Law Violations		0	0	0
Total Group A Offenses	161	70	60	11
Total Group A Offenses	101	,,,	60	"



Obion Police Department - 2012

2011 Population Estimate	1,118
Offense Overview	
Offense Total	56
Number Cleared	44
Percent Cleared	78.57 %
Group A Crimes per 100,000 population	5,008.9
Arrest Overview	
Total Arrests	53
Adult Arrests	47
Juvenile Arrests	6
Unknown Age	0
Arrests per 100,000 population	4,740.6
Average number offenses/incident	1.14

Domestic Violence Victims		
Offense	Reported	Cleared
Murder	0	0
Aggravated Assault	2	2
Simple Assault	5	5
Intimidation	2	2
Stalking	0	0
Forcible Rape	0	0
Forcible Sodomy	0	0
Sexual Assault W/Object	0	0
Forcible Fondling	0	0
Incest	0	0
Statutory Rape	2	2
Kidnapping/Abduction	0	0
Total	11	11

TIBRS Group B Arrests		
Offense	Adult	Juvenile
Bad Checks	0	0
Curfew/Vagrancy	0	0
Disorderly Conduct	3	0
DUI	8	0
Drunkenness	0	0
Family-Non Violent	0	0
Liquor Law Violations	1	1
Peeping Tom	0	0
Runaway	0	0
Trespass	0	0
All Other Offenses	4	0
Total Group B	16	1

	Offer	nses	Arre	ests
TIBRS Group A Offenses	Reported	Cleared	Adult	Juvenile
Crimes Against Persons				
Murder	0	0	0	0
Negligent Manslaughter	0	0	0	C
Kidnapping/Abduction	0	0	0	C
Forcible Rape	0	0	0	C
Forcible Sodomy	0	0	0	C
Sexual Assault W/Object	0	0	0	O
Forcible Fondling	0	0	0	C
Incest	0	0	0	C
Statutory Rape	2	2	2	c
Aggravated Assault	4	4	2	C
Simple Assault	11	11	10	2
Intimidation	2	2	1	O
Stalking	0	0	0	O
Crimes Against Property				
Arson	0	0	0	C
Bribery	0	0	0	0
Burglary	1	1	0	1
Counterfeiting/Forgery	0	0	0	0
Destruction/Damage/Vandalism	8	4	2	0
Embezzlement	0	0	0	0
Extortion/Blackmail	0	0	0	0
Fraud - False Pretenses	0	0	0	0
Fraud - Credit Card/ATM	6	6	6	0
Fraud - Impersonation	0	0	0	0
Fraud - Welfare	0	0	0	0
Fraud - Wire	0	0	0	0
Motor Vehicle Theft	0	0	0	0
Robbery	0	0	0	0
Stolen Property Offenses	0	0	0	0
Theft - Pocket-picking	0	0	0	0
Theft - Purse Snatching	0	0	0	0
Theft - Shoplifting	0	0	0	0
Theft From Building	7	4	2	1
Theft From Coin Machine	0	0	0	C
Theft From Motor Vehicle	2	1	0	O
Theft of Motor Vehicle Parts	1	0	0	C
Theft - All Other Larceny	3	0	0	O
Crimes Against Society				
Drug/Narcotic Violations	7	7	4	1
Drug/Narcotic Equipment Violations	2	2	2	C
Gambling - Betting/Wagering	0	0	0	C
Gambling - Operating/Promoting	0	0	0	C
Gambling - Equipment Violations	0	0	0	C
Gambling - Sports Tampering	0	0	0	C
Pornography/Obscene Material	0	0	0	C
Prostitution	0	0	0	C
Prostitution Assisting/Promoting	0	0	0	C
Weapon Law Violations	0	0	0	C
Total Group A Offenses	56	44	31	5



Data appears low for 2012. Check www.tncrimeonline.com for updates.

Oliver Springs Police Department - 2012

2011 Population Estimate	3,228
Offense Overview	
Offense Total	372
Number Cleared	318
Percent Cleared	85.48 %
Group A Crimes per 100,000 population	11,524.2
Arrest Overview	
Total Arrests	477
Adult Arrests	447
Juvenile Arrests	30
Unknown Age	0
Arrests per 100,000 population	14,777.0
Average number offenses/incident	1.22

Domestic Violence Victims		
Offense	Reported	Cleared
Murder	0	0
Aggravated Assault	6	6
Simple Assault	19	19
Intimidation	0	0
Stalking	0	0
Forcible Rape	0	0
Forcible Sodomy	0	0
Sexual Assault W/Object	0	0
Forcible Fondling	0	0
Incest	0	0
Statutory Rape	0	0
Kidnapping/Abduction	1	1
Total	26	26

TIBRS Group B Arrests		
Offense	Adult	Juvenile
Bad Checks	3	0
Curfew/Vagrancy	0	0
Disorderly Conduct	1	6
DUI	37	0
Drunkenness	4	0
Family-Non Violent	1	0
Liquor Law Violations	2	1
Peeping Tom	0	0
Runaway	0	9
Trespass	1	0
All Other Offenses	202	1
Total Group B	251	17

	Offer	nses	Arre	ests
TIBRS Group A Offenses	Reported	Cleared	Adult	Juvenile
Crimes Against Persons				
Murder	0	0	0	0
Negligent Manslaughter	0	0	0	0
Kidnapping/Abduction	1	1	0	0
Forcible Rape	0	0	0	0
Forcible Sodomy	0	0	0	0
Sexual Assault W/Object	0	0	0	0
Forcible Fondling	0	0	0	0
Incest	0	0	0	0
Statutory Rape	0	0	0	0
Aggravated Assault	8	8	4	1
Simple Assault	31	31	19	3
Intimidation	1	1	0	0
Stalking	1	1	0	0
Crimes Against Property				
Arson	0	0	0	0
Bribery	0	0	0	0
Burglary	20	8	2	0
Counterfeiting/Forgery	13	12	1	0
Destruction/Damage/Vandalism	17	13	2	0
Embezzlement	0	0	0	0
Extortion/Blackmail	0	0	0	0
Fraud - False Pretenses	0	0	0	0
Fraud - Credit Card/ATM	9	6	1	0
Fraud - Impersonation	1	1	1	0
Fraud - Welfare	0	0	0	0
Fraud - Wire	0	0	0	0
Motor Vehicle Theft	10	5	2	0
Robbery	0	0	0	0
Stolen Property Offenses	0	0	0	0
Theft - Pocket-picking	0	0	0	0
Theft - Purse Snatching		0	0	0
Theft - Shoplifting	18	18	16	0
Theft From Building	50	27	9	2
Theft From Coin Machine	0	0	0	0
Theft From Motor Vehicle	11	7	4	0
Theft of Motor Vehicle Parts	2	1	1	0
Theft - All Other Larceny	2	1	1	0
Crimes Against Society				
Drug/Narcotic Violations	127	127	118	2
Drug/Narcotic Equipment Violations	45	45	13	0
Gambling - Betting/Wagering	0	0	0	0
Gambling - Operating/Promoting	0	0	0	0
Gambling - Equipment Violations	0	0	0	0
Gambling - Sports Tampering	0	0	0	0
Pornography/Obscene Material		1	0	5
Prostitution	0	0	0	0
Prostitution Assisting/Promoting		0	0	0
Weapon Law Violations	4	4	2	
Total Group A Offenses	372	318	196	
rotal Group A Officiacs	312	310	190	13



Oneida Police Department - 2012

2011 Population Estimate	3,734
Offense Overview	
Offense Total	557
Number Cleared	331
Percent Cleared	59.43 %
Group A Crimes per 100,000 population	14,917.0
Arrest Overview	
Total Arrests	392
Adult Arrests	360
Juvenile Arrests	32
Unknown Age	0
Arrests per 100,000 population	10,498.1
Average number offenses/incident	1.25

Domestic Violence Victims		
Offense	Reported	Cleared
Murder	0	0
Aggravated Assault	11	9
Simple Assault	39	27
Intimidation	19	5
Stalking	2	1
Forcible Rape	1	1
Forcible Sodomy	0	0
Sexual Assault W/Object	0	0
Forcible Fondling	0	0
Incest	0	0
Statutory Rape	0	0
Kidnapping/Abduction	3	3
Total	75	46

TIBRS Group B Arrests		
Offense	Adult	Juvenile
Bad Checks	2	0
Curfew/Vagrancy	0	0
Disorderly Conduct	3	5
DUI	24	0
Drunkenness	22	0
Family-Non Violent	1	0
Liquor Law Violations	26	4
Peeping Tom	0	0
Runaway	0	2
Trespass	15	0
All Other Offenses	12	1
Total Group B	105	12

	Offenses		Arrests	
TIBRS Group A Offenses	Reported	Cleared	Adult	Juvenile
Crimes Against Persons				
Murder	0	0	0	0
Negligent Manslaughter	0	0	0	0
Kidnapping/Abduction	4	3	2	0
Forcible Rape	2	2	1	1
Forcible Sodomy	0	0	0	0
Sexual Assault W/Object	0	0	0	0
Forcible Fondling	0	0	0	0
Incest	0	0	0	0
Statutory Rape	0	0	0	0
Aggravated Assault	19	15	9	2
Simple Assault	57	39	16	4
Intimidation	41	9	6	1
Stalking	7	1	0	0
Crimes Against Property				
Arson	1	1	1	0
Bribery	0	0	0	0
Burglary	33	11	7	4
Counterfeiting/Forgery	6	4	2	0
Destruction/Damage/Vandalism	56	11	5	2
Embezzlement	4	4	4	0
Extortion/Blackmail	0	0	0	0
Fraud - False Pretenses	16	11	12	0
Fraud - Credit Card/ATM	5	4	2	0
Fraud - Impersonation	2	1	0	0
Fraud - Welfare	0	0	0	0
Fraud - Wire	5	5	0	0
Motor Vehicle Theft	3	2	1	0
Robbery	1	0	0	0
Stolen Property Offenses	0	0	0	0
Theft - Pocket-picking	0	0	0	0
Theft - Purse Snatching	0	0	0	0
Theft - Shoplifting	61	56	63	2
Theft From Building	29	9	9	2
Theft From Coin Machine	5	1	2	0
Theft From Motor Vehicle	34	3	4	0
Theft of Motor Vehicle Parts	3	0	0	0
Theft - All Other Larceny	28	5	6	0
Crimes Against Society				
Drug/Narcotic Violations	85	85	82	1
Drug/Narcotic Equipment Violations	46	46	20	1
Gambling - Betting/Wagering	0	0	0	0
Gambling - Operating/Promoting	0	0	0	0
Gambling - Equipment Violations	0	0	0	0
Gambling - Sports Tampering	0	0	0	0
Pornography/Obscene Material	0	0	0	0
Prostitution	0	0	0	0
Prostitution Assisting/Promoting	0	0	0	0
Weapon Law Violations	4	3	1	0
Total Group A Offenses	557	331	255	20



Paris Police Department - 2012

2011 Population Estimate	10,162
Offense Overview	
Offense Total	1,124
Number Cleared	559
Percent Cleared	49.73 %
Group A Crimes per 100,000 population	11,060.8
Arrest Overview	
Total Arrests	718
Adult Arrests	654
Juvenile Arrests	64
Unknown Age	0
Arrests per 100,000 population	7,065.5
Average number offenses/incident	1.12

Domestic Violence Victims		
Offense	Reported	Cleared
Murder	0	0
Aggravated Assault	19	18
Simple Assault	84	59
Intimidation	3	2
Stalking	1	1
Forcible Rape	1	1
Forcible Sodomy	0	0
Sexual Assault W/Object	0	0
Forcible Fondling	0	0
Incest	0	0
Statutory Rape	0	0
Kidnapping/Abduction	0	0
Total	108	81

TIBRS Group B Arrests		
Offense	Adult	Juvenile
Bad Checks	0	0
Curfew/Vagrancy	0	3
Disorderly Conduct	9	6
DUI	42	1
Drunkenness	55	0
Family-Non Violent	2	0
Liquor Law Violations	16	5
Peeping Tom	0	0
Runaway	0	10
Trespass	17	0
All Other Offenses	46	1
Total Group B	187	26

	Offenses		Arrests	
TIBRS Group A Offenses	Reported	Cleared	Adult	Juvenile
Crimes Against Persons				
Murder	0	0	0	0
Negligent Manslaughter	0	0	0	0
Kidnapping/Abduction	0	0	0	0
Forcible Rape	1	1	1	0
Forcible Sodomy	0	0	0	0
Sexual Assault W/Object	0	0	0	0
Forcible Fondling	2	1	0	0
Incest	0	0	0	0
Statutory Rape	1	1	1	0
Aggravated Assault	47	40	32	3
Simple Assault	122	82	69	7
Intimidation	10	3	3	0
Stalking	2	2	1	0
Crimes Against Property				
Arson	0	0	0	0
Bribery	0	0	0	0
Burglary	152	24	23	2
Counterfeiting/Forgery	9	6	6	0
Destruction/Damage/Vandalism	84	5	3	6
Embezzlement	7	6	8	0
Extortion/Blackmail	0	0	0	0
Fraud - False Pretenses	21	15	7	1
Fraud - Credit Card/ATM	8	2	2	0
Fraud - Impersonation	5	3	3	0
Fraud - Welfare	0	0	0	0
Fraud - Wire	0	0	0	0
Motor Vehicle Theft	11	7	8	0
Robbery	11	5	6	0
Stolen Property Offenses	1	0	0	0
Theft - Pocket-picking	0	0	0	0
Theft - Purse Snatching	0	0	0	0
Theft - Shoplifting	101	78	76	9
Theft From Building	65	7	4	0
Theft From Coin Machine	0	0	0	0
Theft From Motor Vehicle	95	12	9	0
Theft of Motor Vehicle Parts	22	0	0	0
Theft - All Other Larceny	94	6	5	1
Crimes Against Society				
Drug/Narcotic Violations	155	155	138	5
Drug/Narcotic Equipment Violations	88	88	59	2
Gambling - Betting/Wagering	0	0	0	0
Gambling - Operating/Promoting	0	0	0	0
Gambling - Equipment Violations	0	0	0	0
Gambling - Sports Tampering	0	0	0	0
Pornography/Obscene Material	0	0	0	0
Prostitution	0	0	0	0
Prostitution Assisting/Promoting	0	0	0	0
Weapon Law Violations	10	10	3	2
Total Group A Offenses	1,124	559	467	38



Parsons Police Department - 2012

2011 Population Estimate	2,359
Offense Overview	
Offense Total	91
Number Cleared	43
Percent Cleared	47.25 %
Group A Crimes per 100,000 population	3,857.6
Arrest Overview	
Total Arrests	69
Adult Arrests	65
Juvenile Arrests	4
Unknown Age	0
Arrests per 100,000 population	2,925.0
Average number offenses/incident	1.10

Domestic Violence Victims		
Offense	Reported	Cleared
Murder	0	0
Aggravated Assault	3	2
Simple Assault	9	7
Intimidation	0	0
Stalking	0	0
Forcible Rape	0	0
Forcible Sodomy	0	0
Sexual Assault W/Object	0	0
Forcible Fondling	0	0
Incest	0	0
Statutory Rape	0	0
Kidnapping/Abduction	0	0
Total	12	9

TIBRS Group B Arrests		
Offense	Adult	Juvenile
Bad Checks	0	0
Curfew/Vagrancy	0	0
Disorderly Conduct	6	0
DUI	9	0
Drunkenness	10	0
Family-Non Violent	0	0
Liquor Law Violations	0	0
Peeping Tom	0	0
Runaway	0	0
Trespass	0	0
All Other Offenses	5	1
Total Group B	30	1

Offenses		Arrests		
TIBRS Group A Offenses	Reported	Cleared	Adult	Juvenile
Crimes Against Persons				
Murder	0	0	0	0
Negligent Manslaughter	0	0	0	0
Kidnapping/Abduction	0	0	0	0
Forcible Rape	0	0	0	0
Forcible Sodomy	0	0	0	0
Sexual Assault W/Object	0	0	0	0
Forcible Fondling	0	0	0	0
Incest	0	0	0	C
Statutory Rape	0	0	0	C
Aggravated Assault	5	2	3	0
Simple Assault	14	11	11	0
Intimidation	2	0	0	0
Stalking	1	0	0	0
Crimes Against Property				
Arson	0	0	0	0
Bribery	0	0	0	0
Burglary	11	1	1	0
Counterfeiting/Forgery	5	4	4	0
Destruction/Damage/Vandalism	9	1	0	0
Embezzlement	0	0	0	0
Extortion/Blackmail	0	0	0	0
Fraud - False Pretenses	3	2	0	0
Fraud - Credit Card/ATM	1	0	0	0
Fraud - Impersonation	0	0	0	0
Fraud - Welfare	0	0	0	0
Fraud - Wire		0	0	0
Motor Vehicle Theft	3	2	1	1
Robbery		0	0	0
Stolen Property Offenses	1	1	1	0
Theft - Pocket-picking	0	0	0	0
Theft - Purse Snatching		0	0	0
Theft - Shoplifting	12	9	9	0
Theft From Building	1	1	0	0
Theft From Coin Machine	0	0	0	0
Theft From Motor Vehicle	11	1	0	1
Theft of Motor Vehicle Parts	2	0	0	
Theft - All Other Larceny	5	3	2	1
Crimes Against Society				
Drug/Narcotic Violations	3	3	3	0
Drug/Narcotic Equipment Violations		1	0	0
Gambling - Betting/Wagering	0	0	0	0
Gambling - Operating/Promoting		0	0	0
Gambling - Equipment Violations		0	0	0
Gambling - Sports Tampering		0	0	0
Pornography/Obscene Material		0	0	
Prostitution		0	0	
Prostitution Assisting/Promoting		0	0	
Weapon Law Violations		1	0	
Total Group A Offenses	91	43	35	3
Total Group A Offenses	91	43	33	١ ٠



Petersburg Police Department - 2012

2011 Population Estimate	545
Offense Overview	
Offense Total	24
Number Cleared	6
Percent Cleared	25.00 %
Group A Crimes per 100,000 population	4,403.7
Arrest Overview	
Total Arrests	11
Adult Arrests	5
Juvenile Arrests	6
Unknown Age	0
Arrests per 100,000 population	2,018.3
Average number offenses/incident	1.20

Domestic Violence Victims		
Offense	Reported	Cleared
Murder	0	0
Aggravated Assault	0	0
Simple Assault	2	1
Intimidation	4	0
Stalking	0	0
Forcible Rape	0	0
Forcible Sodomy	0	0
Sexual Assault W/Object	0	0
Forcible Fondling	0	0
Incest	0	0
Statutory Rape	0	0
Kidnapping/Abduction	0	0
Total	6	1

TIBRS Group B Arrests		
Offense	Adult	Juvenile
Bad Checks	0	0
Curfew/Vagrancy	0	0
Disorderly Conduct	0	4
DUI	0	0
Drunkenness	1	0
Family-Non Violent	0	0
Liquor Law Violations	0	0
Peeping Tom	0	0
Runaway	0	0
Trespass	0	0
All Other Offenses	0	0
Total Group B	1	4

	Offenses		Arrests	
TIBRS Group A Offenses	Reported	Cleared	Adult	Juvenile
Crimes Against Persons				
Murder	0	0	0	0
Negligent Manslaughter	0	0	0	0
Kidnapping/Abduction	0	0	0	0
Forcible Rape	0	0	0	0
Forcible Sodomy	0	0	0	0
Sexual Assault W/Object	0	0	0	0
Forcible Fondling	0	0	0	0
Incest	0	0	0	0
Statutory Rape	0	0	0	0
Aggravated Assault	0	0	0	0
Simple Assault	3	1	1	0
Intimidation	9	0	0	0
Stalking	0	0	0	0
Crimes Against Property				
Arson	0	0	0	0
Bribery	0	0	0	0
Burglary	2	2	2	0
Counterfeiting/Forgery	0	0	0	0
Destruction/Damage/Vandalism	4	1	0	2
Embezzlement	0	0	0	0
Extortion/Blackmail	0	0	0	0
Fraud - False Pretenses	0	0	0	0
Fraud - Credit Card/ATM	0	0	0	0
Fraud - Impersonation	0	0	0	0
Fraud - Welfare	0	0	0	0
Fraud - Wire	0	0	0	0
Motor Vehicle Theft	0	0	0	0
Robbery	0	0	0	0
Stolen Property Offenses	0	0	0	0
Theft - Pocket-picking	0	0	0	0
Theft - Purse Snatching	0	0	0	0
Theft - Shoplifting	0	0	0	0
Theft From Building	2	1	1	0
Theft From Coin Machine	0	0	0	0
Theft From Motor Vehicle	0	0	0	0
Theft of Motor Vehicle Parts	0	0	0	0
Theft - All Other Larceny	3	0	0	0
Crimes Against Society				
Drug/Narcotic Violations	1	1	0	0
Drug/Narcotic Equipment Violations	0	0	0	0
Gambling - Betting/Wagering	0	0	0	0
Gambling - Operating/Promoting	0	0	0	0
Gambling - Equipment Violations	0	0	0	0
Gambling - Sports Tampering	0	0	0	0
Pornography/Obscene Material		0	0	0
Prostitution		0	0	0
Prostitution Assisting/Promoting		0	0	0
Weapon Law Violations		0	0	0
Total Group A Offenses	24	6	4	2
Total Group A Griciises	24		7	_ _



Pigeon Forge Police Department - 2012

2011 Population Estimate	5,975
Offense Overview	
Offense Total	1,345
Number Cleared	354
Percent Cleared	26.32 %
Group A Crimes per 100,000 population	22,510.5
Arrest Overview	
Total Arrests	718
Adult Arrests	635
Juvenile Arrests	83
Unknown Age	0
Arrests per 100,000 population	12,016.7
Average number offenses/incident	1.08

Domestic Violence Victims		
Offense	Reported	Cleared
Murder	0	0
Aggravated Assault	10	9
Simple Assault	82	49
Intimidation	19	2
Stalking	3	0
Forcible Rape	0	0
Forcible Sodomy	0	0
Sexual Assault W/Object	0	0
Forcible Fondling	1	0
Incest	0	0
Statutory Rape	1	1
Kidnapping/Abduction	0	0
Total	116	61

TIBRS Group B Arrests		
Offense	Adult	Juvenile
Bad Checks	0	0
Curfew/Vagrancy	0	0
Disorderly Conduct	17	15
DUI	90	o
Drunkenness	114	o
Family-Non Violent	5	0
Liquor Law Violations	98	11
Peeping Tom	0	0
Runaway	0	6
Trespass	8	3
All Other Offenses	30	3
Total Group B	362	38

	Offenses		Arrests	
TIBRS Group A Offenses	Reported	Cleared	Adult	Juvenile
Crimes Against Persons				
Murder	0	0	0	0
Negligent Manslaughter	0	0	0	0
Kidnapping/Abduction	0	0	0	0
Forcible Rape	7	1	0	0
Forcible Sodomy	1	1	0	0
Sexual Assault W/Object	2	0	0	0
Forcible Fondling	1	0	0	0
Incest	0	0	0	0
Statutory Rape	4	4	4	0
Aggravated Assault	42	25	19	1
Simple Assault	126	59	44	9
Intimidation	67	9	6	1
Stalking	5	0	0	0
Crimes Against Property				
Arson	4	0	0	0
Bribery	0	0	0	0
Burglary	202	9	12	0
Counterfeiting/Forgery	28	3	3	0
Destruction/Damage/Vandalism	70	9	6	1
Embezzlement	30	6	4	0
Extortion/Blackmail	1	0	0	0
Fraud - False Pretenses	46	5	4	0
Fraud - Credit Card/ATM	19	2	2	0
Fraud - Impersonation	8	7	4	1
Fraud - Welfare	0	0	0	0
Fraud - Wire	2	0	0	0
Motor Vehicle Theft	37	2	2	1
Robbery	9	4	5	0
Stolen Property Offenses	6	4	4	0
Theft - Pocket-picking	0	0	0	0
Theft - Purse Snatching	1	1	1	0
Theft - Shoplifting	58	29	26	4
Theft From Building	102	13	9	5
Theft From Coin Machine	47	3	4	0
Theft From Motor Vehicle	153	13	8	4
Theft of Motor Vehicle Parts	27	1	1	0
Theft - All Other Larceny	101	7	11	2
Crimes Against Society				
Drug/Narcotic Violations	72	70	63	11
Drug/Narcotic Equipment Violations	55	55	27	3
Gambling - Betting/Wagering	0	0	0	0
Gambling - Operating/Promoting	0	0	0	0
Gambling - Equipment Violations	0	0	0	0
Gambling - Sports Tampering	0	0	0	0
Pornography/Obscene Material	1	1	1	0
Prostitution	0	0	0	0
Prostitution Assisting/Promoting	0	0	0	0
Weapon Law Violations	11	11	3	2
Total Group A Offenses	1,345	354	273	45



Pikeville Police Department - 2012

2011 Population Estimate	1,606
Offense Overview	
Offense Total	83
Number Cleared	45
Percent Cleared	54.22 %
Group A Crimes per 100,000 population	5,168.1
Arrest Overview	
Total Arrests	90
Adult Arrests	90
Juvenile Arrests	0
Unknown Age	0
Arrests per 100,000 population	5,604.0
Average number offenses/incident	1.14

Domestic Violence Victims		
Offense	Reported	Cleared
Murder	0	0
Aggravated Assault	0	0
Simple Assault	11	10
Intimidation	0	0
Stalking	0	0
Forcible Rape	0	0
Forcible Sodomy	0	0
Sexual Assault W/Object	0	0
Forcible Fondling	0	0
Incest	0	0
Statutory Rape	0	0
Kidnapping/Abduction	0	0
Total	11	10

TIBRS Group B Arrests		
Offense	Adult	Juvenile
Bad Checks	0	0
Curfew/Vagrancy	0	0
Disorderly Conduct	3	0
DUI	14	0
Drunkenness	12	0
Family-Non Violent	2	0
Liquor Law Violations	3	0
Peeping Tom	0	0
Runaway	0	0
Trespass	3	0
All Other Offenses	2	0
Total Group B	39	0

TIBRS Group A Offenses Crimes Against Persons Murder Negligent Manslaughter Kidnapping/Abduction Forcible Rape Forcible Sodomy Sexual Assault W/Object Forcible Fondling Incest Statutory Rape Aggravated Assault Simple Assault Intimidation Stalking Crimes Against Property Arson Bribery Burglary Counterfeiting/Forgery Destruction/Damage/Vandalism Embezzlement Extortion/Blackmail Fraud - False Pretenses Fraud - Credit Card/ATM Fraud - Impersonation Fraud - Welfare Fraud - Wire Motor Vehicle Theft Robbery Stolen Property Offenses	Cleared 0 0 0 0 0 0 0 1 16 0 0 0	Adult 0 0 0 0 0 0 0 0 1 18 0 0 0 0 0 0 0 0 0	Juvenile 0 0 0 0 0 0 0 0 0 0 0 0 0 0 0 0 0 0
Murder 0 Negligent Manslaughter 0 Kidnapping/Abduction 0 Forcible Rape 0 Forcible Sodomy 0 Sexual Assault W/Object 0 Forcible Fondling 0 Incest 0 Statutory Rape 0 Aggravated Assault 1 Simple Assault 19 Intimidation 3 Stalking 0 Crimes Against Property Arson 0 Bribery 0 Burglary 2 Counterfeiting/Forgery 0 Destruction/Damage/Vandalism 13 Embezzlement 0 Extortion/Blackmail 0 Fraud - False Pretenses 0 Fraud - Credit Card/ATM 0 Fraud - Impersonation 0 Fraud - Welfare 0 Fraud - Wire 0 Motor Vehicle Theft 1 Robbery 0	0 0 0 0 0 0 1 16 0 0	0 0 0 0 0 0 1 18 0	0 0 0 0 0 0 0 0
Negligent Manslaughter Kidnapping/Abduction Forcible Rape Forcible Sodomy Sexual Assault W/Object Forcible Fondling Incest Otatutory Rape Aggravated Assault Intimidation Stalking Crimes Against Property Arson Bribery Burglary Counterfeiting/Forgery Destruction/Damage/Vandalism Embezzlement Extortion/Blackmail Fraud - False Pretenses Fraud - Credit Card/ATM Fraud - Impersonation Fraud - Welfare Fraud - Wire Motor Vehicle Theft Robbery 0 O Crimes Against Property 0 0 0 0 0 0 0 0 0 0 0 0 0	0 0 0 0 0 0 1 16 0 0	0 0 0 0 0 0 1 18 0	0 0 0 0 0 0 0 0
Kidnapping/Abduction 0 Forcible Rape 0 Forcible Sodomy 0 Sexual Assault W/Object 0 Forcible Fondling 0 Incest 0 Statutory Rape 0 Aggravated Assault 1 Simple Assault 19 Intimidation 3 Stalking 0 Crimes Against Property Arson 0 Bribery 0 Burglary 2 Counterfeiting/Forgery 0 Destruction/Damage/Vandalism 13 Embezzlement 0 Extortion/Blackmail 0 Fraud - False Pretenses 0 Fraud - Credit Card/ATM 0 Fraud - Impersonation 0 Fraud - Welfare 0 Fraud - Wire 0 Motor Vehicle Theft 1 Robbery 0	0 0 0 0 0 0 1 16 0 0	0 0 0 0 0 0 1 18 0	0 0 0 0 0 0 0
Forcible Rape 0 Forcible Sodomy 0 Sexual Assault W/Object 0 Forcible Fondling 0 Incest 0 Statutory Rape 0 Aggravated Assault 1 Simple Assault 19 Intimidation 3 Stalking 0 Crimes Against Property Arson 0 Bribery 0 Burglary 2 Counterfeiting/Forgery 0 Destruction/Damage/Vandalism 13 Embezzlement 0 Extortion/Blackmail 0 Fraud - False Pretenses 0 Fraud - Credit Card/ATM 0 Fraud - Impersonation 0 Fraud - Welfare 0 Fraud - Wire 0 Motor Vehicle Theft 1 Robbery 0	0 0 0 0 0 1 16 0 0	0 0 0 0 0 0 1 18 0	0 0 0 0 0 0 0
Forcible Sodomy	0 0 0 0 1 16 0 0	0 0 0 0 0 1 18 0	0 0 0 0 0 0
Sexual Assault W/Object 0 Forcible Fondling 0 Incest 0 Statutory Rape 0 Aggravated Assault 1 Simple Assault 19 Intimidation 3 Stalking 0 Crimes Against Property Arson 0 Bribery 0 Burglary 2 Counterfeiting/Forgery 0 Destruction/Damage/Vandalism 13 Embezzlement 0 Extortion/Blackmail 0 Fraud - False Pretenses 0 Fraud - Credit Card/ATM 0 Fraud - Impersonation 0 Fraud - Welfare 0 Fraud - Wire 0 Motor Vehicle Theft 1 Robbery 0	0 0 0 1 16 0 0	0 0 0 0 1 18 0	0 0 0 0 0
Forcible Fondling	0 0 0 1 16 0 0	0 0 0 1 18 0 0	0 0 0 0 0
Incest	0 0 1 16 0 0	0 0 1 18 0 0	0 0 0 0
Statutory Rape 0 Aggravated Assault 1 Simple Assault 19 Intimidation 3 Stalking 0 Crimes Against Property Arson 0 Bribery 0 Burglary 2 Counterfeiting/Forgery 0 Destruction/Damage/Vandalism 13 Embezzlement 0 Extortion/Blackmail 0 Fraud - False Pretenses 0 Fraud - Credit Card/ATM 0 Fraud - Impersonation 0 Fraud - Welfare 0 Fraud - Wire 0 Motor Vehicle Theft 1 Robbery 0	0 1 16 0 0	0 1 18 0 0	0 0 0 0
Aggravated Assault 1 Simple Assault 19 Intimidation 3 Stalking 0 Crimes Against Property Arson 0 Bribery 0 Burglary 2 Counterfeiting/Forgery 0 Destruction/Damage/Vandalism 13 Embezzlement 0 Extortion/Blackmail 0 Fraud - False Pretenses 0 Fraud - Credit Card/ATM 0 Fraud - Impersonation 0 Fraud - Welfare 0 Fraud - Wire 0 Motor Vehicle Theft 1 Robbery 0	1 16 0 0	1 18 0 0	0 0 0
Simple Assault 19 Intimidation 3 Stalking 0 Crimes Against Property Arson 0 Bribery 0 Burglary 2 Counterfeiting/Forgery 0 Destruction/Damage/Vandalism 13 Embezzlement 0 Extortion/Blackmail 0 Fraud - False Pretenses 0 Fraud - Credit Card/ATM 0 Fraud - Impersonation 0 Fraud - Welfare 0 Fraud - Wire 0 Motor Vehicle Theft 1 Robbery 0	16 0 0	18 0 0	0
Intimidation 3 Stalking 0 0	0 0	0 0	0
Stalking 0 Crimes Against Property Arson 0 Bribery 0 Burglary 2 Counterfeiting/Forgery 0 Destruction/Damage/Vandalism 13 Embezzlement 0 Extortion/Blackmail 0 Fraud - False Pretenses 0 Fraud - Credit Card/ATM 0 Fraud - Impersonation 0 Fraud - Welfare 0 Fraud - Wire 0 Motor Vehicle Theft 1 Robbery 0	0 0	0	_
Crimes Against Property Arson 0 Bribery 0 Burglary 2 Counterfeiting/Forgery 0 Destruction/Damage/Vandalism 13 Embezzlement 0 Extortion/Blackmail 0 Fraud - False Pretenses 0 Fraud - Credit Card/ATM 0 Fraud - Impersonation 0 Fraud - Welfare 0 Fraud - Wire 0 Motor Vehicle Theft 1 Robbery 0	0		0
Crimes Against Property Arson 0 Bribery 0 Burglary 2 Counterfeiting/Forgery 0 Destruction/Damage/Vandalism 13 Embezzlement 0 Extortion/Blackmail 0 Fraud - False Pretenses 0 Fraud - Credit Card/ATM 0 Fraud - Impersonation 0 Fraud - Welfare 0 Fraud - Wire 0 Motor Vehicle Theft 1 Robbery 0	0	0	
Bribery 0 Burglary 2 Counterfeiting/Forgery 0 Destruction/Damage/Vandalism 13 Embezzlement 0 Extortion/Blackmail 0 Fraud - False Pretenses 0 Fraud - Credit Card/ATM 0 Fraud - Impersonation 0 Fraud - Welfare 0 Fraud - Wire 0 Motor Vehicle Theft 1 Robbery 0	0	0	
Burglary 2 Counterfeiting/Forgery 0 Destruction/Damage/Vandalism 13 Embezzlement 0 Extortion/Blackmail 0 Fraud - False Pretenses 0 Fraud - Credit Card/ATM 0 Fraud - Impersonation 0 Fraud - Welfare 0 Fraud - Wire 0 Motor Vehicle Theft 1 Robbery 0	-		0
Counterfeiting/Forgery 0 Destruction/Damage/Vandalism 13 Embezzlement 0 Extortion/Blackmail 0 Fraud - False Pretenses 0 Fraud - Credit Card/ATM 0 Fraud - Impersonation 0 Fraud - Welfare 0 Fraud - Wire 0 Motor Vehicle Theft 1 Robbery 0		0	0
Destruction/Damage/Vandalism Embezzlement Extortion/Blackmail Fraud - False Pretenses Fraud - Credit Card/ATM Fraud - Impersonation Fraud - Welfare Fraud - Wire Motor Vehicle Theft Robbery 13 13 13 14 15 15 15 16 17 17 18 18 18 18	1	4	0
Destruction/Damage/Vandalism Embezzlement Extortion/Blackmail Fraud - False Pretenses Fraud - Credit Card/ATM Fraud - Impersonation Fraud - Welfare Fraud - Wire Motor Vehicle Theft Robbery 13 13 13 14 0 15 0 15 17 17 18 18 18	0	0	0
Embezzlement 0 Extortion/Blackmail 0 Fraud - False Pretenses 0 Fraud - Credit Card/ATM 0 Fraud - Impersonation 0 Fraud - Welfare 0 Fraud - Wire 0 Motor Vehicle Theft 1 Robbery 0	5	8	0
Fraud - False Pretenses 0 Fraud - Credit Card/ATM 0 Fraud - Impersonation 0 Fraud - Welfare 0 Fraud - Wire 0 Motor Vehicle Theft 1 Robbery 0	0	0	0
Fraud - Credit Card/ATM 0 Fraud - Impersonation 0 Fraud - Welfare 0 Fraud - Wire 0 Motor Vehicle Theft 1 Robbery 0	0	0	0
Fraud - Credit Card/ATM 0 Fraud - Impersonation 0 Fraud - Welfare 0 Fraud - Wire 0 Motor Vehicle Theft 1 Robbery 0	0	0	0
Fraud - Welfare 0 Fraud - Wire 0 Motor Vehicle Theft 1 Robbery 0	0	0	0
Fraud - Welfare 0 Fraud - Wire 0 Motor Vehicle Theft 1 Robbery 0	0	0	0
Motor Vehicle Theft 1 Robbery 0	0	0	0
Robbery 0	0	0	0
	0	0	0
Stolen Property Offenses 0	0	0	0
	0	0	0
Theft - Pocket-picking 0	0	0	0
Theft - Purse Snatching 0	0	0	0
Theft - Shoplifting 6	4	4	0
Theft From Building 14	1	1	0
Theft From Coin Machine 0	0	0	0
Theft From Motor Vehicle 2	1	4	0
Theft of Motor Vehicle Parts 0	0	0	0
Theft - All Other Larceny 3	0	0	0
Crimes Against Society			
Drug/Narcotic Violations 11	8	8	0
Drug/Narcotic Equipment Violations 8	8	3	0
Gambling - Betting/Wagering 0	0	0	0
Gambling - Operating/Promoting 0	o	0	0
Gambling - Equipment Violations 0	o	0	0
Gambling - Sports Tampering 0	0	0	0
Pornography/Obscene Material 0	U	0	0
Prostitution 0	0	0	0
Prostitution Assisting/Promoting 0		0	0
Weapon Law Violations 0	0	0	0
Total Group A Offenses 83	0 0		0



Piperton Police Department - 2012

2011 Population Estimate	1,448
Offense Overview	
Offense Total	48
Number Cleared	18
Percent Cleared	37.50 %
Group A Crimes per 100,000 population	3,314.9
Arrest Overview	
Total Arrests	29
Adult Arrests	27
Juvenile Arrests	2
Unknown Age	0
Arrests per 100,000 population	2,002.8
Average number offenses/incident	1.14

Domestic Violence Victims		
Offense	Reported	Cleared
Murder	0	0
Aggravated Assault	1	1
Simple Assault	5	4
Intimidation	2	0
Stalking	0	0
Forcible Rape	0	0
Forcible Sodomy	0	0
Sexual Assault W/Object	0	0
Forcible Fondling	0	0
Incest	0	0
Statutory Rape	0	0
Kidnapping/Abduction	0	0
Total	8	5

TIBRS Group B Arrests		
Offense	Adult	Juvenile
Bad Checks	0	0
Curfew/Vagrancy	0	0
Disorderly Conduct	1	o
DUI	8	0
Drunkenness	0	o
Family-Non Violent	0	0
Liquor Law Violations	1	o
Peeping Tom	0	0
Runaway	0	0
Trespass	0	2
All Other Offenses	0	0
Total Group B	10	2

	Offenses		Arrests	
TIBRS Group A Offenses	Reported	Cleared	Adult	Juvenile
Crimes Against Persons				
Murder	0	0	0	0
Negligent Manslaughter	0	0	0	0
Kidnapping/Abduction	0	0	0	0
Forcible Rape	0	0	0	0
Forcible Sodomy	0	0	0	0
Sexual Assault W/Object	0	0	0	0
Forcible Fondling	0	0	0	0
Incest	0	0	0	0
Statutory Rape	0	0	0	0
Aggravated Assault	1	1	1	0
Simple Assault	6	4	4	0
Intimidation	4	0	0	0
Stalking	0	0	0	0
Crimes Against Property				
Arson	0	0	0	0
Bribery	0	0	0	0
Burglary	7	0	0	0
Counterfeiting/Forgery	2	0	0	0
Destruction/Damage/Vandalism	5	2	0	0
Embezzlement	1	1	1	0
Extortion/Blackmail	0	0	0	0
Fraud - False Pretenses	2	0	0	0
Fraud - Credit Card/ATM	2	1	1	0
Fraud - Impersonation	0	0	0	0
Fraud - Welfare	0	0	0	0
Fraud - Wire	0	0	0	0
Motor Vehicle Theft	1	1	1	0
Robbery	0	0	0	0
Stolen Property Offenses	0	0	0	0
Theft - Pocket-picking	0	0	0	0
Theft - Purse Snatching	0	0	0	0
Theft - Shoplifting	1	0	0	0
Theft From Building	6	2	1	0
Theft From Coin Machine	0	0	0	0
Theft From Motor Vehicle	1	0	0	0
Theft of Motor Vehicle Parts	2	0	0	0
Theft - All Other Larceny	2	1	2	0
Crimes Against Society				
Drug/Narcotic Violations	3	3	6	0
Drug/Narcotic Equipment Violations	2	2	0	0
Gambling - Betting/Wagering		0	0	0
Gambling - Operating/Promoting		0	0	0
Gambling - Equipment Violations		0	0	0
Gambling - Sports Tampering		0	0	0
Pornography/Obscene Material		0	0	0
Prostitution		0	0	0
Prostitution Assisting/Promoting		0	0	0
Weapon Law Violations		0	0	0
Total Group A Offenses	48	18	17	0
Total Group A Offenses	40	10	17	ı ^u



Pittman Center Police Department - 2012

2011 Population Estimate	511
Offense Overview	
Offense Total	22
Number Cleared	1
Percent Cleared	4.55 %
Group A Crimes per 100,000 population	4,305.3
Arrest Overview	
Total Arrests	5
Adult Arrests	5
Juvenile Arrests	0
Unknown Age	0
Arrests per 100,000 population	978.5
Average number offenses/incident	1.22

Domestic Violence Victims		
Offense	Reported	Cleared
Murder	0	0
Aggravated Assault	0	0
Simple Assault	1	1
Intimidation	1	0
Stalking	0	0
Forcible Rape	0	0
Forcible Sodomy	0	0
Sexual Assault W/Object	0	0
Forcible Fondling	0	0
Incest	0	0
Statutory Rape	0	0
Kidnapping/Abduction	0	0
Total	2	1

TIBRS Group B Arrests		
Offense	Adult	Juvenile
Bad Checks	0	0
Curfew/Vagrancy	0	0
Disorderly Conduct	0	0
DUI	1	0
Drunkenness	1	0
Family-Non Violent	0	0
Liquor Law Violations	1	0
Peeping Tom	0	0
Runaway	0	0
Trespass	0	0
All Other Offenses	1	0
Total Group B	4	0

	Offenses		Arrests	
TIBRS Group A Offenses	Reported	Cleared	Adult	Juvenile
Crimes Against Persons				
Murder	0	0	0	0
Negligent Manslaughter	0	0	0	0
Kidnapping/Abduction	0	0	0	0
Forcible Rape	0	0	0	0
Forcible Sodomy	0	0	0	0
Sexual Assault W/Object	0	0	0	0
Forcible Fondling	0	0	0	0
Incest	0	0	0	0
Statutory Rape	0	0	0	0
Aggravated Assault	0	0	0	0
Simple Assault	1	1	1	0
Intimidation	4	0	0	0
Stalking	0	0	0	0
Crimes Against Property				
Arson	0	0	0	0
Bribery	0	0	0	0
Burglary	5	0	0	0
Counterfeiting/Forgery	1	0	0	0
Destruction/Damage/Vandalism	7	0	0	0
Embezzlement	0	0	0	0
Extortion/Blackmail	0	0	0	0
Fraud - False Pretenses	0	0	0	0
Fraud - Credit Card/ATM	0	0	0	0
Fraud - Impersonation	0	0	0	0
Fraud - Welfare	0	0	0	0
Fraud - Wire	0	0	0	0
Motor Vehicle Theft	1	0	0	0
Robbery	0	0	0	0
Stolen Property Offenses	0	0	0	0
Theft - Pocket-picking	0	0	0	0
Theft - Purse Snatching	0	0	0	0
Theft - Shoplifting	0	0	0	0
Theft From Building	1	0	0	0
Theft From Coin Machine	1	0	0	0
Theft From Motor Vehicle	0	0	0	0
Theft of Motor Vehicle Parts	0	0	0	0
Theft - All Other Larceny	0	0	0	0
Crimes Against Society				
Drug/Narcotic Violations	1	0	0	0
Drug/Narcotic Equipment Violations	0	0	0	0
Gambling - Betting/Wagering	0	0	0	0
Gambling - Operating/Promoting		0	0	0
Gambling - Equipment Violations		0	0	0
Gambling - Sports Tampering		0	0	0
Pornography/Obscene Material		0	0	0
Prostitution		0	0	0
Prostitution Assisting/Promoting		0	0	0
Weapon Law Violations		0	0	0
Total Group A Offenses	22	1	1	0
Total Group A Officiacs		'	'	ľ



Plainview Police Department - 2012

2011 Population Estimate	2,136
Offense Overview	
Offense Total	92
Number Cleared	25
Percent Cleared	27.17 %
Group A Crimes per 100,000 population	4,307.1
Arrest Overview	
Total Arrests	40
Adult Arrests	39
Juvenile Arrests	1
Unknown Age	0
Arrests per 100,000 population	1,872.7
Average number offenses/incident	1.10

Domestic Violence Victims		
Offense	Reported	Cleared
Murder	0	0
Aggravated Assault	1	1
Simple Assault	7	4
Intimidation	7	0
Stalking	0	0
Forcible Rape	0	0
Forcible Sodomy	0	0
Sexual Assault W/Object	0	0
Forcible Fondling	0	0
Incest	0	0
Statutory Rape	0	0
Kidnapping/Abduction	0	0
Total	15	5

TIBRS Group B Arrests		
Offense	Adult	Juvenile
Bad Checks	0	0
Curfew/Vagrancy	0	0
Disorderly Conduct	2	0
DUI	4	0
Drunkenness	2	0
Family-Non Violent	2	0
Liquor Law Violations	0	0
Peeping Tom	0	0
Runaway	0	0
Trespass	0	0
All Other Offenses	8	0
Total Group B	18	0

	Offer	nses	Arre	ests
TIBRS Group A Offenses	Reported	Cleared	Adult	Juvenile
Crimes Against Persons				
Murder	0	0	0	0
Negligent Manslaughter	0	0	0	0
Kidnapping/Abduction	0	0	0	0
Forcible Rape	1	0	0	0
Forcible Sodomy	0	0	0	0
Sexual Assault W/Object	0	0	0	0
Forcible Fondling	0	0	0	0
Incest	0	0	0	0
Statutory Rape	0	0	0	0
Aggravated Assault	1	1	1	0
Simple Assault	12	5	5	0
Intimidation	8	0	0	0
Stalking	0	0	0	0
Crimes Against Property				
Arson	0	0	0	0
Bribery	0	0	0	0
Burglary	11	2	2	0
Counterfeiting/Forgery	4	4	3	0
Destruction/Damage/Vandalism	15	2	0	1
Embezzlement	0	0	0	0
Extortion/Blackmail	0	0	0	0
Fraud - False Pretenses	1	0	0	0
Fraud - Credit Card/ATM	1	1	1	0
Fraud - Impersonation	0	0	0	0
Fraud - Welfare	0	0	0	0
Fraud - Wire		0	0	0
Motor Vehicle Theft	3	0	0	0
Robbery		0	0	0
Stolen Property Offenses	0	0	0	0
Theft - Pocket-picking		0	0	0
Theft - Purse Snatching		0	0	0
Theft - Shoplifting	1	1	1	0
Theft From Building	9	3	3	0
Theft From Coin Machine		0	0	0
Theft From Motor Vehicle	12	0	0	0
Theft of Motor Vehicle Parts	3	0	0	0
Theft - All Other Larceny	5	1	3	0
Crimes Against Society				
Drug/Narcotic Violations	4	4	2	0
Drug/Narcotic Equipment Violations	0	0	0	0
Gambling - Betting/Wagering		0	0	0
Gambling - Operating/Promoting		0	0	0
Gambling - Equipment Violations		0	0	0
Gambling - Sports Tampering		0	0	0
Pornography/Obscene Material		0	0	0
Prostitution		0	0	0
Prostitution Assisting/Promoting		0	0	0
Weapon Law Violations		1	0	0
Total Group A Offenses	92	25	21	1
Total Group A Officiacs	32	23	41	'



Pleasant View Police Department - 2012

2011 Population Estimate	4,146
Offense Overview	
Offense Total	130
Number Cleared	18
Percent Cleared	13.85 %
Group A Crimes per 100,000 population	3,135.6
Arrest Overview	
Total Arrests	28
Adult Arrests	28
Juvenile Arrests	0
Unknown Age	0
Arrests per 100,000 population	675.3
Average number offenses/incident	1.06

Domestic Violence Victims		
Offense	Reported	Cleared
Murder	0	0
Aggravated Assault	0	0
Simple Assault	10	5
Intimidation	1	0
Stalking	1	0
Forcible Rape	0	0
Forcible Sodomy	0	0
Sexual Assault W/Object	0	0
Forcible Fondling	0	0
Incest	0	0
Statutory Rape	0	0
Kidnapping/Abduction	0	0
Total	12	5

TIBRS Group B Arrests		
Offense	Adult	Juvenile
Bad Checks	0	0
Curfew/Vagrancy	0	0
Disorderly Conduct	3	0
DUI	6	0
Drunkenness	2	0
Family-Non Violent	0	0
Liquor Law Violations	1	0
Peeping Tom	0	0
Runaway	0	0
Trespass	0	0
All Other Offenses	0	0
Total Group B	12	0

	Offenses		Arrests	
TIBRS Group A Offenses	Reported	Cleared	Adult	Juvenile
Crimes Against Persons				
Murder	0	0	0	0
Negligent Manslaughter	0	0	0	0
Kidnapping/Abduction	0	0	0	0
Forcible Rape	0	0	0	0
Forcible Sodomy	0	0	0	0
Sexual Assault W/Object	0	0	0	0
Forcible Fondling	0	0	0	0
Incest	0	0	0	0
Statutory Rape	0	0	0	0
Aggravated Assault	3	3	2	0
Simple Assault	15	6	5	0
Intimidation	12	0	0	0
Stalking	1	0	0	0
Crimes Against Property				
Arson	0	0	0	0
Bribery	0	0	0	0
Burglary	18	2	2	0
Counterfeiting/Forgery	1	0	0	0
Destruction/Damage/Vandalism	19	1	0	0
Embezzlement	0	0	0	0
Extortion/Blackmail	0	0	0	0
Fraud - False Pretenses	2	0	0	0
Fraud - Credit Card/ATM	2	0	0	0
Fraud - Impersonation	0	0	0	0
Fraud - Welfare	0	0	0	0
Fraud - Wire	0	0	0	0
Motor Vehicle Theft	0	0	0	0
Robbery	1	0	0	0
Stolen Property Offenses	0	0	0	0
Theft - Pocket-picking	0	0	0	0
Theft - Purse Snatching	0	0	0	0
Theft - Shoplifting	6	3	3	0
Theft From Building	5	1	1	0
Theft From Coin Machine	0	0	0	0
Theft From Motor Vehicle	19	0	0	0
Theft of Motor Vehicle Parts	0	0	0	0
Theft - All Other Larceny	20	1	2	0
Crimes Against Society				
Drug/Narcotic Violations	4	1	1	0
Drug/Narcotic Equipment Violations	2	0	0	0
Gambling - Betting/Wagering	0	0	0	0
Gambling - Operating/Promoting	0	0	0	0
Gambling - Equipment Violations	0	0	0	0
Gambling - Sports Tampering	0	0	0	0
Pornography/Obscene Material	0	0	0	0
Prostitution	0	0	0	0
Prostitution Assisting/Promoting		0	0	0
Weapon Law Violations		0	0	0
Total Group A Offenses	130	18	16	0
7.0101000		٠.٠١		



Portland Police Department - 2012

2011 Population Estimate	11,704
Offense Overview	
Offense Total	895
Number Cleared	484
Percent Cleared	54.08 %
Group A Crimes per 100,000 population	7,647.0
Arrest Overview	
Total Arrests	628
Adult Arrests	544
Juvenile Arrests	84
Unknown Age	0
Arrests per 100,000 population	5,365.7
Average number offenses/incident	1.17

Domestic Violence Victims		
Offense	Reported	Cleared
Murder	0	0
Aggravated Assault	24	23
Simple Assault	112	84
Intimidation	7	2
Stalking	0	0
Forcible Rape	1	1
Forcible Sodomy	0	0
Sexual Assault W/Object	0	0
Forcible Fondling	2	1
Incest	0	0
Statutory Rape	1	1
Kidnapping/Abduction	1	1
Total	148	113

TIBRS Group B Arrests		
Offense	Adult	Juvenile
Bad Checks	0	0
Curfew/Vagrancy	0	9
Disorderly Conduct	12	0
DUI	58	1
Drunkenness	46	0
Family-Non Violent	4	0
Liquor Law Violations	18	6
Peeping Tom	0	0
Runaway	0	2
Trespass	4	0
All Other Offenses	43	14
Total Group B	185	32

	Offenses		Arrests	
TIBRS Group A Offenses	Reported	Cleared	Adult	Juvenile
Crimes Against Persons				
Murder	0	0	0	0
Negligent Manslaughter	0	0	0	0
Kidnapping/Abduction	2	2	2	0
Forcible Rape	4	3	3	0
Forcible Sodomy	0	0	0	0
Sexual Assault W/Object	0	0	0	0
Forcible Fondling	6	3	3	0
Incest	0	0	0	0
Statutory Rape	2	1	0	0
Aggravated Assault	51	47	32	3
Simple Assault	165	116	83	10
Intimidation	9	2	2	0
Stalking	1	0	0	0
Crimes Against Property				
Arson	5	5	4	0
Bribery	0	0	0	0
Burglary	96	21	20	4
Counterfeiting/Forgery	15	8	6	0
Destruction/Damage/Vandalism	97	19	10	6
Embezzlement	4	1	1	0
Extortion/Blackmail	0	0	0	0
Fraud - False Pretenses	24	10	8	0
Fraud - Credit Card/ATM	12	3	1	0
Fraud - Impersonation	3	1	1	0
Fraud - Welfare	0	0	0	0
Fraud - Wire	0	0	0	0
Motor Vehicle Theft	11	5	4	2
Robbery	2	1	1	0
Stolen Property Offenses	1	1	2	0
Theft - Pocket-picking	0	0	0	0
Theft - Purse Snatching	0	0	0	0
Theft - Shoplifting	42	38	35	10
Theft From Building	52	16	12	0
Theft From Coin Machine	1	0	0	0
Theft From Motor Vehicle	33	3	2	0
Theft of Motor Vehicle Parts	17	0	0	0
Theft - All Other Larceny	61	9	9	0
Crimes Against Society				
Drug/Narcotic Violations	103	97	91	13
Drug/Narcotic Equipment Violations	61	59	17	2
Gambling - Betting/Wagering	0	0	0	0
Gambling - Operating/Promoting	0	0	0	0
Gambling - Equipment Violations	0	0	0	0
Gambling - Sports Tampering	0	0	0	0
Pornography/Obscene Material	1	1	1	0
Prostitution	0	0	0	0
Prostitution Assisting/Promoting	0	0	0	0
Weapon Law Violations	14	12	9	2
Total Group A Offenses	895	484	359	52
Total Group A Officiaco	033	707	333	52



Powell's Crossroads Police Department - 2012

2011 Population Estimate	1,321
Offense Overview	
Offense Total	3
Number Cleared	1
Percent Cleared	33.33 %
Group A Crimes per 100,000 population	227.1
Arrest Overview	
Total Arrests	2
Adult Arrests	2
Juvenile Arrests	0
Unknown Age	0
Arrests per 100,000 population	151.4
Average number offenses/incident	1.00

Domestic Violence Victims		
Offense	Reported	Cleared
Murder	0	0
Aggravated Assault	0	0
Simple Assault	0	0
Intimidation	0	0
Stalking	0	0
Forcible Rape	0	0
Forcible Sodomy	0	0
Sexual Assault W/Object	0	0
Forcible Fondling	0	0
Incest	0	0
Statutory Rape	0	0
Kidnapping/Abduction	0	0
Total	0	0

TIBRS Group B Arrests		
Offense	Adult	Juvenile
Bad Checks	0	0
Curfew/Vagrancy	0	0
Disorderly Conduct	0	0
DUI	0	0
Drunkenness	0	0
Family-Non Violent	0	0
Liquor Law Violations	0	0
Peeping Tom	0	0
Runaway	0	0
Trespass	0	0
All Other Offenses	1	0
Total Group B	1	0

	Offer	nses	Arre	ests
TIBRS Group A Offenses	Reported	Cleared	Adult	Juvenile
Crimes Against Persons				
Murder	0	0	0	0
Negligent Manslaughter	0	0	0	0
Kidnapping/Abduction	0	0	0	0
Forcible Rape	0	0	0	0
Forcible Sodomy	0	0	0	0
Sexual Assault W/Object	0	0	0	0
Forcible Fondling	0	0	0	0
Incest	0	0	0	0
Statutory Rape	0	0	0	0
Aggravated Assault	0	0	0	0
Simple Assault	1	1	1	0
Intimidation	1	0	0	0
Stalking	0	0	0	0
Crimes Against Property				
Arson	0	0	0	0
Bribery	0	0	0	0
Burglary	0	0	0	0
Counterfeiting/Forgery	0	0	0	0
Destruction/Damage/Vandalism	0	0	0	0
Embezzlement	0	0	0	0
Extortion/Blackmail	0	0	0	0
Fraud - False Pretenses	0	0	0	0
Fraud - Credit Card/ATM	0	0	0	0
Fraud - Impersonation	0	0	0	0
Fraud - Welfare	0	0	0	0
Fraud - Wire	0	0	0	0
Motor Vehicle Theft	0	0	0	0
Robbery	0	0	0	0
Stolen Property Offenses	1	0	0	0
Theft - Pocket-picking	0	0	0	0
Theft - Purse Snatching		0	0	0
Theft - Shoplifting	0	0	0	0
Theft From Building	0	0	0	0
Theft From Coin Machine		0	0	0
Theft From Motor Vehicle		0	0	0
Theft of Motor Vehicle Parts		0	0	0
Theft - All Other Larceny		0	0	0
Crimes Against Society				
Drug/Narcotic Violations	0	0	0	0
Drug/Narcotic Equipment Violations		0	0	0
Gambling - Betting/Wagering		0	0	0
Gambling - Operating/Promoting		0	0	0
Gambling - Equipment Violations		0	0	0
Gambling - Sports Tampering	0	0	0	0
Pornography/Obscene Material		0	0	0
Prostitution		0	0	0
Prostitution Assisting/Promoting		0	0	0
Weapon Law Violations		0	0	0
Total Group A Offenses	3	1	1	0
Total Group / Gricioco	J		•	



Pulaski Police Department - 2012

2011 Population Estimate	7,845
Offense Overview	
Offense Total	1,055
Number Cleared	526
Percent Cleared	49.86 %
Group A Crimes per 100,000 population	13,448.1
Arrest Overview	
Total Arrests	610
Adult Arrests	529
Juvenile Arrests	81
Unknown Age	0
Arrests per 100,000 population	7,775.7
Average number offenses/incident	1.14

Domestic Violence Victims		
Offense	Reported	Cleared
Murder	0	0
Aggravated Assault	16	15
Simple Assault	127	80
Intimidation	9	5
Stalking	1	0
Forcible Rape	3	0
Forcible Sodomy	0	0
Sexual Assault W/Object	0	0
Forcible Fondling	1	1
Incest	0	0
Statutory Rape	0	0
Kidnapping/Abduction	3	2
Total	160	103

TIBRS Group B Arrests		
Offense	Adult	Juvenile
Bad Checks	1	0
Curfew/Vagrancy	0	0
Disorderly Conduct	11	20
DUI	24	0
Drunkenness	27	2
Family-Non Violent	2	0
Liquor Law Violations	2	2
Peeping Tom	0	0
Runaway	0	2
Trespass	16	1
All Other Offenses	30	9
Total Group B	113	36

Negligent Manslaughter 0 0 0 Kidnapping/Abduction 3 2 2 Forcible Rape 6 1 0 Forcible Sodomy 2 0 0 Sexual Assault W/Object 0 0 0 Forcible Fondling 10 5 1 Incest 0 0 0 0 Statutory Rape 0 0 0 0 Aggravated Assault 45 36 13 13 Simple Assault 187 107 98 15 Intimidation 19 8 4 13 Stalking 2 0 0 0 0 Crimes Against Property 4 107 98 4 13 13 13 13 13 13 13 13 13 13 13 13 13 13 13 13 13 13 13 14 14 14 14		Offenses		Arrests	
Murder 0 0 0 Negligent Manslaughter 0 0 0 Kidnapping/Abduction 3 2 2 Forcible Rape 6 1 0 Forcible Rape 6 1 0 Forcible Sodomy 2 0 0 Sexual Assault W/Object 0 0 0 Forcible Fondling 10 5 1 Incest 0 0 0 0 Statutory Rape 0 0 0 0 Aggravated Assault 45 36 13 3 Simple Assault 187 107 98 1 Intimidation 19 8 4 3 Stalking 2 0 0 0 Crimes Against Property 4 107 98 1 Intimidation 19 8 4 5 Stalking 2 0 0 0 0 <th>TIBRS Group A Offenses</th> <th>Reported</th> <th>Cleared</th> <th>Adult</th> <th>Juvenile</th>	TIBRS Group A Offenses	Reported	Cleared	Adult	Juvenile
Negligent Manslaughter	Crimes Against Persons				
Kidnapping/Abduction 3 2 2 Forcible Rape 6 1 0 Forcible Sodomy 2 0 0 Sexual Assault W/Object 0 0 0 Forcible Fondling 10 5 1 Incest 0 0 0 Statutory Rape 0 0 0 Aggravated Assault 45 36 13 Simple Assault 187 107 98 11 Intimidation 19 8 4 3 13 13 Intimidation 19 8 4 3 13 13 13 13 13 13 13 13 13 13 13 13 13 14	Murder	0	0	0	0
Forcible Rape Forcible Sodomy Sexual Assault W/Object Forcible Fondling Fon	Negligent Manslaughter	0	0	0	0
Forcible Sodomy	Kidnapping/Abduction	3	2	2	0
Sexual Assault W/Object 0 0 0 Forcible Fondling 10 5 1 Incest 0 0 0 Statutory Rape 0 0 0 Aggravated Assault 45 36 13 Simple Assault 187 107 98 13 Intimidation 19 8 4 15 Stalking 2 0 0 0 0 Stalking 2 0 0 0 0 0 Stalking 2 0	Forcible Rape	6	1	0	0
Forcible Fondling	Forcible Sodomy	2	0	0	0
Incest	Sexual Assault W/Object	0	0	0	0
Statutory Rape 0 0 0 0 Aggravated Assault 45 36 13 14 13 14 <td< td=""><td>Forcible Fondling</td><td>10</td><td>5</td><td>1</td><td>3</td></td<>	Forcible Fondling	10	5	1	3
Aggravated Assault 45 36 13 Simple Assault 187 107 98 13 Intimidation 19 8 4 34 Stalking 2 0 0 0 0 Crimes Against Property 4 3 1 0 <td>Incest</td> <td>0</td> <td>0</td> <td>0</td> <td>0</td>	Incest	0	0	0	0
Simple Assault 187 107 98 1: Intimidation 19 8 4 Stalking 2 0	Statutory Rape	0	0	0	0
Intimidation	Aggravated Assault	45	36	13	5
Stalking 2 0 0 Crimes Against Property 0 0 0 Arson 3 1 0 0 Burglary 87 25 18 3 Counterfeiting/Forgery 45 19 17 0 Destruction/Damage/Vandalism 130 50 41 3 Embezzlement 0 0 0 0 0 Extortion/Blackmail 0	Simple Assault	187	107	98	13
Crimes Against Property Arson 3 1 0 Bribery 0 0 0 Burglary 87 25 18 Counterfeiting/Forgery 45 19 17 Destruction/Damage/Vandalism 130 50 41 Embezzlement 0 0 0 Extortion/Blackmail 0 0 0 Fraud - False Pretenses 53 27 9 Fraud - False Pretenses 53 27 9 Fraud - Credit Card/ATM 10 3 4 Fraud - Impersonation 5 2 2 Fraud - Welfare 0 0 0 Fraud - Welfare 0 0 0 Fraud - Welfare 1 0 0 Fochicle Theft 11 4 <t< td=""><td>Intimidation</td><td>19</td><td>8</td><td>4</td><td>1</td></t<>	Intimidation	19	8	4	1
Arson 3 1 0 Bribery 0 0 0 Burglary 87 25 18 Counterfeiting/Forgery 45 19 17 Destruction/Damage/Vandalism 130 50 41 Embezzlement 0 0 0 Extortion/Blackmail 0 0 0 Fraud - False Pretenses 53 27 9 Fraud - False Pretenses 53 27 9 Fraud - Credit Card/ATM 10 3 4 Fraud - Impersonation 5 2 2 Fraud - Welfare 0 0 0 Fraud - Welfare 1 0 0 Fraud - Welfare 1 0 0 Fraud - Wire 1 0 0 Motor Velicle Theft 11 4 2 Robbery 7 4 4 Stolen Property Offenses 4 3 3 Theft - Pocket-picking 0 0 0 Theft - Purse Snatching 0	Stalking	2	0	0	0
Bribery 0 0 0 Burglary 87 25 18 Counterfeiting/Forgery 45 19 17 Destruction/Damage/Vandalism 130 50 41 Embezzlement 0 0 0 0 Extortion/Blackmail 0 0 0 0 Fraud - False Pretenses 53 27 9 9 Fraud - False Pretenses 53 27 9 6 Fraud - Gredit Card/ATM 10 3 4 6 Fraud - Welfare 0 0 0 0 Fraud - Welfare 0 0 0 0 Fraud - Welfare 1 0 0 0 Fraud - Welfare 0 0 0 0 Fraud - Welfare 1 0 0 0 Fraud - Welfare 1 0 0 0 Fraud - Welfare 1 0 0 0 Fraud	Crimes Against Property				
Burglary	Arson	3	1	0	1
Counterfeiting/Forgery	Bribery	0	0	0	0
Destruction/Damage/Vandalism	Burglary	87	25	18	3
Destruction/Damage/Vandalism	Counterfeiting/Forgery	45	19	17	0
Embezzlement 0 <t< td=""><td></td><td>130</td><td>50</td><td>41</td><td>2</td></t<>		130	50	41	2
Fraud - False Pretenses 53 27 9 Fraud - Credit Card/ATM 10 3 4 Fraud - Impersonation 5 2 2 Fraud - Welfare 0 0 0 Fraud - Wire 1 0 0 Motor Vehicle Theft 11 4 2 Robbery 7 4 4 Stolen Property Offenses 4 3 3 Theft - Pocket-picking 0 0 0 Theft - Pocket-picking 0 0 0 Theft - Purse Snatching 0 0 0 Theft - Purse Snatching 78 67 60 Theft - Shoplifting 78 67 60 60 Theft From Building 82 27 26 26 Theft From Coin Machine 1 0 0 0 Theft From Motor Vehicle 40 8 5 6 Theft of Motor Vehicle Parts 19 1 0 0 <td>_</td> <td>0</td> <td>0</td> <td>0</td> <td>0</td>	_	0	0	0	0
Fraud - Credit Card/ATM 10 3 4 Fraud - Impersonation 5 2 2 Fraud - Welfare 0 0 0 Fraud - Wire 1 0 0 Fraud - Wire 1 0 0 Motor Vehicle Theft 11 4 2 Robbery 7 4 4 Stolen Property Offenses 4 3 3 Theft - Pocket-picking 0 0 0 Theft - Pocket-picking 0 0 0 Theft - Purse Snatching 0 0 0 Theft - Purse Snatching 0 0 0 Theft - Shoplifting 78 67 60 Theft - Shoplifting 78 67 60 Theft From Building 82 27 26 Theft From Motor Vehicle 40 8 5 Theft of Motor Vehicle Parts 19 1 0 Theft - All Other Larceny 78 18 <	Extortion/Blackmail	0	0	0	0
Fraud - Impersonation 5 2 2 Fraud - Welfare 0 0 0 Fraud - Wire 1 0 0 Motor Vehicle Theft 11 4 2 Robbery 7 4 4 Stolen Property Offenses 4 3 3 Theft - Pocket-picking 0 0 0 Theft - Purse Snatching 0 0 0 Theft - Purse Snatching 0 0 0 Theft - Shoplifting 78 67 60 9 Theft - Shoplifting 78 67 60 9 60 9 Theft From Building 82 27 26 3 3 67 60 9 3 Theft From Motor Vehicle 40 8 5 5 6 6 9 7 8 14 6 6 6 6 6 6 6 6 6 7 8 8 6	Fraud - False Pretenses	53	27	9	0
Fraud - Welfare 0 0 0 Fraud - Wire 1 0 0 Motor Vehicle Theft 11 4 2 Robbery 7 4 4 Stolen Property Offenses 4 3 3 Theft - Pocket-picking 0 0 0 Theft - Purse Snatching 0 0 0 Theft - Shoplifting 78 67 60 Theft - Shoplifting 82 27 26 26 Theft From Building 1 0 0 0 Theft From Motor Vehicle 40 8 5 6 Theft of Motor Vehicle Parts 19 1 0 0 Theft - All Other Larceny 78 18 14	Fraud - Credit Card/ATM	10	3	4	0
Fraud - Welfare 0 0 0 Fraud - Wire 1 0 0 Motor Vehicle Theft 11 4 2 Robbery 7 4 4 Stolen Property Offenses 4 3 3 Theft - Pocket-picking 0 0 0 Theft - Purse Snatching 0 0 0 Theft - Shoplifting 78 67 60 Theft - Shoplifting 82 27 26 26 Theft From Building 1 0 0 0 Theft From Motor Vehicle 40 8 5 6 Theft of Motor Vehicle Parts 19 1 0 0 Theft - All Other Larceny 78 18 14	Fraud - Impersonation	5	2	2	0
Motor Vehicle Theft 11 4 2 6 Robbery 7 4 4 6 Stolen Property Offenses 4 3 3 6 Theft - Pocket-picking 0 <		0	0	0	0
Robbery 7 4 4 Stolen Property Offenses 4 3 3 Theft - Pocket-picking 0 0 0 Theft - Purse Snatching 0 0 0 Theft - Shoplifting 78 67 60 Theft From Building 82 27 26 Theft From Coin Machine 1 0 0 Theft From Motor Vehicle 40 8 5 Theft of Motor Vehicle Parts 19 1 0 Theft - All Other Larceny 78 18 14 Crimes Against Society Drug/Narcotic Violations 96 78 80 9 Drug/Narcotic Equipment Violations 26 26 10 0 0 Gambling - Betting/Wagering 0 0 0 0 0 0 Gambling - Equipment Violations 0 0 0 0 0 0 Gambling - Sports Tampering 0 0 0 0 0	Fraud - Wire	1	0	0	0
Stolen Property Offenses 4 3 3 Theft - Pocket-picking 0 0 0 Theft - Purse Snatching 0 0 0 Theft - Shoplifting 78 67 60 Theft From Building 82 27 26 Theft From Coin Machine 1 0 0 Theft From Motor Vehicle 40 8 5 Theft of Motor Vehicle Parts 19 1 0 Theft - All Other Larceny 78 18 14 Crimes Against Society Drug/Narcotic Violations 96 78 80 Drug/Narcotic Equipment Violations 26 26 10 0 Gambling - Betting/Wagering 0 0 0 0 Gambling - Sports Tampering 0 0 0 0 Gambling - Sports Tampering 0 0 0 0 Pornography/Obscene Material 1 0 0 0 Prostitution Assisting/Promoting 0	Motor Vehicle Theft	11	4	2	0
Theft - Pocket-picking 0 0 0 0 Theft - Purse Snatching 0 0 0 0 Theft - Shoplifting 78 67 60 9 Theft From Building 82 27 26 2 Theft From Coin Machine 1 0 0 0 Theft From Motor Vehicle 40 8 5 0 Theft of Motor Vehicle Parts 19 1 0 0 Theft - All Other Larceny 78 18 14 Crimes Against Society Drug/Narcotic Violations 96 78 80 8 Drug/Narcotic Equipment Violations 26 26 10 0 0 Gambling - Betting/Wagering 0 0 0 0 0 0 Gambling - Coperating/Promoting 0 0 0 0 0 0 0 0 0 Gambling - Sports Tampering 0 0 0 0 0 0	Robbery	7	4	4	0
Theft - Pocket-picking 0	Stolen Property Offenses	4	3	3	0
Theft - Purse Snatching 0 0 0 Theft - Shoplifting 78 67 60 Theft From Building 82 27 26 Theft From Coin Machine 1 0 0 Theft From Motor Vehicle 40 8 5 Theft of Motor Vehicle Parts 19 1 0 Theft - All Other Larceny 78 18 14 Crimes Against Society Drug/Narcotic Violations 96 78 80 Drug/Narcotic Equipment Violations 26 26 10 6 Gambling - Betting/Wagering 0 0 0 6 Gambling - Operating/Promoting 0 0 0 0 Gambling - Sports Tampering 0 0 0 0 Pornography/Obscene Material 1 0 0 0 Prostitution Assisting/Promoting 0 0 0 0	Theft - Pocket-picking	0	0	0	0
Theft - Shoplifting 78 67 60 Theft From Building 82 27 26 Theft From Coin Machine 1 0 0 Theft From Motor Vehicle 40 8 5 Theft of Motor Vehicle Parts 19 1 0 Theft - All Other Larceny 78 18 14 Crimes Against Society Drug/Narcotic Violations 96 78 80 Drug/Narcotic Equipment Violations 26 26 10 6 Gambling - Betting/Wagering 0 0 0 6 Gambling - Operating/Promoting 0 0 0 0 Gambling - Sports Tampering 0 0 0 0 Pornography/Obscene Material 1 0 0 0 Prostitution 0 0 0 0		0	0	0	0
Theft From Coin Machine 1 0 0 Theft From Motor Vehicle 40 8 5 Theft of Motor Vehicle Parts 19 1 0 Theft - All Other Larceny 78 18 14 Crimes Against Society Drug/Narcotic Violations 96 78 80 Drug/Narcotic Equipment Violations 26 26 10 0 Gambling - Betting/Wagering 0 0 0 0 Gambling - Operating/Promoting 0 0 0 0 Gambling - Sports Tampering 0 0 0 0 Pornography/Obscene Material 1 0 0 0 Prostitution 0 0 0 0		78	67	60	9
Theft From Coin Machine 1 0 0 Theft From Motor Vehicle 40 8 5 Theft of Motor Vehicle Parts 19 1 0 Theft - All Other Larceny 78 18 14 Crimes Against Society Drug/Narcotic Violations 96 78 80 Drug/Narcotic Equipment Violations 26 26 10 0 Gambling - Betting/Wagering 0 0 0 0 Gambling - Operating/Promoting 0 0 0 0 Gambling - Sports Tampering 0 0 0 0 Pornography/Obscene Material 1 0 0 0 Prostitution 0 0 0 0	Theft From Building	82	27	26	2
Theft of Motor Vehicle Parts 19 1 0 0 Theft - All Other Larceny 78 18 14 Crimes Against Society Drug/Narcotic Violations 96 78 80 Drug/Narcotic Equipment Violations 26 26 10 0 Gambling - Betting/Wagering 0 0 0 0 Gambling - Operating/Promoting 0 0 0 0 Gambling - Equipment Violations 0 0 0 0 Gambling - Sports Tampering 0 0 0 0 Pornography/Obscene Material 1 0 0 0 Prostitution 0 0 0 0	Theft From Coin Machine	1	0	0	0
Theft - All Other Larceny 78 18 14 Crimes Against Society Drug/Narcotic Violations 96 78 80 80 Drug/Narcotic Equipment Violations 26 26 10 0 Gambling - Betting/Wagering 0 0 0 0 Gambling - Operating/Promoting 0 0 0 0 Gambling - Equipment Violations 0 0 0 0 Gambling - Sports Tampering 0 0 0 0 Pornography/Obscene Material 1 0 0 0 Prostitution 0 0 0 0 Prostitution Assisting/Promoting 0 0 0 0	Theft From Motor Vehicle	40	8	5	0
Theft - All Other Larceny 78 18 14 Crimes Against Society 96 78 80 80 Drug/Narcotic Violations 26 26 10 6 Gambling - Betting/Wagering 0 0 0 0 Gambling - Operating/Promoting 0 0 0 0 Gambling - Equipment Violations 0 0 0 0 Gambling - Sports Tampering 0 0 0 0 Pornography/Obscene Material 1 0 0 0 Prostitution 0 0 0 0 Prostitution Assisting/Promoting 0 0 0 0	Theft of Motor Vehicle Parts	19	1	0	0
Drug/Narcotic Violations 96 78 80 80 Drug/Narcotic Equipment Violations 26 26 10 0 Gambling - Betting/Wagering 0 0 0 0 Gambling - Operating/Promoting 0 0 0 0 Gambling - Equipment Violations 0 0 0 0 Gambling - Sports Tampering 0 0 0 0 Pornography/Obscene Material 1 0 0 0 Prostitution 0 0 0 0 Prostitution Assisting/Promoting 0 0 0 0	Theft - All Other Larceny	78	18	14	1
Drug/Narcotic Equipment Violations 26 26 10 0 Gambling - Betting/Wagering 0 0 0 0 Gambling - Operating/Promoting 0 0 0 0 Gambling - Equipment Violations 0 0 0 0 Gambling - Sports Tampering 0 0 0 0 Pornography/Obscene Material 1 0 0 0 Prostitution 0 0 0 0 0 Prostitution Assisting/Promoting 0 0 0 0 0	Crimes Against Society				
Gambling - Betting/Wagering 0 0 0 Gambling - Operating/Promoting 0 0 0 Gambling - Equipment Violations 0 0 0 Gambling - Sports Tampering 0 0 0 Pornography/Obscene Material 1 0 0 Prostitution 0 0 0 Prostitution Assisting/Promoting 0 0 0	Drug/Narcotic Violations	96	78	80	5
Gambling - Operating/Promoting 0 0 0 Gambling - Equipment Violations 0 0 0 Gambling - Sports Tampering 0 0 0 Pornography/Obscene Material 1 0 0 Prostitution 0 0 0 Prostitution Assisting/Promoting 0 0 0	Drug/Narcotic Equipment Violations	26	26	10	0
Gambling - Equipment Violations 0 0 0 Gambling - Sports Tampering 0 0 0 Pornography/Obscene Material 1 0 0 Prostitution 0 0 0 Prostitution Assisting/Promoting 0 0 0	Gambling - Betting/Wagering	0	0	0	0
Gambling - Equipment Violations 0 0 0 Gambling - Sports Tampering 0 0 0 Pornography/Obscene Material 1 0 0 Prostitution 0 0 0 Prostitution Assisting/Promoting 0 0 0	Gambling - Operating/Promoting	0	0	0	0
Gambling - Sports Tampering 0 0 0 Pornography/Obscene Material 1 0 0 Prostitution 0 0 0 Prostitution Assisting/Promoting 0 0 0					0
Pornography/Obscene Material 1 0 0 0 Prostitution 0 0 0 0 Prostitution Assisting/Promoting 0 0 0 0	_ · · · ·	0	0	0	0
Prostitution 0 0 0 0 0 Prostitution Assisting/Promoting 0 0 0 0					0
Prostitution Assisting/Promoting 0 0 0					0
	Prostitution Assisting/Promoting				0
, , , , , , , , , , , , , , , , , , ,					0
		1,055	526		



Puryear Police Department - 2012

2011 Population Estimate	672
Offense Overview	
Offense Total	27
Number Cleared	13
Percent Cleared	48.15 %
Group A Crimes per 100,000 population	4,017.9
Arrest Overview	
Total Arrests	22
Adult Arrests	22
Juvenile Arrests	0
Unknown Age	0
Arrests per 100,000 population	3,273.8
Average number offenses/incident	1.08

Domestic Violence Victims		
Offense	Reported	Cleared
Murder	0	0
Aggravated Assault	2	1
Simple Assault	1	1
Intimidation	0	0
Stalking	0	0
Forcible Rape	0	0
Forcible Sodomy	0	0
Sexual Assault W/Object	0	0
Forcible Fondling	0	0
Incest	0	0
Statutory Rape	0	0
Kidnapping/Abduction	0	0
Total	3	2

TIBRS Group B Arrests		
Offense	Adult	Juvenile
Bad Checks	0	0
Curfew/Vagrancy	0	0
Disorderly Conduct	1	0
DUI	2	0
Drunkenness	3	0
Family-Non Violent	0	0
Liquor Law Violations	1	0
Peeping Tom	0	0
Runaway	0	0
Trespass	0	0
All Other Offenses	1	0
Total Group B	8	0

	Offer	nses	Arrests		
TIBRS Group A Offenses	Reported	Cleared	Adult	Juvenile	
Crimes Against Persons					
Murder	0	0	0	0	
Negligent Manslaughter	0	0	0	0	
Kidnapping/Abduction	0	0	0	0	
Forcible Rape	0	0	0	0	
Forcible Sodomy	0	0	0	0	
Sexual Assault W/Object	0	0	0	0	
Forcible Fondling	0	0	0	0	
Incest	0	0	0	0	
Statutory Rape	0	0	0	0	
Aggravated Assault	4	3	3	0	
Simple Assault	1	1	1	0	
Intimidation	0	0	0	0	
Stalking	0	0	0	0	
Crimes Against Property					
Arson	0	0	0	0	
Bribery	0	0	0	0	
Burglary	3	0	0	0	
Counterfeiting/Forgery	0	0	0	0	
Destruction/Damage/Vandalism	1	1	1	0	
Embezzlement	0	0	0	0	
Extortion/Blackmail	0	0	0	0	
Fraud - False Pretenses	0	0	0	0	
Fraud - Credit Card/ATM	0	0	0	0	
Fraud - Impersonation	0	0	0	0	
Fraud - Welfare	0	0	0	0	
Fraud - Wire		0	0	0	
Motor Vehicle Theft	0	0	0	0	
Robbery		0	0	0	
Stolen Property Offenses	0	0	0	0	
Theft - Pocket-picking		0	0	0	
Theft - Purse Snatching	0	0	0	0	
Theft - Shoplifting	4	2	3	0	
Theft From Building	0	0	0	0	
Theft From Coin Machine		0	0	0	
Theft From Motor Vehicle	6	0	0	0	
Theft of Motor Vehicle Parts		0	0	0	
Theft - All Other Larceny	3	2	2	0	
Crimes Against Society					
Drug/Narcotic Violations	2	2	3	0	
Drug/Narcotic Equipment Violations	2	2	1	0	
Gambling - Betting/Wagering	0	0	0	0	
Gambling - Operating/Promoting		0	0	0	
Gambling - Equipment Violations	0	0	0	0	
Gambling - Sports Tampering	0	0	0	0	
Pornography/Obscene Material		0	0	0	
Prostitution		0	0	0	
Prostitution Assisting/Promoting		0	0	0	
Weapon Law Violations		0	0	0	
Total Group A Offenses	27	13	14	0	
- The state of the				ı	



Red Bank Police Department - 2012

2011 Population Estimate	11,808
Offense Overview	
Offense Total	1,400
Number Cleared	560
Percent Cleared	40.00 %
Group A Crimes per 100,000 population	11,856.4
Arrest Overview	
Total Arrests	819
Adult Arrests	777
Juvenile Arrests	42
Unknown Age	0
Arrests per 100,000 population	6,936.0
Average number offenses/incident	1.18

Domestic Violence Victims		
Offense	Reported	Cleared
Murder	0	0
Aggravated Assault	31	28
Simple Assault	138	95
Intimidation	1	0
Stalking	3	2
Forcible Rape	2	1
Forcible Sodomy	0	0
Sexual Assault W/Object	0	0
Forcible Fondling	2	0
Incest	0	0
Statutory Rape	0	0
Kidnapping/Abduction	1	1
Total	178	127

TIBRS Group B Arrests		
Offense	Adult	Juvenile
Bad Checks	1	0
Curfew/Vagrancy	0	0
Disorderly Conduct	7	3
DUI	183	0
Drunkenness	29	3
Family-Non Violent	0	0
Liquor Law Violations	1	0
Peeping Tom	0	0
Runaway	0	1
Trespass	7	0
All Other Offenses	165	0
Total Group B	393	7

	Offenses		Arrests	
TIBRS Group A Offenses	Reported	Cleared	Adult	Juvenile
Crimes Against Persons				
Murder	1	1	2	0
Negligent Manslaughter	0	0	0	0
Kidnapping/Abduction	1	1	1	0
Forcible Rape	4	1	0	0
Forcible Sodomy	0	0	0	0
Sexual Assault W/Object	0	0	0	0
Forcible Fondling	4	0	0	0
Incest	0	0	0	0
Statutory Rape	0	0	1	0
Aggravated Assault	67	53	33	3
Simple Assault	209	119	83	14
Intimidation	17	3	3	0
Stalking	3	2	1	0
Crimes Against Property				
Arson	3	1	2	0
Bribery	0	0	0	0
Burglary	133	15	8	4
Counterfeiting/Forgery	13	4	2	0
Destruction/Damage/Vandalism	205	38	12	1
Embezzlement	1	0	0	0
Extortion/Blackmail	0	0	0	0
Fraud - False Pretenses	5	0	1	0
Fraud - Credit Card/ATM	17	1	0	0
Fraud - Impersonation	12	9	9	0
Fraud - Welfare	0	0	0	0
Fraud - Wire	5	0	0	0
Motor Vehicle Theft	50	18	9	1
Robbery	12	3	5	1
Stolen Property Offenses	0	0	0	0
Theft - Pocket-picking	0	0	0	0
Theft - Purse Snatching	0	0	0	0
Theft - Shoplifting	65	24	19	1
Theft From Building	80	8	7	1
Theft From Coin Machine	0	0	0	0
Theft From Motor Vehicle	106	3	2	0
Theft of Motor Vehicle Parts	23	0	0	0
Theft - All Other Larceny	99	13	13	1
Crimes Against Society				
Drug/Narcotic Violations	147	138	133	7
Drug/Narcotic Equipment Violations	99	87	31	1
Gambling - Betting/Wagering	0	0	0	0
Gambling - Operating/Promoting	0	0	0	0
Gambling - Equipment Violations	0	0	0	0
Gambling - Sports Tampering	0	0	0	0
Pornography/Obscene Material	0	0	0	C
Prostitution	0	0	0	C
Prostitution Assisting/Promoting	0	0	0	C
Weapon Law Violations	19	18	7	0
Total Group A Offenses	1,400	560	384	35



Red Boiling Springs Police Department - 2012

2011 Population Estimate	1,124
Offense Overview	
Offense Total	104
Number Cleared	68
Percent Cleared	65.38 %
Group A Crimes per 100,000 population	9,252.7
Arrest Overview	
Total Arrests	98
Adult Arrests	90
Juvenile Arrests	8
Unknown Age	0
Arrests per 100,000 population	8,718.9
Average number offenses/incident	1.17

Domestic Violence Victims		
Offense	Reported	Cleared
Murder	0	0
Aggravated Assault	0	0
Simple Assault	13	9
Intimidation	0	0
Stalking	0	0
Forcible Rape	0	0
Forcible Sodomy	0	0
Sexual Assault W/Object	0	0
Forcible Fondling	0	0
Incest	0	0
Statutory Rape	0	0
Kidnapping/Abduction	1	1
Total	14	10

TIBRS Group B Arrests		
Offense	Adult	Juvenile
Bad Checks	0	0
Curfew/Vagrancy	0	0
Disorderly Conduct	0	0
DUI	16	0
Drunkenness	11	5
Family-Non Violent	0	0
Liquor Law Violations	4	0
Peeping Tom	0	0
Runaway	0	1
Trespass	0	0
All Other Offenses	4	0
Total Group B	35	6

Offenses			Arrests	
TIBRS Group A Offenses	Reported	Cleared	Adult	Juvenile
Crimes Against Persons				
Murder	0	0	0	0
Negligent Manslaughter	0	0	0	0
Kidnapping/Abduction	1	1	1	0
Forcible Rape	0	0	0	0
Forcible Sodomy	0	0	0	0
Sexual Assault W/Object	0	0	0	0
Forcible Fondling	0	0	0	0
Incest	0	0	0	0
Statutory Rape	0	0	0	0
Aggravated Assault	1	1	0	0
Simple Assault	18	13	12	0
Intimidation	1	0	0	0
Stalking	0	0	0	0
Crimes Against Property				
Arson	0	0	0	0
Bribery	0	0	0	0
Burglary	12	5	2	0
Counterfeiting/Forgery	3	2	2	0
Destruction/Damage/Vandalism	10	3	1	1
Embezzlement	0	0	0	0
Extortion/Blackmail	0	0	0	0
Fraud - False Pretenses	0	0	0	0
Fraud - Credit Card/ATM	0	0	0	0
Fraud - Impersonation	2	2	2	0
Fraud - Welfare	0	0	0	0
Fraud - Wire	0	0	0	0
Motor Vehicle Theft	1	1	1	0
Robbery	0	0	0	0
Stolen Property Offenses	0	0	0	0
Theft - Pocket-picking	0	0	0	0
Theft - Purse Snatching	0	0	0	0
Theft - Shoplifting	4	2	1	1
Theft From Building	6	2	3	0
Theft From Coin Machine	1	0	0	0
Theft From Motor Vehicle	1	0	0	0
Theft of Motor Vehicle Parts	1	0	0	0
Theft - All Other Larceny	7	5	4	0
Crimes Against Society				
Drug/Narcotic Violations	23	20	19	0
Drug/Narcotic Equipment Violations	11	11	7	0
Gambling - Betting/Wagering	0	0	0	0
Gambling - Operating/Promoting	0	0	0	0
Gambling - Equipment Violations	0	0	0	0
Gambling - Sports Tampering	0	0	0	0
Pornography/Obscene Material	0	0	0	C
Prostitution	0	0	0	C
Prostitution Assisting/Promoting	0	0	0	o
Weapon Law Violations	1	0	0	C
Total Group A Offenses	104	68	55	2



Ridgely Police Department - 2012

2011 Population Estimate	1,777
Offense Overview	
Offense Total	82
Number Cleared	68
Percent Cleared	82.93 %
Group A Crimes per 100,000 population	4,614.5
Arrest Overview	
Total Arrests	72
Adult Arrests	63
Juvenile Arrests	9
Unknown Age	0
Arrests per 100,000 population	4,051.8
Average number offenses/incident	1.39

Domestic Violence Victims		
Offense	Reported	Cleared
Murder	0	0
Aggravated Assault	4	4
Simple Assault	18	18
Intimidation	1	1
Stalking	0	0
Forcible Rape	0	0
Forcible Sodomy	0	0
Sexual Assault W/Object	0	0
Forcible Fondling	0	0
Incest	0	0
Statutory Rape	0	0
Kidnapping/Abduction	0	0
Total	23	23

TIBRS Group B Arrests		
Offense	Adult	Juvenile
Bad Checks	0	0
Curfew/Vagrancy	0	0
Disorderly Conduct	2	2
DUI	0	0
Drunkenness	7	0
Family-Non Violent	0	0
Liquor Law Violations	0	0
Peeping Tom	0	0
Runaway	0	1
Trespass	4	0
All Other Offenses	4	1
Total Group B	17	4

	Offenses		Arrests	
TIBRS Group A Offenses	Reported	Cleared	Adult	Juvenile
Crimes Against Persons				
Murder	0	0	0	0
Negligent Manslaughter	0	0	0	0
Kidnapping/Abduction	1	1	0	0
Forcible Rape	0	0	0	0
Forcible Sodomy	0	0	0	0
Sexual Assault W/Object	0	0	0	0
Forcible Fondling	0	0	0	0
Incest	0	0	0	0
Statutory Rape	0	0	0	0
Aggravated Assault	9	7	5	2
Simple Assault	25	25	18	1
Intimidation	7	7	3	0
Stalking	0	0	0	0
Crimes Against Property				
Arson	0	0	0	0
Bribery	0	0	0	0
Burglary	11	7	6	1
Counterfeiting/Forgery	1	1	1	0
Destruction/Damage/Vandalism	8	5	2	1
Embezzlement	0	0	0	0
Extortion/Blackmail	0	0	0	0
Fraud - False Pretenses	2	2	1	0
Fraud - Credit Card/ATM	0	0	0	0
Fraud - Impersonation	0	0	0	0
Fraud - Welfare	0	0	0	0
Fraud - Wire	0	0	0	0
Motor Vehicle Theft	0	0	0	0
Robbery	2	1	1	0
Stolen Property Offenses	0	0	0	0
Theft - Pocket-picking	0	0	0	0
Theft - Purse Snatching	0	0	0	0
Theft - Shoplifting	1	1	1	0
Theft From Building	1	1	1	0
Theft From Coin Machine	0	0	0	0
Theft From Motor Vehicle	1	0	0	0
Theft of Motor Vehicle Parts	2	0	0	0
Theft - All Other Larceny	3	2	3	0
Crimes Against Society				
Drug/Narcotic Violations	4	4	3	0
Drug/Narcotic Equipment Violations	3	3	1	0
Gambling - Betting/Wagering	0	0	0	0
Gambling - Operating/Promoting	0	0	0	0
Gambling - Equipment Violations	0	0	0	0
Gambling - Sports Tampering	0	0	0	0
Pornography/Obscene Material	0	0	0	0
Prostitution	0	0	0	0
Prostitution Assisting/Promoting	0	0	0	0
Weapon Law Violations	1	1	0	0
Total Group A Offenses	82	68	46	5



Ridgetop Police Department - 2012

2011 Population Estimate	1,898
Offense Overview	
Offense Total	38
Number Cleared	25
Percent Cleared	65.79 %
Group A Crimes per 100,000 population	2,002.1
Arrest Overview	
Total Arrests	36
Adult Arrests	27
Juvenile Arrests	9
Unknown Age	0
Arrests per 100,000 population	1,896.7
Average number offenses/incident	1.03

Domestic Violence Victims		
Offense	Reported	Cleared
Murder	0	0
Aggravated Assault	1	1
Simple Assault	3	3
Intimidation	0	0
Stalking	0	0
Forcible Rape	0	0
Forcible Sodomy	0	0
Sexual Assault W/Object	1	0
Forcible Fondling	0	0
Incest	0	0
Statutory Rape	0	0
Kidnapping/Abduction	0	0
Total	5	4

TIBRS Group B Arrests		
Offense	Adult	Juvenile
Bad Checks	0	0
Curfew/Vagrancy	0	2
Disorderly Conduct	0	o
DUI	5	0
Drunkenness	1	o
Family-Non Violent	1	0
Liquor Law Violations	1	o
Peeping Tom	0	0
Runaway	0	0
Trespass	1	0
All Other Offenses	1	0
Total Group B	10	2

	Offenses		Arrests	
TIBRS Group A Offenses	Reported	Cleared	Adult	Juvenile
Crimes Against Persons				
Murder	0	0	0	0
Negligent Manslaughter	0	0	0	0
Kidnapping/Abduction	0	0	0	0
Forcible Rape	0	0	0	0
Forcible Sodomy	0	0	0	0
Sexual Assault W/Object	1	0	0	0
Forcible Fondling	0	0	0	0
Incest	0	0	0	0
Statutory Rape	0	0	0	0
Aggravated Assault	1	1	0	0
Simple Assault	6	6	3	1
Intimidation	0	0	0	0
Stalking	0	0	0	0
Crimes Against Property				
Arson	1	0	0	0
Bribery	0	0	0	0
Burglary	3	2	2	0
Counterfeiting/Forgery	1	1	0	0
Destruction/Damage/Vandalism	5	2	0	6
Embezzlement		0	0	0
Extortion/Blackmail		0	0	0
Fraud - False Pretenses		0	0	0
Fraud - Credit Card/ATM		0	0	0
Fraud - Impersonation	2	1	1	0
Fraud - Welfare	0	0	0	0
Fraud - Wire		0	0	0
Motor Vehicle Theft		1	1	0
Robbery	'	1	0	0
Stolen Property Offenses	0	0	0	0
Theft - Pocket-picking		0	0	0
Theft - Purse Snatching		0	0	0
Theft - Shoplifting	2	1	2	0
Theft From Building	4	1	0	0
Theft From Coin Machine	0	0	0	0
Theft From Motor Vehicle		0	0	0
Theft of Motor Vehicle Parts		0	0	0
Theft - All Other Larceny	3	2	2	0
Crimes Against Society	Ü	_	_	
Drug/Narcotic Violations	3	3	3	0
Drug/Narcotic Equipment Violations	3	3	3	0
Gambling - Betting/Wagering		0	0	
Gambling - Operating/Promoting		0	0	0
Gambling - Equipment Violations		0	0	0
Gambling - Sports Tampering		0	0	0
Pornography/Obscene Material		0	0	0
Prostitution		0	0	0
		0	0	
Prostitution Assisting/Promoting Weapon Law Violations		0	0	
-	38	25	17	7
Total Group A Offenses	38	25	17	/



Ripley Police Department - 2012

2011 Population Estimate	8,424
Offense Overview	
Offense Total	1,196
Number Cleared	370
Percent Cleared	30.94 %
Group A Crimes per 100,000 population	14,197.5
Arrest Overview	
Total Arrests	502
Adult Arrests	436
Juvenile Arrests	66
Unknown Age	0
Arrests per 100,000 population	5,959.2
Average number offenses/incident	1.21

Domestic Violence Victims		
Offense	Reported	Cleared
Murder	0	0
Aggravated Assault	22	17
Simple Assault	89	51
Intimidation	12	1
Stalking	0	0
Forcible Rape	2	1
Forcible Sodomy	1	0
Sexual Assault W/Object	0	0
Forcible Fondling	0	0
Incest	0	0
Statutory Rape	0	0
Kidnapping/Abduction	0	0
Total	126	70

TIBRS Group B Arrests		
Offense	Adult	Juvenile
Bad Checks	0	0
Curfew/Vagrancy	0	0
Disorderly Conduct	21	7
DUI	15	0
Drunkenness	19	0
Family-Non Violent	1	0
Liquor Law Violations	3	0
Peeping Tom	0	0
Runaway	0	0
Trespass	15	0
All Other Offenses	97	0
Total Group B	171	7

	Offenses		Arrests	
TIBRS Group A Offenses	Reported	Cleared	Adult	Juvenile
Crimes Against Persons				
Murder	3	2	2	0
Negligent Manslaughter	0	0	0	0
Kidnapping/Abduction	1	1	1	0
Forcible Rape	4	1	1	0
Forcible Sodomy	3	2	0	1
Sexual Assault W/Object	0	0	0	0
Forcible Fondling	4	3	2	0
Incest	0	0	0	0
Statutory Rape	0	0	0	0
Aggravated Assault	100	43	33	0
Simple Assault	207	114	74	21
Intimidation	66	9	8	0
Stalking	0	0	0	0
Crimes Against Property				
Arson	1	1	0	0
Bribery	0	0	0	0
Burglary	209	18	22	8
Counterfeiting/Forgery	22	4	4	0
Destruction/Damage/Vandalism	183	28	14	4
Embezzlement	4	2	2	0
Extortion/Blackmail	0	0	0	0
Fraud - False Pretenses	40	5	0	0
Fraud - Credit Card/ATM	13	3	1	0
Fraud - Impersonation	9	5	3	0
Fraud - Welfare	0	0	0	0
Fraud - Wire	0	0	0	0
Motor Vehicle Theft	13	3	2	1
Robbery	14	5	2	0
Stolen Property Offenses	0	0	0	0
Theft - Pocket-picking	1	0	0	0
Theft - Purse Snatching	0	0	0	0
Theft - Shoplifting	62	57	50	21
Theft From Building	73	14	8	2
Theft From Coin Machine	0	0	0	0
Theft From Motor Vehicle	29	7	7	0
Theft of Motor Vehicle Parts	24	0	0	0
Theft - All Other Larceny	70	2	1	0
Crimes Against Society				
Drug/Narcotic Violations	25	25	20	1
Drug/Narcotic Equipment Violations	7	7	3	0
Gambling - Betting/Wagering	0	0	0	0
Gambling - Operating/Promoting	0	0	0	0
Gambling - Equipment Violations	0	0	0	0
Gambling - Sports Tampering	0	0	0	0
Pornography/Obscene Material	0	0	0	0
Prostitution	0	0	0	0
Prostitution Assisting/Promoting	0	0	0	0
Weapon Law Violations	9	9	5	0
Total Group A Offenses	1,196	370	265	59
Total Oroup A Orienses	1,196	310	203	<u></u>



Rockwood Police Department - 2012

2011 Population Estimate	5,527
Offense Overview	
Offense Total	574
Number Cleared	263
Percent Cleared	45.82 %
Group A Crimes per 100,000 population	10,385.4
Arrest Overview	
Total Arrests	373
Adult Arrests	361
Juvenile Arrests	12
Unknown Age	0
Arrests per 100,000 population	6,748.7
Average number offenses/incident	1.05

Domestic Violence Victims		
Offense	Reported	Cleared
Murder	0	0
Aggravated Assault	3	3
Simple Assault	14	12
Intimidation	1	1
Stalking	0	0
Forcible Rape	0	0
Forcible Sodomy	0	0
Sexual Assault W/Object	0	0
Forcible Fondling	0	0
Incest	0	0
Statutory Rape	0	0
Kidnapping/Abduction	0	0
Total	18	16

TIBRS Group B Arrests		
Offense	Adult	Juvenile
Bad Checks	0	0
Curfew/Vagrancy	0	1
Disorderly Conduct	4	1
DUI	27	0
Drunkenness	33	2
Family-Non Violent	0	0
Liquor Law Violations	1	0
Peeping Tom	1	0
Runaway	0	0
Trespass	26	0
All Other Offenses	24	6
Total Group B	116	10

	Offenses		Arrests	
TIBRS Group A Offenses	Reported	Cleared	Adult	Juvenile
Crimes Against Persons				
Murder	0	0	0	0
Negligent Manslaughter	0	0	0	0
Kidnapping/Abduction	1	1	0	0
Forcible Rape	1	0	0	0
Forcible Sodomy	0	0	0	0
Sexual Assault W/Object	0	0	0	0
Forcible Fondling	0	0	0	0
Incest	0	0	0	0
Statutory Rape	0	0	0	0
Aggravated Assault	26	18	14	0
Simple Assault	54	37	33	0
Intimidation	15	4	4	0
Stalking	1	1	1	0
Crimes Against Property				
Arson	0	0	0	0
Bribery	0	0	0	0
Burglary	80	23	27	2
Counterfeiting/Forgery	11	7	6	0
Destruction/Damage/Vandalism	59	7	4	0
Embezzlement	0	0	0	0
Extortion/Blackmail	0	0	0	0
Fraud - False Pretenses	0	0	0	0
Fraud - Credit Card/ATM	10	1	0	0
Fraud - Impersonation	6	6	3	0
Fraud - Welfare	0	0	0	0
Fraud - Wire	0	0	0	0
Motor Vehicle Theft	8	2	2	0
Robbery	2	1	1	0
Stolen Property Offenses	0	0	0	0
Theft - Pocket-picking	0	0	0	0
Theft - Purse Snatching	0	0	0	0
Theft - Shoplifting	104	90	91	0
Theft From Building	54	8	7	0
Theft From Coin Machine	1	0	0	0
Theft From Motor Vehicle	26	7	6	0
Theft of Motor Vehicle Parts	5	0	0	0
Theft - All Other Larceny	77	17	15	0
Crimes Against Society				
Drug/Narcotic Violations	21	21	21	0
Drug/Narcotic Equipment Violations	9	9	7	О
Gambling - Betting/Wagering	0	0	0	0
Gambling - Operating/Promoting	0	0	0	0
Gambling - Equipment Violations	0	0	0	0
Gambling - Sports Tampering	0	0	0	0
Pornography/Obscene Material	0	0	0	0
Prostitution	0	0	0	0
Prostitution Assisting/Promoting	0	0	0	0
Weapon Law Violations	3	3	3	0
Total Group A Offenses	574	263	245	2



Rogersville Police Department - 2012

2011 Population Estimate	4,427
Offense Overview	
Offense Total	692
Number Cleared	128
Percent Cleared	18.50 %
Group A Crimes per 100,000 population	15,631.4
Arrest Overview	
Total Arrests	202
Adult Arrests	199
Juvenile Arrests	3
Unknown Age	0
Arrests per 100,000 population	4,562.9
Average number offenses/incident	1.17

Domestic Violence Victims		
Offense	Reported	Cleared
Murder	0	0
Aggravated Assault	3	2
Simple Assault	22	5
Intimidation	1	0
Stalking	1	0
Forcible Rape	0	0
Forcible Sodomy	0	0
Sexual Assault W/Object	0	0
Forcible Fondling	0	0
Incest	0	0
Statutory Rape	0	0
Kidnapping/Abduction	0	0
Total	27	7

TIBRS Group B Arrests		
Offense	Adult	Juvenile
Bad Checks	2	0
Curfew/Vagrancy	0	0
Disorderly Conduct	3	0
DUI	16	0
Drunkenness	39	0
Family-Non Violent	0	0
Liquor Law Violations	1	0
Peeping Tom	0	0
Runaway	0	0
Trespass	17	0
All Other Offenses	4	0
Total Group B	82	0

	Offenses		Arrests	
TIBRS Group A Offenses	Reported	Cleared	Adult	Juvenile
Crimes Against Persons				
Murder	0	0	0	0
Negligent Manslaughter	0	0	0	0
Kidnapping/Abduction	0	0	0	0
Forcible Rape	0	0	0	0
Forcible Sodomy	0	0	0	0
Sexual Assault W/Object	0	0	0	0
Forcible Fondling	0	0	0	0
Incest	0	0	0	0
Statutory Rape	1	1	1	0
Aggravated Assault	16	5	6	0
Simple Assault	68	8	5	0
Intimidation	12	1	1	0
Stalking	3	0	0	0
Crimes Against Property				
Arson	1	0	0	0
Bribery	0	0	0	0
Burglary	56	3	3	0
Counterfeiting/Forgery	63	2	1	0
Destruction/Damage/Vandalism	56	4	4	0
Embezzlement	7	0	0	0
Extortion/Blackmail	0	0	0	0
Fraud - False Pretenses	75	5	5	0
Fraud - Credit Card/ATM	61	0	0	0
Fraud - Impersonation	1	1	1	0
Fraud - Welfare	2	0	0	0
Fraud - Wire	2	0	0	0
Motor Vehicle Theft	11	0	0	0
Robbery	3	0	0	0
Stolen Property Offenses	0	0	0	0
Theft - Pocket-picking	0	0	0	0
Theft - Purse Snatching	0	0	0	0
Theft - Shoplifting	81	63	68	2
Theft From Building	42	0	0	0
Theft From Coin Machine	6	0	0	0
Theft From Motor Vehicle	32	2	1	0
Theft of Motor Vehicle Parts	18	0	0	0
Theft - All Other Larceny	45	4	2	1
Crimes Against Society				
Drug/Narcotic Violations	15	14	14	0
Drug/Narcotic Equipment Violations	13	13	3	0
Gambling - Betting/Wagering	0	0	0	0
Gambling - Operating/Promoting	0	0	0	0
Gambling - Equipment Violations	0	0	0	0
Gambling - Sports Tampering	0	0	0	0
Pornography/Obscene Material	0	0	0	0
Prostitution	0	0	0	0
Prostitution Assisting/Promoting	0	0	0	0
Weapon Law Violations	2	2	2	0
Total Group A Offenses	692	128	117	3
Total Oroap / Orichoco	I 332	0		



Rossville Police Department - 2012

2011 Population Estimate	666
Offense Overview	
Offense Total	36
Number Cleared	18
Percent Cleared	50.00 %
Group A Crimes per 100,000 population	5,405.4
Arrest Overview	
Total Arrests	18
Adult Arrests	18
Juvenile Arrests	0
Unknown Age	0
Arrests per 100,000 population	2,702.7
Average number offenses/incident	1.13

Domestic Violence Victims		
Offense	Reported	Cleared
Murder	0	0
Aggravated Assault	0	0
Simple Assault	1	0
Intimidation	1	1
Stalking	0	0
Forcible Rape	0	0
Forcible Sodomy	0	0
Sexual Assault W/Object	0	0
Forcible Fondling	0	0
Incest	0	0
Statutory Rape	0	0
Kidnapping/Abduction	0	0
Total	2	1

TIBRS Group B Arrests		
Offense	Adult	Juvenile
Bad Checks	0	0
Curfew/Vagrancy	0	0
Disorderly Conduct	2	0
DUI	3	0
Drunkenness	0	0
Family-Non Violent	0	0
Liquor Law Violations	1	0
Peeping Tom	0	0
Runaway	0	0
Trespass	2	0
All Other Offenses	4	0
Total Group B	12	0

	Offer	nses	Arre	ests
TIBRS Group A Offenses	Reported	Cleared	Adult	Juvenile
Crimes Against Persons				
Murder	0	0	0	0
Negligent Manslaughter	0	0	0	0
Kidnapping/Abduction	0	0	0	0
Forcible Rape	0	0	0	0
Forcible Sodomy	0	0	0	0
Sexual Assault W/Object	0	0	0	0
Forcible Fondling	0	0	0	0
Incest	0	0	0	0
Statutory Rape	0	0	0	0
Aggravated Assault	0	0	0	0
Simple Assault	5	2	2	0
Intimidation	6	5	1	0
Stalking	0	0	0	0
Crimes Against Property				
Arson	0	0	0	0
Bribery		0	0	0
Burglary		0	0	
Counterfeiting/Forgery	3	2	0	0
Destruction/Damage/Vandalism	8	1	2	
Embezzlement		0	0	0
Extortion/Blackmail		0	0	
Fraud - False Pretenses	2	2	0	
Fraud - Credit Card/ATM		1	0	
Fraud - Impersonation		0	0	
Fraud - Welfare		0	0	
Fraud - Wire		0	0	
Motor Vehicle Theft		0		
	0 0	0	0	0
Robbery Stelen Branerty Offenses				
Stolen Property Offenses	0	0	0	
Theft - Pocket-picking Theft - Purse Snatching	0 0	0	0	0
		0	0	0
Theft - Shoplifting	0			0
Theft From Building	2	1	0	0
Theft From Coin Machine Theft From Motor Vehicle	0	0	0	0
	2	0	0	0
Theft All Other Lerence	1 2	0	0	0
Theft - All Other Larceny Crimes Against Society	2	0	0	0
Drug/Narcotic Violations	3	3	1	0
			1	0
Drug/Narcotic Equipment Violations Gambling Rotting/Wagaring	1	1	0	
Gambling - Betting/Wagering	0	0	0	0
Gambling - Operating/Promoting	0	0	0	0
Gambling - Equipment Violations	0	_	0	0
Gambling - Sports Tampering	0	0	0	0
Pornography/Obscene Material	0	0	0	0
Prostitution	0	0	0	0
Prostitution Assisting/Promoting	0	0	0	0
Weapon Law Violations	0	0	0	0
Total Group A Offenses	36	18	6	0



Rutherford Police Department - 2012

2011 Population Estimate	1,158
Offense Overview	
Offense Total	38
Number Cleared	6
Percent Cleared	15.79 %
Group A Crimes per 100,000 population	3,281.5
Arrest Overview	
Total Arrests	8
Adult Arrests	8
Juvenile Arrests	0
Unknown Age	0
Arrests per 100,000 population	690.8
Average number offenses/incident	1.00

Domestic Violence Victims		
Offense	Reported	Cleared
Murder	0	0
Aggravated Assault	0	0
Simple Assault	4	2
Intimidation	2	0
Stalking	0	0
Forcible Rape	0	0
Forcible Sodomy	0	0
Sexual Assault W/Object	0	0
Forcible Fondling	0	0
Incest	0	0
Statutory Rape	0	0
Kidnapping/Abduction	0	0
Total	6	2

TIBRS Group B Arrests		
Offense	Adult	Juvenile
Bad Checks	0	0
Curfew/Vagrancy	0	0
Disorderly Conduct	0	o
DUI	1	o
Drunkenness	1	o
Family-Non Violent	0	0
Liquor Law Violations	0	o
Peeping Tom	0	0
Runaway	0	0
Trespass	0	0
All Other Offenses	0	0
Total Group B	2	0

	Offenses		Arrests	
TIBRS Group A Offenses	Reported	Cleared	Adult	Juvenile
Crimes Against Persons				
Murder	0	0	0	0
Negligent Manslaughter	0	0	0	0
Kidnapping/Abduction	0	0	0	0
Forcible Rape	0	0	0	0
Forcible Sodomy	0	0	0	0
Sexual Assault W/Object	0	0	0	0
Forcible Fondling	0	0	0	0
Incest	0	0	0	0
Statutory Rape	0	0	0	0
Aggravated Assault	1	1	1	0
Simple Assault	8	2	2	0
Intimidation	4	1	1	0
Stalking	0	0	0	0
Crimes Against Property				
Arson	0	0	0	0
Bribery	0	0	0	0
Burglary	8	0	0	0
Counterfeiting/Forgery	0	0	0	0
Destruction/Damage/Vandalism	8	0	0	0
Embezzlement		0	0	0
Extortion/Blackmail		0	0	0
Fraud - False Pretenses		0	0	0
Fraud - Credit Card/ATM		0	0	0
Fraud - Impersonation		0	0	0
Fraud - Welfare		0	0	0
Fraud - Wire		0	0	0
Motor Vehicle Theft				0
	0 0	0	0	0
Robbery Stolen Bronerty Offenses				
Stolen Property Offenses	0	0	0	0
Theft - Pocket-picking Theft - Purse Snatching	0 0	0	0	0
		0	0	_
Theft - Shoplifting	1			0
Theft From Building Theft From Coin Machine	6	1	1	0
Theft From Motor Vehicle	0	0	0	0
	0	0	0	0
Theft of Motor Vehicle Parts Theft - All Other Larceny	0	0	0	0
Crimes Against Society		0	0	0
	1	1	1	0
Drug/Narcotic Violations Drug/Narcotic Equipment Violations	1		1	0
Drug/Narcotic Equipment Violations	0	0	0	0
Gambling - Betting/Wagering	0	0	0	0
Gambling - Operating/Promoting	0	0	0	0
Gambling - Equipment Violations	0	0	0	0
Gambling - Sports Tampering	0	0	0	0
Pornography/Obscene Material	0	0	0	0
Prostitution	0	0	0	0
Prostitution Assisting/Promoting	0	0	0	0
Weapon Law Violations	0	0	0	0
Total Group A Offenses	38	6	6	0



Rutledge Police Department - 2012

2011 Population Estimate	1,129
Offense Overview	
Offense Total	104
Number Cleared	56
Percent Cleared	53.85 %
Group A Crimes per 100,000 population	9,211.7
Arrest Overview	
Total Arrests	90
Adult Arrests	74
Juvenile Arrests	16
Unknown Age	0
Arrests per 100,000 population	7,971.7
Average number offenses/incident	1.12

Domestic Violence Victims		
Offense	Reported	Cleared
Murder	0	0
Aggravated Assault	0	0
Simple Assault	8	7
Intimidation	0	0
Stalking	0	0
Forcible Rape	0	0
Forcible Sodomy	0	0
Sexual Assault W/Object	0	0
Forcible Fondling	0	0
Incest	0	0
Statutory Rape	0	0
Kidnapping/Abduction	0	0
Total	8	7

TIBRS Group B Arrests		
Offense	Adult	Juvenile
Bad Checks	2	0
Curfew/Vagrancy	0	0
Disorderly Conduct	0	o
DUI	9	o
Drunkenness	6	o
Family-Non Violent	0	0
Liquor Law Violations	0	o
Peeping Tom	0	0
Runaway	0	0
Trespass	0	0
All Other Offenses	14	4
Total Group B	31	4

	Offenses		Arrests	
TIBRS Group A Offenses	Reported	Cleared	Adult	Juvenile
Crimes Against Persons				
Murder	0	0	0	0
Negligent Manslaughter	0	0	0	0
Kidnapping/Abduction	0	0	0	0
Forcible Rape	0	0	0	0
Forcible Sodomy	0	0	0	0
Sexual Assault W/Object	0	0	0	0
Forcible Fondling	0	0	0	0
Incest	0	0	0	0
Statutory Rape	0	0	0	0
Aggravated Assault	2	2	1	1
Simple Assault	17	13	9	5
Intimidation	0	0	0	0
Stalking	1	1	1	0
Crimes Against Property				
Arson	0	0	0	0
Bribery	0	0	0	0
Burglary	6	1	1	0
Counterfeiting/Forgery	7	2	1	0
Destruction/Damage/Vandalism	16	4	2	3
Embezzlement	0	0	0	0
Extortion/Blackmail		0	0	0
Fraud - False Pretenses		0	0	0
Fraud - Credit Card/ATM		1	1	0
Fraud - Impersonation	0	0	0	0
Fraud - Welfare		0	0	0
Fraud - Wire		0	0	0
Motor Vehicle Theft	3	1	1	0
Robbery		0	0	0
Stolen Property Offenses		0	0	0
Theft - Pocket-picking		0	0	0
Theft - Purse Snatching		0	0	0
Theft - Shoplifting	5	2	3	0
Theft From Building	8	1	1	0
Theft From Coin Machine		0	0	0
Theft From Motor Vehicle	3	0	0	0
Theft of Motor Vehicle Parts		0	0	0
Theft - All Other Larceny	13	6	6	0
Crimes Against Society	10	Ü	Ü	
Drug/Narcotic Violations	10	10	8	2
Drug/Narcotic Equipment Violations	12	12	8	1
Gambling - Betting/Wagering	0	0	0	0
Gambling - Operating/Promoting		0	0	0
Gambling - Equipment Violations		0	0	0
Gambling - Sports Tampering		0	0	0
Pornography/Obscene Material		0	0	
Prostitution		0	0	0
Prostitution Assisting/Promoting		0	0	
Weapon Law Violations		0	0	
Total Group A Offenses	104	56	43	12
Total Group A Offenses	104	96	43	12



Saltillo Police Department - 2012

2011 Population Estimate	515
Offense Overview	
Offense Total	19
Number Cleared	10
Percent Cleared	52.63 %
Group A Crimes per 100,000 population	3,689.3
Arrest Overview	
Total Arrests	24
Adult Arrests	22
Juvenile Arrests	2
Unknown Age	0
Arrests per 100,000 population	4,660.2
Average number offenses/incident	1.27

Domestic Violence Victims		
Offense	Reported	Cleared
Murder	0	0
Aggravated Assault	0	0
Simple Assault	2	2
Intimidation	0	0
Stalking	0	0
Forcible Rape	0	0
Forcible Sodomy	0	0
Sexual Assault W/Object	0	0
Forcible Fondling	0	0
Incest	0	0
Statutory Rape	0	0
Kidnapping/Abduction	0	0
Total	2	2

TIBRS Group B Arrests		
Offense	Adult	Juvenile
Bad Checks	0	0
Curfew/Vagrancy	0	0
Disorderly Conduct	0	0
DUI	8	0
Drunkenness	4	1
Family-Non Violent	0	0
Liquor Law Violations	3	0
Peeping Tom	0	0
Runaway	0	0
Trespass	0	0
All Other Offenses	0	1
Total Group B	15	2

	Offer	nses	Arre	ests
TIBRS Group A Offenses	Reported	Cleared	Adult	Juvenile
Crimes Against Persons				
Murder	0	0	0	0
Negligent Manslaughter	0	0	0	0
Kidnapping/Abduction	0	0	0	0
Forcible Rape	0	0	0	0
Forcible Sodomy	0	0	0	0
Sexual Assault W/Object	0	0	0	0
Forcible Fondling	0	0	0	0
Incest	0	0	0	0
Statutory Rape	0	0	0	0
Aggravated Assault	0	0	0	0
Simple Assault	4	3	2	0
Intimidation	0	0	0	0
Stalking	0	0	0	0
Crimes Against Property				
Arson	0	0	0	0
Bribery	0	0	0	0
Burglary	0	0	0	0
Counterfeiting/Forgery	0	0	0	0
Destruction/Damage/Vandalism	2	0	0	0
Embezzlement	0	0	0	0
Extortion/Blackmail	0	0	0	0
Fraud - False Pretenses	0	0	0	0
Fraud - Credit Card/ATM	0	0	0	0
Fraud - Impersonation	1	1	1	0
Fraud - Welfare	0	0	0	0
Fraud - Wire	1	0	0	0
Motor Vehicle Theft	0	0	0	0
Robbery	0	0	0	0
Stolen Property Offenses	0	0	0	0
Theft - Pocket-picking	0	0	0	0
Theft - Purse Snatching		0	0	0
Theft - Shoplifting	0	0	0	0
Theft From Building		0	0	0
Theft From Coin Machine	0	0	0	0
Theft From Motor Vehicle		0	0	0
Theft of Motor Vehicle Parts		0	0	0
Theft - All Other Larceny	5	1	1	0
Crimes Against Society				
Drug/Narcotic Violations	3	3	2	0
Drug/Narcotic Equipment Violations	2	1	1	0
Gambling - Betting/Wagering	0	0	0	0
Gambling - Operating/Promoting	0	0	0	0
Gambling - Equipment Violations	0	0	0	0
Gambling - Sports Tampering	0	0	0	0
Pornography/Obscene Material		0	0	0
Prostitution		0	0	0
Prostitution Assisting/Promoting		0	0	0
Weapon Law Violations		1	0	0
Total Group A Offenses	19	10	7	0
Total Orotop A Orienses	19	10	•	۱ '



Samburg Police Department - 2012

2011 Population Estimate	218
Offense Overview	
Offense Total	13
Number Cleared	4
Percent Cleared	30.77 %
Group A Crimes per 100,000 population	5,963.3
Arrest Overview	
Total Arrests	2
Adult Arrests	2
Juvenile Arrests	0
Unknown Age	0
Arrests per 100,000 population	917.4
Average number offenses/incident	1.18

Domestic Violence Victims		
Offense	Reported	Cleared
Murder	0	0
Aggravated Assault	0	0
Simple Assault	0	0
Intimidation	0	0
Stalking	0	0
Forcible Rape	0	0
Forcible Sodomy	0	0
Sexual Assault W/Object	0	0
Forcible Fondling	0	0
Incest	0	0
Statutory Rape	0	0
Kidnapping/Abduction	0	0
Total	0	0

TIBRS Group B Arrests		
Offense	Adult	Juvenile
Bad Checks	0	0
Curfew/Vagrancy	0	0
Disorderly Conduct	0	0
DUI	0	0
Drunkenness	0	0
Family-Non Violent	0	0
Liquor Law Violations	0	0
Peeping Tom	0	0
Runaway	0	0
Trespass	0	0
All Other Offenses	0	0
Total Group B	0	0

	Offenses		Arrests	
TIBRS Group A Offenses	Reported	Cleared	Adult	Juvenile
Crimes Against Persons				
Murder	0	0	0	0
Negligent Manslaughter	0	0	0	0
Kidnapping/Abduction	0	0	0	0
Forcible Rape	0	0	0	0
Forcible Sodomy	0	0	0	0
Sexual Assault W/Object	0	0	0	0
Forcible Fondling	0	0	0	0
Incest	0	0	0	0
Statutory Rape	0	0	0	0
Aggravated Assault	1	1	1	0
Simple Assault	2	2	0	0
Intimidation	0	0	0	0
Stalking	0	0	0	0
Crimes Against Property				
Arson	0	0	0	0
Bribery	0	0	0	0
Burglary	2	0	0	0
Counterfeiting/Forgery	0	0	0	0
Destruction/Damage/Vandalism	2	0	0	0
Embezzlement	0	0	0	0
Extortion/Blackmail	0	0	0	0
Fraud - False Pretenses	0	0	0	0
Fraud - Credit Card/ATM	0	0	0	0
Fraud - Impersonation	0	0	0	0
Fraud - Welfare	0	0	0	0
Fraud - Wire	0	0	0	0
Motor Vehicle Theft	0	0	0	0
Robbery	0	0	0	0
Stolen Property Offenses	0	0	0	0
Theft - Pocket-picking	0	0	0	0
Theft - Purse Snatching	0	0	0	0
Theft - Shoplifting	0	0	0	0
Theft From Building	3	1	1	0
Theft From Coin Machine	0	0	0	0
Theft From Motor Vehicle	2	0	0	0
Theft of Motor Vehicle Parts	0	0	0	0
Theft - All Other Larceny	1	0	0	0
Crimes Against Society				
Drug/Narcotic Violations	0	0	0	0
Drug/Narcotic Equipment Violations	0	0	0	0
Gambling - Betting/Wagering	0	0	0	0
Gambling - Operating/Promoting	0	0	0	0
Gambling - Equipment Violations	0	0	0	0
Gambling - Sports Tampering	0	0	0	0
Pornography/Obscene Material	0	0	0	0
Prostitution	0	0	0	0
Prostitution Assisting/Promoting	0	0	0	0
Weapon Law Violations	0	0	0	0
Total Group A Offenses	13	4	2	0



Savannah Police Department - 2012

2011 Population Estimate	6,943
Offense Overview	
Offense Total	1,052
Number Cleared	403
Percent Cleared	38.31 %
Group A Crimes per 100,000 population	15,152.0
Arrest Overview	
Total Arrests	572
Adult Arrests	513
Juvenile Arrests	59
Unknown Age	0
Arrests per 100,000 population	8,238.5
Average number offenses/incident	1.13

Domestic Violence Victims		
Offense	Reported	Cleared
Murder	0	0
Aggravated Assault	13	10
Simple Assault	109	78
Intimidation	15	0
Stalking	1	0
Forcible Rape	2	1
Forcible Sodomy	1	1
Sexual Assault W/Object	1	0
Forcible Fondling	1	0
Incest	0	0
Statutory Rape	0	0
Kidnapping/Abduction	0	0
Total	143	90

TIBRS Group B Arrests		
Offense	Adult	Juvenile
Bad Checks	0	0
Curfew/Vagrancy	0	0
Disorderly Conduct	9	0
DUI	32	0
Drunkenness	104	0
Family-Non Violent	0	0
Liquor Law Violations	1	0
Peeping Tom	1	0
Runaway	0	2
Trespass	10	0
All Other Offenses	36	21
Total Group B	193	23

	Offenses		Arrests	
TIBRS Group A Offenses	Reported	Cleared	Adult	Juvenile
Crimes Against Persons				
Murder	1	1	1	0
Negligent Manslaughter	0	0	0	0
Kidnapping/Abduction	0	0	0	0
Forcible Rape	4	1	0	1
Forcible Sodomy	1	1	0	0
Sexual Assault W/Object	1	0	0	0
Forcible Fondling	2	0	0	0
Incest	0	0	0	0
Statutory Rape	0	0	0	0
Aggravated Assault	44	22	20	2
Simple Assault	154	91	71	4
Intimidation	65	0	0	0
Stalking	2	0	0	0
Crimes Against Property				
Arson	3	0	0	0
Bribery	1	1	1	0
Burglary	110	30	21	15
Counterfeiting/Forgery	21	18	14	0
Destruction/Damage/Vandalism	124	32	13	1
Embezzlement	4	1	1	0
Extortion/Blackmail	0	0	0	0
Fraud - False Pretenses	38	24	10	0
Fraud - Credit Card/ATM	24	14	12	0
Fraud - Impersonation	1	1	1	0
Fraud - Welfare	0	0	0	0
Fraud - Wire	6	0	0	0
Motor Vehicle Theft	22	3	2	1
Robbery	8	4	4	2
Stolen Property Offenses	5	5	4	0
Theft - Pocket-picking	2	0	0	0
Theft - Purse Snatching	2	0	0	0
Theft - Shoplifting	96	83	92	8
Theft From Building	82	8	8	0
Theft From Coin Machine	0	0	0	0
Theft From Motor Vehicle	72	4	6	0
Theft of Motor Vehicle Parts	34	0	0	0
Theft - All Other Larceny	76	14	13	0
Crimes Against Society				
Drug/Narcotic Violations	27	25	16	2
Drug/Narcotic Equipment Violations	17	17	7	0
Gambling - Betting/Wagering	0	0	0	0
Gambling - Operating/Promoting	0	0	0	0
Gambling - Equipment Violations	0	0	0	0
Gambling - Sports Tampering	0	0	0	0
Pornography/Obscene Material	0	0	0	0
Prostitution	0	0	0	0
Prostitution Assisting/Promoting	0	0	0	0
Weapon Law Violations	3	3	3	0
Total Group A Offenses	1,052	403	320	36



Scotts Hill Police Department - 2012

2011 Population Estimate	984
Offense Overview	
Offense Total	27
Number Cleared	13
Percent Cleared	48.15 %
Group A Crimes per 100,000 population	2,743.9
Arrest Overview	
Total Arrests	14
Adult Arrests	14
Juvenile Arrests	0
Unknown Age	0
Arrests per 100,000 population	1,422.8
Average number offenses/incident	1.00

Domestic Violence Victims		
Offense	Reported	Cleared
Murder	0	0
Aggravated Assault	0	0
Simple Assault	5	4
Intimidation	0	0
Stalking	0	0
Forcible Rape	0	0
Forcible Sodomy	0	0
Sexual Assault W/Object	0	0
Forcible Fondling	0	0
Incest	0	0
Statutory Rape	0	0
Kidnapping/Abduction	0	0
Total	5	4

TIBRS Group B Arrests		
Offense	Adult	Juvenile
Bad Checks	0	0
Curfew/Vagrancy	0	0
Disorderly Conduct	0	o
DUI	2	o
Drunkenness	1	o
Family-Non Violent	1	0
Liquor Law Violations	0	o
Peeping Tom	0	0
Runaway	0	o
Trespass	0	o
All Other Offenses	0	0
Total Group B	4	0

	Offenses		Arrests	
TIBRS Group A Offenses	Reported	Cleared	Adult	Juvenile
Crimes Against Persons				
Murder	0	0	0	0
Negligent Manslaughter	0	0	0	0
Kidnapping/Abduction	0	0	0	0
Forcible Rape	0	0	0	0
Forcible Sodomy	0	0	0	0
Sexual Assault W/Object	0	0	0	0
Forcible Fondling	0	0	0	0
Incest	0	0	0	0
Statutory Rape	0	0	0	0
Aggravated Assault	1	0	0	0
Simple Assault	6	5	5	0
Intimidation	0	0	0	0
Stalking	0	0	0	0
Crimes Against Property				
Arson	0	0	0	0
Bribery	0	0	0	0
Burglary	5	1	1	0
Counterfeiting/Forgery	1	0	0	0
Destruction/Damage/Vandalism	6	3	1	0
Embezzlement	0	0	0	0
Extortion/Blackmail	0	0	0	0
Fraud - False Pretenses	2	0	0	0
Fraud - Credit Card/ATM	1	0	0	0
Fraud - Impersonation	0	0	0	0
Fraud - Welfare	0	0	0	0
Fraud - Wire	0	0	0	0
Motor Vehicle Theft	1	1	0	0
Robbery	0	0	0	0
Stolen Property Offenses	0	0	0	0
Theft - Pocket-picking	0	0	0	0
Theft - Purse Snatching	0	0	0	0
Theft - Shoplifting	0	0	0	0
Theft From Building	2	1	1	0
Theft From Coin Machine	0	0	0	0
Theft From Motor Vehicle	0	0	0	0
Theft of Motor Vehicle Parts	0	0	0	0
Theft - All Other Larceny	0	0	0	0
Crimes Against Society				
Drug/Narcotic Violations	2	2	2	0
Drug/Narcotic Equipment Violations	0	0	0	0
Gambling - Betting/Wagering	0	0	0	0
Gambling - Operating/Promoting	0	0	0	0
Gambling - Equipment Violations	0	0	0	0
Gambling - Sports Tampering	0	0	0	0
Pornography/Obscene Material	0	0	0	o
Prostitution	0	0	0	C
Prostitution Assisting/Promoting	0	0	0	C
Weapon Law Violations	0	0	0	C
Total Group A Offenses	27	13	10	0



Selmer Police Department - 2012

2011 Population Estimate	4,400
Offense Overview	
Offense Total	529
Number Cleared	185
Percent Cleared	34.97 %
Group A Crimes per 100,000 population	12,022.7
Arrest Overview	
Total Arrests	301
Adult Arrests	281
Juvenile Arrests	20
Unknown Age	0
Arrests per 100,000 population	6,840.9
Average number offenses/incident	1.13

Domestic Violence Victims		
Offense	Reported	Cleared
Murder	0	0
Aggravated Assault	13	11
Simple Assault	63	37
Intimidation	21	5
Stalking	0	0
Forcible Rape	0	0
Forcible Sodomy	0	0
Sexual Assault W/Object	0	0
Forcible Fondling	1	0
Incest	0	0
Statutory Rape	0	0
Kidnapping/Abduction	1	1
Total	99	54

TIBRS Group B Arrests		
Offense	Adult	Juvenile
Bad Checks	0	0
Curfew/Vagrancy	0	8
Disorderly Conduct	9	0
DUI	29	0
Drunkenness	21	0
Family-Non Violent	0	0
Liquor Law Violations	1	0
Peeping Tom	0	0
Runaway	0	1
Trespass	3	6
All Other Offenses	61	2
Total Group B	124	17

	Offenses		Arrests	
TIBRS Group A Offenses	Reported	Cleared	Adult	Juvenile
Crimes Against Persons				
Murder	0	0	0	0
Negligent Manslaughter	0	0	0	0
Kidnapping/Abduction	2	2	0	0
Forcible Rape	1	0	0	0
Forcible Sodomy	0	0	0	0
Sexual Assault W/Object	0	0	0	0
Forcible Fondling	1	0	0	0
Incest	0	0	0	0
Statutory Rape	1	1	1	0
Aggravated Assault	39	26	16	1
Simple Assault	101	49	41	0
Intimidation	67	8	6	0
Stalking	1	0	0	0
Crimes Against Property				
Arson	0	0	0	0
Bribery	0	0	0	0
Burglary	48	8	6	0
Counterfeiting/Forgery	10	1	1	0
Destruction/Damage/Vandalism	40	2	0	0
Embezzlement	1	1	1	0
Extortion/Blackmail	0	0	0	0
Fraud - False Pretenses	7	1	2	0
Fraud - Credit Card/ATM	0	0	0	0
Fraud - Impersonation	3	1	1	0
Fraud - Welfare	0	0	0	0
Fraud - Wire	0	0	0	0
Motor Vehicle Theft	9	2	1	0
Robbery	4	2	2	0
Stolen Property Offenses	0	0	0	0
Theft - Pocket-picking	0	0	0	0
Theft - Purse Snatching	0	0	0	0
Theft - Shoplifting	27	22	22	2
Theft From Building	42	5	4	0
Theft From Coin Machine	0	0	0	0
Theft From Motor Vehicle	24	3	4	0
Theft of Motor Vehicle Parts	4	0	0	0
Theft - All Other Larceny	49	4	8	0
Crimes Against Society				
Drug/Narcotic Violations	30	30	30	0
Drug/Narcotic Equipment Violations	12	12	7	0
Gambling - Betting/Wagering	0	0	0	0
Gambling - Operating/Promoting	0	0	0	0
Gambling - Equipment Violations	0	0	0	0
Gambling - Sports Tampering	0	0	0	0
Pornography/Obscene Material	0	0	0	0
Prostitution	0	0	0	0
Prostitution Assisting/Promoting	0	0	0	0
Weapon Law Violations	6	5	4	0
Total Group A Offenses	529	185	157	3



Sevierville Police Department - 2012

2011 Population Estimate	15,037
Offense Overview	
Offense Total	1,887
Number Cleared	987
Percent Cleared	52.31 %
Group A Crimes per 100,000 population	12,549.0
Arrest Overview	
Total Arrests	1,486
Adult Arrests	1,260
Juvenile Arrests	226
Unknown Age	0
Arrests per 100,000 population	9,882.3
Average number offenses/incident	1.13

Domestic Violence Victims		
Offense	Reported	Cleared
Murder	0	0
Aggravated Assault	30	28
Simple Assault	91	72
Intimidation	25	18
Stalking	3	3
Forcible Rape	1	0
Forcible Sodomy	1	1
Sexual Assault W/Object	1	1
Forcible Fondling	2	1
Incest	0	0
Statutory Rape	1	0
Kidnapping/Abduction	1	0
Total	156	124

TIBRS Group B Arrests		
Offense	Adult	Juvenile
Bad Checks	1	0
Curfew/Vagrancy	0	0
Disorderly Conduct	9	3
DUI	151	0
Drunkenness	141	2
Family-Non Violent	3	0
Liquor Law Violations	26	8
Peeping Tom	0	0
Runaway	0	9
Trespass	6	0
All Other Offenses	281	131
Total Group B	618	153

	Offenses		Arrests	
TIBRS Group A Offenses	Reported	Cleared	Adult	Juvenile
Crimes Against Persons				
Murder	0	0	0	0
Negligent Manslaughter	0	0	0	0
Kidnapping/Abduction	1	0	0	0
Forcible Rape	8	3	1	0
Forcible Sodomy	3	2	1	0
Sexual Assault W/Object	2	1	1	0
Forcible Fondling	5	3	0	0
Incest	0	0	0	0
Statutory Rape	4	3	2	0
Aggravated Assault	65	51	30	6
Simple Assault	161	127	57	14
Intimidation	63	41	12	0
Stalking	6	4	0	0
Crimes Against Property				
Arson	1	1	0	0
Bribery	0	0	0	0
Burglary	139	22	20	0
Counterfeiting/Forgery	79	20	6	0
Destruction/Damage/Vandalism	112	32	10	1
Embezzlement	43	30	14	0
Extortion/Blackmail	1	0	0	0
Fraud - False Pretenses	125	49	18	0
Fraud - Credit Card/ATM	39	7	1	0
Fraud - Impersonation	8	3	2	0
Fraud - Welfare	0	0	0	0
Fraud - Wire	5	0	0	0
Motor Vehicle Theft	49	12	5	5
Robbery	10	8	6	0
Stolen Property Offenses	14	14	17	0
Theft - Pocket-picking	0	0	0	0
Theft - Purse Snatching	2	1	3	0
Theft - Shoplifting	231	175	188	19
Theft From Building	132	50	21	3
Theft From Coin Machine	27	3	2	0
Theft From Motor Vehicle	103	31	10	0
Theft of Motor Vehicle Parts	58	13	7	0
Theft - All Other Larceny	126	21	29	0
Crimes Against Society				
Drug/Narcotic Violations	162	159	129	20
Drug/Narcotic Equipment Violations	87	87	45	2
Gambling - Betting/Wagering	0	0	0	0
Gambling - Operating/Promoting	0	0	0	0
Gambling - Equipment Violations	0	0	0	0
Gambling - Sports Tampering	0	0	0	0
Pornography/Obscene Material	3	1	1	0
Prostitution	1	1	1	0
Prostitution Assisting/Promoting	0	0	0	0
Weapon Law Violations	12	12	3	3
Total Group A Offenses	1,887	987	642	73



Sharon Police Department - 2012

2011 Population Estimate	942
Offense Overview	
Offense Total	65
Number Cleared	5
Percent Cleared	7.69 %
Group A Crimes per 100,000 population	6,900.2
Arrest Overview	
Total Arrests	18
Adult Arrests	18
Juvenile Arrests	0
Unknown Age	0
Arrests per 100,000 population	1,910.8
Average number offenses/incident	1.08

Domestic Violence Victims		
Offense	Reported	Cleared
Murder	0	0
Aggravated Assault	1	1
Simple Assault	2	0
Intimidation	0	0
Stalking	0	0
Forcible Rape	0	0
Forcible Sodomy	0	0
Sexual Assault W/Object	0	0
Forcible Fondling	0	0
Incest	0	0
Statutory Rape	0	0
Kidnapping/Abduction	0	0
Total	3	1

TIBRS Group B Arrests		
Offense	Adult	Juvenile
Bad Checks	0	0
Curfew/Vagrancy	0	0
Disorderly Conduct	0	0
DUI	4	0
Drunkenness	3	0
Family-Non Violent	0	0
Liquor Law Violations	0	0
Peeping Tom	0	0
Runaway	0	0
Trespass	0	0
All Other Offenses	6	0
Total Group B	13	0

	Offenses		Arrests	
TIBRS Group A Offenses	Reported	Cleared	Adult	Juvenile
Crimes Against Persons				
Murder	0	0	0	0
Negligent Manslaughter	0	0	0	0
Kidnapping/Abduction	0	0	0	0
Forcible Rape	0	0	0	0
Forcible Sodomy	0	0	0	0
Sexual Assault W/Object	0	0	0	0
Forcible Fondling	0	0	0	0
Incest	0	0	0	0
Statutory Rape	0	0	0	0
Aggravated Assault	1	1	1	0
Simple Assault	10	1	1	0
Intimidation	0	0	0	0
Stalking	0	0	0	0
Crimes Against Property				
Arson	0	0	0	0
Bribery	0	0	0	0
Burglary	11	0	0	0
Counterfeiting/Forgery	0	0	0	0
Destruction/Damage/Vandalism	9	0	0	0
Embezzlement		0	0	0
Extortion/Blackmail		0	0	0
Fraud - False Pretenses		0	0	0
Fraud - Credit Card/ATM		0	0	0
			_	_
Fraud - Impersonation	1	0	0	0
Fraud - Welfare Fraud - Wire	0	0	0	0
Motor Vehicle Theft	0	0	0	0
	0	0	0	0
Robbery	0	0	0	0
Stolen Property Offenses	0	0	0	0
Theft - Pocket-picking	0	0	0	0
Theft - Purse Snatching	0	0	0	0
Theft - Shoplifting	2	2	2	0
Theft From Building	8	0	0	0
Theft From Coin Machine	0	0	0	0
Theft From Motor Vehicle	6	0	0	0
Theft of Motor Vehicle Parts	0	0	0	0
Theft - All Other Larceny	16	0	0	0
Crimes Against Society		4	4	
Drug/Narcotic Violations	1	1	1	0
Drug/Narcotic Equipment Violations	0	0	0	0
Gambling - Betting/Wagering	0	0	0	0
Gambling - Operating/Promoting	0	0	0	0
Gambling - Equipment Violations	0	0	0	0
Gambling - Sports Tampering	0	0	0	0
Pornography/Obscene Material	0	0	0	0
Prostitution	0	0	0	0
Prostitution Assisting/Promoting	0	0	0	0
Weapon Law Violations	0	0	0	0
Total Group A Offenses	65	5	5	0



Shelbyville Police Department - 2012

2011 Population Estimate	20,536
Offense Overview	
Offense Total	1,750
Number Cleared	696
Percent Cleared	39.77 %
Group A Crimes per 100,000 population	8,521.6
Arrest Overview	
Total Arrests	1,213
Adult Arrests	1,108
Juvenile Arrests	105
Unknown Age	0
Arrests per 100,000 population	5,906.7
Average number offenses/incident	1.11

Domestic Violence Victims		
Offense	Reported	Cleared
Murder	0	0
Aggravated Assault	51	40
Simple Assault	278	204
Intimidation	27	9
Stalking	0	0
Forcible Rape	7	3
Forcible Sodomy	0	0
Sexual Assault W/Object	0	0
Forcible Fondling	2	0
Incest	2	2
Statutory Rape	2	0
Kidnapping/Abduction	3	3
Total	372	261

TIBRS Group B Arrests		
Offense	Adult	Juvenile
Bad Checks	0	0
Curfew/Vagrancy	0	1
Disorderly Conduct	9	o
DUI	209	o
Drunkenness	249	1
Family-Non Violent	3	0
Liquor Law Violations	27	13
Peeping Tom	0	0
Runaway	0	1
Trespass	10	4
All Other Offenses	61	4
Total Group B	568	24

	Offenses		Arrests	
TIBRS Group A Offenses	Reported	Cleared	Adult	Juvenile
Crimes Against Persons				
Murder	0	0	0	0
Negligent Manslaughter	0	0	0	0
Kidnapping/Abduction	4	4	3	0
Forcible Rape	16	5	1	5
Forcible Sodomy	2	0	0	0
Sexual Assault W/Object	0	0	0	0
Forcible Fondling	6	1	1	0
Incest	2	2	2	0
Statutory Rape	5	0	0	0
Aggravated Assault	98	58	43	3
Simple Assault	423	251	141	9
Intimidation	89	18	9	2
Stalking	1	0	0	0
Crimes Against Property				
Arson	0	0	0	0
Bribery	0	0	0	0
Burglary	135	14	15	10
Counterfeiting/Forgery	36	8	6	0
Destruction/Damage/Vandalism	199	19	9	13
Embezzlement	2	1	1	0
Extortion/Blackmail	0	0	0	0
Fraud - False Pretenses	32	0	0	0
Fraud - Credit Card/ATM	39	5	3	0
Fraud - Impersonation	9	3	2	1
Fraud - Welfare	0	0	0	0
Fraud - Wire	1	0	0	0
Motor Vehicle Theft	23	4	4	0
Robbery	16	5	10	4
Stolen Property Offenses	0	0	0	0
Theft - Pocket-picking	0	0	0	0
Theft - Purse Snatching	1	0	0	0
Theft - Shoplifting	138	125	129	22
Theft From Building	41	5	3	1
Theft From Coin Machine	0	0	0	0
Theft From Motor Vehicle	58	7	7	0
Theft of Motor Vehicle Parts	21	0	0	0
Theft - All Other Larceny	229	43	45	2
Crimes Against Society				
Drug/Narcotic Violations	98	96	96	8
Drug/Narcotic Equipment Violations	17	16	4	0
Gambling - Betting/Wagering	0	0	0	0
Gambling - Operating/Promoting	0	0	0	0
Gambling - Equipment Violations	0	0	0	0
Gambling - Sports Tampering	0	0	0	0
Pornography/Obscene Material	2	0	0	0
Prostitution	0	0	0	0
Prostitution Assisting/Promoting	0	0	0	0
Weapon Law Violations	7	6	6	1
Total Group A Offenses	1,750	696	540	81
	I .,,, 50	550	5-10	"



Signal Mountain Police Department - 2012

2011 Population Estimate	7,655
Offense Overview	
Offense Total	204
Number Cleared	105
Percent Cleared	51.47 %
Group A Crimes per 100,000 population	2,664.9
Arrest Overview	
Total Arrests	144
Adult Arrests	119
Juvenile Arrests	25
Unknown Age	0
Arrests per 100,000 population	1,881.1
Average number offenses/incident	1.28

Domestic Violence Victims		
Offense	Reported	Cleared
Murder	0	0
Aggravated Assault	0	0
Simple Assault	4	4
Intimidation	2	2
Stalking	0	0
Forcible Rape	0	0
Forcible Sodomy	0	0
Sexual Assault W/Object	0	0
Forcible Fondling	0	0
Incest	0	0
Statutory Rape	0	0
Kidnapping/Abduction	0	0
Total	6	6

TIBRS Group B Arrests		
Offense	Adult	Juvenile
Bad Checks	0	0
Curfew/Vagrancy	0	0
Disorderly Conduct	1	1
DUI	14	0
Drunkenness	3	o
Family-Non Violent	0	0
Liquor Law Violations	26	8
Peeping Tom	0	0
Runaway	0	0
Trespass	0	0
All Other Offenses	17	2
Total Group B	61	11

	Offenses		Arrests	
TIBRS Group A Offenses	Reported	Cleared	Adult	Juvenile
Crimes Against Persons				
Murder	0	0	0	0
Negligent Manslaughter	0	0	0	0
Kidnapping/Abduction	0	0	0	0
Forcible Rape	0	0	0	0
Forcible Sodomy	0	0	0	0
Sexual Assault W/Object	0	0	0	0
Forcible Fondling	0	0	0	0
Incest	0	0	0	0
Statutory Rape	0	0	0	0
Aggravated Assault	3	3	1	1
Simple Assault	12	5	4	1
Intimidation	11	8	5	0
Stalking	0	0	0	0
Crimes Against Property				
Arson	0	0	0	0
Bribery	0	0	0	0
Burglary	10	0	0	0
Counterfeiting/Forgery	2	1	0	0
Destruction/Damage/Vandalism	10	1	0	0
Embezzlement	0	0	0	0
Extortion/Blackmail	0	0	0	0
Fraud - False Pretenses	4	0	0	0
Fraud - Credit Card/ATM	1	0	0	0
Fraud - Impersonation	5	1	1	0
Fraud - Welfare	0	0	0	0
Fraud - Wire	0	0	0	0
Motor Vehicle Theft	2	1	1	0
Robbery	0	0	0	0
Stolen Property Offenses	0	0	0	0
Theft - Pocket-picking	0	0	0	0
Theft - Purse Snatching	0	0	0	0
Theft - Shoplifting	0	0	0	0
Theft From Building	17	5	2	2
Theft From Coin Machine	0	0	0	0
Theft From Motor Vehicle	31	0	0	0
Theft of Motor Vehicle Parts	7	0	0	0
Theft - All Other Larceny	5	1	1	0
Crimes Against Society				
Drug/Narcotic Violations	49	46	30	9
Drug/Narcotic Equipment Violations	34	32	13	1
Gambling - Betting/Wagering	0	0	0	0
Gambling - Operating/Promoting	0	0	0	0
Gambling - Equipment Violations	0	0	0	0
Gambling - Sports Tampering	0	0	0	0
Pornography/Obscene Material	0	0	0	0
Prostitution	0	0	0	0
Prostitution Assisting/Promoting	0	0	0	0
Weapon Law Violations	1	1	0	0
Total Group A Offenses	204	105	58	14



Smithville Police Department - 2012

2011 Population Estimate	4,561
Offense Overview	
Offense Total	674
Number Cleared	327
Percent Cleared	48.52 %
Group A Crimes per 100,000 population	14,777.5
Arrest Overview	
Total Arrests	329
Adult Arrests	298
Juvenile Arrests	31
Unknown Age	0
Arrests per 100,000 population	7,213.3
Average number offenses/incident	1.20

Domestic Violence Victims		
Offense	Reported	Cleared
Murder	0	0
Aggravated Assault	14	8
Simple Assault	33	19
Intimidation	0	0
Stalking	1	0
Forcible Rape	0	0
Forcible Sodomy	0	0
Sexual Assault W/Object	0	0
Forcible Fondling	1	0
Incest	0	0
Statutory Rape	0	0
Kidnapping/Abduction	3	1
Total	52	28

TIBRS Group B Arrests		
Offense	Adult	Juvenile
Bad Checks	0	0
Curfew/Vagrancy	1	14
Disorderly Conduct	4	0
DUI	22	0
Drunkenness	14	0
Family-Non Violent	2	0
Liquor Law Violations	7	6
Peeping Tom	0	0
Runaway	0	0
Trespass	7	0
All Other Offenses	17	2
Total Group B	74	22

	Offer	ises	Arre	ests
TIBRS Group A Offenses	Reported	Cleared	Adult	Juvenile
Crimes Against Persons				
Murder	2	2	1	0
Negligent Manslaughter	0	0	0	0
Kidnapping/Abduction	3	1	1	0
Forcible Rape	0	0	0	0
Forcible Sodomy	0	0	0	0
Sexual Assault W/Object	0	0	0	0
Forcible Fondling	3	1	1	0
Incest	0	0	0	0
Statutory Rape	0	0	0	0
Aggravated Assault	29	14	13	0
Simple Assault	57	25	15	1
Intimidation	4	0	0	0
Stalking	12	1	1	0
Crimes Against Property				
Arson	5	0	0	0
Bribery	0	0	0	0
Burglary	71	6	6	1
Counterfeiting/Forgery	26	22	7	0
Destruction/Damage/Vandalism	64	4	0	1
Embezzlement	2	0	0	0
Extortion/Blackmail	0	0	0	0
Fraud - False Pretenses	27	21	3	0
Fraud - Credit Card/ATM	3	3	0	0
Fraud - Impersonation	8	6	2	0
Fraud - Welfare	0	0	0	0
Fraud - Wire	0	0	0	0
Motor Vehicle Theft	17	8	7	0
Robbery	8	0	0	0
Stolen Property Offenses	3	3	2	0
Theft - Pocket-picking	1	1	1	0
Theft - Purse Snatching	0	0	0	0
Theft - Shoplifting	75	62	62	3
Theft From Building	44	11	10	0
Theft From Coin Machine	0	0	0	0
Theft From Motor Vehicle	35	7	6	0
Theft of Motor Vehicle Parts	14	1	0	0
Theft - All Other Larceny	38	8	8	0
Crimes Against Society				
Drug/Narcotic Violations	64	62	55	3
Drug/Narcotic Equipment Violations	52	52	23	0
Gambling - Betting/Wagering	0	0	0	0
Gambling - Operating/Promoting	0	0	0	0
Gambling - Equipment Violations	0	0	0	0
Gambling - Sports Tampering	0	0	0	0
Pornography/Obscene Material	0	0	0	0
Prostitution	0	0	0	0
Prostitution Assisting/Promoting	0	0	0	0
Weapon Law Violations	7	6	0	0
Total Group A Offenses	674	327	224	9
	Ŭ. T	<u></u>		



Smyrna Police Department - 2012

2011 Population Estimate	40,946
Offense Overview	
Offense Total	2,581
Number Cleared	840
Percent Cleared	32.55 %
Group A Crimes per 100,000 population	6,303.4
Arrest Overview	
Total Arrests	2,184
Adult Arrests	2,117
Juvenile Arrests	67
Unknown Age	0
Arrests per 100,000 population	5,333.9
Average number offenses/incident	1.21

Domestic Violence Victims		
Offense	Reported	Cleared
Murder	2	0
Aggravated Assault	29	20
Simple Assault	246	176
Intimidation	16	10
Stalking	18	8
Forcible Rape	5	0
Forcible Sodomy	0	0
Sexual Assault W/Object	0	0
Forcible Fondling	4	1
Incest	0	0
Statutory Rape	2	0
Kidnapping/Abduction	2	1
Total	324	216

TIBRS Group B Arrests		
Offense	Adult	Juvenile
Bad Checks	20	0
Curfew/Vagrancy	0	0
Disorderly Conduct	13	1
DUI	216	1
Drunkenness	109	0
Family-Non Violent	1	0
Liquor Law Violations	22	2
Peeping Tom	0	0
Runaway	0	6
Trespass	5	0
All Other Offenses	1,238	9
Total Group B	1,624	19

	Offenses		Arrests	
TIBRS Group A Offenses	Reported	Cleared	Adult	Juvenile
Crimes Against Persons				
Murder	2	0	0	0
Negligent Manslaughter	0	0	0	0
Kidnapping/Abduction	4	2	0	0
Forcible Rape	11	1	0	0
Forcible Sodomy	0	0	0	0
Sexual Assault W/Object	0	0	0	0
Forcible Fondling	11	1	0	0
Incest	0	0	0	0
Statutory Rape	5	0	0	0
Aggravated Assault	70	43	27	0
Simple Assault	509	245	133	12
Intimidation	50	17	0	0
Stalking	31	10	2	0
Crimes Against Property				
Arson	2	0	0	0
Bribery		0	0	0
Burglary	136	18	5	0
Counterfeiting/Forgery	70	16	4	0
Destruction/Damage/Vandalism	247	43	7	6
Embezzlement	0	0	0	0
Extortion/Blackmail		0	0	0
Fraud - False Pretenses	13	0	0	0
Fraud - Credit Card/ATM	44	5	0	0
Fraud - Impersonation	42	24	16	1
Fraud - Welfare	0	0	0	0
Fraud - Wire	3	0	0	0
Motor Vehicle Theft	51	14	8	1
Robbery	20	5	7	3
Stolen Property Offenses	5	1	0	0
Theft - Pocket-picking		0	0	0
Theft - Purse Snatching		0	0	0
Theft - Shoplifting	182	98	95	12
Theft From Building	249	37	10	1
Theft From Coin Machine	7	0	0	0
Theft From Motor Vehicle	137	15	6	1
Theft of Motor Vehicle Parts	78	4	3	0
Theft - All Other Larceny	197	25	22	2
Crimes Against Society	101	20		_
Drug/Narcotic Violations	304	129	119	6
Drug/Narcotic Equipment Violations	79	65	13	2
Gambling - Betting/Wagering	0	0	0	0
Gambling - Operating/Promoting		0	0	0
Gambling - Equipment Violations		0	0	0
Gambling - Sports Tampering		0	0	0
Pornography/Obscene Material		0	0	0
Prostitution		0	0	0
Prostitution Assisting/Promoting		1	1	
Weapon Law Violations	21	21	15	1 1
Total Group A Offenses	2,581	840	493	48
Total Group A Offenses	2,561	040	493	48



Sneedville Police Department - 2012

2011 Population Estimate	1,375
Offense Overview	
Offense Total	249
Number Cleared	144
Percent Cleared	57.83 %
Group A Crimes per 100,000 population	18,109.1
Arrest Overview	
Total Arrests	322
Adult Arrests	313
Juvenile Arrests	9
Unknown Age	0
Arrests per 100,000 population	23,418.2
Average number offenses/incident	1.17

Domestic Violence Victims		
Offense	Reported	Cleared
Murder	0	0
Aggravated Assault	0	0
Simple Assault	11	10
Intimidation	0	0
Stalking	0	0
Forcible Rape	0	0
Forcible Sodomy	0	0
Sexual Assault W/Object	0	0
Forcible Fondling	0	0
Incest	0	0
Statutory Rape	0	0
Kidnapping/Abduction	0	0
Total	11	10

TIBRS Group B Arrests		
Offense	Adult	Juvenile
Bad Checks	1	0
Curfew/Vagrancy	0	0
Disorderly Conduct	3	0
DUI	12	0
Drunkenness	26	1
Family-Non Violent	4	0
Liquor Law Violations	2	3
Peeping Tom	0	0
Runaway	0	0
Trespass	3	0
All Other Offenses	149	0
Total Group B	200	4

	Offer	nses	Arre	ests
TIBRS Group A Offenses	Reported	Cleared	Adult	Juvenile
Crimes Against Persons				
Murder	0	0	0	0
Negligent Manslaughter	0	0	0	0
Kidnapping/Abduction	0	0	0	0
Forcible Rape	2	0	0	0
Forcible Sodomy	0	0	0	0
Sexual Assault W/Object	0	0	0	0
Forcible Fondling	0	0	0	0
Incest	0	0	0	0
Statutory Rape	2	1	1	0
Aggravated Assault	1	1	1	0
Simple Assault	29	24	18	0
Intimidation	0	0	0	0
Stalking	2	0	0	0
Crimes Against Property				
Arson	1	1	1	0
Bribery	0	0	0	0
Burglary	8	3	3	0
Counterfeiting/Forgery	7	3	2	0
Destruction/Damage/Vandalism	27	4	2	0
Embezzlement	0	0	0	0
Extortion/Blackmail	1	1	1	0
Fraud - False Pretenses	4	1	0	0
Fraud - Credit Card/ATM	7	2	1	0
Fraud - Impersonation	3	1	0	0
Fraud - Welfare	0	0	0	0
Fraud - Wire	0	0	0	0
Motor Vehicle Theft	1	0	0	0
Robbery	0	0	0	0
Stolen Property Offenses	0	0	0	0
Theft - Pocket-picking	1	0	0	0
Theft - Purse Snatching	1	0	0	0
Theft - Shoplifting	7	6	6	0
Theft From Building	15	5	5	0
Theft From Coin Machine	0	0	0	0
Theft From Motor Vehicle	4	1	1	0
Theft of Motor Vehicle Parts	1	0	0	0
Theft - All Other Larceny	40	5	5	1
Crimes Against Society				
Drug/Narcotic Violations	60	60	56	4
Drug/Narcotic Equipment Violations	25	25	10	0
Gambling - Betting/Wagering	0	0	0	0
Gambling - Operating/Promoting	0	0	0	0
Gambling - Equipment Violations	0	0	0	0
Gambling - Sports Tampering	0	0	0	0
Pornography/Obscene Material	0	0	0	0
Prostitution	0	0	0	0
Prostitution Assisting/Promoting	0	0	0	0
Weapon Law Violations	0	0	0	0
Total Group A Offenses	249	144	113	5



Soddy Daisy Police Department - 2012

2011 Population Estimate	12,883
Offense Overview	
Offense Total	895
Number Cleared	630
Percent Cleared	70.39 %
Group A Crimes per 100,000 population	6,947.1
Arrest Overview	
Total Arrests	886
Adult Arrests	837
Juvenile Arrests	49
Unknown Age	0
Arrests per 100,000 population	6,877.3
Average number offenses/incident	1.22

Domestic Violence Victims		
Offense	Reported	Cleared
Murder	0	0
Aggravated Assault	14	13
Simple Assault	56	54
Intimidation	2	1
Stalking	2	0
Forcible Rape	1	0
Forcible Sodomy	0	0
Sexual Assault W/Object	0	0
Forcible Fondling	0	0
Incest	0	0
Statutory Rape	0	0
Kidnapping/Abduction	1	0
Total	76	68

TIBRS Group B Arrests		
Offense	Adult	Juvenile
Bad Checks	0	0
Curfew/Vagrancy	0	0
Disorderly Conduct	26	12
DUI	73	0
Drunkenness	13	0
Family-Non Violent	0	0
Liquor Law Violations	5	3
Peeping Tom	0	0
Runaway	0	0
Trespass	8	0
All Other Offenses	191	2
Total Group B	316	17

	Offenses		Arrests	
TIBRS Group A Offenses	Reported	Cleared	Adult	Juvenile
Crimes Against Persons				
Murder	0	0	1	0
Negligent Manslaughter	0	0	0	0
Kidnapping/Abduction	2	1	1	0
Forcible Rape	2	1	1	0
Forcible Sodomy	1	1	0	0
Sexual Assault W/Object	0	0	0	0
Forcible Fondling	2	2	1	0
Incest	0	0	0	0
Statutory Rape	0	0	0	0
Aggravated Assault	48	45	28	0
Simple Assault	85	81	73	5
Intimidation	6	3	1	0
Stalking	4	2	2	0
Crimes Against Property				
Arson	2	2	1	0
Bribery	0	0	0	0
Burglary	60	13	11	0
Counterfeiting/Forgery	10	5	7	0
Destruction/Damage/Vandalism	35	16	7	9
Embezzlement	7	5	4	0
Extortion/Blackmail	0	0	0	0
Fraud - False Pretenses	20	14	1	0
Fraud - Credit Card/ATM	6	3	0	0
Fraud - Impersonation	6	6	2	0
Fraud - Welfare	0	0	0	0
Fraud - Wire	0	0	0	0
Motor Vehicle Theft	18	8	7	1
Robbery	5	3	3	0
Stolen Property Offenses	0	0	1	0
Theft - Pocket-picking	2	2	5	0
Theft - Purse Snatching	0	0	0	0
Theft - Shoplifting	173	134	152	4
Theft From Building	66	33	13	5
Theft From Coin Machine	3	2	4	0
Theft From Motor Vehicle	36	6	2	0
Theft of Motor Vehicle Parts	16	3	1	0
Theft - All Other Larceny	49	10	27	0
Crimes Against Society				
Drug/Narcotic Violations	134	133	144	5
Drug/Narcotic Equipment Violations	86	85	17	3
Gambling - Betting/Wagering	0	0	0	0
Gambling - Operating/Promoting	0	0	0	0
Gambling - Equipment Violations	0	0	0	0
Gambling - Sports Tampering	0	0	0	0
Pornography/Obscene Material	0	0	0	0
Prostitution	0	0	0	0
Prostitution Assisting/Promoting		0	0	0
Weapon Law Violations	11	11	4	0
Total Group A Offenses	895	630	521	32
		556	J	



Somerville Police Department - 2012

2011 Population Estimate	3,102
Offense Overview	
Offense Total	0
Number Cleared	0
Percent Cleared	0.00 %
Group A Crimes per 100,000 population	0.0
Arrest Overview	
Total Arrests	0
Adult Arrests	0
Juvenile Arrests	0
Unknown Age	0
Arrests per 100,000 population	0.0
Average number offenses/incident	0.00

Domestic Violence Victims		
Offense	Reported	Cleared
Murder	0	0
Aggravated Assault	0	0
Simple Assault	0	0
Intimidation	0	0
Stalking	0	0
Forcible Rape	0	0
Forcible Sodomy	0	0
Sexual Assault W/Object	0	0
Forcible Fondling	0	0
Incest	0	0
Statutory Rape	0	0
Kidnapping/Abduction	0	0
Total	0	0

TIBRS Group B Arrests		
Offense	Adult	Juvenile
Bad Checks	0	0
Curfew/Vagrancy	0	o
Disorderly Conduct	0	o
DUI	0	o
Drunkenness	0	o
Family-Non Violent	0	0
Liquor Law Violations	0	o
Peeping Tom	0	0
Runaway	0	o
Trespass	0	o
All Other Offenses	0	o
Total Group B	0	0

	Offenses		Arrests	
TIBRS Group A Offenses	Reported	Cleared	Adult	Juvenile
Crimes Against Persons				
Murder	0	0	0	0
Negligent Manslaughter	0	0	0	0
Kidnapping/Abduction	0	0	0	0
Forcible Rape	0	0	0	0
Forcible Sodomy	0	0	0	0
Sexual Assault W/Object	0	0	0	0
Forcible Fondling	0	0	0	0
Incest	0	0	0	0
Statutory Rape	0	0	0	0
Aggravated Assault	0	0	0	0
Simple Assault	0	0	0	0
Intimidation	0	0	0	0
Stalking	0	0	0	0
Crimes Against Property				
Arson	0	0	0	0
Bribery	0	0	0	0
Burglary	0	0	0	0
Counterfeiting/Forgery	0	0	0	0
Destruction/Damage/Vandalism	0	0	0	0
Embezzlement	0	0	0	0
Extortion/Blackmail	0	0	0	0
Fraud - False Pretenses	0	0	0	0
Fraud - Credit Card/ATM	0	0	0	0
Fraud - Impersonation	0	0	0	0
Fraud - Welfare	0	0	0	0
Fraud - Wire	0	0	0	0
Motor Vehicle Theft	0	0	0	0
Robbery	0	0	0	0
Stolen Property Offenses	0	0	0	0
Theft - Pocket-picking	0	0	0	0
Theft - Purse Snatching	0	0	0	0
Theft - Shoplifting	0	0	0	0
Theft From Building	0	0	0	0
Theft From Coin Machine	0	0	0	0
Theft From Motor Vehicle	0	0	0	0
Theft of Motor Vehicle Parts	0	0	0	0
Theft - All Other Larceny	0	0	0	0
Crimes Against Society				
Drug/Narcotic Violations	0	0	0	0
Drug/Narcotic Equipment Violations	0	0	0	0
Gambling - Betting/Wagering	0	0	0	0
Gambling - Operating/Promoting	0	0	0	0
Gambling - Equipment Violations	0	0	0	0
Gambling - Sports Tampering	0	0	0	0
Pornography/Obscene Material		0	0	0
Prostitution		0	0	0
Prostitution Assisting/Promoting		0	0	0
Weapon Law Violations		0	0	0
Total Group A Offenses	0	0	0	0
	ľ			ı



Data appears low for 2012. Check www.tncrimeonline.com for updates.

South Carthage Police Department - 2012

2011 Population Estimate	1,321
Offense Overview	
Offense Total	114
Number Cleared	33
Percent Cleared	28.95 %
Group A Crimes per 100,000 population	8,629.8
Arrest Overview	
Total Arrests	91
Adult Arrests	91
Juvenile Arrests	0
Unknown Age	0
Arrests per 100,000 population	6,888.7
Average number offenses/incident	1.08

Domestic Violence Victims		
Offense	Reported	Cleared
Murder	0	0
Aggravated Assault	0	0
Simple Assault	4	3
Intimidation	0	0
Stalking	0	0
Forcible Rape	0	0
Forcible Sodomy	0	0
Sexual Assault W/Object	0	0
Forcible Fondling	0	0
Incest	0	0
Statutory Rape	0	0
Kidnapping/Abduction	0	0
Total	4	3

TIBRS Group B Arrests		
Offense	Adult	Juvenile
Bad Checks	32	0
Curfew/Vagrancy	0	0
Disorderly Conduct	0	0
DUI	12	0
Drunkenness	9	0
Family-Non Violent	0	0
Liquor Law Violations	7	0
Peeping Tom	0	0
Runaway	0	0
Trespass	0	0
All Other Offenses	2	0
Total Group B	62	0

	Offer	ises	Arre	ests
TIBRS Group A Offenses	Reported	Cleared	Adult	Juvenile
Crimes Against Persons				
Murder	0	0	0	0
Negligent Manslaughter	0	0	0	0
Kidnapping/Abduction	0	0	0	0
Forcible Rape	0	0	0	0
Forcible Sodomy	1	0	0	0
Sexual Assault W/Object	0	0	0	0
Forcible Fondling	2	0	0	0
Incest	0	0	0	0
Statutory Rape	0	0	0	0
Aggravated Assault	6	2	2	0
Simple Assault	10	4	4	0
Intimidation	8	0	0	0
Stalking	0	0	0	0
Crimes Against Property				
Arson	0	0	0	0
Bribery	0	0	0	0
Burglary	16	0	0	0
Counterfeiting/Forgery	5	1	1	0
Destruction/Damage/Vandalism	14	0	0	0
Embezzlement	0	0	0	0
Extortion/Blackmail	0	0	0	0
Fraud - False Pretenses	0	0	0	0
Fraud - Credit Card/ATM	0	0	0	0
Fraud - Impersonation	2	1	1	0
Fraud - Welfare	0	0	0	0
Fraud - Wire	1	0	0	0
Motor Vehicle Theft	1	0	0	0
Robbery	1	1	2	0
Stolen Property Offenses	0	0	0	0
Theft - Pocket-picking	1	0	0	0
Theft - Purse Snatching	0	0	0	0
Theft - Shoplifting	3	3	3	0
Theft From Building	18	4	4	0
Theft From Coin Machine	0	0	0	0
Theft From Motor Vehicle	2	0	0	0
Theft of Motor Vehicle Parts	0	0	0	0
Theft - All Other Larceny	7	1	1	0
Crimes Against Society				
Drug/Narcotic Violations	11	11	11	0
Drug/Narcotic Equipment Violations	5	5	0	0
Gambling - Betting/Wagering	0	0	0	0
Gambling - Operating/Promoting	0	0	0	0
Gambling - Equipment Violations	0	0	0	0
Gambling - Sports Tampering	0	0	0	0
Pornography/Obscene Material	0	0	0	0
Prostitution	0	0	0	
Prostitution Assisting/Promoting	0	0	0	
Weapon Law Violations	0	0	0	
Total Group A Offenses	114	33	29	0



South Fulton Police Department - 2012

2011 Population Estimate	2,352
Offense Overview	
Offense Total	142
Number Cleared	39
Percent Cleared	27.46 %
Group A Crimes per 100,000 population	6,037.4
Arrest Overview	
Total Arrests	57
Adult Arrests	57
Juvenile Arrests	0
Unknown Age	0
Arrests per 100,000 population	2,423.5
Average number offenses/incident	1.19

Domestic Violence Victims		
Offense	Reported	Cleared
Murder	0	0
Aggravated Assault	9	8
Simple Assault	10	6
Intimidation	4	1
Stalking	0	0
Forcible Rape	0	0
Forcible Sodomy	0	0
Sexual Assault W/Object	0	0
Forcible Fondling	0	0
Incest	0	0
Statutory Rape	0	0
Kidnapping/Abduction	0	0
Total	23	15

TIBRS Group B Arrests		
Offense	Adult	Juvenile
Bad Checks	1	0
Curfew/Vagrancy	0	0
Disorderly Conduct	1	0
DUI	4	0
Drunkenness	5	0
Family-Non Violent	0	0
Liquor Law Violations	3	0
Peeping Tom	0	0
Runaway	0	0
Trespass	0	0
All Other Offenses	5	0
Total Group B	19	0

	Offenses		Arre	Arrests	
TIBRS Group A Offenses	Reported	Cleared	Adult	Juvenile	
Crimes Against Persons					
Murder	0	0	0	0	
Negligent Manslaughter	0	0	0	0	
Kidnapping/Abduction	0	0	0	0	
Forcible Rape	0	0	0	0	
Forcible Sodomy	1	1	1	0	
Sexual Assault W/Object	0	0	0	0	
Forcible Fondling	2	2	1	0	
Incest	0	0	0	0	
Statutory Rape	1	1	1	0	
Aggravated Assault	17	11	11	0	
Simple Assault	25	6	6	0	
Intimidation	9	1	1	0	
Stalking	0	0	0	0	
Crimes Against Property					
Arson	1	0	0	0	
Bribery	0	0	0	0	
Burglary	10	3	2	0	
Counterfeiting/Forgery	0	0	0	0	
Destruction/Damage/Vandalism	31	2	2	0	
Embezzlement	0	0	0	0	
Extortion/Blackmail	0	0	0	0	
Fraud - False Pretenses	1	0	0	0	
Fraud - Credit Card/ATM	0	0	0	0	
Fraud - Impersonation	0	0	0	0	
Fraud - Welfare	0	0	0	0	
Fraud - Wire	0	0	0	0	
Motor Vehicle Theft	2	0	0	0	
Robbery	1	0	0	0	
Stolen Property Offenses	0	0	0	0	
Theft - Pocket-picking	0	0	0	0	
Theft - Purse Snatching	0	0	0	0	
Theft - Shoplifting	4	3	3	0	
Theft From Building	11	1	1	0	
Theft From Coin Machine	0	0	0	0	
Theft From Motor Vehicle	6	0	0	0	
Theft of Motor Vehicle Parts	1	0	0	0	
Theft - All Other Larceny	9	0	0	0	
Crimes Against Society	9	O	Ü	Ü	
Drug/Narcotic Violations	5	5	6	0	
Drug/Narcotic Equipment Violations	3	5 3	3	0	
Gambling - Betting/Wagering	0	0	3 0	0	
	0	0		0	
Gambling - Operating/Promoting Gambling - Equipment Violations	0	0	0	0	
	0	0	0	0	
Gambling - Sports Tampering					
Pornography/Obscene Material Prostitution	1	0	0	0	
	0	0	0	0	
Prostitution Assisting/Promoting Weapon Law Violations	0	0	0	0	
	440	-		0	
Total Group A Offenses	142	39	38	0	



South Pittsburg Police Department - 2012

2011 Population Estimate	3,106
Offense Overview	
Offense Total	105
Number Cleared	35
Percent Cleared	33.33 %
Group A Crimes per 100,000 population	3,380.6
Arrest Overview	
Total Arrests	119
Adult Arrests	107
Juvenile Arrests	12
Unknown Age	0
Arrests per 100,000 population	3,831.3
Average number offenses/incident	1.05

Domestic Violence Victims		
Offense	Reported	Cleared
Murder	0	0
Aggravated Assault	2	2
Simple Assault	12	5
Intimidation	1	0
Stalking	1	0
Forcible Rape	0	0
Forcible Sodomy	0	0
Sexual Assault W/Object	0	0
Forcible Fondling	1	0
Incest	0	0
Statutory Rape	0	0
Kidnapping/Abduction	0	0
Total	17	7

TIBRS Group B Arrests		
Offense	Adult	Juvenile
Bad Checks	1	0
Curfew/Vagrancy	0	o
Disorderly Conduct	21	2
DUI	12	o
Drunkenness	28	1
Family-Non Violent	0	0
Liquor Law Violations	2	o
Peeping Tom	0	0
Runaway	0	o
Trespass	5	o
All Other Offenses	9	3
Total Group B	78	6

	Offenses		Arre	Arrests	
TIBRS Group A Offenses	Reported	Cleared	Adult	Juvenile	
Crimes Against Persons					
Murder	0	0	0	0	
Negligent Manslaughter	0	0	0	0	
Kidnapping/Abduction	0	0	0	0	
Forcible Rape	0	0	0	0	
Forcible Sodomy	0	0	0	0	
Sexual Assault W/Object	0	0	0	0	
Forcible Fondling	1	0	0	0	
Incest	0	0	0	0	
Statutory Rape	0	0	0	0	
Aggravated Assault	9	7	3	3	
Simple Assault	20	7	4	0	
Intimidation	8	1	0	0	
Stalking	5	0	0	0	
Crimes Against Property					
Arson	0	0	0	0	
Bribery	0	0	0	0	
Burglary	2	0	0	0	
Counterfeiting/Forgery	0	0	0	0	
Destruction/Damage/Vandalism	11	2	1	2	
Embezzlement	0	0	0	0	
Extortion/Blackmail	0	0	0	0	
Fraud - False Pretenses	0	0	0	0	
Fraud - Credit Card/ATM	0	0	0	0	
Fraud - Impersonation	0	0	0	0	
Fraud - Welfare	0	0	0	0	
Fraud - Wire		0	0	0	
Motor Vehicle Theft	4	0	0	0	
Robbery	0	0	0	0	
Stolen Property Offenses	0	0	0	0	
Theft - Pocket-picking	0	0	0	0	
Theft - Purse Snatching		0	0	0	
Theft - Shoplifting	3	1	1	0	
Theft From Building	21	1	1	0	
Theft From Coin Machine	0	0	0	0	
Theft From Motor Vehicle	0	0	0	0	
Theft of Motor Vehicle Parts	2	1	0	0	
Theft - All Other Larceny	4	0	0	0	
Crimes Against Society					
Drug/Narcotic Violations	12	12	17	1	
Drug/Narcotic Equipment Violations	3	3	2	0	
Gambling - Betting/Wagering		0	0	0	
Gambling - Operating/Promoting		0	0	0	
Gambling - Equipment Violations		0	0		
Gambling - Sports Tampering		0	0	0	
Pornography/Obscene Material		0	0		
Prostitution		0	0		
Prostitution Assisting/Promoting		0	0		
Weapon Law Violations		0	0		
Total Group A Offenses	105	35	29	6	
Total Group A Offenses	105	35	29		



Data appears low for 2012. Check www.tncrimeonline.com for updates.

Sparta Police Department - 2012

2011 Population Estimate	4,981
Offense Overview	
Offense Total	657
Number Cleared	232
Percent Cleared	35.31 %
Group A Crimes per 100,000 population	13,190.1
Arrest Overview	
Total Arrests	257
Adult Arrests	250
Juvenile Arrests	7
Unknown Age	0
Arrests per 100,000 population	5,159.6
Average number offenses/incident	1.09

Domestic Violence Victims		
Offense	Reported	Cleared
Murder	0	0
Aggravated Assault	8	8
Simple Assault	62	46
Intimidation	11	3
Stalking	0	0
Forcible Rape	0	0
Forcible Sodomy	0	0
Sexual Assault W/Object	0	0
Forcible Fondling	2	0
Incest	0	0
Statutory Rape	0	0
Kidnapping/Abduction	2	2
Total	85	59

TIBRS Group B Arrests		
Offense	Adult	Juvenile
Bad Checks	3	0
Curfew/Vagrancy	0	0
Disorderly Conduct	3	0
DUI	23	1
Drunkenness	32	0
Family-Non Violent	2	0
Liquor Law Violations	3	0
Peeping Tom	0	0
Runaway	0	0
Trespass	7	0
All Other Offenses	11	0
Total Group B	84	1

	Offenses		Arrests	
TIBRS Group A Offenses	Reported	Cleared	Adult	Juvenile
Crimes Against Persons				
Murder	0	0	0	0
Negligent Manslaughter	0	0	0	0
Kidnapping/Abduction	2	2	1	0
Forcible Rape	1	0	0	0
Forcible Sodomy	0	0	0	0
Sexual Assault W/Object	0	0	0	0
Forcible Fondling	4	1	1	0
Incest	0	0	0	0
Statutory Rape	2	1	1	0
Aggravated Assault	16	15	15	0
Simple Assault	111	72	45	0
Intimidation	29	4	1	0
Stalking	0	0	0	0
Crimes Against Property				
Arson	3	0	0	0
Bribery	0	0	0	0
Burglary	71	7	4	2
Counterfeiting/Forgery	14	7	9	0
Destruction/Damage/Vandalism	73	14	2	0
Embezzlement	4	3	2	0
Extortion/Blackmail	0	0	0	0
Fraud - False Pretenses	3	2	1	0
Fraud - Credit Card/ATM	11	5	4	1
Fraud - Impersonation	6	4	2	0
Fraud - Welfare	0	0	0	0
Fraud - Wire	2	0	0	0
Motor Vehicle Theft	15	6	4	0
Robbery	5	2	3	0
Stolen Property Offenses	0	0	0	0
Theft - Pocket-picking	1	1	1	0
Theft - Purse Snatching	1	0	0	0
Theft - Shoplifting	79	36	33	2
Theft From Building	57	10	6	0
Theft From Coin Machine	0	0	0	0
Theft From Motor Vehicle	30	0	0	0
Theft of Motor Vehicle Parts	18	0	0	0
Theft - All Other Larceny	62	6	4	1
Crimes Against Society				
Drug/Narcotic Violations	20	19	16	0
Drug/Narcotic Equipment Violations	16	15	11	0
Gambling - Betting/Wagering	0	0	0	0
Gambling - Operating/Promoting	0	0	0	0
Gambling - Equipment Violations	0	0	0	0
Gambling - Sports Tampering	0	0	0	0
Pornography/Obscene Material	0	0	0	0
Prostitution	0	0	0	0
Prostitution Assisting/Promoting	0	0	0	0
Weapon Law Violations	1	0	0	0
Total Group A Offenses	657	232	166	6



Spencer Police Department - 2012

2011 Population Estimate	1,584
Offense Overview	
Offense Total	86
Number Cleared	70
Percent Cleared	81.40 %
Group A Crimes per 100,000 population	5,429.3
Arrest Overview	
Total Arrests	90
Adult Arrests	62
Juvenile Arrests	28
Unknown Age	0
Arrests per 100,000 population	5,681.8
Average number offenses/incident	1.15

Domestic Violence Victims		
Offense	Reported	Cleared
Murder	0	0
Aggravated Assault	1	1
Simple Assault	5	5
Intimidation	1	0
Stalking	0	0
Forcible Rape	0	0
Forcible Sodomy	0	0
Sexual Assault W/Object	0	0
Forcible Fondling	0	0
Incest	0	0
Statutory Rape	0	0
Kidnapping/Abduction	0	0
Total	7	6

TIBRS Group B Arrests		
Offense	Adult	Juvenile
Bad Checks	0	0
Curfew/Vagrancy	0	0
Disorderly Conduct	0	10
DUI	8	0
Drunkenness	1	0
Family-Non Violent	0	0
Liquor Law Violations	1	2
Peeping Tom	0	0
Runaway	0	0
Trespass	2	0
All Other Offenses	6	0
Total Group B	18	12

	Offenses		Arrests	
TIBRS Group A Offenses	Reported	Cleared	Adult	Juvenile
Crimes Against Persons				
Murder	0	0	0	0
Negligent Manslaughter	0	0	0	0
Kidnapping/Abduction	0	0	0	0
Forcible Rape	0	0	0	0
Forcible Sodomy	0	0	0	0
Sexual Assault W/Object	0	0	0	0
Forcible Fondling	0	0	0	0
Incest	0	0	0	0
Statutory Rape	0	0	0	0
Aggravated Assault	1	1	1	0
Simple Assault	10	10	7	3
Intimidation	1	0	0	0
Stalking	0	0	0	0
Crimes Against Property				
Arson	0	0	0	0
Bribery	0	0	0	0
Burglary	4	3	0	3
Counterfeiting/Forgery	0	0	0	0
Destruction/Damage/Vandalism	1	0	0	0
Embezzlement	0	0	0	0
Extortion/Blackmail	0	0	0	0
Fraud - False Pretenses	0	0	0	0
Fraud - Credit Card/ATM	0	0	0	0
Fraud - Impersonation	0	0	0	0
Fraud - Welfare	0	0	0	0
Fraud - Wire	0	0	0	0
Motor Vehicle Theft	2	0	0	0
Robbery	0	0	0	0
Stolen Property Offenses	0	0	0	0
Theft - Pocket-picking	0	0	0	0
Theft - Purse Snatching	0	0	0	0
Theft - Shoplifting	0	0	0	0
Theft From Building	3	1	0	1
Theft From Coin Machine	4	4	0	4
Theft From Motor Vehicle	4	0	0	0
Theft of Motor Vehicle Parts	1	0	0	0
Theft - All Other Larceny	3	0	0	0
Crimes Against Society				
Drug/Narcotic Violations	35	34	30	5
Drug/Narcotic Equipment Violations	17	17	6	0
Gambling - Betting/Wagering	0	0	0	0
Gambling - Operating/Promoting	0	0	0	0
Gambling - Equipment Violations	0	0	0	0
Gambling - Sports Tampering	0	0	0	0
Pornography/Obscene Material	0	0	0	0
Prostitution	0	0	0	0
Prostitution Assisting/Promoting	0	0	0	0
Weapon Law Violations	0	0	0	0
Total Group A Offenses	86	70	44	16



Spring City Police Department - 2012

2011 Population Estimate	1,997
Offense Overview	
Offense Total	111
Number Cleared	39
Percent Cleared	35.14 %
Group A Crimes per 100,000 population	5,558.3
Arrest Overview	
Total Arrests	74
Adult Arrests	66
Juvenile Arrests	8
Unknown Age	0
Arrests per 100,000 population	3,705.6
Average number offenses/incident	1.07

Domestic Violence Victims		
Offense	Reported	Cleared
Murder	0	0
Aggravated Assault	2	1
Simple Assault	11	6
Intimidation	0	0
Stalking	0	0
Forcible Rape	0	0
Forcible Sodomy	0	0
Sexual Assault W/Object	0	0
Forcible Fondling	0	0
Incest	0	0
Statutory Rape	0	0
Kidnapping/Abduction	0	0
Total	13	7

TIBRS Group B Arrests		
Offense	Adult	Juvenile
Bad Checks	0	0
Curfew/Vagrancy	0	0
Disorderly Conduct	4	o
DUI	7	o
Drunkenness	13	3
Family-Non Violent	0	0
Liquor Law Violations	3	o
Peeping Tom	0	0
Runaway	0	0
Trespass	2	0
All Other Offenses	8	1
Total Group B	37	4

	Offenses		Arrests	
TIBRS Group A Offenses	Reported	Cleared	Adult	Juvenile
Crimes Against Persons				
Murder	0	0	0	0
Negligent Manslaughter	0	0	0	0
Kidnapping/Abduction	0	0	0	0
Forcible Rape	0	0	0	0
Forcible Sodomy	0	0	0	0
Sexual Assault W/Object	0	0	0	0
Forcible Fondling	0	0	0	0
Incest	0	0	0	0
Statutory Rape	0	0	0	0
Aggravated Assault	10	5	3	1
Simple Assault	22	9	8	1
Intimidation	1	0	0	0
Stalking	0	0	0	0
Crimes Against Property				
Arson	0	0	0	0
Bribery	0	0	0	0
Burglary	5	1	0	1
Counterfeiting/Forgery	3	0	0	0
Destruction/Damage/Vandalism	16	0	0	0
Embezzlement	0	0	0	0
Extortion/Blackmail	0	0	0	0
Fraud - False Pretenses	0	0	0	0
Fraud - Credit Card/ATM	1	0	0	0
Fraud - Impersonation	0	0	0	0
Fraud - Welfare	0	0	0	0
Fraud - Wire	0	0	0	0
Motor Vehicle Theft	6	3	3	0
Robbery	0	0	0	0
Stolen Property Offenses	0	0	0	0
Theft - Pocket-picking	0	0	0	0
Theft - Purse Snatching	0	0	0	0
Theft - Shoplifting	3	3	3	0
Theft From Building	0	0	0	0
Theft From Coin Machine	0	0	0	0
Theft From Motor Vehicle	1	0	0	0
Theft of Motor Vehicle Parts	0	0	0	0
Theft - All Other Larceny	30	5	5	0
Crimes Against Society				
Drug/Narcotic Violations	7	7	4	1
Drug/Narcotic Equipment Violations	5	5	3	0
Gambling - Betting/Wagering	0	0	0	0
Gambling - Operating/Promoting	0	0	0	0
Gambling - Equipment Violations	0	0	0	0
Gambling - Sports Tampering	0	О	0	0
Pornography/Obscene Material	0	o	0	0
Prostitution	0	О	0	0
Prostitution Assisting/Promoting	0	0	0	0
Weapon Law Violations	1	1	0	0
Total Group A Offenses	111	39	29	4



Spring Hill Police Department - 2012

2011 Population Estimate	29,735
Offense Overview	
Offense Total	1,030
Number Cleared	521
Percent Cleared	50.58 %
Group A Crimes per 100,000 population	3,463.9
Arrest Overview	
Total Arrests	382
Adult Arrests	302
Juvenile Arrests	80
Unknown Age	0
Arrests per 100,000 population	1,284.7
Average number offenses/incident	1.18

Domestic Violence Victims		
Offense	Reported	Cleared
Murder	0	0
Aggravated Assault	24	20
Simple Assault	143	135
Intimidation	10	7
Stalking	2	2
Forcible Rape	4	3
Forcible Sodomy	1	1
Sexual Assault W/Object	1	1
Forcible Fondling	2	1
Incest	0	0
Statutory Rape	1	1
Kidnapping/Abduction	2	2
Total	190	173

TIBRS Group B Arrests		
Offense	Adult	Juvenile
Bad Checks	0	0
Curfew/Vagrancy	0	0
Disorderly Conduct	1	0
DUI	56	0
Drunkenness	25	3
Family-Non Violent	0	0
Liquor Law Violations	0	0
Peeping Tom	0	0
Runaway	0	13
Trespass	5	0
All Other Offenses	21	22
Total Group B	108	38

	Offer	nses	Arre	ests
TIBRS Group A Offenses	Reported	Cleared	Adult	Juvenile
Crimes Against Persons				
Murder	0	0	0	0
Negligent Manslaughter	0	0	0	0
Kidnapping/Abduction	4	3	1	0
Forcible Rape	6	5	0	2
Forcible Sodomy	3	3	0	0
Sexual Assault W/Object	1	1	0	0
Forcible Fondling	4	2	0	0
Incest	0	0	0	0
Statutory Rape	1	1	1	0
Aggravated Assault	45	37	23	3
Simple Assault	178	163	49	14
Intimidation	33	19	4	0
Stalking	3	2	1	0
Crimes Against Property				
Arson	1	0	0	0
Bribery	0	0	0	0
Burglary	71	12	3	0
Counterfeiting/Forgery	17	9	2	0
Destruction/Damage/Vandalism	145	14	2	2
Embezzlement	2	2	1	0
Extortion/Blackmail	0	0	0	0
Fraud - False Pretenses	20	7	4	0
Fraud - Credit Card/ATM	20	4	1	1
Fraud - Impersonation	16	4	2	0
Fraud - Welfare	0	0	0	0
Fraud - Wire	6	0	0	0
Motor Vehicle Theft	6	3	3	0
Robbery	7	3	2	0
Stolen Property Offenses	2	2	0	0
Theft - Pocket-picking	3	1	4	0
Theft - Purse Snatching	0	0	0	0
Theft - Shoplifting	60	46	32	14
Theft From Building	40	14	5	0
Theft From Coin Machine	1	0	0	0
Theft From Motor Vehicle	93	15	3	1
Theft of Motor Vehicle Parts	6	0	0	0
Theft - All Other Larceny	104	25	7	1
Crimes Against Society				
Drug/Narcotic Violations	74	72	33	2
Drug/Narcotic Equipment Violations	46	44	10	2
Gambling - Betting/Wagering	0	0	0	0
Gambling - Operating/Promoting	0	0	0	0
Gambling - Equipment Violations	0	0	0	0
Gambling - Sports Tampering	0	0	0	0
Pornography/Obscene Material	3	0	0	0
Prostitution	0	0	0	0
Prostitution Assisting/Promoting	0	0	0	0
Weapon Law Violations	9	8	1	0
Total Group A Offenses	1,030	521	194	42



Springfield Police Department - 2012

2011 Population Estimate	16,639
Offense Overview	
Offense Total	1,903
Number Cleared	988
Percent Cleared	51.92 %
Group A Crimes per 100,000 population	11,437.0
Arrest Overview	
Total Arrests	892
Adult Arrests	805
Juvenile Arrests	87
Unknown Age	0
Arrests per 100,000 population	5,360.9
Average number offenses/incident	1.14

Domestic Violence Victims		
Offense	Reported	Cleared
Murder	1	1
Aggravated Assault	71	48
Simple Assault	271	226
Intimidation	51	45
Stalking	0	0
Forcible Rape	3	1
Forcible Sodomy	0	0
Sexual Assault W/Object	0	0
Forcible Fondling	1	0
Incest	0	0
Statutory Rape	2	0
Kidnapping/Abduction	0	0
Total	400	321

TIBRS Group B Arrests		
Offense	Adult	Juvenile
Bad Checks	0	0
Curfew/Vagrancy	1	8
Disorderly Conduct	10	9
DUI	74	1
Drunkenness	86	0
Family-Non Violent	0	0
Liquor Law Violations	7	2
Peeping Tom	0	0
Runaway	0	8
Trespass	28	3
All Other Offenses	32	1
Total Group B	238	32

	Offenses		Arrests	
TIBRS Group A Offenses	Reported	Cleared	Adult	Juvenile
Crimes Against Persons				
Murder	3	2	2	0
Negligent Manslaughter	0	0	0	0
Kidnapping/Abduction	0	0	0	0
Forcible Rape	13	5	3	0
Forcible Sodomy	0	0	0	0
Sexual Assault W/Object	0	0	0	0
Forcible Fondling	8	3	1	0
Incest	0	0	0	0
Statutory Rape	3	1	1	0
Aggravated Assault	123	80	59	6
Simple Assault	375	299	133	16
Intimidation	96	80	1	0
Stalking	0	0	0	0
Crimes Against Property				
Arson	3	0	0	0
Bribery	0	0	0	0
Burglary	125	38	37	0
Counterfeiting/Forgery	26	3	3	0
Destruction/Damage/Vandalism	195	55	7	6
Embezzlement	0	0	0	0
Extortion/Blackmail	0	0	0	0
Fraud - False Pretenses	20	6	3	0
Fraud - Credit Card/ATM	17	5	0	1
Fraud - Impersonation	24	17	11	1
Fraud - Welfare	0	0	0	0
Fraud - Wire	0	0	0	0
Motor Vehicle Theft	27	6	7	0
Robbery	45	14	18	0
Stolen Property Offenses	0	0	0	0
Theft - Pocket-picking	0	0	0	0
Theft - Purse Snatching	0	0	0	0
Theft - Shoplifting	198	151	140	11
Theft From Building	120	31	12	0
Theft From Coin Machine	0	0	0	0
Theft From Motor Vehicle	142	19	16	0
Theft of Motor Vehicle Parts	9	0	0	0
Theft - All Other Larceny	183	46	19	3
Crimes Against Society				
Drug/Narcotic Violations	102	82	75	7
Drug/Narcotic Equipment Violations	26	26	7	2
Gambling - Betting/Wagering	0	0	0	0
Gambling - Operating/Promoting	0	0	0	0
Gambling - Equipment Violations	0	0	0	0
Gambling - Sports Tampering	0	0	0	0
Pornography/Obscene Material	0	0	0	0
Prostitution	2	2	2	0
Prostitution Assisting/Promoting	0	0	0	0
Weapon Law Violations	18	17	10	2
Total Group A Offenses	1,903	988	567	55



St. Joseph Police Department - 2012

2011 Population Estimate	787
Offense Overview	
Offense Total	67
Number Cleared	43
Percent Cleared	64.18 %
Group A Crimes per 100,000 population	8,513.3
Arrest Overview	
Total Arrests	50
Adult Arrests	49
Juvenile Arrests	1
Unknown Age	0
Arrests per 100,000 population	6,353.2
Average number offenses/incident	1.46

Domestic Violence Victims		
Offense	Reported	Cleared
Murder	0	0
Aggravated Assault	3	3
Simple Assault	1	1
Intimidation	1	0
Stalking	0	0
Forcible Rape	0	0
Forcible Sodomy	0	0
Sexual Assault W/Object	0	0
Forcible Fondling	0	0
Incest	0	0
Statutory Rape	0	0
Kidnapping/Abduction	0	0
Total	5	4

TIBRS Group B Arrests		
Offense	Adult	Juvenile
Bad Checks	0	0
Curfew/Vagrancy	0	0
Disorderly Conduct	0	o
DUI	12	0
Drunkenness	5	1
Family-Non Violent	0	0
Liquor Law Violations	2	o
Peeping Tom	0	0
Runaway	0	0
Trespass	0	0
All Other Offenses	3	0
Total Group B	22	1

	Offenses		Arrests	
TIBRS Group A Offenses	Reported	Cleared	Adult	Juvenile
Crimes Against Persons				
Murder	0	0	0	0
Negligent Manslaughter	0	0	0	0
Kidnapping/Abduction	0	0	0	0
Forcible Rape	1	0	0	0
Forcible Sodomy	0	0	0	0
Sexual Assault W/Object	0	0	0	0
Forcible Fondling	0	0	0	0
Incest	0	0	0	0
Statutory Rape	0	0	0	0
Aggravated Assault	6	5	3	0
Simple Assault	2	1	1	0
Intimidation	2	0	0	0
Stalking	0	0	0	0
Crimes Against Property				
Arson	1	1	1	0
Bribery	0	0	0	0
Burglary	6	1	0	0
Counterfeiting/Forgery	0	0	0	0
Destruction/Damage/Vandalism	8	3	1	0
Embezzlement	0	0	0	0
Extortion/Blackmail	0	0	0	0
Fraud - False Pretenses	1	0	0	0
Fraud - Credit Card/ATM	0	0	0	0
Fraud - Impersonation	0	0	0	0
Fraud - Welfare	0	0	0	0
Fraud - Wire		0	0	0
Motor Vehicle Theft	1	0	0	0
Robbery	0	0	0	0
Stolen Property Offenses		0	0	0
Theft - Pocket-picking		0	0	0
Theft - Purse Snatching		0	0	0
Theft - Shoplifting	0	0	0	0
Theft From Building	2	0	0	0
Theft From Coin Machine		0	0	0
Theft From Motor Vehicle		0	0	0
Theft of Motor Vehicle Parts		0	0	0
Theft - All Other Larceny	2	0	0	0
Crimes Against Society				
Drug/Narcotic Violations	20	19	20	0
Drug/Narcotic Equipment Violations	13	12	0	0
Gambling - Betting/Wagering	0	0	0	0
Gambling - Operating/Promoting		0	0	0
Gambling - Equipment Violations	0	0	0	0
Gambling - Sports Tampering	0	0	0	0
Pornography/Obscene Material		0	0	0
Prostitution		0	0	0
Prostitution Assisting/Promoting		0	0	0
Weapon Law Violations		1	1	0
Total Group A Offenses	67	43	27	0
	J,			ı



Sunbright Police Department - 2012

2011 Population Estimate	548
Offense Overview	
Offense Total	4
Number Cleared	0
Percent Cleared	0.00 %
Group A Crimes per 100,000 population	729.9
Arrest Overview	
Total Arrests	7
Adult Arrests	7
Juvenile Arrests	0
Unknown Age	0
Arrests per 100,000 population	1,277.4
Average number offenses/incident	1.33

Domestic Violence Victims		
Offense	Reported	Cleared
Murder	0	0
Aggravated Assault	0	0
Simple Assault	0	0
Intimidation	0	0
Stalking	0	0
Forcible Rape	0	0
Forcible Sodomy	0	0
Sexual Assault W/Object	0	0
Forcible Fondling	0	0
Incest	0	0
Statutory Rape	0	0
Kidnapping/Abduction	0	0
Total	0	0

TIBRS Group B Arrests		
Offense	Adult	Juvenile
Bad Checks	0	0
Curfew/Vagrancy	0	0
Disorderly Conduct	0	0
DUI	0	0
Drunkenness	1	0
Family-Non Violent	0	0
Liquor Law Violations	0	0
Peeping Tom	0	0
Runaway	0	0
Trespass	0	0
All Other Offenses	6	0
Total Group B	7	0

	Offenses		Arrests		
TIBRS Group A Offenses	Reported	Cleared	Adult	Juvenile	
Crimes Against Persons					
Murder	0	0	0	0	
Negligent Manslaughter	0	0	0	0	
Kidnapping/Abduction	0	0	0	0	
Forcible Rape	0	0	0	0	
Forcible Sodomy	0	0	0	0	
Sexual Assault W/Object	0	0	0	0	
Forcible Fondling	0	0	0	0	
Incest	0	0	0	0	
Statutory Rape	0	0	0	0	
Aggravated Assault	0	0	0	0	
Simple Assault	1	0	0	0	
Intimidation	1	0	0	0	
Stalking	0	0	0	0	
Crimes Against Property					
Arson	0	0	0	0	
Bribery	0	0	0	0	
Burglary	1	0	0	0	
Counterfeiting/Forgery	0	0	0	0	
Destruction/Damage/Vandalism	1	0	0	0	
Embezzlement	0	0	0	0	
Extortion/Blackmail	0	0	0	0	
Fraud - False Pretenses	0	0	0	0	
Fraud - Credit Card/ATM	0	0	0	0	
Fraud - Impersonation	0	0	0	0	
Fraud - Welfare	0	0	0	0	
Fraud - Wire	0	0	0	0	
Motor Vehicle Theft	0	0	0	0	
Robbery	0	0	0	0	
Stolen Property Offenses	0	0	0	0	
Theft - Pocket-picking	0	0	0	0	
Theft - Purse Snatching	0	0	0	0	
Theft - Shoplifting	0	0	0	0	
Theft From Building	0	0	0	0	
Theft From Coin Machine	0	0	0	0	
Theft From Motor Vehicle	0	0	0	0	
Theft of Motor Vehicle Parts	0	0	0	0	
Theft - All Other Larceny	0	0	0	0	
Crimes Against Society					
Drug/Narcotic Violations	0	0	0	0	
Drug/Narcotic Equipment Violations	0	0	0	0	
Gambling - Betting/Wagering	0	0	0	0	
Gambling - Operating/Promoting	0	0	0	0	
Gambling - Equipment Violations	0	0	0	0	
Gambling - Sports Tampering	0	0	0	0	
Pornography/Obscene Material	0	0	0	0	
Prostitution	0	0	0	0	
Prostitution Assisting/Promoting	0	0	0	0	
Weapon Law Violations	0	0	0	0	
Total Group A Offenses	4	0	0	0	



Data appears low for 2012. Check www.tncrimeonline.com for updates.

Surgoinsville Police Department - 2012

2011 Population Estimate	1,796
Offense Overview	
Offense Total	54
Number Cleared	22
Percent Cleared	40.74 %
Group A Crimes per 100,000 population	3,006.7
Arrest Overview	
Total Arrests	27
Adult Arrests	27
Juvenile Arrests	0
Unknown Age	0
Arrests per 100,000 population	1,503.3
Average number offenses/incident	1.17

Domestic Violence Victims		
Offense	Reported	Cleared
Murder	0	0
Aggravated Assault	0	0
Simple Assault	5	1
Intimidation	0	0
Stalking	0	0
Forcible Rape	0	0
Forcible Sodomy	0	0
Sexual Assault W/Object	0	0
Forcible Fondling	0	0
Incest	0	0
Statutory Rape	0	0
Kidnapping/Abduction	0	0
Total	5	1

TIBRS Group B Arrests		
Offense	Adult	Juvenile
Bad Checks	0	0
Curfew/Vagrancy	0	0
Disorderly Conduct	1	0
DUI	5	0
Drunkenness	4	0
Family-Non Violent	0	0
Liquor Law Violations	0	0
Peeping Tom	0	0
Runaway	0	0
Trespass	0	0
All Other Offenses	1	0
Total Group B	11	0

	Offer	nses	Arre	ests
TIBRS Group A Offenses	Reported	Cleared	Adult	Juvenile
Crimes Against Persons				
Murder	0	0	0	0
Negligent Manslaughter	0	0	0	0
Kidnapping/Abduction	0	0	0	0
Forcible Rape	0	0	0	0
Forcible Sodomy	0	0	0	0
Sexual Assault W/Object	0	0	0	0
Forcible Fondling	0	0	0	0
Incest	0	0	0	0
Statutory Rape	0	0	0	0
Aggravated Assault	0	0	0	0
Simple Assault	5	1	0	0
Intimidation	1	0	0	0
Stalking	0	0	0	0
Crimes Against Property				
Arson	0	0	0	0
Bribery	0	0	0	0
Burglary	1	0	0	0
Counterfeiting/Forgery	2	1	1	0
Destruction/Damage/Vandalism	8	2	2	0
Embezzlement	0	0	0	0
Extortion/Blackmail	1	0	0	0
Fraud - False Pretenses		0	0	0
Fraud - Credit Card/ATM	1	0	0	0
Fraud - Impersonation	0	0	0	0
Fraud - Welfare	0	0	0	0
Fraud - Wire	0	0	0	0
Motor Vehicle Theft	2	1	1	0
Robbery	0	0	0	0
Stolen Property Offenses	0	0	0	0
Theft - Pocket-picking	0	0	0	0
Theft - Purse Snatching	0	0	0	0
Theft - Shoplifting	1	1	1	0
Theft From Building	3	1	0	0
Theft From Coin Machine	0	0	0	0
Theft From Motor Vehicle	3	0	0	0
Theft of Motor Vehicle Parts	4	0	0	0
Theft - All Other Larceny	9	3	2	0
Crimes Against Society				
Drug/Narcotic Violations	8	8	6	0
Drug/Narcotic Equipment Violations	4	4	3	
Gambling - Betting/Wagering	0	0	0	0
Gambling - Operating/Promoting		0	0	0
Gambling - Equipment Violations		0	0	
Gambling - Sports Tampering		0	0	
Pornography/Obscene Material		0	0	
Prostitution		0	0	
Prostitution Assisting/Promoting		0	0	
Weapon Law Violations		0	0	
Total Group A Offenses	54	22	16	
Total Group A Offenses	54	22	16	۱ '



Sweetwater Police Department - 2012

2011 Population Estimate	5,836
Offense Overview	
Offense Total	438
Number Cleared	183
Percent Cleared	41.78 %
Group A Crimes per 100,000 population	7,505.1
Arrest Overview	
Total Arrests	254
Adult Arrests	222
Juvenile Arrests	32
Unknown Age	0
Arrests per 100,000 population	4,352.3
Average number offenses/incident	1.14

Domestic Violence Victims		
Offense	Reported	Cleared
Murder	0	0
Aggravated Assault	15	11
Simple Assault	35	20
Intimidation	1	0
Stalking	0	0
Forcible Rape	0	0
Forcible Sodomy	0	0
Sexual Assault W/Object	0	0
Forcible Fondling	0	0
Incest	0	0
Statutory Rape	0	0
Kidnapping/Abduction	0	0
Total	51	31

TIBRS Group B Arrests		
Offense	Adult	Juvenile
Bad Checks	0	0
Curfew/Vagrancy	0	0
Disorderly Conduct	7	o
DUI	31	0
Drunkenness	17	1
Family-Non Violent	2	0
Liquor Law Violations	0	3
Peeping Tom	0	0
Runaway	0	0
Trespass	1	0
All Other Offenses	20	2
Total Group B	78	6

	Offenses		Arrests	
TIBRS Group A Offenses	Reported	Cleared	Adult	Juvenile
Crimes Against Persons				
Murder	0	0	0	0
Negligent Manslaughter	0	0	0	0
Kidnapping/Abduction	0	0	0	0
Forcible Rape	0	0	0	0
Forcible Sodomy	0	0	0	0
Sexual Assault W/Object	0	0	0	0
Forcible Fondling	3	3	2	1
Incest	0	0	0	0
Statutory Rape	0	0	0	0
Aggravated Assault	30	20	15	0
Simple Assault	59	23	21	2
Intimidation	4	0	0	0
Stalking	0	0	0	0
Crimes Against Property				
Arson	1	1	1	0
Bribery	0	0	0	0
Burglary	52	12	11	4
Counterfeiting/Forgery	11	7	6	0
Destruction/Damage/Vandalism	46	8	2	15
Embezzlement	3	3	2	0
Extortion/Blackmail	0	0	0	0
Fraud - False Pretenses	7	4	2	0
Fraud - Credit Card/ATM	10	6	- 6	0
Fraud - Impersonation	2	1	0	0
Fraud - Welfare	0	0	0	0
Fraud - Wire		0	0	0
Motor Vehicle Theft	20	11	13	0
Robbery	2	1	1	0
Stolen Property Offenses	1	1	0	0
Theft - Pocket-picking	0	0	0	0
Theft - Purse Snatching	0	0	0	0
Theft - Shoplifting	13	3	2	0
Theft From Building	27	8	- 5	1
Theft From Coin Machine	1	0	0	0
Theft From Motor Vehicle	35	9	7	0
Theft of Motor Vehicle Parts	11	5	4	0
Theft - All Other Larceny	54	12	9	2
Crimes Against Society				
Drug/Narcotic Violations	25	25	29	0
Drug/Narcotic Equipment Violations	14	14	4	0
Gambling - Betting/Wagering	0	0	0	0
Gambling - Operating/Promoting	0	0	0	0
Gambling - Equipment Violations	0	0	0	0
Gambling - Sports Tampering	0	0	0	0
Pornography/Obscene Material	1	1	1	0
Prostitution	0	0	0	0
Prostitution Assisting/Promoting	0	0	0	0
Weapon Law Violations	5	5	1	1
Total Group A Offenses	438	183	144	26
Total Group / Grichoto	I -30	.00		



Tazewell Police Department - 2012

2011 Population Estimate	2,219
Offense Overview	
Offense Total	420
Number Cleared	293
Percent Cleared	69.76 %
Group A Crimes per 100,000 population	18,927.4
Arrest Overview	
Total Arrests	562
Adult Arrests	535
Juvenile Arrests	27
Unknown Age	0
Arrests per 100,000 population	25,326.7
Average number offenses/incident	1.22

Domestic Violence Victims		
Offense	Reported	Cleared
Murder	0	0
Aggravated Assault	13	13
Simple Assault	8	8
Intimidation	5	5
Stalking	0	0
Forcible Rape	0	0
Forcible Sodomy	0	0
Sexual Assault W/Object	0	0
Forcible Fondling	1	1
Incest	0	0
Statutory Rape	0	0
Kidnapping/Abduction	2	2
Total	29	29

TIBRS Group B Arrests		
Offense	Adult	Juvenile
Bad Checks	0	0
Curfew/Vagrancy	0	5
Disorderly Conduct	22	3
DUI	125	1
Drunkenness	108	3
Family-Non Violent	3	0
Liquor Law Violations	12	1
Peeping Tom	0	0
Runaway	0	0
Trespass	10	0
All Other Offenses	12	5
Total Group B	292	18

	Offenses		Arrests	
TIBRS Group A Offenses	Reported	Cleared	Adult	Juvenile
Crimes Against Persons				
Murder	1	1	1	0
Negligent Manslaughter	1	1	1	0
Kidnapping/Abduction	2	2	0	0
Forcible Rape	1	1	1	0
Forcible Sodomy	0	0	0	0
Sexual Assault W/Object	0	0	0	0
Forcible Fondling	6	6	1	1
Incest	0	0	0	0
Statutory Rape	0	0	0	0
Aggravated Assault	24	20	14	0
Simple Assault	23	19	17	0
Intimidation	22	10	5	0
Stalking	0	0	0	0
Crimes Against Property				
Arson	1	1	1	0
Bribery	0	0	0	0
Burglary	17	3	8	0
Counterfeiting/Forgery	20	9	9	0
Destruction/Damage/Vandalism	28	8	6	2
Embezzlement	0	0	0	0
Extortion/Blackmail	0	0	0	0
Fraud - False Pretenses	4	3	1	0
Fraud - Credit Card/ATM	5	4	3	0
Fraud - Impersonation	2	2	1	0
Fraud - Welfare	0	0	0	0
Fraud - Wire	0	0	0	0
Motor Vehicle Theft	8	4	4	1
Robbery	1	1	1	0
Stolen Property Offenses	0	0	0	0
Theft - Pocket-picking	1	0	0	0
Theft - Purse Snatching	0	0	0	0
Theft - Shoplifting	23	18	20	0
Theft From Building	24	7	7	0
Theft From Coin Machine	2	0	0	0
Theft From Motor Vehicle	20	6	5	0
Theft of Motor Vehicle Parts	5	1	1	0
Theft - All Other Larceny	15	3	3	1
Crimes Against Society				
Drug/Narcotic Violations	97	97	106	2
Drug/Narcotic Equipment Violations	53	52	22	2
Gambling - Betting/Wagering	0	0	0	0
Gambling - Operating/Promoting	0	0	0	0
Gambling - Equipment Violations	1	1	1	0
Gambling - Sports Tampering	0	0	0	0
Pornography/Obscene Material	0	0	0	0
Prostitution	0	0	0	0
Prostitution Assisting/Promoting	0	0	0	0
Weapon Law Violations	13	13	4	0
Total Group A Offenses	420	293	243	9



Tellico Plains Police Department - 2012

2011 Population Estimate	887
Offense Overview	
Offense Total	97
Number Cleared	29
Percent Cleared	29.90 %
Group A Crimes per 100,000 population	10,935.7
Arrest Overview	
Total Arrests	49
Adult Arrests	48
Juvenile Arrests	1
Unknown Age	0
Arrests per 100,000 population	5,524.2
Average number offenses/incident	1.14

Domestic Violence Victims		
Offense	Reported	Cleared
Murder	0	0
Aggravated Assault	2	2
Simple Assault	3	1
Intimidation	5	0
Stalking	0	0
Forcible Rape	0	0
Forcible Sodomy	0	0
Sexual Assault W/Object	0	0
Forcible Fondling	0	0
Incest	0	0
Statutory Rape	0	0
Kidnapping/Abduction	0	0
Total	10	3

TIBRS Group B Arrests		
Offense	Adult	Juvenile
Bad Checks	0	0
Curfew/Vagrancy	0	0
Disorderly Conduct	0	0
DUI	17	0
Drunkenness	7	0
Family-Non Violent	1	0
Liquor Law Violations	0	0
Peeping Tom	0	0
Runaway	0	0
Trespass	0	0
All Other Offenses	0	0
Total Group B	25	0

	Offenses		Arrests	
TIBRS Group A Offenses	Reported	Cleared	Adult	Juvenile
Crimes Against Persons				
Murder	0	0	0	0
Negligent Manslaughter	0	0	0	0
Kidnapping/Abduction	0	0	0	0
Forcible Rape	0	0	0	0
Forcible Sodomy	0	0	0	0
Sexual Assault W/Object	0	0	0	0
Forcible Fondling	0	0	0	0
Incest	0	0	0	0
Statutory Rape	0	0	0	0
Aggravated Assault	3	2	2	0
Simple Assault	7	2	1	0
Intimidation	21	0	0	0
Stalking	0	0	0	0
Crimes Against Property	Ü	G	Ű	· ·
Arson	1	1	2	0
Bribery	0	0	0	0
Burglary	7	4	4	0
Counterfeiting/Forgery	3	2	2	0
Destruction/Damage/Vandalism	10	0	0	0
Embezzlement		0	_	
Extortion/Blackmail	0	0	0	0
	0		0	
Fraud - False Pretenses	2	1	0	0
Fraud - Credit Card/ATM	1	0	0	0
Fraud - Impersonation	0	0	0	0
Fraud - Welfare	0	0	0	0
Fraud - Wire	0	0	0	0
Motor Vehicle Theft	1	0	0	0
Robbery	0	0	0	0
Stolen Property Offenses	0	0	0	0
Theft - Pocket-picking	0	0	0	0
Theft - Purse Snatching	0	0	0	0
Theft - Shoplifting	1	0	0	0
Theft From Building	2	0	0	0
Theft From Coin Machine	0	0	0	0
Theft From Motor Vehicle	7	0	0	0
Theft of Motor Vehicle Parts	3	1	2	1
Theft - All Other Larceny	15	3	2	0
Crimes Against Society				
Drug/Narcotic Violations	7	7	6	0
Drug/Narcotic Equipment Violations	6	6	2	0
Gambling - Betting/Wagering	0	0	0	0
Gambling - Operating/Promoting	0	0	0	0
Gambling - Equipment Violations	0	0	0	0
Gambling - Sports Tampering	0	0	0	0
Pornography/Obscene Material	0	0	0	0
Prostitution	0	0	0	0
Prostitution Assisting/Promoting	0	0	0	0
Weapon Law Violations	0	0	0	0
Total Group A Offenses	97	29	23	1



Tiptonville Police Department - 2012

2011 Population Estimate	4,445
Offense Overview	
Offense Total	165
Number Cleared	114
Percent Cleared	69.09 %
Group A Crimes per 100,000 population	3,712.0
Arrest Overview	
Total Arrests	139
Adult Arrests	120
Juvenile Arrests	19
Unknown Age	0
Arrests per 100,000 population	3,127.1
Average number offenses/incident	1.17

Domestic Violence Victims		
Offense	Reported	Cleared
Murder	0	0
Aggravated Assault	2	2
Simple Assault	20	20
Intimidation	2	2
Stalking	1	1
Forcible Rape	0	0
Forcible Sodomy	0	0
Sexual Assault W/Object	0	0
Forcible Fondling	0	0
Incest	0	0
Statutory Rape	0	0
Kidnapping/Abduction	0	0
Total	25	25

TIBRS Group B Arrests		
Offense	Adult	Juvenile
Bad Checks	0	0
Curfew/Vagrancy	0	0
Disorderly Conduct	11	0
DUI	3	0
Drunkenness	6	0
Family-Non Violent	0	0
Liquor Law Violations	0	1
Peeping Tom	0	0
Runaway	0	0
Trespass	5	0
All Other Offenses	1	0
Total Group B	26	1

	Offenses		Arrests	
TIBRS Group A Offenses	Reported	Cleared	Adult	Juvenile
Crimes Against Persons				
Murder	0	0	0	0
Negligent Manslaughter	0	0	0	0
Kidnapping/Abduction	0	0	0	0
Forcible Rape	0	0	0	0
Forcible Sodomy	0	0	0	0
Sexual Assault W/Object	0	0	0	0
Forcible Fondling	0	0	0	0
Incest	0	0	0	0
Statutory Rape	0	0	0	0
Aggravated Assault	9	7	5	2
Simple Assault	27	27	23	3
Intimidation	4	3	2	0
Stalking	2	2	2	0
Crimes Against Property				
Arson	4	1	1	0
Bribery	0	0	0	0
Burglary	14	7	6	2
Counterfeiting/Forgery	0	0	0	0
Destruction/Damage/Vandalism	32	17	2	10
Embezzlement	2	2	4	0
Extortion/Blackmail	0	0	0	0
Fraud - False Pretenses	2	1	1	0
Fraud - Credit Card/ATM	0	0	0	0
Fraud - Impersonation	2	2	1	0
Fraud - Welfare	0	0	0	0
Fraud - Wire	0	0	0	0
Motor Vehicle Theft	1	0	0	0
Robbery	0	0	0	0
Stolen Property Offenses	0	0	0	0
Theft - Pocket-picking	0	0	0	0
Theft - Purse Snatching	0	0	0	0
Theft - Shoplifting	9	9	7	1
Theft From Building	11	2	1	0
Theft From Coin Machine	0	0	0	0
Theft From Motor Vehicle	5	1	1	0
Theft of Motor Vehicle Parts	1	0	0	0
Theft - All Other Larceny	7	0	0	0
Crimes Against Society				
Drug/Narcotic Violations	25	25	32	0
Drug/Narcotic Equipment Violations	6	6	4	0
Gambling - Betting/Wagering	0	0	0	0
Gambling - Operating/Promoting	0	0	0	0
Gambling - Equipment Violations	0	0	0	0
Gambling - Sports Tampering	0	0	0	0
Pornography/Obscene Material	0	0	0	0
Prostitution	0	0	0	0
Prostitution Assisting/Promoting	0	0	0	0
Weapon Law Violations	2	2	2	0
Total Group A Offenses	165	114	94	18



Toone Police Department - 2012

2011 Population Estimate	358
Offense Overview	
Offense Total	24
Number Cleared	19
Percent Cleared	79.17 %
Group A Crimes per 100,000 population	6,703.9
Arrest Overview	
Total Arrests	26
Adult Arrests	21
Juvenile Arrests	5
Unknown Age	0
Arrests per 100,000 population	7,262.6
Average number offenses/incident	1.33

Domestic Violence Victims		
Offense	Reported	Cleared
Murder	0	0
Aggravated Assault	1	1
Simple Assault	3	3
Intimidation	0	0
Stalking	0	0
Forcible Rape	0	0
Forcible Sodomy	0	0
Sexual Assault W/Object	0	0
Forcible Fondling	0	0
Incest	0	0
Statutory Rape	0	0
Kidnapping/Abduction	0	0
Total	4	4

TIBRS Group B Arrests		
Offense	Adult	Juvenile
Bad Checks	0	0
Curfew/Vagrancy	0	o
Disorderly Conduct	1	o
DUI	3	o
Drunkenness	1	o
Family-Non Violent	2	0
Liquor Law Violations	0	o
Peeping Tom	0	0
Runaway	0	o
Trespass	0	o
All Other Offenses	1	0
Total Group B	8	0

	Offer	nses	Arrests		
TIBRS Group A Offenses	Reported	Cleared	Adult	Juvenile	
Crimes Against Persons					
Murder	0	0	0	0	
Negligent Manslaughter	0	0	0	0	
Kidnapping/Abduction	0	0	0	0	
Forcible Rape	0	0	0	0	
Forcible Sodomy	0	0	0	0	
Sexual Assault W/Object	0	0	0	0	
Forcible Fondling	1	0	0	0	
Incest	0	0	0	0	
Statutory Rape	0	0	0	0	
Aggravated Assault	3	3	2	0	
Simple Assault	10	9	5	1	
Intimidation	1	0	0	0	
Stalking	0	0	0	0	
Crimes Against Property					
Arson	0	0	0	0	
Bribery	0	0	0	0	
Burglary	2	2	2	0	
Counterfeiting/Forgery	0	0	0	0	
Destruction/Damage/Vandalism	2	2	2	0	
Embezzlement	0	0	0	0	
Extortion/Blackmail		0	0	0	
Fraud - False Pretenses		0	0	0	
Fraud - Credit Card/ATM		0	0		
			_	0	
Fraud - Impersonation	0	0	0	0	
Fraud - Welfare Fraud - Wire	0	0	0	0	
	0	0	0	0	
Motor Vehicle Theft	0	0	0	0	
Robbery	0	0	0	0	
Stolen Property Offenses	0	0	0	0	
Theft - Pocket-picking	0	0	0	0	
Theft - Purse Snatching	0	0	0	0	
Theft - Shoplifting	0	0	0	0	
Theft From Building	1	0	0	0	
Theft From Coin Machine	1	0	0	0	
Theft From Motor Vehicle	0	0	0	0	
Theft of Motor Vehicle Parts	0	0	0	0	
Theft - All Other Larceny	0	0	0	0	
Crimes Against Society					
Drug/Narcotic Violations	3	3	2	4	
Drug/Narcotic Equipment Violations	0	0	0	0	
Gambling - Betting/Wagering	0	0	0	0	
Gambling - Operating/Promoting	0	0	0	0	
Gambling - Equipment Violations	0	0	0	0	
Gambling - Sports Tampering	0	0	0	0	
Pornography/Obscene Material	0	0	0	0	
Prostitution	0	0	0	0	
Prostitution Assisting/Promoting	0	0	0	0	
Weapon Law Violations	0	0	0	0	
Total Group A Offenses	24	19	13	5	



Townsend Police Department - 2012

2011 Population Estimate	451
Offense Overview	
Offense Total	27
Number Cleared	0
Percent Cleared	0.00 %
Group A Crimes per 100,000 population	5,986.7
Arrest Overview	
Total Arrests	5
Adult Arrests	5
Juvenile Arrests	0
Unknown Age	0
Arrests per 100,000 population	1,108.6
Average number offenses/incident	1.13

Domestic Violence Victims		
Offense	Reported	Cleared
Murder	0	0
Aggravated Assault	0	0
Simple Assault	0	0
Intimidation	0	0
Stalking	0	0
Forcible Rape	0	0
Forcible Sodomy	0	0
Sexual Assault W/Object	0	0
Forcible Fondling	0	0
Incest	0	0
Statutory Rape	0	0
Kidnapping/Abduction	0	0
Total	0	0

TIBRS Group B Arrests		
Offense	Adult	Juvenile
Bad Checks	0	0
Curfew/Vagrancy	0	0
Disorderly Conduct	0	0
DUI	2	0
Drunkenness	2	0
Family-Non Violent	0	0
Liquor Law Violations	0	0
Peeping Tom	0	0
Runaway	0	0
Trespass	0	0
All Other Offenses	1	0
Total Group B	5	0

	Offenses		Arrests	
TIBRS Group A Offenses	Reported	Cleared	Adult	Juvenile
Crimes Against Persons				
Murder	0	0	0	0
Negligent Manslaughter	0	0	0	0
Kidnapping/Abduction	0	0	0	0
Forcible Rape	0	0	0	0
Forcible Sodomy	0	0	0	0
Sexual Assault W/Object	0	0	0	0
Forcible Fondling	0	0	0	0
Incest	0	0	0	0
Statutory Rape	0	0	0	0
Aggravated Assault	0	0	0	0
Simple Assault	1	0	0	0
Intimidation	2	0	0	0
Stalking	0	0	0	0
Crimes Against Property				
Arson	0	0	0	0
Bribery	0	0	0	0
Burglary	4	0	0	0
Counterfeiting/Forgery	0	0	0	0
Destruction/Damage/Vandalism	3	0	0	0
Embezzlement	0	0	0	0
Extortion/Blackmail	0	0	0	0
Fraud - False Pretenses	2	0	0	0
Fraud - Credit Card/ATM	0	0	0	0
Fraud - Impersonation	0	0	0	0
Fraud - Welfare	0	0	0	0
Fraud - Wire	0	0	0	0
Motor Vehicle Theft	1	0	0	0
Robbery	0	0	0	0
Stolen Property Offenses	0	0	0	0
Theft - Pocket-picking	0	0	0	0
Theft - Purse Snatching	0	0	0	0
Theft - Shoplifting	0	0	0	0
Theft From Building	1	0	0	0
Theft From Coin Machine	4	0	0	0
Theft From Motor Vehicle	1	0	0	0
Theft of Motor Vehicle Parts	0	0	0	0
Theft - All Other Larceny	8	0	0	0
Crimes Against Society				
Drug/Narcotic Violations	0	0	0	0
Drug/Narcotic Equipment Violations	0	0	0	0
Gambling - Betting/Wagering	0	0	0	0
Gambling - Operating/Promoting	0	0	0	0
Gambling - Equipment Violations	0	0	0	0
Gambling - Sports Tampering	0	0	0	0
Pornography/Obscene Material	0	0	0	C
Prostitution	0	0	0	O
Prostitution Assisting/Promoting	0	0	0	C
Weapon Law Violations	0	0	0	C
Total Group A Offenses	27	0	0	0



Tracy City Police Department - 2012

2011 Population Estimate	1,464
Offense Overview	
Offense Total	133
Number Cleared	34
Percent Cleared	25.56 %
Group A Crimes per 100,000 population	9,084.7
Arrest Overview	
Total Arrests	39
Adult Arrests	38
Juvenile Arrests	1
Unknown Age	0
Arrests per 100,000 population	2,663.9
Average number offenses/incident	1.00

Domestic Violence Victims		
Offense	Reported	Cleared
Murder	0	0
Aggravated Assault	2	1
Simple Assault	2	1
Intimidation	4	0
Stalking	0	0
Forcible Rape	0	0
Forcible Sodomy	0	0
Sexual Assault W/Object	0	0
Forcible Fondling	0	0
Incest	0	0
Statutory Rape	0	0
Kidnapping/Abduction	0	0
Total	8	2

TIBRS Group B Arrests		
Offense	Adult	Juvenile
Bad Checks	0	0
Curfew/Vagrancy	0	0
Disorderly Conduct	0	o
DUI	2	o
Drunkenness	1	o
Family-Non Violent	0	0
Liquor Law Violations	0	o
Peeping Tom	0	0
Runaway	0	0
Trespass	1	0
All Other Offenses	0	0
Total Group B	4	0

	Offenses		Arrests	
TIBRS Group A Offenses	Reported	Cleared	Adult	Juvenile
Crimes Against Persons				
Murder	0	0	0	0
Negligent Manslaughter	0	0	0	0
Kidnapping/Abduction	0	0	0	0
Forcible Rape	0	0	0	0
Forcible Sodomy	0	0	0	0
Sexual Assault W/Object	0	0	0	0
Forcible Fondling	0	0	0	0
Incest	0	0	0	0
Statutory Rape	0	0	0	0
Aggravated Assault	6	2	2	0
Simple Assault	21	7	7	0
Intimidation	21	0	0	0
Stalking	0	0	0	0
Crimes Against Property				
Arson	1	0	0	0
Bribery	0	0	0	0
Burglary	13	3	3	1
Counterfeiting/Forgery	0	0	0	0
Destruction/Damage/Vandalism	16	3	3	0
Embezzlement	0	0	0	0
Extortion/Blackmail	0	0	0	0
Fraud - False Pretenses	0	0	0	0
Fraud - Credit Card/ATM	1	0	0	0
Fraud - Impersonation	2	0	0	0
Fraud - Welfare	0	0	0	0
Fraud - Wire	0	0	0	0
Motor Vehicle Theft	1	0	0	0
Robbery	0	0	0	0
Stolen Property Offenses	23	5	5	0
Theft - Pocket-picking	2	0	0	0
Theft - Purse Snatching		1	1	0
Theft - Shoplifting	3	2	2	0
Theft From Building	7	0	0	0
Theft From Coin Machine	0	0	0	0
Theft From Motor Vehicle	1	0	0	0
Theft of Motor Vehicle Parts	0	0	0	0
Theft - All Other Larceny	2	0	0	0
Crimes Against Society				
Drug/Narcotic Violations	7	6	6	0
Drug/Narcotic Equipment Violations	5	5	5	0
Gambling - Betting/Wagering		0	0	0
Gambling - Operating/Promoting		0	0	0
Gambling - Equipment Violations	0	0	0	0
Gambling - Sports Tampering	0	0	0	0
Pornography/Obscene Material		0	0	0
Prostitution		0	0	0
Prostitution Assisting/Promoting		0	0	0
Weapon Law Violations		0	0	0
Total Group A Offenses	133	34	34	1
Total oroap / Onchoco	.55	J-1		<u>'</u>



Trenton Police Department - 2012

2011 Population Estimate	4,284
Offense Overview	
Offense Total	293
Number Cleared	124
Percent Cleared	42.32 %
Group A Crimes per 100,000 population	6,839.4
Arrest Overview	
Total Arrests	384
Adult Arrests	362
Juvenile Arrests	22
Unknown Age	0
Arrests per 100,000 population	8,963.6
Average number offenses/incident	1.15

Domestic Violence Victims		
Offense	Reported	Cleared
Murder	0	0
Aggravated Assault	12	6
Simple Assault	30	17
Intimidation	6	0
Stalking	0	0
Forcible Rape	0	0
Forcible Sodomy	0	0
Sexual Assault W/Object	0	0
Forcible Fondling	0	0
Incest	1	1
Statutory Rape	0	0
Kidnapping/Abduction	0	0
Total	49	24

TIBRS Group B Arrests		
Offense	Adult	Juvenile
Bad Checks	128	0
Curfew/Vagrancy	0	0
Disorderly Conduct	8	0
DUI	19	1
Drunkenness	12	0
Family-Non Violent	0	0
Liquor Law Violations	3	0
Peeping Tom	0	0
Runaway	0	5
Trespass	3	0
All Other Offenses	92	4
Total Group B	265	10

	Offenses		Arre	ests
TIBRS Group A Offenses	Reported	Cleared	Adult	Juvenile
Crimes Against Persons				
Murder	0	0	0	0
Negligent Manslaughter	0	0	0	0
Kidnapping/Abduction	0	0	0	0
Forcible Rape	0	0	0	0
Forcible Sodomy	0	0	0	0
Sexual Assault W/Object	0	0	0	0
Forcible Fondling	3	0	0	0
Incest	1	1	0	1
Statutory Rape	0	0	0	0
Aggravated Assault	15	7	4	0
Simple Assault	49	23	21	0
Intimidation	17	0	0	0
Stalking	0	0	0	0
Crimes Against Property				
Arson	0	0	0	0
Bribery	0	0	0	0
Burglary	27	0	0	0
Counterfeiting/Forgery	2	0	0	0
Destruction/Damage/Vandalism	11	1	0	0
Embezzlement	2	2	2	0
Extortion/Blackmail	0	0	0	0
Fraud - False Pretenses	1	0	0	0
Fraud - Credit Card/ATM	0	0	0	0
Fraud - Impersonation	0	0	0	0
Fraud - Welfare	0	0	0	0
Fraud - Wire	0	0	0	0
Motor Vehicle Theft	3	1	0	0
Robbery	2	1	1	0
Stolen Property Offenses	0	0	0	0
Theft - Pocket-picking	0	0	0	0
Theft - Purse Snatching	0	0	0	0
Theft - Shoplifting	26	18	14	2
Theft From Building	25	2	2	0
Theft From Coin Machine	0	0	0	0
Theft From Motor Vehicle	19	4	4	0
Theft of Motor Vehicle Parts	4	0	0	0
Theft - All Other Larceny	24	3	3	0
Crimes Against Society				
Drug/Narcotic Violations	39	38	39	7
Drug/Narcotic Equipment Violations	22	22	7	2
Gambling - Betting/Wagering	0	0	0	0
Gambling - Operating/Promoting	0	0	0	0
Gambling - Equipment Violations	0	0	0	0
Gambling - Sports Tampering	0	0	0	0
Pornography/Obscene Material	0	0	0	
Prostitution	0	0	0	0
Prostitution Assisting/Promoting	0	0	0	
Weapon Law Violations	1	1	0	
Total Group A Offenses	293	124	97	12
Total Group A Offenses	293	124	97	12



Trezevant Police Department - 2012

2011 Population Estimate	858
Offense Overview	
Offense Total	54
Number Cleared	28
Percent Cleared	51.85 %
Group A Crimes per 100,000 population	6,293.7
Arrest Overview	
Total Arrests	36
Adult Arrests	33
Juvenile Arrests	3
Unknown Age	0
Arrests per 100,000 population	4,195.8
Average number offenses/incident	1.13

Domestic Violence Victims		
Offense	Reported	Cleared
Murder	0	0
Aggravated Assault	0	0
Simple Assault	10	10
Intimidation	0	0
Stalking	0	0
Forcible Rape	0	0
Forcible Sodomy	0	0
Sexual Assault W/Object	0	0
Forcible Fondling	0	0
Incest	0	0
Statutory Rape	1	1
Kidnapping/Abduction	0	0
Total	11	11

TIBRS Group B Arrests		
Offense	Adult	Juvenile
Bad Checks	1	0
Curfew/Vagrancy	0	0
Disorderly Conduct	0	0
DUI	1	0
Drunkenness	4	0
Family-Non Violent	0	0
Liquor Law Violations	0	0
Peeping Tom	0	0
Runaway	0	0
Trespass	0	0
All Other Offenses	7	0
Total Group B	13	0

	Offenses		Arrests	
TIBRS Group A Offenses	Reported	Cleared	Adult	Juvenile
Crimes Against Persons				
Murder	0	0	0	0
Negligent Manslaughter	0	0	0	0
Kidnapping/Abduction	0	0	0	0
Forcible Rape	0	0	0	0
Forcible Sodomy	0	0	0	0
Sexual Assault W/Object	0	0	0	0
Forcible Fondling	0	0	0	0
Incest	0	0	0	0
Statutory Rape	1	1	1	0
Aggravated Assault	1	1	0	1
Simple Assault	18	13	11	2
Intimidation	0	0	0	0
Stalking	0	0	0	0
Crimes Against Property				
Arson	0	0	0	0
Bribery	0	0	0	0
Burglary	9	1	1	0
Counterfeiting/Forgery	5	4	0	0
Destruction/Damage/Vandalism	1	0	0	0
Embezzlement	0	0	0	0
Extortion/Blackmail	0	0	0	0
Fraud - False Pretenses	8	5	5	0
Fraud - Credit Card/ATM	1	0	0	0
Fraud - Impersonation	0	0	0	0
Fraud - Welfare	0	0	0	0
Fraud - Wire	0	0	0	0
Motor Vehicle Theft	0	0	0	0
Robbery	0	0	0	0
Stolen Property Offenses	0	0	0	0
Theft - Pocket-picking	0	0	0	0
Theft - Purse Snatching	0	0	0	0
Theft - Shoplifting	0	0	0	0
Theft From Building	6	2	1	0
Theft From Coin Machine	0	0	0	0
Theft From Motor Vehicle	0	0	0	0
Theft of Motor Vehicle Parts	0	0	0	0
Theft - All Other Larceny	4	1	1	0
Crimes Against Society				
Drug/Narcotic Violations	0	0	0	0
Drug/Narcotic Equipment Violations	0	0	0	0
Gambling - Betting/Wagering	0	0	0	0
Gambling - Operating/Promoting	0	0	0	0
Gambling - Equipment Violations	0	0	0	0
Gambling - Sports Tampering	0	0	0	0
Pornography/Obscene Material	0	0	0	0
Prostitution	0	0	0	0
Prostitution Assisting/Promoting	0	0	0	0
Weapon Law Violations	0	0	0	0
Total Group A Offenses	54	28	20	3



Trimble Police Department - 2012

2011 Population Estimate	634
Offense Overview	
Offense Total	12
Number Cleared	8
Percent Cleared	66.67 %
Group A Crimes per 100,000 population	1,892.7
Arrest Overview	
Total Arrests	12
Adult Arrests	9
Juvenile Arrests	3
Unknown Age	0
Arrests per 100,000 population	1,892.7
Average number offenses/incident	1.00

Domestic Violence Victims		
Offense	Reported	Cleared
Murder	0	0
Aggravated Assault	0	0
Simple Assault	1	1
Intimidation	1	1
Stalking	0	0
Forcible Rape	0	0
Forcible Sodomy	0	0
Sexual Assault W/Object	0	0
Forcible Fondling	0	0
Incest	0	0
Statutory Rape	0	0
Kidnapping/Abduction	0	0
Total	2	2

TIBRS Group B Arrests		
Offense	Adult	Juvenile
Bad Checks	0	0
Curfew/Vagrancy	0	0
Disorderly Conduct	0	o
DUI	1	o
Drunkenness	1	o
Family-Non Violent	0	0
Liquor Law Violations	0	o
Peeping Tom	0	0
Runaway	0	0
Trespass	0	0
All Other Offenses	0	0
Total Group B	2	0

	Offenses		Arrests	
TIBRS Group A Offenses	Reported	Cleared	Adult	Juvenile
Crimes Against Persons				
Murder	0	0	0	0
Negligent Manslaughter	0	0	0	0
Kidnapping/Abduction	0	0	0	0
Forcible Rape	0	0	0	0
Forcible Sodomy	0	0	0	0
Sexual Assault W/Object	0	0	0	0
Forcible Fondling	0	0	0	0
Incest	0	0	0	0
Statutory Rape	0	0	0	0
Aggravated Assault	1	0	0	0
Simple Assault	1	1	1	0
Intimidation	3	1	1	0
Stalking	0	0	0	0
Crimes Against Property				
Arson	0	0	0	0
Bribery	0	0	0	0
Burglary		1	1	0
Counterfeiting/Forgery	0	0	0	0
Destruction/Damage/Vandalism	2	2	1	3
Embezzlement	0	0	0	0
Extortion/Blackmail		0	0	0
Fraud - False Pretenses	0	0	0	0
Fraud - Credit Card/ATM		0	0	0
	0		_	
Fraud - Impersonation	0	0	0	0
Fraud - Welfare Fraud - Wire	0	0	0	0
	0	0	0	0
Motor Vehicle Theft	0	0	0	0
Robbery	0	0	0	0
Stolen Property Offenses	0	0	0	0
Theft - Pocket-picking	0	0	0	0
Theft - Purse Snatching	0	0	0	0
Theft - Shoplifting	0	0	0	0
Theft From Building	4	3	3	0
Theft From Coin Machine	0	0	0	0
Theft From Motor Vehicle	0	0	0	0
Theft of Motor Vehicle Parts	0	0	0	0
Theft - All Other Larceny	0	0	0	0
Crimes Against Society		0		
Drug/Narcotic Violations	0	0	0	0
Drug/Narcotic Equipment Violations	0	0	0	0
Gambling - Betting/Wagering	0	0	0	0
Gambling - Operating/Promoting	0	0	0	0
Gambling - Equipment Violations	0	0	0	0
Gambling - Sports Tampering	0	0	0	0
Pornography/Obscene Material	0	0	0	0
Prostitution	0	0	0	0
Prostitution Assisting/Promoting	0	0	0	0
Weapon Law Violations	0	0	0	0
Total Group A Offenses	12	8	7	3



Troy Police Department - 2012

2011 Population Estimate	1,370
Offense Overview	
Offense Total	41
Number Cleared	17
Percent Cleared	41.46 %
Group A Crimes per 100,000 population	2,992.7
Arrest Overview	
Total Arrests	38
Adult Arrests	32
Juvenile Arrests	6
Unknown Age	0
Arrests per 100,000 population	2,773.7
Average number offenses/incident	1.11

Domestic Violence Victims		
Offense	Reported	Cleared
Murder	0	0
Aggravated Assault	0	0
Simple Assault	0	0
Intimidation	1	0
Stalking	0	0
Forcible Rape	0	0
Forcible Sodomy	0	0
Sexual Assault W/Object	0	0
Forcible Fondling	0	0
Incest	0	0
Statutory Rape	0	0
Kidnapping/Abduction	0	0
Total	1	0

TIBRS Group B Arrests		
Offense	Adult	Juvenile
Bad Checks	0	0
Curfew/Vagrancy	0	0
Disorderly Conduct	0	o
DUI	3	o
Drunkenness	3	o
Family-Non Violent	0	0
Liquor Law Violations	0	o
Peeping Tom	0	0
Runaway	0	0
Trespass	1	3
All Other Offenses	8	0
Total Group B	15	3

	Offenses		Arrests	
TIBRS Group A Offenses	Reported	Cleared	Adult	Juvenile
Crimes Against Persons				
Murder	0	0	0	0
Negligent Manslaughter	0	0	0	0
Kidnapping/Abduction	0	0	0	0
Forcible Rape	0	0	0	0
Forcible Sodomy	0	0	0	0
Sexual Assault W/Object	0	0	0	0
Forcible Fondling	0	0	0	0
Incest	0	0	0	0
Statutory Rape	0	0	0	0
Aggravated Assault	1	1	1	0
Simple Assault	5	5	3	0
Intimidation	1	0	0	0
Stalking	0	0	0	0
Crimes Against Property				
Arson	0	0	0	0
Bribery	0	0	0	0
Burglary	4	1	2	0
Counterfeiting/Forgery	1	0	0	0
Destruction/Damage/Vandalism	4	1	2	0
Embezzlement	0	0	0	0
Extortion/Blackmail	0	0	0	0
Fraud - False Pretenses	1	1	2	0
Fraud - Credit Card/ATM	0	0	0	0
Fraud - Impersonation	0	0	0	0
Fraud - Welfare	0	0	0	0
Fraud - Wire	0	0	0	0
Motor Vehicle Theft	0	0	0	0
Robbery	0	0	0	0
Stolen Property Offenses	1	1	1	0
Theft - Pocket-picking	0	0	0	0
Theft - Purse Snatching	0	0	0	0
Theft - Shoplifting	4	3	3	0
Theft From Building	1	0	0	0
Theft From Coin Machine	0	0	0	0
Theft From Motor Vehicle	0	0	0	0
Theft of Motor Vehicle Parts	2	0	0	0
Theft - All Other Larceny	16	4	3	3
Crimes Against Society				
Drug/Narcotic Violations	0	0	0	0
Drug/Narcotic Equipment Violations	0	0	0	0
Gambling - Betting/Wagering	0	0	0	0
Gambling - Operating/Promoting	0	0	0	0
Gambling - Equipment Violations	0	0	0	О
Gambling - Sports Tampering	0	0	0	0
Pornography/Obscene Material	0	0	0	0
Prostitution	0	0	0	0
Prostitution Assisting/Promoting	0	0	0	0
Weapon Law Violations	0	0	0	o
Total Group A Offenses	41	17	17	3



Tullahoma Police Department - 2012

Offense Overview	
Offense Total	1,750
Number Cleared	856
Percent Cleared 48.	91 %
Group A Crimes per 100,000 9,000 population	345.8
Arrest Overview	
Total Arrests	1,014
Adult Arrests	933
Juvenile Arrests	81
Unknown Age	0
Arrests per 100,000 population 5,4	415.2
Average number offenses/incident	1.18

Domestic Violence Victims		
Offense	Reported	Cleared
Murder	1	1
Aggravated Assault	30	26
Simple Assault	206	141
Intimidation	31	23
Stalking	5	1
Forcible Rape	1	0
Forcible Sodomy	0	0
Sexual Assault W/Object	0	0
Forcible Fondling	1	1
Incest	0	0
Statutory Rape	2	2
Kidnapping/Abduction	5	5
Total	282	200

TIBRS Group B Arrests		
Offense	Adult	Juvenile
Bad Checks	0	0
Curfew/Vagrancy	0	o
Disorderly Conduct	32	o
DUI	72	o
Drunkenness	134	1
Family-Non Violent	1	0
Liquor Law Violations	41	13
Peeping Tom	0	o
Runaway	0	1
Trespass	17	2
All Other Offenses	49	11
Total Group B	346	28

	Offenses		Arrests	
TIBRS Group A Offenses	Reported	Cleared	Adult	Juvenile
Crimes Against Persons				
Murder	1	1	1	0
Negligent Manslaughter	0	0	0	0
Kidnapping/Abduction	7	7	4	0
Forcible Rape	2	0	0	0
Forcible Sodomy	0	0	0	0
Sexual Assault W/Object	0	0	0	0
Forcible Fondling	2	1	0	0
Incest	0	0	0	0
Statutory Rape	4	4	4	0
Aggravated Assault	91	69	54	4
Simple Assault	331	203	130	10
Intimidation	69	35	19	0
Stalking	10	4	3	0
Crimes Against Property				
Arson	3	2	1	0
Bribery	0	0	0	0
Burglary	149	24	14	1
Counterfeiting/Forgery	21	6	5	0
Destruction/Damage/Vandalism	220	48	17	3
Embezzlement	4	4	3	0
Extortion/Blackmail	1	0	0	0
Fraud - False Pretenses	39	12	5	0
Fraud - Credit Card/ATM	14	3	2	0
Fraud - Impersonation	14	10	10	0
Fraud - Welfare	0	0	0	0
Fraud - Wire	0	0	0	0
Motor Vehicle Theft	28	8	1	2
Robbery	7	3	3	0
Stolen Property Offenses	0	0	0	0
Theft - Pocket-picking	0	0	0	0
Theft - Purse Snatching	0	0	0	0
Theft - Shoplifting	127	113	113	11
Theft From Building	109	29	21	1
Theft From Coin Machine	3	1	0	2
Theft From Motor Vehicle	65	4	4	0
Theft of Motor Vehicle Parts	50	3	4	0
Theft - All Other Larceny	120	20	12	0
Crimes Against Society				
Drug/Narcotic Violations	148	141	125	16
Drug/Narcotic Equipment Violations	88	80	25	2
Gambling - Betting/Wagering	0	0	0	0
Gambling - Operating/Promoting	0	0	0	0
Gambling - Equipment Violations	0	0	0	0
Gambling - Sports Tampering	0	0	0	0
Pornography/Obscene Material	1	1	0	0
Prostitution	1	0	0	0
Prostitution Assisting/Promoting	0	0	0	0
Weapon Law Violations	21	20	7	1
Total Group A Offenses	1,750	856	587	53



Tusculum Police Department - 2012

2011 Population Estimate	2,678
Offense Overview	
Offense Total	68
Number Cleared	44
Percent Cleared	64.71 %
Group A Crimes per 100,000 population	2,539.2
Arrest Overview	
Total Arrests	106
Adult Arrests	89
Juvenile Arrests	17
Unknown Age	0
Arrests per 100,000 population	3,958.2
Average number offenses/incident	1.03

Domestic Violence Victims		
Offense	Reported	Cleared
Murder	0	0
Aggravated Assault	0	0
Simple Assault	4	4
Intimidation	0	0
Stalking	0	0
Forcible Rape	0	0
Forcible Sodomy	0	0
Sexual Assault W/Object	0	0
Forcible Fondling	0	0
Incest	0	0
Statutory Rape	0	0
Kidnapping/Abduction	0	0
Total	4	4

TIBRS Group B Arrests		
Offense	Adult	Juvenile
Bad Checks	0	0
Curfew/Vagrancy	0	0
Disorderly Conduct	0	o
DUI	12	0
Drunkenness	31	12
Family-Non Violent	0	0
Liquor Law Violations	0	o
Peeping Tom	0	0
Runaway	0	0
Trespass	0	0
All Other Offenses	1	0
Total Group B	44	12

	Offenses		Arrests	
TIBRS Group A Offenses	Reported	Cleared	Adult	Juvenile
Crimes Against Persons				
Murder	0	0	0	0
Negligent Manslaughter	0	0	0	0
Kidnapping/Abduction	0	0	0	0
Forcible Rape	0	0	0	0
Forcible Sodomy	0	0	0	0
Sexual Assault W/Object	0	0	0	0
Forcible Fondling	0	0	0	0
Incest	0	0	0	0
Statutory Rape	0	0	0	0
Aggravated Assault	0	0	0	0
Simple Assault	6	4	4	0
Intimidation	0	0	0	0
Stalking	0	0	0	0
Crimes Against Property				
Arson	0	0	0	0
Bribery	0	0	0	0
Burglary	3	2	3	0
Counterfeiting/Forgery	1	0	0	0
Destruction/Damage/Vandalism	1	0	0	0
Embezzlement	0	0	0	0
Extortion/Blackmail		0	0	0
Fraud - False Pretenses	2	0	0	0
Fraud - Credit Card/ATM	1	0	0	0
Fraud - Impersonation		0	0	0
Fraud - Welfare		0	0	0
Fraud - Wire		0	0	0
Motor Vehicle Theft		0	0	0
Robbery		0	0	0
Stolen Property Offenses		0	0	0
Theft - Pocket-picking		0	0	
Theft - Purse Snatching		0	0	
Theft - Shoplifting		0	0	0
Theft From Building	8	1	3	0
Theft From Coin Machine		0	0	0
Theft From Motor Vehicle	4	0	0	0
Theft of Motor Vehicle Parts		0	0	
Theft - All Other Larceny		0	0	0
Crimes Against Society	·	O	O	0
Drug/Narcotic Violations	27	26	27	3
Drug/Narcotic Equipment Violations	12	11	8	2
Gambling - Betting/Wagering	0	0	0	0
Gambling - Derating/Promoting		0	0	0
Gambling - Operating/Promoting Gambling - Equipment Violations		0	0	0
			0	0
Gambling - Sports Tampering	0	0		
Pornography/Obscene Material	0	0	0	0
Prostitution	0	0	0	0
Prostitution Assisting/Promoting	0	0	0	0
Weapon Law Violations	0	0	0	0
Total Group A Offenses	68	44	45	5



Union City Police Department - 2012

2011 Population Estimate	10,888
Offense Overview	
Offense Total	1,711
Number Cleared	924
Percent Cleared	54.00 %
Group A Crimes per 100,000 population	15,714.5
Arrest Overview	
Total Arrests	839
Adult Arrests	780
Juvenile Arrests	59
Unknown Age	0
Arrests per 100,000 population	7,705.7
Average number offenses/incident	1.12

Domestic Violence Victims		
Offense	Reported	Cleared
Murder	0	0
Aggravated Assault	18	16
Simple Assault	130	122
Intimidation	28	25
Stalking	4	3
Forcible Rape	7	6
Forcible Sodomy	0	0
Sexual Assault W/Object	0	0
Forcible Fondling	0	0
Incest	0	0
Statutory Rape	0	0
Kidnapping/Abduction	7	7
Total	194	179

TIBRS Group B Arrests		
Offense	Adult	Juvenile
Bad Checks	0	0
Curfew/Vagrancy	0	4
Disorderly Conduct	8	2
DUI	39	0
Drunkenness	81	o
Family-Non Violent	4	0
Liquor Law Violations	35	11
Peeping Tom	0	0
Runaway	0	0
Trespass	24	2
All Other Offenses	73	3
Total Group B	264	22

	Offenses		Arrests	
TIBRS Group A Offenses	Reported	Cleared	Adult	Juvenile
Crimes Against Persons				
Murder	0	0	0	0
Negligent Manslaughter	0	0	0	0
Kidnapping/Abduction	7	7	5	0
Forcible Rape	10	9	4	0
Forcible Sodomy	1	0	0	0
Sexual Assault W/Object	0	0	0	0
Forcible Fondling	7	7	2	2
Incest	0	0	0	0
Statutory Rape	3	2	2	0
Aggravated Assault	41	32	24	1
Simple Assault	224	185	104	8
Intimidation	94	67	14	3
Stalking	12	11	8	0
Crimes Against Property				
Arson	5	1	0	0
Bribery	0	0	0	0
Burglary	126	29	20	3
Counterfeiting/Forgery	118	84	32	0
Destruction/Damage/Vandalism	176	45	8	0
Embezzlement	14	10	8	0
Extortion/Blackmail	0	0	0	0
Fraud - False Pretenses	133	95	15	0
Fraud - Credit Card/ATM	31	20	18	0
Fraud - Impersonation	1	1	1	0
Fraud - Welfare	0	0	0	0
Fraud - Wire	5	0	0	0
Motor Vehicle Theft	14	9	6	0
Robbery	11	2	4	1
Stolen Property Offenses	8	7	6	0
Theft - Pocket-picking	1	1	0	0
Theft - Purse Snatching	0	0	0	0
Theft - Shoplifting	147	118	123	12
Theft From Building	126	49	13	3
Theft From Coin Machine	1	0	0	0
Theft From Motor Vehicle	40	7	5	0
Theft of Motor Vehicle Parts	31	3	2	0
Theft - All Other Larceny	233	34	8	1
Crimes Against Society				
Drug/Narcotic Violations	54	53	66	3
Drug/Narcotic Equipment Violations	22	22	9	0
Gambling - Betting/Wagering	0	0	0	0
Gambling - Operating/Promoting	0	0	0	0
Gambling - Equipment Violations	0	0	0	0
Gambling - Sports Tampering	0	0	0	0
Pornography/Obscene Material	0	0	0	0
Prostitution	0	0	0	0
Prostitution Assisting/Promoting	0	0	0	0
Weapon Law Violations	15	14	9	0
Total Group A Offenses	1,711	924	516	37



Vonore City Police Department - 2012

2011 Population Estimate	1,487
Offense Overview	
Offense Total	206
Number Cleared	35
Percent Cleared	16.99 %
Group A Crimes per 100,000 population	13,853.4
Arrest Overview	
Total Arrests	51
Adult Arrests	51
Juvenile Arrests	0
Unknown Age	0
Arrests per 100,000 population	3,429.7
Average number offenses/incident	1.16

Domestic Violence Victims		
Offense	Reported	Cleared
Murder	0	0
Aggravated Assault	1	0
Simple Assault	16	7
Intimidation	12	0
Stalking	0	0
Forcible Rape	0	0
Forcible Sodomy	0	0
Sexual Assault W/Object	0	0
Forcible Fondling	0	0
Incest	0	0
Statutory Rape	0	0
Kidnapping/Abduction	1	0
Total	30	7

TIBRS Group B Arrests		
Offense	Adult	Juvenile
Bad Checks	0	0
Curfew/Vagrancy	0	0
Disorderly Conduct	1	0
DUI	17	0
Drunkenness	8	0
Family-Non Violent	0	0
Liquor Law Violations	1	0
Peeping Tom	0	0
Runaway	0	0
Trespass	0	0
All Other Offenses	1	0
Total Group B	28	0

	Offenses		Arrests	
TIBRS Group A Offenses	Reported	Cleared	Adult	Juvenile
Crimes Against Persons				
Murder	0	0	0	0
Negligent Manslaughter	0	0	0	0
Kidnapping/Abduction	1	0	0	0
Forcible Rape	0	0	0	0
Forcible Sodomy	0	0	0	0
Sexual Assault W/Object	0	0	0	0
Forcible Fondling	2	2	1	0
Incest	0	0	0	0
Statutory Rape	0	0	0	0
Aggravated Assault	9	3	3	0
Simple Assault	33	7	6	0
Intimidation	37	0	0	0
Stalking	0	0	0	0
Crimes Against Property				
Arson	2	0	0	0
Bribery	0	0	0	0
Burglary	10	0	0	0
Counterfeiting/Forgery	4	0	0	0
Destruction/Damage/Vandalism	9	0	0	0
Embezzlement	5	0	0	0
Extortion/Blackmail		0	0	0
Fraud - False Pretenses	3	0	0	0
Fraud - Credit Card/ATM	11	0	0	0
Fraud - Impersonation	'1	1	0	0
Fraud - Welfare	0	0	0	0
Fraud - Wire		0	0	0
Motor Vehicle Theft	3	0	0	0
Robbery		0	0	0
Stolen Property Offenses	2	2	1	0
Theft - Pocket-picking	0	0	0	0
Theft - Purse Snatching		0	0	0
Theft - Shoplifting	4	1	1	0
Theft From Building	16	0	0	0
Theft From Coin Machine	1	0	0	0
Theft From Motor Vehicle	11	0	0	0
Theft of Motor Vehicle Parts	'	0	0	0
Theft - All Other Larceny	22	0	0	0
Crimes Against Society		Ü	Ü	
Drug/Narcotic Violations	11	11	9	0
Drug/Narcotic Equipment Violations	7	7	1	0
Gambling - Betting/Wagering	0	0	0	0
Gambling - Operating/Promoting		0	0	0
Gambling - Equipment Violations		0	0	0
Gambling - Sports Tampering		0	0	0
Pornography/Obscene Material		0	0	
Prostitution		0	0	
		0	0	
Prostitution Assisting/Promoting Weapon Law Violations	0	1	1	0
-	206		23	0
Total Group A Offenses	206	35	23	۱ '



Wartburg Police Department - 2012

2011 Population Estimate	913
Offense Overview	
Offense Total	81
Number Cleared	60
Percent Cleared	74.07 %
Group A Crimes per 100,000 population	8,871.9
Arrest Overview	
Total Arrests	90
Adult Arrests	89
Juvenile Arrests	1
Unknown Age	0
Arrests per 100,000 population	9,857.6
Average number offenses/incident	1.04

Domestic Violence Victims		
Offense	Reported	Cleared
Murder	0	0
Aggravated Assault	1	1
Simple Assault	4	4
Intimidation	0	0
Stalking	0	0
Forcible Rape	0	0
Forcible Sodomy	0	0
Sexual Assault W/Object	0	0
Forcible Fondling	0	0
Incest	0	0
Statutory Rape	0	0
Kidnapping/Abduction	0	0
Total	5	5

TIBRS Group B Arrests		
Offense	Adult	Juvenile
Bad Checks	0	0
Curfew/Vagrancy	0	0
Disorderly Conduct	4	0
DUI	6	0
Drunkenness	11	0
Family-Non Violent	0	0
Liquor Law Violations	0	0
Peeping Tom	0	0
Runaway	0	0
Trespass	4	0
All Other Offenses	6	0
Total Group B	31	0

	Offenses		Arrests	
TIBRS Group A Offenses	Reported	Cleared	Adult	Juvenile
Crimes Against Persons				
Murder	0	0	0	0
Negligent Manslaughter	0	0	0	0
Kidnapping/Abduction	0	0	0	0
Forcible Rape	0	0	0	0
Forcible Sodomy	0	0	0	0
Sexual Assault W/Object	1	0	0	0
Forcible Fondling	0	0	0	0
Incest	0	0	0	0
Statutory Rape	0	0	0	0
Aggravated Assault	3	2	2	0
Simple Assault	7	6	6	0
Intimidation	0	0	0	0
Stalking	0	0	0	0
Crimes Against Property				
Arson	0	0	0	0
Bribery	0	0	0	0
Burglary	5	2	3	0
Counterfeiting/Forgery		1	1	0
Destruction/Damage/Vandalism	3	1	1	0
Embezzlement		0	0	0
Extortion/Blackmail		0	0	0
Fraud - False Pretenses		0	0	0
Fraud - Credit Card/ATM	1	1	0	0
	'1	1	1	_
Fraud - Impersonation		-		0
Fraud - Welfare Fraud - Wire	0	0	0	0
	0	0	0	0
Motor Vehicle Theft	0	0	0	0
Robbery	0	0	0	0
Stolen Property Offenses	0	0	0	0
Theft - Pocket-picking	0	0	0	0
Theft - Purse Snatching	0	0	0	0
Theft - Shoplifting	9	7	7	0
Theft From Building	5	2	1	1
Theft From Coin Machine	0	0	0	0
Theft From Motor Vehicle	7	2	2	0
Theft of Motor Vehicle Parts	0	0	0	0
Theft - All Other Larceny Crimes Against Society	5	2	2	0
	20	0.0	20	0
Drug/Narcotic Violations	28	28	28	0
Drug/Narcotic Equipment Violations	4	4	3	0
Gambling - Betting/Wagering	0	0	0	0
Gambling - Operating/Promoting	0	0	0	0
Gambling - Equipment Violations	0	0	0	0
Gambling - Sports Tampering	0	0	0	0
Pornography/Obscene Material	0	0	0	0
Prostitution	0	0	0	0
Prostitution Assisting/Promoting	0	0	0	0
Weapon Law Violations	1	1	1	0
Total Group A Offenses	81	60	58	1



Wartrace Police Department - 2012

2011 Population Estimate	657
Offense Overview	
Offense Total	16
Number Cleared	5
Percent Cleared	31.25 %
Group A Crimes per 100,000 population	2,435.3
Arrest Overview	
Total Arrests	8
Adult Arrests	6
Juvenile Arrests	2
Unknown Age	0
Arrests per 100,000 population	1,217.7
Average number offenses/incident	1.23

Domestic Violence Victims		
Offense	Reported	Cleared
Murder	0	0
Aggravated Assault	0	0
Simple Assault	2	1
Intimidation	5	0
Stalking	0	0
Forcible Rape	0	0
Forcible Sodomy	0	0
Sexual Assault W/Object	0	0
Forcible Fondling	0	0
Incest	0	0
Statutory Rape	0	0
Kidnapping/Abduction	0	0
Total	7	1

TIBRS Group B Arrests		
Offense	Adult	Juvenile
Bad Checks	0	0
Curfew/Vagrancy	0	o
Disorderly Conduct	0	1
DUI	0	o
Drunkenness	1	1
Family-Non Violent	0	0
Liquor Law Violations	0	o
Peeping Tom	0	0
Runaway	0	o
Trespass	0	o
All Other Offenses	1	0
Total Group B	2	2

	Offenses		Arrests	
TIBRS Group A Offenses	Reported	Cleared	Adult	Juvenile
Crimes Against Persons				
Murder	0	0	0	0
Negligent Manslaughter	0	0	0	0
Kidnapping/Abduction	0	0	0	0
Forcible Rape	0	0	0	0
Forcible Sodomy	0	0	0	0
Sexual Assault W/Object	0	0	0	0
Forcible Fondling	0	0	0	0
Incest	0	0	0	0
Statutory Rape	0	0	0	0
Aggravated Assault	0	0	0	0
Simple Assault	4	3	1	0
Intimidation	7	0	0	0
Stalking	0	0	0	0
Crimes Against Property				
Arson	0	0	0	0
Bribery	0	0	0	0
Burglary	1	0	0	0
Counterfeiting/Forgery	0	0	0	0
Destruction/Damage/Vandalism	1	0	0	0
Embezzlement	0	0	0	0
Extortion/Blackmail	0	0	0	0
Fraud - False Pretenses	0	0	0	0
Fraud - Credit Card/ATM	0	0	0	0
Fraud - Impersonation	0	0	0	0
Fraud - Welfare	0	0	0	0
Fraud - Wire	0	0	0	0
Motor Vehicle Theft	0	0	0	0
Robbery	0	0	0	0
Stolen Property Offenses	0	0	0	0
Theft - Pocket-picking	0	0	0	0
Theft - Purse Snatching	0	0	0	0
Theft - Shoplifting	0	0	0	0
Theft From Building	0	0	0	0
Theft From Coin Machine	0	0	0	0
Theft From Motor Vehicle	0	0	0	0
Theft of Motor Vehicle Parts	0	0	0	0
Theft - All Other Larceny	2	1	2	0
Crimes Against Society				
Drug/Narcotic Violations	1	1	1	0
Drug/Narcotic Equipment Violations	0	0	0	0
Gambling - Betting/Wagering	0	0	0	0
Gambling - Operating/Promoting	0	0	0	0
Gambling - Equipment Violations	0	0	0	0
Gambling - Sports Tampering	0	0	0	0
Pornography/Obscene Material	0	0	0	0
Prostitution	0	0	0	0
Prostitution Assisting/Promoting	0	0	0	0
Weapon Law Violations	0	0	0	0
Total Group A Offenses	16	5	4	0



Watauga Police Department - 2012

2011 Population Estimate	455
Offense Overview	
Offense Total	5
Number Cleared	2
Percent Cleared	40.00 %
Group A Crimes per 100,000 population	1,098.9
Arrest Overview	
Total Arrests	4
Adult Arrests	4
Juvenile Arrests	0
Unknown Age	0
Arrests per 100,000 population	879.1
Average number offenses/incident	1.00

Domestic Violence Victims		
Offense	Reported	Cleared
Murder	0	0
Aggravated Assault	0	0
Simple Assault	2	2
Intimidation	0	0
Stalking	0	0
Forcible Rape	0	0
Forcible Sodomy	0	0
Sexual Assault W/Object	0	0
Forcible Fondling	0	0
Incest	0	0
Statutory Rape	0	0
Kidnapping/Abduction	0	0
Total	2	2

TIBRS Group B Arrests		
Offense	Adult	Juvenile
Bad Checks	0	0
Curfew/Vagrancy	0	0
Disorderly Conduct	0	0
DUI	2	0
Drunkenness	0	0
Family-Non Violent	0	0
Liquor Law Violations	0	0
Peeping Tom	0	0
Runaway	0	0
Trespass	0	0
All Other Offenses	0	0
Total Group B	2	0

Offenses		Arre	Arrests	
TIBRS Group A Offenses	Reported	Cleared	Adult	Juvenile
Crimes Against Persons				
Murder	0	0	0	O
Negligent Manslaughter	0	0	0	o d
Kidnapping/Abduction	0	0	0	o c
Forcible Rape	0	0	0	o c
Forcible Sodomy	0	0	0	c
Sexual Assault W/Object	0	0	0	C
Forcible Fondling	0	0	0	c
Incest	0	0	0	(
Statutory Rape	0	0	0	c
Aggravated Assault	0	0	0	l c
Simple Assault	2	2	2	l c
Intimidation	0	0	0	
Stalking	0	0	0	
Crimes Against Property				
Arson	0	0	0	C
Bribery	0	0	0	
Burglary	0	0	0	
Counterfeiting/Forgery	0	0	0	
Destruction/Damage/Vandalism	2	0	0	
Embezzlement		0	0	
Extortion/Blackmail		0	0	
Fraud - False Pretenses		0	0	
Fraud - Credit Card/ATM		0	0	
Fraud - Impersonation		0	0	
Fraud - Welfare		0	0	
Fraud - Wire		0	0	
Motor Vehicle Theft		0	0	
Robbery		0	0	
Stolen Property Offenses		0	0	
Theft - Pocket-picking		0	0	
Theft - Purse Snatching		0	0	
]		0	0	
Theft - Shoplifting	0			
Theft From Building Theft From Coin Machine	1	0	0	
Theft From Motor Vehicle	0	0	0	
	0	0	0	C
Theft All Other Largeny	0 0	0	0	
Theft - All Other Larceny Crimes Against Society	U	0	0	C
Drug/Narcotic Violations	0	0	0	C
	0	0	0	
Drug/Narcotic Equipment Violations Cambling Retting/Wagging	0	0	0	
Gambling - Betting/Wagering	0	0	0	
Gambling - Operating/Promoting	0	0	0	
Gambling - Equipment Violations	0	_	0	
Gambling - Sports Tampering	0	0	0	
Pornography/Obscene Material	0	0	0	
Prostitution	0	0	0	(
Prostitution Assisting/Promoting	0	0	0	
Weapon Law Violations	0	0	0	(
Total Group A Offenses	5	2	2	(



Watertown Police Department - 2012

2011 Population Estimate	1,512
Offense Overview	
Offense Total	82
Number Cleared	27
Percent Cleared	32.93 %
Group A Crimes per 100,000 population	5,423.3
Arrest Overview	
Total Arrests	57
Adult Arrests	39
Juvenile Arrests	18
Unknown Age	0
Arrests per 100,000 population	3,769.8
Average number offenses/incident	1.15

Domestic Violence Victims		
Offense	Reported	Cleared
Murder	0	0
Aggravated Assault	0	0
Simple Assault	4	2
Intimidation	2	1
Stalking	0	0
Forcible Rape	0	0
Forcible Sodomy	0	0
Sexual Assault W/Object	0	0
Forcible Fondling	0	0
Incest	0	0
Statutory Rape	0	0
Kidnapping/Abduction	0	0
Total	6	3

TIBRS Group B Arrests		
Offense	Adult	Juvenile
Bad Checks	0	0
Curfew/Vagrancy	0	o
Disorderly Conduct	1	1
DUI	18	o
Drunkenness	1	o
Family-Non Violent	2	1
Liquor Law Violations	0	2
Peeping Tom	0	0
Runaway	0	o
Trespass	0	o
All Other Offenses	4	1
Total Group B	26	5

	Offenses		Arrests	
TIBRS Group A Offenses	Reported	Cleared	Adult	Juvenile
Crimes Against Persons				
Murder	0	0	0	0
Negligent Manslaughter	0	0	0	0
Kidnapping/Abduction	0	0	0	0
Forcible Rape	0	0	0	0
Forcible Sodomy	0	0	0	0
Sexual Assault W/Object	0	0	0	0
Forcible Fondling	0	0	0	0
Incest	0	0	0	0
Statutory Rape	0	0	0	0
Aggravated Assault	0	0	0	0
Simple Assault	7	2	2	0
Intimidation	4	1	1	0
Stalking	0	0	0	0
Crimes Against Property				
Arson	1	1	1	0
Bribery	0	0	0	0
Burglary	17	6	1	6
Counterfeiting/Forgery	1	0	0	0
Destruction/Damage/Vandalism	14	5	0	7
Embezzlement	0	0	0	0
Extortion/Blackmail	0	0	0	0
Fraud - False Pretenses	2	0	0	0
Fraud - Credit Card/ATM	5	1	1	0
Fraud - Impersonation	0	0	0	0
Fraud - Welfare	0	0	0	0
Fraud - Wire	0	0	0	0
Motor Vehicle Theft		0	0	0
Robbery	'1	1	0	0
Stolen Property Offenses	1	0	0	0
Theft - Pocket-picking	0	0	0	0
Theft - Purse Snatching	0	0	0	0
Theft - Shoplifting		1	1	0
Theft From Building	4	2	1	0
Theft From Coin Machine	0	0	0	0
Theft From Motor Vehicle	5	0	0	0
Theft of Motor Vehicle Parts	1	0	0	0
Theft - All Other Larceny	11	1	0	0
Crimes Against Society				, and the second
Drug/Narcotic Violations	5	5	5	0
Drug/Narcotic Equipment Violations	1	1	0	0
Gambling - Betting/Wagering	0	0	0	0
Gambling - Operating/Promoting	0	0	0	0
Gambling - Equipment Violations	0	0	0	0
Gambling - Sports Tampering		0	0	0
Pornography/Obscene Material		0	0	0
Prostitution	0	0	0	0
Prostitution Assisting/Promoting	0	0	0	0
Weapon Law Violations	0	0	0	0
Total Group A Offenses	82	2 7	13	13
Total Group A Offenses	02	21	13	13



Waverly Police Department - 2012

2011 Population Estimate	4,091
Offense Overview	
Offense Total	276
Number Cleared	183
Percent Cleared	66.30 %
Group A Crimes per 100,000 population	6,746.5
Arrest Overview	
Total Arrests	211
Adult Arrests	188
Juvenile Arrests	23
Unknown Age	0
Arrests per 100,000 population	5,157.7
Average number offenses/incident	1.21

Domestic Violence Victims		
Offense	Reported	Cleared
Murder	0	0
Aggravated Assault	4	4
Simple Assault	27	21
Intimidation	0	0
Stalking	0	0
Forcible Rape	0	0
Forcible Sodomy	0	0
Sexual Assault W/Object	0	0
Forcible Fondling	0	0
Incest	0	0
Statutory Rape	1	1
Kidnapping/Abduction	0	0
Total	32	26

TIBRS Group B Arrests		
Offense	Adult	Juvenile
Bad Checks	0	0
Curfew/Vagrancy	0	0
Disorderly Conduct	1	0
DUI	13	0
Drunkenness	6	0
Family-Non Violent	0	0
Liquor Law Violations	5	0
Peeping Tom	0	0
Runaway	0	1
Trespass	2	0
All Other Offenses	28	6
Total Group B	55	7

	Offenses		Arrests	
TIBRS Group A Offenses	Reported	Cleared	Adult	Juvenile
Crimes Against Persons				
Murder	0	0	0	0
Negligent Manslaughter	0	0	0	0
Kidnapping/Abduction	0	0	0	0
Forcible Rape	0	0	0	0
Forcible Sodomy	0	0	0	0
Sexual Assault W/Object	1	0	0	0
Forcible Fondling	0	0	0	0
Incest	0	0	0	0
Statutory Rape	2	2	2	0
Aggravated Assault	6	5	5	0
Simple Assault	32	25	19	4
Intimidation	0	0	0	0
Stalking	0	0	0	0
Crimes Against Property				
Arson	0	0	0	0
Bribery	0	0	0	0
Burglary	18	11	7	0
Counterfeiting/Forgery	2	0	0	0
Destruction/Damage/Vandalism	21	7	3	3
Embezzlement	0	0	0	0
Extortion/Blackmail	0	0	0	0
Fraud - False Pretenses	3	2	1	2
Fraud - Credit Card/ATM	13	1	1	0
Fraud - Impersonation	1	1	1	0
Fraud - Welfare	1	1	0	0
Fraud - Wire	1	0	0	0
Motor Vehicle Theft	4	3	3	0
Robbery	0	0	0	0
Stolen Property Offenses	1	1	0	0
Theft - Pocket-picking	1	0	0	0
Theft - Purse Snatching	0	0	0	0
Theft - Shoplifting	30	26	28	4
Theft From Building	13	6	6	0
Theft From Coin Machine	0	0	0	0
Theft From Motor Vehicle	11	5	2	1
Theft of Motor Vehicle Parts	8	3	0	0
Theft - All Other Larceny	28	7	5	1
Crimes Against Society				
Drug/Narcotic Violations	45	43	30	0
Drug/Narcotic Equipment Violations	33	33	19	1
Gambling - Betting/Wagering	0	0	0	0
Gambling - Operating/Promoting	0	0	0	0
Gambling - Equipment Violations	0	0	0	0
Gambling - Sports Tampering	0	0	0	0
Pornography/Obscene Material	0	0	0	0
Prostitution	0	0	0	0
Prostitution Assisting/Promoting	0	0	0	0
Weapon Law Violations	1	1	1	0
Total Group A Offenses	276	183	133	16



Waynesboro Police Department - 2012

2011 Population Estimate	2,439
Offense Overview	
Offense Total	155
Number Cleared	136
Percent Cleared	87.74 %
Group A Crimes per 100,000 population	6,355.1
Arrest Overview	
Total Arrests	204
Adult Arrests	188
Juvenile Arrests	16
Unknown Age	0
Arrests per 100,000 population	8,364.1
Average number offenses/incident	1.11

Domestic Violence Victims		
Offense	Reported	Cleared
Murder	0	0
Aggravated Assault	2	2
Simple Assault	14	14
Intimidation	1	1
Stalking	0	0
Forcible Rape	0	0
Forcible Sodomy	0	0
Sexual Assault W/Object	0	0
Forcible Fondling	0	0
Incest	0	0
Statutory Rape	0	0
Kidnapping/Abduction	0	0
Total	17	17

TIBRS Group B Arrests		
Offense	Adult	Juvenile
Bad Checks	0	0
Curfew/Vagrancy	0	2
Disorderly Conduct	4	1
DUI	17	1
Drunkenness	16	o
Family-Non Violent	2	0
Liquor Law Violations	9	2
Peeping Tom	0	0
Runaway	0	0
Trespass	3	0
All Other Offenses	10	2
Total Group B	61	8

	Offenses		Arrests	
TIBRS Group A Offenses	Reported	Cleared	Adult	Juvenile
Crimes Against Persons				
Murder	0	0	0	0
Negligent Manslaughter	0	0	0	0
Kidnapping/Abduction	0	0	0	0
Forcible Rape	0	0	0	0
Forcible Sodomy	0	0	0	0
Sexual Assault W/Object	0	0	0	0
Forcible Fondling	0	0	0	0
Incest	0	0	0	0
Statutory Rape	0	0	0	0
Aggravated Assault	6	6	4	2
Simple Assault	23	23	19	2
Intimidation	1	1	1	0
Stalking	0	0	0	0
Crimes Against Property				
Arson	0	0	0	0
Bribery	0	0	0	0
Burglary	2	2	2	0
Counterfeiting/Forgery	1	1	1	0
Destruction/Damage/Vandalism	8	4	2	2
Embezzlement	0	0	0	0
Extortion/Blackmail	0	0	0	0
Fraud - False Pretenses	23	23	23	0
Fraud - Credit Card/ATM	1	1	1	0
Fraud - Impersonation	0	0	0	0
Fraud - Welfare	0	0	0	0
Fraud - Wire	0	0	0	0
Motor Vehicle Theft	0	0	0	0
Robbery	0	0	0	0
Stolen Property Offenses	2	2	0	0
Theft - Pocket-picking	0	0	0	0
Theft - Purse Snatching	0	0	0	0
Theft - Shoplifting	3	3	3	0
Theft From Building	8	2	2	0
Theft From Coin Machine	1	0	0	0
Theft From Motor Vehicle	1	1	1	0
Theft of Motor Vehicle Parts	0	0	0	0
Theft - All Other Larceny	22	14	15	1
Crimes Against Society				
Drug/Narcotic Violations	44	44	45	1
Drug/Narcotic Equipment Violations	5	5	5	0
Gambling - Betting/Wagering	0	0	0	0
Gambling - Operating/Promoting	0	0	0	0
Gambling - Equipment Violations	0	0	0	0
Gambling - Sports Tampering	0	0	0	0
Pornography/Obscene Material	0	0	0	0
Prostitution	0	0	0	0
Prostitution Assisting/Promoting	0	0	0	0
Weapon Law Violations	4	4	3	0
Total Group A Offenses	155	136	127	8



Westmoreland Police Department - 2012

2011 Population Estimate	2,246
Offense Overview	
Offense Total	230
Number Cleared	127
Percent Cleared	55.22 %
Group A Crimes per 100,000 population	10,240.4
Arrest Overview	
Total Arrests	181
Adult Arrests	165
Juvenile Arrests	16
Unknown Age	0
Arrests per 100,000 population	8,058.8
Average number offenses/incident	1.24

Domestic Violence Victims		
Offense	Reported	Cleared
Murder	0	0
Aggravated Assault	0	0
Simple Assault	18	13
Intimidation	9	2
Stalking	0	0
Forcible Rape	0	0
Forcible Sodomy	0	0
Sexual Assault W/Object	0	0
Forcible Fondling	0	0
Incest	0	0
Statutory Rape	0	0
Kidnapping/Abduction	0	0
Total	27	15

TIBRS Group B Arrests		
Offense	Adult	Juvenile
Bad Checks	1	0
Curfew/Vagrancy	0	1
Disorderly Conduct	2	0
DUI	21	0
Drunkenness	11	0
Family-Non Violent	0	0
Liquor Law Violations	28	5
Peeping Tom	0	0
Runaway	0	0
Trespass	1	0
All Other Offenses	4	5
Total Group B	68	11

	Offer	nses	Arrests		
TIBRS Group A Offenses	Reported	Cleared	Adult	Juvenile	
Crimes Against Persons					
Murder	0	0	0	0	
Negligent Manslaughter	0	0	0	0	
Kidnapping/Abduction	0	0	0	0	
Forcible Rape	0	0	0	0	
Forcible Sodomy	1	0	0	0	
Sexual Assault W/Object	0	0	0	0	
Forcible Fondling	0	0	0	0	
Incest	0	0	0	0	
Statutory Rape	0	0	0	0	
Aggravated Assault	1	0	0	0	
Simple Assault	35	20	16	1	
Intimidation	25	9	5	0	
Stalking	0	0	0	0	
Crimes Against Property					
Arson	0	0	0	0	
Bribery	0	0	0	0	
Burglary	11	3	1	3	
Counterfeiting/Forgery	2	1	1	0	
Destruction/Damage/Vandalism	27	4	4	0	
Embezzlement	0	0	0	0	
Extortion/Blackmail	0	0	0	0	
Fraud - False Pretenses	4	1	1	0	
Fraud - Credit Card/ATM	3	0	0	0	
Fraud - Impersonation		0	0	0	
Fraud - Welfare	0	0	0	0	
Fraud - Wire	2	0	0	0	
Motor Vehicle Theft	0	0	0	0	
Robbery		0	0	0	
Stolen Property Offenses		0	0	0	
Theft - Pocket-picking		0	0	0	
Theft - Purse Snatching		0	0	0	
Theft - Shoplifting	2	1	1	0	
Theft From Building	4	0	0	0	
Theft From Coin Machine		0	0	0	
Theft From Motor Vehicle	6	0	0	0	
Theft of Motor Vehicle Parts		0			
Theft - All Other Larceny	14	2	0	0	
Crimes Against Society	14	2	ı	0	
Drug/Narcotic Violations	52	48	48	1	
Drug/Narcotic Equipment Violations	35	34	15	0	
Gambling - Betting/Wagering	0	0	0	0	
		_			
Gambling - Operating/Promoting	0 0	0	0	0	
Gambling - Equipment Violations			0		
Gambling - Sports Tampering	0	0	0	0	
Pornography/Obscene Material	0	0	0	0	
Prostitution	0	0	0	0	
Prostitution Assisting/Promoting	0	0	0	0	
Weapon Law Violations	330	4	4	0	
Total Group A Offenses	230	127	97	5	



White Bluff Police Department - 2012

2011 Population Estimate	3,234
Offense Overview	
Offense Total	142
Number Cleared	55
Percent Cleared	38.73 %
Group A Crimes per 100,000 population	4,390.8
Arrest Overview	
Total Arrests	199
Adult Arrests	196
Juvenile Arrests	3
Unknown Age	0
Arrests per 100,000 population	6,153.4
Average number offenses/incident	1.15

Domestic Violence Victims		
Offense	Reported	Cleared
Murder	0	0
Aggravated Assault	2	2
Simple Assault	13	7
Intimidation	3	1
Stalking	0	0
Forcible Rape	0	0
Forcible Sodomy	0	0
Sexual Assault W/Object	0	0
Forcible Fondling	0	0
Incest	0	0
Statutory Rape	0	0
Kidnapping/Abduction	0	0
Total	18	10

TIBRS Group B Arrests		
Offense	Adult	Juvenile
Bad Checks	10	0
Curfew/Vagrancy	0	o
Disorderly Conduct	2	o
DUI	20	o
Drunkenness	5	2
Family-Non Violent	0	0
Liquor Law Violations	0	o
Peeping Tom	0	0
Runaway	0	1
Trespass	0	o
All Other Offenses	118	0
Total Group B	155	3

	Offenses		Arrests	
TIBRS Group A Offenses	Reported	Cleared	Adult	Juvenile
Crimes Against Persons				
Murder	0	0	0	0
Negligent Manslaughter	0	0	0	0
Kidnapping/Abduction	0	0	0	0
Forcible Rape	1	0	0	0
Forcible Sodomy	0	0	0	0
Sexual Assault W/Object	0	0	0	0
Forcible Fondling	0	0	0	0
Incest	0	0	0	0
Statutory Rape	1	0	0	0
Aggravated Assault	4	3	2	0
Simple Assault	19	9	8	0
Intimidation	9	1	1	0
Stalking	0	0	0	0
Crimes Against Property				
Arson	0	0	0	0
Bribery	0	0	0	0
Burglary	10	1	0	0
Counterfeiting/Forgery	4	0	0	0
Destruction/Damage/Vandalism	13	1	1	0
Embezzlement	1	0	0	0
Extortion/Blackmail	0	0	0	0
Fraud - False Pretenses	2	2	2	0
Fraud - Credit Card/ATM	1	0	0	0
Fraud - Impersonation	2	0	0	0
Fraud - Welfare	0	0	0	0
Fraud - Wire	1	0	0	0
Motor Vehicle Theft	2	1	1	0
Robbery	0	0	0	0
Stolen Property Offenses	4	0	0	0
Theft - Pocket-picking	1	0	0	0
Theft - Purse Snatching	0	0	0	0
Theft - Shoplifting	8	6	5	0
Theft From Building	9	0	0	0
Theft From Coin Machine	0	0	0	0
Theft From Motor Vehicle	7	0	0	0
Theft of Motor Vehicle Parts	0	0	0	0
Theft - All Other Larceny	14	3	2	0
Crimes Against Society				
Drug/Narcotic Violations	20	19	18	0
Drug/Narcotic Equipment Violations	7	7	0	0
Gambling - Betting/Wagering	0	0	0	0
Gambling - Operating/Promoting	0	0	0	0
Gambling - Equipment Violations	0	0	0	0
Gambling - Sports Tampering	0	0	0	0
Pornography/Obscene Material	0	0	0	0
Prostitution	0	0	0	0
Prostitution Assisting/Promoting	0	0	0	0
Weapon Law Violations	2	2	1	0
Total Group A Offenses	142	55	41	0
	ı <u>-</u>		• •	



White House Police Department - 2012

2011 Population Estimate	10,419
Offense Overview	
Offense Total	733
Number Cleared	383
Percent Cleared	52.25 %
Group A Crimes per 100,000 population	7,035.2
Arrest Overview	
Total Arrests	467
Adult Arrests	344
Juvenile Arrests	123
Unknown Age	0
Arrests per 100,000 population	4,482.2
Average number offenses/incident	1.24

Domestic Violence Victims		
Offense	Reported	Cleared
Murder	0	0
Aggravated Assault	8	6
Simple Assault	63	51
Intimidation	22	9
Stalking	0	0
Forcible Rape	1	1
Forcible Sodomy	0	0
Sexual Assault W/Object	0	0
Forcible Fondling	3	1
Incest	0	0
Statutory Rape	1	1
Kidnapping/Abduction	0	0
Total	98	69

TIBRS Group B Arrests		
Offense	Adult	Juvenile
Bad Checks	0	0
Curfew/Vagrancy	0	2
Disorderly Conduct	11	1
DUI	48	1
Drunkenness	18	0
Family-Non Violent	1	5
Liquor Law Violations	15	12
Peeping Tom	0	0
Runaway	0	14
Trespass	3	0
All Other Offenses	26	19
Total Group B	122	54

	Offenses		Arrests	
TIBRS Group A Offenses	Reported	Cleared	Adult	Juvenile
Crimes Against Persons				
Murder	0	0	0	0
Negligent Manslaughter	0	0	0	0
Kidnapping/Abduction	0	0	0	0
Forcible Rape	2	2	0	1
Forcible Sodomy	1	0	0	0
Sexual Assault W/Object	1	0	0	0
Forcible Fondling	8	2	1	1
Incest	0	0	0	0
Statutory Rape	1	1	1	0
Aggravated Assault	18	13	9	1
Simple Assault	103	75	42	12
Intimidation	71	35	4	1
Stalking	2	0	0	0
Crimes Against Property				
Arson	1	0	0	0
Bribery	0	0	0	0
Burglary	20	4	6	0
Counterfeiting/Forgery	17	3	0	0
Destruction/Damage/Vandalism	97	24	8	16
Embezzlement	9	3	3	0
Extortion/Blackmail	0	0	0	0
Fraud - False Pretenses	31	8	8	0
Fraud - Credit Card/ATM	16	3	1	0
Fraud - Impersonation	6	1	1	0
Fraud - Welfare	0	0	0	0
Fraud - Wire	1	0	0	0
Motor Vehicle Theft	3	2	1	0
Robbery	5	2	1	0
Stolen Property Offenses	2	2	2	0
Theft - Pocket-picking	1	0	0	0
Theft - Purse Snatching	1	0	0	0
Theft - Shoplifting	77	55	48	4
Theft From Building	40	11	6	8
Theft From Coin Machine	1	0	0	0
Theft From Motor Vehicle	18	4	2	1
Theft of Motor Vehicle Parts	17	3	2	0
Theft - All Other Larceny	32	5	5	3
Crimes Against Society				
Drug/Narcotic Violations	62	58	53	11
Drug/Narcotic Equipment Violations	58	56	14	6
Gambling - Betting/Wagering	0	0	0	0
Gambling - Operating/Promoting	0	0	0	0
Gambling - Equipment Violations	0	0	0	0
Gambling - Sports Tampering	0	0	0	0
Pornography/Obscene Material	1	1	0	1
Prostitution	0	0	0	0
Prostitution Assisting/Promoting	0	0	0	0
Weapon Law Violations	10	10	4	3
Total Group A Offenses	733	383	222	69



White Pine Police Department - 2012

2011 Population Estimate	2,207
Offense Overview	
Offense Total	156
Number Cleared	60
Percent Cleared	38.46 %
Group A Crimes per 100,000 population	7,068.4
Arrest Overview	
Total Arrests	78
Adult Arrests	75
Juvenile Arrests	3
Unknown Age	0
Arrests per 100,000 population	3,534.2
Average number offenses/incident	1.17

Domestic Violence Victims		
Offense	Reported	Cleared
Murder	0	0
Aggravated Assault	2	2
Simple Assault	6	4
Intimidation	0	0
Stalking	0	0
Forcible Rape	0	0
Forcible Sodomy	0	0
Sexual Assault W/Object	0	0
Forcible Fondling	0	0
Incest	0	0
Statutory Rape	0	0
Kidnapping/Abduction	0	0
Total	8	6

TIBRS Group B Arrests		
Offense	Adult	Juvenile
Bad Checks	0	0
Curfew/Vagrancy	0	0
Disorderly Conduct	0	o
DUI	8	0
Drunkenness	11	o
Family-Non Violent	1	0
Liquor Law Violations	0	o
Peeping Tom	0	0
Runaway	0	0
Trespass	1	0
All Other Offenses	6	0
Total Group B	27	0

	Offenses		Arrests	
TIBRS Group A Offenses	Reported	Cleared	Adult	Juvenile
Crimes Against Persons				
Murder	1	0	0	0
Negligent Manslaughter	0	0	0	0
Kidnapping/Abduction	0	0	0	0
Forcible Rape	0	0	0	0
Forcible Sodomy	0	0	0	0
Sexual Assault W/Object	0	0	0	0
Forcible Fondling	0	0	0	0
Incest	0	0	0	0
Statutory Rape	0	0	0	0
Aggravated Assault	5	5	2	3
Simple Assault	13	9	4	0
Intimidation	0	0	0	0
Stalking	0	0	0	0
Crimes Against Property				
Arson	2	0	0	0
Bribery	0	0	0	0
Burglary	5	1	1	0
Counterfeiting/Forgery	6	3	2	0
Destruction/Damage/Vandalism	11	0	0	0
Embezzlement	0	0	0	0
Extortion/Blackmail	0	0	0	0
Fraud - False Pretenses	1	0	0	0
Fraud - Credit Card/ATM	4	1	1	0
Fraud - Impersonation	5	3	1	0
Fraud - Welfare	0	0	0	0
Fraud - Wire	1	0	0	0
Motor Vehicle Theft	4	2	2	0
Robbery	3	2	3	0
Stolen Property Offenses	0	0	0	0
Theft - Pocket-picking	0	0	0	0
Theft - Purse Snatching	0	0	0	0
Theft - Shoplifting	22	9	8	0
Theft From Building	21	8	8	0
Theft From Coin Machine	1	0	0	0
Theft From Motor Vehicle	12	1	2	0
Theft of Motor Vehicle Parts	8	0	0	0
Theft - All Other Larceny	17	3	4	0
Crimes Against Society				
Drug/Narcotic Violations	9	8	10	0
Drug/Narcotic Equipment Violations	5	5	0	0
Gambling - Betting/Wagering	0	0	0	0
Gambling - Operating/Promoting	0	0	0	0
Gambling - Equipment Violations		0	0	0
Gambling - Sports Tampering		0	0	0
Pornography/Obscene Material		0	0	0
Prostitution	0	0	0	0
Prostitution Assisting/Promoting		0	0	0
Weapon Law Violations		0	0	0
Total Group A Offenses	156	60	48	3
7.0101000			70	



Whiteville Police Department - 2012

2011 Population Estimate	4,617
Offense Overview	
Offense Total	143
Number Cleared	86
Percent Cleared	60.14 %
Group A Crimes per 100,000 population	3,097.2
Arrest Overview	
Total Arrests	93
Adult Arrests	90
Juvenile Arrests	3
Unknown Age	0
Arrests per 100,000 population	2,014.3
Average number offenses/incident	1.05

Domestic Violence Victims		
Offense	Reported	Cleared
Murder	0	0
Aggravated Assault	2	2
Simple Assault	14	13
Intimidation	0	0
Stalking	0	0
Forcible Rape	0	0
Forcible Sodomy	0	0
Sexual Assault W/Object	0	0
Forcible Fondling	0	0
Incest	0	0
Statutory Rape	0	0
Kidnapping/Abduction	0	0
Total	16	15

TIBRS Group B Arrests		
Offense	Adult	Juvenile
Bad Checks	0	0
Curfew/Vagrancy	0	0
Disorderly Conduct	1	0
DUI	4	0
Drunkenness	3	0
Family-Non Violent	0	0
Liquor Law Violations	0	0
Peeping Tom	0	0
Runaway	0	0
Trespass	1	0
All Other Offenses	7	0
Total Group B	16	0

	Offenses		Arrests	
TIBRS Group A Offenses	Reported	Cleared	Adult	Juvenile
Crimes Against Persons				
Murder	0	0	0	0
Negligent Manslaughter	0	0	0	0
Kidnapping/Abduction	0	0	0	0
Forcible Rape	0	0	0	0
Forcible Sodomy	0	0	0	0
Sexual Assault W/Object	0	0	0	0
Forcible Fondling	0	0	0	0
Incest	0	0	0	0
Statutory Rape	0	0	0	0
Aggravated Assault	9	9	7	1
Simple Assault	20	18	15	1
Intimidation	3	1	1	0
Stalking	0	0	0	0
Crimes Against Property				
Arson	2	0	0	0
Bribery	0	0	0	0
Burglary	18	1	1	0
Counterfeiting/Forgery	3	3	2	0
Destruction/Damage/Vandalism	15	3	3	0
Embezzlement	0	0	0	0
Extortion/Blackmail	0	0	0	0
Fraud - False Pretenses	1	1	1	0
Fraud - Credit Card/ATM	0	0	0	0
Fraud - Impersonation	3	1	1	0
Fraud - Welfare	0	0	0	0
Fraud - Wire	0	0	0	0
Motor Vehicle Theft	4	3	1	1
Robbery	1	1	1	0
Stolen Property Offenses	0	0	0	0
Theft - Pocket-picking	0	0	0	0
Theft - Purse Snatching	0	0	0	0
Theft - Shoplifting	14	12	12	0
Theft From Building	0	0	0	0
Theft From Coin Machine	0	0	0	0
Theft From Motor Vehicle	3	0	0	0
Theft of Motor Vehicle Parts	1	0	0	0
Theft - All Other Larceny	12	1	0	0
Crimes Against Society				
Drug/Narcotic Violations	27	25	27	0
Drug/Narcotic Equipment Violations	5	5	1	0
Gambling - Betting/Wagering	0	0	0	0
Gambling - Operating/Promoting	0	0	0	0
Gambling - Equipment Violations	0	0	0	0
Gambling - Sports Tampering	0	0	0	0
Pornography/Obscene Material	0	0	0	0
Prostitution	0	0	0	0
Prostitution Assisting/Promoting	0	0	0	0
Weapon Law Violations	2	2	1	0
Total Group A Offenses	143	86	74	3



Whitwell Police Department - 2012

2011 Population Estimate	1,696
Offense Overview	
Offense Total	99
Number Cleared	52
Percent Cleared	52.53 %
Group A Crimes per 100,000 population	5,837.3
Arrest Overview	
Total Arrests	104
Adult Arrests	99
Juvenile Arrests	5
Unknown Age	0
Arrests per 100,000 population	6,132.1
Average number offenses/incident	1.13

Domestic Violence Victims		
Offense	Reported	Cleared
Murder	0	0
Aggravated Assault	0	0
Simple Assault	6	5
Intimidation	2	0
Stalking	1	0
Forcible Rape	0	0
Forcible Sodomy	0	0
Sexual Assault W/Object	0	0
Forcible Fondling	0	0
Incest	0	0
Statutory Rape	0	0
Kidnapping/Abduction	0	0
Total	9	5

TIBRS Group B Arrests		
Offense	Adult	Juvenile
Bad Checks	0	0
Curfew/Vagrancy	0	0
Disorderly Conduct	5	0
DUI	18	0
Drunkenness	10	0
Family-Non Violent	0	0
Liquor Law Violations	4	3
Peeping Tom	0	0
Runaway	0	0
Trespass	1	0
All Other Offenses	6	1
Total Group B	44	4

	Offenses		Arrests	
TIBRS Group A Offenses	Reported	Cleared	Adult	Juvenile
Crimes Against Persons				
Murder	0	0	0	0
Negligent Manslaughter	0	0	0	0
Kidnapping/Abduction	0	0	0	0
Forcible Rape	0	0	0	0
Forcible Sodomy	0	0	0	0
Sexual Assault W/Object	0	0	0	0
Forcible Fondling	0	0	0	0
Incest	0	0	0	0
Statutory Rape	0	0	0	0
Aggravated Assault	2	1	1	0
Simple Assault	15	9	9	0
Intimidation	3	0	0	0
Stalking	1	0	0	0
Crimes Against Property				
Arson	0	0	0	0
Bribery	0	0	0	0
Burglary	7	2	5	0
Counterfeiting/Forgery	2	1	1	0
Destruction/Damage/Vandalism	7	0	0	0
Embezzlement	0	0	0	0
Extortion/Blackmail	0	0	0	0
Fraud - False Pretenses	1	1	0	0
Fraud - Credit Card/ATM	1	1	1	0
Fraud - Impersonation	1	0	0	0
Fraud - Welfare	0	0	0	0
Fraud - Wire		0	0	0
Motor Vehicle Theft	3	1	1	0
Robbery	0	0	0	0
Stolen Property Offenses	3	3	3	0
Theft - Pocket-picking		0	0	0
Theft - Purse Snatching		0	0	0
Theft - Shoplifting	3	2	1	0
Theft From Building	10	2	2	0
Theft From Coin Machine	0	0	0	0
Theft From Motor Vehicle	6	2	4	1
Theft of Motor Vehicle Parts	2	1	2	0
Theft - All Other Larceny	9	3	3	0
Crimes Against Society	3	Ö	Ü	0
Drug/Narcotic Violations	17	17	19	0
Drug/Narcotic Equipment Violations	6	6	3	0
Gambling - Betting/Wagering		0	0	0
Gambling - Operating/Promoting		0	0	0
Gambling - Equipment Violations		0	0	0
Gambling - Sports Tampering		0	0	0
Pornography/Obscene Material		0	0	0
Prostitution		0	0	0
Prostitution Assisting/Promoting		0	0	0
Weapon Law Violations		0	0	0
Total Group A Offenses	99	5 2	55	1
Total Group A Offenses	l ⁹⁹	52	55	1



Data appears low for 2012. Check www.tncrimeonline.com for updates.

Winchester Police Department - 2012

2011 Population Estimate	8,502
Offense Overview	
Offense Total	864
Number Cleared	408
Percent Cleared	47.22 %
Group A Crimes per 100,000 population	10,162.3
Arrest Overview	
Total Arrests	584
Adult Arrests	529
Juvenile Arrests	55
Unknown Age	0
Arrests per 100,000 population	6,869.0
Average number offenses/incident	1.14

Domestic Violence Victims		
Offense	Reported	Cleared
Murder	0	0
Aggravated Assault	23	17
Simple Assault	103	92
Intimidation	18	2
Stalking	5	1
Forcible Rape	1	0
Forcible Sodomy	0	0
Sexual Assault W/Object	0	0
Forcible Fondling	1	1
Incest	0	0
Statutory Rape	0	0
Kidnapping/Abduction	3	3
Total	154	116

TIBRS Group B Arrests		
Offense	Adult	Juvenile
Bad Checks	0	0
Curfew/Vagrancy	0	5
Disorderly Conduct	10	1
DUI	56	o
Drunkenness	65	o
Family-Non Violent	0	0
Liquor Law Violations	10	10
Peeping Tom	0	0
Runaway	0	0
Trespass	12	0
All Other Offenses	49	0
Total Group B	202	16

	Offenses		Arrests	
TIBRS Group A Offenses	Reported	Cleared	Adult	Juvenile
Crimes Against Persons				
Murder	1	1	1	0
Negligent Manslaughter	0	0	0	0
Kidnapping/Abduction	3	3	0	0
Forcible Rape	5	0	0	0
Forcible Sodomy	1	0	0	0
Sexual Assault W/Object	0	0	0	0
Forcible Fondling	4	2	1	1
Incest	0	0	0	0
Statutory Rape	3	1	1	0
Aggravated Assault	47	29	26	2
Simple Assault	146	110	91	9
Intimidation	48	3	3	0
Stalking	12	3	2	0
Crimes Against Property				
Arson	0	0	0	0
Bribery	0	0	0	0
Burglary	62	9	9	1
Counterfeiting/Forgery	19	2	1	0
Destruction/Damage/Vandalism	87	19	5	5
Embezzlement	4	1	1	0
Extortion/Blackmail	0	0	0	0
Fraud - False Pretenses	21	2	1	0
Fraud - Credit Card/ATM	7	0	0	0
Fraud - Impersonation	5	4	3	0
Fraud - Welfare	0	0	0	0
Fraud - Wire	4	0	0	0
Motor Vehicle Theft	3	1	0	0
Robbery	4	1	2	1
Stolen Property Offenses	0	0	0	0
Theft - Pocket-picking	1	0	0	0
Theft - Purse Snatching	0	0	0	0
Theft - Shoplifting	103	96	99	10
Theft From Building	47	3	0	1
Theft From Coin Machine	0	0	0	0
Theft From Motor Vehicle	45	3	1	1
Theft of Motor Vehicle Parts	14	0	0	0
Theft - All Other Larceny	53	7	6	0
Crimes Against Society				
Drug/Narcotic Violations	73	69	64	7
Drug/Narcotic Equipment Violations	34	33	5	1
Gambling - Betting/Wagering	0	0	0	0
Gambling - Operating/Promoting	0	0	0	0
Gambling - Equipment Violations	0	0	0	0
Gambling - Sports Tampering	0	0	0	0
Pornography/Obscene Material	0	0	0	0
Prostitution	0	0	0	0
Prostitution Assisting/Promoting	0	0	0	0
Weapon Law Violations	8	6	5	0
Total Group A Offenses	864	408	327	39



Winfield Police Department - 2012

2011 Population Estimate	964
Offense Overview	
Offense Total	34
Number Cleared	19
Percent Cleared	55.88 %
Group A Crimes per 100,000 population	3,527.0
Arrest Overview	
Total Arrests	28
Adult Arrests	26
Juvenile Arrests	2
Unknown Age	0
Arrests per 100,000 population	2,904.6
Average number offenses/incident	1.21

Domestic Violence Victims		
Offense	Reported	Cleared
Murder	0	0
Aggravated Assault	0	0
Simple Assault	0	0
Intimidation	1	0
Stalking	0	0
Forcible Rape	0	0
Forcible Sodomy	0	0
Sexual Assault W/Object	0	0
Forcible Fondling	0	0
Incest	0	0
Statutory Rape	0	0
Kidnapping/Abduction	1	1
Total	2	1

TIBRS Group B Arrests		
Offense	Adult	Juvenile
Bad Checks	2	0
Curfew/Vagrancy	0	0
Disorderly Conduct	0	0
DUI	2	0
Drunkenness	3	0
Family-Non Violent	0	0
Liquor Law Violations	0	0
Peeping Tom	0	0
Runaway	0	0
Trespass	0	0
All Other Offenses	4	0
Total Group B	11	0

	Offenses		Arrests	
TIBRS Group A Offenses	Reported	Cleared	Adult	Juvenile
Crimes Against Persons				
Murder	1	1	1	0
Negligent Manslaughter	0	0	0	0
Kidnapping/Abduction	1	1	1	0
Forcible Rape	0	0	0	0
Forcible Sodomy	0	0	0	0
Sexual Assault W/Object	0	0	0	0
Forcible Fondling	0	0	0	0
ncest	0	0	0	0
Statutory Rape	0	0	0	0
Aggravated Assault	1	1	1	0
Simple Assault	4	4	4	0
ntimidation	2	0	0	0
Stalking	0	0	0	0
Crimes Against Property				
Arson	0	0	0	0
Bribery	0	0	0	0
Burglary	2	1	1	0
Counterfeiting/Forgery	0	0	0	0
Destruction/Damage/Vandalism	2	0	0	0
Embezzlement	0	0	0	0
Extortion/Blackmail	0	0	0	0
Fraud - False Pretenses	0	0	0	0
Fraud - Credit Card/ATM	0	0	0	0
Fraud - Impersonation	0	0	0	0
- Fraud - Welfare	0	0	0	0
- -raud - Wire	0	0	0	0
Motor Vehicle Theft	2	1	0	0
Robbery	0	0	0	0
Stolen Property Offenses	0	0	0	0
Theft - Pocket-picking	0	0	0	0
Theft - Purse Snatching	0	0	0	0
Γheft - Shoplifting	0	0	0	0
Γheft From Building	2	0	0	0
Theft From Coin Machine	0	0	0	0
Theft From Motor Vehicle	2	0	0	0
Theft of Motor Vehicle Parts	0	0	0	0
Γheft - All Other Larceny	5	0	0	0
Crimes Against Society				
Drug/Narcotic Violations	7	7	6	2
Drug/Narcotic Equipment Violations	3	3	1	0
Gambling - Betting/Wagering		0	0	0
Gambling - Operating/Promoting		0	0	0
Gambling - Equipment Violations		0	0	0
Gambling - Sports Tampering		0	0	0
Pornography/Obscene Material		0	0	0
Prostitution		0	0	0
Prostitution Assisting/Promoting		0	0	0
Weapon Law Violations		0	0	0
Total Group A Offenses	34	19	15	2



Woodbury Police Department - 2012

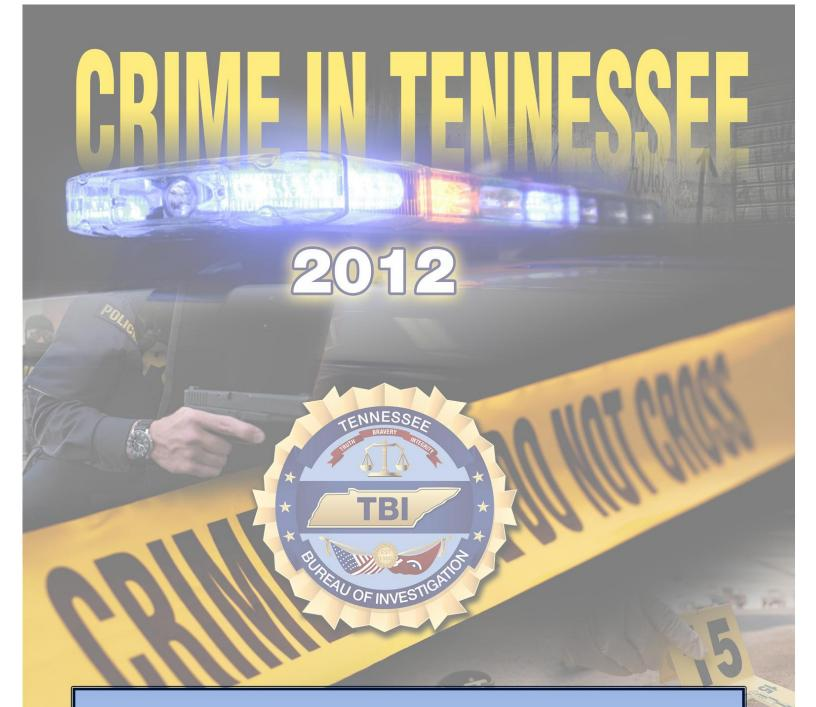
2011 Population Estimate	2,672
Offense Overview	
Offense Total	290
Number Cleared	165
Percent Cleared	56.90 %
Group A Crimes per 100,000 population	10,853.3
Arrest Overview	
Total Arrests	270
Adult Arrests	207
Juvenile Arrests	63
Unknown Age	0
Arrests per 100,000 population	10,104.8
Average number offenses/incident	1.17

Domestic Violence Victims		
Offense	Reported	Cleared
Murder	0	0
Aggravated Assault	7	6
Simple Assault	20	19
Intimidation	2	2
Stalking	0	0
Forcible Rape	0	0
Forcible Sodomy	0	0
Sexual Assault W/Object	0	0
Forcible Fondling	0	0
Incest	0	0
Statutory Rape	0	0
Kidnapping/Abduction	0	0
Total	29	27

TIBRS Group B Arrests		
Offense	Adult	Juvenile
Bad Checks	0	0
Curfew/Vagrancy	0	1
Disorderly Conduct	5	2
DUI	37	1
Drunkenness	10	2
Family-Non Violent	0	0
Liquor Law Violations	13	3
Peeping Tom	0	0
Runaway	0	0
Trespass	9	3
All Other Offenses	21	12
Total Group B	95	24

	Offenses		Arrests	
TIBRS Group A Offenses	Reported	Cleared	Adult	Juvenile
Crimes Against Persons				
Murder	0	0	0	0
Negligent Manslaughter	0	0	0	0
Kidnapping/Abduction	0	0	0	0
Forcible Rape	0	0	0	0
Forcible Sodomy	0	0	0	0
Sexual Assault W/Object	0	0	0	0
Forcible Fondling	0	0	0	0
Incest	0	0	0	0
Statutory Rape	0	0	0	0
Aggravated Assault	22	20	10	2
Simple Assault	33	31	15	9
Intimidation	9	7	5	1
Stalking	0	0	0	0
Crimes Against Property				
Arson	0	0	0	0
Bribery	0	0	0	0
Burglary	13	4	4	1
Counterfeiting/Forgery	0	0	0	0
Destruction/Damage/Vandalism	14	4	0	0
Embezzlement	0	0	0	0
Extortion/Blackmail	0	0	0	0
Fraud - False Pretenses		1	1	0
Fraud - Credit Card/ATM	46	0	0	0
Fraud - Impersonation	2	0	0	0
Fraud - Welfare	0	0	0	0
Fraud - Wire	0	0	0	0
Motor Vehicle Theft	10	5	4	4
Robbery	0	0	0	0
Stolen Property Offenses	0	0	0	0
Theft - Pocket-picking	0	0	0	0
Theft - Purse Snatching		0	0	0
Theft - Shoplifting	13	13	15	0
Theft From Building	1	1	0	1
Theft From Coin Machine	0	0	0	0
Theft From Motor Vehicle	38	7	5	3
Theft of Motor Vehicle Parts	6	1	1	0
Theft - All Other Larceny	18	7	3	6
Crimes Against Society	.0	•	J	
Drug/Narcotic Violations	38	38	31	11
Drug/Narcotic Equipment Violations	23	23	16	1
Gambling - Betting/Wagering	0	0	0	0
Gambling - Operating/Promoting		0	0	0
Gambling - Equipment Violations		0	0	0
Gambling - Sports Tampering		0	0	0
Pornography/Obscene Material		0	0	
Prostitution		0	0	0
Prostitution Assisting/Promoting	0	0	0	
Weapon Law Violations	3	3	2	
Total Group A Offenses	290	165	112	39
Total Group A Offenses	290	103	112	39





COLLEGES AND UNIVERSITIES

Austin Peay State University - 2012

2011 Population Estimate	11,778
Offense Overview	
Offense Total	226
Number Cleared	51
Percent Cleared	22.57 %
Group A Crimes per 100,000 population	1,918.8
Arrest Overview	
Total Arrests	123
Adult Arrests	121
Juvenile Arrests	2
Unknown Age	0
Arrests per 100,000 population	1,044.3
Average number offenses/incident	1.04

Domestic Violence Victims		
Offense	Reported	Cleared
Murder	0	0
Aggravated Assault	0	0
Simple Assault	6	6
Intimidation	3	0
Stalking	0	0
Forcible Rape	0	0
Forcible Sodomy	0	0
Sexual Assault W/Object	0	0
Forcible Fondling	0	0
Incest	0	0
Statutory Rape	0	0
Kidnapping/Abduction	0	0
Total	9	6

TIBRS Group B Arrests		
Offense	Adult	Juvenile
Bad Checks	0	0
Curfew/Vagrancy	0	0
Disorderly Conduct	4	1
DUI	0	0
Drunkenness	1	0
Family-Non Violent	0	0
Liquor Law Violations	55	1
Peeping Tom	0	0
Runaway	0	0
Trespass	1	0
All Other Offenses	4	0
Total Group B	65	2

	Offer	nses	Arre	ests
TIBRS Group A Offenses	Reported	Cleared	Adult	Juvenile
Crimes Against Persons				
Murder	0	0	0	0
Negligent Manslaughter	0	0	0	0
Kidnapping/Abduction	0	0	0	0
Forcible Rape	1	0	0	0
Forcible Sodomy	0	0	0	0
Sexual Assault W/Object	0	0	0	0
Forcible Fondling	0	0	0	0
Incest	0	0	0	0
Statutory Rape	0	0	0	0
Aggravated Assault	0	0	0	0
Simple Assault	19	13	13	0
Intimidation	4	1	1	0
Stalking	0	0	0	0
Crimes Against Property				
Arson	0	0	0	0
Bribery	0	0	0	0
Burglary	14	0	0	0
Counterfeiting/Forgery	1	1	1	0
Destruction/Damage/Vandalism	37	3	5	0
Embezzlement	0	0	0	0
Extortion/Blackmail	0	0	0	0
Fraud - False Pretenses	0	0	0	0
Fraud - Credit Card/ATM	0	0	0	0
Fraud - Impersonation	0	0	0	0
Fraud - Welfare	0	0	0	0
Fraud - Wire	0	0	0	0
Motor Vehicle Theft	3	2	2	0
Robbery	1	0	0	0
Stolen Property Offenses	1	1	4	0
Theft - Pocket-picking	0	0	0	0
Theft - Purse Snatching	0	0	0	0
Theft - Shoplifting	1	0	0	0
Theft From Building	63	1	1	0
Theft From Coin Machine	0	0	0	0
Theft From Motor Vehicle	28	1	0	0
Theft of Motor Vehicle Parts	4	1	0	0
Theft - All Other Larceny	21	1	1	0
Crimes Against Society				
Drug/Narcotic Violations	16	15	16	0
Drug/Narcotic Equipment Violations	10	10	11	0
Gambling - Betting/Wagering	0	0	0	0
Gambling - Operating/Promoting	0	0	0	0
Gambling - Equipment Violations	0	0	0	0
Gambling - Sports Tampering	0	0	0	0
Pornography/Obscene Material	0	0	0	0
Prostitution	0	0	0	0
Prostitution Assisting/Promoting	0	0	0	o d
Weapon Law Violations	2	1	1	0
Total Group A Offenses	226	51	56	0



Christian Brothers University - 2012

2011 Population Estimate	1,782
Offense Overview	
Offense Total	59
Number Cleared	38
Percent Cleared	64.41 %
Group A Crimes per 100,000 population	3,310.9
Arrest Overview	
Total Arrests	68
Adult Arrests	68
Juvenile Arrests	0
Unknown Age	0
Arrests per 100,000 population	3,815.9
Average number offenses/incident	1.11

Domestic Violence Victims		
Offense	Reported	Cleared
Murder	0	0
Aggravated Assault	1	1
Simple Assault	2	2
Intimidation	0	0
Stalking	0	0
Forcible Rape	0	0
Forcible Sodomy	0	0
Sexual Assault W/Object	0	0
Forcible Fondling	0	0
Incest	0	0
Statutory Rape	0	0
Kidnapping/Abduction	0	0
Total	3	3

TIBRS Group B Arrests		
Offense	Adult	Juvenile
Bad Checks	0	0
Curfew/Vagrancy	0	0
Disorderly Conduct	1	0
DUI	1	0
Drunkenness	13	0
Family-Non Violent	0	0
Liquor Law Violations	13	0
Peeping Tom	0	0
Runaway	0	0
Trespass	0	0
All Other Offenses	2	0
Total Group B	30	0

	Offenses		Arrests	
TIBRS Group A Offenses	Reported	Cleared	Adult	Juvenile
Crimes Against Persons				
Murder	0	0	0	0
Negligent Manslaughter	0	0	0	0
Kidnapping/Abduction	0	0	0	0
Forcible Rape	0	0	0	0
Forcible Sodomy	0	0	0	0
Sexual Assault W/Object	0	0	0	0
Forcible Fondling	0	0	0	0
Incest	0	0	0	0
Statutory Rape	0	0	0	0
Aggravated Assault	1	1	1	0
Simple Assault	4	4	5	0
Intimidation	0	0	0	0
Stalking	0	0	0	0
Crimes Against Property				
Arson	0	0	0	0
Bribery	0	0	0	0
Burglary	9	7	10	0
Counterfeiting/Forgery	0	0	0	0
Destruction/Damage/Vandalism	5	4	4	0
Embezzlement	0	0	0	0
Extortion/Blackmail	0	0	0	0
Fraud - False Pretenses	0	0	0	0
Fraud - Credit Card/ATM	0	0	0	0
Fraud - Impersonation	0	0	0	0
Fraud - Welfare	0	0	0	0
Fraud - Wire	0	0	0	0
Motor Vehicle Theft	1	0	0	0
Robbery	1	1	1	0
Stolen Property Offenses	0	0	0	0
Theft - Pocket-picking	0	0	0	0
Theft - Purse Snatching	0	0	0	0
Theft - Shoplifting	0	0	0	0
Theft From Building	6	0	0	0
Theft From Coin Machine	0	0	0	0
Theft From Motor Vehicle	2	0	0	0
Theft of Motor Vehicle Parts	0	0	0	0
Theft - All Other Larceny	9	0	0	0
Crimes Against Society				
Drug/Narcotic Violations	13	13	13	0
Drug/Narcotic Equipment Violations	7	7	3	0
Gambling - Betting/Wagering	0	0	0	0
Gambling - Operating/Promoting	0	0	0	0
Gambling - Equipment Violations		0	0	0
Gambling - Sports Tampering		0	0	0
Pornography/Obscene Material	0	0	0	0
Prostitution	0	0	0	0
Prostitution Assisting/Promoting		0	0	0
Weapon Law Violations		1	1	0
Total Group A Offenses	59	38	38	0
7.0101000		55	50	ı



East Tennessee State University - 2012

2011 Population Estimate	16,594
Offense Overview	
Offense Total	294
Number Cleared	114
Percent Cleared	38.78 %
Group A Crimes per 100,000 population	1,771.7
Arrest Overview	
Total Arrests	184
Adult Arrests	179
Juvenile Arrests	5
Unknown Age	0
Arrests per 100,000 population	1,108.8
Average number offenses/incident	1.17

Domestic Violence Victims		
Offense	Reported	Cleared
Murder	0	0
Aggravated Assault	3	2
Simple Assault	8	7
Intimidation	1	0
Stalking	0	0
Forcible Rape	0	0
Forcible Sodomy	0	0
Sexual Assault W/Object	0	0
Forcible Fondling	0	0
Incest	0	0
Statutory Rape	0	0
Kidnapping/Abduction	0	0
Total	12	9

TIBRS Group B Arrests		
Offense	Adult	Juvenile
Bad Checks	0	0
Curfew/Vagrancy	0	o
Disorderly Conduct	1	o
DUI	31	o
Drunkenness	17	o
Family-Non Violent	0	0
Liquor Law Violations	34	3
Peeping Tom	0	0
Runaway	0	o
Trespass	2	o
All Other Offenses	7	0
Total Group B	92	3

	Offenses		Arrests	
TIBRS Group A Offenses	Reported	Cleared	Adult	Juvenile
Crimes Against Persons				
Murder	0	0	0	0
Negligent Manslaughter	0	0	0	0
Kidnapping/Abduction	0	0	0	0
Forcible Rape	1	1	0	0
Forcible Sodomy	0	0	0	0
Sexual Assault W/Object	0	0	0	0
Forcible Fondling	1	1	0	0
Incest	0	0	0	0
Statutory Rape	0	0	0	0
Aggravated Assault	5	4	3	0
Simple Assault	19	16	6	0
Intimidation	20	6	0	1
Stalking	0	0	0	0
Crimes Against Property				
Arson	0	0	0	0
Bribery	0	0	0	0
Burglary	17	4	5	0
Counterfeiting/Forgery	0	0	0	0
Destruction/Damage/Vandalism	64	8	6	0
Embezzlement	0	0	0	0
Extortion/Blackmail	0	0	0	0
Fraud - False Pretenses	2	0	0	0
Fraud - Credit Card/ATM	0	0	0	0
Fraud - Impersonation	0	0	0	0
Fraud - Welfare	0	0	0	0
Fraud - Wire		0	0	0
Motor Vehicle Theft	2	0	0	0
Robbery	1	0	0	0
Stolen Property Offenses	0	0	0	0
Theft - Pocket-picking		0	0	0
Theft - Purse Snatching		0	0	0
Theft - Shoplifting		0	0	0
Theft From Building	57	5	3	0
Theft From Coin Machine	0	0	0	0
Theft From Motor Vehicle	10	1	0	0
Theft of Motor Vehicle Parts	3	0	0	0
Theft - All Other Larceny	23	5	7	0
Crimes Against Society		J. Company	·	
Drug/Narcotic Violations	37	34	39	1
Drug/Narcotic Equipment Violations	27	25	13	0
Gambling - Betting/Wagering	0	0	0	0
Gambling - Operating/Promoting		0	0	0
Gambling - Equipment Violations		0	0	0
Gambling - Sports Tampering		0	0	0
Pornography/Obscene Material		0	0	0
Prostitution		0	0	0
Prostitution Assisting/Promoting		0	0	0
Weapon Law Violations	5	4	5	0
Total Group A Offenses	294	114	87	2
Total Group A Offenses	294	114	67	4



Lincoln Memorial University - 2012

2011 Population Estimate	3,183
Offense Overview	
Offense Total	0
Number Cleared	0
Percent Cleared	0.00 %
Group A Crimes per 100,000 population	0.0
Arrest Overview	
Total Arrests	32
Adult Arrests	32
Juvenile Arrests	0
Unknown Age	0
Arrests per 100,000 population	1,005.3
Average number offenses/incident	0.00

Domestic Violence Victims		
Offense	Reported	Cleared
Murder	0	0
Aggravated Assault	0	0
Simple Assault	0	0
Intimidation	0	0
Stalking	0	0
Forcible Rape	0	0
Forcible Sodomy	0	0
Sexual Assault W/Object	0	0
Forcible Fondling	0	0
Incest	0	0
Statutory Rape	0	0
Kidnapping/Abduction	0	0
Total	0	0

TIBRS Group B Arrests		
Offense	Adult	Juvenile
Bad Checks	0	0
Curfew/Vagrancy	0	0
Disorderly Conduct	0	o
DUI	0	o
Drunkenness	3	o
Family-Non Violent	0	0
Liquor Law Violations	29	o
Peeping Tom	0	0
Runaway	0	o
Trespass	0	o
All Other Offenses	0	0
Total Group B	32	0

	Offenses		Arrests	
TIBRS Group A Offenses	Reported	Cleared	Adult	Juvenile
Crimes Against Persons				
Murder	0	0	0	0
Negligent Manslaughter	0	0	0	0
Kidnapping/Abduction	0	0	0	0
Forcible Rape	0	0	0	0
Forcible Sodomy	0	0	0	0
Sexual Assault W/Object	0	0	0	0
Forcible Fondling	0	0	0	0
Incest	0	0	0	0
Statutory Rape	0	0	0	0
Aggravated Assault	0	0	0	0
Simple Assault	0	0	0	0
Intimidation	0	0	0	0
Stalking	0	0	0	0
Crimes Against Property				
Arson	0	0	0	0
Bribery	0	0	0	0
Burglary	0	0	0	0
Counterfeiting/Forgery	0	0	0	0
Destruction/Damage/Vandalism	0	0	0	0
Embezzlement	0	0	0	0
Extortion/Blackmail		0	0	0
Fraud - False Pretenses		0	0	0
Fraud - Credit Card/ATM		0	0	0
Fraud - Impersonation		0	0	0
Fraud - Welfare		0	0	0
Fraud - Wire		0	0	0
Motor Vehicle Theft		0	0	0
Robbery		0	0	0
Stolen Property Offenses		0	0	0
Theft - Pocket-picking		0	0	0
Theft - Purse Snatching		0	0	0
Theft - Shoplifting		0	0	0
Theft From Building		0	0	0
Theft From Coin Machine		0	0	0
Theft From Motor Vehicle		0	0	0
Theft of Motor Vehicle Parts		0	0	0
Theft - All Other Larceny		0	0	0
Crimes Against Society	Ů	Ü	Ü	
Drug/Narcotic Violations	0	0	0	0
Drug/Narcotic Equipment Violations		0	0	0
Gambling - Betting/Wagering		0	0	0
Gambling - Operating/Promoting		0	0	0
Gambling - Equipment Violations		0	0	0
Gambling - Sports Tampering		0	0	0
Pornography/Obscene Material		0	0	
Prostitution		0	0	0
Prostitution Assisting/Promoting		0	0	
Weapon Law Violations		0	0	
Total Group A Offenses	0	0	0	0
Total Group A Offenses	U	J	U	



Middle Tennessee State University - 2012

2011 Population Estimate	24,160
Offense Overview	
Offense Total	462
Number Cleared	110
Percent Cleared	23.81 %
Group A Crimes per 100,000 population	1,912.3
Arrest Overview	
Total Arrests	271
Adult Arrests	264
Juvenile Arrests	7
Unknown Age	0
Arrests per 100,000 population	1,121.7
Average number offenses/incident	1.07

Domestic Violence Victims		
Offense	Reported	Cleared
Murder	0	0
Aggravated Assault	2	2
Simple Assault	14	8
Intimidation	1	0
Stalking	0	0
Forcible Rape	0	0
Forcible Sodomy	0	0
Sexual Assault W/Object	0	0
Forcible Fondling	0	0
Incest	0	0
Statutory Rape	0	0
Kidnapping/Abduction	0	0
Total	17	10

TIBRS Group B Arrests		
Offense	Adult	Juvenile
Bad Checks	0	0
Curfew/Vagrancy	0	0
Disorderly Conduct	2	o
DUI	49	1
Drunkenness	23	o
Family-Non Violent	0	0
Liquor Law Violations	62	3
Peeping Tom	1	0
Runaway	0	0
Trespass	35	1
All Other Offenses	4	0
Total Group B	176	5

	Offer	nses	Arre	ests
TIBRS Group A Offenses	Reported	Cleared	Adult	Juvenile
Crimes Against Persons				
Murder	0	0	0	0
Negligent Manslaughter	0	0	0	0
Kidnapping/Abduction	0	0	0	0
Forcible Rape	1	0	0	0
Forcible Sodomy	0	0	0	0
Sexual Assault W/Object	0	0	0	0
Forcible Fondling	0	0	0	0
Incest	0	0	0	0
Statutory Rape	0	0	0	0
Aggravated Assault	8	5	5	0
Simple Assault	34	15	10	0
Intimidation	35	12	6	0
Stalking	3	0	0	0
Crimes Against Property				
Arson	1	0	0	0
Bribery	0	0	0	0
Burglary	29	2	1	0
Counterfeiting/Forgery	0	0	0	0
Destruction/Damage/Vandalism	81	3	1	0
Embezzlement	0	0	0	0
Extortion/Blackmail	0	0	0	0
Fraud - False Pretenses	3	0	0	0
Fraud - Credit Card/ATM	7	0	0	0
Fraud - Impersonation	1	1	1	0
Fraud - Welfare	0	0	0	0
Fraud - Wire		0	0	0
Motor Vehicle Theft	3	0	0	0
Robbery	3	0	0	0
Stolen Property Offenses		0	0	0
Theft - Pocket-picking	1	0	0	0
Theft - Purse Snatching	,	0	0	0
Theft - Shoplifting	3	3	3	0
Theft From Building	104	4	4	0
Theft From Coin Machine	0	0		0
Theft From Motor Vehicle	20	0	0	0
Theft of Motor Vehicle Parts	5	0		
Theft - All Other Larceny	53	6	0 9	0
Crimes Against Society	33	O	9	0
Drug/Narcotic Violations	41	37	38	2
Drug/Narcotic Equipment Violations	21	18	6	0
Gambling - Betting/Wagering	0	0	0	0
Gambling - Operating/Promoting		0	0	0
Gambling - Equipment Violations		0	0	0
Gambling - Sports Tampering		0	0	0
	1	1	1	0
Pornography/Obscene Material Prostitution			·	0
	0	0	0	
Prostitution Assisting/Promoting	0	0	0	0
Weapon Law Violations	462	3 110	3	0
Total Group A Offenses	462	110	88	2



Northeast State Community College - 2012

2011 Population Estimate	6,466
Offense Overview	
Offense Total	17
Number Cleared	1
Percent Cleared	5.88 %
Group A Crimes per 100,000 population	262.9
Arrest Overview	
Total Arrests	4
Adult Arrests	4
Juvenile Arrests	0
Unknown Age	0
Arrests per 100,000 population	61.9
Average number offenses/incident	1.06

Domestic Violence Victims		
Offense	Reported	Cleared
Murder	0	0
Aggravated Assault	0	0
Simple Assault	0	0
Intimidation	0	0
Stalking	0	0
Forcible Rape	0	0
Forcible Sodomy	0	0
Sexual Assault W/Object	0	0
Forcible Fondling	0	0
Incest	0	0
Statutory Rape	0	0
Kidnapping/Abduction	0	0
Total	0	0

TIBRS Group B Arrests		
Offense	Adult	Juvenile
Bad Checks	0	0
Curfew/Vagrancy	0	0
Disorderly Conduct	0	0
DUI	0	0
Drunkenness	1	0
Family-Non Violent	0	0
Liquor Law Violations	0	0
Peeping Tom	0	0
Runaway	0	0
Trespass	2	0
All Other Offenses	0	0
Total Group B	3	0

	Offer	nses	Arre	ests
TIBRS Group A Offenses	Reported	Cleared	Adult	Juvenile
Crimes Against Persons				
Murder	0	0	0	0
Negligent Manslaughter	0	0	0	0
Kidnapping/Abduction	0	0	0	0
Forcible Rape	0	0	0	0
Forcible Sodomy	0	0	0	0
Sexual Assault W/Object	0	0	0	0
Forcible Fondling	0	0	0	0
Incest	0	0	0	0
Statutory Rape	0	0	0	0
Aggravated Assault	1	0	0	0
Simple Assault	0	0	0	0
Intimidation	0	0	0	0
Stalking		0	0	0
Crimes Against Property	ŭ	G	Ű	Ü
Arson	0	0	0	0
Bribery		0	0	0
Burglary		0	0	0
Counterfeiting/Forgery		0	_	0
	1	0	0	0
Destruction/Damage/Vandalism Embezzlement		_	_	
	0	0	0	0
Extortion/Blackmail	0	0	0	0
Fraud - False Pretenses	0	0	0	0
Fraud - Credit Card/ATM	0	0	0	0
Fraud - Impersonation	1	0	0	0
Fraud - Welfare	0	0	0	0
Fraud - Wire	0	0	0	0
Motor Vehicle Theft	0	0	0	0
Robbery	0	0	0	0
Stolen Property Offenses	0	0	0	0
Theft - Pocket-picking	0	0	0	0
Theft - Purse Snatching	0	0	0	0
Theft - Shoplifting	1	0	0	0
Theft From Building	10	0	0	0
Theft From Coin Machine	0	0	0	0
Theft From Motor Vehicle	0	0	0	0
Theft of Motor Vehicle Parts	0	0	0	0
Theft - All Other Larceny	1	0	0	0
Crimes Against Society				
Drug/Narcotic Violations	0	0	0	0
Drug/Narcotic Equipment Violations	0	0	0	0
Gambling - Betting/Wagering	0	0	0	0
Gambling - Operating/Promoting	0	0	0	0
Gambling - Equipment Violations	0	0	0	0
Gambling - Sports Tampering	0	0	0	0
Pornography/Obscene Material	0	0	0	0
Prostitution	0	0	0	0
Prostitution Assisting/Promoting	0	0	0	0
Weapon Law Violations	2	1	1	0
Total Group A Offenses	17	1	1	0



Roane State Community College - 2012

2011 Population Estimate	4,762
Offense Overview	
Offense Total	13
Number Cleared	2
Percent Cleared	15.38 %
Group A Crimes per 100,000 population	273.0
Arrest Overview	
Total Arrests	3
Adult Arrests	3
Juvenile Arrests	0
Unknown Age	0
Arrests per 100,000 population	63.0
Average number offenses/incident	1.00

Domestic Violence Victims		
Offense	Reported	Cleared
Murder	0	0
Aggravated Assault	0	0
Simple Assault	0	0
Intimidation	0	0
Stalking	0	0
Forcible Rape	0	0
Forcible Sodomy	0	0
Sexual Assault W/Object	0	0
Forcible Fondling	0	0
Incest	0	0
Statutory Rape	0	0
Kidnapping/Abduction	0	0
Total	0	0

TIBRS Group B Arrests		
Offense	Adult	Juvenile
Bad Checks	0	0
Curfew/Vagrancy	0	0
Disorderly Conduct	0	0
DUI	0	0
Drunkenness	0	0
Family-Non Violent	0	0
Liquor Law Violations	0	0
Peeping Tom	0	0
Runaway	0	0
Trespass	0	0
All Other Offenses	1	0
Total Group B	1	0

	Offenses		Arrests	
TIBRS Group A Offenses	Reported	Cleared	Adult	Juvenile
Crimes Against Persons				
Murder	0	0	0	0
Negligent Manslaughter	0	0	0	0
Kidnapping/Abduction	0	0	0	0
Forcible Rape	0	0	0	0
Forcible Sodomy	0	0	0	0
Sexual Assault W/Object	0	0	0	0
Forcible Fondling	0	0	0	0
Incest	0	0	0	0
Statutory Rape	0	0	0	0
Aggravated Assault	0	0	0	0
Simple Assault	0	0	0	0
Intimidation	1	0	0	0
Stalking	0	0	0	0
Crimes Against Property				
Arson	0	0	0	0
Bribery	0	0	0	0
Burglary	0	0	0	0
Counterfeiting/Forgery	0	0	0	0
Destruction/Damage/Vandalism	0	0	0	0
Embezzlement	0	0	0	0
Extortion/Blackmail	0	0	0	0
Fraud - False Pretenses	0	0	0	0
Fraud - Credit Card/ATM	0	0	0	0
Fraud - Impersonation	0	0	0	0
Fraud - Welfare	0	0	0	0
Fraud - Wire	0	0	0	0
Motor Vehicle Theft	0	0	0	0
Robbery	0	0	0	0
Stolen Property Offenses	0	0	0	0
Theft - Pocket-picking	0	0	0	0
Theft - Purse Snatching	0	0	0	0
Theft - Shoplifting	0	0	0	0
Theft From Building	8	1	1	0
Theft From Coin Machine	0	0	0	0
Theft From Motor Vehicle	1	1	1	0
Theft of Motor Vehicle Parts	0	0	0	0
Theft - All Other Larceny	3	0	0	0
Crimes Against Society				
Drug/Narcotic Violations	0	0	0	0
Drug/Narcotic Equipment Violations		0	0	0
Gambling - Betting/Wagering		0	0	0
Gambling - Detting/Wagering Gambling - Operating/Promoting		0	0	0
Gambling - Equipment Violations		0	0	0
Gambling - Sports Tampering		0	0	0
Pornography/Obscene Material		0	0	0
Prostitution	0	0	0	0
Prostitution Assisting/Promoting	0	0	0	0
Weapon Law Violations	0	0	0	0
Total Group A Offenses	13	2	2	0
Total Group A Offenses	13			l o



Southwest Tennessee Community College - 2012

2011 Population Estimate	14,464
Offense Overview	
Offense Total	99
Number Cleared	7
Percent Cleared	7.07 %
Group A Crimes per 100,000 population	684.5
Arrest Overview	
Total Arrests	10
Adult Arrests	9
Juvenile Arrests	1
Unknown Age	0
Arrests per 100,000 population	69.1
Average number offenses/incident	1.03

Domestic Violence Victims		
Offense	Reported	Cleared
Murder	0	0
Aggravated Assault	0	0
Simple Assault	2	0
Intimidation	0	0
Stalking	0	0
Forcible Rape	0	0
Forcible Sodomy	0	0
Sexual Assault W/Object	0	0
Forcible Fondling	0	0
Incest	0	0
Statutory Rape	0	0
Kidnapping/Abduction	0	0
Total	2	0

TIBRS Group B Arrests		
Offense	Adult	Juvenile
Bad Checks	0	0
Curfew/Vagrancy	0	0
Disorderly Conduct	0	0
DUI	0	0
Drunkenness	0	0
Family-Non Violent	0	0
Liquor Law Violations	0	0
Peeping Tom	0	0
Runaway	0	0
Trespass	2	0
All Other Offenses	1	0
Total Group B	3	0

	Offenses Ar			rests	
TIBRS Group A Offenses	Reported	Cleared	Adult	Juvenile	
Crimes Against Persons					
Murder	0	0	0	0	
Negligent Manslaughter	0	0	0	0	
Kidnapping/Abduction	0	0	0	0	
Forcible Rape	0	0	0	0	
Forcible Sodomy	0	0	0	0	
Sexual Assault W/Object	0	0	0	0	
Forcible Fondling	1	0	0	0	
Incest	0	0	0	0	
Statutory Rape	0	0	0	0	
Aggravated Assault	1	1	1	0	
Simple Assault	8	2	2	0	
Intimidation	22	1	0	1	
Stalking	4	0	0	0	
Crimes Against Property					
Arson	0	0	0	0	
Bribery	0	0	0	0	
Burglary	0	0	0	0	
Counterfeiting/Forgery	0	0	0	0	
Destruction/Damage/Vandalism	6	0	0	0	
Embezzlement	0	0	0	0	
Extortion/Blackmail	0	0	0	0	
Fraud - False Pretenses	0	0	0	0	
Fraud - Credit Card/ATM	0	0	0	0	
Fraud - Impersonation	0	0	0	0	
Fraud - Welfare	0	0	0	0	
Fraud - Wire	0	0	0	0	
Motor Vehicle Theft	0	0	0	0	
Robbery	0	0	0	0	
Stolen Property Offenses	0	0	0	0	
Theft - Pocket-picking	0	0	0	0	
Theft - Purse Snatching	0	0	0	0	
Theft - Shoplifting	1	0	0	0	
Theft From Building	42	1	1	0	
Theft From Coin Machine	0	0	0	0	
Theft From Motor Vehicle	5	0	0	0	
Theft of Motor Vehicle Parts	2	0	0	0	
Theft - All Other Larceny	3	0	0	0	
Crimes Against Society					
Drug/Narcotic Violations	2	2	2	0	
Drug/Narcotic Equipment Violations	0	0	0	0	
Gambling - Betting/Wagering	1	0	0	0	
Gambling - Operating/Promoting	0	0	0	0	
Gambling - Equipment Violations	0	0	0	0	
Gambling - Sports Tampering	0	0	0	0	
Pornography/Obscene Material	0	0	0	0	
Prostitution	0	0	0	0	
Prostitution Assisting/Promoting	0	0	0	0	
Weapon Law Violations	1	0	0	0	
	. '	<u>ا</u>	U		



Tennessee State University - 2012

2011 Population Estimate	8,898
Offense Overview	
Offense Total	294
Number Cleared	33
Percent Cleared	11.22 %
Group A Crimes per 100,000 population	3,304.1
Arrest Overview	
Total Arrests	128
Adult Arrests	127
Juvenile Arrests	1
Unknown Age	0
Arrests per 100,000 population	1,438.5
Average number offenses/incident	1.07

Domestic Violence Victims		
Offense	Reported	Cleared
Murder	0	0
Aggravated Assault	0	0
Simple Assault	1	1
Intimidation	0	0
Stalking	0	0
Forcible Rape	0	0
Forcible Sodomy	0	0
Sexual Assault W/Object	0	0
Forcible Fondling	0	0
Incest	0	0
Statutory Rape	0	0
Kidnapping/Abduction	0	0
Total	1	1

TIBRS Group B Arrests		
Offense	Adult	Juvenile
Bad Checks	0	0
Curfew/Vagrancy	0	0
Disorderly Conduct	39	1
DUI	3	0
Drunkenness	3	0
Family-Non Violent	0	0
Liquor Law Violations	5	0
Peeping Tom	0	0
Runaway	0	0
Trespass	11	0
All Other Offenses	39	0
Total Group B	100	1

	Offer	nses	Arre	ests
TIBRS Group A Offenses	Reported	Cleared	Adult	Juvenile
Crimes Against Persons				
Murder	0	0	0	0
Negligent Manslaughter	0	0	0	0
Kidnapping/Abduction	0	0	0	0
Forcible Rape	0	0	0	0
Forcible Sodomy	0	0	0	0
Sexual Assault W/Object	0	0	0	0
Forcible Fondling	0	0	0	0
Incest	0	0	0	0
Statutory Rape	0	0	0	0
Aggravated Assault	7	1	1	0
Simple Assault	49	12	10	0
Intimidation	17	1	0	0
Stalking	4	0	0	0
Crimes Against Property				
Arson	0	0	0	0
Bribery	0	0	0	0
Burglary	16	1	2	0
Counterfeiting/Forgery	2	0	0	0
Destruction/Damage/Vandalism	28	1	1	0
Embezzlement	1	0	0	0
Extortion/Blackmail	0	0	0	0
Fraud - False Pretenses	1	0	0	0
Fraud - Credit Card/ATM	0	0	0	0
Fraud - Impersonation	0	0	0	0
Fraud - Welfare	0	0	0	0
Fraud - Wire	0	0	0	0
Motor Vehicle Theft	2	0	0	0
Robbery	7	1	1	0
Stolen Property Offenses	0	0	0	0
Theft - Pocket-picking	0	0	0	0
Theft - Purse Snatching	0	0	0	0
Theft - Shoplifting	0	0	0	0
Theft From Building	113	1	1	0
Theft From Coin Machine	1	0	0	0
Theft From Motor Vehicle	18	0	0	0
Theft of Motor Vehicle Parts	0	0	0	0
Theft - All Other Larceny	3	1	0	0
Crimes Against Society				
Drug/Narcotic Violations	13	8	7	0
Drug/Narcotic Equipment Violations	6	4	2	0
Gambling - Betting/Wagering	0	0	0	0
Gambling - Operating/Promoting	0	0	0	0
Gambling - Equipment Violations	1	0	0	0
Gambling - Sports Tampering	0	0	0	0
Pornography/Obscene Material	0	0	0	C
Prostitution	0	0	0	C
Prostitution Assisting/Promoting	0	0	0	C
Weapon Law Violations	5	2	2	C
Total Group A Offenses	294	33	27	0



Tennessee Technological University - 2012

2011 Population Estimate	10,495
Offense Overview	
Offense Total	260
Number Cleared	61
Percent Cleared	23.46 %
Group A Crimes per 100,000 population	2,477.4
Arrest Overview	
Total Arrests	120
Adult Arrests	120
Juvenile Arrests	0
Unknown Age	0
Arrests per 100,000 population	1,143.4
Average number offenses/incident	1.19

Domestic Violence Victims		
Offense	Reported	Cleared
Murder	0	0
Aggravated Assault	0	0
Simple Assault	1	1
Intimidation	2	0
Stalking	0	0
Forcible Rape	0	0
Forcible Sodomy	0	0
Sexual Assault W/Object	0	0
Forcible Fondling	0	0
Incest	0	0
Statutory Rape	0	0
Kidnapping/Abduction	0	0
Total	3	1

TIBRS Group B Arrests		
Offense	Adult	Juvenile
Bad Checks	0	0
Curfew/Vagrancy	0	0
Disorderly Conduct	13	0
DUI	1	0
Drunkenness	8	0
Family-Non Violent	0	0
Liquor Law Violations	25	0
Peeping Tom	0	0
Runaway	0	0
Trespass	10	0
All Other Offenses	4	0
Total Group B	61	0

	Offenses		Arrests	
TIBRS Group A Offenses	Reported	Cleared	Adult	Juvenile
Crimes Against Persons				
Murder	0	0	0	0
Negligent Manslaughter	0	0	0	0
Kidnapping/Abduction	0	0	0	0
Forcible Rape	0	0	0	0
Forcible Sodomy	0	0	0	0
Sexual Assault W/Object	0	0	0	0
Forcible Fondling	1	1	1	0
Incest	0	0	0	0
Statutory Rape	0	0	0	0
Aggravated Assault	6	2	2	0
Simple Assault	13	6	5	0
Intimidation	14	1	1	0
Stalking	2	1	1	0
Crimes Against Property				
Arson	2	0	0	0
Bribery	0	0	0	0
Burglary	27	5	9	0
Counterfeiting/Forgery	0	0	0	0
Destruction/Damage/Vandalism	62	3	2	0
Embezzlement	0	0	0	0
Extortion/Blackmail	0	0	0	0
Fraud - False Pretenses	0	0	0	0
Fraud - Credit Card/ATM	1	0	0	0
Fraud - Impersonation	0	0	0	0
Fraud - Welfare	0	0	0	0
Fraud - Wire	0	0	0	0
Motor Vehicle Theft	1	0	0	0
Robbery	0	0	0	0
Stolen Property Offenses	1	1	1	0
Theft - Pocket-picking	0	0	0	0
Theft - Purse Snatching	0	0	0	0
Theft - Shoplifting	0	0	0	0
Theft From Building	38	2	3	0
Theft From Coin Machine	11	1	1	0
Theft From Motor Vehicle	6	0	0	0
Theft of Motor Vehicle Parts	12	1	1	0
Theft - All Other Larceny	19	0	0	0
Crimes Against Society				
Drug/Narcotic Violations	26	21	29	0
Drug/Narcotic Equipment Violations	17	15	3	0
Gambling - Betting/Wagering	0	0	0	0
Gambling - Operating/Promoting	0	0	0	0
Gambling - Equipment Violations	0	0	0	0
Gambling - Sports Tampering	0	0	0	0
Pornography/Obscene Material	0	0	0	0
Prostitution	0	0	0	0
Prostitution Assisting/Promoting	0	0	0	0
Weapon Law Violations	1	1	0	0
Total Group A Offenses	260	61	59	0



University of Memphis - 2012

2011 Population Estimate	23,282
Offense Overview	
Offense Total	367
Number Cleared	107
Percent Cleared	29.16 %
Group A Crimes per 100,000 population	1,576.3
Arrest Overview	
Total Arrests	117
Adult Arrests	114
Juvenile Arrests	3
Unknown Age	0
Arrests per 100,000 population	502.5
Average number offenses/incident	1.10

Domestic Violence Victims		
Offense	Reported	Cleared
Murder	0	0
Aggravated Assault	0	0
Simple Assault	8	7
Intimidation	4	2
Stalking	0	0
Forcible Rape	0	0
Forcible Sodomy	0	0
Sexual Assault W/Object	0	0
Forcible Fondling	0	0
Incest	0	0
Statutory Rape	0	0
Kidnapping/Abduction	0	0
Total	12	9

TIBRS Group B Arrests		
Offense	Adult	Juvenile
Bad Checks	0	0
Curfew/Vagrancy	0	o
Disorderly Conduct	1	o
DUI	1	o
Drunkenness	4	o
Family-Non Violent	0	0
Liquor Law Violations	13	o
Peeping Tom	0	0
Runaway	0	0
Trespass	12	0
All Other Offenses	0	0
Total Group B	31	0

	Offenses		Arrests	
TIBRS Group A Offenses	Reported	Cleared	Adult	Juvenile
Crimes Against Persons				
Murder	0	0	0	0
Negligent Manslaughter	0	0	0	0
Kidnapping/Abduction	1	1	0	0
Forcible Rape	1	1	1	0
Forcible Sodomy	0	0	0	0
Sexual Assault W/Object	0	0	0	0
Forcible Fondling	0	0	0	0
Incest	0	0	0	0
Statutory Rape	0	0	0	0
Aggravated Assault	4	4	3	0
Simple Assault	23	20	16	0
Intimidation	25	7	4	0
Stalking	0	0	0	0
Crimes Against Property				
Arson	0	0	0	0
Bribery	0	0	0	0
Burglary	43	7	4	0
Counterfeiting/Forgery	2	0	0	0
Destruction/Damage/Vandalism	31	5	3	0
Embezzlement	1	1	1	0
Extortion/Blackmail	0	0	0	0
Fraud - False Pretenses	3	0	0	0
Fraud - Credit Card/ATM	15	9	11	0
Fraud - Impersonation	2	0	0	0
Fraud - Welfare		0	0	0
Fraud - Wire		0	0	0
Motor Vehicle Theft	4	2	3	0
Robbery	2	1	2	0
Stolen Property Offenses		0	0	0
Theft - Pocket-picking		0	0	0
Theft - Purse Snatching		0	0	0
Theft - Shoplifting	6	3	2	0
Theft From Building	97	13	8	2
Theft From Coin Machine	0	0	0	0
Theft From Motor Vehicle	17	1	1	0
Theft of Motor Vehicle Parts	16	0	0	0
Theft - All Other Larceny	41	2	1	0
Crimes Against Society		_	•	
Drug/Narcotic Violations	19	17	19	1
Drug/Narcotic Equipment Violations	7	7	2	0
Gambling - Betting/Wagering	0	0	0	0
Gambling - Operating/Promoting		0	0	0
Gambling - Equipment Violations		0	0	0
Gambling - Sports Tampering		0	0	0
Pornography/Obscene Material		0	0	
Prostitution		0	0	0
Prostitution Assisting/Promoting		0	0	
Weapon Law Violations	6	6	2	
Total Group A Offenses	367	107	83	3
Total Group A Offenses	307	107	03	l ³



University of Tennessee at Chattanooga - 2012

2011 Population Estimate	11,098
Offense Overview	
Offense Total	313
Number Cleared	93
Percent Cleared	29.71 %
Group A Crimes per 100,000 population	2,820.3
Arrest Overview	
Total Arrests	179
Adult Arrests	177
Juvenile Arrests	2
Unknown Age	0
Arrests per 100,000 population	1,612.9
Average number offenses/incident	1.12

Domestic Violence Victims		
Offense	Reported	Cleared
Murder	0	0
Aggravated Assault	2	2
Simple Assault	5	3
Intimidation	0	0
Stalking	0	0
Forcible Rape	0	0
Forcible Sodomy	0	0
Sexual Assault W/Object	0	0
Forcible Fondling	0	0
Incest	0	0
Statutory Rape	0	0
Kidnapping/Abduction	0	0
Total	7	5

TIBRS Group B Arrests		
Offense	Adult	Juvenile
Bad Checks	0	0
Curfew/Vagrancy	0	0
Disorderly Conduct	3	0
DUI	5	0
Drunkenness	20	0
Family-Non Violent	0	0
Liquor Law Violations	47	0
Peeping Tom	0	0
Runaway	0	0
Trespass	8	0
All Other Offenses	6	0
Total Group B	89	0

	Offenses		Arrests	
TIBRS Group A Offenses	Reported	Cleared	Adult	Juvenile
Crimes Against Persons				
Murder	0	0	0	0
Negligent Manslaughter	0	0	0	0
Kidnapping/Abduction	0	0	0	0
Forcible Rape	1	0	0	0
Forcible Sodomy	0	0	0	0
Sexual Assault W/Object	0	0	0	0
Forcible Fondling	1	0	0	0
Incest	0	0	0	0
Statutory Rape	0	0	0	0
Aggravated Assault	6	6	3	0
Simple Assault	12	8	10	0
Intimidation	6	1	0	0
Stalking	0	0	1	0
Crimes Against Property				
Arson	1	0	0	0
Bribery	0	0	0	0
Burglary	27	2	3	0
Counterfeiting/Forgery	0	0	0	0
Destruction/Damage/Vandalism	42	6	5	0
Embezzlement	0	0	0	0
Extortion/Blackmail	0	0	0	0
Fraud - False Pretenses	1	1	1	0
Fraud - Credit Card/ATM	0	0	0	0
Fraud - Impersonation	2	2	2	0
Fraud - Welfare	0	0	0	0
Fraud - Wire	0	0	0	0
Motor Vehicle Theft	0	0	0	0
Robbery	1	0	0	0
Stolen Property Offenses	0	0	0	0
Theft - Pocket-picking	0	0	0	0
Theft - Purse Snatching	0	0	0	0
Theft - Shoplifting	0	0	0	0
Theft From Building	56	3	3	0
Theft From Coin Machine	0	0	0	0
Theft From Motor Vehicle	48	2	1	0
Theft of Motor Vehicle Parts	2	0	0	0
Theft - All Other Larceny	43	3	2	0
Crimes Against Society				
Drug/Narcotic Violations	30	28	36	1
Drug/Narcotic Equipment Violations	33	30	20	1
Gambling - Betting/Wagering	0	0	0	0
Gambling - Operating/Promoting	0	0	0	0
Gambling - Equipment Violations	0	0	0	0
Gambling - Sports Tampering	0	0	0	0
Pornography/Obscene Material	0	0	0	o d
Prostitution	0	0	0	C
Prostitution Assisting/Promoting	0	0	0	o d
Weapon Law Violations	1	1	1	O
Total Group A Offenses	313	93	88	2



University of Tennessee at Knoxville - 2012

2011 Population Estimate	35,423
Offense Overview	
Offense Total	791
Number Cleared	212
Percent Cleared	26.80 %
Group A Crimes per 100,000 population	2,233.0
Arrest Overview	
Total Arrests	522
Adult Arrests	511
Juvenile Arrests	11
Unknown Age	0
Arrests per 100,000 population	1,473.6
Average number offenses/incident	1.09

Domestic Violence Victims		
Offense	Reported	Cleared
Murder	0	0
Aggravated Assault	0	0
Simple Assault	5	5
Intimidation	2	2
Stalking	0	0
Forcible Rape	0	0
Forcible Sodomy	0	0
Sexual Assault W/Object	0	0
Forcible Fondling	0	0
Incest	0	0
Statutory Rape	0	0
Kidnapping/Abduction	0	0
Total	7	7

TIBRS Group B Arrests		
Offense	Adult	Juvenile
Bad Checks	0	0
Curfew/Vagrancy	0	3
Disorderly Conduct	7	o
DUI	31	o
Drunkenness	88	1
Family-Non Violent	0	o
Liquor Law Violations	143	4
Peeping Tom	0	o
Runaway	0	0
Trespass	32	1
All Other Offenses	7	0
Total Group B	308	9

	Offenses		Arrests	
TIBRS Group A Offenses	Reported	Cleared	Adult	Juvenile
Crimes Against Persons				
Murder	0	0	0	0
Negligent Manslaughter	0	0	0	0
Kidnapping/Abduction	0	0	0	0
Forcible Rape	1	0	0	0
Forcible Sodomy	1	1	0	0
Sexual Assault W/Object	3	0	0	0
Forcible Fondling	1	1	1	0
Incest	0	0	0	0
Statutory Rape	0	0	0	0
Aggravated Assault	5	4	3	0
Simple Assault	30	17	11	0
Intimidation	5	3	1	0
Stalking	0	0	0	0
Crimes Against Property				
Arson	0	0	0	0
Bribery	0	0	0	0
Burglary	29	4	2	0
Counterfeiting/Forgery	2	1	1	0
Destruction/Damage/Vandalism	81	3	2	0
Embezzlement	0	0	0	0
Extortion/Blackmail	0	0	0	0
Fraud - False Pretenses	5	1	0	0
Fraud - Credit Card/ATM	2	0	0	0
Fraud - Impersonation	2	2	1	0
Fraud - Welfare	0	0	0	0
Fraud - Wire	0	0	0	0
Motor Vehicle Theft	14	4	3	1
Robbery	2	1	0	1
Stolen Property Offenses	0	0	0	0
Theft - Pocket-picking	0	0	0	0
Theft - Purse Snatching	0	0	0	0
Theft - Shoplifting	9	6	5	0
Theft From Building	290	11	17	0
Theft From Coin Machine	1	0	0	0
Theft From Motor Vehicle	62	4	4	0
Theft of Motor Vehicle Parts	20	0	0	0
Theft - All Other Larceny	75	1	1	0
Crimes Against Society				
Drug/Narcotic Violations	72	70	97	0
Drug/Narcotic Equipment Violations	74	73	51	0
Gambling - Betting/Wagering	0	0	0	0
Gambling - Operating/Promoting	0	0	0	0
Gambling - Equipment Violations	0	0	0	0
Gambling - Sports Tampering	0	0	0	0
Pornography/Obscene Material	0	0	0	0
Prostitution	0	0	0	0
Prostitution Assisting/Promoting	0	0	0	0
Weapon Law Violations	5	5	3	0
Total Group A Offenses	791	212	203	2



University of Tennessee at Martin - 2012

2011 Population Estimate	8,530
Offense Overview	
Offense Total	140
Number Cleared	83
Percent Cleared	59.29 %
Group A Crimes per 100,000 population	1,641.3
Arrest Overview	
Total Arrests	170
Adult Arrests	167
Juvenile Arrests	3
Unknown Age	0
Arrests per 100,000 population	1,993.0
Average number offenses/incident	1.20

Domestic Violence Victims		
Offense	Reported	Cleared
Murder	0	0
Aggravated Assault	0	0
Simple Assault	6	6
Intimidation	0	0
Stalking	2	2
Forcible Rape	0	0
Forcible Sodomy	0	0
Sexual Assault W/Object	0	0
Forcible Fondling	0	0
Incest	0	0
Statutory Rape	0	0
Kidnapping/Abduction	0	0
Total	8	8

TIBRS Group B Arrests		
Offense	Adult	Juvenile
Bad Checks	0	0
Curfew/Vagrancy	0	0
Disorderly Conduct	4	0
DUI	6	0
Drunkenness	4	0
Family-Non Violent	0	0
Liquor Law Violations	104	1
Peeping Tom	0	0
Runaway	0	0
Trespass	2	0
All Other Offenses	6	0
Total Group B	126	1

	Offenses		Arrests	
TIBRS Group A Offenses	Reported	Cleared	Adult	Juvenile
Crimes Against Persons				
Murder	0	0	0	0
Negligent Manslaughter	0	0	0	0
Kidnapping/Abduction	2	2	0	0
Forcible Rape	0	0	0	0
Forcible Sodomy	0	0	0	0
Sexual Assault W/Object	0	0	0	0
Forcible Fondling	0	0	0	0
Incest	0	0	0	0
Statutory Rape	0	0	0	0
Aggravated Assault	2	2	1	0
Simple Assault	14	14	4	0
Intimidation	3	3	0	0
Stalking	2	2	1	0
Crimes Against Property				
Arson	0	0	0	0
Bribery	0	0	0	0
Burglary	17	6	5	0
Counterfeiting/Forgery	2	1	0	0
Destruction/Damage/Vandalism	20	8	5	0
Embezzlement	0	0	0	0
Extortion/Blackmail	0	0	0	0
Fraud - False Pretenses	0	0	0	0
Fraud - Credit Card/ATM	1	1	2	0
Fraud - Impersonation	4	4	5	0
Fraud - Welfare	0	0	0	0
Fraud - Wire		0	0	0
Motor Vehicle Theft	0	0	0	0
Robbery		1	0	1
Stolen Property Offenses	0	0	0	0
Theft - Pocket-picking		0	0	0
Theft - Purse Snatching		0	0	0
Theft - Shoplifting		1	1	0
Theft From Building	20	5	4	1
Theft From Coin Machine	0	0	0	0
Theft From Motor Vehicle	6	1	1	0
Theft of Motor Vehicle Parts	3	1	0	0
Theft - All Other Larceny	10	2	1	0
Crimes Against Society				
Drug/Narcotic Violations	16	14	5	0
Drug/Narcotic Equipment Violations	12	12	6	0
Gambling - Betting/Wagering	0	0	0	0
Gambling - Operating/Promoting		0	0	0
Gambling - Equipment Violations		0	0	0
Gambling - Sports Tampering	0	0	0	0
Pornography/Obscene Material		0	0	0
Prostitution		0	0	0
Prostitution Assisting/Promoting		0	0	
Weapon Law Violations	3	3	0	0
Total Group A Offenses	140	83	41	2
Total Group A Offenses	140	63	41	4



University of Tennessee Health Sciences Center - 2012

2011 Population Estimate	6,565
Offense Overview	
Offense Total	51
Number Cleared	9
Percent Cleared	17.65 %
Group A Crimes per 100,000 population	776.8
Arrest Overview	
Total Arrests	13
Adult Arrests	13
Juvenile Arrests	0
Unknown Age	0
Arrests per 100,000 population	198.0
Average number offenses/incident	1.04

Domestic Violence Victims		
Offense	Reported	Cleared
Murder	0	0
Aggravated Assault	0	0
Simple Assault	0	0
Intimidation	1	0
Stalking	0	0
Forcible Rape	0	0
Forcible Sodomy	0	0
Sexual Assault W/Object	0	0
Forcible Fondling	0	0
Incest	0	0
Statutory Rape	0	0
Kidnapping/Abduction	0	0
Total	1	0

TIBRS Group B Arrests		
Offense	Adult	Juvenile
Bad Checks	0	0
Curfew/Vagrancy	0	0
Disorderly Conduct	2	o
DUI	0	0
Drunkenness	0	o
Family-Non Violent	0	0
Liquor Law Violations	0	o
Peeping Tom	0	0
Runaway	0	0
Trespass	3	0
All Other Offenses	0	0
Total Group B	5	0

	Offenses		Arrests	
TIBRS Group A Offenses	Reported	Cleared	Adult	Juvenile
Crimes Against Persons				
Murder	0	0	0	0
Negligent Manslaughter	0	0	0	0
Kidnapping/Abduction	0	0	0	0
Forcible Rape	0	0	0	0
Forcible Sodomy	0	0	0	0
Sexual Assault W/Object	0	0	0	0
Forcible Fondling	0	0	0	0
Incest	0	0	0	0
Statutory Rape	0	0	0	0
Aggravated Assault	0	0	0	0
Simple Assault	3	3	2	0
Intimidation	2	0	0	0
Stalking	0	0	0	0
Crimes Against Property				
Arson	0	0	0	0
Bribery	0	0	0	0
Burglary	6	2	3	0
Counterfeiting/Forgery	0	0	0	0
Destruction/Damage/Vandalism	6	0	0	0
Embezzlement	0	0	0	0
Extortion/Blackmail	0	0	0	0
Fraud - False Pretenses	0	0	0	0
Fraud - Credit Card/ATM	0	0	0	0
Fraud - Impersonation	0	0	0	0
Fraud - Welfare	0	0	0	0
Fraud - Wire	0	0	0	0
Motor Vehicle Theft	1	0	0	0
Robbery	0	0	0	0
Stolen Property Offenses	0	0	0	0
Theft - Pocket-picking	0	0	0	0
Theft - Purse Snatching	0	0	0	0
Theft - Shoplifting	0	0	0	0
Theft From Building	22	1	1	0
Theft From Coin Machine	2	0	0	0
Theft From Motor Vehicle	1	0	0	0
Theft of Motor Vehicle Parts	3	0	0	0
Theft - All Other Larceny	3	1	1	0
Crimes Against Society				
Drug/Narcotic Violations	0	0	0	0
Drug/Narcotic Equipment Violations	1	1	0	0
Gambling - Betting/Wagering	0	0	0	0
Gambling - Operating/Promoting	0	0	0	0
Gambling - Equipment Violations	0	0	0	0
Gambling - Sports Tampering	0	0	0	0
Pornography/Obscene Material	0	0	0	0
Prostitution	0	0	0	0
Prostitution Assisting/Promoting	0	0	0	0
Weapon Law Violations	1	1	1	0
Total Group A Offenses	51	9	8	0



University of the South - 2012

2011 Population Estimate	2,019
Offense Overview	
Offense Total	178
Number Cleared	95
Percent Cleared	53.37 %
Group A Crimes per 100,000 population	8,816.2
Arrest Overview	
Total Arrests	292
Adult Arrests	279
Juvenile Arrests	13
Unknown Age	0
Arrests per 100,000 population	14,462.6
Average number offenses/incident	1.28

Domestic Violence Victims		
Offense	Reported	Cleared
Murder	0	0
Aggravated Assault	0	0
Simple Assault	0	0
Intimidation	0	0
Stalking	0	0
Forcible Rape	0	0
Forcible Sodomy	0	0
Sexual Assault W/Object	0	0
Forcible Fondling	0	0
Incest	0	0
Statutory Rape	0	0
Kidnapping/Abduction	0	0
Total	0	0

TIBRS Group B Arrests		
Offense	Adult	Juvenile
Bad Checks	0	0
Curfew/Vagrancy	0	0
Disorderly Conduct	13	o
DUI	4	o
Drunkenness	7	o
Family-Non Violent	0	0
Liquor Law Violations	135	11
Peeping Tom	0	0
Runaway	0	0
Trespass	2	0
All Other Offenses	23	0
Total Group B	184	11

	Offenses		Arrests	
TIBRS Group A Offenses	Reported	Cleared	Adult	Juvenile
Crimes Against Persons				
Murder	0	0	0	0
Negligent Manslaughter	0	0	0	0
Kidnapping/Abduction	0	0	0	0
Forcible Rape	0	0	0	0
Forcible Sodomy	0	0	0	0
Sexual Assault W/Object	0	0	0	0
Forcible Fondling	0	0	0	0
Incest	0	0	0	0
Statutory Rape	0	0	0	0
Aggravated Assault	0	0	0	0
Simple Assault	8	2	1	0
Intimidation	1	0	0	0
Stalking	0	0	0	0
Crimes Against Property				
Arson	2	1	2	0
Bribery	0	0	0	0
Burglary	20	0	0	0
Counterfeiting/Forgery	1	1	1	0
Destruction/Damage/Vandalism	31	2	1	0
Embezzlement	0	0	0	0
Extortion/Blackmail	0	0	0	0
Fraud - False Pretenses	0	0	0	0
Fraud - Credit Card/ATM	0	0	0	0
Fraud - Impersonation	5	5	3	0
Fraud - Welfare	0	0	0	0
Fraud - Wire		0	0	0
Motor Vehicle Theft	0	0	0	0
Robbery		0	0	0
Stolen Property Offenses		0	0	0
Theft - Pocket-picking		0	0	0
Theft - Purse Snatching		0	0	0
Theft - Shoplifting	0	0	0	0
Theft From Building	22	1	2	1
Theft From Coin Machine	0	0	0	0
Theft From Motor Vehicle	3	1	0	0
Theft of Motor Vehicle Parts	1	1	2	0
Theft - All Other Larceny	4	1	- 1	0
Crimes Against Society				
Drug/Narcotic Violations	42	42	75	0
Drug/Narcotic Equipment Violations	34	34	6	0
Gambling - Betting/Wagering	0	0	0	0
Gambling - Operating/Promoting	0	0	0	0
Gambling - Equipment Violations	0	0	0	0
Gambling - Sports Tampering	0	0	0	0
Pornography/Obscene Material	0	0	0	0
Prostitution		0	0	0
Prostitution Assisting/Promoting	0	0	0	0
Weapon Law Violations	4	4	1	1
Total Group A Offenses	178	95	95	2
				· ~



Vanderbilt University - 2012

2011 Population Estimate	35,949
Offense Overview	
Offense Total	955
Number Cleared	323
Percent Cleared	33.82 %
Group A Crimes per 100,000 population	2,656.5
Arrest Overview	
Total Arrests	412
Adult Arrests	388
Juvenile Arrests	24
Unknown Age	0
Arrests per 100,000 population	1,146.1
Average number offenses/incident	1.07

Domestic Violence Victims		
Offense	Reported	Cleared
Murder	0	0
Aggravated Assault	4	3
Simple Assault	26	19
Intimidation	4	3
Stalking	1	1
Forcible Rape	1	1
Forcible Sodomy	0	0
Sexual Assault W/Object	0	0
Forcible Fondling	0	0
Incest	0	0
Statutory Rape	0	0
Kidnapping/Abduction	1	0
Total	37	27

TIBRS Group B Arrests		
Offense	Adult	Juvenile
Bad Checks	0	0
Curfew/Vagrancy	0	0
Disorderly Conduct	18	0
DUI	7	0
Drunkenness	106	3
Family-Non Violent	0	0
Liquor Law Violations	59	4
Peeping Tom	0	0
Runaway	0	0
Trespass	43	0
All Other Offenses	16	1
Total Group B	249	8

	Offenses		Arrests	
TIBRS Group A Offenses	Reported	Cleared	Adult	Juvenile
Crimes Against Persons				
Murder	0	0	0	0
Negligent Manslaughter	0	0	0	0
Kidnapping/Abduction	2	1	0	0
Forcible Rape	6	2	0	0
Forcible Sodomy	1	1	1	0
Sexual Assault W/Object	0	0	0	0
Forcible Fondling	6	3	0	0
Incest	0	0	0	0
Statutory Rape	0	0	0	0
Aggravated Assault	15	13	6	0
Simple Assault	100	76	16	2
Intimidation	46	22	1	0
Stalking	3	3	0	0
Crimes Against Property				
Arson	1	1	0	0
Bribery	0	0	0	0
Burglary	11	2	2	0
Counterfeiting/Forgery	16	12	8	0
Destruction/Damage/Vandalism	90	22	10	0
Embezzlement	4	4	3	0
Extortion/Blackmail	1	0	0	0
Fraud - False Pretenses	13	4	3	0
Fraud - Credit Card/ATM	3	1	2	0
Fraud - Impersonation	14	7	3	0
Fraud - Welfare	0	0	0	0
Fraud - Wire	0	0	0	0
Motor Vehicle Theft	1	0	0	0
Robbery	4	3	2	0
Stolen Property Offenses	1	1	0	0
Theft - Pocket-picking	1	0	0	1
Theft - Purse Snatching	0	0	0	0
Theft - Shoplifting	31	25	17	10
Theft From Building	283	38	17	0
Theft From Coin Machine	0	0	0	0
Theft From Motor Vehicle	65	2	1	0
Theft of Motor Vehicle Parts	16	0	0	0
Theft - All Other Larceny	117	8	4	0
Crimes Against Society				
Drug/Narcotic Violations	60	42	33	1
Drug/Narcotic Equipment Violations	40	28	10	0
Gambling - Betting/Wagering	0	0	0	0
Gambling - Operating/Promoting		0	0	0
Gambling - Equipment Violations		0	0	0
Gambling - Sports Tampering		0	0	0
Pornography/Obscene Material		0	0	0
Prostitution		0	0	0
Prostitution Assisting/Promoting		0	0	0
Weapon Law Violations	4	2	0	2
Total Group A Offenses	955	323	139	
Total Group A Officiacs	900	323	133	'0



Volunteer State Community College - 2012

2011 Population Estimate	6,506
Offense Overview	
Offense Total	15
Number Cleared	4
Percent Cleared	26.67 %
Group A Crimes per 100,000 population	230.6
Arrest Overview	
Total Arrests	9
Adult Arrests	9
Juvenile Arrests	0
Unknown Age	0
Arrests per 100,000 population	138.3
Average number offenses/incident	1.07

Domestic Violence Victims		
Offense	Reported	Cleared
Murder	0	0
Aggravated Assault	0	0
Simple Assault	0	0
Intimidation	0	0
Stalking	0	0
Forcible Rape	0	0
Forcible Sodomy	0	0
Sexual Assault W/Object	0	0
Forcible Fondling	0	0
Incest	0	0
Statutory Rape	0	0
Kidnapping/Abduction	0	0
Total	0	0

TIBRS Group B Arrests		
Offense	Adult	Juvenile
Bad Checks	0	0
Curfew/Vagrancy	0	0
Disorderly Conduct	1	0
DUI	1	0
Drunkenness	1	o
Family-Non Violent	0	0
Liquor Law Violations	0	0
Peeping Tom	0	0
Runaway	0	0
Trespass	1	0
All Other Offenses	1	0
Total Group B	5	0

	Offer	nses	Arre	ests
TIBRS Group A Offenses	Reported	Cleared	Adult	Juvenile
Crimes Against Persons				
Murder	0	0	0	0
Negligent Manslaughter	0	0	0	0
Kidnapping/Abduction	0	0	0	0
Forcible Rape	0	0	0	0
Forcible Sodomy	0	0	0	0
Sexual Assault W/Object	0	0	0	0
Forcible Fondling	0	0	0	0
Incest	0	0	0	0
Statutory Rape	0	0	0	0
Aggravated Assault	0	0	0	0
Simple Assault	0	0	0	0
Intimidation	1	0	0	0
Stalking	0	0	0	0
Crimes Against Property				
Arson	0	0	0	0
Bribery	0	0	0	0
Burglary	0	0	0	0
Counterfeiting/Forgery	0	0	0	0
Destruction/Damage/Vandalism	4	0	0	0
Embezzlement	0	0	0	0
Extortion/Blackmail	0	0	0	0
Fraud - False Pretenses	0	0	0	0
Fraud - Credit Card/ATM	0	0	0	0
Fraud - Impersonation	0	0	0	0
Fraud - Welfare	0	0	0	0
Fraud - Wire	0	0	0	0
Motor Vehicle Theft	0	0	0	0
Robbery	0	0	0	0
Stolen Property Offenses	0	0	0	0
Theft - Pocket-picking	0	0	0	0
Theft - Purse Snatching	0	0	0	0
Theft - Shoplifting	0	0	0	0
Theft From Building	4	0	0	0
Theft From Coin Machine	0	0	0	0
Theft From Motor Vehicle	1	1	1	0
Theft of Motor Vehicle Parts	0	0	0	0
Theft - All Other Larceny	1	1	1	0
Crimes Against Society				
Drug/Narcotic Violations	2	1	1	0
Drug/Narcotic Equipment Violations	2	1	1	0
Gambling - Betting/Wagering	0	0	0	0
Gambling - Operating/Promoting	0	0	0	0
Gambling - Equipment Violations	0	0	0	0
Gambling - Sports Tampering	0	0	0	0
Pornography/Obscene Material	0	0	0	0
Prostitution	0	0	0	0
Prostitution Assisting/Promoting	0	0	0	0
Weapon Law Violations	0	0	0	0
Total Group A Offenses	15	4	4	0



Walters State Community College - 2012

2011 Population Estimate	6,516
Offense Overview	
Offense Total	15
Number Cleared	1
Percent Cleared	6.67 %
Group A Crimes per 100,000 population	230.2
Arrest Overview	
Total Arrests	2
Adult Arrests	2
Juvenile Arrests	0
Unknown Age	0
Arrests per 100,000 population	30.7
Average number offenses/incident	1.00

Domestic Violence Victims		
Offense	Reported	Cleared
Murder	0	0
Aggravated Assault	1	1
Simple Assault	0	0
Intimidation	0	0
Stalking	0	0
Forcible Rape	0	0
Forcible Sodomy	0	0
Sexual Assault W/Object	0	0
Forcible Fondling	0	0
Incest	0	0
Statutory Rape	0	0
Kidnapping/Abduction	0	0
Total	1	1

TIBRS Group B Arrests		
Offense	Adult	Juvenile
Bad Checks	0	0
Curfew/Vagrancy	0	0
Disorderly Conduct	0	0
DUI	1	0
Drunkenness	0	0
Family-Non Violent	0	0
Liquor Law Violations	0	0
Peeping Tom	0	0
Runaway	0	0
Trespass	0	0
All Other Offenses	0	0
Total Group B	1	0

	Offer	ises	Arre	ests
TIBRS Group A Offenses	Reported	Cleared	Adult	Juvenile
Crimes Against Persons				
Murder	0	0	0	0
Negligent Manslaughter	0	0	0	0
Kidnapping/Abduction	0	0	0	0
Forcible Rape	0	0	0	0
Forcible Sodomy	0	0	0	0
Sexual Assault W/Object	0	0	0	0
Forcible Fondling	0	0	0	0
Incest	0	0	0	0
Statutory Rape	0	0	0	0
Aggravated Assault	1	1	1	0
Simple Assault	0	0	0	0
Intimidation	1	0	0	0
Stalking	0	0	0	0
Crimes Against Property	ŭ	G	Ű	Ü
Arson	0	0	0	0
Bribery		0	0	0
Burglary		0	0	0
Counterfeiting/Forgery	0	0	0	0
	3	0	0	
Destruction/Damage/Vandalism Embezzlement				
	0	0	0	0
Extortion/Blackmail	0	0	0	0
Fraud - False Pretenses	0	0	0	0
Fraud - Credit Card/ATM	0	0	0	0
Fraud - Impersonation	0	0	0	0
Fraud - Welfare	0	0	0	0
Fraud - Wire	0	0	0	0
Motor Vehicle Theft	0	0	0	0
Robbery	0	0	0	0
Stolen Property Offenses	0	0	0	0
Theft - Pocket-picking	2	0	0	0
Theft - Purse Snatching	0	0	0	0
Theft - Shoplifting	0	0	0	0
Theft From Building	0	0	0	0
Theft From Coin Machine	0	0	0	0
Theft From Motor Vehicle	4	0	0	0
Theft of Motor Vehicle Parts	3	0	0	0
Theft - All Other Larceny	0	0	0	0
Crimes Against Society				
Drug/Narcotic Violations	0	0	0	0
Drug/Narcotic Equipment Violations	0	0	0	0
Gambling - Betting/Wagering	0	0	0	0
Gambling - Operating/Promoting	0	0	0	0
Gambling - Equipment Violations	0	0	0	0
Gambling - Sports Tampering	0	0	0	0
Pornography/Obscene Material	0	0	0	0
Prostitution	0	0	0	0
Prostitution Assisting/Promoting	0	0	0	0
Weapon Law Violations	0	0	0	0
Total Group A Offenses	15	1	1	0





OTHER POLICE DEPARTMENTS

Chattanooga Housing Authority - 2012

2011 Population Estimate	N/A
Offense Overview	
Offense Total	186
Number Cleared	186
Percent Cleared	100.00 %
Group A Crimes per 100,000 population	N/A
Arrest Overview	
Total Arrests	521
Adult Arrests	507
Juvenile Arrests	14
Unknown Age	0
Arrests per 100,000 population	N/A
Average number offenses/incident	1.31

Domestic Violence Victims		
Offense	Reported	Cleared
Murder	0	0
Aggravated Assault	0	0
Simple Assault	0	0
Intimidation	0	0
Stalking	0	0
Forcible Rape	0	0
Forcible Sodomy	0	0
Sexual Assault W/Object	0	0
Forcible Fondling	0	0
Incest	0	0
Statutory Rape	0	0
Kidnapping/Abduction	0	0
Total	0	0

TIBRS Group B Arrests		
Offense	Adult	Juvenile
Bad Checks	0	0
Curfew/Vagrancy	0	0
Disorderly Conduct	3	1
DUI	1	0
Drunkenness	14	0
Family-Non Violent	3	0
Liquor Law Violations	0	0
Peeping Tom	0	0
Runaway	0	1
Trespass	237	5
All Other Offenses	106	2
Total Group B	364	9

	Offenses			Arrests		
TIBRS Group A Offenses	Reported	Cleared	Adult	Juvenile		
Crimes Against Persons						
Murder	0	0	0	0		
Negligent Manslaughter	0	0	0	0		
Kidnapping/Abduction	0	0	0	0		
Forcible Rape	0	0	0	0		
Forcible Sodomy	0	0	0	0		
Sexual Assault W/Object	0	0	0	0		
Forcible Fondling	0	0	0	0		
Incest	0	0	0	0		
Statutory Rape	0	0	0	0		
Aggravated Assault	2	2	1	0		
Simple Assault	3	3	2	0		
Intimidation	1	1	0	0		
Stalking	0	0	0	0		
Crimes Against Property						
Arson	0	0	0	0		
Bribery	0	0	0	0		
Burglary	0	0	0	0		
Counterfeiting/Forgery	0	0	0	0		
Destruction/Damage/Vandalism	7	7	2	1		
Embezzlement	0	0	0	0		
Extortion/Blackmail	0	0	0	0		
Fraud - False Pretenses	1	1	1	0		
Fraud - Credit Card/ATM	0	0	0	0		
Fraud - Impersonation	5	5	3	1		
Fraud - Welfare	0	0	0	0		
Fraud - Wire	0	0	0	0		
Motor Vehicle Theft	0	0	0	0		
Robbery	0	0	0	0		
Stolen Property Offenses	0	0	0	0		
Theft - Pocket-picking	0	0	0	0		
Theft - Purse Snatching	0	0	0	0		
Theft - Shoplifting	0	0	0	0		
Theft From Building	1	1	1	0		
Theft From Coin Machine	0	0	0	0		
Theft From Motor Vehicle	0	0	0	0		
Theft of Motor Vehicle Parts	0	0	0	0		
Theft - All Other Larceny	1	1	1	0		
Crimes Against Society						
Drug/Narcotic Violations	111	111	113	2		
Drug/Narcotic Equipment Violations	39	39	12	0		
Gambling - Betting/Wagering	0	0	0	0		
Gambling - Operating/Promoting	0	0	0	0		
Gambling - Equipment Violations	1	1	0	0		
Gambling - Sports Tampering	0	О	0	0		
Pornography/Obscene Material	0	0	0	0		
Prostitution	0	0	0	0		
Prostitution Assisting/Promoting	0	0	0	0		
				. "		
Weapon Law Violations	14	14	7	1		



Chattanooga Metro Airport Public Safety Department - 2012

2011 Population Estimate	N/A
Offense Overview	
Offense Total	7
Number Cleared	4
Percent Cleared	57.14 %
Group A Crimes per 100,000 population	N/A
Arrest Overview	
Total Arrests	6
Adult Arrests	6
Juvenile Arrests	0
Unknown Age	0
Arrests per 100,000 population	N/A
Average number offenses/incident	1.00

Domestic Violence Victims		
Offense	Reported	Cleared
Murder	0	0
Aggravated Assault	0	0
Simple Assault	0	0
Intimidation	0	0
Stalking	0	0
Forcible Rape	0	0
Forcible Sodomy	0	0
Sexual Assault W/Object	0	0
Forcible Fondling	0	0
Incest	0	0
Statutory Rape	0	0
Kidnapping/Abduction	0	0
Total	0	0

TIBRS Group B Arrests		
Offense	Adult	Juvenile
Bad Checks	0	0
Curfew/Vagrancy	0	0
Disorderly Conduct	2	o
DUI	0	o
Drunkenness	0	o
Family-Non Violent	0	0
Liquor Law Violations	0	o
Peeping Tom	0	0
Runaway	0	o
Trespass	0	o
All Other Offenses	0	0
Total Group B	2	0

	Offenses		Arrests	
TIBRS Group A Offenses	Reported	Cleared	Adult	Juvenile
Crimes Against Persons				
Murder	0	0	0	0
Negligent Manslaughter	0	0	0	0
Kidnapping/Abduction	0	0	0	0
Forcible Rape	0	0	0	0
Forcible Sodomy	0	0	0	0
Sexual Assault W/Object	0	0	0	0
Forcible Fondling	0	0	0	0
Incest	0	0	0	0
Statutory Rape	0	0	0	0
Aggravated Assault	0	0	0	0
Simple Assault	0	0	0	0
Intimidation	0	0	0	0
Stalking	0	0	0	0
Crimes Against Property				
Arson	0	0	0	0
Bribery	0	0	0	0
Burglary	0	0	0	0
Counterfeiting/Forgery	0	0	0	0
Destruction/Damage/Vandalism	1	0	0	0
Embezzlement	0	0	0	0
Extortion/Blackmail	0	0	0	0
Fraud - False Pretenses	0	0	0	0
Fraud - Credit Card/ATM	0	0	0	0
Fraud - Impersonation	0	0	0	0
Fraud - Welfare	0	0	0	0
Fraud - Wire		0	0	0
Motor Vehicle Theft	0	0	0	0
Robbery		0	0	0
Stolen Property Offenses		0	0	0
Theft - Pocket-picking		0	0	0
Theft - Purse Snatching		0	0	0
Theft - Shoplifting		0	0	0
Theft From Building		0	0	0
Theft From Coin Machine	0	0	0	0
Theft From Motor Vehicle		0	0	0
Theft of Motor Vehicle Parts		0	0	0
Theft - All Other Larceny	0	0	0	0
Crimes Against Society				
Drug/Narcotic Violations	0	0	0	0
Drug/Narcotic Equipment Violations	0	0	0	0
Gambling - Betting/Wagering		0	0	0
Gambling - Operating/Promoting		0	0	0
Gambling - Equipment Violations		0	0	0
Gambling - Sports Tampering		0	0	0
Pornography/Obscene Material		0	0	0
Prostitution		0	0	0
Prostitution Assisting/Promoting		0	0	0
Weapon Law Violations	4	4	4	0
Total Group A Offenses	7	4	4	0
Total Group A Officiacs	'		7	



City of Dickson Park Ranger Office - 2012

2011 Population Estimate	N/A
Offense Overview	
Offense Total	0
Number Cleared	0
Percent Cleared	0.00 %
Group A Crimes per 100,000 population	N/A
Arrest Overview	
Total Arrests	0
Adult Arrests	0
Juvenile Arrests	0
Unknown Age	0
Arrests per 100,000 population	N/A
Average number offenses/incident	0.00

Domestic Violence Victims		
Offense	Reported	Cleared
Murder	0	0
Aggravated Assault	0	0
Simple Assault	0	0
Intimidation	0	0
Stalking	0	0
Forcible Rape	0	0
Forcible Sodomy	0	0
Sexual Assault W/Object	0	0
Forcible Fondling	0	0
Incest	0	0
Statutory Rape	0	0
Kidnapping/Abduction	0	0
Total	0	0

TIBRS Group B Arrests		
Offense	Adult	Juvenile
Bad Checks	0	0
Curfew/Vagrancy	0	0
Disorderly Conduct	0	o
DUI	0	o
Drunkenness	0	o
Family-Non Violent	0	0
Liquor Law Violations	0	o
Peeping Tom	0	0
Runaway	0	o
Trespass	0	o
All Other Offenses	0	0
Total Group B	0	0

	Offenses		Arrests	
TIBRS Group A Offenses	Reported	Cleared	Adult	Juvenile
Crimes Against Persons				
Murder	0	0	0	0
Negligent Manslaughter	0	0	0	0
Kidnapping/Abduction	0	0	0	0
Forcible Rape	0	0	0	0
Forcible Sodomy	0	0	0	0
Sexual Assault W/Object	0	0	0	0
Forcible Fondling	0	0	0	0
Incest	0	0	0	0
Statutory Rape	0	0	0	0
Aggravated Assault	0	0	0	0
Simple Assault	0	0	0	0
Intimidation	0	0	0	0
Stalking	0	0	0	0
Crimes Against Property				
Arson	0	0	0	0
Bribery	0	0	0	0
Burglary	0	0	0	0
Counterfeiting/Forgery	0	0	0	0
Destruction/Damage/Vandalism	0	0	0	0
Embezzlement	0	0	0	0
Extortion/Blackmail	0	0	0	0
Fraud - False Pretenses	0	0	0	0
Fraud - Credit Card/ATM	0	0	0	0
Fraud - Impersonation	0	0	0	0
Fraud - Welfare	0	0	0	0
Fraud - Wire	0	0	0	0
Motor Vehicle Theft	0	0	0	0
Robbery	0	0	0	0
Stolen Property Offenses	0	0	0	0
Theft - Pocket-picking	0	0	0	0
Theft - Purse Snatching	0	0	0	0
Theft - Shoplifting	0	0	0	0
Theft From Building	0	0	0	0
Theft From Coin Machine	0	0	0	0
Theft From Motor Vehicle	0	0	0	0
Theft of Motor Vehicle Parts	0	0	0	0
Theft - All Other Larceny	0	0	0	0
Crimes Against Society				
Drug/Narcotic Violations	0	0	0	0
Drug/Narcotic Equipment Violations	0	0	0	0
Gambling - Betting/Wagering	0	0	0	0
Gambling - Operating/Promoting	0	0	0	0
Gambling - Equipment Violations	0	0	0	0
Gambling - Sports Tampering	0	0	0	0
Pornography/Obscene Material		0	0	0
Prostitution		0	0	0
Prostitution Assisting/Promoting		0	0	0
Weapon Law Violations		0	0	0
Total Group A Offenses	0	0	0	0
	ľ			ı



Knoxville Metro Airport Authority - 2012

2011 Population Estimate	N/A
Offense Overview	
Offense Total	41
Number Cleared	11
Percent Cleared	26.83 %
Group A Crimes per 100,000 population	N/A
Arrest Overview	
Total Arrests	16
Adult Arrests	16
Juvenile Arrests	0
Unknown Age	0
Arrests per 100,000 population	N/A
Average number offenses/incident	1.03

Domestic Violence Victims		
Offense	Reported	Cleared
Murder	0	0
Aggravated Assault	0	0
Simple Assault	0	0
Intimidation	0	0
Stalking	0	0
Forcible Rape	0	0
Forcible Sodomy	0	0
Sexual Assault W/Object	0	0
Forcible Fondling	0	0
Incest	0	0
Statutory Rape	0	0
Kidnapping/Abduction	0	0
Total	0	0

TIBRS Group B Arrests		
Offense	Adult	Juvenile
Bad Checks	0	0
Curfew/Vagrancy	0	0
Disorderly Conduct	2	0
DUI	0	0
Drunkenness	3	0
Family-Non Violent	0	0
Liquor Law Violations	0	0
Peeping Tom	0	0
Runaway	0	0
Trespass	0	0
All Other Offenses	0	0
Total Group B	5	0

	Offenses		Arrests	
TIBRS Group A Offenses	Reported	Cleared	Adult	Juvenile
Crimes Against Persons				
Murder	0	0	0	0
Negligent Manslaughter	0	0	0	0
Kidnapping/Abduction	0	0	0	0
Forcible Rape	0	0	0	0
Forcible Sodomy	0	0	0	0
Sexual Assault W/Object	0	0	0	0
Forcible Fondling	0	0	0	0
Incest	0	0	0	0
Statutory Rape	0	0	0	0
Aggravated Assault	0	0	0	0
Simple Assault	0	0	0	0
Intimidation	1	0	0	0
Stalking	0	0	0	0
Crimes Against Property				
Arson	0	0	0	0
Bribery	0	0	0	0
Burglary	0	0	0	0
Counterfeiting/Forgery	0	0	0	0
Destruction/Damage/Vandalism	3	0	0	0
Embezzlement	0	0	0	0
Extortion/Blackmail	0	0	0	0
Fraud - False Pretenses	3	0	0	0
Fraud - Credit Card/ATM	0	0	0	0
Fraud - Impersonation	0	0	0	0
Fraud - Welfare	0	0	0	0
Fraud - Wire	0	0	0	0
Motor Vehicle Theft	0	0	0	0
Robbery	0	0	0	0
Stolen Property Offenses	0	0	0	0
Theft - Pocket-picking	0	0	0	0
Theft - Purse Snatching	0	0	0	0
Theft - Shoplifting	0	0	0	0
Theft From Building	10	0	0	0
Theft From Coin Machine	0	0	0	0
Theft From Motor Vehicle	4	0	0	0
Theft of Motor Vehicle Parts	0	0	0	0
Theft - All Other Larceny	7	0	0	0
Crimes Against Society	-			
Drug/Narcotic Violations	4	2	2	0
Drug/Narcotic Equipment Violations	0	0	0	0
Gambling - Betting/Wagering		0	0	0
Gambling - Detting/Wagering Gambling - Operating/Promoting		0	0	0
Gambling - Equipment Violations		0	0	0
Gambling - Sports Tampering		0	0	0
Pornography/Obscene Material		0	0	0
Prostitution		0	0	0
Prostitution Assisting/Promoting		0	0	0
Weapon Law Violations	9	9	9	0
Total Group A Offenses	41	11	11	0
Total Group A Offenses	41	11	11	ı u



Memphis Shelby County Airport Authority Police - 2012

2011 Population Estimate	N/A
Offense Overview	
Offense Total	194
Number Cleared	17
Percent Cleared	8.76 %
Group A Crimes per 100,000 population	N/A
Arrest Overview	
Total Arrests	26
Adult Arrests	26
Juvenile Arrests	0
Unknown Age	0
Arrests per 100,000 population	N/A
Average number offenses/incident	1.02

Domestic Violence Victims		
Offense	Reported	Cleared
Murder	0	0
Aggravated Assault	0	0
Simple Assault	2	0
Intimidation	1	0
Stalking	0	0
Forcible Rape	0	0
Forcible Sodomy	0	0
Sexual Assault W/Object	0	0
Forcible Fondling	0	0
Incest	0	0
Statutory Rape	0	0
Kidnapping/Abduction	0	0
Total	3	0

TIBRS Group B Arrests		
Offense	Adult	Juvenile
Bad Checks	0	0
Curfew/Vagrancy	0	0
Disorderly Conduct	2	0
DUI	3	0
Drunkenness	2	0
Family-Non Violent	0	0
Liquor Law Violations	0	0
Peeping Tom	0	0
Runaway	0	0
Trespass	2	0
All Other Offenses	0	0
Total Group B	9	0

	Offenses		Arrests	
TIBRS Group A Offenses	Reported	Cleared	Adult	Juvenile
Crimes Against Persons				
Murder	0	0	0	O
Negligent Manslaughter	0	0	0	O
Kidnapping/Abduction	0	0	0	O
Forcible Rape	0	0	0	C
Forcible Sodomy	0	0	0	c
Sexual Assault W/Object	0	0	0	c
Forcible Fondling	0	0	0	c
Incest	0	0	0	c
Statutory Rape	0	0	0	c
Aggravated Assault	1	0	0	c
Simple Assault	11	0	0	c
Intimidation	4	0	0	C
Stalking	0	0	0	c
Crimes Against Property				
Arson	0	0	0	C
Bribery	0	0	0	O
Burglary	0	0	0	C
Counterfeiting/Forgery	3	0	0	c
Destruction/Damage/Vandalism	16	0	0	c
Embezzlement	2	0	0	c
Extortion/Blackmail	0	0	0	c
Fraud - False Pretenses	1	0	0	c
Fraud - Credit Card/ATM	1	0	0	c
Fraud - Impersonation	1	0	0	O
Fraud - Welfare	0	0	0	c
Fraud - Wire	0	0	0	C
Motor Vehicle Theft	7	0	0	c
Robbery	1	0	0	c
Stolen Property Offenses	0	0	0	c
Theft - Pocket-picking	0	0	0	c
Theft - Purse Snatching	0	0	0	c
Theft - Shoplifting	2	0	0	C
Theft From Building	64	2	2	C
Theft From Coin Machine	0	0	0	c
Theft From Motor Vehicle	17	0	0	c
Theft of Motor Vehicle Parts	12	0	0	c
Theft - All Other Larceny	30	0	0	C
Crimes Against Society				
Drug/Narcotic Violations	9	4	5	C
Drug/Narcotic Equipment Violations	1	1	0	C
Gambling - Betting/Wagering	0	0	0	C
Gambling - Operating/Promoting	0	0	0	C
Gambling - Equipment Violations	0	0	0	C
Gambling - Sports Tampering	0	0	0	C
Pornography/Obscene Material	0	0	0	(
Prostitution	0	0	0	(
Prostitution Assisting/Promoting	0	0	0	(
Weapon Law Violations	11	10	10	(
Total Group A Offenses	194	17	17	(



Nashville Metro Airport Police Department - 2012

2011 Population Estimate	N/A
Offense Overview	
Offense Total	97
Number Cleared	65
Percent Cleared	67.01 %
Group A Crimes per 100,000 population	N/A
Arrest Overview	
Total Arrests	110
Adult Arrests	110
Juvenile Arrests	0
Unknown Age	0
Arrests per 100,000 population	N/A
Average number offenses/incident	1.00

Domestic Violence Victims		
Offense	Reported	Cleared
Murder	0	0
Aggravated Assault	0	0
Simple Assault	0	0
Intimidation	0	0
Stalking	0	0
Forcible Rape	0	0
Forcible Sodomy	0	0
Sexual Assault W/Object	0	0
Forcible Fondling	0	0
Incest	0	0
Statutory Rape	0	0
Kidnapping/Abduction	0	0
Total	0	0

TIBRS Group B Arrests		
Offense	Adult	Juvenile
Bad Checks	0	0
Curfew/Vagrancy	0	0
Disorderly Conduct	8	0
DUI	10	0
Drunkenness	13	0
Family-Non Violent	0	0
Liquor Law Violations	0	0
Peeping Tom	0	0
Runaway	0	0
Trespass	2	0
All Other Offenses	11	0
Total Group B	44	0

	Offenses		Arrests	
TIBRS Group A Offenses	Reported	Cleared	Adult	Juvenile
Crimes Against Persons				
Murder	0	0	0	0
Negligent Manslaughter	0	0	0	0
Kidnapping/Abduction	0	0	0	0
Forcible Rape	0	0	0	0
Forcible Sodomy	0	0	0	0
Sexual Assault W/Object	0	0	0	0
Forcible Fondling	0	0	0	0
Incest	0	0	0	0
Statutory Rape	0	0	0	0
Aggravated Assault	1	1	1	0
Simple Assault	3	2	2	0
Intimidation	0	0	0	0
Stalking	0	0	0	0
Crimes Against Property				
Arson	0	0	0	0
Bribery	0	0	0	0
Burglary	0	0	0	0
Counterfeiting/Forgery	1	0	0	0
Destruction/Damage/Vandalism	0	0	0	0
Embezzlement	0	0	0	0
Extortion/Blackmail	0	0	0	0
Fraud - False Pretenses	0	0	0	0
Fraud - Credit Card/ATM	0	0	0	0
Fraud - Impersonation	1	1	2	0
Fraud - Welfare	0	0	0	0
Fraud - Wire	0	0	0	0
Motor Vehicle Theft	9	0	0	0
Robbery	0	0	0	0
Stolen Property Offenses	0	0	0	0
Theft - Pocket-picking	0	0	0	0
Theft - Purse Snatching	0	0	0	0
Theft - Shoplifting	1	0	0	0
Theft From Building	18	2	2	0
Theft From Coin Machine	0	0	0	0
Theft From Motor Vehicle	1	1	1	0
Theft of Motor Vehicle Parts	3	0	0	0
Theft - All Other Larceny	1	0	0	0
Crimes Against Society				
Drug/Narcotic Violations	5	5	5	0
Drug/Narcotic Equipment Violations	4	4	4	0
Gambling - Betting/Wagering	0	0	0	0
Gambling - Operating/Promoting	0	0	0	0
Gambling - Equipment Violations	0	0	0	0
Gambling - Sports Tampering	0	0	0	0
Pornography/Obscene Material	0	0	0	0
Prostitution	0	0	0	0
Prostitution Assisting/Promoting		0	0	0
Weapon Law Violations	49	49	49	0
Total Group A Offenses	97	65	66	0



Nashville Metro Park Police - 2012

2011 Population Estimate	N/A
Offense Overview	
Offense Total	328
Number Cleared	24
Percent Cleared	7.32 %
Group A Crimes per 100,000 population	N/A
Arrest Overview	
Total Arrests	238
Adult Arrests	214
Juvenile Arrests	24
Unknown Age	0
Arrests per 100,000 population	N/A
Average number offenses/incident	1.49

Domestic Violence Victims		
Offense	Reported	Cleared
Murder	0	0
Aggravated Assault	0	0
Simple Assault	4	1
Intimidation	0	0
Stalking	0	0
Forcible Rape	0	0
Forcible Sodomy	0	0
Sexual Assault W/Object	0	0
Forcible Fondling	0	0
Incest	0	0
Statutory Rape	1	0
Kidnapping/Abduction	0	0
Total	5	1

TIBRS Group B Arrests		
Offense	Adult	Juvenile
Bad Checks	0	0
Curfew/Vagrancy	0	1
Disorderly Conduct	5	1
DUI	13	0
Drunkenness	17	0
Family-Non Violent	0	0
Liquor Law Violations	0	0
Peeping Tom	0	0
Runaway	0	0
Trespass	17	0
All Other Offenses	142	1
Total Group B	194	3

	Offenses		Arrests	
TIBRS Group A Offenses	Reported	Cleared	Adult	Juvenile
Crimes Against Persons				
Murder	0	0	0	0
Negligent Manslaughter	0	0	0	0
Kidnapping/Abduction	0	0	0	0
Forcible Rape	0	0	0	0
Forcible Sodomy	0	0	0	0
Sexual Assault W/Object	0	0	0	0
Forcible Fondling	0	0	0	0
Incest	0	0	0	0
Statutory Rape	1	0	0	0
Aggravated Assault	3	0	1	1
Simple Assault	18	1	0	0
Intimidation	5	1	0	1
Stalking	0	0	0	0
Crimes Against Property				
Arson	0	0	0	0
Bribery	0	0	0	0
Burglary	3	0	0	0
Counterfeiting/Forgery	0	0	0	0
Destruction/Damage/Vandalism	129	0	0	0
Embezzlement	0	0	0	0
Extortion/Blackmail	0	0	0	0
Fraud - False Pretenses	0	0	0	0
Fraud - Credit Card/ATM	0	0	0	0
Fraud - Impersonation	0	0	0	0
Fraud - Welfare	0	0	0	0
Fraud - Wire	0	0	0	0
Motor Vehicle Theft	3	0	0	0
Robbery	6	1	0	2
Stolen Property Offenses	0	0	0	0
Theft - Pocket-picking	0	0	0	0
Theft - Purse Snatching	0	0	0	0
Theft - Shoplifting	0	0	0	0
Theft From Building	9	0	0	0
Theft From Coin Machine	0	0	0	0
Theft From Motor Vehicle	112	0	0	0
Theft of Motor Vehicle Parts	2	0	0	0
Theft - All Other Larceny	12	0	0	0
Crimes Against Society				
Drug/Narcotic Violations	17	15	16	12
Drug/Narcotic Equipment Violations	6	5	2	3
Gambling - Betting/Wagering	0	0	0	0
Gambling - Operating/Promoting	0	0	0	0
Gambling - Equipment Violations	0	0	0	0
Gambling - Sports Tampering	0	0	0	0
Pornography/Obscene Material		0	0	0
Prostitution	0	0	0	0
Prostitution Assisting/Promoting		0	0	0
Weapon Law Violations	1	1	1	2
Total Group A Offenses	328	24	20	21



Smyrna/Rutherford Co. Airport Authority - 2012

2011 Population Estimate	N/A
Offense Overview	
Offense Total	1
Number Cleared	1
Percent Cleared	100.00 %
Group A Crimes per 100,000 population	N/A
Arrest Overview	
Total Arrests	0
Adult Arrests	0
Juvenile Arrests	0
Unknown Age	0
Arrests per 100,000 population	N/A
Average number offenses/incident	1.00

Domestic Violence Victims		
Offense	Reported	Cleared
Murder	0	0
Aggravated Assault	0	0
Simple Assault	0	0
Intimidation	0	0
Stalking	0	0
Forcible Rape	0	0
Forcible Sodomy	0	0
Sexual Assault W/Object	0	0
Forcible Fondling	0	0
Incest	0	0
Statutory Rape	0	0
Kidnapping/Abduction	0	0
Total	0	0

TIBRS Group B Arrests		
Offense	Adult	Juvenile
Bad Checks	0	0
Curfew/Vagrancy	0	0
Disorderly Conduct	0	0
DUI	0	0
Drunkenness	0	0
Family-Non Violent	0	0
Liquor Law Violations	0	0
Peeping Tom	0	0
Runaway	0	0
Trespass	0	0
All Other Offenses	0	0
Total Group B	0	0

	Offenses		Arrests	
TIBRS Group A Offenses	Reported	Cleared	Adult	Juvenile
Crimes Against Persons				
Murder	0	0	0	0
Negligent Manslaughter	0	0	0	0
Kidnapping/Abduction	0	0	0	0
Forcible Rape	0	0	0	0
Forcible Sodomy	0	0	0	0
Sexual Assault W/Object	0	0	0	0
Forcible Fondling	0	0	0	0
Incest	0	0	0	0
Statutory Rape	0	0	0	0
Aggravated Assault	0	0	0	0
Simple Assault	0	0	0	0
Intimidation	0	0	0	0
Stalking	0	0	0	0
Crimes Against Property				
Arson	0	0	0	0
Bribery	0	0	0	0
Burglary	0	0	0	0
Counterfeiting/Forgery	0	0	0	0
Destruction/Damage/Vandalism	0	0	0	0
Embezzlement	0	0	0	0
Extortion/Blackmail	0	0	0	0
Fraud - False Pretenses	0	0	0	0
Fraud - Credit Card/ATM	0	0	0	0
Fraud - Impersonation	0	0	0	0
Fraud - Welfare	0	0	0	0
Fraud - Wire	0	0	0	0
Motor Vehicle Theft	0	0	0	0
Robbery	0	0	0	0
Stolen Property Offenses	0	0	0	0
Theft - Pocket-picking	0	0	0	0
Theft - Purse Snatching	0	0	0	0
Theft - Shoplifting	0	0	0	0
Theft From Building	1	1	0	0
Theft From Coin Machine	0	0	0	0
Theft From Motor Vehicle	0	0	0	0
Theft of Motor Vehicle Parts	0	0	0	0
Theft - All Other Larceny	0	0	0	0
Crimes Against Society				
Drug/Narcotic Violations	0	0	0	0
Drug/Narcotic Equipment Violations	0	0	0	0
Gambling - Betting/Wagering	0	0	0	0
Gambling - Operating/Promoting	0	0	0	0
Gambling - Equipment Violations	0	0	0	0
Gambling - Sports Tampering	0	0	0	0
Pornography/Obscene Material	0	0	0	0
Prostitution	0	0	0	0
Prostitution Assisting/Promoting	0	0	0	0
Weapon Law Violations	0	0	0	0
Total Group A Offenses	1	1	0	0



Tri-Cities Airport Public Safety Department - 2012


2011 Population Estimate	N/A
Offense Overview	
Offense Total	0
Number Cleared	0
Percent Cleared	0.00 %
Group A Crimes per 100,000 population	N/A
Arrest Overview	
Total Arrests	0
Adult Arrests	0
Juvenile Arrests	0
Unknown Age	0
Arrests per 100,000 population	N/A
Average number offenses/incident	0.00

Domestic Violence Victims		
Offense	Reported	Cleared
Murder	0	0
Aggravated Assault	0	0
Simple Assault	0	0
Intimidation	0	0
Stalking	0	0
Forcible Rape	0	0
Forcible Sodomy	0	0
Sexual Assault W/Object	0	0
Forcible Fondling	0	0
Incest	0	0
Statutory Rape	0	0
Kidnapping/Abduction	0	0
Total	0	0

TIBRS Group B Arrests		
Offense	Adult	Juvenile
Bad Checks	0	0
Curfew/Vagrancy	0	0
Disorderly Conduct	0	o
DUI	0	o
Drunkenness	0	o
Family-Non Violent	0	0
Liquor Law Violations	0	o
Peeping Tom	0	0
Runaway	0	o
Trespass	0	o
All Other Offenses	0	0
Total Group B	0	0

	Offer	nses	Arre	ests
TIBRS Group A Offenses	Reported	Cleared	Adult	Juvenile
Crimes Against Persons				
Murder	0	0	0	0
Negligent Manslaughter	0	0	0	0
Kidnapping/Abduction	0	0	0	0
Forcible Rape	0	0	0	0
Forcible Sodomy	0	0	0	0
Sexual Assault W/Object	0	0	0	0
Forcible Fondling	0	0	0	0
Incest	0	0	0	0
Statutory Rape	0	0	0	0
Aggravated Assault	0	0	0	0
Simple Assault	0	0	0	0
Intimidation	0	0	0	0
Stalking	0	0	0	0
Crimes Against Property				
Arson	0	0	0	0
Bribery	0	0	0	0
Burglary	0	0	0	0
Counterfeiting/Forgery	0	0	0	0
Destruction/Damage/Vandalism	0	0	0	0
Embezzlement	0	0	0	0
Extortion/Blackmail	0	0	0	0
Fraud - False Pretenses	0	0	0	0
Fraud - Credit Card/ATM	0	0	0	0
Fraud - Impersonation	0	0	0	0
Fraud - Welfare	0	0	0	0
Fraud - Wire	0	0	0	0
Motor Vehicle Theft	0	0	0	0
Robbery	0	0	0	0
Stolen Property Offenses	0	0	0	0
Theft - Pocket-picking	0	0	0	0
Theft - Purse Snatching	0	0	0	0
Theft - Shoplifting	0	0	0	0
Theft From Building	0	0	0	0
Theft From Coin Machine	0	0	0	0
Theft From Motor Vehicle	0	0	0	0
Theft of Motor Vehicle Parts	0	0	0	0
Theft - All Other Larceny	0	0	0	0
Crimes Against Society				
Drug/Narcotic Violations	0	0	0	0
Drug/Narcotic Equipment Violations	0	0	0	0
Gambling - Betting/Wagering	0	0	0	0
Gambling - Operating/Promoting	0	0	0	0
Gambling - Equipment Violations	0	0	0	0
Gambling - Sports Tampering	0	0	0	0
Pornography/Obscene Material	0	0	0	C
Prostitution	0	0	0	0
Prostitution Assisting/Promoting	0	0	0	C
Weapon Law Violations	0	0	0	0
Total Group A Offenses	0	0	0	0





TASK FORCES

2011 Population Estimate	N/A
Offense Overview	
Offense Total	23
Number Cleared	23
Percent Cleared	100.00 %
Group A Crimes per 100,000 population	N/A
Arrest Overview	
Total Arrests	33
Adult Arrests	33
Juvenile Arrests	0
Unknown Age	0
Arrests per 100,000 population	N/A
Average number offenses/incident	1.00

Domestic Violence Victims		
Offense	Reported	Cleared
Murder	0	0
Aggravated Assault	0	0
Simple Assault	0	0
Intimidation	0	0
Stalking	0	0
Forcible Rape	0	0
Forcible Sodomy	0	0
Sexual Assault W/Object	0	0
Forcible Fondling	0	0
Incest	0	0
Statutory Rape	0	0
Kidnapping/Abduction	0	0
Total	0	0

TIBRS Group B Arrests		
Offense	Adult	Juvenile
Bad Checks	0	0
Curfew/Vagrancy	0	0
Disorderly Conduct	0	0
DUI	0	0
Drunkenness	0	0
Family-Non Violent	0	0
Liquor Law Violations	0	0
Peeping Tom	0	0
Runaway	0	0
Trespass	0	0
All Other Offenses	0	0
Total Group B	0	0

	Offenses		Arrests	
TIBRS Group A Offenses	Reported	Cleared	Adult	Juvenile
Crimes Against Persons				
Murder	0	0	0	0
Negligent Manslaughter	0	0	0	0
Kidnapping/Abduction	0	0	0	0
Forcible Rape	0	0	0	0
Forcible Sodomy	0	0	0	0
Sexual Assault W/Object	0	0	0	0
Forcible Fondling	0	0	0	0
Incest	0	0	0	0
Statutory Rape	0	0	0	0
Aggravated Assault	0	0	0	0
Simple Assault	0	0	0	0
Intimidation	0	0	0	0
Stalking	0	0	0	0
Crimes Against Property				
Arson	0	0	0	0
Bribery	0	0	0	0
Burglary	0	0	0	0
Counterfeiting/Forgery	0	0	0	0
Destruction/Damage/Vandalism	0	0	0	0
Embezzlement	0	0	0	0
Extortion/Blackmail	0	0	0	0
Fraud - False Pretenses	0	0	0	0
Fraud - Credit Card/ATM	0	0	0	0
Fraud - Impersonation	0	0	0	0
Fraud - Welfare	0	0	0	0
Fraud - Wire	0	0	0	0
Motor Vehicle Theft	0	0	0	0
Robbery	0	0	0	0
Stolen Property Offenses	0	0	0	0
Theft - Pocket-picking	0	0	0	0
Theft - Purse Snatching	0	0	0	0
Theft - Shoplifting	0	0	0	0
Theft From Building	0	0	0	0
Theft From Coin Machine	0	0	0	0
Theft From Motor Vehicle	0	0	0	0
Theft of Motor Vehicle Parts	0	0	0	0
Theft - All Other Larceny	0	0	0	0
Crimes Against Society				
Drug/Narcotic Violations	21	21	30	0
Drug/Narcotic Equipment Violations	1	1	2	0
Gambling - Betting/Wagering	0	0	0	0
Gambling - Operating/Promoting	0	0	0	0
Gambling - Equipment Violations	0	0	0	0
Gambling - Sports Tampering	0	0	0	0
Pornography/Obscene Material		0	0	0
Prostitution	0	0	0	0
Prostitution Assisting/Promoting		0	0	0
Weapon Law Violations	1	1	1	0
Total Group A Offenses	23	23	33	0
Total Ordap A Officiaco		23	55	ı "



2011 Population Estimate	N/A
Offense Overview	
Offense Total	41
Number Cleared	27
Percent Cleared	65.85 %
Group A Crimes per 100,000 population	N/A
Arrest Overview	
Total Arrests	8
Adult Arrests	8
Juvenile Arrests	0
Unknown Age	0
Arrests per 100,000 population	N/A
Average number offenses/incident	1.24

Domestic Violence Victims		
Offense	Reported	Cleared
Murder	0	0
Aggravated Assault	0	0
Simple Assault	0	0
Intimidation	0	0
Stalking	0	0
Forcible Rape	0	0
Forcible Sodomy	0	0
Sexual Assault W/Object	0	0
Forcible Fondling	0	0
Incest	0	0
Statutory Rape	0	0
Kidnapping/Abduction	0	0
Total	0	0

TIBRS Group B Arrests		
Offense	Adult	Juvenile
Bad Checks	0	0
Curfew/Vagrancy	0	0
Disorderly Conduct	0	o
DUI	0	o
Drunkenness	0	o
Family-Non Violent	0	0
Liquor Law Violations	0	o
Peeping Tom	0	0
Runaway	0	o
Trespass	0	o
All Other Offenses	0	0
Total Group B	0	0

	Offenses		Arrests	
TIBRS Group A Offenses	Reported	Cleared	Adult	Juvenile
Crimes Against Persons				
Murder	0	0	0	0
Negligent Manslaughter	0	0	0	0
Kidnapping/Abduction	0	0	0	0
Forcible Rape	0	0	0	0
Forcible Sodomy	0	0	0	0
Sexual Assault W/Object	0	0	0	0
Forcible Fondling	0	0	0	0
Incest	0	0	0	0
Statutory Rape	0	0	0	0
Aggravated Assault	0	0	0	0
Simple Assault	0	0	0	0
Intimidation	0	0	0	0
Stalking	0	0	0	0
Crimes Against Property				
Arson	0	0	0	0
Bribery	0	0	0	0
Burglary	0	0	0	0
Counterfeiting/Forgery	0	0	0	0
Destruction/Damage/Vandalism	0	0	0	0
Embezzlement	0	0	0	0
Extortion/Blackmail	0	0	0	0
Fraud - False Pretenses	0	0	0	0
Fraud - Credit Card/ATM	0	0	0	0
Fraud - Impersonation		0	0	0
Fraud - Welfare		0	0	0
Fraud - Wire		0	0	0
Motor Vehicle Theft		0	0	0
Robbery		0	0	0
Stolen Property Offenses		0	0	0
Theft - Pocket-picking		0	0	0
Theft - Purse Snatching		0	0	0
Theft - Shoplifting		0	0	0
Theft From Building		0	0	0
Theft From Coin Machine		0	0	0
Theft From Motor Vehicle		0	0	0
Theft of Motor Vehicle Parts		0	0	
Theft - All Other Larceny		0	0	0
Crimes Against Society	o o	O O	Ů.	0
Drug/Narcotic Violations	33	19	8	0
Drug/Narcotic Equipment Violations	6	6	0	0
Gambling - Betting/Wagering		0	0	
Gambling - Detting/Wagering Gambling - Operating/Promoting		0	0	0
Gambling - Equipment Violations		0	0	0
Gambling - Sports Tampering		0	0	0
			0	
Pornography/Obscene Material Prostitution		0	0	0
		_		
Prostitution Assisting/Promoting	0	0	0	0
Weapon Law Violations	2 41		0 8	0 0
Total Group A Offenses	41	27	8	"



2011 Population Estimate	N/A
Offense Overview	
Offense Total	46
Number Cleared	8
Percent Cleared	17.39 %
Group A Crimes per 100,000 population	N/A
Arrest Overview	
Total Arrests	10
Adult Arrests	10
Juvenile Arrests	0
Unknown Age	0
Arrests per 100,000 population	N/A
Average number offenses/incident	1.00

Domestic Violence Victims		
Offense	Reported	Cleared
Murder	0	0
Aggravated Assault	0	0
Simple Assault	0	0
Intimidation	0	0
Stalking	0	0
Forcible Rape	0	0
Forcible Sodomy	0	0
Sexual Assault W/Object	0	0
Forcible Fondling	0	0
Incest	0	0
Statutory Rape	0	0
Kidnapping/Abduction	0	0
Total	0	0

TIBRS Group B Arrests		
Offense	Adult	Juvenile
Bad Checks	0	0
Curfew/Vagrancy	0	0
Disorderly Conduct	0	0
DUI	0	0
Drunkenness	0	0
Family-Non Violent	0	0
Liquor Law Violations	0	0
Peeping Tom	0	0
Runaway	0	0
Trespass	0	0
All Other Offenses	0	0
Total Group B	0	0

	Offenses		Arrests	
TIBRS Group A Offenses	Reported	Cleared	Adult	Juvenile
Crimes Against Persons				
Murder	0	0	0	0
Negligent Manslaughter	0	0	0	0
Kidnapping/Abduction	0	0	0	0
Forcible Rape	0	0	0	0
Forcible Sodomy	0	0	0	0
Sexual Assault W/Object	0	0	0	0
Forcible Fondling	0	0	0	0
Incest	0	0	0	0
Statutory Rape	0	0	0	0
Aggravated Assault	0	0	0	0
Simple Assault	0	0	0	0
Intimidation	0	0	0	0
Stalking	0	0	0	0
Crimes Against Property				
Arson	0	0	0	0
Bribery	0	0	0	0
Burglary	0	0	0	0
Counterfeiting/Forgery	0	0	0	0
Destruction/Damage/Vandalism	0	0	0	0
Embezzlement	0	0	0	0
Extortion/Blackmail	0	0	0	0
Fraud - False Pretenses	0	0	0	0
Fraud - Credit Card/ATM	0	0	0	0
Fraud - Impersonation	0	0	0	0
Fraud - Welfare	0	0	0	0
Fraud - Wire	0	0	0	0
Motor Vehicle Theft	0	0	0	0
Robbery	0	0	0	0
Stolen Property Offenses	1	0	0	0
Theft - Pocket-picking	0	0	0	0
Theft - Purse Snatching	0	0	0	0
Theft - Shoplifting	0	0	0	0
Theft From Building	0	0	0	0
Theft From Coin Machine	0	0	0	0
Theft From Motor Vehicle	0	0	0	0
Theft of Motor Vehicle Parts	0	0	0	0
Theft - All Other Larceny	0	0	0	0
Crimes Against Society				
Drug/Narcotic Violations	45	8	10	0
Drug/Narcotic Equipment Violations	0	0	0	0
Gambling - Betting/Wagering	0	0	0	0
Gambling - Operating/Promoting	0	0	0	0
Gambling - Equipment Violations	0	0	0	0
Gambling - Sports Tampering	0	0	0	0
Pornography/Obscene Material	0	0	0	0
Prostitution	0	0	0	0
Prostitution Assisting/Promoting	0	0	0	0
Weapon Law Violations	0	0	0	0
Total Group A Offenses	46	8	10	0



2011 Population Estimate	N/A
Offense Overview	
Offense Total	257
Number Cleared	52
Percent Cleared	20.23 %
Group A Crimes per 100,000 population	N/A
Arrest Overview	
Total Arrests	49
Adult Arrests	49
Juvenile Arrests	0
Unknown Age	0
Arrests per 100,000 population	N/A
Average number offenses/incident	1.01

Domestic Violence Victims		
Offense	Reported	Cleared
Murder	0	0
Aggravated Assault	0	0
Simple Assault	0	0
Intimidation	0	0
Stalking	0	0
Forcible Rape	0	0
Forcible Sodomy	0	0
Sexual Assault W/Object	0	0
Forcible Fondling	0	0
Incest	0	0
Statutory Rape	0	0
Kidnapping/Abduction	0	0
Total	0	0

TIBRS Group B Arrests		
Offense	Adult	Juvenile
Bad Checks	0	0
Curfew/Vagrancy	0	0
Disorderly Conduct	0	0
DUI	0	0
Drunkenness	0	0
Family-Non Violent	0	0
Liquor Law Violations	0	0
Peeping Tom	0	0
Runaway	0	0
Trespass	0	0
All Other Offenses	0	0
Total Group B	0	0

	Offenses		Arrests	
TIBRS Group A Offenses	Reported	Cleared	Adult	Juvenile
Crimes Against Persons				
Murder	0	0	0	0
Negligent Manslaughter	0	0	0	0
Kidnapping/Abduction	0	0	0	0
Forcible Rape	0	0	0	0
Forcible Sodomy	0	0	0	0
Sexual Assault W/Object	0	0	0	0
Forcible Fondling	0	0	0	0
Incest	0	0	0	0
Statutory Rape	0	0	0	0
Aggravated Assault	0	0	0	0
Simple Assault	0	0	0	0
Intimidation	0	0	0	0
Stalking	0	0	0	0
Crimes Against Property				
Arson	0	0	0	0
Bribery	0	0	0	0
Burglary	0	0	0	0
Counterfeiting/Forgery	0	0	0	0
Destruction/Damage/Vandalism	0	0	0	0
Embezzlement	0	0	0	0
Extortion/Blackmail	0	0	0	0
Fraud - False Pretenses	0	0	0	0
Fraud - Credit Card/ATM	0	0	0	0
Fraud - Impersonation	0	0	0	0
Fraud - Welfare	0	0	0	0
Fraud - Wire	0	0	0	0
Motor Vehicle Theft	0	0	0	0
Robbery	0	0	0	0
Stolen Property Offenses	0	0	0	0
Theft - Pocket-picking	0	0	0	0
Theft - Purse Snatching	0	0	0	0
Theft - Shoplifting	0	0	0	0
Theft From Building	0	0	0	0
Theft From Coin Machine	0	0	0	0
Theft From Motor Vehicle	0	0	0	0
Theft of Motor Vehicle Parts	0	0	0	0
Theft - All Other Larceny	2	1	1	0
Crimes Against Society	_	'	•	o o
Drug/Narcotic Violations	253	50	47	0
"				1
Drug/Narcotic Equipment Violations	2	1	1	0
Gambling - Betting/Wagering	1	0	0	0
Gambling - Operating/Promoting	0	0	0	0
Gambling - Equipment Violations	0	0	0	0
Gambling - Sports Tampering	0	0	0	0
Pornography/Obscene Material Prostitution	0	0	0	0
	0	0	0	0
Prostitution Assisting/Promoting	0	0	0	0
Weapon Law Violations	0	0	0	0
Total Group A Offenses	257	52	49	0



2011 Population Estimate	N/A
Offense Overview	
Offense Total	558
Number Cleared	325
Percent Cleared	58.24 %
Group A Crimes per 100,000 population	N/A
Arrest Overview	
Total Arrests	290
Adult Arrests	288
Juvenile Arrests	2
Unknown Age	0
Arrests per 100,000 population	N/A
Average number offenses/incident	1.23

Domestic Violence Victims		
Offense	Reported	Cleared
Murder	0	0
Aggravated Assault	0	0
Simple Assault	0	0
Intimidation	0	0
Stalking	0	0
Forcible Rape	0	0
Forcible Sodomy	0	0
Sexual Assault W/Object	0	0
Forcible Fondling	0	0
Incest	0	0
Statutory Rape	0	0
Kidnapping/Abduction	0	0
Total	0	0

TIBRS Group B Arrests		
Offense	Adult	Juvenile
Bad Checks	0	0
Curfew/Vagrancy	0	0
Disorderly Conduct	0	0
DUI	0	0
Drunkenness	0	0
Family-Non Violent	0	0
Liquor Law Violations	3	0
Peeping Tom	0	0
Runaway	0	0
Trespass	0	0
All Other Offenses	0	0
Total Group B	3	0

	Offenses		Arrests	
TIBRS Group A Offenses	Reported	Cleared	Adult	Juvenile
Crimes Against Persons				
Murder	0	0	0	0
Negligent Manslaughter	0	0	0	0
Kidnapping/Abduction	0	0	0	0
Forcible Rape	0	0	0	0
Forcible Sodomy	0	0	0	0
Sexual Assault W/Object	0	0	0	0
Forcible Fondling	0	0	0	0
Incest	0	0	0	0
Statutory Rape	0	0	0	0
Aggravated Assault	0	0	0	0
Simple Assault	0	0	0	0
Intimidation	0	0	0	0
Stalking	0	0	0	0
Crimes Against Property				
Arson	0	0	0	0
Bribery	0	0	0	0
Burglary	1	1	0	0
Counterfeiting/Forgery	1	0	0	0
Destruction/Damage/Vandalism	0	0	0	0
Embezzlement	0	0	0	0
Extortion/Blackmail	0	0	0	0
Fraud - False Pretenses	80	29	26	0
Fraud - Credit Card/ATM	0	0	0	0
Fraud - Impersonation	10	10	1	0
Fraud - Welfare	5	2	0	0
Fraud - Wire	0	0	0	0
Motor Vehicle Theft	0	0	0	0
Robbery	0	0	0	0
Stolen Property Offenses	2	1	0	0
Theft - Pocket-picking	0	0	0	0
Theft - Purse Snatching	0	0	0	0
Theft - Shoplifting	0	0	0	0
Theft From Building	0	0	0	0
Theft From Coin Machine	0	0	0	0
Theft From Motor Vehicle	0	0	0	0
Theft of Motor Vehicle Parts	0	0	0	0
Theft - All Other Larceny	1	0	0	0
Crimes Against Society				
Drug/Narcotic Violations	287	153	149	2
Drug/Narcotic Equipment Violations	160	122	107	0
Gambling - Betting/Wagering	0	0	0	0
Gambling - Operating/Promoting	1	1	0	0
Gambling - Equipment Violations	0	0	0	0
Gambling - Sports Tampering	0	0	0	0
Pornography/Obscene Material	0	0	0	0
Prostitution	0	0	0	0
Prostitution Assisting/Promoting	0	0	0	0
Weapon Law Violations	10	6	2	0
Total Group A Offenses	558	325	285	2
27-511011065	l SSS	020	200	· ~



2011 Population Estimate	N/A
Offense Overview	
Offense Total	73
Number Cleared	1
Percent Cleared	1.37 %
Group A Crimes per 100,000 population	N/A
Arrest Overview	
Total Arrests	2
Adult Arrests	2
Juvenile Arrests	0
Unknown Age	0
Arrests per 100,000 population	N/A
Average number offenses/incident	1.00

Domestic Violence Victims		
Offense	Reported	Cleared
Murder	0	0
Aggravated Assault	0	0
Simple Assault	0	0
Intimidation	0	0
Stalking	0	0
Forcible Rape	0	0
Forcible Sodomy	0	0
Sexual Assault W/Object	0	0
Forcible Fondling	0	0
Incest	0	0
Statutory Rape	0	0
Kidnapping/Abduction	0	0
Total	0	0

TIBRS Group B Arrests		
Offense	Adult	Juvenile
Bad Checks	0	0
Curfew/Vagrancy	0	0
Disorderly Conduct	0	0
DUI	1	0
Drunkenness	0	0
Family-Non Violent	0	0
Liquor Law Violations	0	0
Peeping Tom	0	0
Runaway	0	0
Trespass	0	0
All Other Offenses	0	0
Total Group B	1	0

	Offenses		Arrests	
TIBRS Group A Offenses	Reported	Cleared	Adult	Juvenile
Crimes Against Persons				
Murder	0	0	0	0
Negligent Manslaughter	0	0	0	0
Kidnapping/Abduction	0	0	0	0
Forcible Rape	0	0	0	0
Forcible Sodomy	0	0	0	0
Sexual Assault W/Object	0	0	0	0
Forcible Fondling	0	0	0	0
Incest	0	0	0	0
Statutory Rape	0	0	0	0
Aggravated Assault	0	0	0	0
Simple Assault	0	0	0	0
Intimidation	0	0	0	0
Stalking	0	0	0	0
Crimes Against Property				
Arson	0	0	0	0
Bribery	0	0	0	0
Burglary	0	0	0	0
Counterfeiting/Forgery	0	0	0	0
Destruction/Damage/Vandalism	0	0	0	0
Embezzlement	0	0	0	0
Extortion/Blackmail	0	0	0	0
Fraud - False Pretenses	0	0	0	0
Fraud - Credit Card/ATM	0	0	0	0
Fraud - Impersonation	0	0	0	0
Fraud - Welfare	0	0	0	0
Fraud - Wire	0	0	0	0
Motor Vehicle Theft	0	0	0	0
Robbery	0	0	0	0
Stolen Property Offenses	0	0	0	0
Theft - Pocket-picking	0	0	0	0
Theft - Purse Snatching	0	0	0	0
Theft - Shoplifting	0	0	0	0
Theft From Building	0	0	0	0
Theft From Coin Machine	0	0	0	0
Theft From Motor Vehicle	0	0	0	0
Theft of Motor Vehicle Parts	0	0	0	0
Theft - All Other Larceny	0	0	0	0
Crimes Against Society				
Drug/Narcotic Violations	73	1	1	0
Drug/Narcotic Equipment Violations	0	0	0	0
Gambling - Betting/Wagering	0	0	0	0
Gambling - Operating/Promoting	0	0	0	0
Gambling - Equipment Violations	0	0	0	0
Gambling - Sports Tampering	0	0	0	0
Pornography/Obscene Material	0	0	0	0
Prostitution	0	0	0	0
Prostitution Assisting/Promoting	0	0	0	0
Weapon Law Violations	0	0	0	0
Total Group A Offenses	73	1	1	0



2011 Population Estimate	N/A
Offense Overview	
Offense Total	65
Number Cleared	30
Percent Cleared	46.15 %
Group A Crimes per 100,000 population	N/A
Arrest Overview	
Total Arrests	38
Adult Arrests	38
Juvenile Arrests	0
Unknown Age	0
Arrests per 100,000 population	N/A
Average number offenses/incident	1.03

Domestic Violence Victims		
Offense	Reported	Cleared
Murder	0	0
Aggravated Assault	0	0
Simple Assault	0	0
Intimidation	0	0
Stalking	0	0
Forcible Rape	0	0
Forcible Sodomy	0	0
Sexual Assault W/Object	0	0
Forcible Fondling	0	0
Incest	0	0
Statutory Rape	0	0
Kidnapping/Abduction	0	0
Total	0	0

TIBRS Group B Arrests		
Offense	Adult	Juvenile
Bad Checks	0	0
Curfew/Vagrancy	0	0
Disorderly Conduct	0	o
DUI	0	o
Drunkenness	0	o
Family-Non Violent	0	0
Liquor Law Violations	0	0
Peeping Tom	0	0
Runaway	0	0
Trespass	0	0
All Other Offenses	0	0
Total Group B	0	0

	Offenses		Arrests	
TIBRS Group A Offenses	Reported	Cleared	Adult	Juvenile
Crimes Against Persons				
Murder	0	0	0	0
Negligent Manslaughter	0	0	0	0
Kidnapping/Abduction	0	0	0	0
Forcible Rape	0	0	0	0
Forcible Sodomy	0	0	0	0
Sexual Assault W/Object	0	0	0	0
Forcible Fondling	0	0	0	0
Incest	0	0	0	0
Statutory Rape	0	0	0	0
Aggravated Assault	0	0	0	0
Simple Assault	0	0	0	0
Intimidation	0	0	0	0
Stalking	0	0	0	0
Crimes Against Property				
Arson	0	0	0	0
Bribery	0	0	0	0
Burglary	0	0	0	0
Counterfeiting/Forgery	0	0	0	0
Destruction/Damage/Vandalism	0	0	0	0
Embezzlement	0	0	0	0
Extortion/Blackmail	0	0	0	0
Fraud - False Pretenses	0	0	0	0
Fraud - Credit Card/ATM	0	0	0	0
Fraud - Impersonation	0	0	0	0
Fraud - Welfare	0	0	0	0
Fraud - Wire	0	0	0	0
Motor Vehicle Theft	0	0	0	0
Robbery	0	0	0	0
Stolen Property Offenses	0	0	0	0
Theft - Pocket-picking	0	0	0	0
Theft - Purse Snatching	0	0	0	0
Theft - Shoplifting	0	0	0	0
Theft From Building	0	0	0	0
Theft From Coin Machine	0	0	0	0
Theft From Motor Vehicle	0	0	0	0
Theft of Motor Vehicle Parts	0	0	0	0
Theft - All Other Larceny	0	0	0	0
Crimes Against Society				
Drug/Narcotic Violations	62	28	36	0
Drug/Narcotic Equipment Violations	2	2	2	0
Gambling - Betting/Wagering	0	0	0	0
Gambling - Operating/Promoting	0	0	0	0
Gambling - Equipment Violations	0	0	0	0
Gambling - Sports Tampering	0	0	0	0
Pornography/Obscene Material	0	0	0	0
Prostitution	0	0	0	0
Prostitution Assisting/Promoting	0	0	0	0
Weapon Law Violations	1	0	0	0
Total Group A Offenses	65	30	38	0



2011 Population Estimate	N/A
Offense Overview	
Offense Total	174
Number Cleared	120
Percent Cleared	68.97 %
Group A Crimes per 100,000 population	N/A
Arrest Overview	
Total Arrests	119
Adult Arrests	119
Juvenile Arrests	0
Unknown Age	0
Arrests per 100,000 population	N/A
Average number offenses/incident	1.21

Domestic Violence Victims		
Offense	Reported	Cleared
Murder	0	0
Aggravated Assault	0	0
Simple Assault	1	1
Intimidation	0	0
Stalking	0	0
Forcible Rape	0	0
Forcible Sodomy	0	0
Sexual Assault W/Object	0	0
Forcible Fondling	0	0
Incest	0	0
Statutory Rape	0	0
Kidnapping/Abduction	0	0
Total	1	1

TIBRS Group B Arrests		
Offense	Adult	Juvenile
Bad Checks	0	0
Curfew/Vagrancy	0	0
Disorderly Conduct	0	0
DUI	1	0
Drunkenness	0	0
Family-Non Violent	0	0
Liquor Law Violations	0	0
Peeping Tom	0	0
Runaway	0	0
Trespass	0	0
All Other Offenses	0	0
Total Group B	1	0

	Offenses		Arre	Arrests	
TIBRS Group A Offenses	Reported	Cleared	Adult	Juvenile	
Crimes Against Persons					
Murder	0	0	0	0	
Negligent Manslaughter	0	0	0	0	
Kidnapping/Abduction	0	0	0	0	
Forcible Rape	0	0	0	0	
Forcible Sodomy	0	0	0	0	
Sexual Assault W/Object	0	0	0	0	
Forcible Fondling	0	0	0	0	
Incest	0	0	0	0	
Statutory Rape	0	0	0	0	
Aggravated Assault	0	0	0	0	
Simple Assault	1	1	1	0	
Intimidation	0	0	0	0	
Stalking		0	0	0	
Crimes Against Property					
Arson	0	0	0	0	
Bribery		0	0	0	
Burglary		0	0		
Counterfeiting/Forgery		1	0	0	
Destruction/Damage/Vandalism		0	0		
Embezzlement		0	0		
Extortion/Blackmail		0	0		
Fraud - False Pretenses		0	0		
Fraud - Credit Card/ATM		0	0		
Fraud - Impersonation	6	6	6		
Fraud - Welfare		0	0		
Fraud - Wire		0	0		
Motor Vehicle Theft		0	0		
	0 0	0	0	0	
Robbery Stolen Property Offenses					
, ,	0	0	0	0	
Theft - Pocket-picking Theft - Purse Snatching	0 0	0	0	0	
_		0	0	0	
Theft - Shoplifting	0			0	
Theft From Building Theft From Coin Machine	0	0	0	0	
Theft From Motor Vehicle	0	0	0	0	
	0	0	0	0	
Theft All Other Lerenny	0	0	0	0	
Theft - All Other Larceny Crimes Against Society			0	0	
Drug/Narcotic Violations	123	77	89	0	
Drug/Narcotic Equipment Violations Cambling Retting/Magazing	35		17	0	
Gambling - Betting/Wagering	0	0	0	0	
Gambling - Operating/Promoting	0	0	0	0	
Gambling - Equipment Violations	0		0	0	
Gambling - Sports Tampering	0	0	0	0	
Pornography/Obscene Material	0	0	0	0	
Prostitution	0	0	0	0	
Prostitution Assisting/Promoting	0	0	0	0	
Weapon Law Violations	7	5	5	0	
Total Group A Offenses	174	120	118	0	



2011 Population Estimate	N/A
Offense Overview	
Offense Total	29
Number Cleared	11
Percent Cleared	37.93 %
Group A Crimes per 100,000 population	N/A
Arrest Overview	
Total Arrests	12
Adult Arrests	12
Juvenile Arrests	0
Unknown Age	0
Arrests per 100,000 population	N/A
Average number offenses/incident	1.26

Domestic Violence Victims		
Offense	Reported	Cleared
Murder	0	0
Aggravated Assault	0	0
Simple Assault	0	0
Intimidation	0	0
Stalking	0	0
Forcible Rape	0	0
Forcible Sodomy	0	0
Sexual Assault W/Object	0	0
Forcible Fondling	0	0
Incest	0	0
Statutory Rape	0	0
Kidnapping/Abduction	0	0
Total	0	0

TIBRS Group B Arrests		
Offense	Adult	Juvenile
Bad Checks	0	0
Curfew/Vagrancy	0	0
Disorderly Conduct	0	o
DUI	0	o
Drunkenness	0	o
Family-Non Violent	0	0
Liquor Law Violations	0	o
Peeping Tom	0	0
Runaway	0	0
Trespass	0	0
All Other Offenses	2	0
Total Group B	2	0

	Offenses		Arrests	
TIBRS Group A Offenses	Reported	Cleared	Adult	Juvenile
Crimes Against Persons				
Murder	0	0	0	0
Negligent Manslaughter	0	0	0	0
Kidnapping/Abduction	0	0	0	0
Forcible Rape	0	0	0	0
Forcible Sodomy	0	0	0	0
Sexual Assault W/Object	0	0	0	0
Forcible Fondling	0	0	0	0
Incest	0	0	0	0
Statutory Rape	0	0	0	0
Aggravated Assault	0	0	0	0
Simple Assault	0	0	0	0
Intimidation	0	0	0	0
Stalking	0	0	0	0
Crimes Against Property				
Arson	0	0	0	0
Bribery	0	0	0	0
Burglary	0	0	0	0
Counterfeiting/Forgery	1	1	0	0
Destruction/Damage/Vandalism	0	0	0	0
Embezzlement	0	0	0	0
Extortion/Blackmail	0	0	0	0
Fraud - False Pretenses	0	0	0	0
Fraud - Credit Card/ATM	0	0	0	0
Fraud - Impersonation	0	0	0	0
Fraud - Welfare	0	0	0	0
Fraud - Wire	0	0	0	0
Motor Vehicle Theft		0	0	0
Robbery		0	0	0
Stolen Property Offenses		1	2	0
Theft - Pocket-picking	0	0	0	0
Theft - Purse Snatching		0	0	0
Theft - Shoplifting	0	0	0	0
Theft From Building		0	0	0
Theft From Coin Machine		0	0	0
Theft From Motor Vehicle		0	0	0
Theft of Motor Vehicle Parts		0	0	0
Theft - All Other Larceny		0	0	0
Crimes Against Society	ŭ	o o	Ü	Ü
Drug/Narcotic Violations	20	5	7	0
Drug/Narcotic Equipment Violations	4	2	0	0
Gambling - Betting/Wagering	0	0	0	0
Gambling - Operating/Promoting		0	0	0
Gambling - Equipment Violations		0	0	0
Gambling - Sports Tampering		0	0	0
Pornography/Obscene Material		0	0	0
Prostitution		0	0	0
Prostitution Assisting/Promoting		0	0	
Weapon Law Violations	3	2	1	0
Total Group A Offenses	29	11	10	0
Total Group A Offenses	29	11	10	l ^u



2011 Population Estimate	N/A
Offense Overview	
Offense Total	0
Number Cleared	0
Percent Cleared	0.00 %
Group A Crimes per 100,000 population	N/A
Arrest Overview	
Total Arrests	0
Adult Arrests	0
Juvenile Arrests	0
Unknown Age	0
Arrests per 100,000 population	N/A
Average number offenses/incident	0.00

Domestic Violence Victims		
Offense	Reported	Cleared
Murder	0	0
Aggravated Assault	0	0
Simple Assault	0	0
Intimidation	0	0
Stalking	0	0
Forcible Rape	0	0
Forcible Sodomy	0	0
Sexual Assault W/Object	0	0
Forcible Fondling	0	0
Incest	0	0
Statutory Rape	0	0
Kidnapping/Abduction	0	0
Total	0	0

TIBRS Group B Arrests		
Offense	Adult	Juvenile
Bad Checks	0	0
Curfew/Vagrancy	0	0
Disorderly Conduct	0	0
DUI	0	0
Drunkenness	0	0
Family-Non Violent	0	0
Liquor Law Violations	0	0
Peeping Tom	0	0
Runaway	0	0
Trespass	0	0
All Other Offenses	0	0
Total Group B	0	0

	Offer	nses	Arrests		
TIBRS Group A Offenses	Reported	Cleared	Adult	Juvenile	
Crimes Against Persons					
Murder	0	0	0	0	
Negligent Manslaughter	0	0	0	0	
Kidnapping/Abduction	0	0	0	0	
Forcible Rape	0	0	0	0	
Forcible Sodomy	0	0	0	0	
Sexual Assault W/Object	0	0	0	0	
Forcible Fondling	0	0	0	0	
Incest	0	0	0	0	
Statutory Rape	0	0	0	0	
Aggravated Assault	0	0	0	0	
Simple Assault	0	0	0	0	
Intimidation	0	0	0	0	
Stalking	0	0	0	0	
Crimes Against Property					
Arson	0	0	0	0	
Bribery	0	0	0	0	
Burglary	0	0	0	0	
Counterfeiting/Forgery	0	0	0	0	
Destruction/Damage/Vandalism	0	0	0	0	
Embezzlement	0	0	0	0	
Extortion/Blackmail	0	0	0	0	
Fraud - False Pretenses	0	0	0	0	
Fraud - Credit Card/ATM	0	0	0	0	
Fraud - Impersonation	0	0	0	0	
Fraud - Welfare	0	0	0	0	
Fraud - Wire	0	0	0	0	
Motor Vehicle Theft	0	0	0	0	
Robbery	0	0	0	0	
Stolen Property Offenses	0	0	0	0	
Theft - Pocket-picking	0	0	0	0	
Theft - Purse Snatching	0	0	0	0	
Theft - Shoplifting	0	0	0	0	
Theft From Building	0	0	0	0	
Theft From Coin Machine	0	0	0	0	
Theft From Motor Vehicle	0	0	0	0	
Theft of Motor Vehicle Parts	0	0	0	0	
Theft - All Other Larceny	0	0	0	0	
Crimes Against Society					
Drug/Narcotic Violations	0	0	0	0	
Drug/Narcotic Equipment Violations	0	0	0	0	
Gambling - Betting/Wagering	0	0	0	0	
Gambling - Operating/Promoting	0	0	0	0	
Gambling - Equipment Violations	0	0	0	0	
Gambling - Sports Tampering	0	0	0	0	
Pornography/Obscene Material	0	0	0	0	
Prostitution	0	0	0	0	
Prostitution Assisting/Promoting	0	0	0	0	
Weapon Law Violations	0	0	0	0	
Total Group A Offenses	0	0	0	0	



2011 Population Estimate	N/A
Offense Overview	
Offense Total	7
Number Cleared	7
Percent Cleared	100.00 %
Group A Crimes per 100,000 population	N/A
Arrest Overview	
Total Arrests	8
Adult Arrests	8
Juvenile Arrests	0
Unknown Age	0
Arrests per 100,000 population	N/A
Average number offenses/incident	1.00

Domestic Violence Victims		
Offense	Reported	Cleared
Murder	0	0
Aggravated Assault	0	0
Simple Assault	0	0
Intimidation	0	0
Stalking	0	0
Forcible Rape	0	0
Forcible Sodomy	0	0
Sexual Assault W/Object	0	0
Forcible Fondling	0	0
Incest	0	0
Statutory Rape	0	0
Kidnapping/Abduction	0	0
Total	0	0

TIBRS Group B Arrests		
Offense	Adult	Juvenile
Bad Checks	0	0
Curfew/Vagrancy	0	0
Disorderly Conduct	0	0
DUI	0	0
Drunkenness	0	0
Family-Non Violent	0	0
Liquor Law Violations	0	0
Peeping Tom	0	0
Runaway	0	0
Trespass	0	0
All Other Offenses	0	0
Total Group B	0	0

	Offer	nses	Arre	ests
TIBRS Group A Offenses	Reported	Cleared	Adult	Juvenile
Crimes Against Persons				
Murder	0	0	0	0
Negligent Manslaughter	0	0	0	0
Kidnapping/Abduction	0	0	0	0
Forcible Rape	0	0	0	0
Forcible Sodomy	0	0	0	0
Sexual Assault W/Object	0	0	0	0
Forcible Fondling	0	0	0	0
Incest	0	0	0	0
Statutory Rape	0	0	0	0
Aggravated Assault	0	0	0	0
Simple Assault	0	0	0	0
Intimidation	0	0	0	0
Stalking	0	0	0	0
Crimes Against Property				
Arson	0	0	0	0
Bribery	0	0	0	0
Burglary		0	0	0
Counterfeiting/Forgery	0	0	0	0
Destruction/Damage/Vandalism	0	0	0	0
Embezzlement	0	0	0	0
Extortion/Blackmail	0	0	0	0
Fraud - False Pretenses	0	0	0	0
Fraud - Credit Card/ATM	0	0	0	0
Fraud - Impersonation	0	0	0	0
Fraud - Welfare	0	0	0	0
Fraud - Wire	0	0	0	0
Motor Vehicle Theft	0	0	0	0
Robbery	0	0	0	0
Stolen Property Offenses	0	0	0	0
Theft - Pocket-picking	0	0	0	0
Theft - Purse Snatching	0	0	0	0
Theft - Shoplifting	0	0	0	0
Theft From Building	0	0	0	
Theft From Coin Machine	0	0	0	0
Theft From Motor Vehicle		0	0	0
Theft of Motor Vehicle Parts	0	0	0	0
Theft - All Other Larceny	0	0	0	0
Crimes Against Society	Ü	Ü	Ü	o o
Drug/Narcotic Violations	7	7	8	0
Drug/Narcotic Equipment Violations	0	0	0	0
Gambling - Betting/Wagering	0	0	0	
Gambling - Operating/Promoting	0	0	0	0
Gambling - Equipment Violations	0	0	0	0
Gambling - Equipment Violations Gambling - Sports Tampering	0	0	0	0
Pornography/Obscene Material	0	0	0	0
Prostitution	0	0	0	0
Prostitution Assisting/Promoting	0	0	0	0
Weapon Law Violations	0	0	0	0
Total Group A Offenses	7	7	8	
Total Group A Offenses	I '	'	8	l d



2011 Population Estimate	N/A
Offense Overview	
Offense Total	158
Number Cleared	42
Percent Cleared	26.58 %
Group A Crimes per 100,000 population	N/A
Arrest Overview	
Total Arrests	38
Adult Arrests	38
Juvenile Arrests	0
Unknown Age	0
Arrests per 100,000 population	N/A
Average number offenses/incident	1.20

Domestic Violence Victims		
Offense	Reported	Cleared
Murder	0	0
Aggravated Assault	0	0
Simple Assault	0	0
Intimidation	0	0
Stalking	0	0
Forcible Rape	0	0
Forcible Sodomy	0	0
Sexual Assault W/Object	0	0
Forcible Fondling	0	0
Incest	0	0
Statutory Rape	0	0
Kidnapping/Abduction	0	0
Total	0	0

TIBRS Group B Arrests		
Offense	Adult	Juvenile
Bad Checks	0	0
Curfew/Vagrancy	0	0
Disorderly Conduct	0	o
DUI	0	o
Drunkenness	0	o
Family-Non Violent	0	0
Liquor Law Violations	0	o
Peeping Tom	0	0
Runaway	0	o
Trespass	0	o
All Other Offenses	0	0
Total Group B	0	0

	Offenses			Arrests	
TIBRS Group A Offenses	Reported	Cleared	Adult	Juvenile	
Crimes Against Persons					
Murder	0	0	0	0	
Negligent Manslaughter	0	0	0	o	
Kidnapping/Abduction	0	0	0	0	
Forcible Rape	0	0	0	o	
Forcible Sodomy	0	0	0	o	
Sexual Assault W/Object	0	0	0	o	
Forcible Fondling	0	0	0	o	
Incest	0	0	0	0	
Statutory Rape	0	0	0	o	
Aggravated Assault	0	0	0	o	
Simple Assault	0	0	0	o	
Intimidation	0	0	0	o	
Stalking	0	0	0	o	
Crimes Against Property					
Arson	0	0	0	0	
Bribery	0	О	0	0	
Burglary	0	0	0	o	
Counterfeiting/Forgery	0	0	0	o	
Destruction/Damage/Vandalism	0	0	0	o	
Embezzlement	0	0	0	o	
Extortion/Blackmail	0	0	0	o	
Fraud - False Pretenses	10	0	0	o	
Fraud - Credit Card/ATM	0	0	0	0	
Fraud - Impersonation	1	0	0	o	
Fraud - Welfare	0	0	0	o	
Fraud - Wire	0	0	0	o	
Motor Vehicle Theft	0	0	0	o	
Robbery	0	0	0	0	
Stolen Property Offenses	0	0	0	o	
Theft - Pocket-picking	0	0	0	o	
Theft - Purse Snatching	0	0	0	o	
Theft - Shoplifting	0	0	0	0	
Theft From Building	0	0	0	o	
Theft From Coin Machine	0	0	0	o	
Theft From Motor Vehicle	0	0	0	o	
Theft of Motor Vehicle Parts	0	0	0	o	
Theft - All Other Larceny	0	О	0	О	
Crimes Against Society					
Drug/Narcotic Violations	113	36	34	0	
Drug/Narcotic Equipment Violations	29	6	4	o	
Gambling - Betting/Wagering	0	0	0	o	
Gambling - Operating/Promoting	0	0	0	0	
Gambling - Equipment Violations	0	0	0	0	
Gambling - Sports Tampering	0	0	0	0	
Pornography/Obscene Material	0	О	0	0	
Prostitution	0	О	0	o	
Prostitution Assisting/Promoting	0	О	0	0	
Weapon Law Violations	5	0	0	0	
Total Group A Offenses	158	42	38	0	



2011 Population Estimate	N/A
Offense Overview	
Offense Total	397
Number Cleared	247
Percent Cleared	62.22 %
Group A Crimes per 100,000 population	N/A
Arrest Overview	
Total Arrests	282
Adult Arrests	280
Juvenile Arrests	2
Unknown Age	0
Arrests per 100,000 population	N/A
Average number offenses/incident	1.14

Domestic Violence Victims		
Offense	Reported	Cleared
Murder	0	0
Aggravated Assault	0	0
Simple Assault	0	0
Intimidation	0	0
Stalking	0	0
Forcible Rape	0	0
Forcible Sodomy	0	0
Sexual Assault W/Object	0	0
Forcible Fondling	0	0
Incest	0	0
Statutory Rape	0	0
Kidnapping/Abduction	0	0
Total	0	0

TIBRS Group B Arrests		
Offense	Adult	Juvenile
Bad Checks	0	0
Curfew/Vagrancy	0	0
Disorderly Conduct	0	0
DUI	0	0
Drunkenness	0	0
Family-Non Violent	0	0
Liquor Law Violations	0	0
Peeping Tom	0	0
Runaway	0	0
Trespass	0	0
All Other Offenses	0	0
Total Group B	0	0

	Offenses		Arrests	
TIBRS Group A Offenses	Reported	Cleared	Adult	Juvenile
Crimes Against Persons				
Murder	0	0	0	0
Negligent Manslaughter	0	0	0	0
Kidnapping/Abduction	0	0	0	0
Forcible Rape	0	0	0	0
Forcible Sodomy	0	0	0	0
Sexual Assault W/Object	0	0	0	0
Forcible Fondling	0	0	0	0
Incest	0	0	0	0
Statutory Rape	0	0	0	0
Aggravated Assault	0	0	0	0
Simple Assault	0	0	0	0
Intimidation	0	0	0	0
Stalking	0	0	0	0
Crimes Against Property				
Arson	0	0	0	0
Bribery	0	0	0	0
Burglary	0	0	0	0
Counterfeiting/Forgery	1	0	0	0
Destruction/Damage/Vandalism	0	0	0	0
Embezzlement	0	0	0	0
Extortion/Blackmail	1	1	1	0
Fraud - False Pretenses	0	0	0	0
Fraud - Credit Card/ATM	0	0	0	0
Fraud - Impersonation	0	0	0	0
Fraud - Welfare	0	0	0	0
Fraud - Wire	0	0	0	0
Motor Vehicle Theft	0	0	0	0
Robbery	0	0	0	0
Stolen Property Offenses	0	0	0	0
Theft - Pocket-picking	0	0	0	0
Theft - Purse Snatching	0	0	0	0
Theft - Shoplifting	0	0	0	0
Theft From Building	0	0	0	0
Theft From Coin Machine	0	0	0	0
Theft From Motor Vehicle	0	0	0	0
Theft of Motor Vehicle Parts	0	0	0	0
Theft - All Other Larceny	0	0	0	0
Crimes Against Society				
Drug/Narcotic Violations	331	202	255	2
Drug/Narcotic Equipment Violations	62	43	24	0
Gambling - Betting/Wagering	0	0	0	0
Gambling - Operating/Promoting	0	0	0	0
Gambling - Equipment Violations	0	0	0	0
Gambling - Sports Tampering	0	0	0	0
Pornography/Obscene Material	0	0	0	0
Prostitution	0	0	0	o
Prostitution Assisting/Promoting	0	0	0	c
Weapon Law Violations	2	1	0	C
Total Group A Offenses	397	247	280	2



2011 Population Estimate	N/A
Offense Overview	
Offense Total	179
Number Cleared	179
Percent Cleared	100.00 %
Group A Crimes per 100,000 population	N/A
Arrest Overview	
Total Arrests	151
Adult Arrests	151
Juvenile Arrests	0
Unknown Age	0
Arrests per 100,000 population	N/A
Average number offenses/incident	1.58

Domestic Violence Victims		
Offense	Reported	Cleared
Murder	0	0
Aggravated Assault	0	0
Simple Assault	0	0
Intimidation	0	0
Stalking	0	0
Forcible Rape	0	0
Forcible Sodomy	0	0
Sexual Assault W/Object	0	0
Forcible Fondling	0	0
Incest	0	0
Statutory Rape	0	0
Kidnapping/Abduction	0	0
Total	0	0

TIBRS Group B Arrests		
Offense	Adult	Juvenile
Bad Checks	0	0
Curfew/Vagrancy	0	0
Disorderly Conduct	0	0
DUI	2	0
Drunkenness	0	0
Family-Non Violent	0	0
Liquor Law Violations	0	0
Peeping Tom	0	0
Runaway	0	0
Trespass	0	0
All Other Offenses	0	0
Total Group B	2	0

	Offenses		Arrests	
TIBRS Group A Offenses	Reported	Cleared	Adult	Juvenile
Crimes Against Persons				
Murder	0	0	0	0
Negligent Manslaughter	0	0	0	0
Kidnapping/Abduction	0	0	0	0
Forcible Rape	0	0	0	0
Forcible Sodomy	0	0	0	0
Sexual Assault W/Object	0	0	0	0
Forcible Fondling	0	0	0	0
Incest	0	0	0	0
Statutory Rape	0	0	0	0
Aggravated Assault	0	0	0	0
Simple Assault	0	0	0	0
Intimidation	0	0	0	0
Stalking	0	0	0	0
Crimes Against Property				
Arson	0	0	0	0
Bribery	0	0	0	0
Burglary	0	0	0	0
Counterfeiting/Forgery	0	0	0	0
Destruction/Damage/Vandalism	0	0	0	0
Embezzlement	0	0	0	0
Extortion/Blackmail	0	0	0	0
Fraud - False Pretenses	4	4	5	0
Fraud - Credit Card/ATM	0	0	0	0
Fraud - Impersonation	2	2	0	0
Fraud - Welfare	0	0	0	0
Fraud - Wire	0	0	0	0
Motor Vehicle Theft	0	0	0	0
Robbery	0	0	0	0
Stolen Property Offenses	1	1	0	0
Theft - Pocket-picking	0	0	0	0
Theft - Purse Snatching	0	0	0	0
Theft - Shoplifting	0	0	0	0
Theft From Building	0	0	0	0
Theft From Coin Machine	0	0	0	0
Theft From Motor Vehicle	0	0	0	0
Theft of Motor Vehicle Parts	0	0	0	0
Theft - All Other Larceny	0	0	0	0
Crimes Against Society				
Drug/Narcotic Violations	97	97	127	0
Drug/Narcotic Equipment Violations	62	62	8	0
Gambling - Betting/Wagering	0	0	0	0
Gambling - Operating/Promoting	0	0	0	0
Gambling - Equipment Violations	0	0	0	0
Gambling - Sports Tampering	0	0	0	0
Pornography/Obscene Material	0	О	0	0
Prostitution	0	О	0	0
Prostitution Assisting/Promoting	0	О	0	0
Weapon Law Violations	13	13	9	0
Total Group A Offenses	179	179	149	0



2011 Population Estimate	N/A
Offense Overview	
Offense Total	272
Number Cleared	200
Percent Cleared	73.53 %
Group A Crimes per 100,000 population	N/A
Arrest Overview	
Total Arrests	82
Adult Arrests	81
Juvenile Arrests	1
Unknown Age	0
Arrests per 100,000 population	N/A
Average number offenses/incident	1.55

Domestic Violence Victims		
Offense	Reported	Cleared
Murder	0	0
Aggravated Assault	0	0
Simple Assault	0	0
Intimidation	0	0
Stalking	0	0
Forcible Rape	0	0
Forcible Sodomy	0	0
Sexual Assault W/Object	0	0
Forcible Fondling	0	0
Incest	0	0
Statutory Rape	0	0
Kidnapping/Abduction	0	0
Total	0	0

TIBRS Group B Arrests		
Offense	Adult	Juvenile
Bad Checks	0	0
Curfew/Vagrancy	0	0
Disorderly Conduct	0	0
DUI	0	0
Drunkenness	0	0
Family-Non Violent	0	0
Liquor Law Violations	0	0
Peeping Tom	0	0
Runaway	0	0
Trespass	0	0
All Other Offenses	0	0
Total Group B	0	0

	Offenses			Arrests	
TIBRS Group A Offenses	Reported	Cleared	Adult	Juvenile	
Crimes Against Persons					
Murder	0	0	0	0	
Negligent Manslaughter	0	0	0	0	
Kidnapping/Abduction	0	0	0	0	
Forcible Rape	0	0	0	0	
Forcible Sodomy	0	0	0	0	
Sexual Assault W/Object	0	0	0	0	
Forcible Fondling	0	0	0	0	
Incest	0	0	0	0	
Statutory Rape	0	0	0	0	
Aggravated Assault	0	0	0	0	
Simple Assault	0	0	0	0	
Intimidation	0	0	0	0	
Stalking	0	0	0	0	
Crimes Against Property					
Arson	0	0	0	0	
Bribery	0	0	0	0	
Burglary		0	0	0	
Counterfeiting/Forgery	36	32	2	0	
Destruction/Damage/Vandalism	0	0	0	0	
Embezzlement		0	0	0	
Extortion/Blackmail		0	0	0	
Fraud - False Pretenses	64	58	16	0	
Fraud - Credit Card/ATM	0	0	0	0	
Fraud - Impersonation		0	0	0	
Fraud - Welfare		0	0	0	
Fraud - Wire		0	0	0	
Motor Vehicle Theft		0	0	0	
Robbery		0	0	0	
Stolen Property Offenses		1	0	0	
Theft - Pocket-picking	0	0	0	0	
Theft - Purse Snatching		0	0	0	
Theft - Shoplifting		0	0	0	
Theft From Building		1	0	0	
Theft From Coin Machine	0	0	0	0	
Theft From Motor Vehicle		0	0	0	
Theft of Motor Vehicle Parts		0			
Theft - All Other Larceny	0 2	0	0	0	
Crimes Against Society	2	U	0	0	
Drug/Narcotic Violations	147	88	50	1	
Drug/Narcotic Equipment Violations	21	20	13	0	
Gambling - Betting/Wagering	0	20	0	0	
Gambling - Derating/Promoting	0	0	0	0	
Gambling - Operating/Promoting Gambling - Equipment Violations	0	0	0	0	
		0		0	
Gambling - Sports Tampering	0		0		
Pornography/Obscene Material	0	0	0	0	
Prostitution	0	0	0	0	
Prostitution Assisting/Promoting	0	0	0	0	
Weapon Law Violations	0	200	0	0 1	
Total Group A Offenses	272	200	81	1	



2011 Population Estimate	N/A
Offense Overview	
Offense Total	137
Number Cleared	72
Percent Cleared	52.55 %
Group A Crimes per 100,000 population	N/A
Arrest Overview	
Total Arrests	43
Adult Arrests	43
Juvenile Arrests	0
Unknown Age	0
Arrests per 100,000 population	N/A
Average number offenses/incident	1.49

Domestic Violence Victims		
Offense	Reported	Cleared
Murder	0	0
Aggravated Assault	0	0
Simple Assault	0	0
Intimidation	0	0
Stalking	0	0
Forcible Rape	0	0
Forcible Sodomy	0	0
Sexual Assault W/Object	0	0
Forcible Fondling	0	0
Incest	0	0
Statutory Rape	0	0
Kidnapping/Abduction	0	0
Total	0	0

TIBRS Group B Arrests		
Offense	Adult	Juvenile
Bad Checks	0	0
Curfew/Vagrancy	0	0
Disorderly Conduct	0	0
DUI	0	0
Drunkenness	0	0
Family-Non Violent	0	0
Liquor Law Violations	0	0
Peeping Tom	0	0
Runaway	0	0
Trespass	0	0
All Other Offenses	0	0
Total Group B	0	0

	Offenses		Arrests	
TIBRS Group A Offenses	Reported	Cleared	Adult	Juvenile
Crimes Against Persons				
Murder	0	0	0	0
Negligent Manslaughter	0	0	0	0
Kidnapping/Abduction	0	0	0	0
Forcible Rape	0	0	0	0
Forcible Sodomy	0	0	0	0
Sexual Assault W/Object	0	0	0	0
Forcible Fondling	0	0	0	0
Incest	0	0	0	0
Statutory Rape	0	0	0	0
Aggravated Assault	0	0	0	0
Simple Assault	0	0	0	0
Intimidation	0	0	0	0
Stalking	0	0	0	0
Crimes Against Property				
Arson	0	0	0	0
Bribery	0	0	0	0
Burglary	0	0	0	0
Counterfeiting/Forgery	20	14	0	0
Destruction/Damage/Vandalism	0	0	0	0
Embezzlement	0	0	0	0
Extortion/Blackmail	0	0	0	0
Fraud - False Pretenses	21	15	17	0
Fraud - Credit Card/ATM	0	0	0	0
Fraud - Impersonation	13	9	0	0
Fraud - Welfare	0	0	0	0
Fraud - Wire	0	0	0	0
Motor Vehicle Theft	0	0	0	0
Robbery	0	0	0	0
Stolen Property Offenses	0	0	0	0
Theft - Pocket-picking	0	0	0	0
Theft - Purse Snatching	0	0	0	0
Theft - Shoplifting	0	0	0	0
Theft From Building	0	0	0	0
Theft From Coin Machine	0	0	0	0
Theft From Motor Vehicle	0	0	0	0
Theft of Motor Vehicle Parts	0	0	0	0
Theft - All Other Larceny	0	0	0	0
Crimes Against Society				
Drug/Narcotic Violations	72	23	26	0
Drug/Narcotic Equipment Violations	11	11	0	0
Gambling - Betting/Wagering	0	0	0	0
Gambling - Operating/Promoting	0	0	0	0
Gambling - Equipment Violations	0	0	0	0
Gambling - Sports Tampering	0	0	0	0
Pornography/Obscene Material	0	0	0	0
Prostitution	0	0	0	0
Prostitution Assisting/Promoting		0	0	0
Weapon Law Violations		0	0	0
Total Group A Offenses	137	72	43	0
				ı



2011 Population Estimate	N/A
Offense Overview	
Offense Total	85
Number Cleared	66
Percent Cleared	77.65 %
Group A Crimes per 100,000 population	N/A
Arrest Overview	
Total Arrests	98
Adult Arrests	94
Juvenile Arrests	4
Unknown Age	0
Arrests per 100,000 population	N/A
Average number offenses/incident	1.39

Domestic Violence Victims		
Offense	Reported	Cleared
Murder	0	0
Aggravated Assault	0	0
Simple Assault	0	0
Intimidation	0	0
Stalking	0	0
Forcible Rape	0	0
Forcible Sodomy	0	0
Sexual Assault W/Object	0	0
Forcible Fondling	0	0
Incest	0	0
Statutory Rape	0	0
Kidnapping/Abduction	0	0
Total	0	0

TIBRS Group B Arrests		
Offense	Adult	Juvenile
Bad Checks	0	0
Curfew/Vagrancy	0	0
Disorderly Conduct	0	o
DUI	0	o
Drunkenness	0	o
Family-Non Violent	0	0
Liquor Law Violations	3	1
Peeping Tom	0	0
Runaway	0	o
Trespass	0	o
All Other Offenses	1	0
Total Group B	4	1

	Offer	nses	Arrests	
TIBRS Group A Offenses	Reported	Cleared	Adult	Juvenile
Crimes Against Persons				
Murder	0	0	0	0
Negligent Manslaughter	0	0	0	0
Kidnapping/Abduction	0	0	0	0
Forcible Rape	0	0	0	0
Forcible Sodomy	0	0	0	0
Sexual Assault W/Object	0	0	0	0
Forcible Fondling	0	0	0	0
Incest	0	0	0	0
Statutory Rape	0	0	0	0
Aggravated Assault	0	0	0	0
Simple Assault	0	0	0	0
Intimidation	0	0	0	0
Stalking	0	0	0	0
Crimes Against Property				
Arson	0	0	0	0
Bribery	0	0	0	0
Burglary	0	0	0	0
Counterfeiting/Forgery	0	0	0	0
Destruction/Damage/Vandalism	0	0	0	0
Embezzlement	0	0	0	0
Extortion/Blackmail	0	0	0	0
Fraud - False Pretenses	0	0	0	0
Fraud - Credit Card/ATM	0	0	0	0
Fraud - Impersonation	0	0	0	0
Fraud - Welfare	0	0	0	0
Fraud - Wire	0	0	0	0
Motor Vehicle Theft	0	0	0	0
Robbery	0	0	0	0
Stolen Property Offenses	0	0	0	0
Theft - Pocket-picking	0	0	0	0
Theft - Purse Snatching	0	0	0	0
Theft - Shoplifting	0	0	0	0
Theft From Building	0	0	0	0
Theft From Coin Machine	0	0	0	0
Theft From Motor Vehicle	0	0	0	0
Theft of Motor Vehicle Parts	0	0	0	0
Theft - All Other Larceny	0	0	0	0
Crimes Against Society				
Drug/Narcotic Violations	60	42	89	3
Drug/Narcotic Equipment Violations	24	23	0	0
Gambling - Betting/Wagering	0	0	0	0
Gambling - Operating/Promoting	0	0	0	0
Gambling - Equipment Violations	0	0	0	0
Gambling - Sports Tampering	0	0	0	0
Pornography/Obscene Material	0	0	0	0
Prostitution	0	0	0	0
Prostitution Assisting/Promoting	0	0	0	0
Weapon Law Violations	1	1	1	0
Total Group A Offenses	85	66	90	3



2011 Population Estimate	N/A
Offense Overview	
Offense Total	138
Number Cleared	24
Percent Cleared	17.39 %
Group A Crimes per 100,000 population	N/A
Arrest Overview	
Total Arrests	23
Adult Arrests	23
Juvenile Arrests	0
Unknown Age	0
Arrests per 100,000 population	N/A
Average number offenses/incident	1.21

Domestic Violence Victims		
Offense	Reported	Cleared
Murder	0	0
Aggravated Assault	0	0
Simple Assault	0	0
Intimidation	0	0
Stalking	0	0
Forcible Rape	0	0
Forcible Sodomy	0	0
Sexual Assault W/Object	0	0
Forcible Fondling	0	0
Incest	0	0
Statutory Rape	0	0
Kidnapping/Abduction	0	0
Total	0	0

TIBRS Group B Arrests		
Offense	Adult	Juvenile
Bad Checks	0	0
Curfew/Vagrancy	0	0
Disorderly Conduct	0	0
DUI	0	0
Drunkenness	0	0
Family-Non Violent	0	0
Liquor Law Violations	0	0
Peeping Tom	0	0
Runaway	0	0
Trespass	0	0
All Other Offenses	0	0
Total Group B	0	0

TIBRS Group A Offenses Reported Cleared Adult Juvenili Crimes Against Persons Murder 0 0 0 Negligent Manslaughter 0 0 0 0 Kidnapping/Abduction 0 0 0 0 Forcible Rape 0 0 0 0 Forcible Sodomy 0 0 0 0 Sexual Assault W/Object 0 0 0 0 Forcible Fondling 0 0 0 0 Incest 0 0 0 0 Statutory Rape 0 0 0 0 Aggravated Assault 0 0 0 0 Statutory Rape 0 0 0 0 Aggravated Assault 0 0 0 0 Statutory Rape 0 0 0 0 Aggravated Assault 0 0 0 0 Statutorion 0		Offer	nses	Arre	ests
Murder 0 0 0 Negligent Manslaughter 0 0 0 Kidnapping/Abduction 0 0 0 Forcible Rape 0 0 0 Forcible Sodomy 0 0 0 Sexual Assault W/Object 0 0 0 Forcible Fondling 0 0 0 Incest 0 0 0 Statutory Rape 0 0 0 Aggravated Assault 0 0 0 Simple Assault 0 0 0 Intimidation 0 0 0 Stalking 0 0 0 Ostalking 0 0 0 Ostalking 0 0 0 Crimes Against Property 0 0 0 Arson 0 0 0 0 Burglary 0 0 0 0 Counterfeiting/Forgery 0	TIBRS Group A Offenses	Reported	Cleared	Adult	Juvenile
Negligent Manslaughter 0 0 0 Kidnapping/Abduction 0 0 0 0 Forcible Rape 0	Crimes Against Persons				
Kidnapping/Abduction 0 0 0 Forcible Rape 0 0 0 Forcible Sodomy 0 0 0 Forcible Fondling 0 0 0 Incest 0 0 0 Statutory Rape 0 0 0 Aggravated Assault 0 0 0 Simple Assault 0 0 0 Intimidation 0 0 0 Stalking 0 0 0 Crimes Against Property Arson 0 0 0 Crimes Against Property Arson 0 0 0 Crimes Against Property Arson 0 0 0 Bright Arson 0 0 0 Bright Arson 0 0 0 Bright Arson 0 0 0 Crimes Against Property	Murder	0	0	0	0
Forcible Rape Forcible Sodomy Forcible Sodomy Forcible Sodomy Forcible Sodomy Forcible Sodomy Forcible Fondling Fondling Forcible Fondling Forcible Fondling	Negligent Manslaughter	0	0	0	0
Forcible Sodomy Sexual Assault W/Object Forcible Fondling Incest O Statutory Rape O Aggravated Assault O Simple Assault O Simple Assault O O Stalking O Crimes Against Property Arson Bribery Burglary Counterfeiting/Forgery Destruction/Damage/Vandalism Extortion/Blackmail Fraud - False Pretenses Fraud - Credit Card/ATM Fraud - Wifare Fraud - Wifre Motor Vehicle Theft Robbery Stolen Property Offenses Theft - Pocket-picking Theft - Pocket-picking Theft - Porm Building Theft From Building Theft - Form Motor Vehicle Theft - Form Motor Vehicle Theft - Form Motor Vehicle Theft - All Other Larceny Crims Against W/Object O O O O O O O O O O O O O	Kidnapping/Abduction	0	0	0	0
Sexual Assault W/Object 0 0 0 Forcible Fondling 0 0 0 Incest 0 0 0 Statutory Rape 0 0 0 Aggravated Assault 0 0 0 Intimidation 0 0 0 Stalking 0 0 0 Otalishing 0 0 0 Crimes Against Property 0 0 0 Arson 0 0 0 0 Burglary 0 0 0 0 Burglary 0 0 0 0 Burglary 0 0 0 0 Counterfeiting/Forgery 0 0 0 0 Burglary 0 0 0 0 0 Counterfeiting/Forgery 0 0 0 0 0 0 0 0 0 0 0 0 0 0 </td <td>Forcible Rape</td> <td>0</td> <td>0</td> <td>0</td> <td>0</td>	Forcible Rape	0	0	0	0
Forcible Fondling	Forcible Sodomy	0	0	0	0
Incest	Sexual Assault W/Object	0	0	0	0
Statutory Rape 0 0 0 Aggravated Assault 0 0 0 Simple Assault 0 0 0 Intimidation 0 0 0 Stalking 0 0 0 Crimes Against Property 0 0 0 Bribery 0 0 0 Burglary 0 0 0 Counterfeiting/Forgery 0 0 0 Destruction/Damage/Vandalism 0 0 0 Embezzlement 0 0 0 0 Embezzlement 0 0 0 0 0 Extortion/Damage/Vandalism 0	Forcible Fondling	0	0	0	0
Aggravated Assault 0 0 0 Simple Assault 0 0 0 Intimidation 0 0 0 Stalking 0 0 0 Crimes Against Property 0 0 0 Bribery 0 0 0 Bribery 0 0 0 Burglary 0 0 0 Counterfeiting/Forgery 0 0 0 Destruction/Damage/Vandalism 0 0 0 Embezzlement 0 0 0 0 Extortion/Damage/Vandalism 0 0 0 Extortion/Backmail 0 0 0 0 Extortion/Backmail 0 0 0 0 Fraud - False Pretenses 0	Incest	0	0	0	0
Simple Assault 0 0 0 Intimidation 0 0 0 Stalking 0 0 0 Crimes Against Property 0 0 0 Bribery 0 0 0 Burglary 0 0 0 Counterfeiting/Forgery 0 0 0 Destruction/Damage/Vandalism 0 0 0 Embezzlement 0 0 0 0 Embezzlement 0 0 0 0 0 Embezzlement 0	Statutory Rape	0	0	0	0
Simple Assault 0 0 0 Intimidation 0 0 0 Stalking 0 0 0 Crimes Against Property 0 0 0 Bribery 0 0 0 Burglary 0 0 0 Counterfeiting/Forgery 0 0 0 Destruction/Damage/Vandalism 0 0 0 Embezzlement 0 0 0 0 Embezzlement 0 0 0 0 0 Embezzlement 0	Aggravated Assault	0	0	0	0
Stalking		0	0	0	0
Crimes Against Property Arson 0 0 0 Bribery 0 0 0 Burglary 0 0 0 Counterfeiting/Forgery 0 0 0 Destruction/Damage/Vandalism 0 0 0 Embezzlement 0 0 0 0 Extortion/Blackmail 0 0 0 0 Fraud - False Pretenses 0 0 0 0 Fraud - False Pretenses 0 0 0 0 Fraud - Gredit Card/ATM 0 0 0 0 Fraud - Unipersonation 0 0 0 0 Fraud - Welfare 0 0 0 0 Fraud - Wire 0 0 0 0 Fraud - Wire 0 0 0 0 Motor Velicle Theft 0 0 0 0 Robbery 0 0 0 0 0 <	' '	0	0	0	0
Crimes Against Property Arson 0 0 0 Bribery 0 0 0 Burglary 0 0 0 Counterfeiting/Forgery 0 0 0 Destruction/Damage/Vandalism 0 0 0 Embezzlement 0 0 0 0 Extortion/Blackmail 0 0 0 0 Fraud - False Pretenses 0 0 0 0 Fraud - False Pretenses 0 0 0 0 Fraud - Gredit Card/ATM 0 0 0 0 Fraud - Unipersonation 0 0 0 0 Fraud - Welfare 0 0 0 0 Fraud - Wire 0 0 0 0 Fraud - Wire 0 0 0 0 Motor Velicle Theft 0 0 0 0 Robbery 0 0 0 0 0 <	Stalking	0	0	0	0
Bribery 0	· ·				
Burglary		0	0	0	0
Counterfeiting/Forgery 0 0 0 Destruction/Damage/Vandalism 0 0 0 Embezzlement 0 0 0 Extortion/Blackmail 0 0 0 Fraud - False Pretenses 0 0 0 Fraud - False Pretenses 0 0 0 Fraud - Credit Card/ATM 0 0 0 Fraud - Urgersonation 0 0 0 Fraud - Welfare 0 0 0 Motor Velicle Theft 0 0 0 Robbery 0 0 0 Stolen Property Offenses 0 0 0 Theft	Bribery	0	0	0	0
Destruction/Damage/Vandalism 0 0 0 Embezzlement 0 0 0 Extortion/Blackmail 0 0 0 Fraud - False Pretenses 0 0 0 Fraud - Credit Card/ATM 0 0 0 Fraud - Uric 0 0 0 0 Fraud - Welfare 0 0 0 0 Fraud - Wire 0 0 0 0 Fraud - Welfare 0 0 0 0 Motor Velicle Theft 0 0 0 0 Robbery 0 0 0 0 0 Theft - Pocket-picking 0 0 0 0 Theft - Purse Snatching 0 0 0 0 Theft From Build	Burglary	0	0	0	0
Destruction/Damage/Vandalism 0 0 0 Embezzlement 0 0 0 Extortion/Blackmail 0 0 0 Fraud - False Pretenses 0 0 0 Fraud - Credit Card/ATM 0 0 0 Fraud - Uric 0 0 0 0 Fraud - Welfare 0 0 0 0 Fraud - Wire 0 0 0 0 Fraud - Welfare 0 0 0 0 Motor Velicle Theft 0 0 0 0 Robbery 0 0 0 0 0 Theft - Pocket-picking 0 0 0 0 Theft - Purse Snatching 0 0 0 0 Theft From Build		0	0	0	0
Embezzlement 0 0 0 Extortion/Blackmail 0 0 0 Fraud - False Pretenses 0 0 0 Fraud - Credit Card/ATM 0 0 0 Fraud - Unpersonation 0 0 0 Fraud - Welfare 0 0 0 Fraud - Wire 0 0 0 Motor Vehicle Theft 0 0 0 Robbery 0 0 0 Stolen Property Offenses 0 0 0 Theft - Pocket-picking 0 0 0 Theft - Porcket-picking 0 0 0 Theft - Poscket-picking 0 0 0 Theft - Purse Snatching 0 0 0 Theft - Shoplifting 0 0 0 Theft From Building 0 0 0 Theft From Coin Machine 0 0 0 Theft From Motor Vehicle 0 0 0		0	0	0	0
Extortion/Blackmail	=	0	0	0	0
Fraud - Credit Card/ATM 0 0 0 Fraud - Impersonation 0 0 0 Fraud - Welfare 0 0 0 Fraud - Wire 0 0 0 Motor Vehicle Theft 0 0 0 Robbery 0 0 0 Stolen Property Offenses 0 0 0 Theft - Pocket-picking 0 0 0 Theft - Purse Snatching 0 0 0 Theft - Purse Snatching 0 0 0 Theft - Shoplifting 0 0 0 Theft - Shoplifting 0 0 0 Theft From Building 0 0 0 Theft From Motor Vehicle 0 0 0 Theft From Motor Vehicle Parts 0 0 0 Theft - All Other Larceny 0 0 0 Crimes Against Society 0 0 0 Drug/Narcotic Equipment Violations 37 11 <td>Extortion/Blackmail</td> <td>0</td> <td>0</td> <td>0</td> <td>0</td>	Extortion/Blackmail	0	0	0	0
Fraud - Credit Card/ATM 0 0 0 Fraud - Impersonation 0 0 0 Fraud - Welfare 0 0 0 Fraud - Wire 0 0 0 Motor Vehicle Theft 0 0 0 Robbery 0 0 0 Stolen Property Offenses 0 0 0 Theft - Pocket-picking 0 0 0 Theft - Purse Snatching 0 0 0 Theft - Purse Snatching 0 0 0 Theft - Shoplifting 0 0 0 Theft - Shoplifting 0 0 0 Theft From Building 0 0 0 Theft From Motor Vehicle 0 0 0 Theft From Motor Vehicle Parts 0 0 0 Theft - All Other Larceny 0 0 0 Crimes Against Society 0 0 0 Drug/Narcotic Equipment Violations 37 11 <td>Fraud - False Pretenses</td> <td>0</td> <td>0</td> <td>0</td> <td>0</td>	Fraud - False Pretenses	0	0	0	0
Fraud - Welfare 0 0 0 Fraud - Wire 0 0 0 Motor Vehicle Theft 0 0 0 Robbery 0 0 0 Stolen Property Offenses 0 0 0 Theft - Pocket-picking 0 0 0 Theft - Purse Snatching 0 0 0 Theft - Shoplifting 0 0 0 Theft From Building 0 0 0 Theft From Coin Machine 0 0 0 Theft From Motor Vehicle 0 0 0 Theft of Motor Vehicle Parts 0 0 0 Theft - All Other Larceny 0 0 0 Crimes Against Society 0 0 0 Drug/Narcotic Violations 101 13 16 Drug/Narcotic Equipment Violations 37 11 7 Gambling - Betting/Wagering 0 0 0 Gambling - Equipment Violations 0 </td <td>Fraud - Credit Card/ATM</td> <td>0</td> <td>0</td> <td>0</td> <td>0</td>	Fraud - Credit Card/ATM	0	0	0	0
Fraud - Welfare 0 0 0 Fraud - Wire 0 0 0 Motor Vehicle Theft 0 0 0 Robbery 0 0 0 Stolen Property Offenses 0 0 0 Theft - Pocket-picking 0 0 0 Theft - Purse Snatching 0 0 0 Theft - Shoplifting 0 0 0 Theft From Building 0 0 0 Theft From Motor Vehicle 0 0 0 Theft From Motor Vehicle Parts 0 0 0 Theft of Motor Vehicle Parts 0 0 0 Theft - All Other Larceny 0 0 0 Crimes Against Society 0 0 0 Drug/Narcotic Violations 101 13 16 Drug/Narcotic Equipment Violations 37 11 7 Gambling - Betting/Wagering 0 0 0 Gambling - Equipment Violations	Fraud - Impersonation	0	0	0	0
Motor Vehicle Theft 0 0 0 Robbery 0 0 0 Stolen Property Offenses 0 0 0 Theft - Pocket-picking 0 0 0 Theft - Purse Snatching 0 0 0 Theft - Shoplifting 0 0 0 Theft From Building 0 0 0 Theft From Coin Machine 0 0 0 Theft From Motor Vehicle 0 0 0 Theft of Motor Vehicle Parts 0 0 0 Theft - All Other Larceny 0 0 0 Trimes Against Society 0 0 0 Drug/Narcotic Violations 101 13 16 Drug/Narcotic Equipment Violations 37 11 7 Gambling - Betting/Wagering 0 0 0 Gambling - Equipment Violations 0 0 0 Gambling - Sports Tampering 0 0 0 Pornography/Obscene M	,	0	0	0	0
Motor Vehicle Theft 0 0 0 Robbery 0 0 0 Stolen Property Offenses 0 0 0 Theft - Pocket-picking 0 0 0 Theft - Purse Snatching 0 0 0 Theft - Shoplifting 0 0 0 Theft From Building 0 0 0 Theft From Coin Machine 0 0 0 Theft From Motor Vehicle 0 0 0 Theft of Motor Vehicle Parts 0 0 0 Theft - All Other Larceny 0 0 0 Trimes Against Society 0 0 0 Drug/Narcotic Violations 101 13 16 Drug/Narcotic Equipment Violations 37 11 7 Gambling - Betting/Wagering 0 0 0 Gambling - Equipment Violations 0 0 0 Gambling - Sports Tampering 0 0 0 Pornography/Obscene M	Fraud - Wire	0	0	0	0
Stolen Property Offenses 0 0 0 Theft - Pocket-picking 0 0 0 Theft - Purse Snatching 0 0 0 Theft - Shoplifting 0 0 0 Theft From Building 0 0 0 Theft From Coin Machine 0 0 0 Theft From Motor Vehicle 0 0 0 Theft of Motor Vehicle Parts 0 0 0 Theft - All Other Larceny 0 0 0 Crimes Against Society 0 0 0 Drug/Narcotic Violations 101 13 16 Drug/Narcotic Equipment Violations 37 11 7 Gambling - Betting/Wagering 0 0 0 Gambling - Coperating/Promoting 0 0 0 Gambling - Sports Tampering 0 0 0 Pornography/Obscene Material 0 0 0	Motor Vehicle Theft	0	0	0	0
Stolen Property Offenses 0 0 0 Theft - Pocket-picking 0 0 0 Theft - Purse Snatching 0 0 0 Theft - Shoplifting 0 0 0 Theft From Building 0 0 0 Theft From Coin Machine 0 0 0 Theft From Motor Vehicle 0 0 0 Theft of Motor Vehicle Parts 0 0 0 Theft - All Other Larceny 0 0 0 Crimes Against Society 0 0 0 Drug/Narcotic Violations 101 13 16 Drug/Narcotic Equipment Violations 37 11 7 Gambling - Betting/Wagering 0 0 0 Gambling - Coperating/Promoting 0 0 0 Gambling - Sports Tampering 0 0 0 Pornography/Obscene Material 0 0 0	Robbery	0	0	0	0
Theft - Pocket-picking 0 0 0 Theft - Purse Snatching 0 0 0 Theft - Shoplifting 0 0 0 Theft From Building 0 0 0 Theft From Coin Machine 0 0 0 Theft From Motor Vehicle 0 0 0 Theft of Motor Vehicle Parts 0 0 0 Theft - All Other Larceny 0 0 0 Crimes Against Society 0 0 0 Drug/Narcotic Violations 101 13 16 Drug/Narcotic Equipment Violations 37 11 7 Gambling - Betting/Wagering 0 0 0 Gambling - Operating/Promoting 0 0 0 Gambling - Equipment Violations 0 0 0 Gambling - Sports Tampering 0 0 0 Pornography/Obscene Material 0 0 0	·	0	0	0	0
Theft - Purse Snatching 0 0 0 Theft - Shoplifting 0 0 0 Theft From Building 0 0 0 Theft From Coin Machine 0 0 0 Theft From Motor Vehicle 0 0 0 Theft of Motor Vehicle Parts 0 0 0 Theft - All Other Larceny 0 0 0 Crimes Against Society 0 0 0 Drug/Narcotic Violations 101 13 16 Drug/Narcotic Equipment Violations 37 11 7 Gambling - Betting/Wagering 0 0 0 Gambling - Operating/Promoting 0 0 0 Gambling - Equipment Violations 0 0 0 Gambling - Sports Tampering 0 0 0 Pornography/Obscene Material 0 0 0		0	0	0	0
Theft - Shoplifting 0 0 0 Theft From Building 0 0 0 Theft From Coin Machine 0 0 0 Theft From Motor Vehicle 0 0 0 Theft of Motor Vehicle Parts 0 0 0 Theft - All Other Larceny 0 0 0 Crimes Against Society 0 0 0 Drug/Narcotic Violations 101 13 16 Drug/Narcotic Equipment Violations 37 11 7 Gambling - Betting/Wagering 0 0 0 Gambling - Operating/Promoting 0 0 0 Gambling - Equipment Violations 0 0 0 Gambling - Sports Tampering 0 0 0 Pornography/Obscene Material 0 0 0	· -	0	0	0	0
Theft From Building 0 0 0 Theft From Coin Machine 0 0 0 Theft From Motor Vehicle 0 0 0 Theft of Motor Vehicle Parts 0 0 0 Theft - All Other Larceny 0 0 0 Crimes Against Society 0 0 0 Drug/Narcotic Violations 101 13 16 Drug/Narcotic Equipment Violations 37 11 7 Gambling - Betting/Wagering 0 0 0 Gambling - Operating/Promoting 0 0 0 Gambling - Equipment Violations 0 0 0 Gambling - Sports Tampering 0 0 0 Pornography/Obscene Material 0 0 0	_	0	0	0	0
Theft From Coin Machine 0 0 0 Theft From Motor Vehicle 0 0 0 Theft of Motor Vehicle Parts 0 0 0 Theft - All Other Larceny 0 0 0 Crimes Against Society Drug/Narcotic Violations 101 13 16 Drug/Narcotic Equipment Violations 37 11 7 Gambling - Betting/Wagering 0 0 0 Gambling - Operating/Promoting 0 0 0 Gambling - Equipment Violations 0 0 0 Gambling - Sports Tampering 0 0 0 Pornography/Obscene Material 0 0 0	·	0	0	0	0
Theft From Motor Vehicle 0 0 0 Theft of Motor Vehicle Parts 0 0 0 Theft - All Other Larceny 0 0 0 Crimes Against Society Drug/Narcotic Violations 101 13 16 Drug/Narcotic Equipment Violations 37 11 7 Gambling - Betting/Wagering 0 0 0 Gambling - Operating/Promoting 0 0 0 Gambling - Equipment Violations 0 0 0 Gambling - Sports Tampering 0 0 0 Pornography/Obscene Material 0 0 0	=	0	0	0	0
Theft - All Other Larceny 0 0 0 Crimes Against Society Drug/Narcotic Violations 101 13 16 Drug/Narcotic Equipment Violations 37 11 7 Gambling - Betting/Wagering 0 0 0 Gambling - Operating/Promoting 0 0 0 Gambling - Equipment Violations 0 0 0 Gambling - Sports Tampering 0 0 0 Pornography/Obscene Material 0 0 0					0
Theft - All Other Larceny 0 0 0 Crimes Against Society Drug/Narcotic Violations 101 13 16 Drug/Narcotic Equipment Violations 37 11 7 Gambling - Betting/Wagering 0 0 0 Gambling - Operating/Promoting 0 0 0 Gambling - Equipment Violations 0 0 0 Gambling - Sports Tampering 0 0 0 Pornography/Obscene Material 0 0 0			0		0
Drug/Narcotic Violations 101 13 16 Drug/Narcotic Equipment Violations 37 11 7 Gambling - Betting/Wagering 0 0 0 Gambling - Operating/Promoting 0 0 0 Gambling - Equipment Violations 0 0 0 Gambling - Sports Tampering 0 0 0 Pornography/Obscene Material 0 0 0	Theft - All Other Larceny		0		0
Drug/Narcotic Equipment Violations 37 11 7 Gambling - Betting/Wagering 0 0 0 Gambling - Operating/Promoting 0 0 0 Gambling - Equipment Violations 0 0 0 Gambling - Sports Tampering 0 0 0 Pornography/Obscene Material 0 0 0	·				
Drug/Narcotic Equipment Violations 37 11 7 Gambling - Betting/Wagering 0 0 0 Gambling - Operating/Promoting 0 0 0 Gambling - Equipment Violations 0 0 0 Gambling - Sports Tampering 0 0 0 Pornography/Obscene Material 0 0 0		101	13	16	0
Gambling - Betting/Wagering 0 0 0 Gambling - Operating/Promoting 0 0 0 Gambling - Equipment Violations 0 0 0 Gambling - Sports Tampering 0 0 0 Pornography/Obscene Material 0 0 0					0
Gambling - Operating/Promoting 0 0 0 Gambling - Equipment Violations 0 0 0 Gambling - Sports Tampering 0 0 0 Pornography/Obscene Material 0 0 0	- · · · · · · · · · · · · · · · · · · ·				0
Gambling - Equipment Violations 0 0 0 Gambling - Sports Tampering 0 0 0 Pornography/Obscene Material 0 0 0			_		0
Gambling - Sports Tampering 0 0 0 Pornography/Obscene Material 0 0 0					0
Pornography/Obscene Material 0 0 0			_		0
~ ~ ~ ~	- · ·				
Prostitution Assisting/Promoting 0 0			_		
Weapon Law Violations 0 0 0					
Total Group A Offenses 138 24 23	· ·				



2011 Population Estimate	N/A
Offense Overview	
Offense Total	63
Number Cleared	55
Percent Cleared	87.30 %
Group A Crimes per 100,000 population	N/A
Arrest Overview	
Total Arrests	53
Adult Arrests	53
Juvenile Arrests	0
Unknown Age	0
Arrests per 100,000 population	N/A
Average number offenses/incident	1.58

Domestic Violence Victims		
Offense	Reported	Cleared
Murder	0	0
Aggravated Assault	0	0
Simple Assault	0	0
Intimidation	0	0
Stalking	0	0
Forcible Rape	0	0
Forcible Sodomy	0	0
Sexual Assault W/Object	0	0
Forcible Fondling	0	0
Incest	0	0
Statutory Rape	0	0
Kidnapping/Abduction	0	0
Total	0	0

TIBRS Group B Arrests		
Offense	Adult	Juvenile
Bad Checks	0	0
Curfew/Vagrancy	0	0
Disorderly Conduct	0	0
DUI	1	0
Drunkenness	0	0
Family-Non Violent	0	0
Liquor Law Violations	0	0
Peeping Tom	0	0
Runaway	0	0
Trespass	0	0
All Other Offenses	0	0
Total Group B	1	0

	Offer	nses	Arre	ests
TIBRS Group A Offenses	Reported	Cleared	Adult	Juvenile
Crimes Against Persons				
Murder	0	0	0	0
Negligent Manslaughter	0	0	0	0
Kidnapping/Abduction	0	0	0	0
Forcible Rape	0	0	0	0
Forcible Sodomy	0	0	0	0
Sexual Assault W/Object	0	0	0	0
Forcible Fondling	0	0	0	0
Incest	0	0	0	0
Statutory Rape	0	0	0	0
Aggravated Assault	0	0	0	0
Simple Assault	0	0	0	0
Intimidation	0	0	0	0
Stalking	0	0	0	0
Crimes Against Property				
Arson	0	0	0	0
Bribery	0	0	0	0
Burglary	0	0	0	0
Counterfeiting/Forgery	0	0	0	0
Destruction/Damage/Vandalism	0	0	0	0
Embezzlement	0	0	0	0
Extortion/Blackmail	0	0	0	0
Fraud - False Pretenses	0	0	0	0
Fraud - Credit Card/ATM	0	0	0	0
Fraud - Impersonation	1	1	1	0
Fraud - Welfare	0	0	0	0
Fraud - Wire	0	0	0	0
Motor Vehicle Theft	3	3	1	0
Robbery	1	1	1	0
Stolen Property Offenses	0	0	0	0
Theft - Pocket-picking	0	0	0	0
Theft - Purse Snatching	0	0	0	0
Theft - Shoplifting	0	0	0	0
Theft From Building	0	0	0	0
Theft From Coin Machine	0	0	0	0
Theft From Motor Vehicle	1	1	1	0
Theft of Motor Vehicle Parts	0	0	0	0
Theft - All Other Larceny	0	0	0	0
Crimes Against Society				
Drug/Narcotic Violations	35	30	36	0
Drug/Narcotic Equipment Violations	20	17	12	0
Gambling - Betting/Wagering	0	0	0	0
Gambling - Operating/Promoting	0	0	0	0
Gambling - Equipment Violations	0	0	0	0
Gambling - Sports Tampering	0	0	0	0
Pornography/Obscene Material	0	0	0	0
Prostitution	0	0	0	0
Prostitution Assisting/Promoting	0	0	0	0
Weapon Law Violations	2	2	0	0
Total Group A Offenses	63	55	52	0



2011 Population Estimate	N/A
Offense Overview	
Offense Total	4
Number Cleared	4
Percent Cleared	100.00 %
Group A Crimes per 100,000 population	N/A
Arrest Overview	
Total Arrests	4
Adult Arrests	4
Juvenile Arrests	0
Unknown Age	0
Arrests per 100,000 population	N/A
Average number offenses/incident	1.00

Domestic Violence Victims		
Offense	Reported	Cleared
Murder	0	0
Aggravated Assault	0	0
Simple Assault	0	0
Intimidation	0	0
Stalking	0	0
Forcible Rape	0	0
Forcible Sodomy	0	0
Sexual Assault W/Object	0	0
Forcible Fondling	0	0
Incest	0	0
Statutory Rape	0	0
Kidnapping/Abduction	0	0
Total	0	0

TIBRS Group B Arrests		
Offense	Adult	Juvenile
Bad Checks	0	0
Curfew/Vagrancy	0	0
Disorderly Conduct	0	0
DUI	0	0
Drunkenness	0	0
Family-Non Violent	0	0
Liquor Law Violations	0	0
Peeping Tom	0	0
Runaway	0	0
Trespass	0	0
All Other Offenses	0	0
Total Group B	0	0

	Offenses		Arrests	
TIBRS Group A Offenses	Reported	Cleared	Adult	Juvenile
Crimes Against Persons				
Murder	0	0	0	0
Negligent Manslaughter	0	0	0	О
Kidnapping/Abduction	0	0	0	0
Forcible Rape	0	0	0	0
Forcible Sodomy	0	0	0	0
Sexual Assault W/Object	0	0	0	0
Forcible Fondling	0	0	0	0
Incest	0	0	0	0
Statutory Rape	0	0	0	0
Aggravated Assault	0	0	0	0
Simple Assault	0	0	0	0
Intimidation	0	0	0	0
Stalking	0	0	0	0
Crimes Against Property				
Arson	0	0	0	0
Bribery	0	0	0	0
Burglary	0	0	0	0
Counterfeiting/Forgery	0	0	0	0
Destruction/Damage/Vandalism	0	0	0	0
Embezzlement	0	0	0	0
Extortion/Blackmail	0	0	0	0
Fraud - False Pretenses	0	0	0	0
Fraud - Credit Card/ATM	0	0	0	0
Fraud - Impersonation	0	0	0	0
Fraud - Welfare	0	0	0	0
Fraud - Wire	0	0	0	0
Motor Vehicle Theft	0	0	0	0
Robbery	0	0	0	0
Stolen Property Offenses	0	0	0	0
Theft - Pocket-picking	0	0	0	0
Theft - Purse Snatching	0	0	0	0
Theft - Shoplifting	0	0	0	0
Theft From Building	0	0	0	0
Theft From Coin Machine	0	0	0	0
Theft From Motor Vehicle	0	0	0	0
Theft of Motor Vehicle Parts	0	0	0	0
Theft - All Other Larceny	0	0	0	0
Crimes Against Society				
Drug/Narcotic Violations	4	4	4	0
Drug/Narcotic Equipment Violations	0	0	0	0
Gambling - Betting/Wagering	0	0	0	0
Gambling - Operating/Promoting	0	0	0	0
Gambling - Equipment Violations	0	0	0	0
Gambling - Sports Tampering	0	0	0	0
Pornography/Obscene Material	0	0	0	0
Prostitution	0	0	0	0
Prostitution Assisting/Promoting	0	0	0	0
Weapon Law Violations	0	0	0	0
Total Group A Offenses	4	4	4	0



2011 Population Estimate	N/A
Offense Overview	
Offense Total	157
Number Cleared	138
Percent Cleared	87.90 %
Group A Crimes per 100,000 population	N/A
Arrest Overview	
Total Arrests	122
Adult Arrests	122
Juvenile Arrests	0
Unknown Age	0
Arrests per 100,000 population	N/A
Average number offenses/incident	1.27

Domestic Violence Victims		
Offense	Reported	Cleared
Murder	0	0
Aggravated Assault	0	0
Simple Assault	0	0
Intimidation	0	0
Stalking	0	0
Forcible Rape	0	0
Forcible Sodomy	0	0
Sexual Assault W/Object	0	0
Forcible Fondling	0	0
Incest	0	0
Statutory Rape	0	0
Kidnapping/Abduction	0	0
Total	0	0

TIBRS Group B Arrests		
Offense	Adult	Juvenile
Bad Checks	0	0
Curfew/Vagrancy	0	0
Disorderly Conduct	0	0
DUI	0	0
Drunkenness	0	0
Family-Non Violent	0	0
Liquor Law Violations	0	0
Peeping Tom	0	0
Runaway	0	0
Trespass	0	0
All Other Offenses	4	0
Total Group B	4	0

	Offer	nses	Arre	ests
TIBRS Group A Offenses	Reported	Cleared	Adult	Juvenile
Crimes Against Persons				
Murder	0	0	0	0
Negligent Manslaughter	0	0	0	0
Kidnapping/Abduction	0	0	0	0
Forcible Rape	0	0	0	0
Forcible Sodomy	0	0	0	0
Sexual Assault W/Object	0	0	0	0
Forcible Fondling	0	0	0	0
Incest	0	0	0	0
Statutory Rape	0	0	0	O
Aggravated Assault	0	0	0	0
Simple Assault	0	0	0	0
Intimidation	0	0	0	0
Stalking		0	0	
Crimes Against Property	ŭ	G	· ·	
Arson	0	0	0	0
Bribery		0	0	
Burglary		0	0	
Counterfeiting/Forgery		0	0	
Destruction/Damage/Vandalism		0	0	
Embezzlement		0	0	
Extortion/Blackmail		0	0	
Fraud - False Pretenses		_		
Fraud - Faise Pretenses Fraud - Credit Card/ATM	0	0	0	0
	0	_		0
Fraud - Impersonation	0	0	0	0
Fraud - Welfare Fraud - Wire	0	0	0	0
	0	0	0	0
Motor Vehicle Theft	0	0	0	0
Robbery	0	0	0	0
Stolen Property Offenses	1	1	0	0
Theft - Pocket-picking	0	0	0	0
Theft - Purse Snatching	0	0	0	0
Theft - Shoplifting	0	0	0	0
Theft From Building	0	0	0	0
Theft From Coin Machine	0	0	0	0
Theft From Motor Vehicle	0	0	0	0
Theft of Motor Vehicle Parts	0	0	0	0
Theft - All Other Larceny	0	0	0	0
Crimes Against Society				-
Drug/Narcotic Violations	115	97	105	
Drug/Narcotic Equipment Violations	32	31	5	
Gambling - Betting/Wagering	0	0	0	0
Gambling - Operating/Promoting	0	0	0	0
Gambling - Equipment Violations	0	0	0	0
Gambling - Sports Tampering	0	0	0	C
Pornography/Obscene Material	0	0	0	С
Prostitution	0	0	0	C
Prostitution Assisting/Promoting	0	0	0	C
Weapon Law Violations	9	9	8	С
Total Group A Offenses	157	138	118	C



2011 Population Estimate	N/A
Offense Overview	
Offense Total	2
Number Cleared	2
Percent Cleared	100.00 %
Group A Crimes per 100,000 population	N/A
Arrest Overview	
Total Arrests	2
Adult Arrests	2
Juvenile Arrests	0
Unknown Age	0
Arrests per 100,000 population	N/A
Average number offenses/incident	1.00

Domestic Violence Victims		
Offense	Reported	Cleared
Murder	0	0
Aggravated Assault	0	0
Simple Assault	0	0
Intimidation	0	0
Stalking	0	0
Forcible Rape	0	0
Forcible Sodomy	0	0
Sexual Assault W/Object	0	0
Forcible Fondling	0	0
Incest	0	0
Statutory Rape	0	0
Kidnapping/Abduction	0	0
Total	0	0

TIBRS Group B Arrests		
Offense	Adult	Juvenile
Bad Checks	0	0
Curfew/Vagrancy	0	0
Disorderly Conduct	0	0
DUI	0	0
Drunkenness	0	0
Family-Non Violent	0	0
Liquor Law Violations	0	0
Peeping Tom	0	0
Runaway	0	0
Trespass	0	0
All Other Offenses	2	0
Total Group B	2	0

Negligent Manslaughter 0 0 0 Kidnapping/Abduction 0 0 0 Forcible Rape 0 0 0 Forcible Sodomy 0 0 0 Sexual Assault W/Object 0 0 0 Forcible Fondling 0 0 0 Incest 0 0 0 0 Statutory Rape 0 0 0 0 Aggravated Assault 0 0 0 0 Simple Assault 0 0 0 0 Intimidation 0 0 0 0 Stalking 0 0 0 0 Crimes Against Property 0 0 0 0 Arson 0 0 0 0 0 Bribery 0 0 0 0 0 0 Burglary 0 0 0 0 0 0 0 0		Offer	nses	Arre	ests
Murder 0 0 0 0 Negligent Manslaughter 0 0 0 0 Kidnapping/Abduction 0 0 0 0 Forcible Rape 0 0 0 0 Forcible Sodomy 0 0 0 0 Sexual Assault W/Object 0 0 0 0 Forcible Fondling 0 0 0 0 Incest 0 0 0 0 0 Statutory Rape 0	TIBRS Group A Offenses	Reported	Cleared	Adult	Juvenile
Negligent Manslaughter 0	Crimes Against Persons				
Kidnapping/Abduction 0	Murder	0	0	0	0
Forcible Rape Forcible Sodomy Forcible Sodomy Forcible Sodomy Forcible Sodomy Forcible Sodomy Forcible Fondling Fondling Forcible Fondling	Negligent Manslaughter	0	0	0	0
Forcible Sodomy Sexual Assault W/Object Forcible Fondling Incest O O O O Statutory Rape O Aggravated Assault O Aggravated Assault O Intimidation Stalking O Crimes Against Property Arson Bribery O Bribery O Counterfeiting/Forgery O Counterfeiting/Forgery O Destruction/Damage/Vandalism Embezzlement O Embezzlement O Fraud - False Pretenses Fraud - Credit Card/ATM Fraud - Impersonation Fraud - Wire Motor Vehicle Theft Robbery Stolen Property Offenses Theft - Pocket-picking Theft - Pocket-picking Theft - Porm Building Theft From Building Theft From Coin Machine Theft - From Coin Machine Theft - Porn Coin Machine Theft - From Coin Machine Theft - From Motor Vehicle Parts Theft - All Other Larceny Crimes Against Soriety Drug/Narcotic Equipment Violations Gambling - Betting/Promoting O Comprositution Assisting/Promoting O O O O O O O O O O O O O	Kidnapping/Abduction	0	0	0	0
Sexual Assault W/Object 0	Forcible Rape	0	0	0	0
Forcible Fondling	Forcible Sodomy	0	0	0	0
Incest	Sexual Assault W/Object	0	0	0	0
Statutory Rape 0	Forcible Fondling	0	0	0	0
Aggravated Assault 0	Incest	0	0	0	0
Simple Assault 0	Statutory Rape	0	0	0	0
Intimidation	Aggravated Assault	0	0	0	0
Stalking 0 0 0 0 Crimes Against Property 0 0 0 0 0 Bribery 0	Simple Assault	0	0	0	0
Crimes Against Property Arson 0<	Intimidation	0	0	0	0
Arson 0 0 0 0 Bribery 0 0 0 0 Burglary 0 0 0 0 Counterfeiting/Forgery 0 0 0 0 Destruction/Damage/Vandalism 0 0 0 0 Embezzlement 0 0 0 0 0 Extortion/Blackmail 0 0 0 0 0 0 Extortion/Blackmail 0	Stalking	0	0	0	0
Bribery 0 0 0 0 Burglary 0 0 0 0 Counterfeiting/Forgery 0 0 0 0 Destruction/Damage/Vandalism 0 0 0 0 Embezzlement 0 0 0 0 0 Extortion/Blackmail 0	Crimes Against Property				
Burglary	Arson	0	0	0	0
Counterfeiting/Forgery 0	Bribery	0	0	0	0
Destruction/Damage/Vandalism 0 0 0 Embezzlement 0 0 0 Extortion/Blackmail 0 0 0 Fraud - False Pretenses 0 0 0 Fraud - Gredit Card/ATM 0 0 0 Fraud - Impersonation 0 0 0 Fraud - Welfare 0 0 0 Collected 0 0 0 Collected 0 <td>Burglary</td> <td>0</td> <td>0</td> <td>0</td> <td>0</td>	Burglary	0	0	0	0
Embezzlement 0 0 0 0 Extortion/Blackmail 0 0 0 0 Fraud - False Pretenses 0 0 0 0 Fraud - Credit Card/ATM 0 0 0 0 Fraud - Impersonation 0 0 0 0 Fraud - Welfare 0 0 0 0 Fraud - Wire 0 0 0 0 Motor Vehicle Theft 0 0 0 0 Robbery 0 0 0 0 0 Stolen Property Offenses 0 0 0 0 0 Theft - Pocket-picking 0	Counterfeiting/Forgery	0	0	0	0
Extortion/Blackmail	Destruction/Damage/Vandalism	0	0	0	0
Fraud - False Pretenses 0 0 0 0 Fraud - Credit Card/ATM 0 0 0 0 Fraud - Impersonation 0 0 0 0 Fraud - Welfare 0 0 0 0 Fraud - Wire 0 0 0 0 Motor Vehicle Theft 0 0 0 0 Robbery 0 0 0 0 Stolen Property Offenses 0 0 0 0 Theft - Pocket-picking 0 0 0 0 Theft - Postathing 0 0 0 0 Theft - Purse Snatching 0 0 0 0 Theft - Purse Snatching 0 0 0 0 Theft - Purse Snatching 0 0 0 0 Theft - Shoplifting 0 0 0 0 Theft From Building 0 0 0 0 Theft From Motor Vehicle	Embezzlement	0	0	0	0
Fraud - Credit Card/ATM 0 0 0 Fraud - Impersonation 0 0 0 Fraud - Welfare 0 0 0 Fraud - Wire 0 0 0 Motor Vehicle Theft 0 0 0 Robbery 0 0 0 Stolen Property Offenses 0 0 0 Theft - Pocket-picking 0 0 0 Theft - Pocket-picking 0 0 0 Theft - Purse Snatching 0 0 0 Theft - Shoplifting 0 0 0 Theft From Building 0 0 0 Theft From Motor Vehicle 0 0 0 Theft From Motor Vehicle Parts 0 0 0 Theft - All Other Larceny 0 0 0 Crimes Against Society Drug/Narcotic Violations 2 2 0 Gambling - Betting/Wagering 0 0 0 Gambling -	Extortion/Blackmail	0	0	0	0
Fraud - Impersonation 0	Fraud - False Pretenses	0	0	0	0
Fraud - Welfare 0 0 0 Fraud - Wire 0 0 0 Motor Vehicle Theft 0 0 0 Robbery 0 0 0 Stolen Property Offenses 0 0 0 Theft - Pocket-picking 0 0 0 Theft - Purse Snatching 0 0 0 Theft - Shoplifting 0 0 0 Theft - Shoplifting 0 0 0 Theft From Building 0 0 0 Theft From Motor Vehicle 0 0 0 Theft of Motor Vehicle Parts 0 0 0 Theft - All Other Larceny 0 0 0 Drug/Narcotic Violations 2 2 0 Gambling - Betting/Wagering 0 0	Fraud - Credit Card/ATM	0	0	0	0
Fraud - Wire 0 0 0 Motor Vehicle Theft 0 0 0 Robbery 0 0 0 Stolen Property Offenses 0 0 0 Theft - Pocket-picking 0 0 0 Theft - Purse Snatching 0 0 0 Theft - Purse Snatching 0 0 0 Theft - Shoplifting 0 0 0 Theft - Shoplifting 0 0 0 Theft - Shoplifting 0 0 0 Theft From Building 0 0 0 Theft From Motor Vehicle 0 0 0 Theft of Motor Vehicle Parts 0 0 0 Theft - All Other Larceny 0 0 0 Oright - All Other Larceny 0 0 0 Drug/Narcotic Violations 2 2 0 Gambling - Betting/Wagering 0 0 0 Gambling - Equipment Violations 0 <	Fraud - Impersonation	0	0	0	0
Motor Vehicle Theft 0	· ·	0	0	0	0
Robbery 0 0 0 0 Stolen Property Offenses 0 0 0 0 Theft - Pocket-picking 0 0 0 0 Theft - Purse Snatching 0 0 0 0 Theft - Purse Snatching 0 0 0 0 Theft - Shoplifting 0 0 0 0 Theft From Building 0 0 0 0 Theft From Building 0 0 0 0 Theft From Motor Vehicle 0 0 0 0 Theft of Motor Vehicle Parts 0 0 0 0 Theft - All Other Larceny 0 0 0 0 Crimes Against Society 0 0 0 0 Drug/Narcotic Violations 2 2 2 0 0 Gambling - Betting/Wagering 0 0 0 0 0 Gambling - Equipment Violations 0 0 0	Fraud - Wire	0	0	0	0
Stolen Property Offenses	Motor Vehicle Theft	0	0	0	0
Theft - Pocket-picking 0	Robbery	0	0	0	0
Theft - Pocket-picking 0	Stolen Property Offenses	0	0	0	0
Theft - Purse Snatching 0 0 0 0 Theft - Shoplifting 0 0 0 0 Theft From Building 0 0 0 0 Theft From Coin Machine 0 0 0 0 Theft From Motor Vehicle 0 0 0 0 Theft of Motor Vehicle Parts 0 0 0 0 Theft - All Other Larceny 0 0 0 0 Crimes Against Society 0 0 0 0 Drug/Narcotic Violations 2 2 2 0 0 Gambling - Betting/Wagering 0 0 0 0 0 0 Gambling - Operating/Promoting 0 0 0 0 0 0 0 Gambling - Sports Tampering 0 0 0 0 0 0 0 0 0 Prostitution 0 0 0 0 0 0 0 0 <td></td> <td>0</td> <td>0</td> <td>0</td> <td>0</td>		0	0	0	0
Theft - Shoplifting 0 0 0 0 Theft From Building 0 0 0 0 Theft From Coin Machine 0 0 0 0 Theft From Motor Vehicle 0 0 0 0 Theft of Motor Vehicle Parts 0 0 0 0 Theft - All Other Larceny 0 0 0 0 Crimes Against Society 0 0 0 0 Drug/Narcotic Violations 2 2 2 0 0 Gambling - Betting/Wagering 0 0 0 0 0 0 Gambling - Operating/Promoting 0 0 0 0 0 0 Gambling - Sports Tampering 0 0 0 0 0 0 Pornography/Obscene Material 0 0 0 0 0 0 Prostitution Assisting/Promoting 0 0 0 0 0 0		0	0	0	0
Theft From Building 0 0 0 0 Theft From Coin Machine 0 0 0 0 Theft From Motor Vehicle 0 0 0 0 Theft of Motor Vehicle Parts 0 0 0 0 Theft - All Other Larceny 0 0 0 0 Crimes Against Society 0 0 0 0 Drug/Narcotic Violations 2 2 2 0 0 Gambling - Betting/Wagering 0 0 0 0 0 Gambling - Operating/Promoting 0 0 0 0 0 Gambling - Equipment Violations 0 0 0 0 0 Gambling - Sports Tampering 0 0 0 0 0 Pornography/Obscene Material 0 0 0 0 0 Prostitution Assisting/Promoting 0 0 0 0 0	_	0	0	0	0
Theft From Coin Machine 0 0 0 0 Theft From Motor Vehicle 0 0 0 0 Theft of Motor Vehicle Parts 0 0 0 0 Theft - All Other Larceny 0 0 0 0 Crimes Against Society 0 0 0 0 Drug/Narcotic Violations 2 2 2 0 0 Gambling - Betting/Wagering 0 0 0 0 0 0 Gambling - Operating/Promoting 0 0 0 0 0 0 Gambling - Sports Tampering 0 0 0 0 0 0 Pornography/Obscene Material 0 0 0 0 0 0 Prostitution Assisting/Promoting 0 0 0 0 0 0	·		0	0	0
Theft From Motor Vehicle 0 0 0 0 Theft of Motor Vehicle Parts 0 0 0 0 Theft - All Other Larceny 0 0 0 0 Crimes Against Society Drug/Narcotic Violations 2 2 0 0 Drug/Narcotic Equipment Violations 0 0 0 0 Gambling - Betting/Wagering 0 0 0 0 Gambling - Operating/Promoting 0 0 0 0 Gambling - Sports Tampering 0 0 0 0 Pornography/Obscene Material 0 0 0 0 Prostitution 0 0 0 0	_		0	0	0
Theft of Motor Vehicle Parts 0 0 0 0 Theft - All Other Larceny 0 0 0 0 Crimes Against Society 0 0 0 0 Drug/Narcotic Violations 2 2 2 0 0 Drug/Narcotic Equipment Violations 0 0 0 0 0 Gambling - Betting/Wagering 0 0 0 0 0 0 Gambling - Operating/Promoting 0 <					0
Theft - All Other Larceny 0 0 0 Crimes Against Society Drug/Narcotic Violations 2 2 0 0 Drug/Narcotic Equipment Violations 0 0 0 0 Gambling - Betting/Wagering 0 0 0 0 Gambling - Operating/Promoting 0 0 0 0 Gambling - Equipment Violations 0 0 0 0 Gambling - Sports Tampering 0 0 0 0 Pornography/Obscene Material 0 0 0 0 Prostitution 0 0 0 0 Prostitution Assisting/Promoting 0 0 0 0					0
Crimes Against Society 2 2 0 0 Drug/Narcotic Violations 2 2 0 0 Drug/Narcotic Equipment Violations 0 0 0 0 Gambling - Betting/Wagering 0 0 0 0 Gambling - Operating/Promoting 0 0 0 0 Gambling - Equipment Violations 0 0 0 0 Gambling - Sports Tampering 0 0 0 0 Pornography/Obscene Material 0 0 0 0 Prostitution 0 0 0 0 Prostitution Assisting/Promoting 0 0 0 0					0
Drug/Narcotic Violations 2 2 0 0 Drug/Narcotic Equipment Violations 0 0 0 0 Gambling - Betting/Wagering 0 0 0 0 Gambling - Operating/Promoting 0 0 0 0 Gambling - Equipment Violations 0 0 0 0 Gambling - Sports Tampering 0 0 0 0 Pornography/Obscene Material 0 0 0 0 Prostitution 0 0 0 0 Prostitution Assisting/Promoting 0 0 0 0	·				
Drug/Narcotic Equipment Violations 0 0 0 0 Gambling - Betting/Wagering 0 0 0 0 Gambling - Operating/Promoting 0 0 0 0 Gambling - Equipment Violations 0 0 0 0 Gambling - Sports Tampering 0 0 0 0 Pornography/Obscene Material 0 0 0 0 Prostitution 0 0 0 0 Prostitution Assisting/Promoting 0 0 0 0		2	2	0	0
Gambling - Betting/Wagering 0 0 0 0 Gambling - Operating/Promoting 0 0 0 0 Gambling - Equipment Violations 0 0 0 0 Gambling - Sports Tampering 0 0 0 0 Pornography/Obscene Material 0 0 0 0 Prostitution 0 0 0 0 Prostitution Assisting/Promoting 0 0 0 0					
Gambling - Operating/Promoting 0 0 0 0 Gambling - Equipment Violations 0 0 0 0 Gambling - Sports Tampering 0 0 0 0 Pornography/Obscene Material 0 0 0 0 Prostitution 0 0 0 0 Prostitution Assisting/Promoting 0 0 0 0					0
Gambling - Equipment Violations 0 0 0 0 Gambling - Sports Tampering 0 0 0 0 Pornography/Obscene Material 0 0 0 0 Prostitution 0 0 0 0 Prostitution Assisting/Promoting 0 0 0 0			_		0
Gambling - Sports Tampering 0 0 0 0 Pornography/Obscene Material 0 0 0 0 Prostitution 0 0 0 0 Prostitution Assisting/Promoting 0 0 0 0					0
Pornography/Obscene Material 0 0 0 0 Prostitution 0 0 0 0 Prostitution Assisting/Promoting 0 0 0 0					0
Prostitution 0 0 0 0 0 0 0 0 0 0 0 0 0 0 0 0 0 0 0					
Prostitution Assisting/Promoting 0 0 0					0
					0
ittoapon East violationo I di Ul Ul U					0
					0



West Tennessee Violent Crimes Task Force - 2012

2011 Population Estimate	N/A
Offense Overview	
Offense Total	151
Number Cleared	151
Percent Cleared	100.00 %
Group A Crimes per 100,000 population	N/A
Arrest Overview	
Total Arrests	200
Adult Arrests	199
Juvenile Arrests	1
Unknown Age	0
Arrests per 100,000 population	N/A
Average number offenses/incident	1.37

Domestic Violence Victims		
Offense	Reported	Cleared
Murder	0	0
Aggravated Assault	0	0
Simple Assault	0	0
Intimidation	0	0
Stalking	0	0
Forcible Rape	0	0
Forcible Sodomy	0	0
Sexual Assault W/Object	0	0
Forcible Fondling	0	0
Incest	0	0
Statutory Rape	0	0
Kidnapping/Abduction	0	0
Total	0	0

TIBRS Group B Arrests		
Offense	Adult	Juvenile
Bad Checks	0	0
Curfew/Vagrancy	0	0
Disorderly Conduct	1	0
DUI	2	0
Drunkenness	0	0
Family-Non Violent	0	0
Liquor Law Violations	0	0
Peeping Tom	0	0
Runaway	0	0
Trespass	0	0
All Other Offenses	8	0
Total Group B	11	0

	Offer	nses	Arre	ests
TIBRS Group A Offenses	Reported	Cleared	Adult	Juvenile
Crimes Against Persons				
Murder	0	0	0	0
Negligent Manslaughter	0	0	0	0
Kidnapping/Abduction	0	0	0	0
Forcible Rape	0	0	0	0
Forcible Sodomy	0	0	0	0
Sexual Assault W/Object	0	0	0	0
Forcible Fondling	0	0	0	0
Incest	0	0	0	0
Statutory Rape	0	0	0	0
Aggravated Assault	0	0	0	0
Simple Assault	1	1	0	0
Intimidation	0	0	0	0
Stalking	0	0	0	0
Crimes Against Property				
Arson	0	0	0	0
Bribery	0	0	0	0
Burglary		0	0	0
Counterfeiting/Forgery	0	0	0	0
Destruction/Damage/Vandalism		0	0	0
Embezzlement		0	0	0
Extortion/Blackmail		0	0	0
Fraud - False Pretenses		0	0	0
Fraud - Credit Card/ATM		0	0	0
Fraud - Impersonation		0	0	0
Fraud - Welfare		0	0	0
Fraud - Wire		0	0	0
Motor Vehicle Theft		0	0	0
Robbery		0	0	0
Stolen Property Offenses		0	0	0
Theft - Pocket-picking		0	0	0
Theft - Purse Snatching		0	0	0
Theft - Shoplifting		0	0	0
Theft From Building		0	0	0
Theft From Coin Machine		0	0	0
Theft From Motor Vehicle		0	0	0
Theft of Motor Vehicle Parts		0	0	0
Theft - All Other Larceny		0	0	0
Crimes Against Society	0	O	U	0
Drug/Narcotic Violations	77	77	127	1
Drug/Narcotic Equipment Violations	64	64	58	0
Gambling - Betting/Wagering	04	04	0	0
Gambling - Operating/Promoting		0	0	0
Gambling - Equipment Violations		0	0	0
Gambling - Sports Tampering		0	0	0
Pornography/Obscene Material		0	0	0
Prostitution		0	0	0
Prostitution Assisting/Promoting	0	9	0	0
Weapon Law Violations	9 151	9 151	3 188	0 1
Total Group A Offenses	151	151	188	1





STATE AGENCIES

NOTE: The great majority of state level law enforcement agencies are not first responders to crime incidents but provide investigative, technical, or forensic support to other agencies including sheriff's departments, municipal police departments, and drug task forces.

The agencies that utilize the investigative, technical, or forensic support provided by these state level law enforcement agencies most often are first responders, and therefore it is their responsibility to submit crime statistics to the TIBRS program and the numbers will be included in their data. Reports are not submitted by state level agencies in these cases in order to avoid duplicate reporting and the resulting inflated statistics and inaccurate data.

Tennessee Alcoholic Beverage Commission - 2012

2011 Population Estimate	N/A
Offense Overview	
Offense Total	18
Number Cleared	18
Percent Cleared	100.00 %
Group A Crimes per 100,000 population	N/A
Arrest Overview	
Total Arrests	99
Adult Arrests	98
Juvenile Arrests	1
Unknown Age	0
Arrests per 100,000 population	N/A
Average number offenses/incident	1.06

Domestic Violence Victims		
Offense	Reported	Cleared
Murder	0	0
Aggravated Assault	0	0
Simple Assault	0	0
Intimidation	0	0
Stalking	0	0
Forcible Rape	0	0
Forcible Sodomy	0	0
Sexual Assault W/Object	0	0
Forcible Fondling	0	0
Incest	0	0
Statutory Rape	0	0
Kidnapping/Abduction	0	0
Total	0	0

TIBRS Group B Arrests		
Offense	Adult	Juvenile
Bad Checks	0	0
Curfew/Vagrancy	0	0
Disorderly Conduct	0	0
DUI	0	0
Drunkenness	0	0
Family-Non Violent	0	0
Liquor Law Violations	78	0
Peeping Tom	0	0
Runaway	0	0
Trespass	0	0
All Other Offenses	0	0
Total Group B	78	0

	Offer	nses	Arrests		
TIBRS Group A Offenses	Reported	Cleared	Adult	Juvenile	
Crimes Against Persons					
Murder	0	0	0	0	
Negligent Manslaughter	0	0	0	0	
Kidnapping/Abduction	0	0	0	0	
Forcible Rape	0	0	0	0	
Forcible Sodomy	0	0	0	0	
Sexual Assault W/Object	0	0	0	0	
Forcible Fondling	0	0	0	0	
Incest	0	0	0	0	
Statutory Rape	0	0	0	0	
Aggravated Assault	0	0	0	0	
Simple Assault	0	0	0	0	
Intimidation	0	0	0	0	
Stalking	0	0	0	0	
Crimes Against Property					
Arson	0	0	0	0	
Bribery	0	0	0	0	
Burglary	0	0	0	0	
Counterfeiting/Forgery	1	1	1	0	
Destruction/Damage/Vandalism	0	0	0	0	
Embezzlement	0	0	0	0	
Extortion/Blackmail	0	0	0	0	
Fraud - False Pretenses	0	0	0	0	
Fraud - Credit Card/ATM	0	0	0	0	
Fraud - Impersonation	0	0	0	0	
Fraud - Welfare	0	0	0	0	
Fraud - Wire	0	0	0	0	
Motor Vehicle Theft	0	0	0	0	
Robbery	0	0	0	0	
Stolen Property Offenses	0	0	0	0	
Theft - Pocket-picking	0	0	0	0	
Theft - Purse Snatching	0	0	0	0	
Theft - Shoplifting	0	0	0	0	
Theft From Building	0	0	0	0	
Theft From Coin Machine	0	0	0	0	
Theft From Motor Vehicle	0	0	0	0	
Theft of Motor Vehicle Parts	0	0	0	0	
Theft - All Other Larceny	0	0	0	0	
Crimes Against Society					
Drug/Narcotic Violations	16	16	18	1	
Drug/Narcotic Equipment Violations	1	1	1	0	
Gambling - Betting/Wagering	0	0	0	0	
Gambling - Operating/Promoting	0	0	0	0	
Gambling - Equipment Violations	0	0	0	0	
Gambling - Sports Tampering	0	0	0	0	
Pornography/Obscene Material	0	0	0	0	
Prostitution	0	0	0	0	
Prostitution Assisting/Promoting	0	0	0	0	
Weapon Law Violations	0	0	0	0	
Total Group A Offenses	18	18	20	1	



Tennessee Bureau of Investigation - 2012

2011 Population Estimate	N/A
Offense Overview	
Offense Total	237
Number Cleared	31
Percent Cleared	13.08 %
Group A Crimes per 100,000 population	N/A
Arrest Overview	
Total Arrests	51
Adult Arrests	49
Juvenile Arrests	2
Unknown Age	0
Arrests per 100,000 population	N/A
Average number offenses/incident	1.01

Domestic Violence Victims		
Offense	Reported	Cleared
Murder	0	0
Aggravated Assault	1	0
Simple Assault	1	0
Intimidation	0	0
Stalking	0	0
Forcible Rape	0	0
Forcible Sodomy	0	0
Sexual Assault W/Object	0	0
Forcible Fondling	0	0
Incest	0	0
Statutory Rape	0	0
Kidnapping/Abduction	0	0
Total	2	0

TIBRS Group B Arrests		
Offense	Adult	Juvenile
Bad Checks	0	0
Curfew/Vagrancy	0	0
Disorderly Conduct	0	0
DUI	0	0
Drunkenness	0	0
Family-Non Violent	0	0
Liquor Law Violations	0	0
Peeping Tom	0	0
Runaway	0	0
Trespass	0	0
All Other Offenses	29	2
Total Group B	29	2

	Offenses		Arrests	
TIBRS Group A Offenses	Reported	Cleared	Adult	Juvenile
Crimes Against Persons				
Murder	0	0	0	0
Negligent Manslaughter	0	0	0	0
Kidnapping/Abduction	0	0	0	0
Forcible Rape	0	0	0	0
Forcible Sodomy	0	0	0	0
Sexual Assault W/Object	0	0	0	0
Forcible Fondling	2	2	0	0
Incest	0	0	0	0
Statutory Rape	1	1	1	0
Aggravated Assault	4	2	1	0
Simple Assault	10	3	2	0
Intimidation	4	1	1	0
Stalking	0	0	0	0
Crimes Against Property				
Arson	0	0	0	0
Bribery	1	0	0	o
Burglary	1	1	0	0
Counterfeiting/Forgery	2	0	0	o
Destruction/Damage/Vandalism	0	0	0	0
Embezzlement	3	2	2	0
Extortion/Blackmail	0	0	0	0
Fraud - False Pretenses	16	0	0	o
Fraud - Credit Card/ATM	2	0	0	0
Fraud - Impersonation	1	0	0	o
Fraud - Welfare	5	1	0	o
Fraud - Wire	7	2	0	0
Motor Vehicle Theft	0	0	0	o
Robbery	0	0	0	0
Stolen Property Offenses	0	0	0	0
Theft - Pocket-picking	0	0	0	0
Theft - Purse Snatching	0	0	0	0
Theft - Shoplifting	0	0	0	0
Theft From Building	1	0	0	0
Theft From Coin Machine	0	0	0	0
Theft From Motor Vehicle	0	0	0	0
Theft of Motor Vehicle Parts	0	0	0	0
Theft - All Other Larceny	4	0	0	0
Crimes Against Society				
Drug/Narcotic Violations	157	15	13	0
Drug/Narcotic Equipment Violations	1	1	0	o
Gambling - Betting/Wagering	0	0	0	0
Gambling - Operating/Promoting	0	0	0	0
Gambling - Equipment Violations	0	0	0	0
Gambling - Sports Tampering	0	0	0	0
Pornography/Obscene Material	14	0	0	0
Prostitution	0	0	0	0
Prostitution Assisting/Promoting	0	0	0	0
Weapon Law Violations	1	0	0	0
Total Group A Offenses	237	31	20	0



Tennessee Department of Correction - 2012

2011 Population Estimate	N/A
Offense Overview	
Offense Total	70
Number Cleared	47
Percent Cleared	67.14 %
Group A Crimes per 100,000 population	N/A
Arrest Overview	
Total Arrests	68
Adult Arrests	68
Juvenile Arrests	0
Unknown Age	0
Arrests per 100,000 population	N/A
Average number offenses/incident	1.11

Domestic Violence Victims		
Offense	Reported	Cleared
Murder	0	0
Aggravated Assault	0	0
Simple Assault	0	0
Intimidation	1	0
Stalking	0	0
Forcible Rape	0	0
Forcible Sodomy	0	0
Sexual Assault W/Object	0	0
Forcible Fondling	0	0
Incest	0	0
Statutory Rape	0	0
Kidnapping/Abduction	0	0
Total	1	0

TIBRS Group B Arrests		
Offense	Adult	Juvenile
Bad Checks	0	0
Curfew/Vagrancy	0	0
Disorderly Conduct	0	0
DUI	0	0
Drunkenness	0	0
Family-Non Violent	0	0
Liquor Law Violations	0	0
Peeping Tom	0	0
Runaway	0	0
Trespass	0	0
All Other Offenses	22	0
Total Group B	22	0

	Offenses		Arrests		
TIBRS Group A Offenses	Reported	Cleared	Adult	Juvenile	
Crimes Against Persons					
Murder	0	0	0	0	
Negligent Manslaughter	0	0	0	0	
Kidnapping/Abduction	1	0	0	0	
Forcible Rape	0	0	0	0	
Forcible Sodomy	0	0	0	0	
Sexual Assault W/Object	0	0	0	0	
Forcible Fondling	0	0	0	0	
Incest	0	0	0	0	
Statutory Rape	0	0	0	0	
Aggravated Assault	17	12	12	0	
Simple Assault	5	5	3	0	
Intimidation	1	0	0	0	
Stalking	0	0	0	0	
Crimes Against Property					
Arson	0	0	0	0	
Bribery	2	1	1	0	
Burglary	1	0	0	0	
Counterfeiting/Forgery	1	0	0	0	
Destruction/Damage/Vandalism	0	0	0	0	
Embezzlement	0	0	0	0	
Extortion/Blackmail	0	0	0	0	
Fraud - False Pretenses	0	0	0	0	
Fraud - Credit Card/ATM	0	0	0	0	
Fraud - Impersonation	0	0	0	0	
Fraud - Welfare	0	0	0	0	
Fraud - Wire	0	0	0	0	
Motor Vehicle Theft	0	0	0	0	
Robbery	0	0	0	0	
Stolen Property Offenses	1	0	0	0	
Theft - Pocket-picking	0	0	0	0	
Theft - Purse Snatching	0	0	0	0	
Theft - Shoplifting	0	0	0	0	
Theft From Building	0	0	0	0	
Theft From Coin Machine	0	0	0	0	
Theft From Motor Vehicle	0	0	0	0	
Theft of Motor Vehicle Parts	0	0	0	0	
Theft - All Other Larceny	0	0	0	0	
Crimes Against Society					
Drug/Narcotic Violations	28	21	22	0	
Drug/Narcotic Equipment Violations	0	0	1	0	
Gambling - Betting/Wagering	0	0	0	0	
Gambling - Operating/Promoting	0	0	0	0	
Gambling - Equipment Violations	0	0	0	0	
Gambling - Sports Tampering	0	0	0	0	
Pornography/Obscene Material	0	0	0	0	
Prostitution	0	0	0	0	
Prostitution Assisting/Promoting	0	0	0	0	
Weapon Law Violations	13	8	7	0	
Total Group A Offenses	70	47	46	0	



Tennessee Department of Revenue - 2012

2011 Population Estimate	N/A
Offense Overview	
Offense Total	0
Number Cleared	0
Percent Cleared	0.00 %
Group A Crimes per 100,000 population	N/A
Arrest Overview	
Total Arrests	1
Adult Arrests	1
Juvenile Arrests	0
Unknown Age	0
Arrests per 100,000 population	N/A
Average number offenses/incident	0.00

Domestic Violence Victims		
Offense	Reported	Cleared
Murder	0	0
Aggravated Assault	0	0
Simple Assault	0	0
Intimidation	0	0
Stalking	0	0
Forcible Rape	0	0
Forcible Sodomy	0	0
Sexual Assault W/Object	0	0
Forcible Fondling	0	0
Incest	0	0
Statutory Rape	0	0
Kidnapping/Abduction	0	0
Total	0	0

TIBRS Group B Arrests		
Offense	Adult	Juvenile
Bad Checks	0	0
Curfew/Vagrancy	0	0
Disorderly Conduct	0	0
DUI	0	0
Drunkenness	0	0
Family-Non Violent	0	0
Liquor Law Violations	0	0
Peeping Tom	0	0
Runaway	0	0
Trespass	0	0
All Other Offenses	1	0
Total Group B	1	0

	Offenses		Arrests	
TIBRS Group A Offenses	Reported	Cleared	Adult	Juvenile
Crimes Against Persons				
Murder	0	0	0	0
Negligent Manslaughter	0	0	0	0
Kidnapping/Abduction	0	0	0	0
Forcible Rape	0	0	0	0
Forcible Sodomy	0	0	0	0
Sexual Assault W/Object	0	0	0	0
Forcible Fondling	0	0	0	0
Incest	0	0	0	0
Statutory Rape	0	0	0	0
Aggravated Assault	0	0	0	0
Simple Assault	0	0	0	0
Intimidation	0	0	0	0
Stalking	0	0	0	0
Crimes Against Property				
Arson	0	0	0	0
Bribery	0	0	0	0
Burglary	0	0	0	0
Counterfeiting/Forgery	0	0	0	0
Destruction/Damage/Vandalism	0	0	0	0
Embezzlement	0	0	0	0
Extortion/Blackmail	0	0	0	0
Fraud - False Pretenses	0	0	0	0
Fraud - Credit Card/ATM	0	0	0	0
Fraud - Impersonation	0	0	0	0
Fraud - Welfare	0	0	0	0
Fraud - Wire	0	0	0	0
Motor Vehicle Theft	0	0	0	0
Robbery	0	0	0	0
Stolen Property Offenses	0	0	0	0
Theft - Pocket-picking	0	0	0	0
Theft - Purse Snatching	0	0	0	0
Theft - Shoplifting	0	0	0	0
Theft From Building	0	0	0	0
Theft From Coin Machine	0	0	0	0
Theft From Motor Vehicle	0	0	0	0
Theft of Motor Vehicle Parts	0	0	0	0
Theft - All Other Larceny	0	0	0	0
Crimes Against Society				
Drug/Narcotic Violations	0	0	0	0
Drug/Narcotic Equipment Violations	0	0	0	0
Gambling - Betting/Wagering	0	0	0	0
Gambling - Operating/Promoting	0	0	0	0
Gambling - Equipment Violations	0	0	0	0
Gambling - Sports Tampering	0	0	0	0
Pornography/Obscene Material		0	0	0
Prostitution		0	0	0
Prostitution Assisting/Promoting		0	0	0
Weapon Law Violations		0	0	0
Total Group A Offenses	0	0	0	0
	ľ			ı



Tennessee Department of Safety - 2012

2011 Population Estimate	N/A
Offense Overview	
Offense Total	1,774
Number Cleared	1,735
Percent Cleared	97.80 %
Group A Crimes per 100,000 population	N/A
Arrest Overview	
Total Arrests	7,404
Adult Arrests	7,301
Juvenile Arrests	103
Unknown Age	0
Arrests per 100,000 population	N/A
Average number offenses/incident	1.24

Domestic Violence Victims		
Offense	Reported	Cleared
Murder	1	1
Aggravated Assault	6	6
Simple Assault	4	4
Intimidation	2	2
Stalking	1	1
Forcible Rape	0	0
Forcible Sodomy	0	0
Sexual Assault W/Object	0	0
Forcible Fondling	0	0
Incest	0	0
Statutory Rape	0	0
Kidnapping/Abduction	0	0
Total	14	14

TIBRS Group B Arrests		
Offense	Adult	Juvenile
Bad Checks	2	0
Curfew/Vagrancy	0	0
Disorderly Conduct	7	0
DUI	5,183	42
Drunkenness	187	2
Family-Non Violent	2	0
Liquor Law Violations	123	9
Peeping Tom	0	0
Runaway	0	1
Trespass	0	0
All Other Offenses	396	11
Total Group B	5,900	65

	Offenses		Arrests	
TIBRS Group A Offenses	Reported	Cleared	Adult	Juvenile
Crimes Against Persons				
Murder	1	1	1	0
Negligent Manslaughter	1	1	1	0
Kidnapping/Abduction	1	1	1	0
Forcible Rape	0	0	0	0
Forcible Sodomy	0	0	0	0
Sexual Assault W/Object	0	0	0	0
Forcible Fondling	0	0	0	0
Incest	0	0	0	0
Statutory Rape	0	0	0	0
Aggravated Assault	51	50	36	2
Simple Assault	17	17	12	2
Intimidation	7	7	5	1
Stalking	1	1	1	0
Crimes Against Property				
Arson	2	2	2	0
Bribery	0	0	0	0
Burglary	0	0	0	0
Counterfeiting/Forgery	4	4	3	0
Destruction/Damage/Vandalism	4	4	2	0
Embezzlement	0	0	0	0
Extortion/Blackmail	0	0	0	0
Fraud - False Pretenses	6	6	6	0
Fraud - Credit Card/ATM	0	0	0	0
Fraud - Impersonation	109	108	89	3
Fraud - Welfare	0	0	0	0
Fraud - Wire	0	0	0	0
Motor Vehicle Theft	38	37	29	6
Robbery	0	0	0	0
Stolen Property Offenses	18	17	19	0
Theft - Pocket-picking	0	0	0	0
Theft - Purse Snatching	0	0	0	0
Theft - Shoplifting	0	0	0	0
Theft From Building	1	1	1	0
Theft From Coin Machine	0	0	0	0
Theft From Motor Vehicle	6	6	6	1
Theft of Motor Vehicle Parts	2	2	2	0
Theft - All Other Larceny	6	6	6	0
Crimes Against Society				
Drug/Narcotic Violations	973	948	939	18
Drug/Narcotic Equipment Violations	409	402	156	4
Gambling - Betting/Wagering	0	0	0	0
Gambling - Operating/Promoting	0	0	0	0
Gambling - Equipment Violations	0	0	0	0
Gambling - Sports Tampering	0	0	0	0
Pornography/Obscene Material	0	0	0	0
Prostitution	0	0	0	0
Prostitution Assisting/Promoting	0	0	0	0
Weapon Law Violations	117	114	84	1
Total Group A Offenses	1,774	1,735	1,401	38



Tennessee Office of Inspector General - 2012

2011 Population Estimate	N/A
Offense Overview	
Offense Total	360
Number Cleared	204
Percent Cleared	56.67 %
Group A Crimes per 100,000 population	N/A
Arrest Overview	
Total Arrests	95
Adult Arrests	95
Juvenile Arrests	0
Unknown Age	0
Arrests per 100,000 population	N/A
Average number offenses/incident	1.41

Domestic Violence Victims		
Offense	Reported	Cleared
Murder	0	0
Aggravated Assault	0	0
Simple Assault	0	0
Intimidation	0	0
Stalking	0	0
Forcible Rape	0	0
Forcible Sodomy	0	0
Sexual Assault W/Object	0	0
Forcible Fondling	0	0
Incest	0	0
Statutory Rape	0	0
Kidnapping/Abduction	0	0
Total	0	0

TIBRS Group B Arrests		
Offense	Adult	Juvenile
Bad Checks	0	0
Curfew/Vagrancy	0	0
Disorderly Conduct	0	0
DUI	0	0
Drunkenness	0	0
Family-Non Violent	0	0
Liquor Law Violations	0	0
Peeping Tom	0	0
Runaway	0	0
Trespass	0	0
All Other Offenses	0	0
Total Group B	0	0

	Offenses		Arrests	
TIBRS Group A Offenses	Reported	Cleared	Adult	Juvenile
Crimes Against Persons				
Murder	0	0	0	0
Negligent Manslaughter	0	0	0	0
Kidnapping/Abduction	0	0	0	0
Forcible Rape	0	0	0	0
Forcible Sodomy	0	0	0	0
Sexual Assault W/Object	0	0	0	0
Forcible Fondling	0	0	0	0
Incest	0	0	0	0
Statutory Rape	0	0	0	0
Aggravated Assault	0	0	0	0
Simple Assault	0	0	0	0
Intimidation	0	0	0	0
Stalking	0	0	0	0
Crimes Against Property				
Arson	0	0	0	0
Bribery	0	0	0	0
Burglary	0	0	0	0
Counterfeiting/Forgery	17	16	0	0
Destruction/Damage/Vandalism	0	0	0	0
Embezzlement	0	0	0	0
Extortion/Blackmail	0	0	0	0
Fraud - False Pretenses	39	38	0	0
Fraud - Credit Card/ATM	0	0	0	0
Fraud - Impersonation	12	11	0	0
Fraud - Welfare	255	103	95	0
Fraud - Wire	0	0	0	0
Motor Vehicle Theft	0	0	0	0
Robbery	0	0	0	0
Stolen Property Offenses	0	0	0	0
Theft - Pocket-picking	0	0	0	0
Theft - Purse Snatching	0	0	0	0
Theft - Shoplifting	0	0	0	0
Theft From Building	0	0	0	0
Theft From Coin Machine	0	0	0	0
Theft From Motor Vehicle	0	0	0	0
Theft of Motor Vehicle Parts	0	0	0	0
Theft - All Other Larceny	0	0	0	0
Crimes Against Society				
Drug/Narcotic Violations	37	36	0	0
Drug/Narcotic Equipment Violations	0	0	0	0
Gambling - Betting/Wagering	0	0	0	0
Gambling - Operating/Promoting	0	0	0	0
Gambling - Equipment Violations	0	0	0	0
Gambling - Sports Tampering	0	0	0	0
Pornography/Obscene Material		0	0	0
Prostitution		0	0	0
Prostitution Assisting/Promoting		0	0	0
Weapon Law Violations		0	0	0
Total Group A Offenses	360	204	95	0
	l 530	_5-	50	ı



Tennessee State Fire Marshal - 2012

2011 Population Estimate	N/A
Offense Overview	
Offense Total	27
Number Cleared	3
Percent Cleared	11.11 %
Group A Crimes per 100,000 population	N/A
Arrest Overview	
Total Arrests	3
Adult Arrests	3
Juvenile Arrests	0
Unknown Age	0
Arrests per 100,000 population	N/A
Average number offenses/incident	1.00

Domestic Violence Victims		
Offense	Reported	Cleared
Murder	0	0
Aggravated Assault	0	0
Simple Assault	0	0
Intimidation	0	0
Stalking	0	0
Forcible Rape	0	0
Forcible Sodomy	0	0
Sexual Assault W/Object	0	0
Forcible Fondling	0	0
Incest	0	0
Statutory Rape	0	0
Kidnapping/Abduction	0	0
Total	0	0

TIBRS Group B Arrests		
Offense	Adult	Juvenile
Bad Checks	0	0
Curfew/Vagrancy	0	0
Disorderly Conduct	0	0
DUI	0	0
Drunkenness	0	0
Family-Non Violent	0	0
Liquor Law Violations	0	0
Peeping Tom	0	0
Runaway	0	0
Trespass	0	0
All Other Offenses	0	0
Total Group B	0	0

	Offenses		Arrests	
TIBRS Group A Offenses	Reported	Cleared	Adult	Juvenile
Crimes Against Persons				
Murder	0	0	0	0
Negligent Manslaughter	0	0	0	0
Kidnapping/Abduction	0	0	0	0
Forcible Rape	0	0	0	0
Forcible Sodomy	0	0	0	0
Sexual Assault W/Object	0	0	0	0
Forcible Fondling	0	0	0	0
Incest	0	0	0	0
Statutory Rape	0	0	0	0
Aggravated Assault	0	0	0	0
Simple Assault	0	0	0	0
Intimidation	0	0	0	0
Stalking	0	0	0	0
Crimes Against Property				
Arson	27	3	3	0
Bribery	0	0	0	0
Burglary	0	0	0	0
Counterfeiting/Forgery	0	0	0	0
Destruction/Damage/Vandalism	0	0	0	0
Embezzlement	0	0	0	0
Extortion/Blackmail	0	0	0	0
Fraud - False Pretenses	0	0	0	0
Fraud - Credit Card/ATM	0	0	0	0
Fraud - Impersonation	0	0	0	0
Fraud - Welfare	0	0	0	0
Fraud - Wire	0	0	0	0
Motor Vehicle Theft	0	0	0	0
Robbery	0	0	0	0
Stolen Property Offenses	0	0	0	0
Theft - Pocket-picking	0	0	0	0
Theft - Purse Snatching	0	0	0	0
Theft - Shoplifting	0	0	0	0
Theft From Building	0	0	0	0
Theft From Coin Machine		0	0	0
Theft From Motor Vehicle		0	0	0
Theft of Motor Vehicle Parts	0	0	0	0
Theft - All Other Larceny		0	0	0
Crimes Against Society				
Drug/Narcotic Violations	0	0	0	0
Drug/Narcotic Equipment Violations		0	0	0
Gambling - Betting/Wagering		0	0	0
Gambling - Detting/Wagering Gambling - Operating/Promoting		0	0	0
Gambling - Equipment Violations		0	0	0
Gambling - Sports Tampering		0	0	0
Pornography/Obscene Material		0	0	0
Prostitution		0	0	0
		0	0	0
Prostitution Assisting/Promoting Weapon Law Violations		0	0	0
Total Group A Offenses	27	3	3	0
Total Group A Offenses	21	3	3	U



TWRA-Crossville - 2012

2011 Population Estimate	N/A
Offense Overview	
Offense Total	14
Number Cleared	14
Percent Cleared	100.00 %
Group A Crimes per 100,000 population	N/A
Arrest Overview	
Total Arrests	79
Adult Arrests	77
Juvenile Arrests	2
Unknown Age	0
Arrests per 100,000 population	N/A
Average number offenses/incident	1.56

Domestic Violence Victims		
Offense	Reported	Cleared
Murder	0	0
Aggravated Assault	0	0
Simple Assault	0	0
Intimidation	0	0
Stalking	0	0
Forcible Rape	0	0
Forcible Sodomy	0	0
Sexual Assault W/Object	0	0
Forcible Fondling	0	0
Incest	0	0
Statutory Rape	0	0
Kidnapping/Abduction	0	0
Total	0	0

TIBRS Group B Arrests		
Offense	Adult	Juvenile
Bad Checks	0	0
Curfew/Vagrancy	0	0
Disorderly Conduct	0	0
DUI	45	0
Drunkenness	3	0
Family-Non Violent	0	0
Liquor Law Violations	0	0
Peeping Tom	0	0
Runaway	0	0
Trespass	0	0
All Other Offenses	21	1
Total Group B	69	1

	Offenses		Arrests	
TIBRS Group A Offenses	Reported	Cleared	Adult	Juvenile
Crimes Against Persons				
Murder	0	0	0	0
Negligent Manslaughter	0	0	0	0
Kidnapping/Abduction	0	0	0	0
Forcible Rape	0	0	0	0
Forcible Sodomy	0	0	0	0
Sexual Assault W/Object	0	0	0	0
Forcible Fondling	0	0	0	0
Incest	0	0	0	0
Statutory Rape	0	0	0	0
Aggravated Assault	0	0	0	0
Simple Assault	0	0	0	0
Intimidation	0	0	0	0
Stalking	0	0	0	0
Crimes Against Property				
Arson	0	0	0	0
Bribery	0	0	0	0
Burglary	0	0	0	0
Counterfeiting/Forgery	0	0	0	0
Destruction/Damage/Vandalism	0	0	0	0
Embezzlement	0	0	0	0
Extortion/Blackmail	0	0	0	0
Fraud - False Pretenses	0	0	0	0
Fraud - Credit Card/ATM	0	0	0	0
Fraud - Impersonation	0	0	0	0
Fraud - Welfare	0	0	0	0
Fraud - Wire	0	0	0	0
Motor Vehicle Theft	0	0	0	0
Robbery	0	0	0	0
Stolen Property Offenses	0	0	0	0
Theft - Pocket-picking	0	0	0	0
Theft - Purse Snatching	0	0	0	0
Theft - Shoplifting	0	0	0	0
Theft From Building	0	0	0	0
Theft From Coin Machine	0	0	0	0
Theft From Motor Vehicle	0	0	0	0
Theft of Motor Vehicle Parts	0	0	0	0
Theft - All Other Larceny	0	0	0	0
Crimes Against Society	Ü	Ü		ű
Drug/Narcotic Violations	9	9	8	1
Drug/Narcotic Equipment Violations	5	5	0	0
Gambling - Betting/Wagering	0	0	0	0
Gambling - Operating/Promoting	0	0	0	0
Gambling - Operating/Promoting Gambling - Equipment Violations	0	0	0	0
	0	0	0	0
Gambling - Sports Tampering				
Pornography/Obscene Material Prostitution	0	0	0	0
	0	0	0	0
Prostitution Assisting/Promoting Weapon Law Violations	0	0	0	0
-	14	0 14		0
Total Group A Offenses	14	14	8	1



TWRA-Jackson - 2012

2011 Population Estimate	N/A
Offense Overview	
Offense Total	4
Number Cleared	4
Percent Cleared	100.00 %
Group A Crimes per 100,000 population	N/A
Arrest Overview	
Total Arrests	49
Adult Arrests	49
Juvenile Arrests	0
Unknown Age	0
Arrests per 100,000 population	N/A
Average number offenses/incident	1.33

Domestic Violence Victims		
Offense	Reported	Cleared
Murder	0	0
Aggravated Assault	0	0
Simple Assault	0	0
Intimidation	0	0
Stalking	0	0
Forcible Rape	0	0
Forcible Sodomy	0	0
Sexual Assault W/Object	0	0
Forcible Fondling	0	0
Incest	0	0
Statutory Rape	0	0
Kidnapping/Abduction	0	0
Total	0	0

TIBRS Group B Arrests		
Offense	Adult	Juvenile
Bad Checks	0	0
Curfew/Vagrancy	0	0
Disorderly Conduct	0	o
DUI	28	o
Drunkenness	1	o
Family-Non Violent	0	0
Liquor Law Violations	1	o
Peeping Tom	0	0
Runaway	0	o
Trespass	0	o
All Other Offenses	16	0
Total Group B	46	0

	Offenses		Arrests	
TIBRS Group A Offenses	Reported	Cleared	Adult	Juvenile
Crimes Against Persons				
Murder	0	0	0	0
Negligent Manslaughter	0	0	0	0
Kidnapping/Abduction	0	0	0	0
Forcible Rape	0	0	0	0
Forcible Sodomy	0	0	0	0
Sexual Assault W/Object	0	0	0	0
Forcible Fondling	0	0	0	0
Incest	0	0	0	0
Statutory Rape	0	0	0	0
Aggravated Assault	0	0	0	0
Simple Assault	0	0	0	0
Intimidation	0	0	0	0
Stalking	0	0	0	0
Crimes Against Property				
Arson	0	0	0	0
Bribery	0	0	0	0
Burglary	0	0	0	0
Counterfeiting/Forgery	0	0	0	0
Destruction/Damage/Vandalism	0	0	0	0
Embezzlement	0	0	0	0
Extortion/Blackmail	0	0	0	0
Fraud - False Pretenses	0	0	0	0
Fraud - Credit Card/ATM	0	0	0	0
Fraud - Impersonation	0	0	0	0
Fraud - Welfare	0	0	0	0
Fraud - Wire	0	0	0	0
Motor Vehicle Theft	0	0	0	0
Robbery	0	0	0	0
Stolen Property Offenses	0	0	0	0
Theft - Pocket-picking	0	0	0	0
Theft - Purse Snatching	0	0	0	0
Theft - Shoplifting	0	0	0	0
Theft From Building	0	0	0	0
Theft From Coin Machine	0	0	0	0
Theft From Motor Vehicle	0	0	0	0
Theft of Motor Vehicle Parts	0	0	0	0
Theft - All Other Larceny	0	0	0	0
Crimes Against Society				
Drug/Narcotic Violations	3	3	3	0
Drug/Narcotic Equipment Violations	1	1	0	0
Gambling - Betting/Wagering	0	0	0	0
Gambling - Operating/Promoting	0	0	0	0
Gambling - Equipment Violations	0	0	0	0
Gambling - Sports Tampering	0	0	0	0
Pornography/Obscene Material	0	0	0	0
Prostitution	0	0	0	0
Prostitution Assisting/Promoting	0	0	0	0
Weapon Law Violations	0	0	0	0
Total Group A Offenses	4	4	3	0
Total Group A Offenses	4	4	3	U



TWRA-Morristown - 2012

2011 Population Estimate	N/A
Offense Overview	
Offense Total	28
Number Cleared	28
Percent Cleared	100.00 %
Group A Crimes per 100,000 population	N/A
Arrest Overview	
Total Arrests	89
Adult Arrests	84
Juvenile Arrests	5
Unknown Age	0
Arrests per 100,000 population	N/A
Average number offenses/incident	1.12

Domestic Violence Victims		
Offense	Reported	Cleared
Murder	0	0
Aggravated Assault	0	0
Simple Assault	0	0
Intimidation	0	0
Stalking	0	0
Forcible Rape	0	0
Forcible Sodomy	0	0
Sexual Assault W/Object	0	0
Forcible Fondling	0	0
Incest	0	0
Statutory Rape	0	0
Kidnapping/Abduction	0	0
Total	0	0

TIBRS Group B Arrests		
Offense	Adult	Juvenile
Bad Checks	0	0
Curfew/Vagrancy	0	0
Disorderly Conduct	1	0
DUI	15	0
Drunkenness	3	0
Family-Non Violent	0	0
Liquor Law Violations	2	0
Peeping Tom	0	0
Runaway	0	0
Trespass	0	0
All Other Offenses	42	1
Total Group B	63	1

	Offenses		Arrests	
TIBRS Group A Offenses	Reported	Cleared	Adult	Juvenile
Crimes Against Persons				
Murder	0	0	0	0
Negligent Manslaughter	0	0	0	0
Kidnapping/Abduction	0	0	0	0
Forcible Rape	0	0	0	0
Forcible Sodomy	0	0	0	0
Sexual Assault W/Object	0	0	0	0
Forcible Fondling	0	0	0	0
Incest	0	0	0	0
Statutory Rape	0	0	0	0
Aggravated Assault	0	0	0	0
Simple Assault	0	0	0	0
Intimidation	0	0	0	0
Stalking	0	0	0	0
Crimes Against Property				
Arson	0	0	0	0
Bribery	0	0	0	0
Burglary	0	0	0	0
Counterfeiting/Forgery	0	0	0	0
Destruction/Damage/Vandalism	0	0	0	0
Embezzlement	0	0	0	0
Extortion/Blackmail	0	0	0	0
Fraud - False Pretenses	0	0	0	0
Fraud - Credit Card/ATM	0	0	0	0
Fraud - Impersonation	2	2	2	0
Fraud - Welfare	0	0	0	0
Fraud - Wire	0	0	0	0
Motor Vehicle Theft	0	0	0	0
Robbery	0	0	0	0
Stolen Property Offenses	0	0	0	0
Theft - Pocket-picking	0	0	0	0
Theft - Purse Snatching	0	0	0	0
Theft - Shoplifting	0	0	0	0
Theft From Building	0	0	0	0
Theft From Coin Machine	0	0	0	0
Theft From Motor Vehicle	0	0	0	0
Theft of Motor Vehicle Parts	0	0	0	0
Theft - All Other Larceny	0	0	0	0
Crimes Against Society				
Drug/Narcotic Violations	21	21	17	4
Drug/Narcotic Equipment Violations	5	5	2	0
Gambling - Betting/Wagering	0	0	0	0
Gambling - Operating/Promoting	0	0	0	0
Gambling - Equipment Violations	0	0	0	0
Gambling - Sports Tampering	0	0	0	0
Pornography/Obscene Material	0	0	0	0
Prostitution	0	0	0	0
Prostitution Assisting/Promoting	0	0	0	0
Weapon Law Violations	0	0	0	0
Total Group A Offenses	28	28	21	4
Total Group A Offenses	20	20	41	- 4



TWRA-Nashville - 2012

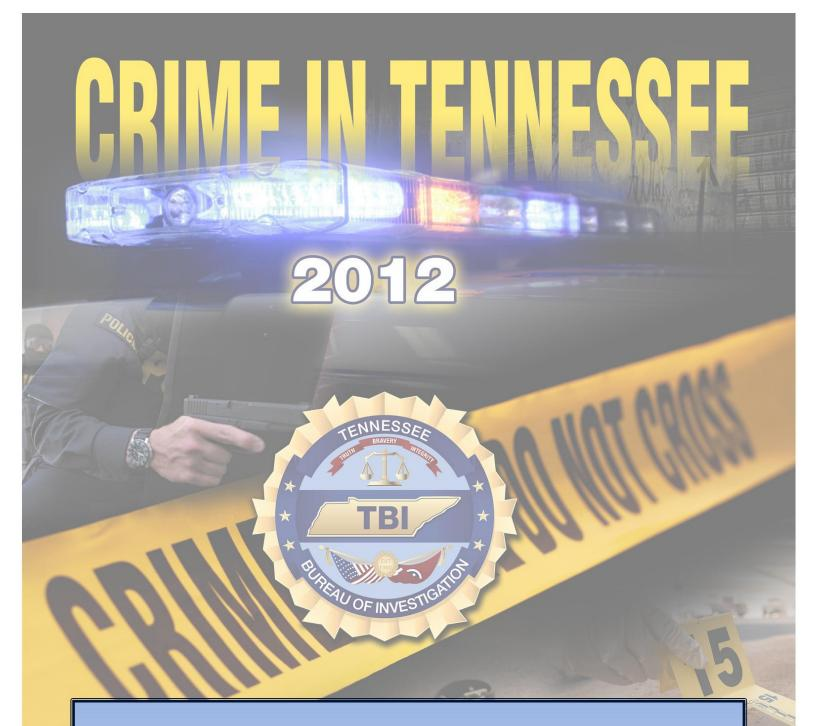
2011 Population Estimate	N/A
Offense Overview	
Offense Total	32
Number Cleared	32
Percent Cleared	100.00 %
Group A Crimes per 100,000 population	N/A
Arrest Overview	
Total Arrests	85
Adult Arrests	81
Juvenile Arrests	4
Unknown Age	0
Arrests per 100,000 population	N/A
Average number offenses/incident	1.28

Domestic Violence Victims		
Offense	Reported	Cleared
Murder	0	0
Aggravated Assault	0	0
Simple Assault	0	0
Intimidation	0	0
Stalking	0	0
Forcible Rape	0	0
Forcible Sodomy	0	0
Sexual Assault W/Object	0	0
Forcible Fondling	0	0
Incest	0	0
Statutory Rape	0	0
Kidnapping/Abduction	0	0
Total	0	0

TIBRS Group B Arrests		
Offense	Adult	Juvenile
Bad Checks	0	0
Curfew/Vagrancy	0	0
Disorderly Conduct	0	0
DUI	11	0
Drunkenness	3	0
Family-Non Violent	0	0
Liquor Law Violations	0	0
Peeping Tom	0	0
Runaway	0	0
Trespass	0	0
All Other Offenses	44	2
Total Group B	58	2

	Offenses		Arrests	
TIBRS Group A Offenses	Reported	Cleared	Adult	Juvenile
Crimes Against Persons				
Murder	0	0	0	0
Negligent Manslaughter	0	0	0	0
Kidnapping/Abduction	0	0	0	0
Forcible Rape	0	0	0	0
Forcible Sodomy	0	0	0	o
Sexual Assault W/Object	0	0	0	0
Forcible Fondling	0	0	0	o
Incest	0	0	0	0
Statutory Rape	0	0	0	o
Aggravated Assault	0	0	0	0
Simple Assault	0	0	0	0
Intimidation	0	0	0	0
Stalking	0	0	0	0
Crimes Against Property				
Arson	0	0	0	0
Bribery	0	0	0	0
Burglary	0	0	0	0
Counterfeiting/Forgery	0	0	0	0
Destruction/Damage/Vandalism	0	0	0	0
Embezzlement	0	0	0	0
Extortion/Blackmail	0	0	0	0
Fraud - False Pretenses	0	0	0	0
Fraud - Credit Card/ATM	0	0	0	0
Fraud - Impersonation	1	1	1	0
Fraud - Welfare	0	0	0	0
Fraud - Wire	0	0	0	0
Motor Vehicle Theft	0	0	0	0
Robbery	0	0	0	0
Stolen Property Offenses	0	0	0	0
Theft - Pocket-picking	0	0	0	0
Theft - Purse Snatching	0	0	0	0
Theft - Shoplifting	0	0	0	0
Theft From Building	0	0	0	0
Theft From Coin Machine	0	0	0	0
Theft From Motor Vehicle	0	0	0	0
Theft of Motor Vehicle Parts	0	0	0	0
Theft - All Other Larceny	0	0	0	0
Crimes Against Society	ű	Ü		
Drug/Narcotic Violations	22	22	21	1
Drug/Narcotic Equipment Violations	9	9	1	1
Gambling - Betting/Wagering	0	0	0	0
Gambling - Detaing/Wagering Gambling - Operating/Promoting	0	0	0	0
Gambling - Equipment Violations		0	0	0
Gambling - Equipment Violations Gambling - Sports Tampering	0	0	0	0
Pornography/Obscene Material	0	0	0	0
Prostitution	0	0	0	0
Prostitution Assisting/Promoting	0	0	0	0
Weapon Law Violations	0	0	0	0
Total Group A Offenses	32	32	23	2
Total Group A Offenses	ა∠	32	23	





STATE PARKS

Bicentennial Capitol Mall State Park - 2012

2011 Population Estimate	N/A
Offense Overview	
Offense Total	9
Number Cleared	0
Percent Cleared	0.00 %
Group A Crimes per 100,000 population	N/A
Arrest Overview	
Total Arrests	4
Adult Arrests	4
Juvenile Arrests	0
Unknown Age	0
Arrests per 100,000 population	N/A
Average number offenses/incident	1.00

Domestic Violence Victims		
Offense	Reported	Cleared
Murder	0	0
Aggravated Assault	0	0
Simple Assault	0	0
Intimidation	0	0
Stalking	0	0
Forcible Rape	0	0
Forcible Sodomy	0	0
Sexual Assault W/Object	0	0
Forcible Fondling	0	0
Incest	0	0
Statutory Rape	0	0
Kidnapping/Abduction	0	0
Total	0	0

TIBRS Group B Arrests		
Offense	Adult	Juvenile
Bad Checks	0	0
Curfew/Vagrancy	0	0
Disorderly Conduct	2	0
DUI	0	0
Drunkenness	1	0
Family-Non Violent	0	0
Liquor Law Violations	0	0
Peeping Tom	0	0
Runaway	0	0
Trespass	1	0
All Other Offenses	0	0
Total Group B	4	0

	Offer	ises	Arrests		
TIBRS Group A Offenses	Reported	Cleared	Adult	Juvenile	
Crimes Against Persons					
Murder	0	0	0	0	
Negligent Manslaughter	0	0	0	0	
Kidnapping/Abduction	0	0	0	0	
Forcible Rape	0	0	0	0	
Forcible Sodomy	0	0	0	0	
Sexual Assault W/Object	0	0	0	0	
Forcible Fondling	0	0	0	0	
Incest	0	0	0	0	
Statutory Rape	0	0	0	0	
Aggravated Assault	0	0	0	0	
Simple Assault	0	0	0	0	
Intimidation	2	0	0	0	
Stalking	0	0	0	0	
Crimes Against Property					
Arson	0	0	0	0	
Bribery	0	0	0	0	
Burglary	0	0	0	0	
Counterfeiting/Forgery	0	0	0	0	
Destruction/Damage/Vandalism	5	0	0	0	
Embezzlement	0	0	0	0	
Extortion/Blackmail	0	0	0	0	
Fraud - False Pretenses	0	0	0	0	
Fraud - Credit Card/ATM	0	0	0	0	
Fraud - Impersonation	0	0	0	0	
Fraud - Welfare	0	0	0	0	
Fraud - Wire	0	0	0	0	
Motor Vehicle Theft	0	0	0	0	
Robbery	0	0	0	0	
Stolen Property Offenses	0	0	0	0	
Theft - Pocket-picking	0	0	0	0	
Theft - Purse Snatching	0	0	0	0	
Theft - Shoplifting	0	0	0	0	
Theft From Building	0	0	0	0	
Theft From Coin Machine	0	0	0	0	
Theft From Motor Vehicle	1	0	0	0	
Theft of Motor Vehicle Parts	0	0	0	0	
Theft - All Other Larceny	1	0	0	0	
Crimes Against Society					
Drug/Narcotic Violations	0	0	0	0	
Drug/Narcotic Equipment Violations	0	0	0	0	
Gambling - Betting/Wagering	0	0	0	0	
Gambling - Operating/Promoting	0	0	0	0	
Gambling - Equipment Violations	0	0	0	0	
Gambling - Sports Tampering	0	0	0	0	
Pornography/Obscene Material	0	0	0	0	
Prostitution	0	0	0	0	
Prostitution Assisting/Promoting	0	0	0	0	
Weapon Law Violations	0	0	0	0	
Total Group A Offenses	9	0	0	0	



Big Hill Pond State Park - 2012

2011 Population Estimate	N/A
Offense Overview	
Offense Total	0
Number Cleared	0
Percent Cleared	0.00 %
Group A Crimes per 100,000 population	N/A
Arrest Overview	
Total Arrests	0
Adult Arrests	0
Juvenile Arrests	0
Unknown Age	0
Arrests per 100,000 population	N/A
Average number offenses/incident	0.00

Domestic Violence Victims		
Offense	Reported	Cleared
Murder	0	0
Aggravated Assault	0	0
Simple Assault	0	0
Intimidation	0	0
Stalking	0	0
Forcible Rape	0	0
Forcible Sodomy	0	0
Sexual Assault W/Object	0	0
Forcible Fondling	0	0
Incest	0	0
Statutory Rape	0	0
Kidnapping/Abduction	0	0
Total	0	0

TIBRS Group B Arrests		
Offense	Adult	Juvenile
Bad Checks	0	0
Curfew/Vagrancy	0	0
Disorderly Conduct	0	0
DUI	0	0
Drunkenness	0	0
Family-Non Violent	0	0
Liquor Law Violations	0	0
Peeping Tom	0	0
Runaway	0	0
Trespass	0	0
All Other Offenses	0	0
Total Group B	0	0

	Offenses		Arrests	
TIBRS Group A Offenses	Reported	Cleared	Adult	Juvenile
Crimes Against Persons				
Murder	0	0	0	0
Negligent Manslaughter	0	0	0	0
Kidnapping/Abduction	0	0	0	0
Forcible Rape	0	0	0	0
Forcible Sodomy	0	0	0	0
Sexual Assault W/Object	0	0	0	0
Forcible Fondling	0	0	0	0
Incest	0	0	0	0
Statutory Rape	0	0	0	0
Aggravated Assault	0	0	0	0
Simple Assault	0	0	0	0
Intimidation	0	0	0	0
Stalking	0	0	0	0
Crimes Against Property				
Arson	0	0	0	0
Bribery	0	0	0	0
Burglary	0	0	0	0
Counterfeiting/Forgery	0	0	0	0
Destruction/Damage/Vandalism	0	0	0	0
Embezzlement	0	0	0	0
Extortion/Blackmail	0	0	0	0
Fraud - False Pretenses	0	0	0	0
Fraud - Credit Card/ATM	0	0	0	0
Fraud - Impersonation	0	0	0	0
Fraud - Welfare	0	0	0	0
Fraud - Wire	0	0	0	0
Motor Vehicle Theft	0	0	0	0
Robbery	0	0	0	0
Stolen Property Offenses	0	0	0	0
Theft - Pocket-picking	0	0	0	0
Theft - Purse Snatching	0	0	0	0
Theft - Shoplifting	0	0	0	0
Theft From Building	0	0	0	0
Theft From Coin Machine	0	0	0	0
Theft From Motor Vehicle	0	0	0	0
Theft of Motor Vehicle Parts	0	0	0	0
Theft - All Other Larceny	0	0	0	0
Crimes Against Society				
Drug/Narcotic Violations	0	0	0	0
Drug/Narcotic Equipment Violations	0	0	0	0
Gambling - Betting/Wagering	0	0	0	0
Gambling - Operating/Promoting	0	0	0	0
Gambling - Equipment Violations	0	0	0	0
Gambling - Sports Tampering	0	0	0	0
Pornography/Obscene Material	0	0	0	0
Prostitution	0	0	0	0
Prostitution Assisting/Promoting	0	0	0	0
Weapon Law Violations	0	0	0	0
Total Group A Offenses	0	0	0	0



Big Ridge State Park - 2012

2011 Population Estimate	N/A
Offense Overview	
Offense Total	0
Number Cleared	0
Percent Cleared	0.00 %
Group A Crimes per 100,000 population	N/A
Arrest Overview	
Total Arrests	0
Adult Arrests	0
Juvenile Arrests	0
Unknown Age	0
Arrests per 100,000 population	N/A
Average number offenses/incident	0.00

Domestic Violence Victims		
Offense	Reported	Cleared
Murder	0	0
Aggravated Assault	0	0
Simple Assault	0	0
Intimidation	0	0
Stalking	0	0
Forcible Rape	0	0
Forcible Sodomy	0	0
Sexual Assault W/Object	0	0
Forcible Fondling	0	0
Incest	0	0
Statutory Rape	0	0
Kidnapping/Abduction	0	0
Total	0	0

TIBRS Group B Arrests		
Offense	Adult	Juvenile
Bad Checks	0	0
Curfew/Vagrancy	0	0
Disorderly Conduct	0	0
DUI	0	0
Drunkenness	0	0
Family-Non Violent	0	0
Liquor Law Violations	0	0
Peeping Tom	0	0
Runaway	0	0
Trespass	0	0
All Other Offenses	0	0
Total Group B	0	0

	Offenses		Arrests	
TIBRS Group A Offenses	Reported	Cleared	Adult	Juvenile
Crimes Against Persons				
Murder	0	0	0	0
Negligent Manslaughter	0	0	0	0
Kidnapping/Abduction	0	0	0	0
Forcible Rape	0	0	0	0
Forcible Sodomy	0	0	0	0
Sexual Assault W/Object	0	0	0	0
Forcible Fondling	0	0	0	0
Incest	0	0	0	0
Statutory Rape	0	0	0	0
Aggravated Assault	0	0	0	0
Simple Assault	0	0	0	0
Intimidation	0	0	0	0
Stalking	0	0	0	0
Crimes Against Property				
Arson	0	0	0	0
Bribery	0	0	0	0
Burglary	0	0	0	0
Counterfeiting/Forgery	0	0	0	0
Destruction/Damage/Vandalism	0	0	0	0
Embezzlement	0	0	0	0
Extortion/Blackmail	0	0	0	0
Fraud - False Pretenses	0	0	0	0
Fraud - Credit Card/ATM	0	0	0	0
Fraud - Impersonation	0	0	0	0
Fraud - Welfare	0	0	0	0
Fraud - Wire	0	0	0	0
Motor Vehicle Theft	0	0	0	0
Robbery	0	0	0	0
Stolen Property Offenses	0	0	0	0
Theft - Pocket-picking	0	0	0	0
Theft - Purse Snatching	0	0	0	0
Theft - Shoplifting	0	0	0	0
Theft From Building	0	0	0	0
Theft From Coin Machine	0	0	0	0
Theft From Motor Vehicle	0	0	0	0
Theft of Motor Vehicle Parts	0	0	0	0
Theft - All Other Larceny	0	0	0	0
Crimes Against Society				
Drug/Narcotic Violations	0	0	0	0
Drug/Narcotic Equipment Violations	0	0	0	0
Gambling - Betting/Wagering	0	0	0	0
Gambling - Operating/Promoting	0	0	0	0
Gambling - Equipment Violations	0	0	0	0
Gambling - Sports Tampering	0	0	0	0
Pornography/Obscene Material	0	0	0	0
Prostitution	0	0	0	0
Prostitution Assisting/Promoting	0	0	0	0
Weapon Law Violations	0	0	0	0
Total Group A Offenses	0	0	0	0



Bledsoe Creek State Park - 2012

2011 Population Estimate	N/A
Offense Overview	
Offense Total	1
Number Cleared	0
Percent Cleared	0.00 %
Group A Crimes per 100,000 population	N/A
Arrest Overview	
Total Arrests	2
Adult Arrests	2
Juvenile Arrests	0
Unknown Age	0
Arrests per 100,000 population	N/A
Average number offenses/incident	1.00

Domestic Violence Victims		
Offense	Reported	Cleared
Murder	0	0
Aggravated Assault	0	0
Simple Assault	0	0
Intimidation	0	0
Stalking	0	0
Forcible Rape	0	0
Forcible Sodomy	0	0
Sexual Assault W/Object	0	0
Forcible Fondling	0	0
Incest	0	0
Statutory Rape	0	0
Kidnapping/Abduction	0	0
Total	0	0

TIBRS Group B Arrests		
Offense	Adult	Juvenile
Bad Checks	0	0
Curfew/Vagrancy	0	0
Disorderly Conduct	0	0
DUI	0	0
Drunkenness	0	0
Family-Non Violent	0	0
Liquor Law Violations	0	0
Peeping Tom	0	0
Runaway	0	0
Trespass	0	0
All Other Offenses	2	0
Total Group B	2	0

	Offenses		Arrests	
TIBRS Group A Offenses	Reported	Cleared	Adult	Juvenile
Crimes Against Persons				
Murder	0	0	0	0
Negligent Manslaughter	0	0	0	0
Kidnapping/Abduction	0	0	0	0
Forcible Rape	0	0	0	0
Forcible Sodomy	0	0	0	0
Sexual Assault W/Object	0	0	0	0
Forcible Fondling	0	0	0	0
Incest	0	0	0	0
Statutory Rape	0	0	0	0
Aggravated Assault	0	0	0	0
Simple Assault	0	0	0	0
Intimidation	0	0	0	0
Stalking	0	0	0	0
Crimes Against Property				
Arson	0	0	0	0
Bribery	0	0	0	0
Burglary	0	0	0	0
Counterfeiting/Forgery	0	0	0	0
Destruction/Damage/Vandalism		0	0	0
Embezzlement	0	0	0	0
Extortion/Blackmail	0	0	0	0
Fraud - False Pretenses	0	0	0	0
Fraud - Credit Card/ATM	0	0	0	0
Fraud - Impersonation		0	0	0
Fraud - Welfare	0	0	0	0
Fraud - Wire		0	0	0
Motor Vehicle Theft	0	0	0	0
Robbery		0	0	0
Stolen Property Offenses		0	0	0
Theft - Pocket-picking		0	0	0
Theft - Purse Snatching		0	0	0
Theft - Shoplifting		0	0	0
Theft From Building		0	0	0
Theft From Coin Machine		0	0	0
Theft From Motor Vehicle		0	0	0
Theft of Motor Vehicle Parts	0	0	0	0
Theft - All Other Larceny		0	0	0
Crimes Against Society	Ü	Ü	Ü	Ü
Drug/Narcotic Violations	0	0	0	0
"	0	0	0	0
Drug/Narcotic Equipment Violations Gambling - Betting/Wagering	0	0	0	0
Gambling - Betting/Wagering	0	0	0	0
Gambling - Operating/Promoting Gambling - Equipment Violations	0 0	0	0	0 0
		_		
Gambling - Sports Tampering	0	0	0	0
Prostitution	0	0	0	0
Prostitution Assisting/Promoting	0	0	0	0
Prostitution Assisting/Promoting	0	0	0	0
Weapon Law Violations	0	0	0	0
Total Group A Offenses	1	0	0	0



Booker T. Washington State Park - 2012

2011 Population Estimate	N/A
Offense Overview	
Offense Total	1
Number Cleared	0
Percent Cleared	0.00 %
Group A Crimes per 100,000 population	N/A
Arrest Overview	
Total Arrests	1
Adult Arrests	1
Juvenile Arrests	0
Unknown Age	0
Arrests per 100,000 population	N/A
Average number offenses/incident	1.00

Domestic Violence Victims		
Offense	Reported	Cleared
Murder	0	0
Aggravated Assault	0	0
Simple Assault	0	0
Intimidation	0	0
Stalking	0	0
Forcible Rape	0	0
Forcible Sodomy	0	0
Sexual Assault W/Object	0	0
Forcible Fondling	0	0
Incest	0	0
Statutory Rape	0	0
Kidnapping/Abduction	0	0
Total	0	0

TIBRS Group B Arrests		
Offense	Adult	Juvenile
Bad Checks	0	0
Curfew/Vagrancy	0	0
Disorderly Conduct	0	o
DUI	0	o
Drunkenness	1	o
Family-Non Violent	0	0
Liquor Law Violations	0	o
Peeping Tom	0	0
Runaway	0	0
Trespass	0	0
All Other Offenses	0	0
Total Group B	1	0

	Offenses		Arrests	
TIBRS Group A Offenses	Reported	Cleared	Adult	Juvenile
Crimes Against Persons				
Murder	0	0	0	0
Negligent Manslaughter	0	0	0	0
Kidnapping/Abduction	0	0	0	0
Forcible Rape	0	0	0	0
Forcible Sodomy	0	0	0	0
Sexual Assault W/Object	0	0	0	0
Forcible Fondling	0	0	0	0
Incest	0	0	0	0
Statutory Rape	0	0	0	0
Aggravated Assault	0	0	0	0
Simple Assault	0	0	0	0
Intimidation	0	0	0	0
Stalking	0	0	0	0
Crimes Against Property				
Arson	0	0	0	0
Bribery	0	0	0	0
Burglary	0	0	0	0
Counterfeiting/Forgery	0	0	0	0
Destruction/Damage/Vandalism		0	0	0
Embezzlement	0	0	0	0
Extortion/Blackmail		0	0	0
Fraud - False Pretenses		0	0	0
Fraud - Credit Card/ATM		0	0	0
Fraud - Impersonation		0	0	0
Fraud - Welfare		0	0	0
Fraud - Wire		0	0	0
Motor Vehicle Theft		0	0	0
Robbery		0	0	0
Stolen Property Offenses		0	0	0
Theft - Pocket-picking		0	0	
Theft - Purse Snatching		0	0	
Theft - Shoplifting		0	0	0
Theft From Building		0	0	0
Theft From Coin Machine		0	0	
Theft From Motor Vehicle		0	0	0
Theft of Motor Vehicle Parts		0		
Theft - All Other Larceny	0 0	0	0	0
Crimes Against Society	0	U	0	U
Drug/Narcotic Violations	0	0	0	0
Drug/Narcotic Equipment Violations Gambling - Betting/Wagering	0 0	0	0	0
		_	0	
Gambling - Operating/Promoting	0	0	0	0
Gambling - Equipment Violations	0			
Gambling - Sports Tampering	0	0	0	0
Pornography/Obscene Material	0	0	0	0
Prostitution	0	0	0	0
Prostitution Assisting/Promoting	0	0	0	0
Weapon Law Violations	0	0	0	0
Total Group A Offenses	1	0	0	0



Burgess Falls Natural Area - 2012

2011 Population Estimate	N/A
Offense Overview	
Offense Total	2
Number Cleared	0
Percent Cleared	0.00 %
Group A Crimes per 100,000 population	N/A
Arrest Overview	
Total Arrests	1
Adult Arrests	1
Juvenile Arrests	0
Unknown Age	0
Arrests per 100,000 population	N/A
Average number offenses/incident	2.00

Domestic Violence Victims		
Offense	Reported	Cleared
Murder	0	0
Aggravated Assault	0	0
Simple Assault	0	0
Intimidation	0	0
Stalking	0	0
Forcible Rape	0	0
Forcible Sodomy	0	0
Sexual Assault W/Object	0	0
Forcible Fondling	0	0
Incest	0	0
Statutory Rape	0	0
Kidnapping/Abduction	0	0
Total	0	0

TIBRS Group B Arrests		
Offense	Adult	Juvenile
Bad Checks	0	0
Curfew/Vagrancy	0	0
Disorderly Conduct	0	0
DUI	0	0
Drunkenness	0	0
Family-Non Violent	0	0
Liquor Law Violations	0	0
Peeping Tom	0	0
Runaway	0	0
Trespass	0	0
All Other Offenses	1	0
Total Group B	1	0

	Offer	nses	Arre	ests
TIBRS Group A Offenses	Reported	Cleared	Adult	Juvenile
Crimes Against Persons				
Murder	0	0	0	0
Negligent Manslaughter	0	0	0	0
Kidnapping/Abduction	0	0	0	0
Forcible Rape	0	0	0	0
Forcible Sodomy	0	0	0	0
Sexual Assault W/Object	0	0	0	0
Forcible Fondling	0	0	0	0
Incest	0	0	0	0
Statutory Rape	0	0	0	0
Aggravated Assault	0	0	0	0
Simple Assault	0	0	0	0
Intimidation	0	0	0	0
Stalking	0	0	0	0
Crimes Against Property				
Arson	0	0	0	0
Bribery	0	0	0	0
Burglary	0	0	0	0
Counterfeiting/Forgery	0	0	0	0
Destruction/Damage/Vandalism	1	0	0	0
Embezzlement	0	0	0	0
Extortion/Blackmail	0	0	0	0
Fraud - False Pretenses	0	0	0	0
Fraud - Credit Card/ATM	0	0	0	0
Fraud - Impersonation	0	0	0	0
Fraud - Welfare	0	0	0	0
Fraud - Wire	0	0	0	0
Motor Vehicle Theft	0	0	0	0
Robbery	0	0	0	0
Stolen Property Offenses	0	0	0	0
Theft - Pocket-picking	0	0	0	0
Theft - Purse Snatching	0	0	0	0
Theft - Shoplifting	0	0	0	0
Theft From Building	0	0	0	0
Theft From Coin Machine	0	0	0	0
Theft From Motor Vehicle	1	0	0	0
Theft of Motor Vehicle Parts	0	0	0	0
Theft - All Other Larceny	0	0	0	0
Crimes Against Society				
Drug/Narcotic Violations	0	0	0	0
Drug/Narcotic Equipment Violations	0	0	0	0
Gambling - Betting/Wagering	0	0	0	0
Gambling - Operating/Promoting	0	0	0	0
Gambling - Equipment Violations	0	0	0	0
Gambling - Sports Tampering	0	0	0	0
Pornography/Obscene Material	0	0	0	0
Prostitution	0	0	0	0
Prostitution Assisting/Promoting	0	0	0	o
Weapon Law Violations	0	0	0	0
Total Group A Offenses	2	0	0	0



Cedars of Lebanon State Park - 2012

2011 Population Estimate	N/A
Offense Overview	
Offense Total	4
Number Cleared	0
Percent Cleared	0.00 %
Group A Crimes per 100,000 population	N/A
Arrest Overview	
Total Arrests	0
Adult Arrests	0
Juvenile Arrests	0
Unknown Age	0
Arrests per 100,000 population	N/A
Average number offenses/incident	1.00

Domestic Violence Victims		
Offense	Reported	Cleared
Murder	0	0
Aggravated Assault	0	0
Simple Assault	0	0
Intimidation	0	0
Stalking	0	0
Forcible Rape	0	0
Forcible Sodomy	0	0
Sexual Assault W/Object	0	0
Forcible Fondling	0	0
Incest	0	0
Statutory Rape	0	0
Kidnapping/Abduction	0	0
Total	0	0

TIBRS Group B Arrests		
Offense	Adult	Juvenile
Bad Checks	0	0
Curfew/Vagrancy	0	0
Disorderly Conduct	0	0
DUI	0	0
Drunkenness	0	0
Family-Non Violent	0	0
Liquor Law Violations	0	0
Peeping Tom	0	0
Runaway	0	0
Trespass	0	0
All Other Offenses	0	0
Total Group B	0	0

	Offenses		Arrests	
TIBRS Group A Offenses	Reported	Cleared	Adult	Juvenile
Crimes Against Persons				
Murder	0	0	0	0
Negligent Manslaughter	0	0	0	0
Kidnapping/Abduction	0	0	0	0
Forcible Rape	0	0	0	0
Forcible Sodomy	0	0	0	0
Sexual Assault W/Object	0	0	0	0
Forcible Fondling	0	0	0	0
Incest	0	0	0	0
Statutory Rape	0	0	0	0
Aggravated Assault	0	0	0	0
Simple Assault	0	0	0	0
Intimidation	0	0	0	0
Stalking	0	0	0	0
Crimes Against Property				
Arson	0	0	0	0
Bribery	0	0	0	0
Burglary	0	0	0	0
Counterfeiting/Forgery	0	0	0	0
Destruction/Damage/Vandalism	0	0	0	0
Embezzlement	0	0	0	0
Extortion/Blackmail	0	0	0	0
Fraud - False Pretenses	0	0	0	0
Fraud - Credit Card/ATM	0	0	0	0
Fraud - Impersonation	0	0	0	0
Fraud - Welfare	0	0	0	0
Fraud - Wire	0	0	0	0
Motor Vehicle Theft	0	0	0	0
Robbery	0	0	0	0
Stolen Property Offenses	0	0	0	0
Theft - Pocket-picking	0	0	0	0
Theft - Purse Snatching	0	0	0	0
Theft - Shoplifting	0	0	0	0
Theft From Building	0	0	0	0
Theft From Coin Machine	0	0	0	0
Theft From Motor Vehicle	4	0	0	0
Theft of Motor Vehicle Parts	0	0	0	0
Theft - All Other Larceny	0	0	0	0
Crimes Against Society				
Drug/Narcotic Violations	0	0	0	0
Drug/Narcotic Equipment Violations	0	0	0	0
Gambling - Betting/Wagering	0	0	0	0
Gambling - Operating/Promoting	0	0	0	0
Gambling - Equipment Violations	0	0	0	0
Gambling - Sports Tampering	0	0	0	0
Pornography/Obscene Material	0	0	0	0
Prostitution	0	0	0	0
Prostitution Assisting/Promoting	0	0	0	0
Weapon Law Violations	0	0	0	0
Total Group A Offenses	4	0	0	0



Chickasaw State Park - 2012

2011 Population Estimate	N/A
Offense Overview	
Offense Total	2
Number Cleared	0
Percent Cleared	0.00 %
Group A Crimes per 100,000 population	N/A
Arrest Overview	
Total Arrests	0
Adult Arrests	0
Juvenile Arrests	0
Unknown Age	0
Arrests per 100,000 population	N/A
Average number offenses/incident	1.00

Domestic Violence Victims		
Offense	Reported	Cleared
Murder	0	0
Aggravated Assault	0	0
Simple Assault	0	0
Intimidation	0	0
Stalking	0	0
Forcible Rape	0	0
Forcible Sodomy	0	0
Sexual Assault W/Object	0	0
Forcible Fondling	0	0
Incest	0	0
Statutory Rape	0	0
Kidnapping/Abduction	0	0
Total	0	0

TIBRS Group B Arrests		
Offense	Adult	Juvenile
Bad Checks	0	0
Curfew/Vagrancy	0	0
Disorderly Conduct	0	0
DUI	0	0
Drunkenness	0	0
Family-Non Violent	0	0
Liquor Law Violations	0	0
Peeping Tom	0	0
Runaway	0	0
Trespass	0	0
All Other Offenses	0	0
Total Group B	0	0

Crimes Against Persons Murder 0 0 0 Negligent Manslaughter 0 0 0 Kidnapping/Abduction 0 0 0 Forcible Rape 0 0 0 Forcible Sodomy 0 0 0 Sexual Assault W/Object 0 0 0 Forcible Fondling 0 0 0 0 Incest 0 0 0 0 0 Statutory Rape 0		Offer	ises	Arre	ests
Murder 0 0 0 Negligent Manslaughter 0 0 0 Kidnapping/Abduction 0 0 0 Forcible Rape 0 0 0 Forcible Sodomy 0 0 0 Sexual Assault Wi/Object 0 0 0 Forcible Fondling 0 0 0 Incest 0 0 0 Statutory Rape 0 0 0 Aggravated Assault 0 0 0 Simple Assault 0 0 0 Intimidation 0 0 0 Stalking 0 0 0 Crimes Against Property 0 0 Arson 0 0 0 Bribery 0 0 0 Burglary 0 0 0 Counterfeiting/Forgery 0 0 0 Destruction/Damage/Vandalism 0 0 0 <	TIBRS Group A Offenses	Reported	Cleared	Adult	Juvenile
Negligent Manslaughter 0 0 0 Kidnapping/Abduction 0 0 0 Forcible Rape 0 0 0 Forcible Sodomy 0 0 0 Sexual Assault W/Object 0 0 0 Forcible Fondling 0 0 0 Incest 0 0 0 Statutory Rape 0 0 0 Aggravated Assault 0 0 0 Simple Assault 0 0 0 Intimidation 0 0 0 Stalking 0 0 0 Crimes Against Property 0 0 0 Arson 0 0 0 0 Bribery 0 0 0 0 0 Burglary 0 0 0 0 0 0 0 0 0 0 0 0 0 0 0 0 0	Crimes Against Persons				
Kidnapping/Abduction 0 0 0 Forcible Rape 0 0 0 Forcible Sodomy 0 0 0 Sexual Assault W/Object 0 0 0 Forcible Fondling 0 0 0 Incest 0 0 0 Statutory Rape 0 0 0 Aggravated Assault 0 0 0 Simple Assault 0 0 0 Intimidation 0 0 0 Stalking 0 0 0 Crimes Against Property 0 0 0 Arson 0 0 0 0 Bribery 0 0 0 0 Brighty 0 0 0 0 Burglary 0 0 0 0 Counterfeiting/Forgery 0 0 0 0 Destruction/Damage/Vandalism 0 0 0	Murder	0	0	0	0
Forcible Rape Forcible Sodomy Forcible Sodomy Sexual Assault W/Object Forcible Fondling Fond Fondling	Negligent Manslaughter	0	0	0	0
Forcible Sodomy Sexual Assault W/Object Forcible Fondling Incest O Statutory Rape O Aggravated Assault O Simple Assault O Intimidation O Stalking O Crimes Against Property Arson Bribery O Burglary Counterfeiting/Forgery Destruction/Damage/Vandalism Embezzlement Extortion/Blackmail Fraud - False Pretenses Fraud - Credit Card/ATM Fraud - Impersonation Fraud - Welfare Fraud - Wire Motor Vehicle Theft Roberty Stalking O O O O O O O O O O O O O O O O O O O	Kidnapping/Abduction	0	0	0	0
Sexual Assault W/Object 0 0 0 Forcible Fondling 0 0 0 Incest 0 0 0 Statutory Rape 0 0 0 Aggravated Assault 0 0 0 Intimidation 0 0 0 Stalking 0 0 0 Crimes Against Property 0 0 0 Arson 0 0 0 0 Bribery 0 0 0 0 Burglary 0 0 0 0 Counterfeiting/Forgery 0 0 0 0 Destruction/Damage/Vandalism 0 0 0 0 Embezzlement 0 0 0 0 0 Extortion/Blackmail 0 0 0 0 0 0 0 0 0 0 0 0 0 0 0 0 0 0	Forcible Rape	0	0	0	0
Forcible Fondling	Forcible Sodomy	0	0	0	0
Incest	Sexual Assault W/Object	0	0	0	0
Statutory Rape 0 0 0 Aggravated Assault 0 0 0 Simple Assault 0 0 0 Intimidation 0 0 0 Stalking 0 0 0 Crimes Against Property Arson 0 0 0 Bribery 0 0 0 Burglary 0 0 0 Counterfeiting/Forgery 0 0 0 Destruction/Damage/Vandalism 0 0 0 Embezzlement 0 0 0 Extortion/Damage/Vandalism 0 0 0 Embezzlement 0 0 0 Extortion/Damage/Vandalism 0 0 0 Extortion/Damage/Vandalism 0 0 0 Embezzlement 0 0 0 Extortion/Damage/Vandalism 0 0 0 Fraud - False Pretenses 0 0 <t< td=""><td>Forcible Fondling</td><td>0</td><td>0</td><td>0</td><td>0</td></t<>	Forcible Fondling	0	0	0	0
Aggravated Assault 0 0 0 Simple Assault 0 0 0 Intimidation 0 0 0 Stalking 0 0 0 Crimes Against Property 0 0 0 Arson 0 0 0 Bribery 0 0 0 Burglary 0 0 0 Counterfeiting/Forgery 0 0 0 Destruction/Damage/Vandalism 0 0 0 Embezzlement 0 0 0 Extortion/Blackmail 0 0 0 Extortion/Blackmail 0 0 0 Fraud - False Pretenses 0 0 0 Fraud - Gredit Card/ATM 0 0 0 Fraud - Uniformal Card/ATM 0 0 0 Fraud - Welfare 0 0 0 <td>Incest</td> <td>0</td> <td>0</td> <td>0</td> <td>0</td>	Incest	0	0	0	0
Simple Assault 0 0 0 Intimidation 0 0 0 Stalking 0 0 0 Crimes Against Property 0 0 0 Arson 0 0 0 Bribery 0 0 0 0 Burglary 0 0 0 0 Counterfeiting/Forgery 0 0 0 0 Destruction/Damage/Vandalism 0 0 0 0 Embezzlement 0 0 0 0 0 Extortion/Blackmail 0	Statutory Rape	0	0	0	0
Intimidation	Aggravated Assault	0	0	0	0
Stalking 0 0 0 Crimes Against Property 0 0 0 Arson 0 0 0 0 Bribery 0 0 0 0 0 Burglary 0	Simple Assault	0	0	0	0
Crimes Against Property Arson 0 0 0 Bribery 0 0 0 Burglary 0 0 0 Counterfeiting/Forgery 0 0 0 Destruction/Damage/Vandalism 0 0 0 Embezzlement 0 0 0 0 Extortion/Blackmail 0 0 0 0 Fraud - False Pretenses 0 0 0 0 Fraud - False Pretenses 0 0 0 0 Fraud - Gredit Card/ATM 0 0 0 0 Fraud - Welfare 0 0 0 0 Fraud - Welfare 0 0 0 0 Fraud - Wire 0 0 0 0 Fraud - Wire 0 0 0 0 Motor Vehicle Theft 0 0 0 0 Robbery 0 0 0 0	Intimidation	0	0	0	0
Arson 0 0 0 Bribery 0 0 0 Burglary 0 0 0 Counterfeiting/Forgery 0 0 0 Destruction/Damage/Vandalism 0 0 0 Embezzlement 0 0 0 Extortion/Blackmail 0 0 0 Extortion/Blackmail 0 0 0 Fraud - False Pretenses 0 0 0 Fraud - False Pretenses 0 0 0 Fraud - Credit Card/ATM 0 0 0 Fraud - Impersonation 0 0 0 Fraud - Welfare 0 0 0 Fraud - Welfare 0 0 0 Fraud - Wire 0 0 0 Motor Vehicle Theft 0 0 0 Robbery 0 0 0 Stolen Property Offenses 0 0 0 Theft - Pocket-picking 0 0 0 Theft - Porse Snatching 0 0	Stalking	0	0	0	0
Bribery 0 0 0 Burglary 0 0 0 Counterfeiting/Forgery 0 0 0 Destruction/Damage/Vandalism 0 0 0 Embezzlement 0 0 0 Extortion/Blackmail 0 0 0 Fraud - False Pretenses 0 0 0 Fraud - Credit Card/ATM 0 0 0 Fraud - Impersonation 0 0 0 Fraud - Welfare 0 0 0 Fraud - Wire 0 0 0 Motor Vehicle Theft 0 0 0 Robbery 0 0 0 Stolen Property Offenses 0 0 0 Theft - Pocket-picking 0 0 0 Theft - Purse Snatching 0 0 0 Theft From Building 0 0 0 Theft From Motor Vehicle 0 0 0 The	Crimes Against Property				
Burglary 0 0 0 Counterfeiting/Forgery 0 0 0 Destruction/Damage/Vandalism 0 0 0 Embezzlement 0 0 0 Extortion/Blackmail 0 0 0 Fraud - False Pretenses 0 0 0 Fraud - Gredit Card/ATM 0 0 0 Fraud - Impersonation 0 0 0 Fraud - Welfare 0 0 0 Fraud - Wire 0 0 0 Motor Vehicle Theft 0 0 0 Robbery 0 0 0 Stolen Property Offenses 0 0 0 Theft - Pocket-picking 0 0 0 Theft - Purse Snatching 0 0 0 Theft - Shoplifting 0 0 0 Theft From Building 0 0 0 Theft From Motor Vehicle 0 0 0 Theft of Motor Vehicle Parts 0 0 0 Theft - All O	Arson	0	0	0	0
Counterfeiting/Forgery 0 0 0 Destruction/Damage/Vandalism 0 0 0 Embezzlement 0 0 0 Extortion/Blackmail 0 0 0 Fraud - False Pretenses 0 0 0 Fraud - Gredit Card/ATM 0 0 0 Fraud - Impersonation 0 0 0 Fraud - Impersonation 0 0 0 Fraud - Welfare 0 0 0 Robbery 0 0 0 Stolen Property Offenses 0 0 0 Theft - Pur	Bribery	0	0	0	0
Destruction/Damage/Vandalism 0 0 0 Embezzlement 0 0 0 Extortion/Blackmail 0 0 0 Fraud - False Pretenses 0 0 0 Fraud - Credit Card/ATM 0 0 0 Fraud - Impersonation 0 0 0 Fraud - Welfare 0 0 0 Fraud - Wire 0 0 0 Motor Vehicle Theft 0 0 0 Robbery 0 0 0 Stolen Property Offenses 0 0 0 Theft - Pocket-picking 0 0 0 Theft - Purse Snatching 0 0 0 Theft - Shoplifting 0 0 0 Theft From Building 0 0 0 Theft From Motor Vehicle 0 0 0 Theft of Motor Vehicle Parts 0 0 0 Theft - All Other Larceny 1 0 0	Burglary	0	0	0	0
Destruction/Damage/Vandalism 0 0 0 Embezzlement 0 0 0 Extortion/Blackmail 0 0 0 Fraud - False Pretenses 0 0 0 Fraud - Credit Card/ATM 0 0 0 Fraud - Impersonation 0 0 0 Fraud - Welfare 0 0 0 Fraud - Wire 0 0 0 Motor Vehicle Theft 0 0 0 Robbery 0 0 0 Stolen Property Offenses 0 0 0 Theft - Pocket-picking 0 0 0 Theft - Purse Snatching 0 0 0 Theft - Shoplifting 0 0 0 Theft From Building 0 0 0 Theft From Motor Vehicle 0 0 0 Theft of Motor Vehicle Parts 0 0 0 Theft - All Other Larceny 1 0 0		0	0	0	0
Extortion/Blackmail 0 0 0 Fraud - False Pretenses 0 0 0 Fraud - Credit Card/ATM 0 0 0 Fraud - Impersonation 0 0 0 Fraud - Welfare 0 0 0 Fraud - Wire 0 0 0 Motor Vehicle Theft 0 0 0 Robbery 0 0 0 Stolen Property Offenses 0 0 0 Theft - Pocket-picking 0 0 0 Theft - Purse Snatching 0 0 0 Theft - Shoplifting 0 0 0 Theft From Building 0 0 0 Theft From Coin Machine 1 0 0 Theft From Motor Vehicle 0 0 0 Theft - All Other Larceny 1 0 0		0	0	0	0
Fraud - False Pretenses 0 0 0 Fraud - Credit Card/ATM 0 0 0 Fraud - Impersonation 0 0 0 Fraud - Welfare 0 0 0 Fraud - Wire 0 0 0 Motor Vehicle Theft 0 0 0 Robbery 0 0 0 Stolen Property Offenses 0 0 0 Theft - Pocket-picking 0 0 0 Theft - Purse Snatching 0 0 0 Theft - Shoplifting 0 0 0 Theft From Building 0 0 0 Theft From Coin Machine 1 0 0 Theft From Motor Vehicle 0 0 0 Theft of Motor Vehicle Parts 0 0 0 Theft - All Other Larceny 1 0 0	_	0	0	0	0
Fraud - Credit Card/ATM 0 0 0 Fraud - Impersonation 0 0 0 Fraud - Welfare 0 0 0 Fraud - Wire 0 0 0 Motor Vehicle Theft 0 0 0 Robbery 0 0 0 Stolen Property Offenses 0 0 0 Theft - Pocket-picking 0 0 0 Theft - Purse Snatching 0 0 0 Theft - Shoplifting 0 0 0 Theft From Building 0 0 0 Theft From Coin Machine 1 0 0 Theft From Motor Vehicle 0 0 0 Theft of Motor Vehicle Parts 0 0 0 Theft - All Other Larceny 1 0 0	Extortion/Blackmail	0	0	0	0
Fraud - Impersonation 0 0 0 Fraud - Welfare 0 0 0 Fraud - Wire 0 0 0 Motor Vehicle Theft 0 0 0 Robbery 0 0 0 Stolen Property Offenses 0 0 0 Theft - Pocket-picking 0 0 0 Theft - Purse Snatching 0 0 0 Theft - Shoplifting 0 0 0 Theft From Building 0 0 0 Theft From Coin Machine 1 0 0 Theft From Motor Vehicle 0 0 0 Theft of Motor Vehicle Parts 0 0 0 Theft - All Other Larceny 1 0 0	Fraud - False Pretenses	0	0	0	0
Fraud - Welfare 0 0 0 Fraud - Wire 0 0 0 Motor Vehicle Theft 0 0 0 Robbery 0 0 0 Stolen Property Offenses 0 0 0 Theft - Pocket-picking 0 0 0 Theft - Purse Snatching 0 0 0 Theft - Shoplifting 0 0 0 Theft From Building 0 0 0 Theft From Coin Machine 1 0 0 Theft From Motor Vehicle 0 0 0 Theft of Motor Vehicle Parts 0 0 0 Theft - All Other Larceny 1 0 0	Fraud - Credit Card/ATM	0	0	0	0
Fraud - Welfare 0 0 0 Fraud - Wire 0 0 0 Motor Vehicle Theft 0 0 0 Robbery 0 0 0 Stolen Property Offenses 0 0 0 Theft - Pocket-picking 0 0 0 Theft - Purse Snatching 0 0 0 Theft - Shoplifting 0 0 0 Theft From Building 0 0 0 Theft From Coin Machine 1 0 0 Theft From Motor Vehicle 0 0 0 Theft of Motor Vehicle Parts 0 0 0 Theft - All Other Larceny 1 0 0	Fraud - Impersonation	0	0	0	0
Motor Vehicle Theft 0 0 0 Robbery 0 0 0 Stolen Property Offenses 0 0 0 Theft - Pocket-picking 0 0 0 Theft - Purse Snatching 0 0 0 Theft - Shoplifting 0 0 0 Theft From Building 0 0 0 Theft From Coin Machine 1 0 0 Theft From Motor Vehicle 0 0 0 Theft of Motor Vehicle Parts 0 0 0 Theft - All Other Larceny 1 0 0	· .	0	0	0	0
Robbery 0 0 0 Stolen Property Offenses 0 0 0 Theft - Pocket-picking 0 0 0 Theft - Purse Snatching 0 0 0 Theft - Shoplifting 0 0 0 Theft From Building 0 0 0 Theft From Coin Machine 1 0 0 Theft From Motor Vehicle 0 0 0 Theft of Motor Vehicle Parts 0 0 0 Theft - All Other Larceny 1 0 0	Fraud - Wire	0	0	0	0
Stolen Property Offenses 0 0 0 Theft - Pocket-picking 0 0 0 Theft - Purse Snatching 0 0 0 Theft - Shoplifting 0 0 0 Theft From Building 0 0 0 Theft From Coin Machine 1 0 0 Theft From Motor Vehicle 0 0 0 Theft of Motor Vehicle Parts 0 0 0 Theft - All Other Larceny 1 0 0	Motor Vehicle Theft	0	0	0	0
Theft - Pocket-picking 0 0 0 Theft - Purse Snatching 0 0 0 Theft - Shoplifting 0 0 0 Theft From Building 0 0 0 Theft From Coin Machine 1 0 0 Theft From Motor Vehicle 0 0 0 Theft of Motor Vehicle Parts 0 0 0 Theft - All Other Larceny 1 0 0	Robbery	0	0	0	0
Theft - Pocket-picking 0 0 0 Theft - Purse Snatching 0 0 0 Theft - Shoplifting 0 0 0 Theft From Building 0 0 0 Theft From Coin Machine 1 0 0 Theft From Motor Vehicle 0 0 0 Theft of Motor Vehicle Parts 0 0 0 Theft - All Other Larceny 1 0 0	Stolen Property Offenses	0	0	0	0
Theft - Purse Snatching 0 0 0 Theft - Shoplifting 0 0 0 Theft From Building 0 0 0 Theft From Coin Machine 1 0 0 Theft From Motor Vehicle 0 0 0 Theft of Motor Vehicle Parts 0 0 0 Theft - All Other Larceny 1 0 0		0	0	0	0
Theft - Shoplifting 0 0 0 Theft From Building 0 0 0 Theft From Coin Machine 1 0 0 Theft From Motor Vehicle 0 0 0 Theft of Motor Vehicle Parts 0 0 0 Theft - All Other Larceny 1 0 0		0	0	0	0
Theft From Building 0 0 0 Theft From Coin Machine 1 0 0 Theft From Motor Vehicle 0 0 0 Theft of Motor Vehicle Parts 0 0 0 Theft - All Other Larceny 1 0 0		0	0	0	0
Theft From Coin Machine 1 0 0 Theft From Motor Vehicle 0 0 0 Theft of Motor Vehicle Parts 0 0 0 Theft - All Other Larceny 1 0 0	· -	0	0	0	0
Theft From Motor Vehicle 0 0 0 Theft of Motor Vehicle Parts 0 0 0 Theft - All Other Larceny 1 0 0			0	0	0
Theft - All Other Larceny 1 0 0	Theft From Motor Vehicle	0			0
Theft - All Other Larceny 1 0 0					0
-			0		0
	· ·				
		0	0	0	0
					0
					0
			_		0
					0
	- ' '				0
					0
					0
					0
					0
	-				0



Cove Lake State Park - 2012

2011 Population Estimate	N/A
Offense Overview	
Offense Total	5
Number Cleared	2
Percent Cleared	40.00 %
Group A Crimes per 100,000 population	N/A
Arrest Overview	
Total Arrests	4
Adult Arrests	4
Juvenile Arrests	0
Unknown Age	0
Arrests per 100,000 population	N/A
Average number offenses/incident	1.00

Domestic Violence Victims		
Offense	Reported	Cleared
Murder	0	0
Aggravated Assault	0	0
Simple Assault	0	0
Intimidation	0	0
Stalking	0	0
Forcible Rape	0	0
Forcible Sodomy	0	0
Sexual Assault W/Object	0	0
Forcible Fondling	0	0
Incest	0	0
Statutory Rape	0	0
Kidnapping/Abduction	0	0
Total	0	0

TIBRS Group B Arrests		
Offense	Adult	Juvenile
Bad Checks	0	0
Curfew/Vagrancy	0	0
Disorderly Conduct	0	0
DUI	0	0
Drunkenness	0	0
Family-Non Violent	0	0
Liquor Law Violations	0	0
Peeping Tom	0	0
Runaway	0	0
Trespass	0	0
All Other Offenses	0	0
Total Group B	0	0

	Offer	nses	Arre	ests
TIBRS Group A Offenses	Reported	Cleared	Adult	Juvenile
Crimes Against Persons				
Murder	0	0	0	0
Negligent Manslaughter	0	0	0	0
Kidnapping/Abduction	0	0	0	0
Forcible Rape	0	0	0	0
Forcible Sodomy	0	0	0	0
Sexual Assault W/Object	0	0	0	0
Forcible Fondling	0	0	0	0
Incest	0	0	0	0
Statutory Rape	0	0	0	0
Aggravated Assault	0	0	0	0
Simple Assault	0	0	0	0
Intimidation	0	0	0	0
Stalking	0	0	0	0
Crimes Against Property				
Arson	0	0	0	0
Bribery	0	0	0	0
Burglary	0	0	0	0
Counterfeiting/Forgery	0	0	0	0
Destruction/Damage/Vandalism	0	0	0	0
Embezzlement	0	0	0	0
Extortion/Blackmail	0	0	0	0
Fraud - False Pretenses	0	0	0	0
Fraud - Credit Card/ATM	0	0	0	0
Fraud - Impersonation	0	0	0	0
Fraud - Welfare	0	0	0	0
Fraud - Wire	0	0	0	0
Motor Vehicle Theft	0	0	0	0
Robbery	0	0	0	0
Stolen Property Offenses	0	0	0	0
Theft - Pocket-picking	0	0	0	0
Theft - Purse Snatching	0	0	0	0
Theft - Shoplifting	0	0	0	0
Theft From Building	0	0	0	0
Theft From Coin Machine	0	0	0	0
Theft From Motor Vehicle	2	1	1	0
Theft of Motor Vehicle Parts	3	1	3	0
Theft - All Other Larceny	0	0	0	0
Crimes Against Society				
Drug/Narcotic Violations	0	0	0	0
Drug/Narcotic Equipment Violations	0	0	0	0
Gambling - Betting/Wagering	0	0	0	0
Gambling - Operating/Promoting	0	0	0	0
Gambling - Equipment Violations	0	0	0	0
Gambling - Sports Tampering	0	0	0	0
Pornography/Obscene Material	0	0	0	0
Prostitution	0	0	0	0
Prostitution Assisting/Promoting	0	0	0	0
Weapon Law Violations	0	0	0	0
Total Group A Offenses	5	2	4	0



Cumberland Mountain State Park - 2012

2011 Population Estimate	N/A
Offense Overview	
Offense Total	0
Number Cleared	0
Percent Cleared	0.00 %
Group A Crimes per 100,000 population	N/A
Arrest Overview	
Total Arrests	0
Adult Arrests	0
Juvenile Arrests	0
Unknown Age	0
Arrests per 100,000 population	N/A
Average number offenses/incident	0.00

Domestic Violence Victims		
Offense	Reported	Cleared
Murder	0	0
Aggravated Assault	0	0
Simple Assault	0	0
Intimidation	0	0
Stalking	0	0
Forcible Rape	0	0
Forcible Sodomy	0	0
Sexual Assault W/Object	0	0
Forcible Fondling	0	0
Incest	0	0
Statutory Rape	0	0
Kidnapping/Abduction	0	0
Total	0	0

TIBRS Group B Arrests		
Offense	Adult	Juvenile
Bad Checks	0	0
Curfew/Vagrancy	0	0
Disorderly Conduct	0	0
DUI	0	0
Drunkenness	0	0
Family-Non Violent	0	0
Liquor Law Violations	0	0
Peeping Tom	0	0
Runaway	0	0
Trespass	0	0
All Other Offenses	0	0
Total Group B	0	0

	Offer	nses	Arre	ests
TIBRS Group A Offenses	Reported	Cleared	Adult	Juvenile
Crimes Against Persons				
Murder	0	0	0	0
Negligent Manslaughter	0	0	0	0
Kidnapping/Abduction	0	0	0	0
Forcible Rape	0	0	0	0
Forcible Sodomy	0	0	0	0
Sexual Assault W/Object	0	0	0	0
Forcible Fondling	0	0	0	0
Incest	0	0	0	0
Statutory Rape	0	0	0	0
Aggravated Assault	0	0	0	0
Simple Assault	0	0	0	0
Intimidation	0	0	0	0
Stalking	0	0	0	0
Crimes Against Property				
Arson	0	0	0	0
Bribery	0	0	0	0
Burglary	0	0	0	0
Counterfeiting/Forgery	0	0	0	0
Destruction/Damage/Vandalism	0	0	0	0
Embezzlement	0	0	0	0
Extortion/Blackmail	0	0	0	0
Fraud - False Pretenses	0	0	0	0
Fraud - Credit Card/ATM	0	0	0	0
Fraud - Impersonation	0	0	0	0
Fraud - Welfare	0	0	0	0
Fraud - Wire	0	0	0	0
Motor Vehicle Theft	0	0	0	0
Robbery	0	0	0	0
Stolen Property Offenses	0	0	0	0
Theft - Pocket-picking	0	0	0	0
Theft - Purse Snatching	0	0	0	0
Theft - Shoplifting	0	0	0	0
Theft From Building	0	0	0	0
Theft From Coin Machine	0	0	0	0
Theft From Motor Vehicle	0	0	0	0
Theft of Motor Vehicle Parts	0	0	0	0
Theft - All Other Larceny	0	0	0	0
Crimes Against Society				
Drug/Narcotic Violations	0	0	0	0
Drug/Narcotic Equipment Violations	0	0	0	0
Gambling - Betting/Wagering	0	0	0	0
Gambling - Operating/Promoting	0	0	0	0
Gambling - Equipment Violations	0	0	0	0
Gambling - Sports Tampering	0	0	0	0
Pornography/Obscene Material	0	0	0	C
Prostitution	0	0	0	0
Prostitution Assisting/Promoting	0	0	0	C
Weapon Law Violations	0	0	0	0
Total Group A Offenses	0	0	0	0



Cumberland Trail State Park - 2012

2011 Population Estimate	N/A
Offense Overview	
Offense Total	26
Number Cleared	9
Percent Cleared	34.62 %
Group A Crimes per 100,000 population	N/A
Arrest Overview	
Total Arrests	39
Adult Arrests	38
Juvenile Arrests	1
Unknown Age	0
Arrests per 100,000 population	N/A
Average number offenses/incident	1.18

Domestic Violence Victims		
Offense	Reported	Cleared
Murder	0	0
Aggravated Assault	0	0
Simple Assault	0	0
Intimidation	0	0
Stalking	0	0
Forcible Rape	0	0
Forcible Sodomy	0	0
Sexual Assault W/Object	0	0
Forcible Fondling	0	0
Incest	0	0
Statutory Rape	0	0
Kidnapping/Abduction	0	0
Total	0	0

TIBRS Group B Arrests		
Offense	Adult	Juvenile
Bad Checks	0	0
Curfew/Vagrancy	0	0
Disorderly Conduct	0	0
DUI	0	0
Drunkenness	1	0
Family-Non Violent	0	0
Liquor Law Violations	22	0
Peeping Tom	0	0
Runaway	0	0
Trespass	0	0
All Other Offenses	7	0
Total Group B	30	0

	Offer	ises	Arrests	
TIBRS Group A Offenses	Reported	Cleared	Adult	Juvenile
Crimes Against Persons				
Murder	0	0	0	0
Negligent Manslaughter	0	0	0	0
Kidnapping/Abduction	0	0	0	0
Forcible Rape	0	0	0	0
Forcible Sodomy	0	0	0	0
Sexual Assault W/Object	0	0	0	0
Forcible Fondling	0	0	0	0
Incest	0	0	0	0
Statutory Rape	0	0	0	0
Aggravated Assault	1	1	1	0
Simple Assault	0	0	0	0
Intimidation	1	0	0	0
Stalking	0	0	0	0
Crimes Against Property				
Arson	0	0	0	0
Bribery	0	0	0	0
Burglary	0	0	0	0
Counterfeiting/Forgery	0	0	0	0
Destruction/Damage/Vandalism	2	0	0	0
Embezzlement	0	0	0	0
Extortion/Blackmail	0	0	0	0
Fraud - False Pretenses	0	0	0	0
Fraud - Credit Card/ATM	0	0	0	0
Fraud - Impersonation	0	0	0	0
Fraud - Welfare	0	0	0	0
Fraud - Wire	0	0	0	0
Motor Vehicle Theft	1	0	0	0
Robbery	1	0	0	0
Stolen Property Offenses	0	0	0	0
Theft - Pocket-picking	0	0	0	0
Theft - Purse Snatching	0	0	0	0
Theft - Shoplifting	0	0	0	0
Theft From Building	0	0	0	0
Theft From Coin Machine	0	0	0	0
Theft From Motor Vehicle	9	2	2	0
Theft of Motor Vehicle Parts	0	0	0	0
Theft - All Other Larceny	1	0	0	0
Crimes Against Society				
Drug/Narcotic Violations	6	4	5	0
Drug/Narcotic Equipment Violations	4	2	0	1
Gambling - Betting/Wagering	0	0	0	0
Gambling - Operating/Promoting	0	0	0	0
Gambling - Equipment Violations	0	0	0	0
Gambling - Sports Tampering	0	0	0	0
Pornography/Obscene Material	0	0	0	0
Prostitution	0	0	0	0
Prostitution Assisting/Promoting	0	0	0	0
Weapon Law Violations	0	0	0	0
Total Group A Offenses	26	9	8	1



David Crockett State Park - 2012

2011 Population Estimate	N/A
Offense Overview	
Offense Total	0
Number Cleared	0
Percent Cleared	0.00 %
Group A Crimes per 100,000 population	N/A
Arrest Overview	
Total Arrests	0
Adult Arrests	0
Juvenile Arrests	0
Unknown Age	0
Arrests per 100,000 population	N/A
Average number offenses/incident	0.00

Domestic Violence Victims		
Offense	Reported	Cleared
Murder	0	0
Aggravated Assault	0	0
Simple Assault	0	0
Intimidation	0	0
Stalking	0	0
Forcible Rape	0	0
Forcible Sodomy	0	0
Sexual Assault W/Object	0	0
Forcible Fondling	0	0
Incest	0	0
Statutory Rape	0	0
Kidnapping/Abduction	0	0
Total	0	0

TIBRS Group B Arrests		
Offense	Adult	Juvenile
Bad Checks	0	0
Curfew/Vagrancy	0	0
Disorderly Conduct	0	0
DUI	0	0
Drunkenness	0	0
Family-Non Violent	0	0
Liquor Law Violations	0	0
Peeping Tom	0	0
Runaway	0	0
Trespass	0	0
All Other Offenses	0	0
Total Group B	0	0

	Offenses		Arrests	
TIBRS Group A Offenses	Reported	Cleared	Adult	Juvenile
Crimes Against Persons				
Murder	0	0	0	0
Negligent Manslaughter	0	0	0	0
Kidnapping/Abduction	0	0	0	0
Forcible Rape	0	0	0	0
Forcible Sodomy	0	0	0	0
Sexual Assault W/Object	0	0	0	0
Forcible Fondling	0	0	0	0
Incest	0	0	0	0
Statutory Rape	0	0	0	0
Aggravated Assault	0	0	0	0
Simple Assault	0	0	0	0
Intimidation	0	0	0	0
Stalking	0	0	0	0
Crimes Against Property				
Arson	0	0	0	0
Bribery	0	0	0	0
Burglary	0	0	0	0
Counterfeiting/Forgery	0	0	0	0
Destruction/Damage/Vandalism	0	0	0	0
Embezzlement	0	0	0	0
Extortion/Blackmail	0	0	0	0
Fraud - False Pretenses	0	0	0	0
Fraud - Credit Card/ATM	0	0	0	0
Fraud - Impersonation	0	0	0	0
Fraud - Welfare	0	0	0	0
Fraud - Wire	0	0	0	0
Motor Vehicle Theft	0	0	0	0
Robbery	0	0	0	0
Stolen Property Offenses	0	0	0	0
Theft - Pocket-picking	0	0	0	0
Theft - Purse Snatching	0	0	0	0
Theft - Shoplifting	0	0	0	0
Theft From Building	0	0	0	0
Theft From Coin Machine	0	0	0	0
Theft From Motor Vehicle	0	0	0	0
Theft of Motor Vehicle Parts	0	0	0	0
Theft - All Other Larceny	0	0	0	0
Crimes Against Society				
Drug/Narcotic Violations	0	0	0	0
Drug/Narcotic Equipment Violations	0	0	0	0
Gambling - Betting/Wagering	0	0	0	0
Gambling - Operating/Promoting	0	0	0	0
Gambling - Equipment Violations	0	0	0	0
Gambling - Sports Tampering	0	0	0	0
Pornography/Obscene Material	0	0	0	0
Prostitution	0	0	0	0
Prostitution Assisting/Promoting	0	0	0	0
Weapon Law Violations	0	0	0	0
Total Group A Offenses	0	0	0	0



Davy Crockett Birthplace State Park - 2012

2011 Population Estimate	N/A
Offense Overview	
Offense Total	4
Number Cleared	0
Percent Cleared	0.00 %
Group A Crimes per 100,000 population	N/A
Arrest Overview	
Total Arrests	0
Adult Arrests	0
Juvenile Arrests	0
Unknown Age	0
Arrests per 100,000 population	N/A
Average number offenses/incident	1.33

Domestic Violence Victims		
Offense	Reported	Cleared
Murder	0	0
Aggravated Assault	0	0
Simple Assault	0	0
Intimidation	0	0
Stalking	0	0
Forcible Rape	0	0
Forcible Sodomy	0	0
Sexual Assault W/Object	0	0
Forcible Fondling	0	0
Incest	0	0
Statutory Rape	0	0
Kidnapping/Abduction	0	0
Total	0	0

TIBRS Group B Arrests		
Offense	Adult	Juvenile
Bad Checks	0	0
Curfew/Vagrancy	0	0
Disorderly Conduct	0	0
DUI	0	0
Drunkenness	0	0
Family-Non Violent	0	0
Liquor Law Violations	0	0
Peeping Tom	0	0
Runaway	0	0
Trespass	0	0
All Other Offenses	0	0
Total Group B	0	0

	Offer	nses	Arre	ests
TIBRS Group A Offenses	Reported	Cleared	Adult	Juvenile
Crimes Against Persons				
Murder	0	0	0	0
Negligent Manslaughter	0	0	0	0
Kidnapping/Abduction	0	0	0	0
Forcible Rape	0	0	0	0
Forcible Sodomy	0	0	0	0
Sexual Assault W/Object	0	0	0	0
Forcible Fondling	0	0	0	0
Incest	0	0	0	0
Statutory Rape	0	0	0	0
Aggravated Assault	0	0	0	0
Simple Assault	0	0	0	0
Intimidation	0	0	0	0
Stalking	0	0	0	0
Crimes Against Property				
Arson	0	0	0	0
Bribery	0	0	0	0
Burglary	0	0	0	0
Counterfeiting/Forgery	0	0	0	0
Destruction/Damage/Vandalism	1	0	0	0
Embezzlement	0	0	0	0
Extortion/Blackmail	0	0	0	0
Fraud - False Pretenses	0	0	0	0
Fraud - Credit Card/ATM	0	0	0	0
Fraud - Impersonation	0	0	0	0
Fraud - Welfare	0	0	0	0
Fraud - Wire	0	0	0	0
Motor Vehicle Theft	0	0	0	0
Robbery	0	0	0	0
Stolen Property Offenses	0	0	0	0
Theft - Pocket-picking	0	0	0	0
Theft - Purse Snatching	0	0	0	0
Theft - Shoplifting	0	0	0	0
Theft From Building	0	0	0	0
Theft From Coin Machine	0	0	0	0
Theft From Motor Vehicle	3	0	0	0
Theft of Motor Vehicle Parts	0	0	0	0
Theft - All Other Larceny	0	0	0	0
Crimes Against Society				
Drug/Narcotic Violations	0	0	0	0
Drug/Narcotic Equipment Violations	0	0	0	0
Gambling - Betting/Wagering	0	0	0	0
Gambling - Operating/Promoting	0	0	0	0
Gambling - Equipment Violations	0	0	0	0
Gambling - Sports Tampering	0	0	0	0
Pornography/Obscene Material	0	0	0	O
Prostitution	0	0	0	O
Prostitution Assisting/Promoting	0	0	0	C
Weapon Law Violations	0	0	0	0
Total Group A Offenses	4	0	0	0



Dunbar Cave Natural Area - 2012

2011 Population Estimate	N/A
Offense Overview	
Offense Total	5
Number Cleared	0
Percent Cleared	0.00 %
Group A Crimes per 100,000 population	N/A
Arrest Overview	
Total Arrests	1
Adult Arrests	1
Juvenile Arrests	0
Unknown Age	0
Arrests per 100,000 population	N/A
Average number offenses/incident	1.25

Domestic Violence Victims		
Offense	Reported	Cleared
Murder	0	0
Aggravated Assault	0	0
Simple Assault	0	0
Intimidation	0	0
Stalking	0	0
Forcible Rape	0	0
Forcible Sodomy	0	0
Sexual Assault W/Object	0	0
Forcible Fondling	0	0
Incest	0	0
Statutory Rape	0	0
Kidnapping/Abduction	0	0
Total	0	0

TIBRS Group B Arrests		
Offense	Adult	Juvenile
Bad Checks	0	0
Curfew/Vagrancy	0	0
Disorderly Conduct	0	0
DUI	0	0
Drunkenness	1	0
Family-Non Violent	0	0
Liquor Law Violations	0	0
Peeping Tom	0	0
Runaway	0	0
Trespass	0	0
All Other Offenses	0	0
Total Group B	1	0

	Offenses		Arrests	
TIBRS Group A Offenses	Reported	Cleared	Adult	Juvenile
Crimes Against Persons				
Murder	0	0	0	0
Negligent Manslaughter	0	0	0	0
Kidnapping/Abduction	0	0	0	0
Forcible Rape	0	0	0	0
Forcible Sodomy	0	0	0	0
Sexual Assault W/Object	0	0	0	0
Forcible Fondling	0	0	0	0
Incest	0	0	0	0
Statutory Rape	0	0	0	0
Aggravated Assault	0	0	0	0
Simple Assault	0	0	0	0
Intimidation	0	0	0	0
Stalking	0	0	0	0
Crimes Against Property				
Arson	0	0	0	0
Bribery	0	0	0	0
Burglary	0	0	0	0
Counterfeiting/Forgery	0	0	0	0
Destruction/Damage/Vandalism	1	0	0	0
Embezzlement	0	0	0	0
Extortion/Blackmail	0	0	0	0
Fraud - False Pretenses	0	0	0	0
Fraud - Credit Card/ATM	0	0	0	0
Fraud - Impersonation	0	0	0	0
Fraud - Welfare	0	0	0	0
Fraud - Wire	0	0	0	0
Motor Vehicle Theft	0	0	0	0
Robbery	0	0	0	0
Stolen Property Offenses	0	0	0	0
Theft - Pocket-picking	0	0	0	0
Theft - Purse Snatching	0	0	0	0
Theft - Shoplifting	0	0	0	0
Theft From Building	1	0	0	0
Theft From Coin Machine	0	0	0	0
Theft From Motor Vehicle	1	0	0	0
Theft of Motor Vehicle Parts	0	0	0	0
Theft - All Other Larceny	2	0	0	0
Crimes Against Society				
Drug/Narcotic Violations	0	0	0	0
Drug/Narcotic Equipment Violations		0	0	0
Gambling - Betting/Wagering		0	0	0
Gambling - Operating/Promoting		0	0	0
Gambling - Equipment Violations		0	0	0
Gambling - Sports Tampering		0	0	0
Pornography/Obscene Material		0	0	0
Prostitution		0	0	0
Prostitution Assisting/Promoting		0	0	0
Weapon Law Violations		0	0	0
Total Group A Offenses	5	0	0	0
Total Group A Offenses	1	U	U	ľ



Edgar Evins State Park - 2012

2011 Population Estimate	N/A
Offense Overview	
Offense Total	15
Number Cleared	3
Percent Cleared	20.00 %
Group A Crimes per 100,000 population	N/A
Arrest Overview	
Total Arrests	3
Adult Arrests	3
Juvenile Arrests	0
Unknown Age	0
Arrests per 100,000 population	N/A
Average number offenses/incident	1.15

Domestic Violence Victims		
Offense	Reported	Cleared
Murder	0	0
Aggravated Assault	0	0
Simple Assault	0	0
Intimidation	0	0
Stalking	0	0
Forcible Rape	0	0
Forcible Sodomy	0	0
Sexual Assault W/Object	0	0
Forcible Fondling	0	0
Incest	0	0
Statutory Rape	0	0
Kidnapping/Abduction	0	0
Total	0	0

TIBRS Group B Arrests		
Offense	Adult	Juvenile
Bad Checks	0	0
Curfew/Vagrancy	0	0
Disorderly Conduct	1	0
DUI	0	0
Drunkenness	0	0
Family-Non Violent	0	0
Liquor Law Violations	1	0
Peeping Tom	0	0
Runaway	0	0
Trespass	0	0
All Other Offenses	0	0
Total Group B	2	0

	Offenses		Arrests	
TIBRS Group A Offenses	Reported	Cleared	Adult	Juvenile
Crimes Against Persons				
Murder	0	0	0	0
Negligent Manslaughter	0	0	0	0
Kidnapping/Abduction	0	0	0	0
Forcible Rape	0	0	0	0
Forcible Sodomy	0	0	0	0
Sexual Assault W/Object	0	0	0	0
Forcible Fondling	0	0	0	0
Incest	0	0	0	0
Statutory Rape	0	0	0	0
Aggravated Assault	0	0	0	0
Simple Assault	0	0	0	0
Intimidation	0	0	0	0
Stalking	0	0	0	0
Crimes Against Property				
Arson	0	0	0	0
Bribery	0	0	0	0
Burglary	0	0	0	0
Counterfeiting/Forgery	0	0	0	0
Destruction/Damage/Vandalism	5	0	0	0
Embezzlement	0	0	0	0
Extortion/Blackmail	0	0	0	0
Fraud - False Pretenses	0	0	0	0
Fraud - Credit Card/ATM	0	0	0	0
Fraud - Impersonation	0	0	0	0
Fraud - Welfare	0	0	0	0
Fraud - Wire	0	0	0	0
Motor Vehicle Theft	0	0	0	0
Robbery	0	0	0	0
Stolen Property Offenses	0	0	0	0
Theft - Pocket-picking	0	0	0	0
Theft - Purse Snatching	0	0	0	0
Theft - Shoplifting	0	0	0	0
Theft From Building	0	0	0	0
Theft From Coin Machine	0	0	0	0
Theft From Motor Vehicle	6	0	0	0
Theft of Motor Vehicle Parts	0	0	0	0
Theft - All Other Larceny	1	0	0	0
Crimes Against Society				
Drug/Narcotic Violations	1	1	0	0
Drug/Narcotic Equipment Violations	1	1	0	0
Gambling - Betting/Wagering	0	0	0	0
Gambling - Operating/Promoting	0	0	0	0
Gambling - Equipment Violations	0	0	0	0
Gambling - Sports Tampering	0	0	0	0
Pornography/Obscene Material	0	0	0	0
Prostitution	0	0	0	0
Prostitution Assisting/Promoting	0	0	0	0
Weapon Law Violations	1	1	1	0
Total Group A Offenses	15	3	1	0



Fall Creek Falls State Park - 2012

2011 Population Estimate	N/A
Offense Overview	
Offense Total	6
Number Cleared	4
Percent Cleared	66.67 %
Group A Crimes per 100,000 population	N/A
Arrest Overview	
Total Arrests	15
Adult Arrests	15
Juvenile Arrests	0
Unknown Age	0
Arrests per 100,000 population	N/A
Average number offenses/incident	1.20

Domestic Violence Victims		
Offense	Reported	Cleared
Murder	0	0
Aggravated Assault	0	0
Simple Assault	0	0
Intimidation	0	0
Stalking	0	0
Forcible Rape	0	0
Forcible Sodomy	0	0
Sexual Assault W/Object	0	0
Forcible Fondling	0	0
Incest	0	0
Statutory Rape	0	0
Kidnapping/Abduction	0	0
Total	0	0

TIBRS Group B Arrests		
Offense	Adult	Juvenile
Bad Checks	0	0
Curfew/Vagrancy	0	0
Disorderly Conduct	0	0
DUI	0	0
Drunkenness	5	o
Family-Non Violent	0	0
Liquor Law Violations	0	0
Peeping Tom	0	0
Runaway	0	0
Trespass	0	0
All Other Offenses	6	0
Total Group B	11	0

	Offenses		Arrests	
TIBRS Group A Offenses	Reported	Cleared	Adult	Juvenile
Crimes Against Persons				
Murder	0	0	0	0
Negligent Manslaughter	0	0	0	0
Kidnapping/Abduction	0	0	0	0
Forcible Rape	0	0	0	0
Forcible Sodomy	1	1	1	0
Sexual Assault W/Object	0	0	0	0
Forcible Fondling	0	0	0	0
Incest	0	0	0	0
Statutory Rape	0	0	0	0
Aggravated Assault	0	0	0	0
Simple Assault	1	0	0	0
Intimidation	0	0	0	0
Stalking	0	0	0	0
Crimes Against Property				
Arson	0	0	0	0
Bribery	o	0	0	0
Burglary	0	0	0	0
Counterfeiting/Forgery	0	0	0	0
Destruction/Damage/Vandalism	0	0	0	0
Embezzlement	0	0	0	0
Extortion/Blackmail	0	0	0	0
Fraud - False Pretenses	0	0	0	0
Fraud - Credit Card/ATM	0	0	0	0
Fraud - Impersonation	0	0	0	0
Fraud - Welfare	0	0	0	0
Fraud - Wire	0	0	0	0
Motor Vehicle Theft	0	0	0	0
Robbery	0	0	0	0
Stolen Property Offenses	0	0	0	0
Theft - Pocket-picking	0	0	0	0
Theft - Purse Snatching	0	0	0	0
Theft - Shoplifting	0	0	0	0
Theft From Building	1	1	1	0
Theft From Coin Machine	0	0	0	0
Theft From Motor Vehicle	1	0	0	0
Theft of Motor Vehicle Parts	0	0	0	0
Theft - All Other Larceny	0	0	0	0
Crimes Against Society				
Drug/Narcotic Violations	1	1	2	0
Drug/Narcotic Equipment Violations	1	1	0	0
Gambling - Betting/Wagering		0	0	0
Gambling - Operating/Promoting	0	0	0	0
Gambling - Equipment Violations		0	0	0
Gambling - Sports Tampering		0	0	0
Pornography/Obscene Material		0	0	0
Prostitution	0	0	0	0
Prostitution Assisting/Promoting	0	0	0	0
Weapon Law Violations	0	0	0	0
Total Group A Offenses	6	4	4	0
Total Group A Offenses	6	4	4	0



Fort Loudon State Historic Park - 2012

2011 Population Estimate	N/A
Offense Overview	
Offense Total	0
Number Cleared	0
Percent Cleared	0.00 %
Group A Crimes per 100,000 population	N/A
Arrest Overview	
Total Arrests	0
Adult Arrests	0
Juvenile Arrests	0
Unknown Age	0
Arrests per 100,000 population	N/A
Average number offenses/incident	0.00

Domestic Violence Victims		
Offense	Reported	Cleared
Murder	0	0
Aggravated Assault	0	0
Simple Assault	0	0
Intimidation	0	0
Stalking	0	0
Forcible Rape	0	0
Forcible Sodomy	0	0
Sexual Assault W/Object	0	0
Forcible Fondling	0	0
Incest	0	0
Statutory Rape	0	0
Kidnapping/Abduction	0	0
Total	0	0

TIBRS Group B Arrests		
Offense	Adult	Juvenile
Bad Checks	0	0
Curfew/Vagrancy	0	0
Disorderly Conduct	0	0
DUI	0	0
Drunkenness	0	0
Family-Non Violent	0	0
Liquor Law Violations	0	0
Peeping Tom	0	0
Runaway	0	0
Trespass	0	0
All Other Offenses	0	0
Total Group B	0	0

	Offenses		Arrests	
TIBRS Group A Offenses	Reported	Cleared	Adult	Juvenile
Crimes Against Persons				
Murder	0	0	0	0
Negligent Manslaughter	0	0	0	0
Kidnapping/Abduction	0	0	0	0
Forcible Rape	0	0	0	0
Forcible Sodomy	0	0	0	0
Sexual Assault W/Object	0	0	0	0
Forcible Fondling	0	0	0	0
Incest	0	0	0	0
Statutory Rape	0	0	0	0
Aggravated Assault	0	0	0	0
Simple Assault	0	0	0	0
Intimidation	0	0	0	0
Stalking	0	0	0	0
Crimes Against Property				
Arson	0	0	0	0
Bribery	0	0	0	0
Burglary	0	0	0	0
Counterfeiting/Forgery	0	0	0	0
Destruction/Damage/Vandalism	0	0	0	0
Embezzlement	0	0	0	0
Extortion/Blackmail	0	0	0	0
Fraud - False Pretenses	0	0	0	0
Fraud - Credit Card/ATM	0	0	0	0
Fraud - Impersonation	0	0	0	0
Fraud - Welfare	0	0	0	0
Fraud - Wire	0	0	0	0
Motor Vehicle Theft	0	0	0	0
Robbery	0	0	0	0
Stolen Property Offenses	0	0	0	0
Theft - Pocket-picking	0	0	0	0
Theft - Purse Snatching	0	0	0	0
Theft - Shoplifting	0	0	0	0
Theft From Building	0	0	0	0
Theft From Coin Machine	0	0	0	0
Theft From Motor Vehicle	0	0	0	0
Theft of Motor Vehicle Parts	0	0	0	0
Theft - All Other Larceny	0	0	0	0
Crimes Against Society				
Drug/Narcotic Violations	0	0	0	0
Drug/Narcotic Equipment Violations	0	0	0	0
Gambling - Betting/Wagering	0	0	0	0
Gambling - Operating/Promoting	0	0	0	0
Gambling - Equipment Violations	0	0	0	0
Gambling - Sports Tampering	0	0	0	0
Pornography/Obscene Material	0	0	0	C
Prostitution	0	0	0	0
Prostitution Assisting/Promoting	0	0	0	C
Weapon Law Violations	0	0	0	0
Total Group A Offenses	0	0	0	0



Fort Pillow State Historic Park - 2012

2011 Population Estimate	N/A
Offense Overview	
Offense Total	2
Number Cleared	2
Percent Cleared	100.00 %
Group A Crimes per 100,000 population	N/A
Arrest Overview	
Total Arrests	2
Adult Arrests	2
Juvenile Arrests	0
Unknown Age	0
Arrests per 100,000 population	N/A
Average number offenses/incident	1.00

Domestic Violence Victims		
Offense	Reported	Cleared
Murder	0	0
Aggravated Assault	0	0
Simple Assault	0	0
Intimidation	0	0
Stalking	0	0
Forcible Rape	0	0
Forcible Sodomy	0	0
Sexual Assault W/Object	0	0
Forcible Fondling	0	0
Incest	0	0
Statutory Rape	0	0
Kidnapping/Abduction	0	0
Total	0	0

TIBRS Group B Arrests		
Offense	Adult	Juvenile
Bad Checks	0	0
Curfew/Vagrancy	0	0
Disorderly Conduct	0	o
DUI	0	o
Drunkenness	0	o
Family-Non Violent	0	0
Liquor Law Violations	0	0
Peeping Tom	0	0
Runaway	0	0
Trespass	0	0
All Other Offenses	0	0
Total Group B	0	0

	Offenses		Arrests	
TIBRS Group A Offenses	Reported	Cleared	Adult	Juvenile
Crimes Against Persons				
Murder	0	0	0	0
Negligent Manslaughter	0	0	0	0
Kidnapping/Abduction	0	0	0	0
Forcible Rape	0	0	0	0
Forcible Sodomy	0	0	0	0
Sexual Assault W/Object	0	0	0	0
Forcible Fondling	0	0	0	0
Incest	0	0	0	0
Statutory Rape	0	0	0	0
Aggravated Assault	0	0	0	0
Simple Assault	0	0	0	0
Intimidation	0	0	0	0
Stalking	0	0	0	0
Crimes Against Property				
Arson	0	0	0	0
Bribery	0	0	0	0
Burglary	0	0	0	0
Counterfeiting/Forgery	0	0	0	0
Destruction/Damage/Vandalism	0	0	0	0
Embezzlement	0	0	0	0
Extortion/Blackmail	0	0	0	0
Fraud - False Pretenses	0	0	0	0
Fraud - Credit Card/ATM	0	0	0	0
Fraud - Impersonation	0	0	0	0
Fraud - Welfare	0	0	0	0
Fraud - Wire	0	0	0	0
Motor Vehicle Theft	0	0	0	0
Robbery	0	0	0	0
Stolen Property Offenses	0	0	0	0
Theft - Pocket-picking	0	0	0	0
Theft - Purse Snatching	0	0	0	0
Theft - Shoplifting	0	0	0	0
Theft From Building	0	0	0	0
Theft From Coin Machine	0	0	0	0
Theft From Motor Vehicle	0	0	0	0
Theft of Motor Vehicle Parts	0	0	0	0
Theft - All Other Larceny	0	0	0	0
Crimes Against Society				
Drug/Narcotic Violations	1	1	1	0
Drug/Narcotic Equipment Violations	0	0	0	0
Gambling - Betting/Wagering	0	0	0	0
Gambling - Operating/Promoting	0	0	0	0
Gambling - Equipment Violations	0	0	0	0
Gambling - Sports Tampering	0	0	0	0
Pornography/Obscene Material		0	0	0
Prostitution		0	0	0
Prostitution Assisting/Promoting		0	0	0
Weapon Law Violations	1	1	1	0
Total Group A Offenses	2	2	2	0
		_		



Frozen Head Natural Area - 2012

2011 Population Estimate	N/A
Offense Overview	
Offense Total	0
Number Cleared	0
Percent Cleared	0.00 %
Group A Crimes per 100,000 population	N/A
Arrest Overview	
Total Arrests	0
Adult Arrests	0
Juvenile Arrests	0
Unknown Age	0
Arrests per 100,000 population	N/A
Average number offenses/incident	0.00

Domestic Violence Victims		
Offense	Reported	Cleared
Murder	0	0
Aggravated Assault	0	0
Simple Assault	0	0
Intimidation	0	0
Stalking	0	0
Forcible Rape	0	0
Forcible Sodomy	0	0
Sexual Assault W/Object	0	0
Forcible Fondling	0	0
Incest	0	0
Statutory Rape	0	0
Kidnapping/Abduction	0	0
Total	0	0

TIBRS Group B Arrests		
Offense	Adult	Juvenile
Bad Checks	0	0
Curfew/Vagrancy	0	0
Disorderly Conduct	0	o
DUI	0	o
Drunkenness	0	o
Family-Non Violent	0	0
Liquor Law Violations	0	o
Peeping Tom	0	0
Runaway	0	o
Trespass	0	o
All Other Offenses	0	0
Total Group B	0	0

	Offenses		Arrests	
TIBRS Group A Offenses	Reported	Cleared	Adult	Juvenile
Crimes Against Persons				
Murder	0	0	0	0
Negligent Manslaughter	0	0	0	0
Kidnapping/Abduction	0	0	0	0
Forcible Rape	0	0	0	0
Forcible Sodomy	0	0	0	0
Sexual Assault W/Object	0	0	0	0
Forcible Fondling	0	0	0	0
Incest	0	0	0	0
Statutory Rape	0	0	0	0
Aggravated Assault	0	0	0	0
Simple Assault	0	0	0	0
Intimidation	0	0	0	0
Stalking	0	0	0	0
Crimes Against Property				
Arson	0	0	0	0
Bribery	0	0	0	0
Burglary	0	0	0	0
Counterfeiting/Forgery	0	0	0	0
Destruction/Damage/Vandalism	0	0	0	0
Embezzlement	0	0	0	0
Extortion/Blackmail	0	0	0	0
Fraud - False Pretenses	0	0	0	0
Fraud - Credit Card/ATM	0	0	0	0
Fraud - Impersonation	0	0	0	0
Fraud - Welfare	0	0	0	0
Fraud - Wire	0	0	0	0
Motor Vehicle Theft	0	0	0	0
Robbery	0	0	0	0
Stolen Property Offenses	0	0	0	0
Theft - Pocket-picking	0	0	0	0
Theft - Purse Snatching	0	0	0	0
Theft - Shoplifting	0	0	0	0
Theft From Building	0	0	0	0
Theft From Coin Machine	0	0	0	0
Theft From Motor Vehicle	0	0	0	0
Theft of Motor Vehicle Parts	0	0	0	0
Theft - All Other Larceny	0	0	0	0
Crimes Against Society				
Drug/Narcotic Violations	0	0	0	0
Drug/Narcotic Equipment Violations	0	0	0	0
Gambling - Betting/Wagering	0	0	0	0
Gambling - Operating/Promoting	0	0	0	0
Gambling - Equipment Violations	0	0	0	0
Gambling - Sports Tampering	0	0	0	0
Pornography/Obscene Material	0	0	0	0
Prostitution	0	0	0	0
Prostitution Assisting/Promoting	0	0	0	0
Weapon Law Violations	0	0	0	0
Total Group A Offenses	0	0	0	0



Harpeth Scenic River & Narrows Historic Area - 2012

2011 Population Estimate	N/A
Offense Overview	
Offense Total	4
Number Cleared	0
Percent Cleared	0.00 %
Group A Crimes per 100,000 population	N/A
Arrest Overview	
Total Arrests	0
Adult Arrests	0
Juvenile Arrests	0
Unknown Age	0
Arrests per 100,000 population	N/A
Average number offenses/incident	1.33

Domestic Violence Victims		
Offense	Reported	Cleared
Murder	0	0
Aggravated Assault	0	0
Simple Assault	0	0
Intimidation	0	0
Stalking	0	0
Forcible Rape	0	0
Forcible Sodomy	0	0
Sexual Assault W/Object	0	0
Forcible Fondling	0	0
Incest	0	0
Statutory Rape	0	0
Kidnapping/Abduction	0	0
Total	0	0

TIBRS Group B Arrests		
Offense	Adult	Juvenile
Bad Checks	0	0
Curfew/Vagrancy	0	0
Disorderly Conduct	0	o
DUI	0	o
Drunkenness	0	o
Family-Non Violent	0	0
Liquor Law Violations	0	o
Peeping Tom	0	0
Runaway	0	o
Trespass	0	o
All Other Offenses	0	0
Total Group B	0	0

	Offenses		Arrests	
TIBRS Group A Offenses	Reported	Cleared	Adult	Juvenile
Crimes Against Persons				
Murder	0	0	0	0
Negligent Manslaughter	0	0	0	0
Kidnapping/Abduction	0	0	0	0
Forcible Rape	0	0	0	0
Forcible Sodomy	0	0	0	0
Sexual Assault W/Object	0	0	0	0
Forcible Fondling	0	0	0	0
Incest	0	0	0	0
Statutory Rape	0	0	0	0
Aggravated Assault	0	0	0	0
Simple Assault	0	0	0	0
Intimidation	0	0	0	0
Stalking	0	0	0	0
Crimes Against Property				
Arson	0	0	0	0
Bribery	0	0	0	0
Burglary	0	0	0	0
Counterfeiting/Forgery	0	0	0	0
Destruction/Damage/Vandalism	2	0	0	0
Embezzlement	0	0	0	0
Extortion/Blackmail	0	0	0	0
Fraud - False Pretenses	0	0	0	0
Fraud - Credit Card/ATM	0	0	0	0
Fraud - Impersonation	0	0	0	0
Fraud - Welfare	0	0	0	0
Fraud - Wire	0	0	0	0
Motor Vehicle Theft	0	0	0	0
Robbery	0	0	0	0
Stolen Property Offenses	0	0	0	0
Theft - Pocket-picking	0	0	0	0
Theft - Purse Snatching	0	0	0	0
Theft - Shoplifting	0	0	0	0
Theft From Building	0	0	0	0
Theft From Coin Machine	0	0	0	0
Theft From Motor Vehicle	2	0	0	0
Theft of Motor Vehicle Parts	0	0	0	0
Theft - All Other Larceny	0	0	0	0
Crimes Against Society				
Drug/Narcotic Violations	0	0	0	0
Drug/Narcotic Equipment Violations	0	0	0	0
Gambling - Betting/Wagering	0	0	0	0
Gambling - Operating/Promoting	0	0	0	0
Gambling - Equipment Violations	0	0	0	0
Gambling - Sports Tampering	0	0	0	0
Pornography/Obscene Material	0	0	0	0
Prostitution	0	0	0	0
Prostitution Assisting/Promoting	0	0	0	0
Weapon Law Violations	0	0	0	0
Total Group A Offenses	4	0	0	0



Harrison Bay State Park - 2012

2011 Population Estimate	N/A
Offense Overview	
Offense Total	2
Number Cleared	2
Percent Cleared	100.00 %
Group A Crimes per 100,000 population	N/A
Arrest Overview	
Total Arrests	6
Adult Arrests	6
Juvenile Arrests	0
Unknown Age	0
Arrests per 100,000 population	N/A
Average number offenses/incident	2.00

Domestic Violence Victims		
Offense	Reported	Cleared
Murder	0	0
Aggravated Assault	0	0
Simple Assault	0	0
Intimidation	0	0
Stalking	0	0
Forcible Rape	0	0
Forcible Sodomy	0	0
Sexual Assault W/Object	0	0
Forcible Fondling	0	0
Incest	0	0
Statutory Rape	0	0
Kidnapping/Abduction	0	0
Total	0	0

TIBRS Group B Arrests		
Offense	Adult	Juvenile
Bad Checks	0	0
Curfew/Vagrancy	0	0
Disorderly Conduct	0	0
DUI	0	0
Drunkenness	0	0
Family-Non Violent	0	0
Liquor Law Violations	0	0
Peeping Tom	0	0
Runaway	0	0
Trespass	0	0
All Other Offenses	4	0
Total Group B	4	0

	Offenses		Arrests	
TIBRS Group A Offenses	Reported	Cleared	Adult	Juvenile
Crimes Against Persons				
Murder	0	0	0	0
Negligent Manslaughter	0	0	0	0
Kidnapping/Abduction	0	0	0	0
Forcible Rape	0	0	0	0
Forcible Sodomy	0	0	0	0
Sexual Assault W/Object	0	0	0	0
Forcible Fondling	0	0	0	0
Incest	0	0	0	0
Statutory Rape	0	0	0	0
Aggravated Assault	0	0	0	0
Simple Assault	0	0	0	0
Intimidation	0	0	0	0
Stalking	0	0	0	0
Crimes Against Property				
Arson	0	0	0	0
Bribery	0	0	0	0
Burglary	0	0	0	0
Counterfeiting/Forgery	0	0	0	0
Destruction/Damage/Vandalism	0	0	0	0
Embezzlement	0	0	0	0
Extortion/Blackmail	0	0	0	0
Fraud - False Pretenses	0	0	0	0
Fraud - Credit Card/ATM	0	0	0	0
Fraud - Impersonation	0	0	0	0
Fraud - Welfare	0	0	0	0
Fraud - Wire	0	0	0	0
Motor Vehicle Theft	0	0	0	0
Robbery	0	0	0	0
Stolen Property Offenses	0	0	0	0
Theft - Pocket-picking	0	0	0	0
Theft - Purse Snatching	0	0	0	0
Theft - Shoplifting	0	0	0	0
Theft From Building	0	0	0	0
Theft From Coin Machine	0	0	0	0
Theft From Motor Vehicle	0	0	0	0
Theft of Motor Vehicle Parts	0	0	0	0
Theft - All Other Larceny	0	0	0	0
Crimes Against Society				
Drug/Narcotic Violations	1	1	1	0
Drug/Narcotic Equipment Violations	1	1	1	0
Gambling - Betting/Wagering	0	0	0	0
Gambling - Operating/Promoting	0	0	0	0
Gambling - Equipment Violations	0	0	0	0
Gambling - Sports Tampering	0	0	0	0
Pornography/Obscene Material	0	0	0	0
Prostitution	0	0	0	0
Prostitution Assisting/Promoting	0	0	0	0
Weapon Law Violations	0	0	0	0
Total Group A Offenses	2	2	2	0



Henry Horton State Park - 2012

2011 Population Estimate	N/A
Offense Overview	
Offense Total	8
Number Cleared	0
Percent Cleared	0.00 %
Group A Crimes per 100,000 population	N/A
Arrest Overview	
Total Arrests	8
Adult Arrests	8
Juvenile Arrests	0
Unknown Age	0
Arrests per 100,000 population	N/A
Average number offenses/incident	1.33

Domestic Violence Victims		
Offense	Reported	Cleared
Murder	0	0
Aggravated Assault	0	0
Simple Assault	0	0
Intimidation	0	0
Stalking	0	0
Forcible Rape	0	0
Forcible Sodomy	0	0
Sexual Assault W/Object	0	0
Forcible Fondling	0	0
Incest	0	0
Statutory Rape	0	0
Kidnapping/Abduction	0	0
Total	0	0

TIBRS Group B Arrests		
Offense	Adult	Juvenile
Bad Checks	0	0
Curfew/Vagrancy	0	0
Disorderly Conduct	0	0
DUI	0	0
Drunkenness	4	0
Family-Non Violent	0	0
Liquor Law Violations	0	0
Peeping Tom	0	0
Runaway	0	0
Trespass	0	0
All Other Offenses	4	0
Total Group B	8	0

	Offenses		Arrests	
TIBRS Group A Offenses	Reported	Cleared	Adult	Juvenile
Crimes Against Persons				
Murder	0	0	0	0
Negligent Manslaughter	0	0	0	0
Kidnapping/Abduction	0	0	0	0
Forcible Rape	0	0	0	0
Forcible Sodomy	0	0	0	0
Sexual Assault W/Object	0	0	0	0
Forcible Fondling	0	0	0	0
Incest	0	0	0	0
Statutory Rape	0	0	0	0
Aggravated Assault	0	0	0	0
Simple Assault	0	0	0	0
Intimidation	0	0	0	0
Stalking	0	0	0	0
Crimes Against Property				
Arson	0	0	0	0
Bribery	0	0	0	0
Burglary	1	0	0	0
Counterfeiting/Forgery	0	0	0	0
Destruction/Damage/Vandalism	2	0	0	0
Embezzlement	0	0	0	0
Extortion/Blackmail	0	0	0	0
Fraud - False Pretenses	0	0	0	0
Fraud - Credit Card/ATM	0	0	0	0
Fraud - Impersonation	0	0	0	0
Fraud - Welfare	0	0	0	0
Fraud - Wire	0	0	0	0
Motor Vehicle Theft	0	0	0	0
Robbery	0	0	0	0
Stolen Property Offenses	0	0	0	0
Theft - Pocket-picking	0	0	0	0
Theft - Purse Snatching	0	0	0	0
Theft - Shoplifting	0	0	0	0
Theft From Building	0	0	0	0
Theft From Coin Machine	0	0	0	0
Theft From Motor Vehicle	4	0	0	0
Theft of Motor Vehicle Parts	0	0	0	0
Theft - All Other Larceny	1	0	0	0
Crimes Against Society				
Drug/Narcotic Violations	0	0	0	0
Drug/Narcotic Equipment Violations	0	0	0	0
Gambling - Betting/Wagering	0	0	0	0
Gambling - Operating/Promoting	0	0	0	0
Gambling - Equipment Violations	0	0	0	0
Gambling - Sports Tampering	0	0	0	0
Pornography/Obscene Material	0	0	0	0
Prostitution	0	0	0	0
Prostitution Assisting/Promoting	0	0	0	0
Weapon Law Violations	0	0	0	0
Total Group A Offenses	8	0	0	0



Hiwassee and Ocoee State Scenic Rivers - 2012

2011 Population Estimate	N/A
Offense Overview	
Offense Total	18
Number Cleared	10
Percent Cleared	55.56 %
Group A Crimes per 100,000 population	N/A
Arrest Overview	
Total Arrests	21
Adult Arrests	21
Juvenile Arrests	0
Unknown Age	0
Arrests per 100,000 population	N/A
Average number offenses/incident	1.64

Domestic Violence Victims		
Offense	Reported	Cleared
Murder	0	0
Aggravated Assault	0	0
Simple Assault	0	0
Intimidation	0	0
Stalking	0	0
Forcible Rape	0	0
Forcible Sodomy	0	0
Sexual Assault W/Object	0	0
Forcible Fondling	0	0
Incest	0	0
Statutory Rape	0	0
Kidnapping/Abduction	0	0
Total	0	0

TIBRS Group B Arrests		
Offense	Adult	Juvenile
Bad Checks	0	0
Curfew/Vagrancy	0	0
Disorderly Conduct	1	o
DUI	1	o
Drunkenness	2	o
Family-Non Violent	0	0
Liquor Law Violations	11	o
Peeping Tom	0	0
Runaway	0	0
Trespass	0	0
All Other Offenses	0	0
Total Group B	15	0

	Offenses		Arrests	
TIBRS Group A Offenses	Reported	Cleared	Adult	Juvenile
Crimes Against Persons				
Murder	0	0	0	0
Negligent Manslaughter	0	0	0	0
Kidnapping/Abduction	0	0	0	0
Forcible Rape	0	0	0	0
Forcible Sodomy	0	0	0	0
Sexual Assault W/Object	0	0	0	0
Forcible Fondling	0	0	0	0
Incest	0	0	0	0
Statutory Rape	0	0	0	0
Aggravated Assault	0	0	0	0
Simple Assault	0	0	0	0
Intimidation	0	0	0	0
Stalking	0	0	0	0
Crimes Against Property				
Arson	0	0	0	0
Bribery	0	0	0	0
Burglary	0	0	0	0
Counterfeiting/Forgery	0	0	0	0
Destruction/Damage/Vandalism	0	0	0	0
Embezzlement	0	0	0	0
Extortion/Blackmail	0	0	0	0
Fraud - False Pretenses	0	0	0	0
Fraud - Credit Card/ATM		0	0	0
	0		_	_
Fraud - Impersonation	0	0	0	0
Fraud - Welfare Fraud - Wire	0	0	0	0
	0	0	0	0
Motor Vehicle Theft	1	0	0	0
Robbery	0	0	0	0
Stolen Property Offenses	0	0	0	0
Theft - Pocket-picking	0	0	0	0
Theft - Purse Snatching	0	0	0	0
Theft - Shoplifting	0	0	0	0
Theft From Building	0	0	0	0
Theft From Coin Machine	0	0	0	0
Theft From Motor Vehicle	3	0	0	0
Theft of Motor Vehicle Parts	0	0	0	0
Theft - All Other Larceny	0	0	0	0
Crimes Against Society				
Drug/Narcotic Violations	7	5	6	0
Drug/Narcotic Equipment Violations	6	4	0	0
Gambling - Betting/Wagering	0	0	0	0
Gambling - Operating/Promoting	0	0	0	0
Gambling - Equipment Violations	0	0	0	0
Gambling - Sports Tampering	0	0	0	0
Pornography/Obscene Material	0	0	0	0
Prostitution	0	0	0	0
Prostitution Assisting/Promoting	0	0	0	0
Weapon Law Violations	1	1	0	0
Total Group A Offenses	18	10	6	0



Indian Mountain State Park - 2012

2011 Population Estimate	N/A
Offense Overview	
Offense Total	0
Number Cleared	0
Percent Cleared	0.00 %
Group A Crimes per 100,000 population	N/A
Arrest Overview	
Total Arrests	0
Adult Arrests	0
Juvenile Arrests	0
Unknown Age	0
Arrests per 100,000 population	N/A
Average number offenses/incident	0.00

Domestic Violence Victims		
Offense	Reported	Cleared
Murder	0	0
Aggravated Assault	0	0
Simple Assault	0	0
Intimidation	0	0
Stalking	0	0
Forcible Rape	0	0
Forcible Sodomy	0	0
Sexual Assault W/Object	0	0
Forcible Fondling	0	0
Incest	0	0
Statutory Rape	0	0
Kidnapping/Abduction	0	0
Total	0	0

TIBRS Group B Arrests		
Offense	Adult	Juvenile
Bad Checks	0	0
Curfew/Vagrancy	0	0
Disorderly Conduct	0	0
DUI	0	0
Drunkenness	0	0
Family-Non Violent	0	0
Liquor Law Violations	0	0
Peeping Tom	0	0
Runaway	0	0
Trespass	0	0
All Other Offenses	0	0
Total Group B	0	0

	Offenses		Arrests	
TIBRS Group A Offenses	Reported	Cleared	Adult	Juvenile
Crimes Against Persons				
Murder	0	0	0	0
Negligent Manslaughter	0	0	0	0
Kidnapping/Abduction	0	0	0	0
Forcible Rape	0	0	0	0
Forcible Sodomy	0	0	0	0
Sexual Assault W/Object	0	0	0	0
Forcible Fondling	0	0	0	0
Incest	0	0	0	0
Statutory Rape	0	0	0	0
Aggravated Assault	0	0	0	0
Simple Assault	0	0	0	0
Intimidation	0	0	0	0
Stalking	0	0	0	0
Crimes Against Property				
Arson	0	0	0	0
Bribery	0	0	0	0
Burglary	0	0	0	0
Counterfeiting/Forgery	0	0	0	0
Destruction/Damage/Vandalism	0	0	0	0
Embezzlement	0	0	0	0
Extortion/Blackmail	0	0	0	0
Fraud - False Pretenses	0	0	0	0
Fraud - Credit Card/ATM	0	0	0	0
Fraud - Impersonation	0	0	0	0
Fraud - Welfare	0	0	0	0
Fraud - Wire	0	0	0	0
Motor Vehicle Theft	0	0	0	0
Robbery	0	0	0	0
Stolen Property Offenses	0	0	0	0
Theft - Pocket-picking	0	0	0	0
Theft - Purse Snatching	0	0	0	0
Theft - Shoplifting	0	0	0	0
Theft From Building	0	0	0	0
Theft From Coin Machine	0	0	0	0
Theft From Motor Vehicle	0	0	0	0
Theft of Motor Vehicle Parts	0	0	0	0
Theft - All Other Larceny	0	0	0	0
Crimes Against Society				
Drug/Narcotic Violations	0	0	0	0
Drug/Narcotic Equipment Violations	0	0	0	0
Gambling - Betting/Wagering	0	0	0	0
Gambling - Operating/Promoting	0	0	0	0
Gambling - Equipment Violations	0	0	0	0
Gambling - Sports Tampering	0	0	0	0
Pornography/Obscene Material	0	0	0	0
Prostitution	0	0	0	0
Prostitution Assisting/Promoting	0	0	0	0
Weapon Law Violations	0	0	0	0
Total Group A Offenses	0	0	0	0



Johnsonville State Park - 2012

2011 Population Estimate	N/A
Offense Overview	
Offense Total	0
Number Cleared	0
Percent Cleared	0.00 %
Group A Crimes per 100,000 population	N/A
Arrest Overview	
Total Arrests	0
Adult Arrests	0
Juvenile Arrests	0
Unknown Age	0
Arrests per 100,000 population	N/A
Average number offenses/incident	0.00

Domestic Violence Victims		
Offense	Reported	Cleared
Murder	0	0
Aggravated Assault	0	0
Simple Assault	0	0
Intimidation	0	0
Stalking	0	0
Forcible Rape	0	0
Forcible Sodomy	0	0
Sexual Assault W/Object	0	0
Forcible Fondling	0	0
Incest	0	0
Statutory Rape	0	0
Kidnapping/Abduction	0	0
Total	0	0

TIBRS Group B Arrests		
Offense	Adult	Juvenile
Bad Checks	0	0
Curfew/Vagrancy	0	0
Disorderly Conduct	0	0
DUI	0	0
Drunkenness	0	0
Family-Non Violent	0	0
Liquor Law Violations	0	0
Peeping Tom	0	0
Runaway	0	0
Trespass	0	0
All Other Offenses	0	0
Total Group B	0	0

	Offenses		Arrests	
TIBRS Group A Offenses	Reported	Cleared	Adult	Juvenile
Crimes Against Persons				
Murder	0	0	0	0
Negligent Manslaughter	0	0	0	0
Kidnapping/Abduction	0	0	0	0
Forcible Rape	0	0	0	0
Forcible Sodomy	0	0	0	0
Sexual Assault W/Object	0	0	0	0
Forcible Fondling	0	0	0	0
Incest	0	0	0	0
Statutory Rape	0	0	0	0
Aggravated Assault	0	0	0	0
Simple Assault	0	0	0	0
Intimidation	0	0	0	0
Stalking	0	0	0	0
Crimes Against Property				
Arson	0	0	0	0
Bribery	0	0	0	0
Burglary	0	0	0	0
Counterfeiting/Forgery	0	0	0	0
Destruction/Damage/Vandalism	0	0	0	0
Embezzlement	0	0	0	0
Extortion/Blackmail	0	0	0	0
Fraud - False Pretenses	0	0	0	0
Fraud - Credit Card/ATM	0	0	0	0
Fraud - Impersonation	0	0	0	0
Fraud - Welfare	0	0	0	0
Fraud - Wire	0	0	0	0
Motor Vehicle Theft	0	0	0	0
Robbery	0	0	0	0
Stolen Property Offenses	0	0	0	0
Theft - Pocket-picking	0	0	0	0
Theft - Purse Snatching	0	0	0	0
Theft - Shoplifting	0	0	0	0
Theft From Building	0	0	0	0
Theft From Coin Machine	0	0	0	0
Theft From Motor Vehicle	0	0	0	0
Theft of Motor Vehicle Parts	0	0	0	0
Theft - All Other Larceny	0	0	0	0
Crimes Against Society				
Drug/Narcotic Violations	0	0	0	0
Drug/Narcotic Equipment Violations	0	0	0	0
Gambling - Betting/Wagering	0	0	0	0
Gambling - Operating/Promoting	0	0	0	0
Gambling - Equipment Violations	0	0	0	0
Gambling - Sports Tampering	0	0	0	0
Pornography/Obscene Material		0	0	0
Prostitution		0	0	0
Prostitution Assisting/Promoting		0	0	0
Weapon Law Violations		0	0	0
Total Group A Offenses	0	0	0	0
	ľ			ı



Long Hunter State Park - 2012

2011 Population Estimate	N/A
Offense Overview	
Offense Total	4
Number Cleared	0
Percent Cleared	0.00 %
Group A Crimes per 100,000 population	N/A
Arrest Overview	
Total Arrests	6
Adult Arrests	6
Juvenile Arrests	0
Unknown Age	0
Arrests per 100,000 population	N/A
Average number offenses/incident	1.33

Domestic Violence Victims		
Offense	Reported	Cleared
Murder	0	0
Aggravated Assault	0	0
Simple Assault	0	0
Intimidation	0	0
Stalking	0	0
Forcible Rape	0	0
Forcible Sodomy	0	0
Sexual Assault W/Object	0	0
Forcible Fondling	0	0
Incest	0	0
Statutory Rape	0	0
Kidnapping/Abduction	0	0
Total	0	0

TIBRS Group B Arrests		
Offense	Adult	Juvenile
Bad Checks	0	0
Curfew/Vagrancy	0	0
Disorderly Conduct	0	0
DUI	0	0
Drunkenness	0	0
Family-Non Violent	0	0
Liquor Law Violations	2	0
Peeping Tom	0	0
Runaway	0	0
Trespass	3	0
All Other Offenses	1	0
Total Group B	6	0

	Offenses		Arrests	
TIBRS Group A Offenses	Reported	Cleared	Adult	Juvenile
Crimes Against Persons				
Murder	0	0	0	0
Negligent Manslaughter	0	0	0	0
Kidnapping/Abduction	0	0	0	0
Forcible Rape	0	0	0	0
Forcible Sodomy	0	0	0	0
Sexual Assault W/Object	0	0	0	0
Forcible Fondling	0	0	0	0
Incest	0	0	0	0
Statutory Rape	0	0	0	0
Aggravated Assault	0	0	0	0
Simple Assault	0	0	0	0
Intimidation	0	0	0	0
Stalking	0	0	0	0
Crimes Against Property				
Arson	0	0	0	0
Bribery	0	0	0	0
Burglary	0	0	0	0
Counterfeiting/Forgery	0	0	0	0
Destruction/Damage/Vandalism	1	0	0	0
Embezzlement	0	0	0	0
Extortion/Blackmail	0	0	0	0
Fraud - False Pretenses	0	0	0	0
Fraud - Credit Card/ATM	0	0	0	0
Fraud - Impersonation	0	0	0	0
Fraud - Welfare	0	0	0	0
Fraud - Wire	0	0	0	0
Motor Vehicle Theft	0	0	0	0
Robbery	0	0	0	0
Stolen Property Offenses	0	0	0	0
Theft - Pocket-picking	0	0	0	0
Theft - Purse Snatching	0	0	0	0
Theft - Shoplifting	0	0	0	0
Theft From Building	0	0	0	0
Theft From Coin Machine	0	0	0	0
Theft From Motor Vehicle	3	0	0	0
Theft of Motor Vehicle Parts	0	0	0	0
Theft - All Other Larceny	0	0	0	0
Crimes Against Society				
Drug/Narcotic Violations	0	0	0	0
Drug/Narcotic Equipment Violations	0	0	0	0
Gambling - Betting/Wagering	0	0	0	0
Gambling - Operating/Promoting	0	0	0	0
Gambling - Equipment Violations	0	0	0	0
Gambling - Sports Tampering	0	0	0	0
Pornography/Obscene Material		0	0	0
Prostitution		0	0	0
Prostitution Assisting/Promoting		0	0	0
Weapon Law Violations		0	0	0
Total Group A Offenses	4	0	0	0
				ľ



Meeman-Shelby Forest State Park - 2012

2011 Population Estimate	N/A
Offense Overview	
Offense Total	3
Number Cleared	2
Percent Cleared	66.67 %
Group A Crimes per 100,000 population	N/A
Arrest Overview	
Total Arrests	1
Adult Arrests	1
Juvenile Arrests	0
Unknown Age	0
Arrests per 100,000 population	N/A
Average number offenses/incident	1.50

Domestic Violence Victims		
Offense	Reported	Cleared
Murder	0	0
Aggravated Assault	0	0
Simple Assault	1	1
Intimidation	1	1
Stalking	0	0
Forcible Rape	0	0
Forcible Sodomy	0	0
Sexual Assault W/Object	0	0
Forcible Fondling	0	0
Incest	0	0
Statutory Rape	0	0
Kidnapping/Abduction	0	0
Total	2	2

TIBRS Group B Arrests		
Offense	Adult	Juvenile
Bad Checks	0	0
Curfew/Vagrancy	0	0
Disorderly Conduct	0	o
DUI	0	o
Drunkenness	0	o
Family-Non Violent	0	0
Liquor Law Violations	0	o
Peeping Tom	0	0
Runaway	0	o
Trespass	0	o
All Other Offenses	0	0
Total Group B	0	0

	Offenses		Arrests	
TIBRS Group A Offenses	Reported	Cleared	Adult	Juvenile
Crimes Against Persons				
Murder	0	0	0	0
Negligent Manslaughter	0	0	0	0
Kidnapping/Abduction	0	0	0	0
Forcible Rape	0	0	0	0
Forcible Sodomy	0	0	0	0
Sexual Assault W/Object	0	0	0	0
Forcible Fondling	0	0	0	0
Incest	0	0	0	0
Statutory Rape	0	0	0	0
Aggravated Assault	0	0	0	0
Simple Assault	1	1	1	0
Intimidation	1	1	0	0
Stalking	0	0	0	0
Crimes Against Property				
Arson	0	0	0	0
Bribery	0	0	0	0
Burglary		0	0	0
Counterfeiting/Forgery		0	0	0
Destruction/Damage/Vandalism		0	0	0
Embezzlement		0	0	0
Extortion/Blackmail		0	0	0
Fraud - False Pretenses		0	0	0
Fraud - Credit Card/ATM		0	0	0
Fraud - Impersonation		0	0	0
Fraud - Welfare		0	0	0
Fraud - Wire		0	0	0
Motor Vehicle Theft		0	0	0
Robbery		0	0	0
Stolen Property Offenses		0	0	0
Theft - Pocket-picking		0	0	
Theft - Purse Snatching		0	0	
Theft - Shoplifting		0	0	0
Theft From Building		0	0	0
Theft From Coin Machine		0	0	
Theft From Motor Vehicle		0	0	0
Theft of Motor Vehicle Parts		0		
Theft - All Other Larceny		0	0	0
Crimes Against Society	0	U	U	0
Drug/Narcotic Violations	0	0	0	0
Drug/Narcotic Equipment Violations Gambling - Betting/Wagering	0 0	0	0	0
		_	0	
Gambling - Operating/Promoting	0	0		0
Gambling - Equipment Violations	0	0	0	
Gambling - Sports Tampering	0	0	0	0
Pornography/Obscene Material	0	0	0	0
Prostitution	0	0	0	0
Prostitution Assisting/Promoting	0	0	0	0
Weapon Law Violations	0	0	0	0
Total Group A Offenses	3	2	1	0



Montgomery Bell State Park - 2012

2011 Population Estimate	N/A
Offense Overview	
Offense Total	4
Number Cleared	0
Percent Cleared	0.00 %
Group A Crimes per 100,000 population	N/A
Arrest Overview	
Total Arrests	0
Adult Arrests	0
Juvenile Arrests	0
Unknown Age	0
Arrests per 100,000 population	N/A
Average number offenses/incident	1.00

Domestic Violence Victims		
Offense	Reported	Cleared
Murder	0	0
Aggravated Assault	0	0
Simple Assault	0	0
Intimidation	0	0
Stalking	0	0
Forcible Rape	0	0
Forcible Sodomy	0	0
Sexual Assault W/Object	0	0
Forcible Fondling	0	0
Incest	0	0
Statutory Rape	0	0
Kidnapping/Abduction	0	0
Total	0	0

TIBRS Group B Arrests		
Offense	Adult	Juvenile
Bad Checks	0	0
Curfew/Vagrancy	0	0
Disorderly Conduct	0	0
DUI	0	0
Drunkenness	0	0
Family-Non Violent	0	0
Liquor Law Violations	0	0
Peeping Tom	0	0
Runaway	0	0
Trespass	0	0
All Other Offenses	0	0
Total Group B	0	0

	Offenses		Arrests	
TIBRS Group A Offenses	Reported	Cleared	Adult	Juvenile
Crimes Against Persons				
Murder	0	0	0	0
Negligent Manslaughter	0	0	0	0
Kidnapping/Abduction	0	0	0	0
Forcible Rape	0	0	0	0
Forcible Sodomy	0	0	0	0
Sexual Assault W/Object	0	0	0	0
Forcible Fondling	0	0	0	0
Incest	0	0	0	0
Statutory Rape	0	0	0	0
Aggravated Assault	0	0	0	0
Simple Assault	0	0	0	0
Intimidation	0	0	0	0
Stalking	0	0	0	0
Crimes Against Property				
Arson	0	0	0	0
Bribery	0	0	0	0
Burglary	0	0	0	0
Counterfeiting/Forgery	0	0	0	0
Destruction/Damage/Vandalism	0	0	0	0
Embezzlement	0	0	0	0
Extortion/Blackmail	0	0	0	0
Fraud - False Pretenses	0	0	0	0
Fraud - Credit Card/ATM	0	0	0	0
Fraud - Impersonation	0	0	0	0
Fraud - Welfare	0	0	0	0
Fraud - Wire	0	0	0	0
Motor Vehicle Theft	0	0	0	0
Robbery	0	0	0	0
Stolen Property Offenses	0	0	0	0
Theft - Pocket-picking	0	0	0	0
Theft - Purse Snatching	0	0	0	0
Theft - Shoplifting	0	0	0	0
Theft From Building	1	0	0	0
Theft From Coin Machine	0	0	0	0
Theft From Motor Vehicle	1	0	0	0
Theft of Motor Vehicle Parts	0	0	0	0
Theft - All Other Larceny	1	0	0	0
Crimes Against Society				
Drug/Narcotic Violations	1	0	0	0
Drug/Narcotic Equipment Violations	0	0	0	0
Gambling - Betting/Wagering		0	0	0
Gambling - Operating/Promoting		0	0	0
Gambling - Equipment Violations		0	0	0
Gambling - Sports Tampering		0	0	0
Pornography/Obscene Material		0	0	0
Prostitution		0	0	0
Prostitution Assisting/Promoting		0	0	0
Weapon Law Violations		0	0	0
Total Group A Offenses	4	0	0	0
Total Group A Offenses	4	U	U	ı "



Mousetail Landing State Park - 2012

2011 Population Estimate	N/A
Offense Overview	
Offense Total	0
Number Cleared	0
Percent Cleared	0.00 %
Group A Crimes per 100,000 population	N/A
Arrest Overview	
Total Arrests	1
Adult Arrests	1
Juvenile Arrests	0
Unknown Age	0
Arrests per 100,000 population	N/A
Average number offenses/incident	0.00

Domestic Violence Victims		
Offense	Reported	Cleared
Murder	0	0
Aggravated Assault	0	0
Simple Assault	0	0
Intimidation	0	0
Stalking	0	0
Forcible Rape	0	0
Forcible Sodomy	0	0
Sexual Assault W/Object	0	0
Forcible Fondling	0	0
Incest	0	0
Statutory Rape	0	0
Kidnapping/Abduction	0	0
Total	0	0

TIBRS Group B Arrests		
Offense	Adult	Juvenile
Bad Checks	0	0
Curfew/Vagrancy	0	0
Disorderly Conduct	0	0
DUI	0	0
Drunkenness	0	0
Family-Non Violent	0	0
Liquor Law Violations	1	0
Peeping Tom	0	0
Runaway	0	0
Trespass	0	0
All Other Offenses	0	0
Total Group B	1	0

	Offenses		Arre	ests
TIBRS Group A Offenses	Reported	Cleared	Adult	Juvenile
Crimes Against Persons				
Murder	0	0	0	0
Negligent Manslaughter	0	0	0	0
Kidnapping/Abduction	0	0	0	0
Forcible Rape	0	0	0	0
Forcible Sodomy	0	0	0	0
Sexual Assault W/Object	0	0	0	0
Forcible Fondling	0	0	0	0
Incest	0	0	0	0
Statutory Rape	0	0	0	0
Aggravated Assault	0	0	0	0
Simple Assault	0	0	0	0
Intimidation	0	0	0	0
Stalking	0	0	0	0
Crimes Against Property				
Arson	0	0	0	0
Bribery	0	0	0	0
Burglary	0	0	0	0
Counterfeiting/Forgery	0	0	0	0
Destruction/Damage/Vandalism	0	0	0	0
Embezzlement	0	0	0	0
Extortion/Blackmail	0	0	0	0
Fraud - False Pretenses	0	0	0	0
Fraud - Credit Card/ATM	0	0	0	0
Fraud - Impersonation	0	0	0	0
Fraud - Welfare	0	0	0	0
Fraud - Wire	0	0	0	0
Motor Vehicle Theft	0	0	0	0
Robbery	0	0	0	0
Stolen Property Offenses	0	0	0	0
Theft - Pocket-picking	0	0	0	0
Theft - Purse Snatching	0	0	0	0
Theft - Shoplifting	0	0	0	0
Theft From Building	0	0	0	0
Theft From Coin Machine	0	0	0	0
Theft From Motor Vehicle	0	0	0	0
Theft of Motor Vehicle Parts	0	0	0	0
Theft - All Other Larceny	0	0	0	0
Crimes Against Society				
Drug/Narcotic Violations	0	0	0	0
Drug/Narcotic Equipment Violations	0	0	0	0
Gambling - Betting/Wagering	0	0	0	0
Gambling - Operating/Promoting	0	0	0	0
Gambling - Equipment Violations	0	0	0	0
Gambling - Sports Tampering	0	0	0	0
Pornography/Obscene Material	0	0	0	C
Prostitution	0	0	0	0
Prostitution Assisting/Promoting	0	0	0	C
Weapon Law Violations	0	0	0	0
Total Group A Offenses	0	0	0	0



Natchez Trace State Park - 2012

2011 Population Estimate	N/A
Offense Overview	
Offense Total	1
Number Cleared	0
Percent Cleared	0.00 %
Group A Crimes per 100,000 population	N/A
Arrest Overview	
Total Arrests	1
Adult Arrests	1
Juvenile Arrests	0
Unknown Age	0
Arrests per 100,000 population	N/A
Average number offenses/incident	1.00

Domestic Violence Victims		
Offense	Reported	Cleared
Murder	0	0
Aggravated Assault	0	0
Simple Assault	0	0
Intimidation	0	0
Stalking	0	0
Forcible Rape	0	0
Forcible Sodomy	0	0
Sexual Assault W/Object	0	0
Forcible Fondling	0	0
Incest	0	0
Statutory Rape	0	0
Kidnapping/Abduction	0	0
Total	0	0

TIBRS Group B Arrests		
Offense	Adult	Juvenile
Bad Checks	0	0
Curfew/Vagrancy	0	0
Disorderly Conduct	0	0
DUI	0	0
Drunkenness	0	0
Family-Non Violent	0	0
Liquor Law Violations	0	0
Peeping Tom	0	0
Runaway	0	0
Trespass	0	0
All Other Offenses	1	0
Total Group B	1	0

	Offenses		Arrests	
TIBRS Group A Offenses	Reported	Cleared	Adult	Juvenile
Crimes Against Persons				
Murder	0	0	0	0
Negligent Manslaughter	0	0	0	0
Kidnapping/Abduction	0	0	0	0
Forcible Rape	0	0	0	0
Forcible Sodomy	0	0	0	0
Sexual Assault W/Object	0	0	0	0
Forcible Fondling	0	0	0	0
Incest	0	0	0	0
Statutory Rape	0	0	0	0
Aggravated Assault	0	0	0	0
Simple Assault	1	0	0	0
Intimidation	0	0	0	0
Stalking	0	0	0	0
Crimes Against Property				
Arson	0	0	0	0
Bribery	0	0	0	0
Burglary	0	0	0	0
Counterfeiting/Forgery	0	0	0	0
Destruction/Damage/Vandalism	0	0	0	0
Embezzlement	0	0	0	0
Extortion/Blackmail	0	0	0	0
Fraud - False Pretenses	0	0	0	0
Fraud - Credit Card/ATM	0	0	0	0
Fraud - Impersonation	0	0	0	0
Fraud - Welfare	0	0	0	0
Fraud - Wire	0	0	0	0
Motor Vehicle Theft	0	0	0	0
Robbery	0	0	0	0
Stolen Property Offenses	0	0	0	0
Theft - Pocket-picking	0	0	0	0
Theft - Purse Snatching	0	0	0	0
Theft - Shoplifting	0	0	0	0
Theft From Building	0	0	0	0
Theft From Coin Machine	0	0	0	0
Theft From Motor Vehicle	0	0	0	0
Theft of Motor Vehicle Parts	0	0	0	0
Theft - All Other Larceny	0	0	0	0
Crimes Against Society				
Drug/Narcotic Violations	0	0	0	0
Drug/Narcotic Equipment Violations	0	0	0	0
Gambling - Betting/Wagering	0	0	0	0
Gambling - Operating/Promoting	0	0	0	0
Gambling - Equipment Violations	0	0	0	0
Gambling - Sports Tampering	0	0	0	0
Pornography/Obscene Material		0	0	0
Prostitution		0	0	0
Prostitution Assisting/Promoting		0	0	0
Weapon Law Violations	0	0	0	0
Total Group A Offenses	1	0	0	0



Nathan Bedford Forrest State Park - 2012

2011 Population Estimate	N/A
Offense Overview	
Offense Total	0
Number Cleared	0
Percent Cleared	0.00 %
Group A Crimes per 100,000 population	N/A
Arrest Overview	
Total Arrests	4
Adult Arrests	4
Juvenile Arrests	0
Unknown Age	0
Arrests per 100,000 population	N/A
Average number offenses/incident	0.00

Domestic Violence Victims		
Offense	Reported	Cleared
Murder	0	0
Aggravated Assault	0	0
Simple Assault	0	0
Intimidation	0	0
Stalking	0	0
Forcible Rape	0	0
Forcible Sodomy	0	0
Sexual Assault W/Object	0	0
Forcible Fondling	0	0
Incest	0	0
Statutory Rape	0	0
Kidnapping/Abduction	0	0
Total	0	0

TIBRS Group B Arrests		
Offense	Adult	Juvenile
Bad Checks	0	0
Curfew/Vagrancy	0	0
Disorderly Conduct	0	0
DUI	0	0
Drunkenness	0	0
Family-Non Violent	0	0
Liquor Law Violations	1	0
Peeping Tom	0	0
Runaway	0	0
Trespass	0	0
All Other Offenses	3	0
Total Group B	4	0

	Offenses		Arrests	
TIBRS Group A Offenses	Reported	Cleared	Adult	Juvenile
Crimes Against Persons				
Murder	0	0	0	0
Negligent Manslaughter	0	0	0	0
Kidnapping/Abduction	0	0	0	0
Forcible Rape	0	0	0	0
Forcible Sodomy	0	0	0	0
Sexual Assault W/Object	0	0	0	0
Forcible Fondling	0	0	0	0
Incest	0	0	0	0
Statutory Rape	0	0	0	0
Aggravated Assault	0	0	0	0
Simple Assault	0	0	0	0
Intimidation	0	0	0	0
Stalking	0	0	0	0
Crimes Against Property				
Arson	0	0	0	0
Bribery	0	0	0	0
Burglary	0	0	0	0
Counterfeiting/Forgery	0	0	0	0
Destruction/Damage/Vandalism	0	0	0	0
Embezzlement	0	0	0	0
Extortion/Blackmail	0	0	0	0
Fraud - False Pretenses	0	0	0	0
Fraud - Credit Card/ATM	0	0	0	0
Fraud - Impersonation	0	0	0	0
Fraud - Welfare	0	0	0	0
Fraud - Wire	0	0	0	0
Motor Vehicle Theft	0	0	0	0
Robbery	0	0	0	0
Stolen Property Offenses	0	0	0	0
Theft - Pocket-picking	0	0	0	0
Theft - Purse Snatching	0	0	0	0
Theft - Shoplifting	0	0	0	0
Theft From Building	0	0	0	0
Theft From Coin Machine	0	0	0	0
Theft From Motor Vehicle	0	0	0	0
Theft of Motor Vehicle Parts	0	0	0	0
Theft - All Other Larceny	0	0	0	0
Crimes Against Society				
Drug/Narcotic Violations	0	0	0	0
Drug/Narcotic Equipment Violations	0	0	0	0
Gambling - Betting/Wagering	0	0	0	0
Gambling - Operating/Promoting	0	0	0	0
Gambling - Equipment Violations	0	0	0	0
Gambling - Sports Tampering	0	0	0	0
Pornography/Obscene Material		0	0	0
Prostitution		0	0	0
Prostitution Assisting/Promoting		0	0	0
Weapon Law Violations		0	0	0
Total Group A Offenses	0	0	0	0
	ľ			ı



Norris Dam State Park - 2012

2011 Population Estimate	N/A
Offense Overview	
Offense Total	6
Number Cleared	2
Percent Cleared	33.33 %
Group A Crimes per 100,000 population	N/A
Arrest Overview	
Total Arrests	2
Adult Arrests	2
Juvenile Arrests	0
Unknown Age	0
Arrests per 100,000 population	N/A
Average number offenses/incident	1.50

Domestic Violence Victims		
Offense	Reported	Cleared
Murder	0	0
Aggravated Assault	0	0
Simple Assault	0	0
Intimidation	0	0
Stalking	0	0
Forcible Rape	0	0
Forcible Sodomy	0	0
Sexual Assault W/Object	0	0
Forcible Fondling	0	0
Incest	0	0
Statutory Rape	0	0
Kidnapping/Abduction	0	0
Total	0	0

TIBRS Group B Arrests		
Offense	Adult	Juvenile
Bad Checks	0	0
Curfew/Vagrancy	0	0
Disorderly Conduct	0	0
DUI	0	0
Drunkenness	0	0
Family-Non Violent	0	0
Liquor Law Violations	0	0
Peeping Tom	0	0
Runaway	0	0
Trespass	1	0
All Other Offenses	0	0
Total Group B	1	0

	Offenses		Arrests	
TIBRS Group A Offenses	Reported	Cleared	Adult	Juvenile
Crimes Against Persons				
Murder	0	0	0	0
Negligent Manslaughter	0	0	0	0
Kidnapping/Abduction	0	0	0	0
Forcible Rape	0	0	0	0
Forcible Sodomy	0	0	0	0
Sexual Assault W/Object	0	0	0	0
Forcible Fondling	0	0	0	0
Incest	0	0	0	0
Statutory Rape	0	0	0	0
Aggravated Assault	0	0	0	0
Simple Assault	0	0	0	0
Intimidation	0	0	0	0
Stalking	0	0	0	0
Crimes Against Property				
Arson	0	0	0	0
Bribery	0	0	0	0
Burglary	0	0	0	0
Counterfeiting/Forgery	0	0	0	0
Destruction/Damage/Vandalism	2	0	0	0
Embezzlement	0	0	0	0
Extortion/Blackmail	0	0	0	0
Fraud - False Pretenses	0	0	0	0
Fraud - Credit Card/ATM	0	0	0	0
Fraud - Impersonation	0	0	0	0
Fraud - Welfare	0	0	0	0
Fraud - Wire	0	0	0	0
Motor Vehicle Theft	0	0	0	0
Robbery	0	0	0	0
Stolen Property Offenses	0	0	0	0
Theft - Pocket-picking	0	0	0	0
Theft - Purse Snatching	0	0	0	0
Theft - Shoplifting	0	0	0	0
Theft From Building	0	0	0	0
Theft From Coin Machine	0	0	0	0
Theft From Motor Vehicle	1	0	0	0
Theft of Motor Vehicle Parts	0	0	0	0
Theft - All Other Larceny	0	0	0	0
Crimes Against Society				
Drug/Narcotic Violations	2	1	1	0
Drug/Narcotic Equipment Violations	1	1	0	0
Gambling - Betting/Wagering	0	0	0	0
Gambling - Operating/Promoting	0	0	0	0
Gambling - Equipment Violations	0	0	0	0
Gambling - Sports Tampering	0	0	0	0
Pornography/Obscene Material	0	0	0	0
Prostitution	0	0	0	0
Prostitution Assisting/Promoting	0	0	0	0
Weapon Law Violations	0	0	0	0
Total Group A Offenses	6	2	1	0



Old Stone Fort State Archeological Park - 2012

2011 Population Estimate	N/A
Offense Overview	
Offense Total	7
Number Cleared	4
Percent Cleared	57.14 %
Group A Crimes per 100,000 population	N/A
Arrest Overview	
Total Arrests	8
Adult Arrests	4
Juvenile Arrests	4
Unknown Age	0
Arrests per 100,000 population	N/A
Average number offenses/incident	1.00

Domestic Violence Victims		
Offense	Reported	Cleared
Murder	0	0
Aggravated Assault	0	0
Simple Assault	0	0
Intimidation	0	0
Stalking	0	0
Forcible Rape	0	0
Forcible Sodomy	0	0
Sexual Assault W/Object	0	0
Forcible Fondling	0	0
Incest	0	0
Statutory Rape	0	0
Kidnapping/Abduction	0	0
Total	0	0

TIBRS Group B Arrests		
Offense	Adult	Juvenile
Bad Checks	0	0
Curfew/Vagrancy	0	0
Disorderly Conduct	0	0
DUI	0	0
Drunkenness	1	0
Family-Non Violent	0	0
Liquor Law Violations	0	0
Peeping Tom	0	0
Runaway	0	0
Trespass	0	0
All Other Offenses	0	0
Total Group B	1	0

	Offer	nses	Arre	ests
TIBRS Group A Offenses	Reported	Cleared	Adult	Juvenile
Crimes Against Persons				
Murder	0	0	0	0
Negligent Manslaughter	0	0	0	0
Kidnapping/Abduction	0	0	0	0
Forcible Rape	0	0	0	0
Forcible Sodomy	0	0	0	0
Sexual Assault W/Object	0	0	0	0
Forcible Fondling	0	0	0	0
Incest	0	0	0	0
Statutory Rape	0	0	0	0
Aggravated Assault	0	0	0	0
Simple Assault	0	0	0	0
Intimidation	0	0	0	0
Stalking	0	0	0	0
Crimes Against Property				
Arson	0	0	0	0
Bribery	0	0	0	0
Burglary	0	0	0	0
Counterfeiting/Forgery	0	0	0	0
Destruction/Damage/Vandalism	1	1	0	1
Embezzlement	0	0	0	0
Extortion/Blackmail	0	0	0	0
Fraud - False Pretenses	0	0	0	0
Fraud - Credit Card/ATM	0	0	0	0
Fraud - Impersonation	0	0	0	0
Fraud - Welfare	0	0	0	0
Fraud - Wire	0	0	0	0
Motor Vehicle Theft	0	0	0	0
Robbery	0	0	0	0
Stolen Property Offenses	0	0	0	0
Theft - Pocket-picking	0	0	0	0
Theft - Purse Snatching	0	0	0	0
Theft - Shoplifting	0	0	0	0
Theft From Building	0	0	0	0
Theft From Coin Machine	0	0	0	0
Theft From Motor Vehicle	6	3	3	3
Theft of Motor Vehicle Parts	0	0	0	0
Theft - All Other Larceny	0	0	0	0
Crimes Against Society				
Drug/Narcotic Violations	0	0	0	0
Drug/Narcotic Equipment Violations	0	0	0	0
Gambling - Betting/Wagering	0	0	0	0
Gambling - Operating/Promoting	0	0	0	0
Gambling - Equipment Violations	0	0	0	0
Gambling - Sports Tampering	0	0	0	0
Pornography/Obscene Material	0	0	0	0
Prostitution	0	0	0	0
Prostitution Assisting/Promoting	0	0	0	
Weapon Law Violations	0	0	0	0
Total Group A Offenses	7	4	3	4
Total Group A Officiacs	· '	7	3	7



Panther Creek State Park - 2012

2011 Population Estimate	N/A
Offense Overview	
Offense Total	12
Number Cleared	0
Percent Cleared	0.00 %
Group A Crimes per 100,000 population	N/A
Arrest Overview	
Total Arrests	0
Adult Arrests	0
Juvenile Arrests	0
Unknown Age	0
Arrests per 100,000 population	N/A
Average number offenses/incident	1.20

Domestic Violence Victims		
Offense	Reported	Cleared
Murder	0	0
Aggravated Assault	0	0
Simple Assault	0	0
Intimidation	0	0
Stalking	0	0
Forcible Rape	0	0
Forcible Sodomy	0	0
Sexual Assault W/Object	0	0
Forcible Fondling	0	0
Incest	0	0
Statutory Rape	0	0
Kidnapping/Abduction	0	0
Total	0	0

TIBRS Group B Arrests		
Offense	Adult	Juvenile
Bad Checks	0	0
Curfew/Vagrancy	0	0
Disorderly Conduct	0	0
DUI	0	0
Drunkenness	0	0
Family-Non Violent	0	0
Liquor Law Violations	0	0
Peeping Tom	0	0
Runaway	0	0
Trespass	0	0
All Other Offenses	0	0
Total Group B	0	0

	Offenses		Arrests	
TIBRS Group A Offenses	Reported	Cleared	Adult	Juvenile
Crimes Against Persons				
Murder	0	0	0	0
Negligent Manslaughter	0	0	0	0
Kidnapping/Abduction	0	0	0	0
Forcible Rape	0	0	0	0
Forcible Sodomy	0	0	0	0
Sexual Assault W/Object	0	0	0	0
Forcible Fondling	0	0	0	0
Incest	0	0	0	0
Statutory Rape	0	0	0	0
Aggravated Assault	0	0	0	0
Simple Assault	0	0	0	0
Intimidation	0	0	0	0
Stalking	0	0	0	0
Crimes Against Property				
Arson	0	0	0	0
Bribery	0	0	0	0
Burglary	0	0	0	0
Counterfeiting/Forgery	0	0	0	0
Destruction/Damage/Vandalism	2	0	0	0
Embezzlement	0	0	0	0
Extortion/Blackmail	0	0	0	0
Fraud - False Pretenses	0	0	0	0
Fraud - Credit Card/ATM	0	0	0	0
Fraud - Impersonation	0	0	0	0
Fraud - Welfare	0	0	0	0
Fraud - Wire	0	0	0	0
Motor Vehicle Theft	0	0	0	0
Robbery	0	0	0	0
Stolen Property Offenses	0	0	0	0
Theft - Pocket-picking	0	0	0	0
Theft - Purse Snatching	0	0	0	0
Theft - Shoplifting	0	0	0	0
Theft From Building	0	0	0	0
Theft From Coin Machine	2	0	0	0
Theft From Motor Vehicle	8	0	0	0
Theft of Motor Vehicle Parts	0	0	0	0
Theft - All Other Larceny	0	0	0	0
Crimes Against Society				
Drug/Narcotic Violations	0	0	0	0
Drug/Narcotic Equipment Violations		0	0	0
Gambling - Betting/Wagering		0	0	0
Gambling - Operating/Promoting		0	0	0
Gambling - Equipment Violations		0	0	0
Gambling - Sports Tampering		0	0	0
Pornography/Obscene Material		0	0	0
Prostitution		0	0	0
Prostitution Assisting/Promoting		0	0	0
Weapon Law Violations		0	0	0
Total Group A Offenses	12	0	0	0
Total Group A Offenses	12	U	U	ľ



Paris Landing State Park - 2012

2011 Population Estimate	N/A
Offense Overview	
Offense Total	3
Number Cleared	1
Percent Cleared	33.33 %
Group A Crimes per 100,000 population	N/A
Arrest Overview	
Total Arrests	4
Adult Arrests	4
Juvenile Arrests	0
Unknown Age	0
Arrests per 100,000 population	N/A
Average number offenses/incident	1.00

Domestic Violence Victims		
Offense	Reported	Cleared
Murder	0	0
Aggravated Assault	0	0
Simple Assault	0	0
Intimidation	0	0
Stalking	0	0
Forcible Rape	0	0
Forcible Sodomy	0	0
Sexual Assault W/Object	0	0
Forcible Fondling	0	0
Incest	0	0
Statutory Rape	0	0
Kidnapping/Abduction	0	0
Total	0	0

TIBRS Group B Arrests		
Offense	Adult	Juvenile
Bad Checks	0	0
Curfew/Vagrancy	0	0
Disorderly Conduct	0	0
DUI	0	0
Drunkenness	2	0
Family-Non Violent	0	0
Liquor Law Violations	0	0
Peeping Tom	0	0
Runaway	0	0
Trespass	0	0
All Other Offenses	1	0
Total Group B	3	0

	Offer	nses	Arre	ests
TIBRS Group A Offenses	Reported	Cleared	Adult	Juvenile
Crimes Against Persons				
Murder	0	0	0	0
Negligent Manslaughter	0	0	0	0
Kidnapping/Abduction	0	0	0	0
Forcible Rape	0	0	0	0
Forcible Sodomy	0	0	0	0
Sexual Assault W/Object	0	0	0	0
Forcible Fondling	0	0	0	0
Incest	0	0	0	0
Statutory Rape	0	0	0	0
Aggravated Assault	0	0	0	0
Simple Assault	0	0	0	0
Intimidation	0	0	0	0
Stalking	0	0	0	0
Crimes Against Property				
Arson	0	0	0	0
Bribery	0	0	0	0
Burglary	0	0	0	0
Counterfeiting/Forgery	0	0	0	0
Destruction/Damage/Vandalism	1	0	0	0
Embezzlement	0	0	0	0
Extortion/Blackmail	0	0	0	0
Fraud - False Pretenses	0	0	0	0
Fraud - Credit Card/ATM	0	0	0	0
Fraud - Impersonation	0	0	0	0
Fraud - Welfare	0	0	0	0
Fraud - Wire	0	0	0	0
Motor Vehicle Theft	0	0	0	0
Robbery	0	0	0	0
Stolen Property Offenses	0	0	0	0
Theft - Pocket-picking	0	0	0	0
Theft - Purse Snatching		0	0	0
Theft - Shoplifting	0	0	0	0
Theft From Building		0	0	0
Theft From Coin Machine	0	0	0	0
Theft From Motor Vehicle	1	0	0	0
Theft of Motor Vehicle Parts	0	0	0	0
Theft - All Other Larceny	1	1	1	0
Crimes Against Society				
Drug/Narcotic Violations	0	0	0	0
Drug/Narcotic Equipment Violations	0	0	0	0
Gambling - Betting/Wagering	0	0	0	0
Gambling - Operating/Promoting	0	0	0	0
Gambling - Equipment Violations	0	0	0	0
Gambling - Sports Tampering	0	0	0	0
Pornography/Obscene Material		0	0	0
Prostitution		0	0	0
Prostitution Assisting/Promoting		0	0	
Weapon Law Violations		0	0	0
Total Group A Offenses	3	1	1	0
Total Group A Officiacs	l '	'	'	۱ ۲



Pickett State Park - 2012

2011 Population Estimate	N/A
Offense Overview	
Offense Total	3
Number Cleared	0
Percent Cleared	0.00 %
Group A Crimes per 100,000 population	N/A
Arrest Overview	
Total Arrests	1
Adult Arrests	1
Juvenile Arrests	0
Unknown Age	0
Arrests per 100,000 population	N/A
Average number offenses/incident	1.50

Domestic Violence Victims		
Offense	Reported	Cleared
Murder	0	0
Aggravated Assault	0	0
Simple Assault	0	0
Intimidation	0	0
Stalking	0	0
Forcible Rape	0	0
Forcible Sodomy	0	0
Sexual Assault W/Object	0	0
Forcible Fondling	0	0
Incest	0	0
Statutory Rape	0	0
Kidnapping/Abduction	0	0
Total	0	0

TIBRS Group B Arrests		
Offense	Adult	Juvenile
Bad Checks	0	0
Curfew/Vagrancy	0	0
Disorderly Conduct	0	o
DUI	0	o
Drunkenness	1	o
Family-Non Violent	0	0
Liquor Law Violations	0	o
Peeping Tom	0	0
Runaway	0	0
Trespass	0	0
All Other Offenses	0	0
Total Group B	1	0

	Offenses		Arrests	
TIBRS Group A Offenses	Reported	Cleared	Adult	Juvenile
Crimes Against Persons				
Murder	0	0	0	0
Negligent Manslaughter	0	0	0	0
Kidnapping/Abduction	0	0	0	0
Forcible Rape	0	0	0	0
Forcible Sodomy	0	0	0	0
Sexual Assault W/Object	0	0	0	0
Forcible Fondling	0	0	0	0
Incest	0	0	0	0
Statutory Rape	0	0	0	0
Aggravated Assault	0	0	0	0
Simple Assault	0	0	0	0
Intimidation	0	0	0	0
Stalking	0	0	0	0
Crimes Against Property				
Arson	0	0	0	0
Bribery	0	0	0	0
Burglary	0	0	0	0
Counterfeiting/Forgery	0	0	0	0
Destruction/Damage/Vandalism	1	0	0	0
Embezzlement	0	0	0	0
Extortion/Blackmail	0	0	0	0
Fraud - False Pretenses	0	0	0	0
Fraud - Credit Card/ATM	0	0	0	0
Fraud - Impersonation	0	0	0	0
Fraud - Welfare	0	0	0	0
Fraud - Wire	0	0	0	0
Motor Vehicle Theft	0	0	0	0
Robbery	0	0	0	0
Stolen Property Offenses	0	0	0	0
Theft - Pocket-picking	0	0	0	0
Theft - Purse Snatching	0	0	0	0
Theft - Shoplifting	0	0	0	0
Theft From Building	0	0	0	0
Theft From Coin Machine	0	0	0	0
Theft From Motor Vehicle	2	0	0	0
Theft of Motor Vehicle Parts	0	0	0	0
Theft - All Other Larceny	0	0	0	0
Crimes Against Society				
Drug/Narcotic Violations	0	0	0	0
Drug/Narcotic Equipment Violations	0	0	0	0
Gambling - Betting/Wagering	0	0	0	0
Gambling - Operating/Promoting	0	0	0	0
Gambling - Equipment Violations	0	0	0	0
Gambling - Sports Tampering	0	0	0	0
Pornography/Obscene Material	0	0	0	0
Prostitution	0	0	0	0
Prostitution Assisting/Promoting	0	0	0	0
Weapon Law Violations	0	0	0	0
Total Group A Offenses	3	0	0	0



Pickwick Landing State Park - 2012

2011 Population Estimate	N/A
Offense Overview	
Offense Total	6
Number Cleared	3
Percent Cleared	50.00 %
Group A Crimes per 100,000 population	N/A
Arrest Overview	
Total Arrests	3
Adult Arrests	3
Juvenile Arrests	0
Unknown Age	0
Arrests per 100,000 population	N/A
Average number offenses/incident	1.00

Domestic Violence Victims		
Offense	Reported	Cleared
Murder	0	0
Aggravated Assault	1	1
Simple Assault	1	1
Intimidation	0	0
Stalking	0	0
Forcible Rape	0	0
Forcible Sodomy	0	0
Sexual Assault W/Object	0	0
Forcible Fondling	0	0
Incest	0	0
Statutory Rape	0	0
Kidnapping/Abduction	0	0
Total	2	2

TIBRS Group B Arrests		
Offense	Adult	Juvenile
Bad Checks	0	0
Curfew/Vagrancy	0	0
Disorderly Conduct	0	0
DUI	0	0
Drunkenness	0	0
Family-Non Violent	0	0
Liquor Law Violations	0	0
Peeping Tom	0	0
Runaway	0	0
Trespass	0	0
All Other Offenses	0	0
Total Group B	0	0

	Offenses		Arrests	
TIBRS Group A Offenses	Reported	Cleared	Adult	Juvenile
Crimes Against Persons				
Murder	0	0	0	0
Negligent Manslaughter	0	0	0	0
Kidnapping/Abduction	0	0	0	0
Forcible Rape	0	0	0	0
Forcible Sodomy	0	0	0	0
Sexual Assault W/Object	0	0	0	0
Forcible Fondling	1	0	0	0
Incest	0	0	0	0
Statutory Rape	0	0	0	0
Aggravated Assault	2	2	2	0
Simple Assault	1	1	1	0
Intimidation	0	0	0	0
Stalking	0	0	0	0
Crimes Against Property				
Arson	0	0	0	0
Bribery	0	0	0	0
Burglary	0	0	0	0
Counterfeiting/Forgery	0	0	0	0
Destruction/Damage/Vandalism	0	0	0	0
Embezzlement	0	0	0	0
Extortion/Blackmail	0	0	0	0
Fraud - False Pretenses	0	0	0	0
Fraud - Credit Card/ATM	0	0	0	0
Fraud - Impersonation	0	0	0	0
Fraud - Welfare	0	0	0	0
Fraud - Wire	0	0	0	0
Motor Vehicle Theft	0	0	0	0
Robbery	0	0	0	0
Stolen Property Offenses	0	0	0	0
Theft - Pocket-picking	0	0	0	0
Theft - Purse Snatching	0	0	0	0
Theft - Shoplifting	0	0	0	0
Theft From Building	1	0	0	0
Theft From Coin Machine	0	0	0	0
Theft From Motor Vehicle	0	0	0	0
Theft of Motor Vehicle Parts	0	0	0	0
Theft - All Other Larceny	1	0	0	0
Crimes Against Society				
Drug/Narcotic Violations	0	0	0	0
Drug/Narcotic Equipment Violations	0	0	0	0
Gambling - Betting/Wagering	0	0	0	0
Gambling - Operating/Promoting	0	0	0	0
Gambling - Equipment Violations	0	0	0	0
Gambling - Sports Tampering	0	0	0	0
Pornography/Obscene Material	0	0	0	0
Prostitution	0	0	0	0
Prostitution Assisting/Promoting	0	0	0	0
Weapon Law Violations	0	0	0	0
Total Group A Offenses	6	3	3	0



Pinson Mounds State Archeological Park - 2012

2011 Population Estimate	N/A
Offense Overview	
Offense Total	0
Number Cleared	0
Percent Cleared	0.00 %
Group A Crimes per 100,000 population	N/A
Arrest Overview	
Total Arrests	0
Adult Arrests	0
Juvenile Arrests	0
Unknown Age	0
Arrests per 100,000 population	N/A
Average number offenses/incident	0.00

Domestic Violence Victims		
Offense	Reported	Cleared
Murder	0	0
Aggravated Assault	0	0
Simple Assault	0	0
Intimidation	0	0
Stalking	0	0
Forcible Rape	0	0
Forcible Sodomy	0	0
Sexual Assault W/Object	0	0
Forcible Fondling	0	0
Incest	0	0
Statutory Rape	0	0
Kidnapping/Abduction	0	0
Total	0	0

TIBRS Group B Arrests		
Offense	Adult	Juvenile
Bad Checks	0	0
Curfew/Vagrancy	0	0
Disorderly Conduct	0	0
DUI	0	0
Drunkenness	0	0
Family-Non Violent	0	0
Liquor Law Violations	0	0
Peeping Tom	0	0
Runaway	0	0
Trespass	0	0
All Other Offenses	0	0
Total Group B	0	0

	Offenses		Arrests	
TIBRS Group A Offenses	Reported	Cleared	Adult	Juvenile
Crimes Against Persons				
Murder	0	0	0	0
Negligent Manslaughter	0	0	0	0
Kidnapping/Abduction	0	0	0	0
Forcible Rape	0	0	0	0
Forcible Sodomy	0	0	0	0
Sexual Assault W/Object	0	0	0	0
Forcible Fondling	0	0	0	0
Incest	0	0	0	0
Statutory Rape	0	0	0	0
Aggravated Assault	0	0	0	0
Simple Assault	0	0	0	0
Intimidation	0	0	0	0
Stalking	0	0	0	0
Crimes Against Property				
Arson	0	0	0	0
Bribery	0	0	0	0
Burglary	0	0	0	0
Counterfeiting/Forgery	0	0	0	0
Destruction/Damage/Vandalism	0	0	0	0
Embezzlement	0	0	0	0
Extortion/Blackmail	0	0	0	0
Fraud - False Pretenses	0	0	0	0
Fraud - Credit Card/ATM	o	0	0	0
Fraud - Impersonation	0	0	0	0
Fraud - Welfare	0	0	0	0
Fraud - Wire	0	0	0	0
Motor Vehicle Theft	0	0	0	0
Robbery	0	0	0	0
Stolen Property Offenses	0	0	0	0
Theft - Pocket-picking	0	0	0	0
Theft - Purse Snatching	0	0	0	0
Theft - Shoplifting	0	0	0	0
Theft From Building	0	0	0	0
Theft From Coin Machine	0	0	0	0
Theft From Motor Vehicle	0	0	0	0
Theft of Motor Vehicle Parts	0	0	0	0
Theft - All Other Larceny	0	0	0	0
Crimes Against Society				
Drug/Narcotic Violations	0	0	0	0
Drug/Narcotic Equipment Violations	0	0	0	0
Gambling - Betting/Wagering	0	0	0	0
Gambling - Operating/Promoting	0	0	0	0
Gambling - Equipment Violations		0	0	0
Gambling - Sports Tampering		0	0	0
Pornography/Obscene Material	0	0	0	0
Prostitution	0	0	0	0
Prostitution Assisting/Promoting		0	0	0
Weapon Law Violations	0	0	0	0
Total Group A Offenses	0	0	0	0
7.0101000	Ŭ	ı	U	ı



Radnor Lake Natural Area - 2012

2011 Population Estimate	N/A
Offense Overview	
Offense Total	2
Number Cleared	0
Percent Cleared	0.00 %
Group A Crimes per 100,000 population	N/A
Arrest Overview	
Total Arrests	6
Adult Arrests	6
Juvenile Arrests	0
Unknown Age	0
Arrests per 100,000 population	N/A
Average number offenses/incident	1.00

Domestic Violence Victims		
Offense	Reported	Cleared
Murder	0	0
Aggravated Assault	0	0
Simple Assault	0	0
Intimidation	0	0
Stalking	0	0
Forcible Rape	0	0
Forcible Sodomy	0	0
Sexual Assault W/Object	0	0
Forcible Fondling	0	0
Incest	0	0
Statutory Rape	0	0
Kidnapping/Abduction	0	0
Total	0	0

TIBRS Group B Arrests		
Offense	Adult	Juvenile
Bad Checks	0	0
Curfew/Vagrancy	0	0
Disorderly Conduct	0	0
DUI	0	0
Drunkenness	0	0
Family-Non Violent	0	0
Liquor Law Violations	0	0
Peeping Tom	0	0
Runaway	0	0
Trespass	6	0
All Other Offenses	0	0
Total Group B	6	0

	Offer	ises	Arrests		
TIBRS Group A Offenses	Reported	Cleared	Adult	Juvenile	
Crimes Against Persons					
Murder	0	0	0	0	
Negligent Manslaughter	0	0	0	0	
Kidnapping/Abduction	0	0	0	0	
Forcible Rape	0	0	0	0	
Forcible Sodomy	0	0	0	0	
Sexual Assault W/Object	0	0	0	0	
Forcible Fondling	0	0	0	0	
Incest	0	0	0	0	
Statutory Rape	0	0	0	0	
Aggravated Assault	0	0	0	0	
Simple Assault	0	0	0	0	
Intimidation	0	0	0	0	
Stalking	1	0	0	0	
Crimes Against Property					
Arson	0	0	0	0	
Bribery	0	0	0	0	
Burglary	0	0	0	0	
Counterfeiting/Forgery	0	0	0	0	
Destruction/Damage/Vandalism	0	0	0	0	
Embezzlement	0	0	0	0	
Extortion/Blackmail	0	0	0	0	
Fraud - False Pretenses	0	0	0	0	
Fraud - Credit Card/ATM	0	0	0	0	
Fraud - Impersonation	0	0	0	0	
Fraud - Welfare	0	0	0	0	
Fraud - Wire	0	0	0	0	
Motor Vehicle Theft	0	0	0	0	
Robbery	0	0	0	0	
Stolen Property Offenses	0	0	0	0	
Theft - Pocket-picking	0	0	0	0	
Theft - Purse Snatching	0	0	0	0	
Theft - Shoplifting	0	0	0	0	
Theft From Building	0	0	0	0	
Theft From Coin Machine	0	0	0	0	
Theft From Motor Vehicle	1	0	0	0	
Theft of Motor Vehicle Parts	0	0	0	0	
Theft - All Other Larceny	0	0	0	0	
Crimes Against Society					
Drug/Narcotic Violations	0	0	0	0	
Drug/Narcotic Equipment Violations	0	0	0	0	
Gambling - Betting/Wagering	0	0	0	0	
Gambling - Operating/Promoting	0	0	0	0	
Gambling - Equipment Violations	0	0	0	0	
Gambling - Sports Tampering	0	0	0	0	
Pornography/Obscene Material	0	0	0	0	
Prostitution	0	0	0	0	
Prostitution Assisting/Promoting	0	0	0	0	
Weapon Law Violations	0	0	0	0	
Total Group A Offenses	2	0	0	0	



Red Clay State Historic Park - 2012

2011 Population Estimate	N/A
Offense Overview	
Offense Total	0
Number Cleared	0
Percent Cleared	0.00 %
Group A Crimes per 100,000 population	N/A
Arrest Overview	
Total Arrests	0
Adult Arrests	0
Juvenile Arrests	0
Unknown Age	0
Arrests per 100,000 population	N/A
Average number offenses/incident	0.00

Domestic Violence Victims		
Offense	Reported	Cleared
Murder	0	0
Aggravated Assault	0	0
Simple Assault	0	0
Intimidation	0	0
Stalking	0	0
Forcible Rape	0	0
Forcible Sodomy	0	0
Sexual Assault W/Object	0	0
Forcible Fondling	0	0
Incest	0	0
Statutory Rape	0	0
Kidnapping/Abduction	0	0
Total	0	0

TIBRS Group B Arrests		
Offense	Adult	Juvenile
Bad Checks	0	0
Curfew/Vagrancy	0	0
Disorderly Conduct	0	0
DUI	0	0
Drunkenness	0	0
Family-Non Violent	0	0
Liquor Law Violations	0	0
Peeping Tom	0	0
Runaway	0	0
Trespass	0	0
All Other Offenses	0	0
Total Group B	0	0

	Offenses		Arrests	
TIBRS Group A Offenses	Reported	Cleared	Adult	Juvenile
Crimes Against Persons				
Murder	0	0	0	C
Negligent Manslaughter	0	0	0	c
Kidnapping/Abduction	0	0	0	C
Forcible Rape	0	0	0	C
Forcible Sodomy	0	0	0	C
Sexual Assault W/Object	0	0	0	C
Forcible Fondling	0	0	0	(
Incest	0	0	0	(
Statutory Rape	0	0	0	(
Aggravated Assault	0	0	0	(
Simple Assault	0	0	0	(
Intimidation	0	0	0	(
Stalking	0	0	0	(
Crimes Against Property				
Arson	0	0	0	(
Bribery	0	0	0	(
Burglary	0	0	0	(
Counterfeiting/Forgery	0	0	0	(
Destruction/Damage/Vandalism	0	0	0	(
Embezzlement	0	0	0	(
Extortion/Blackmail	0	0	0	(
Fraud - False Pretenses	o	0	0	(
Fraud - Credit Card/ATM	0	0	0	(
Fraud - Impersonation	0	0	0	(
Fraud - Welfare	0	0	0	(
Fraud - Wire	0	0	0	(
Motor Vehicle Theft	o	0	0	(
Robbery	0	0	0	(
Stolen Property Offenses	0	0	0	(
Theft - Pocket-picking	0	0	0	(
Theft - Purse Snatching	0	0	0	(
Theft - Shoplifting	0	0	0	(
Theft From Building	0	0	0	(
Theft From Coin Machine	0	0	0	(
Theft From Motor Vehicle	0	0	0	(
Theft of Motor Vehicle Parts	0	0	0	(
Theft - All Other Larceny	0	0	0	(
Crimes Against Society				
Drug/Narcotic Violations	0	0	0	(
Drug/Narcotic Equipment Violations	o	0	0	(
Gambling - Betting/Wagering	0	0	0	(
Gambling - Operating/Promoting	0	0	0	(
Gambling - Equipment Violations	0	0	0	(
Gambling - Sports Tampering	0	0	0	(
Pornography/Obscene Material	0	0	0	
Prostitution	0	0	0	
Prostitution Assisting/Promoting	0	0	0	
Weapon Law Violations	0	0	0	(
Total Group A Offenses	0	0	0	



Reelfoot Lake State Park - 2012

2011 Population Estimate	N/A
Offense Overview	
Offense Total	0
Number Cleared	0
Percent Cleared	0.00 %
Group A Crimes per 100,000 population	N/A
Arrest Overview	
Total Arrests	0
Adult Arrests	0
Juvenile Arrests	0
Unknown Age	0
Arrests per 100,000 population	N/A
Average number offenses/incident	0.00

Domestic Violence Victims		
Offense	Reported	Cleared
Murder	0	0
Aggravated Assault	0	0
Simple Assault	0	0
Intimidation	0	0
Stalking	0	0
Forcible Rape	0	0
Forcible Sodomy	0	0
Sexual Assault W/Object	0	0
Forcible Fondling	0	0
Incest	0	0
Statutory Rape	0	0
Kidnapping/Abduction	0	0
Total	0	0

TIBRS Group B Arrests		
Offense	Adult	Juvenile
Bad Checks	0	0
Curfew/Vagrancy	0	0
Disorderly Conduct	0	0
DUI	0	0
Drunkenness	0	0
Family-Non Violent	0	0
Liquor Law Violations	0	0
Peeping Tom	0	0
Runaway	0	0
Trespass	0	0
All Other Offenses	0	0
Total Group B	0	0

	Offenses		Arrests	
TIBRS Group A Offenses	Reported	Cleared	Adult	Juvenile
Crimes Against Persons				
Murder	0	0	0	0
Negligent Manslaughter	0	0	0	0
Kidnapping/Abduction	0	0	0	0
Forcible Rape	0	0	0	0
Forcible Sodomy	0	0	0	0
Sexual Assault W/Object	0	0	0	0
Forcible Fondling	0	0	0	0
Incest	0	0	0	0
Statutory Rape	0	0	0	0
Aggravated Assault	0	0	0	0
Simple Assault	0	0	0	0
Intimidation	0	0	0	0
Stalking	0	0	0	0
Crimes Against Property				
Arson	0	0	0	0
Bribery	0	0	0	0
Burglary	0	0	0	0
Counterfeiting/Forgery	0	0	0	0
Destruction/Damage/Vandalism	0	0	0	0
Embezzlement	0	0	0	0
Extortion/Blackmail	0	0	0	0
Fraud - False Pretenses	0	0	0	0
Fraud - Credit Card/ATM	0	0	0	0
Fraud - Impersonation	0	0	0	0
Fraud - Welfare	0	0	0	0
Fraud - Wire	0	0	0	0
Motor Vehicle Theft	0	0	0	0
Robbery	0	0	0	0
Stolen Property Offenses	0	0	0	0
Theft - Pocket-picking	0	0	0	0
Theft - Purse Snatching	0	0	0	0
Theft - Shoplifting	0	0	0	0
Theft From Building	0	0	0	0
Theft From Coin Machine	0	0	0	0
Theft From Motor Vehicle	0	0	0	0
Theft of Motor Vehicle Parts	0	0	0	0
Theft - All Other Larceny	0	0	0	0
Crimes Against Society				
Drug/Narcotic Violations	0	0	0	0
Drug/Narcotic Equipment Violations	0	0	0	0
Gambling - Betting/Wagering	0	0	0	0
Gambling - Operating/Promoting	0	0	0	0
Gambling - Equipment Violations	0	0	0	0
Gambling - Sports Tampering	0	0	0	0
Pornography/Obscene Material	0	0	0	0
Prostitution	0	0	0	0
Prostitution Assisting/Promoting	0	0	0	0
Weapon Law Violations	0	0	0	0
Total Group A Offenses	0	0	0	0



Roan Mountain State Park - 2012

2011 Population Estimate	N/A
Offense Overview	
Offense Total	0
Number Cleared	0
Percent Cleared	0.00 %
Group A Crimes per 100,000 population	N/A
Arrest Overview	
Total Arrests	0
Adult Arrests	0
Juvenile Arrests	0
Unknown Age	0
Arrests per 100,000 population	N/A
Average number offenses/incident	0.00

Domestic Violence Victims		
Offense	Reported	Cleared
Murder	0	0
Aggravated Assault	0	0
Simple Assault	0	0
Intimidation	0	0
Stalking	0	0
Forcible Rape	0	0
Forcible Sodomy	0	0
Sexual Assault W/Object	0	0
Forcible Fondling	0	0
Incest	0	0
Statutory Rape	0	0
Kidnapping/Abduction	0	0
Total	0	0

TIBRS Group B Arrests		
Offense	Adult	Juvenile
Bad Checks	0	0
Curfew/Vagrancy	0	0
Disorderly Conduct	0	0
DUI	0	0
Drunkenness	0	0
Family-Non Violent	0	0
Liquor Law Violations	0	0
Peeping Tom	0	0
Runaway	0	0
Trespass	0	0
All Other Offenses	0	0
Total Group B	0	0

	Offer	nses	Arre	ests
TIBRS Group A Offenses	Reported	Cleared	Adult	Juvenile
Crimes Against Persons				
Murder	0	0	0	0
Negligent Manslaughter	0	0	0	0
Kidnapping/Abduction	0	0	0	0
Forcible Rape	0	0	0	0
Forcible Sodomy	0	0	0	0
Sexual Assault W/Object	0	0	0	0
Forcible Fondling	0	0	0	0
Incest	0	0	0	0
Statutory Rape	0	0	0	0
Aggravated Assault	0	0	0	0
Simple Assault	0	0	0	0
Intimidation	0	0	0	0
Stalking	0	0	0	0
Crimes Against Property				
Arson	0	0	0	0
Bribery	0	0	0	0
Burglary	0	0	0	0
Counterfeiting/Forgery	0	0	0	0
Destruction/Damage/Vandalism	0	0	0	0
Embezzlement	0	0	0	0
Extortion/Blackmail	0	0	0	0
Fraud - False Pretenses	0	0	0	0
Fraud - Credit Card/ATM	0	0	0	0
Fraud - Impersonation	0	0	0	0
Fraud - Welfare	0	0	0	0
Fraud - Wire	0	0	0	0
Motor Vehicle Theft	0	0	0	0
Robbery	0	0	0	0
Stolen Property Offenses	0	0	0	0
Theft - Pocket-picking	0	0	0	0
Theft - Purse Snatching	0	0	0	0
Theft - Shoplifting	0	0	0	0
Theft From Building	0	0	0	0
Theft From Coin Machine	0	0	0	0
Theft From Motor Vehicle	0	0	0	0
Theft of Motor Vehicle Parts	0	0	0	0
Theft - All Other Larceny	0	0	0	0
Crimes Against Society				
Drug/Narcotic Violations	0	0	0	0
Drug/Narcotic Equipment Violations	0	0	0	0
Gambling - Betting/Wagering	0	0	0	0
Gambling - Operating/Promoting	0	0	0	0
Gambling - Equipment Violations	0	0	0	0
Gambling - Sports Tampering	0	0	0	0
Pornography/Obscene Material	0	0	0	0
Prostitution	0	0	0	0
Prostitution Assisting/Promoting	0	0	0	0
Weapon Law Violations	0	0	0	0
Total Group A Offenses	0	0	0	0



Rock Island State Park - 2012

2011 Population Estimate	N/A
Offense Overview	
Offense Total	3
Number Cleared	0
Percent Cleared	0.00 %
Group A Crimes per 100,000 population	N/A
Arrest Overview	
Total Arrests	11
Adult Arrests	11
Juvenile Arrests	0
Unknown Age	0
Arrests per 100,000 population	N/A
Average number offenses/incident	1.00

Domestic Violence Victims		
Offense	Reported	Cleared
Murder	0	0
Aggravated Assault	0	0
Simple Assault	0	0
Intimidation	0	0
Stalking	0	0
Forcible Rape	0	0
Forcible Sodomy	0	0
Sexual Assault W/Object	0	0
Forcible Fondling	0	0
Incest	0	0
Statutory Rape	0	0
Kidnapping/Abduction	0	0
Total	0	0

TIBRS Group B Arrests		
Offense	Adult	Juvenile
Bad Checks	0	0
Curfew/Vagrancy	0	0
Disorderly Conduct	0	0
DUI	3	0
Drunkenness	0	0
Family-Non Violent	0	0
Liquor Law Violations	7	0
Peeping Tom	0	0
Runaway	0	0
Trespass	1	0
All Other Offenses	0	0
Total Group B	11	0

	Offenses		Arrests	
TIBRS Group A Offenses	Reported	Cleared	Adult	Juvenile
Crimes Against Persons				
Murder	0	0	0	0
Negligent Manslaughter	0	0	0	0
Kidnapping/Abduction	0	0	0	0
Forcible Rape	0	0	0	0
Forcible Sodomy	0	0	0	0
Sexual Assault W/Object	0	0	0	0
Forcible Fondling	0	0	0	0
Incest	0	0	0	0
Statutory Rape	0	0	0	0
Aggravated Assault	0	0	0	0
Simple Assault	0	0	0	0
Intimidation	0	0	0	0
Stalking	0	0	0	0
Crimes Against Property				
Arson	0	0	0	0
Bribery	0	0	0	0
Burglary	0	0	0	0
Counterfeiting/Forgery	0	0	0	0
Destruction/Damage/Vandalism	0	0	0	0
Embezzlement	0	0	0	0
Extortion/Blackmail	0	0	0	0
Fraud - False Pretenses	0	0	0	0
Fraud - Credit Card/ATM	0	0	0	0
Fraud - Impersonation	0	0	0	0
Fraud - Welfare	0	0	0	0
Fraud - Wire	0	0	0	0
Motor Vehicle Theft	0	0	0	0
Robbery	0	0	0	0
Stolen Property Offenses	0	0	0	0
Theft - Pocket-picking	0	0	0	0
Theft - Purse Snatching	0	0	0	0
Theft - Shoplifting	0	0	0	0
Theft From Building	0	0	0	0
Theft From Coin Machine	0	0	0	0
Theft From Motor Vehicle	1	0	0	0
Theft of Motor Vehicle Parts	0	0	0	0
Theft - All Other Larceny	2	0	0	0
Crimes Against Society				
Drug/Narcotic Violations	0	0	0	0
Drug/Narcotic Equipment Violations	0	0	0	0
Gambling - Betting/Wagering	0	0	0	0
Gambling - Operating/Promoting	0	0	0	0
Gambling - Equipment Violations	0	0	0	0
Gambling - Sports Tampering	0	0	0	0
Pornography/Obscene Material	0	0	0	0
Prostitution	0	0	0	0
Prostitution Assisting/Promoting	0	0	0	0
Weapon Law Violations	0	0	0	0
Total Group A Offenses	3	0	0	0



Sgt Alvin C. York State Park - 2012

2011 Population Estimate	N/A
Offense Overview	
Offense Total	0
Number Cleared	0
Percent Cleared	0.00 %
Group A Crimes per 100,000 population	N/A
Arrest Overview	
Total Arrests	0
Adult Arrests	0
Juvenile Arrests	0
Unknown Age	0
Arrests per 100,000 population	N/A
Average number offenses/incident	0.00

Domestic Violence Victims		
Offense	Reported	Cleared
Murder	0	0
Aggravated Assault	0	0
Simple Assault	0	0
Intimidation	0	0
Stalking	0	0
Forcible Rape	0	0
Forcible Sodomy	0	0
Sexual Assault W/Object	0	0
Forcible Fondling	0	0
Incest	0	0
Statutory Rape	0	0
Kidnapping/Abduction	0	0
Total	0	0

TIBRS Group B Arrests		
Offense	Adult	Juvenile
Bad Checks	0	0
Curfew/Vagrancy	0	0
Disorderly Conduct	0	o
DUI	0	o
Drunkenness	0	o
Family-Non Violent	0	0
Liquor Law Violations	0	0
Peeping Tom	0	0
Runaway	0	0
Trespass	0	0
All Other Offenses	0	0
Total Group B	0	0

	Offenses		Arrests	
TIBRS Group A Offenses	Reported	Cleared	Adult	Juvenile
Crimes Against Persons				
Murder	0	0	0	0
Negligent Manslaughter	0	0	0	0
Kidnapping/Abduction	0	0	0	0
Forcible Rape	0	0	0	0
Forcible Sodomy	0	0	0	0
Sexual Assault W/Object	0	0	0	0
Forcible Fondling	0	0	0	0
Incest	0	0	0	0
Statutory Rape	0	0	0	0
Aggravated Assault	0	0	0	0
Simple Assault	0	0	0	0
Intimidation	0	0	0	0
Stalking	0	0	0	0
Crimes Against Property				
Arson	0	0	0	0
Bribery	0	0	0	0
Burglary	0	0	0	0
Counterfeiting/Forgery	0	0	0	0
Destruction/Damage/Vandalism	0	0	0	0
Embezzlement	0	0	0	0
Extortion/Blackmail	0	0	0	0
Fraud - False Pretenses	0	0	0	0
Fraud - Credit Card/ATM	0	0	0	0
Fraud - Impersonation	0	0	0	0
Fraud - Welfare	0	0	0	0
Fraud - Wire	0	0	0	0
Motor Vehicle Theft	0	0	0	0
Robbery	0	0	0	0
Stolen Property Offenses	0	0	0	0
Theft - Pocket-picking	0	0	0	0
Theft - Purse Snatching	0	0	0	0
Theft - Shoplifting	0	0	0	0
Theft From Building	0	0	0	0
Theft From Coin Machine	0	0	0	0
Theft From Motor Vehicle	0	0	0	0
Theft of Motor Vehicle Parts	0	0	0	0
Theft - All Other Larceny	0	0	0	0
Crimes Against Society				
Drug/Narcotic Violations	0	0	0	0
Drug/Narcotic Equipment Violations	0	0	0	0
Gambling - Betting/Wagering	0	0	0	0
Gambling - Operating/Promoting	0	0	0	0
Gambling - Equipment Violations	0	0	0	0
Gambling - Sports Tampering	0	0	0	0
Pornography/Obscene Material		0	0	0
Prostitution		0	0	0
Prostitution Assisting/Promoting		0	0	0
Weapon Law Violations		0	0	0
Total Group A Offenses	0	0	0	0
	ľ			ı



South Cumberland Natural Area - 2012

2011 Population Estimate	N/A
Offense Overview	
Offense Total	9
Number Cleared	5
Percent Cleared	55.56 %
Group A Crimes per 100,000 population	N/A
Arrest Overview	
Total Arrests	4
Adult Arrests	4
Juvenile Arrests	0
Unknown Age	0
Arrests per 100,000 population	N/A
Average number offenses/incident	1.80

Domestic Violence Victims		
Offense	Reported	Cleared
Murder	0	0
Aggravated Assault	0	0
Simple Assault	0	0
Intimidation	0	0
Stalking	0	0
Forcible Rape	0	0
Forcible Sodomy	0	0
Sexual Assault W/Object	0	0
Forcible Fondling	0	0
Incest	0	0
Statutory Rape	0	0
Kidnapping/Abduction	0	0
Total	0	0

TIBRS Group B Arrests		
Offense	Adult	Juvenile
Bad Checks	0	0
Curfew/Vagrancy	0	0
Disorderly Conduct	0	0
DUI	0	0
Drunkenness	0	0
Family-Non Violent	0	0
Liquor Law Violations	0	0
Peeping Tom	0	0
Runaway	0	0
Trespass	0	0
All Other Offenses	0	0
Total Group B	0	0

	Offenses		Arrests	
TIBRS Group A Offenses	Reported	Cleared	Adult	Juvenile
Crimes Against Persons				
Murder	0	0	0	0
Negligent Manslaughter	0	0	0	0
Kidnapping/Abduction	0	0	0	0
Forcible Rape	0	0	0	0
Forcible Sodomy	0	0	0	0
Sexual Assault W/Object	0	0	0	0
Forcible Fondling	0	0	0	0
Incest	0	0	0	0
Statutory Rape	0	0	0	0
Aggravated Assault	0	0	0	0
Simple Assault	0	0	0	0
Intimidation	0	0	0	0
Stalking	0	0	0	0
Crimes Against Property				
Arson	0	0	0	0
Bribery	0	0	0	0
Burglary	0	0	0	0
Counterfeiting/Forgery	0	0	0	0
Destruction/Damage/Vandalism	1	0	0	0
Embezzlement	0	0	0	0
Extortion/Blackmail	0	0	0	0
Fraud - False Pretenses	0	0	0	0
Fraud - Credit Card/ATM	0	0	0	0
Fraud - Impersonation	0	0	0	0
Fraud - Welfare	0	0	0	0
Fraud - Wire	0	0	0	0
Motor Vehicle Theft	0	0	0	0
Robbery	0	0	0	0
Stolen Property Offenses	0	0	0	0
Theft - Pocket-picking	0	0	0	0
Theft - Purse Snatching	0	0	0	0
Theft - Shoplifting	0	0	0	0
Theft From Building	0	0	0	0
Theft From Coin Machine	0	0	0	0
Theft From Motor Vehicle	0	0	0	0
Theft of Motor Vehicle Parts	0	0	0	0
Theft - All Other Larceny	0	0	0	0
Crimes Against Society				
Drug/Narcotic Violations	3	2	3	0
Drug/Narcotic Equipment Violations	3	2	0	0
Gambling - Betting/Wagering	0	0	0	0
Gambling - Operating/Promoting	0	0	0	0
Gambling - Equipment Violations	0	0	0	0
Gambling - Sports Tampering	0	0	0	0
Pornography/Obscene Material	0	0	0	0
Prostitution	0	0	0	0
Prostitution Assisting/Promoting	0	0	0	0
Weapon Law Violations	2	1	1	0
Total Group A Offenses	9	5	4	0



Standing Stone State Park - 2012

2011 Population Estimate	N/A
Offense Overview	
Offense Total	1
Number Cleared	1
Percent Cleared	100.00 %
Group A Crimes per 100,000 population	N/A
Arrest Overview	
Total Arrests	4
Adult Arrests	4
Juvenile Arrests	0
Unknown Age	0
Arrests per 100,000 population	N/A
Average number offenses/incident	1.00

Domestic Violence Victims		
Offense	Reported	Cleared
Murder	0	0
Aggravated Assault	0	0
Simple Assault	0	0
Intimidation	0	0
Stalking	0	0
Forcible Rape	0	0
Forcible Sodomy	0	0
Sexual Assault W/Object	0	0
Forcible Fondling	0	0
Incest	0	0
Statutory Rape	0	0
Kidnapping/Abduction	0	0
Total	0	0

TIBRS Group B Arrests		
Offense	Adult	Juvenile
Bad Checks	0	0
Curfew/Vagrancy	0	0
Disorderly Conduct	0	o
DUI	0	o
Drunkenness	0	o
Family-Non Violent	0	0
Liquor Law Violations	2	o
Peeping Tom	0	0
Runaway	0	o
Trespass	0	o
All Other Offenses	1	0
Total Group B	3	0

	Offenses		Arrests	
TIBRS Group A Offenses	Reported	Cleared	Adult	Juvenile
Crimes Against Persons				
Murder	0	0	0	0
Negligent Manslaughter	0	0	0	0
Kidnapping/Abduction	0	0	0	0
Forcible Rape	0	0	0	0
Forcible Sodomy	0	0	0	0
Sexual Assault W/Object	0	0	0	0
Forcible Fondling	0	0	0	0
Incest	0	0	0	0
Statutory Rape	0	0	0	0
Aggravated Assault	0	0	0	0
Simple Assault	0	0	0	0
Intimidation	0	0	0	0
Stalking	0	0	0	0
Crimes Against Property				
Arson	0	0	0	0
Bribery	0	0	0	0
Burglary	0	0	0	0
Counterfeiting/Forgery	0	0	0	0
Destruction/Damage/Vandalism	0	0	0	0
Embezzlement	0	0	0	0
Extortion/Blackmail	0	0	0	0
Fraud - False Pretenses	0	0	0	0
Fraud - Credit Card/ATM	0	0	0	0
Fraud - Impersonation	0	0	0	0
Fraud - Welfare	0	0	0	0
Fraud - Wire	0	0	0	0
Motor Vehicle Theft	0	0	0	0
Robbery	0	0	0	0
Stolen Property Offenses	0	0	0	0
Theft - Pocket-picking	0	0	0	0
Theft - Purse Snatching	0	0	0	0
Theft - Shoplifting	0	0	0	0
Theft From Building	0	0	0	0
Theft From Coin Machine	0	0	0	0
Theft From Motor Vehicle	0	0	0	0
Theft of Motor Vehicle Parts	0	0	0	0
Theft - All Other Larceny	0	0	0	0
Crimes Against Society				
Drug/Narcotic Violations	1	1	1	0
Drug/Narcotic Equipment Violations	0	0	0	0
Gambling - Betting/Wagering	0	0	0	0
Gambling - Operating/Promoting	0	0	0	0
Gambling - Equipment Violations	0	0	0	0
Gambling - Sports Tampering	0	0	0	0
Pornography/Obscene Material		0	0	0
Prostitution		0	0	0
Prostitution Assisting/Promoting		0	0	0
Weapon Law Violations	0	0	0	0
Total Group A Offenses	1	1	1	0
		•	•	



Sycamore Shoals State Historic Park - 2012

2011 Population Estimate	N/A
Offense Overview	
Offense Total	4
Number Cleared	0
Percent Cleared	0.00 %
Group A Crimes per 100,000 population	N/A
Arrest Overview	
Total Arrests	0
Adult Arrests	0
Juvenile Arrests	0
Unknown Age	0
Arrests per 100,000 population	N/A
Average number offenses/incident	1.00

Domestic Violence Victims		
Offense	Reported	Cleared
Murder	0	0
Aggravated Assault	0	0
Simple Assault	0	0
Intimidation	0	0
Stalking	0	0
Forcible Rape	0	0
Forcible Sodomy	0	0
Sexual Assault W/Object	0	0
Forcible Fondling	0	0
Incest	0	0
Statutory Rape	0	0
Kidnapping/Abduction	0	0
Total	0	0

TIBRS Group B Arrests		
Offense	Adult	Juvenile
Bad Checks	0	0
Curfew/Vagrancy	0	0
Disorderly Conduct	0	o
DUI	0	o
Drunkenness	0	o
Family-Non Violent	0	0
Liquor Law Violations	0	o
Peeping Tom	0	0
Runaway	0	o
Trespass	0	o
All Other Offenses	0	0
Total Group B	0	0

	Offenses		Arrests	
TIBRS Group A Offenses	Reported	Cleared	Adult	Juvenile
Crimes Against Persons				
Murder	0	0	0	0
Negligent Manslaughter	0	0	0	0
Kidnapping/Abduction	0	0	0	0
Forcible Rape	0	0	0	0
Forcible Sodomy	0	0	0	0
Sexual Assault W/Object	0	0	0	0
Forcible Fondling	0	0	0	0
Incest	0	0	0	0
Statutory Rape	0	0	0	0
Aggravated Assault	0	0	0	0
Simple Assault	0	0	0	0
Intimidation	0	0	0	0
Stalking	0	0	0	0
Crimes Against Property				
Arson	0	0	0	0
Bribery	0	0	0	0
Burglary	0	0	0	0
Counterfeiting/Forgery	0	0	0	0
Destruction/Damage/Vandalism	3	0	0	0
Embezzlement	0	0	0	0
Extortion/Blackmail	0	0	0	0
Fraud - False Pretenses	0	0	0	0
Fraud - Credit Card/ATM	0	0	0	0
Fraud - Impersonation	0	0	0	0
Fraud - Welfare	0	0	0	0
Fraud - Wire	0	0	0	0
Motor Vehicle Theft	0	0	0	0
Robbery	0	0	0	0
Stolen Property Offenses	0	0	0	0
Theft - Pocket-picking	0	0	0	0
Theft - Purse Snatching	0	0	0	0
Theft - Shoplifting	0	0	0	0
Theft From Building	0	0	0	0
Theft From Coin Machine	0	0	0	0
Theft From Motor Vehicle	0	0	0	0
Theft of Motor Vehicle Parts	0	0	0	0
Theft - All Other Larceny	1	0	0	0
Crimes Against Society				
Drug/Narcotic Violations	0	0	0	0
Drug/Narcotic Equipment Violations	0	0	0	0
Gambling - Betting/Wagering	0	0	0	0
Gambling - Operating/Promoting	0	0	0	0
Gambling - Equipment Violations	0	0	0	0
Gambling - Sports Tampering	0	0	0	0
Pornography/Obscene Material	0	0	0	0
Prostitution	0	0	0	0
Prostitution Assisting/Promoting	0	0	0	0
Weapon Law Violations	0	0	0	0
Total Group A Offenses	4	0	0	0
Total Oroup A Officiaco		ı 9	U	ı "



T.O. Fuller State Park - 2012

2011 Population Estimate	N/A
Offense Overview	
Offense Total	10
Number Cleared	2
Percent Cleared	20.00 %
Group A Crimes per 100,000 population	N/A
Arrest Overview	
Total Arrests	2
Adult Arrests	2
Juvenile Arrests	0
Unknown Age	0
Arrests per 100,000 population	N/A
Average number offenses/incident	1.67

Domestic Violence Victims		
Offense	Reported	Cleared
Murder	0	0
Aggravated Assault	0	0
Simple Assault	0	0
Intimidation	0	0
Stalking	0	0
Forcible Rape	0	0
Forcible Sodomy	0	0
Sexual Assault W/Object	0	0
Forcible Fondling	0	0
Incest	0	0
Statutory Rape	0	0
Kidnapping/Abduction	0	0
Total	0	0

TIBRS Group B Arrests		
Offense	Adult	Juvenile
Bad Checks	0	0
Curfew/Vagrancy	0	0
Disorderly Conduct	0	0
DUI	0	0
Drunkenness	0	0
Family-Non Violent	0	0
Liquor Law Violations	0	0
Peeping Tom	0	0
Runaway	0	0
Trespass	0	0
All Other Offenses	0	0
Total Group B	0	0

	Offenses		Arrests	
TIBRS Group A Offenses	Reported	Cleared	Adult	Juvenile
Crimes Against Persons				
Murder	0	0	0	0
Negligent Manslaughter	0	0	0	0
Kidnapping/Abduction	0	0	0	0
Forcible Rape	0	0	0	0
Forcible Sodomy	0	0	0	0
Sexual Assault W/Object	0	0	0	0
Forcible Fondling	0	0	0	0
Incest	0	0	0	0
Statutory Rape	0	0	0	0
Aggravated Assault	0	0	0	0
Simple Assault	0	0	0	0
Intimidation	0	0	0	0
Stalking	0	0	0	0
Crimes Against Property				
Arson	0	0	0	0
Bribery	0	0	0	0
Burglary	1	0	0	0
Counterfeiting/Forgery	0	0	0	0
Destruction/Damage/Vandalism	2	0	0	0
Embezzlement	0	0	0	0
Extortion/Blackmail	0	0	0	0
Fraud - False Pretenses	0	0	0	0
Fraud - Credit Card/ATM	0	0	0	0
Fraud - Impersonation	0	0	0	0
Fraud - Welfare	0	0	0	0
Fraud - Wire	0	0	0	0
Motor Vehicle Theft	0	0	0	0
Robbery	0	0	0	0
Stolen Property Offenses	0	0	0	0
Theft - Pocket-picking	0	0	0	0
Theft - Purse Snatching	0	0	0	0
Theft - Shoplifting	0	0	0	0
Theft From Building	0	0	0	0
Theft From Coin Machine	0	0	0	0
Theft From Motor Vehicle	2	0	0	0
Theft of Motor Vehicle Parts	0	0	0	0
Theft - All Other Larceny	3	0	0	0
Crimes Against Society				
Drug/Narcotic Violations	2	2	2	0
Drug/Narcotic Equipment Violations	0	0	0	0
Gambling - Betting/Wagering	0	0	0	0
Gambling - Operating/Promoting	0	0	0	0
Gambling - Equipment Violations	0	0	0	0
Gambling - Sports Tampering	0	0	0	0
Pornography/Obscene Material	0	0	0	0
Prostitution	0	0	0	0
Prostitution Assisting/Promoting	0	0	0	0
Weapon Law Violations	0	0	0	0
Total Group A Offenses	10	2	2	0



Tim's Ford State Park - 2012

2011 Population Estimate	N/A
Offense Overview	
Offense Total	2
Number Cleared	2
Percent Cleared	100.00 %
Group A Crimes per 100,000 population	N/A
Arrest Overview	
Total Arrests	4
Adult Arrests	4
Juvenile Arrests	0
Unknown Age	0
Arrests per 100,000 population	N/A
Average number offenses/incident	1.00

Domestic Violence Victims		
Offense	Reported	Cleared
Murder	0	0
Aggravated Assault	0	0
Simple Assault	0	0
Intimidation	0	0
Stalking	0	0
Forcible Rape	0	0
Forcible Sodomy	0	0
Sexual Assault W/Object	0	0
Forcible Fondling	0	0
Incest	0	0
Statutory Rape	0	0
Kidnapping/Abduction	0	0
Total	0	0

TIBRS Group B Arrests		
Offense	Adult	Juvenile
Bad Checks	0	0
Curfew/Vagrancy	0	0
Disorderly Conduct	0	o
DUI	0	o
Drunkenness	0	o
Family-Non Violent	0	0
Liquor Law Violations	0	0
Peeping Tom	0	0
Runaway	0	0
Trespass	0	0
All Other Offenses	0	0
Total Group B	0	0

	Offenses		Arrests	
TIBRS Group A Offenses	Reported	Cleared	Adult	Juvenile
Crimes Against Persons				
Murder	0	0	0	0
Negligent Manslaughter	0	0	0	0
Kidnapping/Abduction	0	0	0	0
Forcible Rape	0	0	0	0
Forcible Sodomy	0	0	0	0
Sexual Assault W/Object	0	0	0	0
Forcible Fondling	0	0	0	0
Incest	0	0	0	0
Statutory Rape	0	0	0	0
Aggravated Assault	0	0	0	0
Simple Assault	0	0	0	0
Intimidation	0	0	0	0
Stalking	0	0	0	0
Crimes Against Property				
Arson	0	0	0	0
Bribery	0	0	0	0
Burglary	0	0	0	0
Counterfeiting/Forgery	0	0	0	0
Destruction/Damage/Vandalism	0	0	0	0
Embezzlement	0	0	0	0
Extortion/Blackmail	0	0	0	0
Fraud - False Pretenses	0	0	0	0
Fraud - Credit Card/ATM	0	0	0	0
Fraud - Impersonation	0	0	0	0
Fraud - Welfare	0	0	0	0
Fraud - Wire	0	0	0	0
Motor Vehicle Theft	0	0	0	0
Robbery	0	0	0	0
Stolen Property Offenses	0	0	0	0
Theft - Pocket-picking	0	0	0	0
Theft - Purse Snatching	0	0	0	0
Theft - Shoplifting	0	0	0	0
Theft From Building	0	0	0	0
Theft From Coin Machine	0	0	0	0
Theft From Motor Vehicle	1	1	2	0
Theft of Motor Vehicle Parts	0	0	0	0
Theft - All Other Larceny	0	0	0	0
Crimes Against Society				
Drug/Narcotic Violations	0	0	0	0
Drug/Narcotic Equipment Violations	1	1	2	0
Gambling - Betting/Wagering	0	0	0	0
Gambling - Operating/Promoting	0	0	0	0
Gambling - Equipment Violations	0	0	0	0
Gambling - Sports Tampering	0	0	0	0
Pornography/Obscene Material	0	0	0	0
Prostitution	0	0	0	0
Prostitution Assisting/Promoting	0	0	0	0
Weapon Law Violations	0	0	0	0
Total Group A Offenses	2	2	4	0



Warriors' Path State Park - 2012

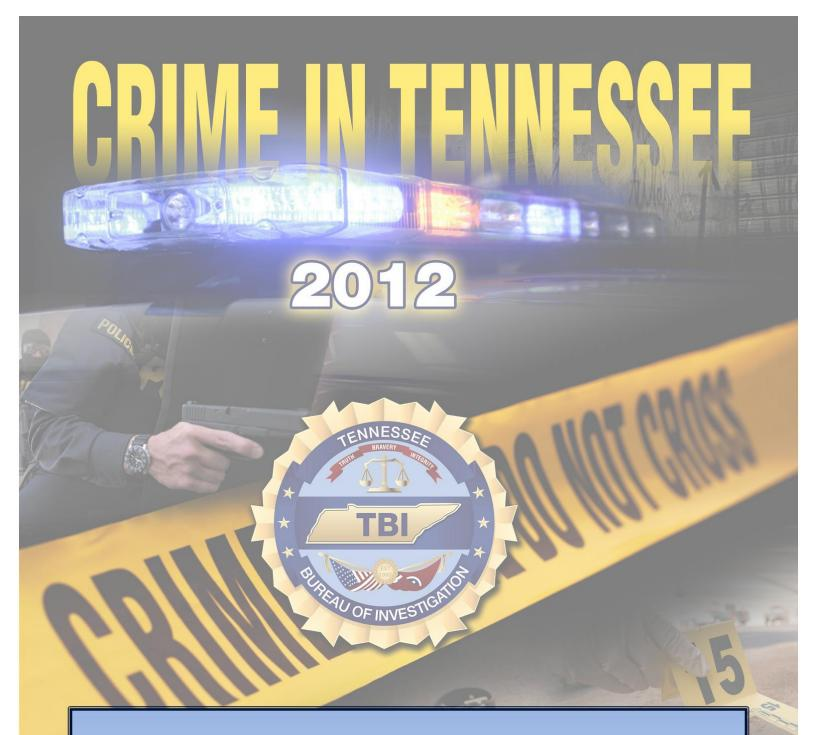
2011 Population Estimate	N/A
Offense Overview	
Offense Total	3
Number Cleared	3
Percent Cleared	100.00 %
Group A Crimes per 100,000 population	N/A
Arrest Overview	
Total Arrests	3
Adult Arrests	3
Juvenile Arrests	0
Unknown Age	0
Arrests per 100,000 population	N/A
Average number offenses/incident	1.50

Domestic Violence Victims		
Offense	Reported	Cleared
Murder	0	0
Aggravated Assault	0	0
Simple Assault	1	1
Intimidation	0	0
Stalking	0	0
Forcible Rape	0	0
Forcible Sodomy	0	0
Sexual Assault W/Object	0	0
Forcible Fondling	0	0
Incest	0	0
Statutory Rape	0	0
Kidnapping/Abduction	0	0
Total	1	1

TIBRS Group B Arrests		
Offense	Adult	Juvenile
Bad Checks	0	0
Curfew/Vagrancy	0	0
Disorderly Conduct	0	0
DUI	1	0
Drunkenness	0	0
Family-Non Violent	0	0
Liquor Law Violations	0	0
Peeping Tom	0	0
Runaway	0	0
Trespass	0	0
All Other Offenses	0	0
Total Group B	1	0

	Offenses		Arrests	
TIBRS Group A Offenses	Reported	Cleared	Adult	Juvenile
Crimes Against Persons				
Murder	0	0	0	0
Negligent Manslaughter	0	0	0	0
Kidnapping/Abduction	0	0	0	0
Forcible Rape	0	0	0	0
Forcible Sodomy	0	0	0	0
Sexual Assault W/Object	0	0	0	0
Forcible Fondling	0	0	0	0
Incest	0	0	0	0
Statutory Rape	0	0	0	0
Aggravated Assault	0	0	0	0
Simple Assault	1	1	1	0
Intimidation	0	0	0	0
Stalking	0	0	0	0
Crimes Against Property				
Arson	0	0	0	0
Bribery	0	0	0	0
Burglary	0	0	0	0
Counterfeiting/Forgery	0	0	0	0
Destruction/Damage/Vandalism	0	0	0	0
Embezzlement	0	0	0	0
Extortion/Blackmail	0	0	0	0
Fraud - False Pretenses	0	0	0	0
Fraud - Credit Card/ATM	0	0	0	0
Fraud - Impersonation	0	0	0	0
Fraud - Welfare	0	0	0	0
Fraud - Wire	0	0	0	0
Motor Vehicle Theft	0	0	0	0
Robbery	0	0	0	0
Stolen Property Offenses	0	0	0	0
Theft - Pocket-picking	0	0	0	0
Theft - Purse Snatching	0	0	0	0
Theft - Shoplifting	0	0	0	0
Theft From Building	0	0	0	0
Theft From Coin Machine	0	0	0	0
Theft From Motor Vehicle	0	0	0	0
Theft of Motor Vehicle Parts	0	0	0	0
Theft - All Other Larceny	0	0	0	0
Crimes Against Society				
Drug/Narcotic Violations	1	1	1	0
Drug/Narcotic Equipment Violations	1	1	0	0
Gambling - Betting/Wagering	0	0	0	0
Gambling - Operating/Promoting	0	0	0	0
Gambling - Equipment Violations	0	0	0	0
Gambling - Sports Tampering	0	0	0	0
Pornography/Obscene Material	0	0	0	0
Prostitution	0	0	0	0
Prostitution Assisting/Promoting	0	0	0	0
Weapon Law Violations	0	0	0	0
Total Group A Offenses	3	3	2	0





APPENDIX

TIBRS Group A Offense Definitions

Arson – To unlawfully and intentionally damage, or attempt to damage, any real or personal property by fire or incendiary device.

Assault Offenses – An unlawful attack by one person on another.

Aggravated Assault – An unlawful attack by one person upon another wherein the offender uses a weapon or displays it in a threatening manner, or the victim suffers obvious severe or aggravated bodily injury involving apparent broken bones, loss of teeth, possible internal injury, severe laceration or loss of consciousness.

Simple Assault – An unlawful physical attack by one person upon another where neither the offender displays a weapon, nor the victim suffers obvious severe or aggravated bodily injury involving apparent broken bones, loss of teeth, possible internal injury, severe laceration or loss of consciousness.

Intimidation – To unlawfully place another person in reasonable fear of bodily harm through the use of threatening words and/or other conduct, but without displaying a weapon or subjecting the victim to actual physical attack.

Stalking – To intentionally and repeatedly follow or harass another person in such a manner as would cause that person to be in reasonable fear of being assaulted, suffering bodily injury or death.

Bribery – The offering, giving, receiving or soliciting of any thing of value (i.e., a bribe, gratuity or kickback) to sway the judgment or action of a person in a position of trust or influence.

Burglary/Breaking and Entering – The unlawful entry into a building or other structure with the intent to commit a felony or a theft.

Counterfeiting/Forgery – The altering, copying or imitation of something, without authority or right, with the intent to deceive or defraud by passing the copy or thing altered or imitated as that which is original or genuine; or the selling, buying or possession of an altered, copied or imitated thing with the intent to deceive or defraud.

Destruction/Damage/Vandalism of Property – To willfully or maliciously destroy, damage, deface or otherwise injure real or personal property without the consent of the owner or the person having custody or control of it.

Drug/Narcotic Offenses – The violation of laws prohibiting the production, distribution, and/or use of certain controlled substances and the equipment or devices utilized in their preparation and/or use.

Drug/Narcotic Violations – The unlawful cultivation, manufacture, distribution, sale, purchase, use, possession, transportation or importation of any controlled drug or narcotic substance.



Drug/Narcotic Offenses (continued)

Drug Equipment Violations – The unlawful manufacture, sale, purchase, possession or transportation of equipment or devices utilized in preparing and/or using drugs or narcotics.

Embezzlement – The unlawful misappropriation by an offender to his/her own use or purpose of money, property, or some other thing of value entrusted to his/her care, custody or control.

Extortion/Blackmail – To unlawfully obtain money, property, or any other thing of value, either tangible or intangible, through the use or threat of force, misuse of authority, threat of criminal prosecution, threat of destruction of reputation or social standing or though other coercive means.

Fraud Offenses – The intentional perversion of the truth for the purpose of inducing another person or other entity in reliance upon it to part with some thing of value or surrender a legal right.

False Pretenses/Swindle/Confidence Game – The intentional misrepresentation of existing facts or conditions, or the use of some other deceptive scheme or device to obtain money, goods, or other things of value.

Credit Card/Automatic Teller Machine Fraud – The unlawful use of a credit or debit card or automatic teller machine for fraudulent purposes.

Impersonation – Falsely representing one's identity or position, and acting in the character or position thus unlawfully assumed, to deceive others and thereby gain a profit or advantage, enjoy some right or privilege, or subject another person or entity to an expense, charge, or liability which would not have otherwise been incurred.

Welfare Fraud – The use of deceitful statements, practices or devices to unlawfully obtain welfare benefits.

Wire Fraud – The use of an electric or electronic communications facility to intentionally transmit a false and/or deceptive message in furtherance of a fraudulent activity.

Gambling Offenses – To unlawfully bet or wager money or something else of value; assist, promote or operate a game of chance for money or some other stake; possess or transmit wagering information; manufacture, sell, purchase, possess or transport gambling equipment, devices or goods; or tamper with the outcome of a sporting event or contest to gain a gambling advantage.

Betting/Wagering – To unlawfully stake money or something else of value on the happening of an uncertain event or on the ascertainment of a fact in dispute.

Operating/Promoting/Assisting Gambling – To unlawfully operate, promote or assist in the operation of a game of chance, lottery or other gambling activity.

Gambling Equipment Violations – To unlawfully manufacture, sell, buy, possess or transport equipment, devices and/or goods used for gambling purposes.

Sports Tampering – To unlawfully alter, meddle in or otherwise interfere with a sporting contest or event for the purpose of gaining a gambling advantage.



Homicide Offenses

Murder and Nonnegligent Manslaughter – The willful (<u>nonnegligent</u>) killing of one human being by another.

Negligent Manslaughter – The killing of another person through negligence.

Justifiable Homicide – The killing of a perpetrator of a serious criminal offense by a peace officer in the line of duty; or the killing, during the commission of a serious criminal offense, of the perpetrator by a private individual.

* Justifiable homicide is not an actual offense, is not considered a crime and is not included in an agency's crime counts.

Kidnapping/Abduction – The unlawful seizure, transportation, and/or detention of a person against his/her will, or of a minor without the consent of his/her custodial parent(s) or legal guardian.

Larceny/Theft Offenses – The unlawful taking, carrying, leading or riding away of property from the possession, or constructive possession, of another person.

Pocket-Picking – The theft of articles from another person's physical possession by stealth where the victim does not become immediately aware of the theft.

Purse Snatching – The grabbing or snatching of a purse, handbag, etc., from the physical possession of another person.

Shoplifting – The theft, by someone other than an employee of the victim, of goods or merchandise exposed for sale.

Theft from Building – A theft from within a building which is either open to the general public or of which the offender has legal access.

Theft from Coin-Operated Machine or Device – A theft from a machine or device which is operated or activated by the use of coins.

Theft from Motor Vehicle – The theft of articles from a motor vehicle, whether locked or unlocked.

Theft of Motor Vehicle Parts or Accessories – The theft of any part or accessory affixed to the interior or exterior of a motor vehicle in a manner which would make the item an attachment of the vehicle or necessary for its operation.

All Other Larceny – All thefts which do not fit any of the definitions of the specific subcategories of Larceny/Theft listed above.

Motor Vehicle Theft - The theft of a motor vehicle.

Pornography/Obscene Material – The violation of laws or ordinances prohibiting the manufacture, publishing, sale, purchase or possession of sexually explicit material, e.g., literature, photographs, etc.



Prostitution Offenses

Prostitution – To unlawfully engage in sexual relations for profit.

Assisting or Promoting Prostitution – To solicit customers or transport persons for prostitution purposes; to own, manage or operate a dwelling or other establishment for the purpose of providing a place where prostitution is performed; or to otherwise assist or promote prostitution.

Robbery – The taking, or attempting to take, anything of value under confrontational circumstances from the control, custody or care of another person by force or threat of force or violence, and/or by putting the victim in fear of immediate harm.

Sex Offenses, Forcible – Any sexual act directed against another person, forcibly and/or against that person's will; or not forcibly or against the person's will where the victim is incapable of giving consent.

Forcible Rape – The carnal knowledge of a person, forcibly and/or against that person's will; or not forcibly or against the person's will where the victim is incapable of giving consent because of his/her youth or because of his/her temporary or permanent mental or physical incapacity.

Forcible Sodomy – Oral or anal sexual intercourse with another person, forcibly and/or against that person's will; or not forcibly or against the person's will where the victim is incapable of giving consent because of his/her youth or because of his/her temporary or permanent mental or physical incapacity.

Sexual Assault With An Object – To use an object or instrument to unlawfully penetrate, however slightly, the genital or anal opening of the body of another person, forcibly and/or against that person's will; or not forcibly or against the person's will where the victim is incapable of giving consent because of his/her youth or his/her temporary or permanent mental or physical incapacity.

Forcible Fondling – The touching of the private body parts of another person for the purpose of sexual gratification, forcibly and/or against that person's will; or not forcibly or against the person's will where the victim is incapable of giving consent because of his/her youth or because of his/her temporary or permanent mental or physical incapacity.

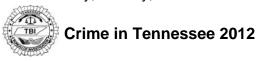
Sex Offenses, Nonforcible – Unlawful, Nonforcible sexual intercourse.

Incest – Nonforcible sexual intercourse between persons who are related to each other within the degrees wherein marriage is prohibited by law.

Statutory Rape – Nonforcible sexual intercourse with a person who is under the statutory age of consent.

Note: By Tennessee Statute the victim must be between ages 13-17 and the offender must be at least four years older for an offense to be classified as Statutory Rape.

Stolen Property Offense – Receiving, buying, selling, possessing, concealing or transporting any property with the knowledge that it has been unlawfully taken, as by burglary, embezzlement, fraud, larceny, robbery, etc.



Weapon Law Violations – The violation of laws or ordinances prohibiting the manufacture, sale, purchase, transportation, possession, concealment or use of firearms, cutting instruments, explosives, incendiary devices or other deadly weapons. This category includes violations such as the manufacture, sale or possession of deadly weapons; carrying deadly weapons, concealed or openly; using, manufacturing, etc., silencers; and furnishing deadly weapons to minors.

TIBRS Group B Offense Definitions

There are eleven Group B offense categories and they encompass all of the crimes which are not Group A offenses, with the exception of most traffic offenses which TIBRS does not collect information on.

Bad Checks – Knowingly and intentionally writing and/or negotiating checks drawn against insufficient or nonexistent funds.

Curfew/Loitering/Vagrancy Violations – The violation of a court order, regulation, ordinance or law requiring the withdrawal of persons from the streets or other specified areas; prohibiting persons from remaining in an area or place in an idle or aimless manner; or prohibiting persons from going from place to place without visible means of support.

Disorderly Conduct – Any behavior that tends to disturb the public peace or decorum, scandalize the community or shock the public sense of morality.

Driving Under the Influence – Driving or operating a motor vehicle or common carrier while mentally or physically impaired as the result of consuming an alcoholic beverage or using a drug or narcotic.

Drunkenness – To drink alcoholic beverages to the extent that one's mental faculties and physical coordination are substantially impaired.

Family Offense, Nonviolent – Unlawful, nonviolent acts by a family member (or legal guardian) which threaten the physical, mental or economic well-being or morals of another family member and which are not classifiable as other offenses, such as Assault, Incest, Statutory Rape, etc.

Liquor Law Violations – The violation of laws or ordinances prohibiting the manufacture, sale, purchase, transportation, possession or use of alcoholic beverages.

Peeping Tom – To secretly look though a window, doorway, keyhole or other aperture for the purpose of voyeurism.

Runaway – A person under 18 years of age who has left home without the permission of his/her parent(s) or legal guardian.

Trespass of Real Property – To unlawfully enter land, a dwelling or other real property.

All Other Offenses – All crimes which are not Group A offenses and not included in one of the specifically named Group B crime categories listed above.

TBI

Includes: Contempt of Court, Failure to Appear, Violation of Probation / Parole.

Crime in Tennessee 2012

Glossary of Terms and Definitions

Bias Motivation Data element collecting hate or bias motivated crime information.

CSU Crime Statistics Unit – TBI unit responsible for day to day operations

of Tennessee Incident Based Reporting System Program.

Element A component or part of any given criminal incident.

Exceptional Clearance An incident is cleared by exceptional means when circumstances

beyond law enforcement control prevents a physical arrest. The

offender is known as is his/her location.

FBI Federal Bureau of Investigation

Group A Offense Twenty-two classification of crime categories comprised of 47

separate criminal offenses.

Group B Offense Eleven classifications of activities that violate state statutes or local

ordinances that are reported to TIBRS when an arrest is made.

Incident An incident is defined as all offenses committed by one or more

offenders acting in concert and occurring at the same time and place.

LEIC Law Enforcement Information Coordinator – staff at the TBI CSU that

conduct audits, training and monitor quality control issues.

LEOKA Law Enforcement Officer Killed or Assaulted – a national program that

collects information on any incidents involving an assault or killing of a

law enforcement official.

Multiple Arrest Indicator A field used if investigation determines that the current arrestee

committed other unsolved crimes and will be charged with those

crimes.

NIBRS National Incident Based Reporting System – the FBI's system to

collect crime statistics information in an incident based format.

Offense Criminal Activity that has been identified and reported to TIBRS in the

established format.

ORI Number A 9-character number used as an agency identifier assigned by the

FBI.

RAC Reporting Agency Coordinator – the person designated to be the local

agency contact for the TIBRS program.

Summary System A system of reporting eight index crimes to the FBI's Uniform Crime

Reporting system. The system collects information in the aggregate or

summary format instead of incident based. Only the most serious

crime in an incident is reported.



545

Glossary of Terms and Definitions (continued)

TBI Tennessee Bureau of Investigation

TIBRS Tennessee Incident Based Reporting System – the state system for

collection of crime statistics information in an incident based format.

TCA Tennessee Code Annotated

UCR Uniform Crime Reporting – the national system for collection of crime

statistics based upon standard offense definitions.

Units of Count - Offense

The units of count principles are based upon FBI practices and conform to national standards for counting offenses.

Crimes Against Persons – Homicide, Assaults, Sex Offenses (forcible and non forcible), kidnapping. Each victim equals one offense. Example – an incident involving an aggravated assault with two victims will be counted as two aggravated assaults.

Crimes Against Property – Each offense counts as one occurrence with the exception of Motor Vehicle Theft which is the count of the number of vehicles stolen.

Crimes Against Society – Each offense counts as one occurrence. Example – one drug narcotic violation counts as one offense.

Units of Count - Clearances

The units of count for clearances are based upon FBI practices and conform to national standards for counting clearances. Example – one arrest or exceptional clearance will clear all offenses in the incident.

Updated statistics may be found at http://www.tbi.tn.gov/tn_crime_stats/crime_stats_online.shtml by clicking on the link on that page.

