CRIME IN THANKSEE 2008





PREPARED BY
TENNESSEE BUREAU OF INVESTIGATION
CRIME STATISTICS UNIT



TENNESSEE BUREAU OF INVESTIGATION



901 R.S. Gass Boulevard Nashville, Tennessee 37216-2639 (615) 744-4000 TDD (615) 744-4001



Director

May 4, 2009

Ladies and Gentlemen:

I am pleased to present to you the 2008 Crime in Tennessee report for the eighth consecutive year. The Tennessee Bureau of Investigation's Crime Statistics Unit, housed within the Information Systems Division, compiles and publishes this report based upon crime statistics submitted by all law enforcement agencies across the state. The crimes are reported to the Tennessee Incident Based Reporting System (TIBRS) which is the state's version of the FBI's National Incident Based Reporting System (NIBRS).

In 1995, the TBI received a grant which allowed the agency to implement TIBRS. T.C.A. §38-10-101 et seq. mandates that TBI collect crime statistics from all law enforcement agencies across the state. Incident based reporting views a crime and all of its components as an "incident." Information about the crime, including details about the offense, victim, offender, property, arrestees and the relationship between the people involved, are reported. Because of the extent of detailed data collected, the TIBRS program provides an even more accurate depiction of crime in each community than the Uniform Crime Report (UCR) published by the FBI.

The TIBRS program is a model for the nation and is successful because of the continued cooperation by Tennessee's law enforcement community. The TBI provides TIBRS training to commissioned and non-commissioned law enforcement personnel across the state. TBI is committed to this effort and will continue to provide the training and technical assistance necessary to collect the most accurate and comprehensive crime statistics for Tennessee and its citizens.

As always, we strongly discourage ranking of law enforcement agencies according to the statistics. There are too many demographic, socio-economic and other factors out of the control of law enforcement that contribute to the nature of the crimes committed. Crime varies from place to place and ranking the agencies based solely on numbers would not be fair to the agencies or their communities.

I would like to thank all participating law enforcement agencies for their hard work and contributions to making this report a thorough and accurate picture of crime in Tennessee. It is only with their support that the state continues to maintain such a successful program.

Mark Gwyn

Director



Introduction

Who reports?

All law enforcement agencies as well as colleges and universities are mandated to report crime statistics monthly to the TBI. The following agencies' pages do not contain complete data for 2008 and this is noted on each of their pages. This report is based upon a "snapshot" of the database as of April 13, 2009. As the agencies update their 2008 data, the changes will be reflected at www.tncrimeonline.com

2008 Footnotes

Drug Task Forces	Police Departments		
8th DTF	Bean Station	Gibson	Pikeville
Sheriff's Departments	Bethel Springs	Henry	Puryear
Campbell County	Blaine	Huntland	Ridgely
Grundy County	Bolivar	Kingston	Ripley
Jackson County	Brownsville	Loretto	Sharon
Marion County	Bruceton	Maury City	Smyrna
Morgan County	Burns	Medina	Spencer
Rhea County	Carthage	Monteagle	Surgoinsville
Smith County	Celina	Monterey	Tiptonville
Stewart County	Collinwood	New Hope	Toone
	Decaturville	New Johnsonville	Trimble
	Dunlap	Oakland	Watertown

What is incident based reporting?

Incident based reporting views a crime and all of its components as an "incident". In order to obtain important information, facts recorded and preserved about the incident are organized into specific categories or segments. The vehicle used for recording these facts is a "data element". Data elements provide information about crime and its involvement with victims, offenders, property, arrestees, etc.

What is TIBRS?

The Tennessee Incident Based Reporting System (TIBRS) program is an incident based reporting system designed to collect information on every single crime occurrence and on each offense and arrest within the occurrence. The most significant difference between TIBRS and traditional Uniform Crime Reporting (UCR) system is the degree of detail in reporting. TIBRS collects information on 22 crime categories made up of 47 specific offenses (Group A Offenses) compared to the UCR Summary reporting system that collects only 8 Part 1 Offenses. Additionally, arrests are reported for 11 Group B offense categories in TIBRS. Under the UCR Summary system, only the most serious offense was re-



ported. In TIBRS up to 10 offenses can be reported within the same incident and are all counted as crimes. Because of the differences between UCR summary data and TIBRS data, any cross comparisons would provide inaccurate results in trend analysis.

Pitfalls of Ranking

In the past, crime data has been used to compile rankings of individual jurisdictions and institutions of higher learning. These crude and/or incomplete analyses have often created misleading perceptions which adversely affect geographic entities and their residents. The FBI has a long standing policy against ranking cities, counties, states and universities/colleges on the basis of crime data alone and the TBI concurs.

Locals should not be ranked because there are many factors that cause the nature and type of crime to vary from place to place. TIBRS statistics include only jurisdictional figures along with reported crime, clearance or arrest data. Rankings ignore the uniqueness of each locale. All jurisdictions are affected in some degree by:

- Population density and degree of urbanization of the locality and surrounding area;
- Variations in composition of the population;
- Number of residents vs. the "policing population" i.e., residents plus daily commuters, transients, tourists, shoppers, etc.;
- Economic conditions:
- Modes of transportation and highway systems;
- Cultural conditions:
- Family conditions with respect to divorce and family cohesiveness;
- Climate:
- · Effective strength of law enforcement;
- Administrative and investigative emphases of law enforcement; and/or
- Policies of other components of the criminal justice system, i.e., prosecutorial, judicial, correctional, and probational.

The attitudes of a jurisdiction's citizenry toward crime and the crime reporting practices of its residents are known to have an effect on the number of crimes coming to the attention of law enforcement. Because of concerns regarding the proper use of TIBRS data, the TBI has the following policies:

The TBI will not analyze, interpret, or publish crime statistics based solely on a single dimension of interagency ranking;

- The TBI will not furnish agency-based crime statistics to data users in a ranked format; and
- When providing/using agency-oriented statistics, the TBI cautions and, in fact, strongly discourages data users against using rankings to evaluate locales or the effectiveness of their law enforcement departments.



Crime Rates

Crime Rated in *Crime in Tennessee* reflect all 22 Group A Offense Categories. Crime rates in the FBI's *Crime in the United States* are only based upon 8 Index Offenses. The crime rates in the TIBRS publications will be a more accurate reflection of the crime occurrences in the state.

Crime Rate = Number of Offenses X 100,000
Population

Population Estimates

Population is the most recently available estimates from the U.S. Census Bureau.

Trends

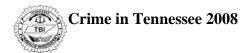
The 2008 Crime in Tennessee is based solely upon incident data. Data submitted by the TBI to the FBI is converted from incident based statistics to the summary system of reporting. In the FBI data, only the most serious of the eight Index crimes are reported. The number of victims is counted if the most serious offense is homicide, assault, kidnapping, or rape. We strongly discourage attempting to compare the TIBRS data for 2008 to any data previously released by the FBI in the Crime in the United States publications. The data sets are not comparable due to the number of types of crimes reported and that all offenses in an incident are reported in TIBRS. Trend information for the state is included in the statewide section of the report.

Crime Counts

All crimes reported in Crime in Tennessee are based upon crimes that occurred in 2008. If a person was arrested in 2008 for a crime that occurred in a previous year, the arrest statistics will not be included in the 2008 counts.

Differences between TIBRS and FBI released data

TIBRS collects information on up to 10 offenses occurring in the same incident. Information is collected on the offense circumstances, victims, offenders, arrestee, and property. There are 22 Group A offense categories with 47 separate offenses. Group B offenses including DUI, Drunkenness, and Bad Checks include arrest information only. The FBI summary system applies a hierarchal rule and only collects information on the most serious offense in an incident and ignores other offenses. Information is only reported on 8 Index Crimes. Only arrest information is reported for other offenses including drugs, forgeries and frauds.



Quick Facts

- A total of 619,465 Group A offenses were reported for 2008—which was a decrease of 2.9% over 2007
- 61.3% were property crimes
- Reported credit card fraud has increased by 16.4%
- 27.2% were person crimes
- 11.2% were crimes against society including drug offenses
- Group A offenses were cleared by arrest or exceptional means 34.1% of the time
- The crime rate per 100,000 for Group A offenses was 10,061.6
- Total arrest rate per 100,000 was 5,907.9
- Juveniles comprised 10.3% of the total arrests
- Domestic violence offenses made up 48.8% of all person crimes
- The number of persons arrested for a Group A offense was 162,633
- A total of 29,600 persons were arrested for DUI including 213 juveniles.



STATEWIDE REPORTS



Tennessee Statewide - 2008

2007 Population Estimate	6,156,719
Offense Overview	
Offense Total	619,465
Number Cleared	211,408
Percent Cleared	34.13%
Group A Crimes per 100,000	10,061.6
Arrest Overview	
Total Arrests	363,731
Adult Arrests	325,984
Juvenile Arrests	37,747
Unknow n Age	21
Arrests per 100,000 population	5,907.9
Average number offenses/incident	1.13

Domestic Violence		
Offense	Reported	Cleared
Murder	92	84
Aggravated Assault	11,085	7,739
Simple Assault	56,512	33,823
Intimidation	11,659	4,181
Stalking	762	242
Forcible Rape	556	270
Forcible Sodomy	175	82
Sexual Assault W/Object	102	41
Forcible Fondling	635	249
Incest	37	17
Statutory Rape	223	120
Kidnaping/Abduction	703	467
Total	82,541	47,315

TIBRS Group B Arrests		
Offense	Adult	Juvenile
Bad Checks	9,181	9
Curfew/Vagrancy	81	1,996
Disorderly Conduct	7,748	3,859
DUI	29,387	213
Drunkenness	22,777	451
Family-Non Violent	2,305	59
Liquor Law Violations	7,451	1,394
Peeping Tom	13	1
Runaw ay	0	2,304
Trespass	6,117	960
All Other Offenses	100,056	4,736
Total Group B	185,116	15,982

Offenses Arrests				
TIPPO OLI INTERNITORI				
TIBRS Group A Offenses	Reported	Cleared	Adult	Juvenile
Crimes Against Persons				
Murder	408	282	310	17
Negligent Manslaughter	19	17	15	1
Kidnaping/Abduction	1,231	690	435	19
Forcible Rape	2,079	783	348	68
Forcible Sodomy	466	175	32	36
Sexual Assault W/Object	311	103	37	20
Forcible Fondling	2,300	898	300	112
Incest	41	19	6	4
Statutory Rape	660	334	244	3
Aggravated Assault	31,684	18,716	10,479	1,130
Simple Assault	95,365	49,281	27,888	5,667
Intimidation	32,709	8,225	2,426	327
Stalking	1,698	520	236	3
Crimes Against Property				
Arson	1,268	284	223	85
Bribery	23	17	13	0
Burglary	64,470	7,070	5,738	1,516
Counterfeiting/Forgery	11,460	4,186	3,025	96
Destruction/Damage/Vandalism	73,330	10,029	3,515	1,531
Embezzlement	3,320	1,468	1,020	46
Extortion/Blackmail	90	27	11	3
Fraud - False Pretenses	10,874	3,539	1,510	41
Fraud - Credit Card/ATM	7,586	1,346	570	122
Fraud - Impersonation	6,742	2,300	1,685	113
Fraud - Welfare	100	77	63	0
Fraud - Wire	437	37	18	0
Motor Vehicle Theft	18,757	3,024	2,154	475
Robbery	10,828	2,543	2,386	549
Stolen Property Offenses	1,227	900	842	58
Theft - Pocket-picking	486	57	85	20
Theft - Purse Snatching	509	98	51	10
Theft - Shoplifting	30,897	19,372	17,957	3,879
Theft From Building	28,617	4,715	2,710	528
Theft From Coin Machine	1,099	142	138	14
Theft From Motor Vehicle	38,422	2,395	1,576	336
Theft of Motor Vehicle Parts	21,175	903	697	67
Theft - All Other Larceny	47,960	5,678	4,022	554
Crimes Against Society				
Drug/Narcotic Violations	42,130	35,748	35,540	3,262
Drug/Narcotic Equipment Violations	19,514	17,417	7,256	301
Gambling - Betting/Wagering	89	80	197	47
Gambling - Operating/Promoting	67	37	42	2
Gambling - Equipment Violations	168	133	66	5
Gambling - Sports Tampering	1	1	0	0
Pornography/Obscene Material	204	83	63	4
Prostitution	2,438	2,090	2,041	25
Prostitution Assisting/Promoting	120	112	55	1
Weapon Law Violations	6,086	5,457	2,843	668
Total Group A Offenses	619,465	211,408	140,868	21,765
. Otal Oroup A Orienses	5.5,700	,-00	. 10,000	2.,,,,,



Crimes Against Persons in Tennessee, 2008 Data represents each offense within a reported incident

Offense Total 168,971 % of Total Statewide Offenses 27.3% Offense Cleared 80,043 % of Offenses Cleared 47.3%

Crimes Against Persons Offenses

MurderForcible Sex OffensesAssault OffensesNegligent ManslaughterForcible RapeAggravated AssaultKidnapping/AbductionForcible SodomySimple AssaultIncestSexual Assault w/ObjectIntimidationStatutory RapeForcible FondlingStalking

- A total of 11.0% of all Crimes Against Persons were reported with the offender suspected of using alcohol at the time of the offense.
- 37.5% of all homicides occurred between the hours of 9:00 pm and 3:00 am.
- 66.8% of all Crimes Against Persons occurred at a residence.

Arrestee Demographics - Crimes Against Persons

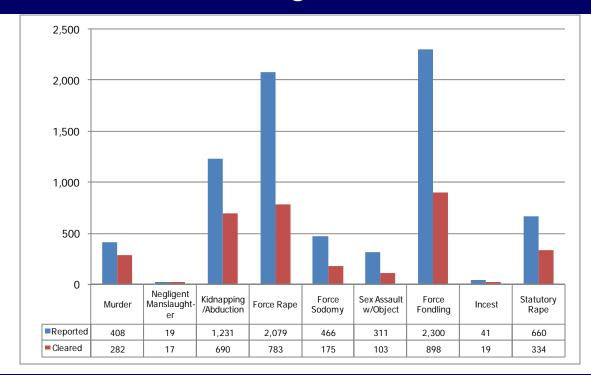
	Race	
74.4%	African American	37.9%
25.6%	Asian	0.3%
	Native American	0.1%
	Unknown	0.5%
	White	61.1%
		25.6% Asian Native American Unknown

Percentage of Total Crime Against Persons by Offense Type

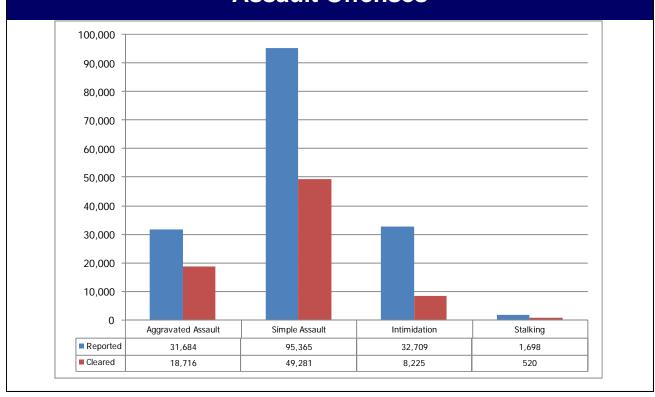
Murder	0.2%	Incest	0.02%
Nonnegligent Manslaughter	0.01%	Statutory Rape	0.4%
Kidnapping/Abduction	0.7%	Aggravated Assault	18.8%
Forcible Rape	1.2%	Simple Assault	56.4%
Forcible Sodomy	0.3%	Intimidation	19.4%
Sexual Assault w/Object	0.2%	Stalking	1.0%
Forcible Fondling	1.4%		



Crimes Against Persons Excluding Assaults



Crimes Against Persons Assault Offenses





Crimes Against Property in Tennessee, 2008 Data represents each offense within a reported incident

Offense Total 379,677
Percent of Total Statewide Offenses 61.3%
Offense Cleared 70,207
Percent of Property Cleared 18.5%

Crimes Against Property Offenses

Fraud Offenses Theft Offenses Arson **Bribery** False Pretenses Pocket Picking **Purse Snatching** Burglary Credit Card ATM Counterfeiting/Forgery **Impersonation** Shoplifting Destruction/Damage/Vandalism From Building Welfare **Embezzlement** Wire Coin Machine Extortion/Blackmail Motor Vehicle Theft From Motor Vehicle Robbery Stolen Property Offenses Motor Vehicle Parts All Other Larceny

- The most frequent Robbery location is Residence/Home representing 27.7%
- 49.6% of all Robberies involve a Handgun while 1.25% involves no weapon.
- The reported number of Credit Card Fraud offenses have increased 34.5% from 2006 2008.


Arrestee Demographics for Property Offenses

Sex		Race			
Male	65.1%	African American	34.0%	Unknown	0.6%
Female	34.9%	Asian	0.3%	White	64.9%
		Native American	0.1%		

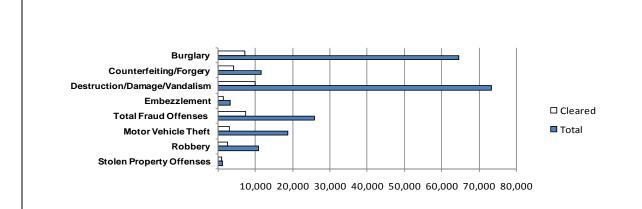
Percentage of Total Crimes Against Property by Offense Type

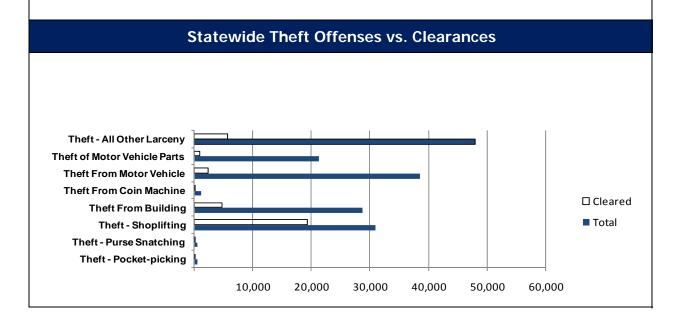
			.
Arson	0.3%	Extortion/Blackmail	0.1%
Bribery	0.1%	Motor Vehicle Theft	4.9%
Burglary	17.0%	Robbery	2.9%
Counterfeiting/Forgery	3.0%	Stolen Property Offenses	0.3%
Destruction/Damage/ Vandalism	19.3%	Fraud Offenses	6.8%
Embezzlement	0.9%	Theft Offenses	44.4%





Statewide Property and Larceny Offenses vs. Clearances







Crimes Against Society in Tennessee, 2008 Data represents each offense within a reported incident

Offense Total 70,817 % of Total Statewide Offenses 11.4% Offense Cleared 61,158 % of Cleared 86.4%

Crimes Against Society Offenses

Drug/Narcotic Violations
Drug Equipment Violations
Pornography/Obscene Materials
Prostitution
Assisting/Promoting Prostitution

Gambling Offenses:
Betting/Wagering
Operating/Promoting
Equipment Violation
Sports Tampering

Weapon Law Violations

- 50.9% of Drug Related Offenses involve Processed Marijuana.
- The Age Group of 18-24 accounted for 36.1% of Drug Arrests.
- The occurrence of Clandestine Meth Labs has increased 20.5% from 2007-2008.

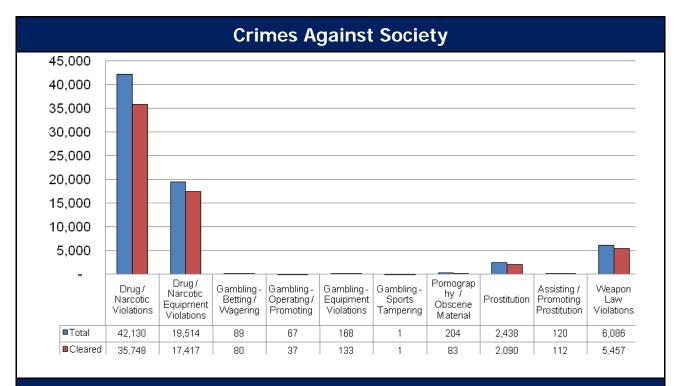
Arrestee Demographics for Crimes Against Society Offenses

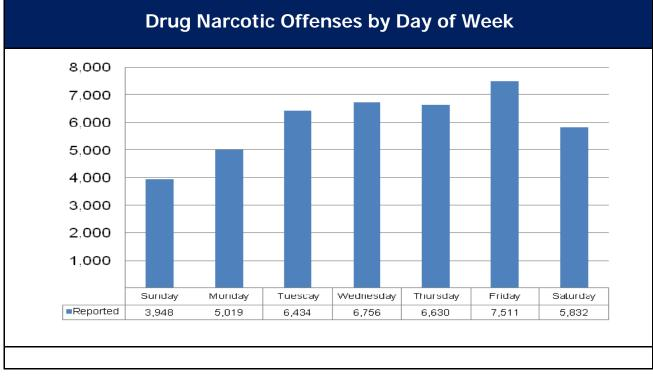
Sex		Race		
Male	75.9%	African American	39.8%	
Female	24.1%	Asian	0.1%	
		Native American	0.1%	
		Unknown	0.5%	
		White	59.5%	

Percentage of Total Crimes Against Society by Offense Type

59.5%	Gambling Offenses	
27.6%	Betting/Wagering	0.1%
0.3%	Operating/Promoting	0.1%
3.4%	Equipment Violations	0.2%
0.2%	Sports Tampering	0.0%
8.6%		
	27.6% 0.3% 3.4% 0.2%	27.6% Betting/Wagering 0.3% Operating/Promoting 3.4% Equipment Violations 0.2% Sports Tampering

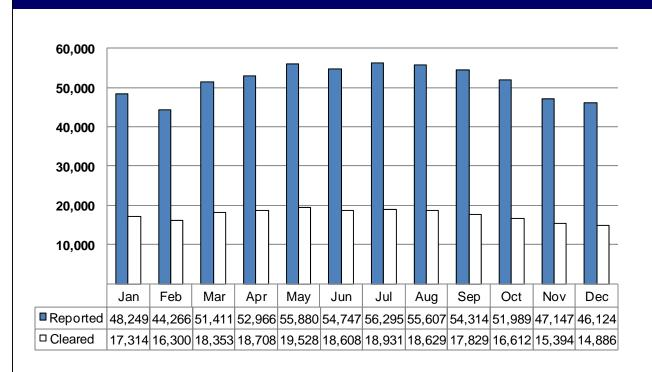




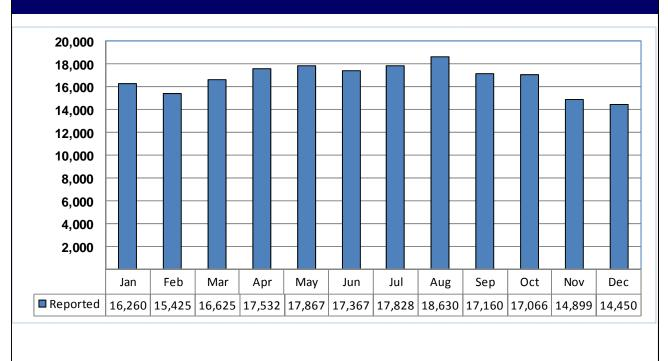




Group A Offenses vs. Clearances by Month



Group B Arrests by Month

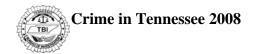




Offenses and Weapon Used										
	Firearm (typ	e not stated)	Hand	dgun	Rifle)				
	Non -		Non -		Non -					
	Automatic	Automatic	Automatic	Automatic	Automatic	Automatic				
Murder	39	1	167	4	9	3				
Negligent Manslaughter	1	0	6	0	0	0				
Kidnapping/Abduction	11	0	198	11	4	0				
Forcible Rape	2	0	61	0	0	0				
Forcible Sodomy	1	0	17	0	0	0				
Sexual Assault with an Object	0	0	5	0	0	0				
Forcible Fondling	0	0	7	0	1	0				
Robbery	250	25	5,769	170	99	2				
Aggravated Assault	1,090	47	6,999	189	569	23				
Simple Assault	0	0	0	0	0	0				
Extortion/Blackmail	1	0	2	0	0	0				
Weapon Law Violation	281	24	3,448	283	242	19				
TOTAL	1,676	97	16,679	657	924	47				

Offenses and Weapon Used										
	Shot	tgun	Other F	irearm						
	Non -		Non -		Knife/Cutting	Blunt				
	Automatic	Automatic	Automatic	Automatic	Instrument	Object				
Murder	18	3	0	0	61	16				
Negligent Manslaughter	1	0	0	0	0	0				
Kidnapping/Abduction	25	0	1	1	84	17				
Forcible Rape	3	0	1	0	69	12				
Forcible Sodomy	0	0	0	0	11	4				
Sexual Assault with an Object	0	0	0	0	2	6				
Forcible Fondling	1	0	0	0	16	1				
Robbery	294	1	22	3	771	344				
Aggravated Assault	845	11	197	1	6,885	5,689				
Simple Assault	0	0	0	0	0	0				
Extortion/Blackmail	0	0	0	0	0	0				
Weapon Law Violation	282	12	38	6	940	315				
TOTAL	1,469	27	259	11	8,839	6,404				

Note: up to three weapons may be chosen with an offense.



Offenses and Weapon Used									
	Motor	Personal			Fire/Incen-				
	Vehicle	Weapon	Poison	Explosives	diary Device				
Murder	15	30	0	0	2				
Negligent Manslaughter	0	0	0	0	7				
Kidnapping/Abduction	22	579	0	1	0				
Forcible Rape	1	1,611	0	0	0				
Forcible Sodomy	0	366	0	0	0				
Sexual Assault with an Object	0	263	0	0	0				
Forcible Fondling	0	1,979	1	0	0				
Robbery	30	3,028	1	5	2				
Aggravated Assault	3,187	5,420	14	29	61				
Simple Assault	0	88,148	0	0	0				
Extortion/Blackmail	0	24	0	0	1				
Weapon Law Violation	7	52	8	30	9				
Total	3,262	101,500	24	65	82				

Offe	Offenses and Weapon Used									
	Drugs/		_							
	Narcotics	Asphyxiation	Other	Unknown	None					
Murder	2	2	38	20	0					
Negligent Manslaughter	2	0	3	0	0					
Kidnapping/Abduction	1	6	72	155	122					
Forcible Rape	16	3	70	105	179					
Forcible Sodomy	1	1	12	23	39					
Sexual Assault with an Object	0	0	28	10	7					
Forcible Fondling	0	0	44	73	190					
Robbery	1	2	420	253	146					
Aggravated Assault	31	44	3,559	428	56					
Simple Assault	0	0	4,849	900	2,477					
Extortion/Blackmail	1	0	26	12	24					
Weapon Law Violation	59	0	263	10	65					
Total	114	58	9,384	1,989	3,305					

Note: up to three weapons may be chosen with an offense.



Total Offenses	Offend	er Sus	pecte	d of l	Using	
Crimes Against Persons Alcohol Drugs Equipment Applicable Murder 390 22 9 1 358 Negigent Manslaughter 14 1 3 0 10 Kidnapping/Abduction 1,075 70 40 0 965 Forcible Rape 2,067 247 86 4 1,730 Forcible Sodomy 436 31 15 1 339 Sexual Assault w/Object 289 23 3 0 263 Forcible Fondling 2,122 134 27 1 1,960 Incest 37 2 1 0 34 Statutory Rape 659 34 17 1 607 Aggravated Assault 82,428 10,798 1,966 11 69,653 Intimidation 30,167 1,462 618 113 22,797 Stalking 1,273 30 14 1 1,228			•			Not
Murder		Offenses	Alcohol	Drugs	•	Applicable
Negligent Manslaughter	Crimes Against Persons			<u> </u>		
Kidnapping/Abduction	Murder	390	22	9	1	358
Kidnapping/Abduction	Negligent Manslaughter	14	1	3	0	10
Forcible Rape		1,075	70	40	0	965
Sexual Assault W/Object 289 23 3 0 26.3		2,067	247	86	4	1,730
Forcible Fondling	Forcible Sodomy	436	31	15	1	389
Inncest	Sexual Assault w/Object	289	23	3	0	263
Statutory Rape	Forcible Fondling	2,122	134	27	1	1,960
Aggravated Assault 25,433 3,405 812 1 21,215 Simple Assault 82,428 10,798 1,966 11 69,653 Intimidation 30,167 1,462 618 113 27,974 Stalking 1,642 41 25 4 1,572 Crimes Against Property Arson 1,273 30 14 1 1,228 Bribery 23 3 2 0 18 Burglary 64,580 478 499 33 63,570 Counterfeiting/Forgery 11,480 68 449 110 10,853 Destruction/Damage/Vandalism 73,506 1,923 573 8 71,002 Embezzlement 3,323 11 30 20 3,262 Extortion/Blackmail 91 1 1 9 80 Fraud - False Pretenses 10,883 119 520 191 10,05 Fraud - Wire 40	Incest	37	2	1	0	34
Simple Assault	Statutory Rape	659	34	17	1	607
Intimidation 30,167	Aggravated Assault	25,433	3,405	812	1	21,215
Stalking	Simple Assault	82,428	10,798	1,966	11	69,653
Crimes Against Property Arson 1,273 30 14 1 1,228 Bribery 23 3 2 0 18 Burglary 64,580 478 499 33 63,570 Counterfeiting/Forgery 11,480 68 449 110 10,853 Destruction/Darge/Vandalism 73,506 1,923 573 8 71,002 Embezzlement 3,323 11 30 20 3,262 Extortion/Blackmail 91 1 1 9 80 Fraud - False Pretenses 10,883 119 520 191 10,053 Fraud - Gredit Card/ATM 7,589 12 34 239 7,304 Fraud - Welfare 100 0 32 0 68 Fraud - Wire 437 1 10 102 324 Motor Vehicle Theft 18,786 189 140 3 18,454 Robbery 10,867 185 200	Intimidation	30,167	1,462	618	113	27,974
Arson 1,273 30 14 1 1,228 Bribery 23 3 2 0 18 Burglary 64,580 478 499 33 63,570 Counterfeiting/Forgery 11,480 68 449 110 10,853 Destruction/Damage/Vandalism 73,506 1,923 573 8 71,002 Embezzlement 3,323 11 30 20 3,262 Extortion/Blackmail 91 1 1 9 80 Fraud - Faise Pretenses 10,883 119 520 191 10,053 Fraud - Gredit Card/ATM 7,589 12 34 239 7,304 Fraud - Welfare 100 0 32 0 68 Fraud - Wire 437 1 10 102 324 Motor Vehicle Theft 18,786 189 140 3 18,454 Robbery 10,867 185 200 0 10,482	ÿ	1,642	41	25	4	1,572
Bribery	Crimes Against Property					
Burglary		,		_		· ·
Counterfeiting/Forgery 11,480 68 449 110 10,853 Destruction/Damage/Vandalism 73,506 1,923 573 8 71,002 Embezzlement 3,323 11 30 20 3,262 Extortion/Blackmail 91 1 1 1 9 80 Fraud - False Pretenses 10,883 119 520 191 10,053 Fraud - Credit Card/ATM 7,589 12 34 239 7,304 Fraud - Impersonation 6,775 224 271 152 6,128 Fraud - Wifere 100 0 32 0 68 Fraud - Wifere 437 1 10 102 324 Motor Vehicle Theft 18,786 189 140 3 18,454 Robbery 10,867 185 200 0 10,482 Stolen Property Offense 1,238 42 47 2 1,147 Theft - Purse Snatching 515 <t< td=""><td></td><td></td><td>_</td><td></td><td>-</td><td>_</td></t<>			_		-	_
Destruction/Damage/Vandalism		·	478			
Embezzlement		· ·			110	
Extortion/Blackmail 91	_		, ,		-	
Fraud - False Pretenses 10,883 119 520 191 10,053 Fraud - Credit Card/ATM 7,589 12 34 239 7,304 Fraud - Impersonation 6,775 224 271 152 6,128 Fraud - Wiefare 100 0 32 0 68 Fraud - Wire 437 1 10 102 324 Motor Vehicle Theft 18,786 189 140 3 18,454 Robbery 10,867 185 200 0 10,482 Stolen Property Offense 1,238 42 47 2 1,147 Theft - Pocket Picking 490 11 12 0 467 Theft - Purse Snatching 515 12 10 0 493 Theft - Purse Snatching 30,976 887 428 5 29,656 Theft from Building 28,681 237 602 39 27,803 Theft from Motor Vehicle 38,456 166		·		30	-	
Fraud - Credit Card/ATM 7,589 12 34 239 7,304 Fraud - Impersonation 6,775 224 271 152 6,128 Fraud - Welfare 100 0 32 0 68 Fraud - Wire 437 1 10 102 324 Motor Vehicle Theft 18,786 189 140 3 18,454 Robbery 10,867 185 200 0 10,485 Stolen Property Offense 1,238 42 47 2 1,147 Theft - Pocket Picking 490 11 12 0 467 Theft - Purse Snatching 515 12 10 0 493 Theft - Purse Snatching 30,976 887 428 5 29,656 Theft from Building 28,681 237 602 39 27,803 Theft from Motor Vehicle 38,456 166 207 8 38,075 Theft from Motor Vehicle Parts 21,180 28 <td></td> <td></td> <td>-</td> <td>· -</td> <td>•</td> <td></td>			-	· -	•	
Fraud - Impersonation 6,775 224 271 152 6,128 Fraud - Welfare 100 0 32 0 68 Fraud - Wire 437 1 10 102 324 Motor Vehicle Theft 18,786 189 140 3 18,454 Robbery 10,867 185 200 0 10,482 Stolen Property Offense 1,238 42 47 2 1,147 Theft - Pocket Picking 490 11 12 0 467 Theft - Purse Snatching 515 12 10 0 493 Theft - Shoplifting 30,976 887 428 5 29,656 Theft from Building 28,681 237 602 39 27,803 Theft from Coin Machine 1,111 13 15 0 1,083 Theft from Motor Vehicle 38,456 166 207 8 38,075 Theft of Motor Vehicle Parts 21,180 28		,				
Fraud - Welfare 100 0 32 0 68 Fraud - Wire 437 1 10 102 324 Motor Vehicle Theft 18,786 189 140 3 18,454 Robbery 10,867 185 200 0 10,482 Stolen Property Offense 1,238 42 47 2 1,147 Theft - Pocket Picking 490 11 12 0 467 Theft - Purse Snatching 515 12 10 0 493 Theft - Shoplifting 30,976 887 428 5 29,656 Theft from Building 28,681 237 602 39 27,803 Theft from Motor Vehicle 38,456 166 207 8 38,075 Theft of Motor Vehicle Parts 21,180 28 41 2 21,109 Theft - All Other Larceny 48,065 349 482 47 47,187 Crimes Against Society D						
Fraud - Wire 437 1 10 102 324 Motor Vehicle Theft 18,786 189 140 3 18,454 Robbery 10,867 185 200 0 10,482 Stolen Property Offense 1,238 42 47 2 1,147 Theft - Pocket Picking 490 11 12 0 467 Theft - Purse Snatching 515 12 10 0 493 Theft - Shoplifting 30,976 887 428 5 29,656 Theft from Building 28,681 237 602 39 27,803 Theft from Motor Vehicle 38,456 166 207 8 38,075 Theft of Motor Vehicle Parts 21,180 28 41 2 21,109 Theft - All Other Larceny 48,065 349 482 47 47,187 Crimes Against Society 349 482 47 47,187 Drug/Narcotic Violations 20,513 1,363	· ·		_		-	
Motor Vehicle Theft 18,786 189 140 3 18,454 Robbery 10,867 185 200 0 10,482 Stolen Property Offense 1,238 42 47 2 1,147 Theft - Pocket Picking 490 11 12 0 467 Theft - Purse Snatching 515 12 10 0 493 Theft - Shoplifting 30,976 887 428 5 29,656 Theft from Building 28,681 237 602 39 27,803 Theft from Motor Vehicle 38,456 166 207 8 38,075 Theft of Motor Vehicle Parts 21,180 28 41 2 21,109 Theft - All Other Larceny 48,065 349 482 47 47,187 Crimes Against Society Drug/Narcotic Equipment Violations 20,513 1,363 9,754 6 9,390 Gambling-Betting/Wagering 91 3 5 0				_	-	
Robbery 10,867 185 200 0 10,482 Stolen Property Offense 1,238 42 47 2 1,147 Theft - Pocket Picking 490 11 12 0 467 Theft - Purse Snatching 515 12 10 0 493 Theft - Shoplifting 30,976 887 428 5 29,656 Theft from Building 28,681 237 602 39 27,803 Theft from Coin Machine 1,111 13 15 0 1,083 Theft from Motor Vehicle 38,456 166 207 8 38,075 Theft of Motor Vehicle Parts 21,180 28 41 2 21,109 Theft - All Other Larceny 48,065 349 482 47 47,187 Crimes Against Society Drug/Narcotic Violations 44,278 2,733 23,882 9 17,654 Drug/Narcotic Equipment Violations 20,513 1,363 9,754 6			-		-	
Stolen Property Offense 1,238 42 47 2 1,147 Theft - Pocket Picking 490 11 12 0 467 Theft - Purse Snatching 515 12 10 0 493 Theft - Shoplifting 30,976 887 428 5 29,656 Theft from Building 28,681 237 602 39 27,803 Theft from Coin Machine 1,111 13 15 0 1,083 Theft from Motor Vehicle 38,456 166 207 8 38,075 Theft of Motor Vehicle Parts 21,180 28 41 2 21,109 Theft - All Other Larceny 48,065 349 482 47 47,187 Crimes Against Society Drug/Narcotic Violations 44,278 2,733 23,882 9 17,654 Drug/Narcotic Equipment Violations 20,513 1,363 9,754 6 9,390 Gambling-Betting/Wagering 91 3 5 <		,			_	
Theft - Pocket Picking 490 11 12 0 467 Theft - Purse Snatching 515 12 10 0 493 Theft - Shoplifting 30,976 887 428 5 29,656 Theft from Building 28,681 237 602 39 27,803 Theft from Coin Machine 1,111 13 15 0 1,083 Theft from Motor Vehicle 38,456 166 207 8 38,075 Theft of Motor Vehicle Parts 21,180 28 41 2 21,109 Theft - All Other Larceny 48,065 349 482 47 47,187 Crimes Against Society Drug/Narcotic Violations 44,278 2,733 23,882 9 17,654 Drug/Narcotic Equipment Violations 20,513 1,363 9,754 6 9,390 Gambling-Betting/Wagering 91 3 5 0 83 Gambling-Equipment Violation 168 4 11 <td>,</td> <td></td> <td></td> <td></td> <td>-</td> <td></td>	,				-	
Theft - Purse Snatching 515 12 10 0 493 Theft - Shoplifting 30,976 887 428 5 29,656 Theft from Building 28,681 237 602 39 27,803 Theft from Coin Machine 1,111 13 15 0 1,083 Theft from Motor Vehicle 38,456 166 207 8 38,075 Theft of Motor Vehicle Parts 21,180 28 41 2 21,109 Theft - All Other Larceny 48,065 349 482 47 47,187 Crimes Against Society Drug/Narcotic Violations 44,278 2,733 23,882 9 17,654 Drug/Narcotic Equipment Violations 20,513 1,363 9,754 6 9,390 Gambling-Betting/Wagering 91 3 5 0 83 Gambling-Operating/Promoting 67 2 2 1 62 Gambling-Sports Tampering 1 0 0		-	-			
Theft - Shoplifting 30,976 887 428 5 29,656 Theft from Building 28,681 237 602 39 27,803 Theft from Coin Machine 1,111 13 15 0 1,083 Theft from Motor Vehicle 38,456 166 207 8 38,075 Theft of Motor Vehicle Parts 21,180 28 41 2 21,109 Theft - All Other Larceny 48,065 349 482 47 47,187 Crimes Against Society Drug/Narcotic Violations 44,278 2,733 23,882 9 17,654 Drug/Narcotic Equipment Violations 20,513 1,363 9,754 6 9,390 Gambling-Betting/Wagering 91 3 5 0 83 Gambling-Operating/Promoting 67 2 2 1 62 Gambling-Sports Tampering 1 0 0 0 0 1 Pornography/Obscene Materials 20,4 3 1 61 139 Prostitution 2,459 61 158 2 2,238 Prostitution-Assisting/Promoting 122 5 4 1 112 Weapon Law Violations 6,221 773 826 4 4,618	_				-	
Theft from Building 28,681 237 602 39 27,803 Theft from Coin Machine 1,111 13 15 0 1,083 Theft from Motor Vehicle 38,456 166 207 8 38,075 Theft of Motor Vehicle Parts 21,180 28 41 2 21,109 Theft - All Other Larceny 48,065 349 482 47 47,187 Crimes Against Society Drug/Narcotic Violations 44,278 2,733 23,882 9 17,654 Drug/Narcotic Equipment Violations 20,513 1,363 9,754 6 9,390 Gambling-Betting/Wagering 91 3 5 0 83 Gambling-Operating/Promoting 67 2 2 1 62 Gambling-Sports Tampering 1 0 0 0 1 Pornography/Obscene Materials 204 3 1 61 139 Prostitution-Assisting/Promoting 122 5 4	ĕ			_	-	
Theft from Coin Machine 1,111 13 15 0 1,083 Theft from Motor Vehicle 38,456 166 207 8 38,075 Theft of Motor Vehicle Parts 21,180 28 41 2 21,109 Theft - All Other Larceny 48,065 349 482 47 47,187 Crimes Against Society Drug/Narcotic Violations 44,278 2,733 23,882 9 17,654 Drug/Narcotic Equipment Violations 20,513 1,363 9,754 6 9,390 Gambling-Betting/Wagering 91 3 5 0 83 Gambling-Operating/Promoting 67 2 2 1 62 Gambling-Sports Tampering 1 0 0 0 1 Gambling-Sports Tampering 1 0 0 0 1 Pornography/Obscene Materials 204 3 1 61 139 Prostitution-Assisting/Promoting 122 5 4 1 <td></td> <td>*</td> <td></td> <td></td> <td>-</td> <td></td>		*			-	
Theft from Motor Vehicle 38,456 166 207 8 38,075 Theft of Motor Vehicle Parts 21,180 28 41 2 21,109 Theft - All Other Larceny 48,065 349 482 47 47,187 Crimes Against Society Drug/Narcotic Violations 20,513 2,733 23,882 9 17,654 Drug/Narcotic Equipment Violations 20,513 1,363 9,754 6 9,390 Gambling-Betting/Wagering 91 3 5 0 83 Gambling-Operating/Promoting 67 2 2 1 62 Gambling-Equipment Violation 168 4 11 1 152 Gambling-Sports Tampering 1 0 0 0 1 Pornography/Obscene Materials 204 3 1 61 139 Prostitution 2,459 61 158 2 2,238 Prostitution-Assisting/Promoting 122 5 4	_	,				
Theft of Motor Vehicle Parts 21,180 28 41 2 21,109 Theft - All Other Larceny 48,065 349 482 47 47,187 Crimes Against Society Drug/Narcotic Violations 20,513 2,733 23,882 9 17,654 Drug/Narcotic Equipment Violations 20,513 1,363 9,754 6 9,390 Gambling-Betting/Wagering 91 3 5 0 83 Gambling-Operating/Promoting 67 2 2 1 62 Gambling-Equipment Violation 168 4 11 1 152 Gambling-Sports Tampering 1 0 0 0 1 Pornography/Obscene Materials 204 3 1 61 139 Prostitution 2,459 61 158 2 2,238 Prostitution-Assisting/Promoting 122 5 4 1 112 Weapon Law Violations 6,221 773 826 4<			_	_	-	
Theft - All Other Larceny 48,065 349 482 47 47,187 Crimes Against Society Drug/Narcotic Violations 44,278 2,733 23,882 9 17,654 Drug/Narcotic Equipment Violations 20,513 1,363 9,754 6 9,390 Gambling-Betting/Wagering 91 3 5 0 83 Gambling-Operating/Promoting 67 2 2 1 62 Gambling-Equipment Violation 168 4 11 1 152 Gambling-Sports Tampering 1 0 0 0 1 Pornography/Obscene Materials 204 3 1 61 139 Prostitution 2,459 61 158 2 2,238 Prostitution-Assisting/Promoting 122 5 4 1 112 Weapon Law Violations 6,221 773 826 4 4,618						
Crimes Against Society Drug/Narcotic Violations 44,278 2,733 23,882 9 17,654 Drug/Narcotic Equipment Violations 20,513 1,363 9,754 6 9,390 Gambling-Betting/Wagering 91 3 5 0 83 Gambling-Operating/Promoting 67 2 2 1 62 Gambling-Equipment Violation 168 4 11 1 152 Gambling-Sports Tampering 1 0 0 0 1 Pornography/Obscene Materials 204 3 1 61 139 Prostitution 2,459 61 158 2 2,238 Prostitution-Assisting/Promoting 122 5 4 1 112 Weapon Law Violations 6,221 773 826 4 4,618						
Drug/Narcotic Violations 44,278 2,733 23,882 9 17,654 Drug/Narcotic Equipment Violations 20,513 1,363 9,754 6 9,390 Gambling-Betting/Wagering 91 3 5 0 83 Gambling-Operating/Promoting 67 2 2 1 62 Gambling-Equipment Violation 168 4 11 1 152 Gambling-Sports Tampering 1 0 0 0 1 Pornography/Obscene Materials 204 3 1 61 139 Prostitution 2,459 61 158 2 2,238 Prostitution-Assisting/Promoting 122 5 4 1 112 Weapon Law Violations 6,221 773 826 4 4,618	j	46,003	347	402	47	47,107
Drug/Narcotic Equipment Violations 20,513 1,363 9,754 6 9,390 Gambling-Betting/Wagering 91 3 5 0 83 Gambling-Operating/Promoting 67 2 2 1 62 Gambling-Equipment Violation 168 4 11 1 152 Gambling-Sports Tampering 1 0 0 0 1 Pornography/Obscene Materials 204 3 1 61 139 Prostitution 2,459 61 158 2 2,238 Prostitution-Assisting/Promoting 122 5 4 1 112 Weapon Law Violations 6,221 773 826 4 4,618		44 278	2 733	23 882	0	17 65/
Gambling-Betting/Wagering 91 3 5 0 83 Gambling-Operating/Promoting 67 2 2 1 62 Gambling-Equipment Violation 168 4 11 1 152 Gambling-Sports Tampering 1 0 0 0 1 Pornography/Obscene Materials 204 3 1 61 139 Prostitution 2,459 61 158 2 2,238 Prostitution-Assisting/Promoting 122 5 4 1 112 Weapon Law Violations 6,221 773 826 4 4,618						
Gambling-Operating/Promoting 67 2 2 1 62 Gambling-Equipment Violation 168 4 11 1 152 Gambling-Sports Tampering 1 0 0 0 1 Pornography/Obscene Materials 204 3 1 61 139 Prostitution 2,459 61 158 2 2,238 Prostitution-Assisting/Promoting 122 5 4 1 112 Weapon Law Violations 6,221 773 826 4 4,618						
Gambling-Equipment Violation 168 4 11 1 152 Gambling-Sports Tampering 1 0 0 0 1 Pornography/Obscene Materials 204 3 1 61 139 Prostitution 2,459 61 158 2 2,238 Prostitution-Assisting/Promoting 122 5 4 1 112 Weapon Law Violations 6,221 773 826 4 4,618						
Gambling-Sports Tampering 1 0 0 0 1 Pornography/Obscene Materials 204 3 1 61 139 Prostitution 2,459 61 158 2 2,238 Prostitution-Assisting/Promoting 122 5 4 1 112 Weapon Law Violations 6,221 773 826 4 4,618						
Pornography/Obscene Materials 204 3 1 61 139 Prostitution 2,459 61 158 2 2,238 Prostitution-Assisting/Promoting 122 5 4 1 112 Weapon Law Violations 6,221 773 826 4 4,618						_
Prostitution 2,459 61 158 2 2,238 Prostitution-Assisting/Promoting 122 5 4 1 112 Weapon Law Violations 6,221 773 826 4 4,618		-			-	· ·
Prostitution-Assisting/Promoting 122 5 4 1 112 Weapon Law Violations 6,221 773 826 4 4,618	9 1 3					
Weapon Law Violations 6,221 773 826 4 4,618						
					-	
Total Group A Offenses 601,308 26,206 42,884 1,193 531,025	Total Group A Offenses	601,308	26,206		1,193	531,025

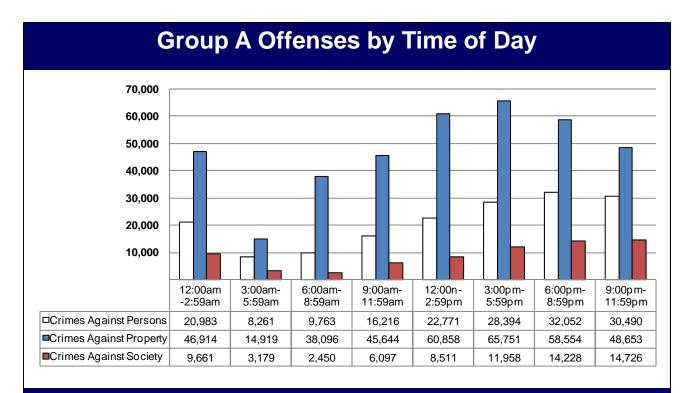
Note: More than one category may be chosen for each offense so number will not equal the total offense counts.



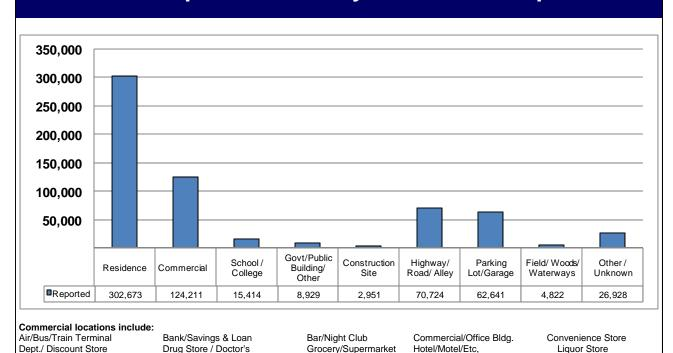
	Offen	ses	by 7	Time	of L	Day			
		12 AM -	3 AM -	6 A M -	9 A M -	12 PM -	3 PM -	6 PM -	9 PM -
	Total	3 A M	6 A M	9 A M	12 P M	3 P M	6 P M	9 P M	12 A M
Crimes Against Persons									
Murder	408	83	46	26	37	28	56	62	70
Negligent Manslaughter	19	3	0	3	2	1	1	2	7
Kidnapping/Abduction	1,228	159	78	96	135	169	167	207	217
Forcible Rape	2,072	470	224	151	196	233	209	259	330
Forcible Sodomy	465	100	28	43	49	74	68	48	55
Sexual Assault w/Object	310	77	14	22	30	48	38	40	41
Forcible Fondling	2,296	366	86	235	309	413	344	279	264
Incest	40	13	0	2	9	5	6	2	3
Statutory Rape	654	156	26	48	69	101	85	90	79
Aggravated Assault	31,683	4,600	1,902	1,423	2,343	3,787	5,141	6,014	6,473
Simple Assault	95,359	12,032	4,913	5,239	8,852	12,294	15,670	18,418	17,941
Intimidation	32,699	2,741	887	2,300	3,971	5,327	6,319	6,373	4,781
Stalking	1,697	183	57	175	214	291	290	258	229
Crimes Against Property									
Arson	1,268	259	153	91	108	131	115	171	240
Bribery	23	4	1	3	0	4	5	2	4
Burglary	64,430	6,378	3,174	9,855	8,950	9,708	10,816	8,901	6,648
Counterfeiting/Forgery	11,420	1,650	143	1,326	1,856	2,666	1,993	1,185	601
Destruction/Damage/Vandalism	73,303	10,734	3,826	6,616	7,223	8,823	11,182	12,161	12,738
Embezzlement	3,316	382	46	467	532	639	616	346	288
Extortion/Blackmail	90	8	1	7	24	22	9	7	12
Fraud - False Pretenses	10,846	1,510	154	1,235	1,798	2,634	1,963	1,054	498
Fraud - Credit Card/ATM	7,563	1,961	146	782	939	1,498	1,234	636	367
Fraud - Impersonation	6,738	1,389	138	737	942	1,354	1,011	644	523
Fraud - Welfare	100	3	0	51	9	15	14	6	2
Fraud - Wire	436	60	2	69	74	99	57	58	17
Motor Vehicle Theft	18,747	2,626	1,165	1,934	1,976	2,243	2,500	2,952	3,351
Robbery	10,827	1,724	876	467	713	1,015	1,263	2,002	2,767
Stolen Property Offense	1,226	175	63	69	174	207	206	182	150
Theft - Pocket Picking	486	48	22	29	62	93	78	80	74
Theft - Purse Snatching	509	40	28	24	54	102	102	94	65
Theft - Shoplifting	30,896	1,653	666	759	2,930	6,695	8,815	6,832	2,546
Theft from Building	28,602	3,111	666	2,966	4,381	6,021	5,213	3,733	2,511
Theft from Coin Machine	1,096	172	63	122	109	134	184	142	170
Theft from Motor Vehicle	38,407	4,789	1,617	3,220	4,061	4,977	5,645	6,945	7,153
Theft of Motor Vehicle Parts	21,164	3,202	760	2,378	2,036	2,838	3,205	3,407	3,338
Theft - All Other Larceny	47,896	5,036	1,209	4,889	6,693	8,940	9,525	7,014	4,590
Crimes Against Society	11/070	0,000	1/207	1,007	0/0/0	0/110	7/020	7/011	17070
Drug/Narcotic Violations	42,126	5,432	1,690	1,360	3,586	5,175	7,433	8,782	8,668
Drug/Narcotic Equipment Violations	19,512	2,973	1,018	618	1,688	2,172	3,141	3,711	4,191
Gambling-Betting/Wagering	89	2,773	1,010	4	7	6	37	21	11
Gambling-Operating/Promoting	67	2	0	0	8	13	27	14	3
Gambling-Equipment Violation	168	7	2	6	33	32	43	28	17
Gambling-Sports Tampering	1	0	0	0	0	0	1	0	0
Pornography/Obscene Materials	203	32	3	12	33	38	35	37	13
Prostitution	2,438	287	103	125	228	367	326	492	510
Prostitution-Assisting/Promoting	120	7	7	6	4	15	38	23	20
Weapon Law Violations	6,086	919	355	319	510	693	877	1,120	1,293
Total Group A Offenses	619,129	77,558	26,359	50,309	67,957	92,140	106,103	1,120	93,869

Note: In this table, Crimes Against Persons is the count of Incidents, not Victim. Motor Vehicle Theft is the number of incidents with vehicles stolen, not the count of actual vehicles. A total of 336 incidents did not have an incident time.





Group A Offenses by Location Group



Restaurant

Public Buildings / Other locations include:

Rental Storage Facility

Church/Synagogue/Temple Government/Public Buildings

Office/Hospital

Jail Prison

Services/Gas Station



Crime in Tennessee 2008

Specialty Store (TV,Fur,etc)

	Of	fense	Loca	tion			
	Grand	Transport.	Financial		Religious	Office	Construction
	Total	Terminal	Institution	Bar	Facility	Building	Site
Crimes Against Persons							
Murder	408	0	1	8	4	2	0
Negligent Manslaughter	19	0	0	0	0	0	0
Kidnapping/Abduction	1,231	5	4	4	6	4	1
Forcible Rape	2,079	0	2	5	4	7	0
Forcible Sodomy	466	0	0	0	4	4	0
Sexual Assault w/Object	311	1	0	2	0	6	0
Forcible Fondling	2,300	12	1	22	13	18	5
Incest	41	0	0	0	0	0	0
Statutory Rape	660	0	0	0	0	0	1
Aggravated Assault	31,684	22	20	775	38	123	35
Simple Assault	95,365	193	66	1,790	161	558	44
Intimidation	32,709	33	67	120	60	618	25
Stalking	1,698	4	3	5	7	34	0
Crimes Against Property							
Arson	1,268	0	1	11	9	32	10
Bribery	23	0	0	0	1	1	1
Burglary	64,470	12	46	220	669	2,478	632
Counterfeiting/Forgery	11,460	3	1,926	79	12	266	2
Destruction/Damage/Vandalism	73,330	56	90	486	795	2,234	455
Embezzlement	3,320	1	49	12	5	373	17
Extortion/Blackmail	90	0	2	1	0	3	0
Fraud - False Pretenses	10,874	8	1,474	59	18	361	3
Fraud - Credit Card/ATM	7,586	7	868	50	8	138	3
Fraud - Impersonation	6,742	5	433	36	4	136	5
Fraud - Welfare	100	0	0	0	0	0	0
Fraud - Wire	437	1	52	0	1	8	0
Motor Vehicle Theft	18,757	2	13	114	36	381	57
Robbery	10,828	21	134	98	19	84	15
Stolen Property Offense	1,227	0	6	3	4	9	10
Theft - Pocket Picking	486	3	2	37	0	13	2
Theft - Purse Snatching	509	2	1	14	1	12	0
Theft - Shoplifting	30,897	10	5	11	2	174	17
Theft from Building	28,617	104	84	546	243	1,337	236
Theft from Coin Machine	1,099	1	3	2	2	155	4
Theft from Motor Vehicle	38,422	26	26	264	216	464	87
Theft of Motor Vehicle Parts	21,175	9	17	42	106	447	29
Theft - All Other Larceny	47,960	111	282	329	360	1,577	1,230
Crimes Against Society Drug/Narcotic Violations	42 120	4.4	20	202	24	121	12
Drug/Narcotic Equipment Violations	42,130 19,514	44 15	20	203 44	36 26	48	13 9
Gambling-Betting/Wagering	19,514	0	6				
Gambling-Betting/Wagering Gambling-Operating/Promoting	67	0	0	4 19	0	1 2	0
Gambling-Operating/Promoting Gambling-Equipment Violation	168	1	0	19	0	2	0
Gambling-Equipment violation Gambling-Sports Tampering	100	0	0	0	0	0	0
Pornography/Obscene Materials	204	0	0	0	0	3	0
Prostitution	2,438	0	1	0	2	1	2
Prostitution-Assisting/Promoting	120	0	0	0	0	1	0
Weapon Law Violations	6,086	59	0	73	6	21	
Total Group A Offenses	619,465	771	5,705	5,502	2,878	12,257	2,951

Continued on next page.



	Offe	ense Lo	catio	n		
	Convenience Store	Department Store	Medical Facility	Field/ Woods	Government Building	Grocery/ Supermarket
Crimes Against Persons					J	
Murder	5	0	1	14	1	3
Negligent Manslaughter	1	0	0	0	0	0
Kidnapping/Abduction	28	6	7	3	9	2
Forcible Rape	2	3	8	65	4	0
Forcible Sodomy	0	1	2	8	2	0
Sexual Assault w/Object	1	1	0	4	2	0
Forcible Fondling	23	12	28	20	22	15
Incest	0	0	0	0	0	0
Statutory Rape	0	0	1	16	1	0
Aggravated Assault	401	201	92	262	71	138
Simple Assault	956	785	555	403	514	378
Intimidation	473	344	260	76	333	161
Stalking	14	49	12	0	15	13
Crimes Against Property						
Arson	11	10	1	76	20	3
Bribery	1	0	0	0	2	0
Burglary	794	402	358	73	347	208
Counterfeiting/Forgery	1,342	1,020	1,098	6	134	1,128
Destruction/Damage/Vandalism	765	526	317	788	726	283
Embezzlement	316	752	75	1	19	149
Extortion/Blackmail	1	0	1	0	2	0
Fraud - False Pretenses	821	779	1,212	6	76	814
Fraud - Credit Card/ATM	1,071	845	91	2	43	238
Fraud - Impersonation	119	359	257	13	60	111
Fraud - Welfare	0	0	61	0	4	5
Fraud - Wire	1	13	54	0	0	3
Motor Vehicle Theft	239	99	56	167	35	75 147
Robbery	710	169	103	85	22	147
Stolen Property Offense	17	25	8	11	6	9
Theft - Pocket Picking	26 19	50 39	7 9	3	9	27
Theft - Purse Snatching			-	0 2	2 21	35
Theft - Shoplifting Theft from Building	4,544 603	17,064	566 930	38	676	4,316 479
Theft from Coin Machine	54	1,063 42	23	0	22	87
Theft from Motor Vehicle						191
Theft of Motor Vehicle Parts	344 72	299 114	164 51	146 96	129	65
Theft - All Other Larceny	2,455	800	335	1,072	392	448
Crimes Against Society	2, 100	000	000	1,012	072	110
Drug/Narcotic Violations	545	463	375	398	362	178
Drug/Narcotic Equipment Violations		238	127	161	101	100
Gambling-Betting/Wagering	9	0	0	2	0	1
Gambling-Operating/Promoting	5	0	0	1	1	1
Gambling-Equipment Violation	23	0	0	2	0	1
Gambling-Sports Tampering	0	0	0	0	0	0
Pornography/Obscene Materials	1	0	2	0	2	0
Prostitution	6	0	0	1	2	7
Prostitution-Assisting/Promoting	1	0	0	0	0	0
Weapon Law Violations	61	39	13	33	37	22
Total Group A Offenses	7,817	26,612	7,260	4,054	4,286	9,841

Continued on next page.



	Offens	se Lo	ocatio	n		
	Highway/		Jail/		Liquor	Parking Lot
	Road/Alley	Hotel	Prison	Waterway	Store	Garage
Crimes Against Persons						
Murder	68	4	1	1	1	35
Negligent Manslaughter	0	0	0	0	0	0
Kidnapping/Abduction	150	36	3	0	1	94
Forcible Rape	110	88	3	10	0	86
Forcible Sodomy	21	10	12	0	0	11
Sexual Assault w/Object	13	5	4	1	0	9
Forcible Fondling	116	35	22	7	4	50
Incest	0	0	0	0	0	0
Statutory Rape	27	30	4	0	0	13
Aggravated Assault	5,987	301	108	19	7	2,697
Simple Assault	8,027	1,105	576	61	32	5,643
Intimidation	1,892	233	56	11	23	1,071
Stalking	183	12	0	0	0	66
Crimes Against Property						
Arson	62	6	12	1	0	87
Bribery	8	0	1	0	0	2
Burglary	79	987	1	27	69	450
Counterfeiting/Forgery	690	43	17	2	160	115
Destruction/Damage/Vandalism	5,086	910	195	79	51	10,842
Embezzlement	5	54	3	0	7	12
Extortion/Blackmail	5	2	0	0	0	3
Fraud - False Pretenses	283	99	5	0	40	216
Fraud - Credit Card/ATM	12	79	2	0	20	41
Fraud - Impersonation	1,181	45	32	10	5	219
Fraud - Welfare	2	0	0	0	0	0
Fraud - Wire	0	0	1	0	0	0
Motor Vehicle Theft	1,679	205	1	21	11	4,261
Robbery	2,458	228	1	1	33	2,109
Stolen Property Offense	531	18	4	2	1	126
Theft - Pocket Picking	41	13	2	0	0	31
Theft - Purse Snatching	92	6	0	0	3	139
Theft - Shoplifting	56	1	2	0	179	66
Theft from Building	39	760	13	2	14	172
Theft from Coin Machine	3	136	1	1	1	106
Theft from Motor Vehicle	2,776	678	9	57	3	15,977
Theft of Motor Vehicle Parts	1,084	146	0	40	3	8,331
Theft - All Other Larceny Crimes Against Society	1,268	520	17	249	27	2,806
Drug/Narcotic Violations	21,136	645	558	101	30	4,221
Drug/Narcotic Equipment Violations	10,690	388	80	59	11	1,744
Gambling-Betting/Wagering	18	0	0	0	0	3
Gambling-Detting/Wagering Gambling-Operating/Promoting	9	0	0	0	0	1
Gambling-Equipment Violation	56	1	0	0	1	7
Gambling-Sports Tampering	1	0	0	0	0	0
Pornography/Obscene Materials	5	0	0	0	0	1
Prostitution	1,807	352	2	0	2	118
Prostitution-Assisting/Promoting	83	16	0	0	0	9
Weapon Law Violations	2,885	67	17	6	3	651
Total Group A Offenses	70,724	8,264	1,765	768	742	62,641

Continued on next page.



	Offe	ense L	ocatio	n			
	Rental Storage		.	School		Specialty	
Crimes Against Persons	Facility	Residence	Restaurant	or College	Station	Store	Other
Murder	0	232	3	3	2	2	17
Negligent Manslaughter	0	18	0	0	0	0	0
Kidnapping/Abduction	2	749	17	19	12	7	62
Forcible Rape	2	1,504	8	31	2	3	131
Forcible Sodomy	0	338	2	12	1	0	38
Sexual Assault w/Object	0	223	4	12	0	1	22
Forcible Fondling	0	1,432	46	252	8	17	119
Incest	0	35	0	0	0	0	6
Statutory Rape	0	472	0	14	2	2	77
Aggravated Assault	23	18,616	245	396	172	85	840
Simple Assault	57	64,760	1,044	4,654	388	357	2,223
Intimidation	38	23,341	620	1,020	188	308	1,334
Stalking	1	1,109	36	28	9	17	81
Crimes Against Property		1,109	30	20	7	1 /	01
Arson	5	763	9	30	3	14	91
Bribery	0	6	0	0	0	0	0
Burglary	1,060	49,624	858	706	343	1,591	2,431
Counterfeiting/Forgery	2	1,036	632	82	357	508	798
Destruction/Damage/Vandalism	353	41,574	776	1,560	369	1,060	2,901
Embezzlement	8	85	556	18	115	398	289
Extortion/Blackmail	0	55	3	2	1	3	6
Fraud - False Pretenses	27	2,103	587	48	260	689	886
Fraud - Credit Card/ATM	9	1,188	422	37	577	272	1,562
Fraud - Impersonation	6	2,038	44	22	66	127	1,408
Fraud - Welfare	0	23	0	0	0	0	5
Fraud - Wire	0	161	2	1	1	8	130
Motor Vehicle Theft	64	9,887	124	75	221	260	671
Robbery	4	2,994	410	68	314	222	379
Stolen Property Offense	2	290	4	12	15	51	63
Theft - Pocket Picking	1	104	20	37	9	10	39
Theft - Purse Snatching	1	77	12	5	8	9	23
Theft - Shoplifting	7	67	59	23	1,266	2,070	369
Theft from Building	161	14,869	1,188	2,514	223	801	1,513
Theft from Coin Machine	1	42	16	49	46	88	214
Theft from Motor Vehicle	63	13,518	514	334	393	209	1,532
Theft of Motor Vehicle Parts	66	8,580	96	150	162	280	1,127
Theft - All Other Larceny	211	24,987	879	943	1,906	875	3,877
Crimes Against Society							
Drug/Narcotic Violations	18	9,637	229	1,437	226	129	976
Drug/Narcotic Equipment Violations	11	4,519	72	303	99	41	402
Gambling-Betting/Wagering	0	30	1	6	0	1	13
Gambling-Operating/Promoting	0	10	7	0	1	3	7
Gambling-Equipment Violation	0	39	5	3	3	1	9
Gambling-Sports Tampering	0	0	0	0	0	0	0
Pornography/Obscene Materials	0	127	0	18	0	6	39
Prostitution	1	45	1	3	17	1	67
Prostitution-Assisting/Promoting	0	6	0	0	1	0	3
Weapon Law Violations	2	1,360	31	487	31	31	148
Total Group A Offenses	2,206	302,673	9,582	15,414	7,817	10,557	26,928



STATEWIDE REPORTS

ARRESTEES

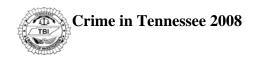
2008



	Arre.	stee	Sex	and I	Race	,		
				African		Native		
	Total	Male	Female	American	Asian	American	Unknown	White
Crimes Against Persons								
Murder	327	299	28	201	2	2	3	119
Negligent Manslaughter	16	11	5	9	0	0	0	7
Kidnapping/Abduction	454	395	59	206	2	0	4	242
Forcible Rape	416	409	7	152	1	0	2	261
Forcible Sodomy	68	62	6	21	0	0	0	47
Sexual Assault w/Object	57	54	3	12	0	0	4	41
Forcible Fondling	412	393	19	106	1	3	2	300
Incest	10	8	2	3	0	0	0	7
Statutory Rape	247	218	29	60	1	1	2	183
Aggravated Assault	11,609	8,863	2,746	4,633	37	17	67	6,855
Simple Assault	33,557	24,277	9,280	12,828	101	39	160	20,429
Intimidation	2,753	2,123	630	742	2	2	13	1,994
Stalking	239	197	42	52	1	0	0	186
Crimes Against Property								
Arson	308	257	51	62	0	0	0	246
Bribery	13	12	1	2	1	0	1	9
Burglary	7,254	6,396	858	2,744	13	12	38	4,447
Counterfeiting/Forgery	3,121	1,879	1,242	1,111	13	7	28	1,962
Destruction/Damage/Vandalism	5,047	3,982	1,065	1,566	12	8	40	3,421
Embezzlement	1,066	467	599	318	3	1	2	742
Extortion/Blackmail	14	10	4	6	0	0	0	8
Fraud - False Pretenses	1,551	942	609	264	6	1	12	1,268
Fraud - Credit Card/ATM	692	357	335	117	0	2	4	569
Fraud - Impersonation	1,799	1,268	531	649	5	3	54	1,088
Fraud - Welfare	63	21	42	2	0	1	2	58
Fraud - Wire	18	7	11	1	1	0	1	15
Motor Vehicle Theft	2,629	2,184	445	1,055	2	6	12	1,554
Robbery	2,935	2,573	362	1,973	6	5	9	942
Stolen Property Offense	900	697	203	387	6	0	6	501
Theft - Pocket Picking	105	61	44	57	0	0	0	48
Theft - Purse Snatching	61	40	21	20	0	0	0	41
Theft - Shoplifting	21,836	9,650	12,186	7,810	71	28	117	13,810
Theft from Building	3,238	2,140	1,098	758	5	3	13	2,459
Theft from Coin Machine	152	130	22	35	0	0	0	117
Theft from Motor Vehicle Theft of Motor Vehicle Parts	1,912	1,680	232	588	5	2	15	1,302
Theft - All Other Larceny	764 4,576	663 3,441	101 1,135	181 1,251	3 9	0 7	3 19	577 3,290
Crimes Against Society	4,370	3,441	1,133	1,231	9	7	19	3,290
Drug/Narcotic Violations	38,807	30,449	8,358	15,231	58	31	219	23,268
Drug/Narcotic Equipment Violations	7,557	5,135	2,422	2,312	8	9	33	5,195
Gambling-Betting/Wagering	244	228	16	198	0	0	0	46
Gambling-Detting/Wagering Gambling-Operating/Promoting	44	33	11	29	2			13
Gambling-Operating/Promoting Gambling-Equipment Violation	71	33 61	10	60	0	0	2	9
Gambling-Equipment violation Gambling-Sports Tampering	0	0	0	0	0	0	0	0
Pornography/Obscene Materials	67	60	7	8	0	0		59
Prostitution	2,066	596	1,470	1,006	4	3	0 0	1,053
	2,066 56	596 45		34	0	0		
Prostitution-Assisting/Promoting Weapon Law Violations	3,512		11 200		9		0 24	22
Total Group A Offenses	162,643	3,223 115,996	289 46,647	1,960 60,820	390	4 197	911	1,515 100,325



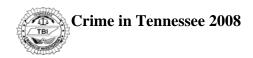
Arrestee Age										
	Total	Under 18	18-24	25-34	35-44	45-54	55-64	Over 64	Unknown	
Crimes Against Persons					_					
Murder	327	17	144	76	52	26	11	1	0	
Negligent Manslaughter	16	1	4	6	3	1	0	1	0	
Kidnapping/Abduction	454	19	136	141	101	45	12	0	0	
Forcible Rape	416	68	115	92	83	43	9	6	0	
Forcible Sodomy	68	36	5	13	3	10	1	0	0	
Sexual Assault w/Object	57	20	11	6	12	4	3	1	0	
Forcible Fondling	412	112	60	71	66	58	25	20	0	
Incest	10	4	1	1	3	0	1	0	0	
Statutory Rape	247	3	139	81	20	4	0	0	0	
Aggravated Assault	11,609	1,130	2,943	3,018	2,346	1,520	496	156	0	
Simple Assault	33,557	5,667	7,499	9,030	6,506	3,731	898	224	2	
Intimidation	2,753	327	631	709	616	348	96	26	0	
Stalking	239	3	50	68	63	35	13	7	0	
Crimes Against Property										
Arson	308	85	83	58	37	38	4	3	0	
Bribery	13	0	5	4	1	1	2	0	0	
Burglary	7,254	1,516	2,554	1,671	910	510	81	12	0	
Counterfeiting/Forgery	3,121	96	901	1,169	610	283	54	8	0	
Destruction/Damage/Vandalism	5,047	1,531	1,611	954	559	309	56	26	1	
Embezzlement	1,066	46	429	323	167	75	19	7	0	
Extortion/Blackmail	14	3	2	7	1	0	1	0	0	
Fraud - False Pretenses	1,551	41	353	568	363	159	58	9	0	
Fraud - Credit Card/ATM	692	122	246	184	97	38	4	1	0	
Fraud - Impersonation	1,799	113	583	616	343	122	19	2	1	
Fraud - Welfare	63	0	14	18	14	14	3	0	0	
Fraud - Wire	18	0	3	7	3	5	0	0	0	
Motor Vehicle Theft	2,629	475	750	699	458	202	36	9	0	
Robbery	2,935	549	1,162	671	346	174	28	5	0	
Stolen Property Offense	900	58	267	266	173	109	24	3	0	
Theft - Pocket Picking	105	20	30	26	15	12	1	1	0	
Theft - Purse Snatching	61	10	22	20	6	0	3	0	0	
Theft - Shoplifting	21,836	3,879	6,751	4,926	3,454	2,123	607	96	0	
Theft from Building	3,238	528	979	911	510	252	52	6	0	
Theft from Coin Machine	152	14	55	49	15	18	1	0	0	
Theft from Motor Vehicle	1,912	336	739	443	246	135	10	3	0	
Theft of Motor Vehicle Parts	764	67	315	221	101	55	4	1	0	
Theft - All Other Larceny	4,576	554	1,215	1,220	959	484	116	28	0	
Crimes Against Society										
Drug/Narcotic Violations	38,807	3,262	14,018	11,251	5,945	3,512	693	121	5	
Drug/Narcotic Equipment Violations	7,557	301	1,793	1,804	1,998	1,415	224	22	0	
Gambling-Betting/Wagering	244	47	73	45	32	20	22	5	0	
Gambling-Operating/Promoting	44	2	11	3	3	11	9	5	0	
Gambling-Equipment Violation	71	5	16	7	13	11	12	7	0	
Gambling-Sports Tampering	0	0	0	0	0	0	0	0	0	
Pornography/Obscene Materials	67	4	23	16	10	8	6	0	0	
Prostitution	2,066	25	443	641	577	308	55	17	0	
Prostitution-Assisting/Promoting	56	1	6	19	16	11	2	1	0	
Weapon Law Violations	3,512	668	1,243	742	446	275	100	37	1	
Total Group A Offenses	162,643	21,765	48,433	42,871	28,302	16,514	3,871	877	10	



Arrestee Sex and Race - Juvenile										
		Sex Race								
				African		Native				
Cuines Ausinet Deven	Total	Male	Female	American	Asian	American	Unknown	White		
Crimes Against Persons				1.0			_			
Murder	17	17	0	13	0	0	0	4		
Negligent Manslaughter	1	1	0	1	0	0	0	0		
Kidnapping/Abduction	19	14	5	14	1	0	0	4		
Forcible Rape	68	67	1	34	0	0	0	34		
Forcible Sodomy	36	35	1	10	0	0	0	26		
Sexual Assault w/Object	20	19	1	6	0	0	1	13		
Forcible Fondling	112	106	6	36	0	0	0	76		
Incest	4	2	2	2	0	0	0	2		
Statutory Rape	3	3	0	1	0	0	0	2		
Aggravated Assault	1,130	853	277	588	1	0	5	536		
Simple Assault	5,667	3,422	2,245	3,465	15	7	18	2,162		
Intimidation	327	239	88	150	1	0	0	176		
Stalking	327	1	2	130	0	0		2		
Crimes Against Property	3	'	2		Ü	Ü	Ü	2		
	85	72	13	24	0	0	0	61		
Arson Bribery	0	0	0	0	0	0		0		
,	-	-	i -	_			0			
Burglary	1,516	1,406	110	868	5	1	8	634		
Counterfeiting/Forgery	96	65	31	57	0	0	2	37		
Destruction/Damage/Vandalism	1,531	1,228	303	545	2	1	16	967		
Embezzlement	46	24	22	22	0	0	0	24		
Extortion/Blackmail	3	3	0	2	0	0	0	1		
Fraud - False Pretenses	41	23	18	12	0	0	0	29		
Fraud - Credit Card/ATM	122	61	61	10	0	0	0	111		
Fraud - Impersonation	113	79	34	44	0	0	2	67		
Fraud - Welfare	0	0	0	0	0	0	0	0		
Fraud - Wire	0	0	0	0	0	0	0	0		
Motor Vehicle Theft	475	400	75	247	0	2	4	222		
Robbery	549	515	34	491	1	0	0	57		
Stolen Property Offense	58	48	10	26	1	0	3	28		
Theft - Pocket Picking	20	11	9	12	0	0		8		
Theft - Purse Snatching	10	5	5	7	0	0		3		
Theft - Shoplifting	3,879	1,496	2,383	1,727	16	5	33	2,098		
Theft from Building	528	374	154	223	10	0	1	303		
o o										
Theft from Coin Machine	14	14	0	1	0	0	0	13		
Theft from Motor Vehicle	336	319	17	106	0	0	3	227		
Theft of Motor Vehicle Parts	67	64	3	12	1	0	0	54		
Theft - All Other Larceny	554	457	97	241	1	4	4	305		
Crimes Against Society					- 10	l -		1 0 5 0		
Drug/Narcotic Violations	3,262	2,733	529	1,278	10	1	21	1,952		
Drug/Narcotic Equipment Violations	301	247	54	29	0	1	6	265		
Gambling-Betting/Wagering	47	45	2	47	0	0	0	0		
Gambling-Operating/Promoting	2	2	0	2	0	0	0	0		
Gambling-Equipment Violation	5	5	0	5	0	0	0	0		
Gambling-Sports Tampering	0	0	0	0	0	0	0	0		
Pornography/Obscene Materials	4	4	0	1	0	0	0	3		
Prostitution	25	3	22	20	0	1	0	4		
Prostitution-Assisting/Promoting	1	1	0	0	0	0	0	1		
Weapon Law Violations	668	567	101	402	3	1	3	259		
Total Group A Offenses	21,765	15,050	6,715	10,782	59	24	130	10,770		



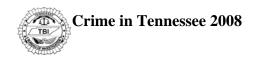
Arre	ctaa	Race	_ /\/	lala		
AIIC	3166	Nacc	- ///	Race		
					1	
	Total	African American	Asian	Native American	Unknown	White
Crimes Against Persons	Total	American	Asian	American	OTIKTIOWIT	Wille
Murder	299	187	2	2	3	105
Negligent Manslaughter	11	7	0	0	0	4
Kidnapping/Abduction	395	, 182	2	0	2	209
Forcible Rape	409	150	1	0	2	256
Forcible Sodomy	62	21	0	0	0	41
Sexual Assault w/Object	54	11	0	0	4	39
Forcible Fondling	393	102	1	3	2	285
Incest	8	2	0	0	0	6
Statutory Rape	218	57	1	1	2	157
Aggravated Assault	8,863	3,282	32	14	54	5,481
Simple Assault	24,277	9,188	72	30	129	14,858
Intimidation	2,123	572	2	2	127	1,536
Stalking	197	44	0	0	0	1,536
Crimes Against Property	177	44	U	0	U	100
Arson	257	52	0	0	0	205
Bribery	12	2	1	0	1	8
Burglary	6,396	2,554	12	12	32	3,786
Counterfeiting/Forgery	1,879	750	8	7	25	1,089
Destruction/Damage/Vandalism	3,982	1,143	11	7	34	2,787
Embezzlement	3,962 467	1,143	1	1	1	324
Extortion/Blackmail	10	5	0	0	0	324 5
Fraud - False Pretenses	942	170	6	1	11	754
Fraud - Faise Pretenses Fraud - Credit Card/ATM	357	64	0	2	4	75 4 287
			_			
Fraud - Impersonation	1,268	491	3	2	51	721
Fraud - Welfare Fraud - Wire	21 7	0	0	0	0	21
			0 1	0	0	6
Motor Vehicle Theft	2,184	923		4	· .	1,247
Robbery	2,573	1,812	6	4	5	746
Stolen Property Offense	697	315	5	0	4	373
Theft - Pocket Picking	61	34	0	0	0	27
Theft - Purse Snatching	40	10	0	0	0	30
Theft - Shoplifting	9,650	3,532	30	16	53	6,019
Theft from Building	2,140	575	4	2	10	1,549
Theft from Coin Machine	130	31	0	0	0	99
Theft from Motor Vehicle	1,680	548	5	2	15	1,110
Theft of Motor Vehicle Parts	663	158	3	0	3	499
Theft - All Other Larceny	3,441	963	9	5	15	2,449
Crimes Against Society	20.440	12.275	4.5	24	100	1/ 025
Drug/Narcotic Violations	30,449	13,265	45	24	190	16,925
Drug/Narcotic Equipment Violations Gambling-Betting/Wagering	5,135	1,724	8	7	19	3,377
	228	188	0	0	0	40
Gambling-Operating/Promoting	33	23	1	0	0	9
Gambling-Equipment Violation	61	50	0	0	2	9
Gambling-Sports Tampering	0	0	0	0	0	0
Pornography/Obscene Materials	60	8	0	0	0	52
Prostitution	596	233	1	1	0	361
Prostitution-Assisting/Promoting	45	29	0	0	0	16
Weapon Law Violations	3,223	1,801	9	4	24	1,385
Total Group A Offenses	115,996	45,399	282	153	717	69,445



	Ari	reste	e Ag	ie - l	Male	ò			
	Total	Under 18	18-24	25-34	35-44	45-54	55-64	Over 64	Unknown
Crimes Against Persons									
Murder	299	17	131	70	46	24	10	1	0
Negligent Manslaughter	11	1	4	3	2	1	0	0	0
Kidnapping/Abduction	395	14	124	125	86	35	11	0	0
Forcible Rape	409	67	114	91	80	42	9	6	0
Forcible Sodomy	62	35	2	11	3	10	1	0	0
Sexual Assault w/Object	54	19	11	5	11	4	3	1	0
Forcible Fondling	393	106	57	67	64	54	25	20	0
Incest	8	2	1	1	3	0	1	0	0
Statutory Rape	218	3	127	70	15	3	0	0	0
Aggravated Assault	8,863	853	2,223	2,270	1,755	1,201	418	143	0
Simple Assault	24,277	3,422	5,283	6,866	4,933	2,882	717	172	2
Intimidation	2,123	239	475	539	476	293	79	22	0
Stalking	197	1	38	59	54	26	12	7	0
Crimes Against Property	177	·	00	0,7	01	20	12	,	Ü
Arson	257	72	77	49	29	25	2	3	0
Bribery	12	0	5	3	1	1	2	0	0
Burglary	6,396	1,406	2,254	1,413	780	454	77	12	0
Counterfeiting/Forgery	1,879	65	582	661	349	183	38	1	0
Destruction/Damage/Vandalism	3,982	1,228	1,282	738	427	241	45	20	1
Embezzlement	3,462 467	24	206	126	69	32	6	4	0
Extortion/Blackmail	10	3	200	3	1	0	1	0	0
Fraud - False Pretenses	942	23	220	339	215	98	40	7	0
Fraud - Faise Pretenses Fraud - Credit Card/ATM	357	61	130	92	48	98 25			0
	1,268	79	437	434	216	25 88	0 12	1 2	_
Fraud - Impersonation									0
Fraud - Welfare	21	0	4	5	4	7	1	0	0
Fraud - Wire	7	0	2	1	2	2	0	0	0
Motor Vehicle Theft	2,184	400	639	566	372	164	35	8	0
Robbery	2,573	515	1,011	572	294	154	24	3	0
Stolen Property Offense	697	48	202	208	130	84	22	3	0
Theft - Pocket Picking	61	11	18	17	7	7	1	0	0
Theft - Purse Snatching	40	5	15	14	4	0	2	0	0
Theft - Shoplifting	9,650	1,496	2,592	2,200	1,778	1,236	313	35	0
Theft from Building	2,140	374	658	576	326	164	36	6	0
Theft from Coin Machine	130	14	44	40	13	18	1	0	0
Theft from Motor Vehicle	1,680	319	627	391	213	119	9	2	0
Theft of Motor Vehicle Parts	663	64	263	200	84	47	4	1	0
Theft - All Other Larceny	3,441	457	911	881	700	382	87	23	0
Crimes Against Society	00.440	0.700	44.454	0.7/4	4.054	0.500	544	110	
Drug/Narcotic Violations	30,449	2,733	11,451	8,761	4,256	2,590	544	110	4
Drug/Narcotic Equipment Violations	5,135	247	1,319	1,080	1,208	1,059	200	22	0
Gambling-Betting/Wagering	228	45	72	45	29	15	18	4	0
Gambling-Operating/Promoting	33	2	10	2	3	10	3	3	0
Gambling-Equipment Violation	61	5	15	7	10	9	11	4	0
Gambling-Sports Tampering	0	0	0	0	0	0	0	0	0
Pornography/Obscene Materials	60	4	20	12	10	8	6	0	0
Prostitution	596	3	109	176	136	107	48	17	0
Prostitution-Assisting/Promoting	45	1	6	15	10	10	2	1	0
Weapon Law Violations	3,223	567	1,174	692	408	255	94	32	1
Total Group A Offenses	115,996	15,050	34,947	30,496	19,660	12,169	2,970	696	8



Arrestee Race - Female										
7111031		Race								
	Total	African American	Asian	Native American	Unknown	White				
Crimes Against Persons										
Murder	28	14	0	0	0	14				
Negligent Manslaughter	5	2	0	0	0	3				
Kidnapping/Abduction	59	24	0	0	2	33				
Forcible Rape	7	2	0	0	0	5				
Forcible Sodomy	6	0	0	0	0	6				
Sexual Assault w/Object	3	1	0	0	0	2				
Forcible Fondling	19	4	0	0	0	15				
Incest	2	1	0	0	0	1				
Statutory Rape	29	3	0	0	0	26				
Aggravated Assault	2,746	1,351	5	3	13	1,374				
Simple Assault	9,280	3,640	29	9	31	5,571				
Intimidation	630	170	0	0	2	458				
Stalking	42	8	1	0	0	33				
Crimes Against Property										
Arson	51	10	0	0	0	41				
Bribery	1	0	0	0	0	1				
Burglary	858	190	1	0	6	661				
Counterfeiting/Forgery	1,242	361	5	0	3	873				
Destruction/Damage/Vandalism	1,065	423	1	1	6	634				
Embezzlement	599	178	2	0	1	418				
Extortion/Blackmail	4	1	0	0	0	3				
Fraud - False Pretenses	609	94	0	0	1	514				
Fraud - Credit Card/ATM	335	53	0	0	0	282				
Fraud - Impersonation	531	158	2	1	3	367				
Fraud - Welfare	42	2	0	1	2	37				
Fraud - Wire	11	0	1	0	1	9				
Motor Vehicle Theft	445	132	1	2	3	307				
Robbery	362	161	0	1	4	196				
Stolen Property Offense	203	72	1	0	2	128				
Theft - Pocket Picking	44	23	0	0	0	21				
Theft - Purse Snatching	21	10	0	0	0	11				
Theft - Shoplifting	12,186	4,278	41	12	64	7,791				
Theft from Building	1,098	183	1	1	3	910				
Theft from Coin Machine	22	4	0	0	0	18				
Theft from Motor Vehicle	232	40	0	0	0	192				
Theft of Motor Vehicle Parts	101	23	0	0	0	78				
Theft - All Other Larceny	1,135	288	0	2	4	841				
Crimes Against Society										
Drug/Narcotic Violations	8,358	1,966	13	7	29	6,343				
Drug/Narcotic Equipment Violations	2,422	588	0	2	14	1,818				
Gambling-Betting/Wagering	16	10	0	0	0	6				
Gambling-Operating/Promoting	11	6	1	0	0	4				
Gambling-Equipment Violation	10	10	0	0	0	0				
Gambling-Sports Tampering	0	0	0	0	0	0				
Pornography/Obscene Materials	7	0	0	0	0	7				
Prostitution	1,470	773	3	2	0	692				
Prostitution-Assisting/Promoting	11	5	0	0	0	6				
Weapon Law Violations	289	159	0	0	0	130				
Total Group A Offenses	46,647	15,421	108	44	194	30,880				



Arrestee Age - Female									
	Total	Under 18	18-24	25-34	35-44	45-54	55-64	Over 64	Unknown
Crimes Against Persons									
Murder	28	0	13	6	6	2	1	0	0
Negligent Manslaughter	5	0	0	3	1	0	0	1	0
Kidnapping/Abduction	59	5	12	16	15	10	1	0	0
Forcible Rape	7	1	1	1	3	1	0	0	0
Forcible Sodomy	6	1	3	2	0	0	0	0	0
Sexual Assault w/Object	3	1	0	1	1	0	0	0	0
Forcible Fondling	19	6	3	4	2	4	0	0	0
Incest	2	2	0	0	0	0	0	0	0
Statutory Rape	29	0	12	11	5	1	0	0	0
Aggravated Assault	2,745	277	720	748	591	319	77	13	0
Simple Assault	9,281	2,245	2,216	2,164	1,573	849	182	52	0
Intimidation	630	88	156	170	140	55	17	4	0
Stalking	42	2	12	9	9	9	1	0	0
Crimes Against Property									
Arson	51	13	6	9	8	13	2	0	0
Bribery	1	0	0	1	0	0	0	0	0
Burglary	858	110	300	258	130	56	4	0	0
Counterfeiting/Forgery	1,242	31	319	508	261	100	16	7	0
Destruction/Damage/Vandalism	1,065	303	329	216	132	68	11	6	0
Embezzlement	599	22	223	197	98	43	13	3	0
Extortion/Blackmail	4	0	0	4	0	0	0	0	0
Fraud - False Pretenses	609	18	133	229	148	61	18	2	0
Fraud - Credit Card/ATM	335	61	116	92	49	13	4	0	0
Fraud - Impersonation	531	34	146	182	127	34	7	0	1
Fraud - Welfare	42	0	10	13	10	7	2	0	0
Fraud - Wire	11	0	1	6	1	3	0	0	0
Motor Vehicle Theft	445	75	111	133	86	38	1	1	0
Robbery	362	34	151	99	52	20	4	2	0
Stolen Property Offense	203	10	65	58	43	25	2	0	0
Theft - Pocket Picking	44	9	12	9	8	5	0	1	0
Theft - Purse Snatching	21	5	7	6	2	0	1	0	0
Theft - Shoplifting	12,186	2,383	4,159	2,726	1,676	887	294	61	0
Theft from Building	1,098	154	321	335	184	88	16	0	0
Theft from Coin Machine	22	0	11	9	2	0	0	0	0
Theft from Motor Vehicle	232	17	112	52	33	16	1	1	0
Theft of Motor Vehicle Parts	101	3	52	21	17	8	0	0	0
Theft - All Other Larceny	1,135	97	304	339	259	102	29	5	0
Crimes Against Society									
Drug/Narcotic Violations	8,358	529	2,567	2,490	1,689	922	149	11	1
Drug/Narcotic Equipment Violations	2,422	54	474	724	790	356	24	0	0
Gambling-Betting/Wagering	16	2	1	0	3	5	4	1	0
Gambling-Operating/Promoting	11	0	1	1	0	1	6	2	0
Gambling-Equipment Violation	10	0	1	0	3	2	1	3	0
Gambling-Sports Tampering	0	0	0	0	0	0	0	0	0
Pornography/Obscene Materials	7	0	3	4	0	0	0	0	0
Prostitution	1,470	22	334	465	441	201	7		0
Prostitution-Assisting/Promoting	11	0	0	4	6	1	0		0
Weapon Law Violations	289	101	69	50	38	20	6	5	0
Total Group A Offenses	46,647	6,715	13,486	12,375	8,642	4,345	901	181	2



Gre	oup E	3 Arr	este	e Sex	and l	Race		
		S	ех			Race		
		African				Native		
	Total	Male	Female	American	Asian	American	Unknown	White
Bad Checks	9,190	4,149	5,041	1,407	15	13	54	7,701
Curfew/Loitering/Vagrancy	2,077	1,389	688	872	10	2	14	1,179
Disorderly Conduct	11,607	8,125	3,482	6,308	28	17	60	5,194
Driving Under the Influence	29,602	23,177	6,425	3,596	121	38	621	25,226
Drunkenness	23,229	19,211	4,018	3,294	54	48	349	19,484
Family Offenses - Nonviolent	2,364	1,858	506	768	6	1	13	1,576
Liquor Law Violations	8,847	6,525	2,322	1,219	54	20	124	7,430
Peeping Tom	14	13	1	5	0	0	0	9
Runaway	2,304	1,137	1,167	899	4	2	13	1,386
Trespass of Real Property	7,077	5,707	1,370	4,063	18	8	30	2,958
All Other Offenses	104,798	77,434	27,364	30,906	317	98	732	72,745
Total Group B Arrests	201,109	148,725	52,384	53,337	627	247	2,010	144,888

	Gra	oup E	3 Arre	estee	Age			
	Under 18	18-24	25-34	35-44	45-54	55-64	Over 65	Unknown
Bad Checks	9	1,455	3,016	2,631	1,461	437	181	0
Curfew/Loitering/Vagrancy	1,996	63	6	2	9	0	1	0
Disorderly Conduct	3,859	2,400	1,864	1,560	1,457	396	71	0
Driving Under the Influence	213	6,605	8,662	6,929	5,214	1,625	352	2
Drunkenness	451	4,532	5,473	5,763	5,488	1,299	222	1
Family Offenses - Nonviolent	59	280	1,040	704	238	34	9	0
Liquor Law Violations	1,394	5,326	735	651	550	147	42	2
Peeping Tom	1	2	3	2	5	1	0	0
Runaway	2,304	0	0	0	0	0	0	0
Trespass of Real Property	960	1,713	1,410	1,378	1,245	308	63	0
All Other Offenses	4,736	28,437	34,121	22,221	12,099	2,610	568	6
Total Group B Arrests	15,982	50,813	56,330	41,841	27,766	6,857	1,509	11

Group B	Arres	stee S	ех а	nd Ra	ace	- Juv	enile	
		Sex	(
				African		Native		
	Total	Male	Female	American	Asian	American	Unknown	White
Bad Checks	9	5	4	2	1	0	0	6
Curfew/Loitering/Vagrancy	1,996	1,331	665	832	10	2	12	1,140
Disorderly Conduct	3,859	2,380	1,479	2,831	4	7	27	990
Driving Under the Influence	213	169	44	8	1	0	5	199
Drunkenness	451	344	107	139	0	1	5	306
Family Offenses - Nonviolent	59	34	25	11	0	0	0	48
Liquor Law Violations	1,394	921	473	104	5	1	7	1,277
Peeping Tom	1	1	0	1	0	0	0	0
Runaway	2,304	1,137	1,167	899	4	2	13	1,386
Trespass of Real Property	960	790	170	665	1	1	9	284
All Other Offenses	4,736	3,346	1,390	1,598	37	4	55	3,042
Total Group B Arrests	15,982	10,458	5,524	7,090	63	18	133	8,678



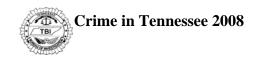
Gro	up B A	rrestee	Race	- Male							
		Race									
		African		Native							
	Total	American	Asian	American	Unknown	White					
Bad Checks	4,149	639	9	7	35	3,459					
Curfew/Loitering/Vagrancy	1,389	598	8	2	9	772					
Disorderly Conduct	8,125	4,274	23	15	48	3,765					
Driving Under the Influence	23,177	3,024	99	34	594	19,426					
Drunkenness	19,211	2,894	44	43	330	15,900					
Family Offenses - Nonviolent	1,858	673	5	0	11	1,169					
Liquor Law Violations	6,525	1,020	41	18	104	5,342					
Peeping Tom	13	5	0	0	0	8					
Runaway	1,137	467	0	1	7	662					
Trespass of Real Property	5,707	3,463	15	6	24	2,199					
All Other Offenses	77,434	23,954	240	80	629	52,531					
Total Group B Arrests	148,725	41,011	484	206	1,791	105,233					

Gı	oup B	Arre	estee	Age	- Má	ale		
	Under 18	18-24	25-34	35-44	45-54	55-64	Over 65	Unknown
Bad Checks	5	700	1,293	1,116	744	208	83	0
Curfew/Loitering/Vagrancy	1,331	46	3	1	7	0	1	0
Disorderly Conduct	2,380	1,700	1,347	1,154	1,147	340	57	0
Driving Under the Influence	169	5,262	6,835	5,272	3,973	1,356	308	2
Drunkenness	344	3,777	4,424	4,545	4,743	1,170	208	0
Family Offenses - Nonviolent	34	198	805	579	208	29	5	0
Liquor Law Violations	921	3,872	588	519	459	129	36	1
Peeping Tom	1	2	3	2	4	1	0	0
Runaway	1,137	0	0	0	0	0	0	0
Trespass of Real Property	790	1,408	1,100	1,042	1,041	270	56	0
All Other Offenses	3,346	21,708	24,586	15,896	9,322	2,118	454	4
Total Group B Arrests	10,458	38,673	40,984	30,126	21,648	5,621	1,208	7



Grou	ıp B Arı	restee R	Race -	Femal	le	
				Race		
		African		Native		
	Total	American	Asian	American	Unknown	White
Bad Checks	5,041	768	6	6	19	4,242
Curfew/Loitering/Vagrancy	688	274	2	0	5	407
Disorderly Conduct	3,482	2,034	5	2	12	1,429
Driving Under the Influence	6,425	572	22	4	27	5,800
Drunkenness	4,018	400	10	5	19	3,584
Family Offenses - Nonviolent	506	95	1	1	2	407
Liquor Law Violations	2,322	199	13	2	20	2,088
Peeping Tom	1	0	0	0	0	1
Runaway	1,167	432	4	1	6	724
Trespass of Real Property	1,370	600	3	2	6	759
All Other Offenses	27,364	6,952	77	18	103	20,214
Total Group B Arrests	52,384	12,326	143	41	219	39,655

Gr	oup B	Arre	estee	Age	- Fen	nale		
	Under 18	18-24	25-34	35-44	45-54	55-64	Over 65	Unknown
Bad Checks	4	755	1,723	1,515	717	229	98	0
Curfew/Loitering/Vagrancy	665	17	3	1	2	0	0	0
Disorderly Conduct	1,479	700	517	406	310	56	14	0
Driving Under the Influence	44	1,343	1,827	1,657	1,241	269	44	0
Drunkenness	107	755	1,049	1,218	745	129	14	1
Family Offenses - Nonviolent	25	82	235	125	30	5	4	0
Liquor Law Violations	473	1,454	147	132	91	18	6	1
Peeping Tom	0	0	0	0	1	0	0	0
Runaway	1,167	0	0	0	0	0	0	0
Trespass of Real Property	170	305	310	336	204	38	7	0
All Other Offenses	1,390	6,729	9,535	6,325	2,777	492	114	2
Total Group B Arrests	5,524	12,140	15,346	11,715	6,118	1,236	301	4



STATEWIDE REPORTS

VICTIMS


2008



	V	ictin	ı Sex	and	Race	è			
			Sex				Race		
					African		Native		
	Total	Male	Female	Unknown	American	Asian	American	Unknown	White
Crimes Against Persons		1		1			1		
Murder	408	316	92	0	229	2	2	5	170
Negligent Manslaughter	19	12	7	0	7	0	0	0	12
Kidnapping/Abduction	1,231	399	826	6	487	14	3	11	716
Forcible Rape	2,078	21	2,057	0	588	7	3	25	1455
Forcible Sodomy	466	234	232	0	145	3	0	6	312
Sexual Assault w/Object	311	39	270	2	72	3	0	8	228
Forcible Fondling	2,299	351	1,939	9	520	11	0	37	1731
Incest	41	11	30	0	10	0	0	0	31
Statutory Rape	660	56	604	0	147	1	1	14	497
Aggravated Assault	31,027	17,345	13,558	124	13982	105	42	414	16484
Simple Assault	93,935	34,170	59,514	251	37844	365	123	981	54622
Intimidation	32,624	11,299	21,160	165	10767	129	46	480	21202
Stalking	1,697	301	1,388	8	549	10	4	20	1114
Crimes Against Property									
Arson	1,130	619	463	48	304	1	3	92	730
Bribery	21	12	9	0	3	0	1	0	17
Burglary	57,152	29,802	26,941	409	17,255	478	84	972	38,363
Counterfeiting/Forgery	6,214	3,109	2,955	150	794	24	17	337	5,042
Destruction/Damage/Vandalism	61,420	29,385	31,622	413	19,847	378	97	1,094	40,004
Embezzlement	264	195	66	3	19	3	2	10	230
Extortion/Blackmail	95	48	47	0	9	3	0	2	81
Fraud - False Pretenses	3,949	1,853	2,032	64	641	28	8	141	3,131
Fraud - Credit Card/ATM	6,586	2,363	4,198	25	1,226	30	6	69	5,255
Fraud - Impersonation	6,049	2,902	2,917	230	1,987	45	6	512	3,499
Fraud - Welfare	23	7	15	1	3	1	0	1	18
Fraud - Wire	378	166	211	1	55	2	1	6	314
Motor Vehicle Theft	17,451	10,776	6,574	101	5,905	99	25	363	11,059
Robbery	13,528	9,135	4,371	22	5,676	253	52	331	7,216
Stolen Property Offense	660	360	259	41	67	1	2	125	465
Theft - Pocket Picking	486	266	213	7	110	1	1	11	363
Theft - Purse Snatching	509	34	473	2	161	7	0	9	332
Theft - Shoplifting	152	70	67	15	19	6	2	17	108
Theft from Building	25,474	10,413	14,895	166	3,989	189	36	383	20,877
Theft from Coin Machine	87	63	19	5	8	0	0	11	68
Theft from Motor Vehicle	39,377	20,791	18,401	185	8,093	283	68	693	30,240
Theft of Motor Vehicle Parts	19,145	11,518	7,528	99	6,178	154	43	473	12,297
Theft - All Other Larceny	36,615	19,715	16,591	309	7,790	184	48	701	27,892
Total Individual Victims	463,561	218,156	242,544	2,861	145,486	2,820	726	8,354	306,175



		Į,	/ictir	n Ag	e				
	Total	Under 18	18-24	25-34	35-44	45-54	55-64	Over 64	Unknown
Crimes Against Persons									
Murder	408	44	83	108	67	58	22	24	2
Negligent Manslaughter	19	9	2	2	2	2	2	0	0
Kidnapping/Abduction	1,231	393	282	292	141	70	23	21	9
Forcible Rape	2,078	849	471	389	200	108	29	18	14
Forcible Sodomy	466	312	56	35	34	20	6	1	2
Sexual Assault w/Object	311	199	44	31	26	4	4	1	2
Forcible Fondling	2,299	1,634	274	166	112	57	18	12	26
Incest	41	35	5	1	0	0	0	0	0
Statutory Rape	660	651	8	0	0	0	0	0	1
Aggravated Assault	31,027	4,370	7,782	7,789	5,620	3,584	1,155	460	267
Simple Assault	93,935	14,990	23,523	23,980	16,735	9,829	3,096	1,230	552
Intimidation	32,624	2,806	6,939	8,593	7,076	4,378	1,797	751	284
Stalking	1,697	109	384	518	410	199	52	17	8
Crimes Against Property									
Arson	1,130	46	110	192	246	211	139	94	92
Bribery	21	3	2	8	3	2	0	2	1
Burglary	57,152	611	8,699	13,313	11,533	10,237	6,665	5,202	892
Counterfeiting/Forgery	6,214	41	503	868	859	1,228	1,080	1,131	504
Destruction/Damage/Vandalism	61,420	964	10,767	13,601	12,515	11,008	6,581	4,870	1,114
Embezzlement	264	2	7	29	55	91	43	25	12
Extortion/Blackmail	95	2	13	16	22	18	17	7	0
Fraud - False Pretenses	3,949	35	435	680	730	719	589	623	138
Fraud - Credit Card/ATM	6,586	81	1,169	1,213	1,299	1,164	931	676	53
Fraud - Impersonation	6,049	173	1,091	1,404	1,040	869	603	514	355
Fraud - Welfare	23	0	3	7	2	3	6	1	1
Fraud - Wire	378	3	28	67	75	84	67	51	3
Motor Vehicle Theft	17,451	111	2,543	4,284	3,818	3,261	1,834	1,280	320
Robbery	13,528	963	3,690	3,388	2,191	1,819	886	504	87
Stolen Property Offense	660	8	63	106	119	93	41	44	186
Theft - Pocket Picking	486	34	85	96	70	68	65	58	10
Theft - Purse Snatching	509	14	79	90	74	75	69	96	12
Theft - Shoplifting	152	5	16	35	27	21	26	8	14
Theft from Building	25,474	1,583	4,315	4,526	4,320	4,475	3,032	2,767	456
Theft from Coin Machine	87	0	5	12	23	17	17	7	6
Theft from Motor Vehicle	39,377	934	8,313	9,990	8,286	6,466	3,374	1,526	488
Theft of Motor Vehicle Parts	19,145	250	3,931	4,713	3,814	3,156	1,862	1,117	302
Theft - All Other Larceny	36,615	1,077	4,525	6,745	7,204	7,160	4,979	4,234	691
Total Individual Victims	463,561	33,341	90,245	107,287	88,748	70,554	39,110	27,372	6,904



V	ictim	Sex	and	Race	- Ju	veni	le		
			Sex				Race		
					African		Native		
	Total	Male	Female	Unknown	American	Asian	American	Unknown	White
Crimes Against Persons									
Murder	44	29	15	0	30	0	0	0	14
Negligent Manslaughter	9	7	2	0	6	0	0	0	3
Kidnapping/Abduction	393	180	208	5	201	0	0	2	190
Forcible Rape	849	16	833	0	246	2	1	13	587
Forcible Sodomy	312	191	121	0	97	1	0	4	210
Sexual Assault w/Object	199	32	165	2	47	1	0	7	144
Forcible Fondling	1,634	311	1,319	4	382	6	0	22	1,224
Incest	35	8	27	0	8	0	0	0	27
Statutory Rape	651	55	596	0	146	1	1	14	489
Aggravated Assault	4,370	2,517	1,836	17	2,308	12	9	53	1,988
Simple Assault	14,990	7,612	7,336	42	7,537	40	29	158	7,226
Intimidation	2,806	1,153	1,643	10	1,022	5	2	39	1,738
Stalking	109	18	90	1	20	1	0	1	87
Crimes Against Property									
Arson	46	20	26	0	30	0	0	1	15
Bribery	3	0	3	0	1	0	0	0	2
Burglary	611	311	295	5	234	9	0	9	359
Counterfeiting/Forgery	41	28	12	1	9	0	0	2	30
Destruction/Damage/Vandalism	964	478	484	2	200	3	0	17	744
Embezzlement	2	1	1	0	0	0	0	0	2
Extortion/Blackmail	2	0	2	0	0	0	0	0	2
Fraud - False Pretenses	35	17	18	0	10	0	0	1	24
Fraud - Credit Card/ATM	81	21	60	0	10	0	0	0	71
Fraud - Impersonation	173	103	68	2	62	2	0	15	94
Fraud - Welfare	0	0	0	0	0	0	0	0	0
Fraud - Wire	3	1	2	0	0	0	0	0	3
Motor Vehicle Theft	111	70	41	0	23	1	0	4	83
Robbery	963	703	260	0	581	16	3	11	352
Stolen Property Offense	8	3	4	1	2	0	0	1	5
Theft - Pocket Picking	34	17	16	1	15	0	0	0	19
Theft - Purse Snatching	14	2	12	0	6	0	0	0	8
Theft - Shoplifting	5	1	4	0	3	0	0	0	2
Theft from Building	1,583	700	879	4	397	15	0	20	1,151
Theft from Coin Machine	0	0	0	0	0	0	0	0	0
Theft from Motor Vehicle	934	389	545	0	141	5	0	9	779
Theft of Motor Vehicle Parts	250	182	68	0	30	1	0	5	214
Theft - All Other Larceny	1,077	650	419	8	366	1	1	27	682
Total Individual Victims	33,341	15,826	17,410	105	14,170	122	46	435	18,568



	Victir	n Rac	e - 1/12	n/e		
	VICTI	Mac	S - IVIC			
				Race		
		African		Native		
	Total	American	Asian	American	Unknown	White
Crimes Against Persons						
Murder	316	183	2	2	4	125
Negligent Manslaughter	12	6	0	0	0	6
Kidnapping/Abduction	399	175	7	1	5	211
Forcible Rape	21	6	0	0	0	15
Forcible Sodomy	234	73	2	0	3	156
Sexual Assault w/Object	39	6	0	0	3	30
Forcible Fondling	351	63	2	0	4	282
Incest	11	1	0	0	0	10
Statutory Rape	56	11	0	0	2	43
Aggravated Assault	17,345	7,550	72	26	213	9,484
Simple Assault	34,170	11,904	148	55	378	21,685
Intimidation	11,299	3,142	70	22	161	7,904
Stalking	301	106	1	1	2	191
Crimes Against Property						
Arson	619	135	1	2	28	453
Bribery	12	1	0	1	0	10
Burglary	29,802	6,630	287	61	416	22,408
Counterfeiting/Forgery	3,109	351	19	10	121	2,608
Destruction/Damage/Vandalism	29,385	7,099	225	65	475	21,521
Embezzlement	195	14	3	2	5	171
Extortion/Blackmail	48	5	3	0	2	38
Fraud - False Pretenses	1,853	277	18	5	47	1,506
Fraud - Credit Card/ATM	2,363	358	11	3	24	1,967
Fraud - Impersonation	2,902	893	23	3	210	1,773
Fraud - Welfare	7	0	1	0	0	6
Fraud - Wire	166	30	1	1	3	131
Motor Vehicle Theft	10,776	3,289	67	16	210	7,194
Robbery	9,135	3,839	156	39	270	4,831
Stolen Property Offense	360	30	0	1	47	282
Theft - Pocket Picking	266	65	1	0	2	198
Theft - Purse Snatching	34	9	0	0	1	24
Theft - Shoplifting	70	6	4	2	2	56
Theft from Building	10,413	1,447	77	18	115	8,756
Theft from Coin Machine	63	4	0	0	6	53
Theft from Motor Vehicle	20,791	3,775	174	37	349	16,456
Theft of Motor Vehicle Parts	11,518	3,079	107	30	282	8,020
Theft - All Other Larceny	19,715	3,324	111	28	277	15,975
Total Individual Victims	218,156	57,886	1,593	431	3,667	154,579



		Victi	im A	ge - l	<i>Male</i>				
	Total	Under 18	18-24	25-34	35-44	45-54	55-64	Over 64	Unknown
Crimes Against Persons									
Murder	316	29	66	84	51	52	17	15	2
Negligent Manslaughter	12	7	1	1	0	1	2	0	0
Kidnapping/Abduction	399	180	68	67	45	18	6	10	5
Forcible Rape	21	16	0	1	3	0	0	1	0
Forcible Sodomy	234	191	21	9	4	5	1	1	2
Sexual Assault w/Object	39	32	3	1	2	0	1	0	0
Forcible Fondling	351	311	14	9	4	0	4	1	8
Incest	11	8	2	1	0	0	0	0	0
Statutory Rape	56	55	0	0	0	0	0	0	1
Aggravated Assault	17,345	2,517	4,197	4,257	3,083	2,175	726	280	110
Simple Assault	34,170	7,612	6,841	7,390	5,983	4,143	1,463	538	200
Intimidation	11,299	1,153	1,944	2,578	2,611	1,804	825	304	80
Stalking	301	18	47	82	76	46	23	8	1
Crimes Against Property									
Arson	619	20	51	100	124	128	97	63	36
Bribery	12	0	2	6	3	1	0	0	0
Burglary	29,802	311	3,953	6,292	6,035	5,676	4,051	3,047	437
Counterfeiting/Forgery	3,109	28	183	396	439	690	566	585	222
Destruction/Damage/Vandalism	29,385	478	4,322	5,881	5,912	5,777	3,731	2,768	516
Embezzlement 5	195	1	6	20	39	76	35	12	6
Extortion/Blackmail	48	0	10	7	7	10	9	5	0
Fraud - False Pretenses	1,853	17	186	303	373	350	288	277	59
Fraud - Credit Card/ATM	2,363	21	398	430	466	463	351	219	15
Fraud - Impersonation	2,902	103	533	734	541	369	251	238	133
Fraud - Welfare	7	0	0	1	2	2	2	0	0
Fraud - Wire	166	1	14	27	31	47	23	22	1
Motor Vehicle Theft	10,776	70	1,559	2,497	2,375	2,018	1,243	834	180
Robbery	9,135	703	2,465	2,301	1,509	1,219	587	306	45
Stolen Property Offense	360	3	34	56	68	59	27	26	87
Theft - Pocket Picking	266	17	47	53	37	34	38	38	2
Theft - Purse Snatching	34	2	5	4	1	5	7	7	3
Theft - Shoplifting	70	1	9	19	13	10	14	2	2
Theft from Building	10,413	700	1,600	1,609	1,714	1,920	1,462	1,214	194
Theft from Coin Machine	63	0	4	8	16	14	13	5	3
Theft from Motor Vehicle	20,791	389	3,765	5,158	4,542	3,733	2,051	926	227
Theft of Motor Vehicle Parts	11,518	182	2,426	2,759	2,216	1,883	1,182	710	160
Theft - All Other Larceny	19,715	650	1,950	3,196	3,967	4,158	3,058	2,430	306
Total Individual Victims	218,156	15,826	36,726	46,337	42,292	36,886	22,154	14,892	3,043



L	/ictim	Race	- Fem	nale		
				Race		
		African		Native		
	Total	American	Asian	American	Unknown	White
Crimes Against Persons						
Murder	92	46	0	0	1	45
Negligent Manslaughter	7	1	0	0	0	6
Kidnapping/Abduction	826	312	7	2	5	500
Forcible Rape	2,057	582	7	3	25	1,440
Forcible Sodomy	232	72	1	0	3	156
Sexual Assault w/Object	270	66	3	0	4	197
Forcible Fondling	1,939	457	9	0	25	1,448
Incest	30	9	0	0	0	21
Statutory Rape	604	136	1	1	12	454
Aggravated Assault	13,558	6,424	33	16	111	6,974
Simple Assault	59,514	25,923	217	68	446	32,860
Intimidation	21,160	7,619	59	24	206	13,252
Stalking	1,388	441	9	3	15	920
Crimes Against Property						
Arson	463	169	0	1	19	274
Bribery	9	2	0	0	0	7
Burglary	26,941	10,616	191	22	248	15,864
Counterfeiting/Forgery	2,955	441	5	7	83	2,419
Destruction/Damage/Vandalism	31,622	12,740	152	32	296	18,402
Embezzlement	66	5	0	0	2	59
Extortion/Blackmail	47	4	0	0	0	43
Fraud - False Pretenses	2,032	364	10	3	36	1,619
Fraud - Credit Card/ATM	4,198	867	19	3	29	3,280
Fraud - Impersonation	2,917	1,091	22	3	82	1,719
Fraud - Welfare	15	3	0	0	0	12
Fraud - Wire	211	25	1	0	2	183
Motor Vehicle Theft	6,574	2,612	32	9	88	3,833
Robbery	4,371	1,837	97	13	47	2,377
Stolen Property Offense	259	37	1	0	38	183
Theft - Pocket Picking	213	45	0	1	5	162
Theft - Purse Snatching	473	152	7	0	6	308
Theft - Shoplifting	67	13	2	0	0	52
Theft from Building	14,895	2,536	112	18	156	12,073
Theft from Coin Machine	19	4	0	0	0	15
Theft from Motor Vehicle	18,401	4,316	109	30	214	13,732
Theft of Motor Vehicle Parts	7,528	3,094	45	13	113	4,263
Theft - All Other Larceny	16,591	4,460	73	20	202	11,836
Total Individual Victims	242,544	87,521	1,224	292	2,519	150,988




		Victin	n Ag	e - Fo	emal	'e			
	Total	Under 18	18-24	25-34	35-44	45-54	55-64	Over 64	Unknown
Crimes Against Persons									
Murder	92	15	17	24	16	6	5	9	0
Negligent Manslaughter	7	2	1	1	2	1	0	0	0
Kidnapping/Abduction	826	208	213	225	96	52	17	11	4
Forcible Rape	2,057	833	471	388	197	108	29	17	14
Forcible Sodomy	232	121	35	26	30	15	5	0	0
Sexual Assault w/Object	270	165	41	30	24	4	3	1	2
Forcible Fondling	1,939	1,319	260	157	108	57	14	11	13
Incest	30	27	3	0	0	0	0	0	0
Statutory Rape	604	596	8	0	0	0	0	0	0
Aggravated Assault	13,558	1,836	3,570	3,525	2,524	1,404	426	179	94
Simple Assault	59,514	7,336	16,648	16,558	10,739	5,670	1,627	689	247
Intimidation	21,160	1,643	4,977	5,985	4,442	2,566	957	442	148
Stalking	1,388	90	336	435	332	151	29	9	6
Crimes Against Property									
Arson	463	26	57	92	114	81	40	30	23
Bribery	9	3	0	2	0	1	0	2	1
Burglary	26,941	295	4,726	6,980	5,457	4,523	2,591	2,131	238
Counterfeiting/Forgery	2,955	12	320	466	416	532	508	543	158
Destruction/Damage/Vandalism	31,622	484	6,423	7,680	6,564	5,196	2,825	2,079	371
Embezzlement	66	1	1	9	16	15	8	13	3
Extortion/Blackmail	47	2	3	9	15	8	8	2	0
Fraud - False Pretenses	2,032	18	248	377	354	368	299	342	26
Fraud - Credit Card/ATM	4,198	60	771	781	832	697	576	456	25
Fraud - Impersonation	2,917	68	542	653	487	479	349	276	63
Fraud - Welfare	15	0	3	6	0	1	4	1	0
Fraud - Wire	211	2	14	40	44	37	44	29	1
Motor Vehicle Theft	6,574	41	981	1,775	1,430	1,228	587	438	94
Robbery	4,371	260	1,221	1,084	680	600	298	195	33
Stolen Property Offense	259	4	28	49	51	33	13	18	63
Theft - Pocket Picking	213	16	37	43	33	34	26	19	5
Theft - Purse Snatching	473	12	74	86	73	70	62	89	7
Theft - Shoplifting	67	4	5	16	14	11	11	6	0
Theft from Building	14,895	879	2,704	2,900	2,582	2,536	1,559	1,539	196
Theft from Coin Machine	19		1	4	7	3	2	2	0
Theft from Motor Vehicle	18,401	545	4,532	4,803	3,731	2,715	1,315	594	166
Theft of Motor Vehicle Parts	7,528	68	1,499	1,942	1,588	1,264	678	405	84
Theft - All Other Larceny	16,591	419	2,565	3,527	3,204	2,969	1,894	1,787	226
Total Individual Victims	242,544	17,410	53,335	60,678	46,202	33,435	16,809	12,364	2,311



Dome	Domestic Violence Victims - Sex and Race								
			Sex				Race		
					African		Native		
	Total	Male	Female	Unknown	American	Asian	American	Unknown	White
Crimes Against Persons	•			_	_				
Murder	92	48	44	0	36	0	1	0	55
Kidnapping/Abduction	703	190	510	3	304	2	3	7	387
Forcible Rape	556	6	550	0	169	2	1	4	380
Forcible Sodomy	175	91	84	0	43	0	0	4	128
Sexual Assault w/Object	102	8	93	1	22	1	0	1	78
Forcible Fondling	635	133	500	2	130	4	0	7	494
Incest	37	8	29	0	10	0	0	0	27
Statutory Rape	223	8	215	0	51	0	0	2	170
Aggravated Assault	11,085	4,188	6,874	23	4,796	33	12	80	6,164
Simple Assault	56,512	14,764	41,674	74	23,220	193	62	396	32,641
Intimidation	11,659	2,685	8,952	22	4,236	30	10	119	7,264
Stalking	762	122	640	0	311	4	3	6	438
Total	82,541	22,251	60,165	125	33,328	269	92	626	48,226

L	Dome	estic	Viole	ence	Victi	ms -	Age		
	Total	Under 18	18-24	25-34	35-44	45-54	55-64	Over 64	Unknown
Crimes Against Persons	S								
Murder	92	19	6	24	16	13	4	9	1
Kidnapping/Abduction	703	268	135	154	86	33	12	7	8
Forcible Rape	556	296	94	77	44	31	9	2	3
Forcible Sodomy	175	147	7	6	6	4	3	0	2
Sexual Assault w/Object	102	78	6	10	5	1	2	0	0
Forcible Fondling	635	570	23	17	8	6	4	1	6
Incest	37	34	3	0	0	0	0	0	0
Statutory Rape	223	219	4	0	0	0	0	0	0
Aggravated Assault	11,085	1,201	2,480	2,995	2,237	1,413	468	202	89
Simple Assault	56,512	5,001	14,888	16,317	11,225	6,178	1,880	817	206
Intimidation	11,659	491	2,566	3,639	2,622	1,480	537	282	42
Stalking	762	30	147	275	199	81	22	4	4
Total	82,541	8,354	20,359	23,514	16,448	9,240	2,941	1,324	361



Domestic Violence Victims Male Race Race African Native Total American American White Asian Unknown **Crimes Against Persons** Murder Kidnapping/Abduction Forcible Rape Forcible Sodomy Sexual Assault w/Object Forcible Fondling Incest Statutory Rape Aggravated Assault 2,245 4,188 1,898 Simple Assault 14,764 5,103 9,505 Intimidation 1,747 2,685 Stalking

8,135

22,251

13,866

	Domestic Violence Victims									
			Mal	e Ag	e					
	Total	Under 18	18-24	25-34	35-44	45-54	55-64	Over 64	Unknown	
Crimes Against Persons										
Murder	48	11	3	11	5	9	3	5	1	
Kidnapping/Abduction	190	134	5	18	24	1	0	3	5	
Forcible Rape	6	5	0	0	1	0	0	0	0	
Forcible Sodomy	91	87	0	2	0	0	0	0	2	
Sexual Assault w/Object	8	8	0	0	0	0	0	0	0	
Forcible Fondling	133	127	1	2	1	0	0	0	2	
Incest	8	8	0	0	0	0	0	0	0	
Statutory Rape	8	8	0	0	0	0	0	0	0	
Aggravated Assault	4,188	602	756	990	846	635	222	108	29	
Simple Assault	14,764	2,036	2,900	3,654	3,018	2,068	738	297	53	
Intimidation	2,685	166	424	716	671	416	187	95	10	
Stalking	122	3	16	43	32	18	8	2	0	
Total	22,251	3,195	4,105	5,436	4,598	3,147	1,158	510	102	

Note: This report represents a count of relationships and not victims. If more than one offender committed the offense, then each relationship to the victim is counted.



Total

L	Domestic Violence Victims Female Race									
		Race								
		African Native								
	Total	American	Asian	American	Unknown	White				
Crimes Against Persons										
Murder	44	17	0	0	0	27				
Kidnapping/Abduction	510	209	2	2	3	294				
Forcible Rape	550	168	2	1	4	375				
Forcible Sodomy	84	18	0	0	1	65				
Sexual Assault w/Object	93	22	1	0	0	70				
Forcible Fondling	500	102	3	0	4	391				
Incest	29	9	0	0	0	20				
Statutory Rape	215	50	0	0	2	163				
Aggravated Assault	6,874	2,894	16	7	46	3,911				
Simple Assault	41,674	18,111	149	46	264	23,104				
Intimidation	8,952	3,333	23	8	83	5,505				
Stalking	640	249	3	3	5	380				

25,182

60,165

Domestic Violence Victims Female Age											
	Total Under 18 18-24 25-34 35-44 45-54 55-64 Over 64 Unknown										
Crimes Against Persons											
Murder	44	8	3	13	11	4	1	4	0		
Kidnapping/Abduction	510	131	130	136	62	32	12	4	3		
Forcible Rape	550	291	94	77	43	31	9	2	3		
Forcible Sodomy	84	60	7	4	6	4	3	0	0		
Sexual Assault w/Object	93	69	6	10	5	1	2	0	0		
Forcible Fondling	500	441	22	15	7	6	4	1	4		
Incest	29	26	3	0	0	0	0	0	0		
Statutory Rape	215	211	4	0	0	0	0	0	0		
Aggravated Assault	6,874	589	1,721	2,002	1,391	776	244	94	57		
Simple Assault	41,674	2,945	11,978	12,654	8,203	4,104	1,137	517	136		
Intimidation	tion 8,952 322 2,139 2,919 1,947 1,062 346 185 32										
Stalking	640	27	131	232	167	63	14	2	4		
Total	60,165	5,120	16,238	18,062	11,842	6,083	1,772	809	239		

199

67

412

34,305



Total

Domestic Violence Victims Relationship to Offenders

	Murder and					
	Nonnegligent	Kidnapping/	Forcible	Forcible	Sexual Assault	Forcible
Relationship	Manslaughter	Abduction	Rape	Sodomy	w/Object	Fondling
Victim was Boyfriend/Girlfriend	18	273	192	19	8	25
Victim was Child	15	210	90	38	22	130
Victim was Child of Boyfriend/Girlfriend	3	14	15	4	2	40
Victim was Common-Law Spouse	1	6	0	0	0	2
Victim was Ex-Spouse	1	56	10	1	0	4
Victim was Grandchild	0	17	14	1	5	47
Victim was Grandparent	2	3	2	0	0	1
Victim was Homosexual Relationship	0	6	0	8	0	5
Victim was In-law	4	4	11	0	3	11
Victim was Offender	0	2	1	2	0	2
Victim was Other Family Member	5	22	89	55	32	178
Victim was Parent	8	13	0	0	0	3
Victim was Sibling (brother or sister)	7	7	31	23	11	76
Victim was Spouse	24	74	42	3	8	8
Victim was Step-Child	4	11	44	18	10	77
Victim was Step-Parent	0	0	5	0	2	9
Victim was Step-Sibling	1	0	16	9	1	26
Total	93	718	562	181	104	644

	Aggravated	Simple				Statutory
Relationship	Assault	Assault	Intimidation	Stalking	Incest	Rape
Victim was Boyfriend/Girlfriend	4,435	25,796	4,898	476	0	195
Victim was Child	853	3,155	373	6	13	5
Victim was Child of Boyfriend/Girlfriend	122	367	43	2	0	3
Victim was Common-Law Spouse	57	326	29	4	0	0
Victim was Ex-Spouse	260	1,038	936	109	0	0
Victim was Grandchild	53	136	15	1	1	0
Victim was Grandparent	69	331	84	0	0	0
Victim was Homosexual Relationship	160	691	108	10	0	0
Victim was In-law	240	899	467	10	0	2
Victim was Offender	1,009	9,630	882	0	0	1
Victim was Other Family Member	978	3,062	770	18	5	16
Victim was Parent	726	4,297	819	3	0	0
Victim was Sibling (brother or sister)	929	4,182	594	1	15	0
Victim was Spouse	1,908	11,052	2,336	121	0	0
Victim was Step-Child	166	688	71	3	3	3
Victim was Step-Parent	158	549	124	1	0	0
Victim was Step-Sibling	39	109	26	1	0	2
Total	12,162	66,308	12,575	766	37	227

Note: This report represents a count of relationships and not victims. If more than one offender committed the offense, then each relationship to the victim is counted.



STATEWIDE REPORTS

THORIES YIEAR TRENIDS

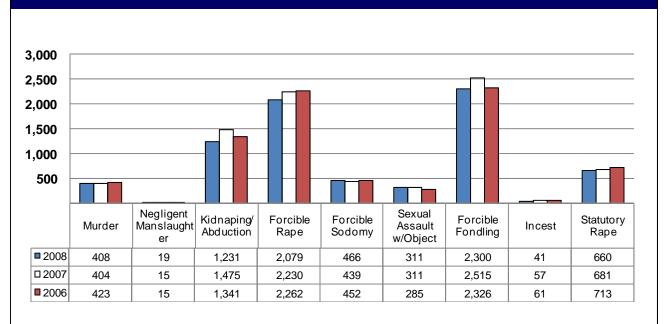
2008



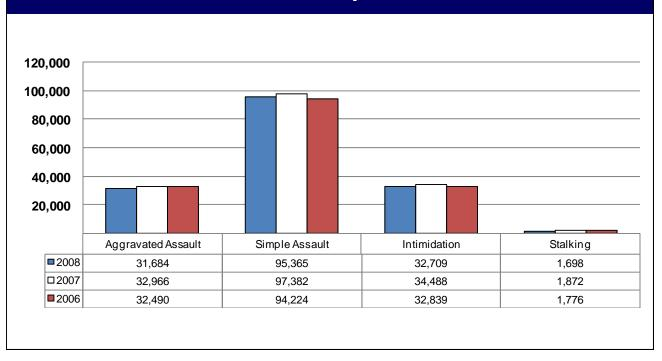
7	enness					
	Three Y	enses Reporte			ercent Chang	10
	One	ilises Reporte	eu 	2007 to	2006 to	2006 to
TIBRS Group A Offenses	2008	2007	2006	2007 to	2007	2008
Crimes Against Persons - Total	168,971	174,835	169,207	-3.35%	3.33%	-0.14%
Murder	408	404	423	0.99%	-4.49%	-3.55%
Negligent Manslaughter	19	15	15	26.67%	0.00%	26.67%
Kidnapping/Abduction	1,231	1,475	1,341	-16.54%	9.99%	-8.20%
Forcible Rape	2,079	2,230	2,262	-6.77%	-1.41%	-8.09%
Forcible Sodomy	466	439	452	6.15%	-2.88%	3.10%
Sexual Assault w/Object	311	311	285	0.00%	9.12%	9.12%
Forcible Fondling	2,300	2,515	2,326	-8.55%	8.13%	-1.12%
Incest	41	57	61	-28.07%	-6.56%	-32.79%
Statutory Rape	660	681	713	-3.08%	-4.49%	-7.43%
Aggravated Assault	31,684	32,966	32,490	-3.89%	1.47%	-2.48%
Simple Assault	95,365	97,382	94,224	-2.07%	3.35%	1.21%
Intimidation	32,709	34,488	32,839	-5.16%	5.02%	-0.40%
Stalking	1,698	1,872	1,776	-9.29%	5.41%	-4.39%
Crimes Against Property - Total	379,677	385,546	386,322	-1.52%	-0.20%	-1.72%
Arson	1,268	1,324	1,426	-4.23%	-7.15%	-11.08%
Bribery	23	33	44	-30.30%	-25.00%	-47.73%
Burglary	64,470	61,888	63,297	4.17%	-2.23%	1.85%
Counterfeiting/Forgery	11,460	11,720	12,789	-2.22%	-8.36%	-10.39%
Destruction/Damage/Vandalism	73,330	75,983	77,927	-3.49%	-2.49%	-5.90%
Embezzlement	3,320	3,563	3,285	-6.82%	8.46%	1.07%
Extortion/Blackmail	90	111	71	-18.92%	56.34%	26.76%
Fraud - False Pretenses	10,874	11,451	12,698	-5.04%	-9.82%	-14.36%
Fraud - Credit Card/ATM	7,586 6,742	6,517	5,641	16.40%	15.53%	34.48%
Fraud - Impersonation	100	6,418	6,304	5.05%	1.81%	6.95%
Fraud - Welfare	437	91 421	56	9.89%	62.50%	78.57%
Fraud - Wire Motor Vehicle Theft	18,757	421	410	3.80% -11.29%	2.68% -4.38%	6.59% -15.18%
Robbery	10,828	21,145 11,096	22,113 11,216	-11.29%	-4.38% -1.07%	-13.18% -3.46%
Stolen Property Offense	1,227	1,328	1,210	-2.42 <i>%</i> -7.61%	6.16%	-3.40 <i>%</i> -1.92%
Theft - Pocket Picking	486	491	611	-1.02%	-19.64%	-1.92%
Theft - Purse Snatching	509	475	605	7.16%	-19.04%	-20.40%
Theft - Shoplifting	30,897	27,925	23,706	10.64%	17.80%	30.33%
Theft from Building	28,617	30,900	31,313	-7.39%	-1.32%	-8.61%
Theft from Coin Machine	1,099	1,087	1,341	1.10%	-18.94%	-18.05%
Theft from Motor Vehicle	38,422	39,069	39,442	-1.66%	-0.95%	-2.59%
Theft of Motor Vehicle Parts	21,175	18,993	19,193	11.49%	-1.04%	10.33%
Theft - All Other Larceny	47,960	53,517	51,583	-10.38%	3.75%	-7.02%
Crimes Against Society - Total	70,817	77,805	72,816	-8.98%	6.85%	-2.75%
Drug/Narcotic Violations	42,130	46,179	42,403	-8.77%	8.91%	-0.64%
Drug/Narcotic Equipment Violations	19,514	22,463	21,393	-13.13%	5.00%	-8.78%
Gambling-Betting/Wagering	89	63	60	41.27%	5.00%	48.33%
Gambling-Operating/Promoting	67	77	66	-12.99%	16.67%	1.52%
Gambling-Equipment Violation	168	155	172	8.39%	-9.88%	-2.33%
Gambling-Sports Tampering	1	0	0	N/A	N/A	N/A
Pornography/Obscene Materials	204	154	166	32.47%	-7.23%	22.89%
Prostitution	2,438	2,468	2,199	-1.22%	12.23%	10.87%
Prostitution-Assisting/Promoting	120	87	144	37.93%	-39.58%	-16.67%
Weapon Law Violations	6,086	6,159	6,213	-1.19%	-0.87%	-2.04%
Total Group A Offenses	619,465	638,186	628,345	-2.93%	1.57%	-1.41%

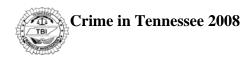


Crimes Against Persons—Excluding Assaults 3 Year Comparison

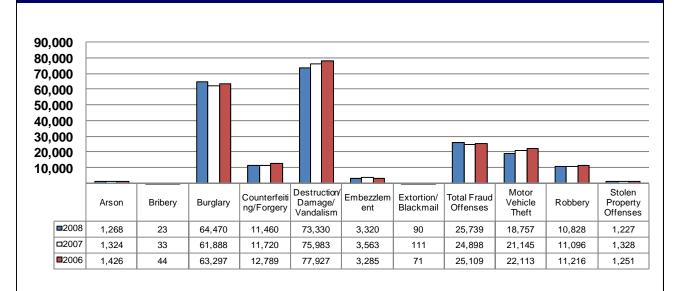


Crimes Against Persons—Assault Offenses 3 Year Comparison

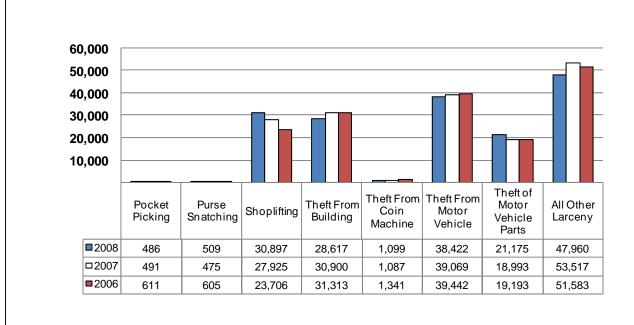




Crimes Against Property—Excluding Larceny/Theft 3 Year Comparison

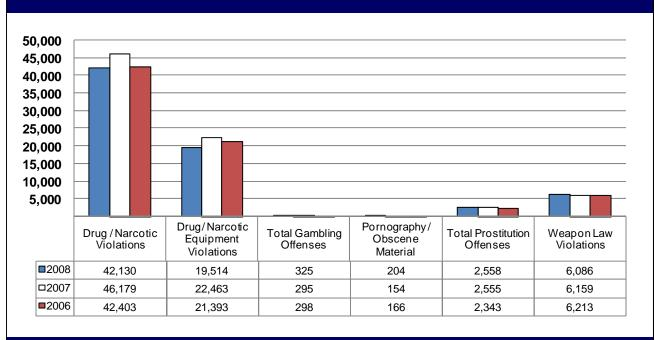


Crimes Against Property— Larceny/Theft 3 Year Comparison

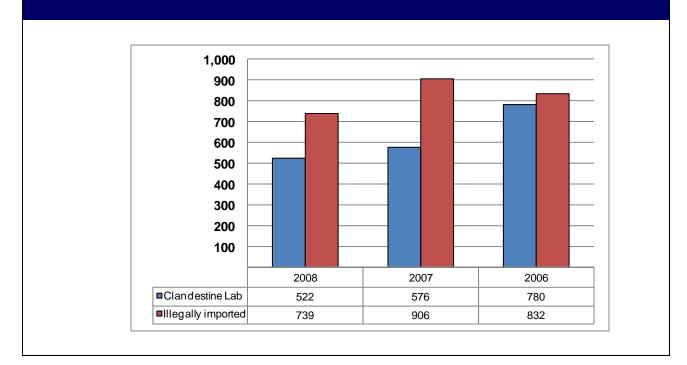





Crimes Against Society 3 Year Comparison

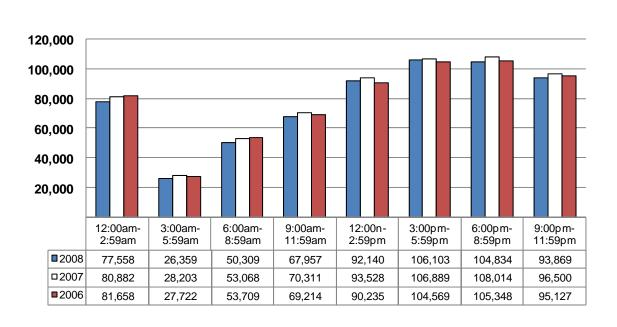


Clandestine Laboratory vs. Illegally Imported Drug Origin for Methamphetamine 3 Year Comparison

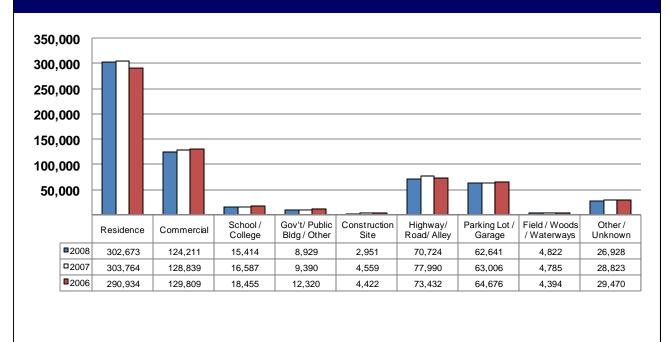




Group A Offenses by Time of Day 3—Year Comparison



Group A Offenses by Location Group 3—Year Comparison





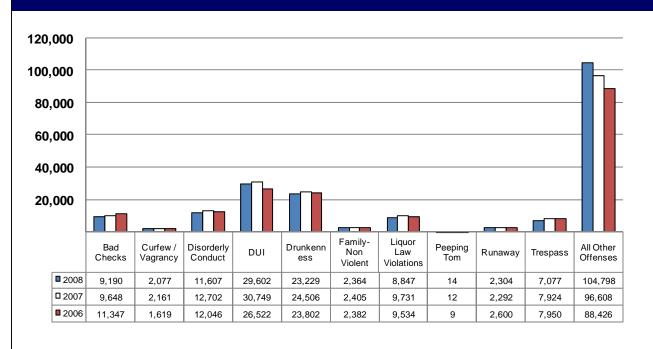
Total Arre	ests —	Three	Year C	Compa	rison	
		Arrests		P	ercent Change	
TIBRS Group A Arrests	2008	2007	2006	2007 to 2008	2006 to 2007	2006 to 2008
Crimes Against Persons - Total	50,165	50,464	50,383	-0.6%	0.2%	-0.4%
Murder	327	335	322	-2.4%	4.0%	1.6%
Negligent Manslaughter	16	13	18	23.1%	-27.8%	-11.1%
Kidnapping/Abduction	454	447	437	1.6%	2.3%	3.9%
Forcible Rape	416	428	436	-2.8%	-1.8%	-4.6%
Forcible Sodomy	68	70	66	-2.9%	6.1%	3.0%
Sexual Assault w/Object	57	56	57	1.8%	-1.8%	0.0%
Forcible Fondling	412	416	478	-1.0%	-13.0%	-13.8%
Incest	10	11	21	-9.1%	-47.6%	-52.4%
Statutory Rape	247	249	273	-0.8%	-8.8%	-9.5%
Aggravated Assault	11,609	11,709	12,053	-0.9%	-2.9%	-3.7%
Simple Assault	33,557	33,733	33,219	-0.5%	1.5%	1.0%
Intimidation	2,753	2,754	2,702	0.0%	1.9%	1.9%
Stalking	239	243	301	-1.6%	-19.3%	-20.6%
Crimes Against Property - Total	60,054	60,533	58,215	-0.8%	4.0%	3.2%
Arson	308	322	256	-4.3%	25.8%	20.3%
Bribery	13	15	14	-13.3%	7.1%	-7.1%
Burglary	7,254	7,364	7,079	-1.5%	4.0%	2.5%
Counterfeiting/Forgery	3,121	3,204	3,555	-2.6%	-9.9%	-12.2%
Destruction/Damage/Vandalism	5,047	5,107	5,249	-1.2%	-2.7%	-3.8%
Embezzlement	1,066	1,059	1,127	0.7%	-6.0%	-5.4%
Extortion/Blackmail	14	19	30	-26.3%	-36.7%	-53.3%
Fraud - False Pretenses	1,551	1,564	1,573	-0.8%	-0.6%	-1.4%
Fraud - Credit Card/ATM	692	692	747	0.0%	-7.4%	-7.4%
Fraud - Impersonation	1,799	1,797	1,862	0.1%	-3.5%	-3.4%
Fraud - Welfare	63	53	68	18.9%	-22.1%	-7.4%
Fraud - Wire	18	18	11	0.0%	63.6%	63.6%
Motor Vehicle Theft	2,629	2,625	2,896	0.2%	-9.4%	-9.2%
Robbery	2,935	3,027	3,139	-3.0%	-3.6%	-6.5%
Stolen Property Offense	900	888	922	1.4%	-3.7%	-2.4%
Theft - Pocket Picking	105	103	29	1.9%	255.2%	262.1%
Theft - Purse Snatching	61	64	77	-4.7%	-16.9%	-20.8%
Theft - Shoplifting	21,836	21,756	18,378	0.4%	18.4%	18.8%
Theft from Building	3,238	3,247	3,235	-0.3%	0.4%	0.1%
Theft from Coin Machine	152	165	162	-7.9%	1.9%	-6.2%
Theft from Motor Vehicle	1,912	1,970	1,834	-2.9%	7.4%	4.3%
Theft of Motor Vehicle Parts	764	772	669	-1.0%	15.4%	14.2%
Theft - All Other Larceny	4,576	4,702	5,303	-2.7%	-11.3%	-13.7%
Crimes Against Society - Total	52,424	52,959	57,946	-1.0%	-8.6%	-9.5%
Drug/Narcotic Violations	38,807	39,262	42,709	-1.2%	-8.1%	-9.1%
Drug/Narcotic Equipment Violations	7,557	7,614	8,984	-0.7%	-15.2%	-15.9%
Gambling-Betting/Wagering	244	242	194	0.8%	24.7%	25.8%
Gambling-Operating/Promoting	44	44	90	0.0%	-51.1%	-51.1%
Gambling-Equipment Violation	71	71	50	0.0%	42.0%	42.0%
Gambling-Sports Tampering	0	0	0	0.0%	0.0%	0.0%
Pornography/Obscene Materials	67	69	42	-2.9%	64.3%	59.5%
Prostitution	2,066	2,067	2,172	0.0%	-4.8%	-4.9%
Prostitution-Assisting/Promoting	56	57	59	-1.8%	-3.4%	-5.1%
Weapon Law Violations	3,512	3,533	3,646	-0.6%	-3.1%	-3.7%
Total Group A Arrests	162,643	163,956	166,544	-0.8%	-1.6%	-2.3%



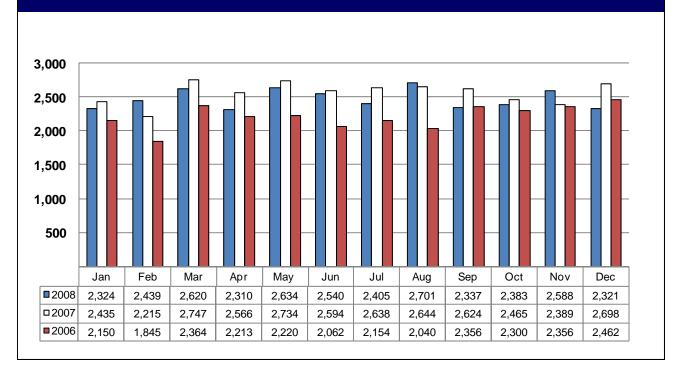
TIBRS Group A Arrests 2008 2007 2006 2008 2007 Crimes Against Persons - Total 7,407 7,425 7,404 -0.2% 0.3% Murder 17 17 17 17 0.0% 5.0.0% Murder 1 1 1 2.0.0% 5.0.0% Kidnapping/Abduction 19 18 13 5.6% 38.5% Forcible Fooding 68 70 71 2.9% 1.1% 68.2% Sexual Assault W/Object 20 20 12 0.0% 66.7% 56.7% Forcible Fonding 112 113 117 -0.9% 66.7% 56.7% Incest 4 4 4 2 0.0% 100.0% 200.0% Aggravated Assault 1,130 1,131 1,261 -0.1% -10.3% Simple Assault 5,667 5,677 5,544 -0.2% 1,4% Intimidation 327 33 3 17 0.0% <th>Juvenile Al</th> <th>rrests –</th> <th>- Three</th> <th>e Year</th> <th>r Comp</th> <th>parison</th> <th></th>	Juvenile Al	rrests –	- Three	e Year	r Comp	parison	
TIBRS Group A Arrests 2008 2007 2006 2008 2007 2006 2008 2007 2006 2008 2007 2006 2008 2007 2006 2008 2007 2006 2008 2007 2006 2008 2007 2009			Arrests		P	ercent Change	
Crimes Against Persons - Total 7,407 7,425 7,404 -0.2% 0.3% Murder 17 17 17 17 0.0% 0.0% Negligent Manslaughter 1 1 1 2 0.0% 50.0% Kidnapping/Abductton 19 18 13 5.6% 38.5% Forcible Rape 68 70 71 2.9% 68.2% Forcible Sodomy 36 37 22 2.7% 68.2% Sexual Assault WObject 20 20 12 0.0% 66.7% Forcible Fondling 112 113 117 -0.9% -3.4% Incest 4 4 2 0.0% 100.0% Statutory Rape 3 3 1 0.0% 200.0% Aggravated Assault 1,130 1,131 1,261 -0.1% -10.3% Simple Assault 5,667 5,677 5,544 -0.2% 2.4% Intimidation 327 331 <th>TIPPS Crave A Arresta</th> <th>2000</th> <th>2007</th> <th>2007</th> <th></th> <th></th> <th>2006 to 2008</th>	TIPPS Crave A Arresta	2000	2007	2007			2006 to 2008
Murder							0.0%
Negligent Manslaughter							0.0%
Kidnapping/Abduction 19 18 13 5.6% 38.5% Forcible Rape 68 70 71 2.9% -1.4% Forcible Soudomy 36 37 22 -2.7% 68.2% Sexual Assault W/Object 20 20 12 0.0% 66.7% Forcible Fooding 112 113 117 0.0% 66.7% Forcible Fooding 112 113 117 0.0% 3.34 Incest 4 4 2 0.0% 100.0% Aggravated Assault 1.130 1.131 1.261 -0.1% -10.3% Simple Assault 5.667 5.677 5.544 -0.2% 2.4% Interidation 327 331 325 -1.2% 1.8% Stalking 3 3 17 0.0% -82.4% Crimes Against Property - Total 10,043 10,043 9,389 0.0% 7.0% Arson 85 93 93 8.6% <td></td> <td></td> <td></td> <td></td> <td></td> <td></td> <td>-50.0%</td>							-50.0%
Forcible Rape							46.2%
Forcible Sodomy							-4.2%
Sexual Assault w/Object 20 20 12 0.0% 66.7%							63.6%
Forcible Fondling							66.7%
Incest	-						-4.3%
Statutory Rape 3 3 1 0.0% 200.0% Aggravated Assault 1,130 1,131 1,261 -0.1% -10.3% Simple Assault 5,667 5,677 5,544 -0.2% 2,4% Intimidation 327 331 325 -1.2% 1.8% Stalking 3 1,0043 3.17 0.0% -82.4% Crimes Against Property - Total 10,043 10,043 9,389 0.0% 7.0% Arson 85 93 9,389 0.0% 7.0% Bribery 0 0 0 0 N/A N/A Burglary 1,516 1,522 1,432 -0.4% 6.3% Counterfeiting/Forgery 96 97 90 -1.0% 7.8% Destruction/Damage/Vandalism 1,531 1,526 1,532 0.3% -0.4% Extortion/Blackmail 3 4 1 -25.0% 300.0% Extraud - Fase Pretenses 41 43 32 4.7% 34.4% Fraud - Fase Pretenses 41 43 32 4.7% 34.4% Fraud - Impersonation 113 109 102 3.7% 6.9% Fraud - Wifer 0 0 0 N/A N/A Motor Vehicle Theft 475 472 479 0.6% -1.5% Robbery 549 551 556 -0.4% -0.9% Stolen Property Offense 58 60 68 -3.3% -11.8% Theft - Pocket Picking 20 21 9 -4.8% 133.3% Theft - Pocket Picking 3,879 3,856 3,400 0.6% 13.4% Theft from Building 528 511 516 3.3% -1.0% Theft from Coin Machine 14 14 12 10,0% 16.7% Theft from Coin Machine 14 14 12 10,0% 16.7% Theft from Coin Machine 3,262 3,249 3,495 0.4% -7.0% Theft from Coin Machine 3,262 3,249 3,495 0.4% -7.0% Theft from Coin Machine 3,262 3,249 3,495 0.4% -7.0% Theft from Coin Machine 3,262 3,249 3,495 0.4% -7.0% Theft from Coin Machine 3,262 3,249 3,495 0.4% -7.0% Theft from Coin Machine 3,262 3,249 3,495 0.4% -7.0% Theft from Coin Machine 3,262 3,249 3,495 0.4% -7.0% Theft from Coin Machine 3,262 3,249 3,495 0.4% -7.0% Theft from Coin Machine 3,262 3,249 3,495 0.4% -7.0% Theft from Coin Machine 3,262 3,249 3,495 0.4% -7.0% Theft from Coin Machine 3,262 3	5						100.0%
Aggravated Assault 1,130 1,131 1,261 -0,1% -10.3% Simple Assault 5,667 5,677 5,544 -0.2% 2,4% Intimidation 327 331 325 -1.2% 1.8% Stalking 3 3 17 0.0% -82,4% Crimes Against Property - Total 10,043 10,043 9,389 0.0% 7.0% Arson 85 93 93 -8.6% 0.0% N/A N/A Burglary 1,516 1,522 1,432 -0.4% 6.3% Counterfeiting/Forgery 96 97 90 -1.0% 7.8% Destruction/Damage/Vandalism 1,531 1,526 1,532 0.3% -0.4% 6.3% Extortion/Blackmail 4 4 1 -25.0% 300.0% Fraud -14.8% 28.6% Extortion/Blackmail 3 4 1 -25.0% 300.0% Fraud -14.8% 28.6% Extortion/Blackmail 3 4 1 -25.0%							200.0%
Simple Assault			-	• 1			-10.4%
Intimidation 327 331 325 -1.2% 1.8% Stalking 3 3 17 0.0% -82.4% Crimes Against Property - Total 10,043 10,043 9,389 0.0% 7.0% Arson 85 93 93 -8.6% 0.0% Bribery 0 0 0 0 N/A							2.2%
Stalking 3							
Crimes Against Property - Total 10,043 10,043 9,389 0.0% 7.0% Arson 85 93 93 8.6% 0.0% Bribery 0 0 0 N/A N/A Burglary 1,516 1,522 1,432 -0.4% 6.3% Counterfeiting/Forgery 96 97 90 -1.0% 7.8% Destruction/Damage/Vandalism 1,531 1,526 1,532 0.3% -0.4% Entbezzlement 46 54 42 -14.8% 28.6% Extortion/Blackmail 3 4 1 -25.0% 300.0% Fraud - False Pretenses 41 43 32 -4.7% 34.4% Extortion/Blackmail 3 4 1 -25.0% 300.0% Fraud - Fraud - Welfare 0 0 0 N/A N/A Fraud - Urier 0 0 0 N/A N/A Motor Vehicle Theft 475 472 479							0.6%
Arson 85 93 93 -8.6% 0.0% Bribery 0 0 0 0 N/A N/A Burglary 1,516 1,522 1,432 -0.4% 6.3% Counterfeiting/Forgery 96 97 90 -1.0% 7.8% Destruction/Damage/Vandalism 1,531 1,526 1,532 0.3% -0.4% Embezzlement 46 54 42 -14.8% 28.6% Extortion/Blackmail 3 4 1 -25.0% 300.0% Fraud - False Pretenses 41 43 32 -4.7% 34.4% Fraud - Impersonation 113 109 102 3.7% 6.9% Fraud - Welfare 0 0 0 N/A N/A Fraud - Welfare 0 0 0 N/A N/A Motor Vehicle Theft 475 472 479 0.6% -1.5% Robbery 549 551 556 -0.4%							-82.4% 7.0%
Bribery				· ·			-8.6%
Burglary							-8.6% N/A
Counterfeiting/Forgery 96 97 90 -1.0% 7.8% Destruction/Damage/Vandalism 1,531 1,526 1,532 0.3% -0.4% Embezzlement 46 54 42 -14.8% 28.6% Extortion/Blackmail 3 4 1 -25.0% 300.0% Fraud - False Pretenses 41 43 32 -4.7% 34.4% Fraud - Credit Card/ATM 122 118 50 3.4% 136.0% Fraud - Universonation 113 109 102 3.7% 6.9% Fraud - Welfare 0 0 0 N/A N/A Fraud - Wire 0 0 0 N/A N/A Motor Vehicle Theft 475 472 479 0.6% -1.5% Robbery 549 551 556 -0.4% -0.9% Stolen Property Offense 58 60 68 -3.3% -11.8% Theft - Pocket Picking 20 21	3		-	-			5.9%
Destruction/Damage/Vandalism 1,531 1,526 1,532 0.3% -0.4% Embezzlement 46 54 42 -14.8% 28.6% Extortion/Blackmail 3 4 1 -25.0% 300.0% Fraud - False Pretenses 41 43 32 -4.7% 34.4% Fraud - Credit Card/ATM 122 118 50 3.4% 136.0% Fraud - Impersonation 113 109 102 3.7% 6.9% Fraud - Welfare 0 0 0 0 N/A N	3 3						
Embezzlement 46 54 42 -14.8% 28.6% Extortion/Blackmail 3 4 1 -25.0% 300.0% Fraud - False Pretenses 41 43 32 -4.7% 34.4% Fraud - Credit Card/ATM 122 118 50 3.4% 136.0% Fraud - Impersonation 113 109 102 3.7% 6.9% Fraud - Welfare 0 0 0 N/A N/A Fraud - Wire 0 0 0 N/A N/A Motor Vehicle Theft 475 472 479 0.6% -1.5% Robbery 549 551 556 -0.4% -0.9% Stolen Property Offense 58 60 68 -3.3% -11.8% Theft - Pocket Picking 20 21 9 -4.8% 133.3% Theft - Purse Snatching 10 10 16 0.0% -37.5% Theft - Poscket Picking 3,879 3,856 3,400<							6.7%
Extortion/Blackmail 3 4 1 -25.0% 300.0% Fraud - False Pretenses 41 43 32 -4.7% 34.4% Fraud - Credit Card/ATM 122 118 50 3.4% 136.0% Fraud - Impersonation 113 109 102 3.7% 6.9% Fraud - Welfare 0 0 0 N/A N/A Fraud - Wire 0 0 0 N/A N/A Motor Vehicle Theft 475 472 479 0.6% -1.5% Robbery 549 551 556 -0.4% -0.9% Stolen Property Offense 58 60 68 -3.3% -11.8% Theft - Pocket Picking 20 21 9 -4.8% 133.33% Theft - Purse Snatching 10 10 16 0.0% -37.5% Theft - Purse Snatching 3,879 3,856 3,400 0.6% 13.4% Theft rom Building 528 511		· ·					-0.1%
Fraud - False Pretenses 41 43 32 -4.7% 34.4% Fraud - Credit Card/ATM 122 118 50 3.4% 136.0% Fraud - Impersonation 113 109 102 3.7% 6.9% Fraud - Weifare 0 0 0 N/A N/A Fraud - Wire 0 0 0 N/A N/A Motor Vehicle Theft 475 472 479 0.6% -1.5% Robbery 549 551 556 -0.4% -0.9% Stolen Property Offense 58 60 68 -3.3% -11.8% Theft - Pocket Picking 20 21 9 -4.8% 133.3% Theft - Purse Snatching 10 10 16 0.0% -37.5% Theft - Purse Snatching 3,879 3,856 3,400 0.6% 13.4% Theft of Motor Vehicle 336 348 272 -3.4% 27.9% Theft from Motor Vehicle Parts 67							9.5% 200.0%
Fraud - Credit Card/ATM 122 118 50 3.4% 136.0% Fraud - Impersonation 113 109 102 3.7% 6.9% Fraud - Welfare 0 0 0 N/A N/A Fraud - Wire 0 0 0 N/A N/A Motor Vehicle Theft 475 472 479 0.6% -1.5% Robbery 549 551 556 -0.4% -0.9% Stolen Property Offense 58 60 68 -3.3% -11.8% Theft - Pocket Picking 20 21 9 -4.8% 133.3% Theft - Purse Snatching 10 10 16 0.0% -37.5% Theft - Shoplifting 3,879 3,856 3,400 0.6% 13.4% Theft from Building 528 511 516 3.3% -1.0% Theft from Coin Machine 14 14 12 0.0% 16.7% Theft from Motor Vehicle 336 348			•				
Fraud - Impersonation 113 109 102 3.7% 6.9% Fraud - Welfare 0 0 0 0 N/A N/A Fraud - Wire 0 0 0 0 N/A N/A Motor Vehicle Theft 475 472 479 0.6% -1.5% Robbery 549 551 556 -0.4% -0.9% Stolen Property Offense 58 60 68 -3.3% -11.8% Theft - Pocket Picking 20 21 9 -4.8% 133.3% Theft - Purse Snatching 10 10 16 0.0% -37.5% Theft - Shoplifting 3,879 3,856 3,400 0.6% 13.4% Theft from Building 528 511 516 3.3% -1.0% Theft from Motor Vehicle 336 348 272 -3.4% 27.9% Theft of Motor Vehicle Parts 67 76 73 -11.8% 4.1% Theft of Motor Vehicle Parts <td></td> <td></td> <td></td> <td></td> <td></td> <td></td> <td>28.1%</td>							28.1%
Fraud - Welfare 0 0 0 N/A N/A Fraud - Wire 0 0 0 0 N/A N/A Motor Vehicle Theft 475 472 479 0.6% -1.5% Robbery 549 551 556 -0.4% -0.9% Stolen Property Offense 58 60 68 -3.3% -11.8% Theft - Pocket Picking 20 21 9 -4.8% 133.3% Theft - Purse Snatching 10 10 16 0.0% -37.5% Theft - Shoplifting 3,879 3,856 3,400 0.6% 13.4% Theft from Building 528 511 516 3.3% -1.0% Theft from Coin Machine 14 14 12 0.0% 16.7% Theft from Motor Vehicle 336 348 272 -3.4% 27.9% Theft of Motor Vehicle Parts 67 76 73 -11.8% 4.1% Theft of Motor Vehicle Parts 67 </td <td></td> <td></td> <td></td> <td></td> <td></td> <td></td> <td>144.0%</td>							144.0%
Fraud - Wire 0 0 0 N/A N/A Motor Vehicle Theft 475 472 479 0.6% -1.5% Robbery 549 551 556 -0.4% -0.9% Stolen Property Offense 58 60 68 -3.3% -11.8% Theft - Pocket Picking 20 21 9 -4.8% 133.3% Theft - Purse Snatching 10 10 16 0.0% -37.5% Theft - Shoplifting 3,879 3,856 3,400 0.6% 13.4% Theft from Building 528 511 516 3.3% -1.0% Theft from Coin Machine 14 14 12 0.0% 16.7% Theft from Motor Vehicle 336 348 272 -3.4% 27.9% Theft of Motor Vehicle Parts 67 76 73 -11.8% 4.1% Theft - All Other Larceny 554 558 614 -0.7% -9.1% Crimes Against Society - Total 4							10.8%
Motor Vehicle Theft 475 472 479 0.6% -1.5% Robbery 549 551 556 -0.4% -0.9% Stolen Property Offense 58 60 68 -3.3% -11.8% Theft - Pocket Picking 20 21 9 -4.8% 133.3% Theft - Purse Snatching 10 10 16 0.0% -37.5% Theft - Shoplifting 3,879 3,856 3,400 0.6% 13.4% Theft from Building 528 511 516 3.3% -1.0% Theft from Motor Vehicle 336 348 272 -3.4% 27.9% Theft of Motor Vehicle Parts 67 76 73 -11.8% 4.1% Theft - All Other Larceny 554 558 614 -0.7% -9.1% Crimes Against Society - Total 4,315 4,296 4,670 0.4% -7.0% Drug/Narcotic Violations 3,262 3,249 3,495 0.4% -7.0% Gambli							N/A
Robbery 549 551 556 -0.4% -0.9% Stolen Property Offense 58 60 68 -3.3% -11.8% Theft - Pocket Picking 20 21 9 -4.8% 133.3% Theft - Purse Snatching 10 10 16 0.0% -37.5% Theft - Shoplifting 3,879 3,856 3,400 0.6% 13.4% Theft from Building 528 511 516 3.3% -1.0% Theft from Coin Machine 14 14 12 0.0% 16.7% Theft from Motor Vehicle 336 348 272 -3.4% 27.9% Theft of Motor Vehicle Parts 67 76 73 -11.8% 4.1% Theft - All Other Larceny 554 558 614 -0.7% -9.1% Crimes Against Society - Total 4,315 4,296 4,670 0.4% -8.0% Drug/Narcotic Violations 3,262 3,249 3,495 0.4% -7.0% Drug/				_			N/A
Stolen Property Offense 58 60 68 -3.3% -11.8% Theft - Pocket Picking 20 21 9 -4.8% 133.3% Theft - Purse Snatching 10 10 16 0.0% -37.5% Theft - Shoplifting 3,879 3,856 3,400 0.6% 13.4% Theft from Building 528 511 516 3.3% -1.0% Theft from Coin Machine 14 14 12 0.0% 16.7% Theft from Motor Vehicle 336 348 272 -3.4% 27.9% Theft of Motor Vehicle Parts 67 76 73 -11.8% 4.1% Theft - All Other Larceny 554 558 614 -0.7% -9.1% Crimes Against Society - Total 4,315 4,296 4,670 0.4% -8.0% Drug/Narcotic Violations 3,262 3,249 3,495 0.4% -7.0% Drug/Narcotic Equipment Violations 301 293 304 2.7% -3.6%							-0.8%
Theft - Pocket Picking 20 21 9 -4.8% 133.3% Theft - Purse Snatching 10 10 16 0.0% -37.5% Theft - Shoplifting 3,879 3,856 3,400 0.6% 13.4% Theft from Building 528 511 516 3.3% -1.0% Theft from Coin Machine 14 14 12 0.0% 16.7% Theft from Motor Vehicle 336 348 272 -3.4% 27.9% Theft of Motor Vehicle Parts 67 76 73 -11.8% 4.1% Theft - All Other Larceny 554 558 614 -0.7% -9.1% Crimes Against Society - Total 4,315 4,296 4,670 0.4% -8.0% Drug/Narcotic Violations 3,262 3,249 3,495 0.4% -7.0% Drug/Narcotic Equipment Violations 301 293 304 2.7% -3.6% Gambling-Betting/Wagering 47 47 23 0.0% 104.3%							-1.3%
Theft - Purse Snatching 10 10 16 0.0% -37.5% Theft - Shoplifting 3,879 3,856 3,400 0.6% 13.4% Theft from Building 528 511 516 3.3% -1.0% Theft from Coin Machine 14 14 12 0.0% 16.7% Theft from Motor Vehicle 336 348 272 -3.4% 27.9% Theft of Motor Vehicle Parts 67 76 73 -11.8% 4.1% Theft - All Other Larceny 554 558 614 -0.7% -9.1% Crimes Against Society - Total 4,315 4,296 4,670 0.4% -8.0% Drug/Narcotic Violations 3,262 3,249 3,495 0.4% -7.0% Drug/Narcotic Equipment Violations 301 293 304 2.7% -3.6% Gambling-Betting/Wagering 47 47 23 0.0% N/A Gambling-Equipment Violation 5 5 7 0.0% -28.6%							-14.7%
Theft - Shoplifting 3,879 3,856 3,400 0.6% 13.4% Theft from Building 528 511 516 3.3% -1.0% Theft from Coin Machine 14 14 12 0.0% 16.7% Theft from Motor Vehicle 336 348 272 -3.4% 27.9% Theft of Motor Vehicle Parts 67 76 73 -11.8% 4.1% Theft - All Other Larceny 554 558 614 -0.7% -9.1% Crimes Against Society - Total 4,315 4,296 4,670 0.4% -8.0% Drug/Narcotic Violations 3,262 3,249 3,495 0.4% -7.0% Drug/Narcotic Equipment Violations 301 293 304 2.7% -3.6% Gambling-Betting/Wagering 47 47 23 0.0% 104.3% Gambling-Coperating/Promoting 2 2 0 0.0% N/A Gambling-Sports Tampering 0 0 0 N/A N/A				-			122.2%
Theft from Building 528 511 516 3.3% -1.0% Theft from Coin Machine 14 14 12 0.0% 16.7% Theft from Motor Vehicle 336 348 272 -3.4% 27.9% Theft of Motor Vehicle Parts 67 76 73 -11.8% 4.1% Theft - All Other Larceny 554 558 614 -0.7% -9.1% Crimes Against Society - Total 4,315 4,296 4,670 0.4% -8.0% Drug/Narcotic Violations 3,262 3,249 3,495 0.4% -7.0% Drug/Narcotic Equipment Violations 301 293 304 2.7% -3.6% Gambling-Betting/Wagering 47 47 23 0.0% 104.3% Gambling-Operating/Promoting 2 2 0 0.0% N/A Gambling-Sports Tampering 0 0 0 N/A N/A Prostitution 25 26 37 -3.8% -29.7%							-37.5%
Theft from Coin Machine 14 14 12 0.0% 16.7% Theft from Motor Vehicle 336 348 272 -3.4% 27.9% Theft of Motor Vehicle Parts 67 76 73 -11.8% 4.1% Theft - All Other Larceny 554 558 614 -0.7% -9.1% Crimes Against Society - Total 4,315 4,296 4,670 0.4% -8.0% Drug/Narcotic Violations 3,262 3,249 3,495 0.4% -7.0% Drug/Narcotic Equipment Violations 301 293 304 2.7% -3.6% Gambling-Betting/Wagering 47 47 23 0.0% 104.3% Gambling-Operating/Promoting 2 2 0 0.0% N/A Gambling-Equipment Violation 5 5 7 0.0% -28.6% Gambling-Sports Tampering 0 0 0 N/A N/A Prostitution 25 26 37 -3.8% -29.7%							14.1%
Theft from Motor Vehicle 336 348 272 -3.4% 27.9% Theft of Motor Vehicle Parts 67 76 73 -11.8% 4.1% Theft - All Other Larceny 554 558 614 -0.7% -9.1% Crimes Against Society - Total 4,315 4,296 4,670 0.4% -8.0% Drug/Narcotic Violations 3,262 3,249 3,495 0.4% -7.0% Drug/Narcotic Equipment Violations 301 293 304 2.7% -3.6% Gambling-Betting/Wagering 47 47 23 0.0% 104.3% Gambling-Operating/Promoting 2 2 0 0.0% N/A Gambling-Equipment Violation 5 5 7 0.0% -28.6% Gambling-Sports Tampering 0 0 0 N/A N/A Pornography/Obscene Materials 4 4 8 0.0% -50.0% Prostitution 25 26 37 -3.8% -29.7%							2.3%
Theft of Motor Vehicle Parts 67 76 73 -11.8% 4.1% Theft - All Other Larceny 554 558 614 -0.7% -9.1% Crimes Against Society - Total 4,315 4,296 4,670 0.4% -8.0% Drug/Narcotic Violations 3,262 3,249 3,495 0.4% -7.0% Drug/Narcotic Equipment Violations 301 293 304 2.7% -3.6% Gambling-Betting/Wagering 47 47 23 0.0% 104.3% Gambling-Operating/Promoting 2 2 0 0.0% N/A Gambling-Equipment Violation 5 5 7 0.0% -28.6% Gambling-Sports Tampering 0 0 0 N/A N/A Pornography/Obscene Materials 4 4 8 0.0% -50.0% Prostitution 25 26 37 -3.8% -29.7%							16.7%
Theft - All Other Larceny 554 558 614 -0.7% -9.1% Crimes Against Society - Total 4,315 4,296 4,670 0.4% -8.0% Drug/Narcotic Violations 3,262 3,249 3,495 0.4% -7.0% Drug/Narcotic Equipment Violations 301 293 304 2.7% -3.6% Gambling-Betting/Wagering 47 47 23 0.0% 104.3% Gambling-Operating/Promoting 2 2 0 0.0% N/A Gambling-Equipment Violation 5 5 7 0.0% -28.6% Gambling-Sports Tampering 0 0 0 N/A N/A Pornography/Obscene Materials 4 4 8 0.0% -50.0% Prostitution 25 26 37 -3.8% -29.7%							23.5%
Crimes Against Society - Total 4,315 4,296 4,670 0.4% -8.0% Drug/Narcotic Violations 3,262 3,249 3,495 0.4% -7.0% Drug/Narcotic Equipment Violations 301 293 304 2.7% -3.6% Gambling-Betting/Wagering 47 47 23 0.0% 104.3% Gambling-Operating/Promoting 2 2 0 0.0% N/A Gambling-Equipment Violation 5 5 7 0.0% -28.6% Gambling-Sports Tampering 0 0 0 N/A N/A Pornography/Obscene Materials 4 4 8 0.0% -50.0% Prostitution 25 26 37 -3.8% -29.7%							-8.2%
Drug/Narcotic Violations 3,262 3,249 3,495 0.4% -7.0% Drug/Narcotic Equipment Violations 301 293 304 2.7% -3.6% Gambling-Betting/Wagering 47 47 23 0.0% 104.3% Gambling-Operating/Promoting 2 2 0 0.0% N/A Gambling-Equipment Violation 5 5 7 0.0% -28.6% Gambling-Sports Tampering 0 0 0 N/A N/A Pornography/Obscene Materials 4 4 8 0.0% -50.0% Prostitution 25 26 37 -3.8% -29.7%							-9.8%
Drug/Narcotic Equipment Violations 301 293 304 2.7% -3.6% Gambling-Betting/Wagering 47 47 23 0.0% 104.3% Gambling-Operating/Promoting 2 2 0 0.0% N/A Gambling-Equipment Violation 5 5 7 0.0% -28.6% Gambling-Sports Tampering 0 0 0 N/A N/A Pornography/Obscene Materials 4 4 8 0.0% -50.0% Prostitution 25 26 37 -3.8% -29.7%							-7.6%
Gambling-Betting/Wagering 47 47 23 0.0% 104.3% Gambling-Operating/Promoting 2 2 0 0.0% N/A Gambling-Equipment Violation 5 5 7 0.0% -28.6% Gambling-Sports Tampering 0 0 0 N/A N/A Pornography/Obscene Materials 4 4 8 0.0% -50.0% Prostitution 25 26 37 -3.8% -29.7%							-6.7%
Gambling-Operating/Promoting 2 2 0 0.0% N/A Gambling-Equipment Violation 5 5 7 0.0% -28.6% Gambling-Sports Tampering 0 0 0 N/A N/A Pornography/Obscene Materials 4 4 8 0.0% -50.0% Prostitution 25 26 37 -3.8% -29.7%							-1.0%
Gambling-Equipment Violation 5 5 7 0.0% -28.6% Gambling-Sports Tampering 0 0 0 N/A N/A Pornography/Obscene Materials 4 4 8 0.0% -50.0% Prostitution 25 26 37 -3.8% -29.7%							104.3%
Gambling-Sports Tampering 0 0 N/A N/A Pornography/Obscene Materials 4 4 8 0.0% -50.0% Prostitution 25 26 37 -3.8% -29.7%							N/A
Pornography/Obscene Materials 4 4 8 0.0% -50.0% Prostitution 25 26 37 -3.8% -29.7%							-28.6%
Prostitution 25 26 37 -3.8% -29.7%							N/A
	9 1 3						-50.0%
							-32.4%
Prostitution-Assisting/Promoting 1 1 3 0.0% -66.7%				_			-66.7%
Weapon Law Violations 668 669 793 -0.1% -15.6% Total Group A Arrests 21,765 21,764 21,463 0.0% 1.4%							-15.8% 1.4%



Group B Arrests 3—Year Comparison



DUI Arrests 3—Year Comparison





Total Victi		Victims			Percent Change		
				2007 to	2006 to	2006 to	
TIBRS Group A Offenses	2008	2007	2006	2008	2007	2008	
Crimes Against Persons - Total	166,796	172,413	166,855	-3.3%	3.3%	0.0%	
Murder	408	403	422	1.2%	-4.5%	-3.3%	
Negligent Manslaughter	19	15	15	26.7%	0.0%	26.7%	
Kidnapping/Abduction	1,231	1,475	1,341	-16.5%	10.0%	-8.2%	
Forcible Rape	2,078	2,230	2,262	-6.8%	-1.4%	-8.1%	
Forcible Sodomy	466	439	452	6.2%	-2.9%	3.1%	
Sexual Assault w/Object	311	311	285	0.0%	9.1%	9.1%	
Forcible Fondling	2,299	2,515	2,326	-8.6%	8.1%	-1.2%	
Incest	41	57	61	-28.1%	-6.6%	-32.8%	
Statutory Rape	660	681	713	-3.1%	-4.5%	-7.4%	
Aggravated Assault	31,027	32,187	31,712	-3.6%	1.5%	-2.2%	
Simple Assault	93,935	95,840	92,758	-2.0%	3.3%	1.3%	
Intimidation	32,624	34,391	32,734	-5.1%	5.1%	-0.3%	
Stalking	1,697	1,869	1,774	-9.2%	5.4%	-4.3%	
Crimes Against Property - Total	296,765	299,495	301,166	-0.9%	-0.6%	-1.5%	
Arson	1,130	1,156	1,286	-2.2%	-10.1%	-12.1%	
Bribery	21	27	36	-22.2%	-25.0%	-41.7%	
Burglary	57,152	53,100	52,928	7.6%	0.3%	8.0%	
Counterfeiting/Forgery	6,214	6,521	7,430	-4.7%	-12.2%	-16.4%	
Destruction/Damage/Vandalism	61,420	63,967	65,248	-4.0%	-2.0%	-5.9%	
Embezzlement	264	304	233	-13.2%	30.5%	13.3%	
Extortion/Blackmail	95	113	77	-15.9%	46.8%	23.4%	
Fraud - False Pretenses	3,949	4,152	4,291	-4.9%	-3.2%	-8.0%	
Fraud - Credit Card/ATM	6,586	5,589	4,660	17.8%	19.9%	41.3%	
Fraud - Impersonation	6,049	5,940	5,743	1.8%	3.4%	5.3%	
Fraud - Welfare	23	17	12	35.3%	41.7%	91.7%	
Fraud - Wire	378	361	348	4.7%	3.7%	8.6%	
Motor Vehicle Theft	17,451	19,917	20,430	-12.4%	-2.5%	-14.6%	
Robbery	13,528	13,871	14,014	-2.5%	-1.0%	-3.5%	
Stolen Property Offense	660	770	752	-14.3%	2.4%	-12.2%	
Theft - Pocket Picking	486	491	608	-1.0%	-19.2%	-20.1%	
Theft - Purse Snatching	509	483	609	5.4%	-20.7%	-16.49	
Theft - Shoplifting	152	155	93	-1.9%	66.7%	63.4%	
Theft from Building	25,474	26,879	27,352	-5.2%	-1.7%	-6.9%	
Theft from Coin Machine	87	108	128	-19.4%	-15.6%	-32.0%	
Theft from Motor Vehicle	39,377	39,981	39,980	-1.5%	0.0%	-1.5%	
Theft of Motor Vehicle Parts	19,145	17,415	17,823	9.9%	-2.3%	7.4%	
Theft - All Other Larceny	36,615	38,178	37,085	-4.1%	2.9%	-1.3%	
Total Individual Victims	463,561	471,908	468,021	-1.8%	0.8%	-1.0%	



Juvenile Vid	ctims -	Three	Year	Comp	oariso	n
		Victims			ercent Chang	
				2007 to	2006 to	2006 to
TIBRS Group A Offenses	2008	2007	2006	2008	2007	2008
Crimes Against Persons - Total	26,401	27,762	27,599	-4.9%	0.6%	-4.3%
Murder	44	31	32	41.9%	-3.1%	37.5%
Negligent Manslaughter	9	9	6	0.0%	50.0%	50.0%
Kidnapping/Abduction	393	540	475	-27.2%	13.7%	-17.3%
Forcible Rape	849	847	919	0.2%	-7.8%	-7.6%
Forcible Sodomy	312	303	314	3.0%	-3.5%	-0.6%
Sexual Assault w/Object	199	211	187	-5.7%	12.8%	6.4%
Forcible Fondling	1,634	1,748	1,681	-6.5%	4.0%	-2.8%
Incest	35	47	50	-25.5%	-6.0%	-30.0%
Statutory Rape	651	671	701	-3.0%	-4.3%	-7.1%
Aggravated Assault	4,370	4,561	4,849	-4.2%	-5.9%	-9.9%
Simple Assault	14,990	15,649	15,280	-4.2%	2.4%	-1.9%
Intimidation	2,806	3,008	2,954	-6.7%	1.8%	-5.0%
Stalking	109	137	151	-20.4%	-9.3%	-27.8%
Crimes Against Property - Total	6,940	7,533	7,127	-7.9%	5.7%	-2.6%
Arson	46	18	72	155.6%	-75.0%	-36.1%
Bribery	3	2	4	50.0%	-50.0%	-25.0%
Burglary	611	560	628	9.1%	-10.8%	-2.7%
Counterfeiting/Forgery	41	55	53	-25.5%	3.8%	-22.6%
Destruction/Damage/Vandalism	964	1,092	1,170	-11.7%	-6.7%	-17.6%
Embezzlement	2	0	3	N/A	-100.0%	-33.3%
Extortion/Blackmail	2	6	5	-66.7%	20.0%	-60.0%
Fraud - False Pretenses	35	44	35	-20.5%	25.7%	0.0%
Fraud - Credit Card/ATM	81	46	41	76.1%	12.2%	97.6%
Fraud - Impersonation	173	144	119	20.1%	21.0%	45.4%
Fraud - Welfare	0	2	0	-100.0%	N/A	N/A
Fraud - Wire	3	6	4	-50.0%	50.0%	-25.0%
Motor Vehicle Theft	111	109	138	1.8%	-21.0%	-19.6%
Robbery	963	983	992	-2.0%	-0.9%	-2.9%
Stolen Property Offense	8	9	9	-11.1%	0.0%	-11.1%
Theft - Pocket Picking	34	29	32	17.2%	-9.4%	6.3%
Theft - Purse Snatching	14	12	13	16.7%	-7.7%	7.7%
Theft - Shoplifting	5	3	1	66.7%	200.0%	400.0%
Theft from Building	1,583	1,772	1,496	-10.7%	18.4%	5.8%
Theft from Coin Machine	0	2	0	-100.0%	N/A	N/A
Theft from Motor Vehicle	934	1,075	870	-13.1%	23.6%	7.4%
Theft of Motor Vehicle Parts	250	324	339	-22.8%	-4.4%	-26.3%
Theft - All Other Larceny	1,077	1,240	1,103	-13.1%	12.4%	-2.4%
Total Individual Victims	33,341	35,295	34,726	-5.5%	1.6%	-4.0%



Domestic Violence - Three Year Comparison

Victims

	Victims			Pe	ercent Chang	je
				2007 to	2006 to	2006 to
TIBRS Group A Offenses	2008	2007	2006	2008	2007	2008
Murder	92	84	79	9.5%	6.3%	16.5%
Kidnapping/Abduction	703	810	659	-13.2%	22.9%	6.7%
Forcible Rape	556	590	597	-5.8%	-1.2%	-6.9%
Forcible Sodomy	175	148	167	18.2%	-11.4%	4.8%
Sexual Assault w/Object	102	99	94	3.0%	5.3%	8.5%
Forcible Fondling	635	681	639	-6.8%	6.6%	-0.6%
Incest	37	56	58	-33.9%	-3.4%	-36.2%
Statutory Rape	223	259	259	-13.9%	0.0%	-13.9%
Aggravated Assault	11,085	11,443	10,875	-3.1%	5.2%	1.9%
Simple Assault	56,512	56,944	55,268	-0.8%	3.0%	2.3%
Intimidation	11,659	11,894	11,359	-2.0%	4.7%	2.6%
Stalking	762	847	783	-10.0%	8.2%	-2.7%
Total Domestic Violence Victims	82,541	83,855	80,837	-1.6%	3.7%	2.1%

Arrests

	Arrests			Po	ercent Chang	je
TIBRS Group A Offenses	2008	2007	2006	2007 to 2008	2006 to 2007	2006 to 2008
Murder	84	61	57	37.7%	7.0%	47.4%
Kidnapping/Abduction	467	321	247	45.5%	30.0%	89.1%
Forcible Rape	270	200	189	35.0%	5.8%	42.9%
Forcible Sodomy	82	48	54	70.8%	-11.1%	51.9%
Sexual Assault w/Object	41	29	24	41.4%	20.8%	70.8%
Forcible Fondling	249	139	137	79.1%	1.5%	81.8%
Incest	17	30	14	-43.3%	114.3%	21.4%
Statutory Rape	120	114	109	5.3%	4.6%	10.1%
Aggravated Assault	7,739	6,796	6,103	13.9%	11.4%	26.8%
Simple Assault	33,823	25,201	23,605	34.2%	6.8%	43.3%
Intimidation	4,181	1,669	1,564	150.5%	6.7%	167.3%
Stalking	242	164	153	47.6%	7.2%	58.2%
Total Domestic Violence Arrests	47,315	34,772	32,256	36.1%	7.8%	46.7%



SHERIFF'S DEPARTMENTS



Anderson County Sheriff's Department - 2008

2007 Population Estimate	N/A
Offense Overview	
Offense Total	2,220
Number Cleared	765
Percent Cleared	34.46 %
Group A Crimes per 100,000 population	N/A
Arrest Overview	
Total Arrests	2,005
Adult Arrests	1,926
Juvenile Arrests	79
Unknown Age	0
Arrests per 100,000 population	N/A
Average number offenses/incident	1.14

Domestic Violence Victims		
Offense	Reported	Cleared
Murder	0	0
Aggravated Assault	49	36
Simple Assault	209	149
Intimidation	30	1
Stalking	0	0
Forcible Rape	3	0
Forcible Sodomy	0	0
Sexual Assault W/Object	0	0
Forcible Fondling	6	2
Incest	2	1
Statutory Rape	1	0
Kidnaping/Abduction	6	4
Total	306	193

TIBRS Group B Arrests		
Offense	Adult	Juvenile
Bad Checks	1	0
Curfew/Vagrancy	0	0
Disorderly Conduct	9	8
DUI	29	0
Drunkenness	38	0
Family-Non Violent	32	0
Liquor Law Violations	4	8
Peeping Tom	0	0
Runaway	0	3
Trespass	11	0
All Other Offenses	1,243	5
Total Group B	1,367	24

	Offenses		Arre	ests
TIBRS Group A Offenses	Reported	Cleared	Adult	Juvenile
Crimes Against Persons				
Murder	1	0	0	0
Negligent Manslaughter	0	0	0	0
Kidnaping/Abduction	9	4	3	0
Forcible Rape	15	2	0	0
Forcible Sodomy	0	0	0	0
Sexual Assault W/Object	0	0	0	0
Forcible Fondling	21	3	2	0
Incest	2	1	0	0
Statutory Rape	1	0	0	0
Aggravated Assault	112	68	42	4
Simple Assault	340	211	143	20
Intimidation	110	4	2	0
Stalking	0	0	0	0
Crimes Against Property				
Arson	15	1	0	1
Bribery	0	0	0	0
Burglary	364	41	47	1
Counterfeiting/Forgery	23	9	6	0
Destruction/Damage/Vandalism	205	27	13	6
Embezzlement	203	1	1	0
Extortion/Blackmail	' 	0	0	
Fraud - False Pretenses	14	7	8	
Fraud - Credit Card/ATM	26	6	3	
Fraud - Impersonation	32	24	22	0
Fraud - Welfare	0	0	0	
Fraud - Wire	0	0	0	0
Motor Vehicle Theft	94	14	6	0
Robbery	10	5	5	1
Stolen Property Offenses	17	6	6	0
Theft - Pocket-picking	2	1	1	
Theft - Purse Snatching	0	0	,	0
Theft - Shoplifting	15	8	7	2
Theft From Building	48	15	11	1
Theft From Coin Machine	1	0	0	0
Theft From Motor Vehicle	105	11	7	8
Theft of Motor Vehicle Parts	48	2	1	0
Theft - All Other Larceny	261	26	24	1
Crimes Against Society	201	20	24	ı
Drug/Narcotic Violations	181	170	151	10
"				
Drug/Narcotic Equipment Violations	134	90	44	0
Gambling - Betting/Wagering	0	0	0	0
Gambling - Operating/Promoting	0	0	0	0
Gambling - Equipment Violations	0	0	0	0
Gambling - Sports Tampering	0	0	0	0
Pornography/Obscene Material	1	0	0	0
Prostitution	1	1	1	0
Prostitution Assisting/Promoting	0	0	0	0
Weapon Law Violations	10	7	3	0
Total Group A Offenses	2,220	765	559	55



Bedford County Sheriff's Department - 2008

2007 Population Estimate	N/A
Offense Overview	
Offense Total	840
Number Cleared	257
Percent Cleared	30.60 %
Group A Crimes per 100,000 population	N/A
Arrest Overview	
Total Arrests	942
Adult Arrests	863
Juvenile Arrests	79
Unknown Age	0
Arrests per 100,000 population	N/A
Average number offenses/incident	1.16

Domestic Violence Victims		
Offense	Reported	Cleared
Murder	0	0
Aggravated Assault	8	8
Simple Assault	99	65
Intimidation	26	2
Stalking	0	0
Forcible Rape	0	0
Forcible Sodomy	2	2
Sexual Assault W/Object	0	0
Forcible Fondling	1	1
Incest	0	0
Statutory Rape	4	4
Kidnaping/Abduction	1	1
Total	141	83

TIBRS Group B Arrests		
Offense	Adult	Juvenile
Bad Checks	18	0
Curfew/Vagrancy	0	0
Disorderly Conduct	3	19
DUI	62	0
Drunkenness	15	0
Family-Non Violent	0	1
Liquor Law Violations	5	2
Peeping Tom	0	0
Runaway	0	1
Trespass	1	0
All Other Offenses	556	14
Total Group B	660	37

	Offenses		Arre	ests
TIBRS Group A Offenses	Reported	Cleared	Adult	Juvenile
Crimes Against Persons				
Murder	0	0	0	0
Negligent Manslaughter	0	0	0	0
Kidnaping/Abduction	1	1	1	0
Forcible Rape	1	1	1	0
Forcible Sodomy	2	2	0	2
Sexual Assault W/Object	0	0	0	0
Forcible Fondling	4	3	2	0
Incest	0	0	0	0
Statutory Rape	7	6	6	0
Aggravated Assault	31	20	14	4
Simple Assault	159	93	75	16
Intimidation	44	12	9	2
Stalking	0	0	0	0
Crimes Against Property		G	Ü	Ü
Arson	8	1	2	0
Bribery	0	0	0	0
Burglary	132	16	16	6
Counterfeiting/Forgery		2	2	0
I	6 95	9	5	0
Destruction/Damage/Vandalism Embezzlement		_		
	0	0	0	0
Extortion/Blackmail	0	0	0	0
Fraud - False Pretenses	5	1	1	0
Fraud - Credit Card/ATM	18	4	4	0
Fraud - Impersonation	14	2	3	0
Fraud - Welfare	0	0	0	0
Fraud - Wire	0	0	0	0
Motor Vehicle Theft	21	3	3	0
Robbery	0	0	0	0
Stolen Property Offenses	0	0	0	0
Theft - Pocket-picking	1	1	0	0
Theft - Purse Snatching	0	0	0	0
Theft - Shoplifting	0	0	0	0
Theft From Building	60	5	2	1
Theft From Coin Machine	0	0	0	0
Theft From Motor Vehicle	18	2	1	0
Theft of Motor Vehicle Parts	1	0	0	0
Theft - All Other Larceny	160	21	16	1
Crimes Against Society				
Drug/Narcotic Violations	36	36	35	5
Drug/Narcotic Equipment Violations	7	7	0	0
Gambling - Betting/Wagering	0	0	0	0
Gambling - Operating/Promoting	0	0	0	0
Gambling - Equipment Violations	0	0	0	0
Gambling - Sports Tampering	0	0	0	0
Pornography/Obscene Material	0	0	0	0
Prostitution	0	0	0	0
Prostitution Assisting/Promoting	0	0	0	0
Weapon Law Violations	9	9	5	5
Total Group A Offenses	840	257	203	42



Benton County Sheriff's Department - 2008

2007 Population Estimate	N/A
Offense Overview	
Offense Total	440
Number Cleared	233
Percent Cleared	52.95 %
Group A Crimes per 100,000 population	N/A
Arrest Overview	
Total Arrests	456
Adult Arrests	447
Juvenile Arrests	9
Unknown Age	0
Arrests per 100,000 population	N/A
Average number offenses/incident	1.21

Domestic Violence Victims		
Offense	Reported	Cleared
Murder	0	0
Aggravated Assault	4	4
Simple Assault	58	50
Intimidation	1	0
Stalking	0	0
Forcible Rape	0	0
Forcible Sodomy	3	3
Sexual Assault W/Object	0	0
Forcible Fondling	0	0
Incest	0	0
Statutory Rape	1	0
Kidnaping/Abduction	0	0
Total	67	57

TIBRS Group B Arrests		
Offense	Adult	Juvenile
Bad Checks	85	0
Curfew/Vagrancy	0	0
Disorderly Conduct	6	0
DUI	74	2
Drunkenness	11	0
Family-Non Violent	4	0
Liquor Law Violations	5	0
Peeping Tom	0	0
Runaway	0	0
Trespass	11	0
All Other Offenses	53	1
Total Group B	249	3

	Offenses Arrest			ests
TIBRS Group A Offenses	Reported	Cleared	Adult	Juvenile
Crimes Against Persons				
Murder	0	0	0	0
Negligent Manslaughter	0	0	0	0
Kidnaping/Abduction	0	0	0	0
Forcible Rape	0	0	0	0
Forcible Sodomy	3	3	1	0
Sexual Assault W/Object	0	0	0	0
Forcible Fondling	0	0	0	0
l.	0	0		0
Incest Statutory Bana	1	0	0	
Statutory Rape	22		12	0
Aggravated Assault	87	20		1
Simple Assault Intimidation	3	72 0	67 0	0
		0		0
Stalking Crimes Against Property	0	U	0	0
		0	0	0
Arson	0	0	0	0
Bribery	0	0	0	0
Burglary	36	8	9	0
Counterfeiting/Forgery	2	2	1	0
Destruction/Damage/Vandalism	43	8	2	0
Embezzlement	1	1	0	0
Extortion/Blackmail	0	0	0	0
Fraud - False Pretenses	0	0	0	0
Fraud - Credit Card/ATM	3	2	1	0
Fraud - Impersonation	2	2	1	0
Fraud - Welfare	0	0	0	0
Fraud - Wire	0	0	0	0
Motor Vehicle Theft	17	6	4	0
Robbery	0	0	0	0
Stolen Property Offenses	1	1	3	0
Theft - Pocket-picking	0	0	0	0
Theft - Purse Snatching	0	0	0	0
Theft - Shoplifting	0	0	0	0
Theft From Building	49	11	10	0
Theft From Coin Machine	0	0	0	0
Theft From Motor Vehicle	15	2	8	0
Theft of Motor Vehicle Parts	10	2	1	0
Theft - All Other Larceny	66	16	19	3
Crimes Against Society				
Drug/Narcotic Violations	45	44	47	2
Drug/Narcotic Equipment Violations	31	31	12	0
Gambling - Betting/Wagering	0	0	0	0
Gambling - Operating/Promoting	0	0	0	0
Gambling - Equipment Violations	0	0	0	0
Gambling - Sports Tampering	0	0	0	0
Pornography/Obscene Material	1	0	0	0
Prostitution	0	0	0	0
Prostitution Assisting/Promoting	0	0	0	0
Weapon Law Violations	2	2	0	0
Total Group A Offenses	440	233	198	6



Bledsoe County Sheriff's Department - 2008

2007 Population Estimate	N/A
Offense Overview	
Offense Total	161
Number Cleared	44
Percent Cleared	27.33 %
Group A Crimes per 100,000 population	N/A
Arrest Overview	
Total Arrests	128
Adult Arrests	126
Juvenile Arrests	2
Unknown Age	0
Arrests per 100,000 population	N/A
Average number offenses/incident	1.05

Domestic Violence Victims		
Offense	Reported	Cleared
Murder	0	0
Aggravated Assault	5	4
Simple Assault	12	10
Intimidation	0	0
Stalking	0	0
Forcible Rape	0	0
Forcible Sodomy	0	0
Sexual Assault W/Object	0	0
Forcible Fondling	0	0
Incest	0	0
Statutory Rape	0	0
Kidnaping/Abduction	0	0
Total	17	14

TIBRS Group B Arrests		
Offense	Adult	Juvenile
Bad Checks	1	0
Curfew/Vagrancy	0	0
Disorderly Conduct	3	1
DUI	24	0
Drunkenness	14	0
Family-Non Violent	0	0
Liquor Law Violations	0	0
Peeping Tom	0	0
Runaway	0	0
Trespass	0	0
All Other Offenses	42	0
Total Group B	84	1

	Offenses		Arrests	
TIBRS Group A Offenses	Reported	Cleared	Adult	Juvenile
Crimes Against Persons				
Murder	0	0	0	0
Negligent Manslaughter	0	0	0	0
Kidnaping/Abduction	0	0	0	0
Forcible Rape	0	0	0	0
Forcible Sodomy	0	0	0	0
Sexual Assault W/Object	0	0	0	0
Forcible Fondling	0	0	0	0
Incest	0	0	0	0
Statutory Rape	0	0	0	0
Aggravated Assault	14	10	9	0
Simple Assault	24	19	19	0
Intimidation	3	0	0	0
Stalking	2	0	0	0
Crimes Against Property	_	G	Ü	Ü
Arson	0	0	0	0
Bribery	0	0	0	0
,	17	4	3	0
Burglary	1	0		0
Counterfeiting/Forgery	17	0	0	
Destruction/Damage/Vandalism		_	0	0
Embezzlement	0	0	0	0
Extortion/Blackmail	0	0	0	0
Fraud - False Pretenses	0	0	0	0
Fraud - Credit Card/ATM	0	0	0	0
Fraud - Impersonation	0	0	0	0
Fraud - Welfare	0	0	0	0
Fraud - Wire	0	0	0	0
Motor Vehicle Theft	11	0	0	0
Robbery	0	0	0	0
Stolen Property Offenses	0	0	0	0
Theft - Pocket-picking	0	0	0	0
Theft - Purse Snatching	0	0	0	0
Theft - Shoplifting	1	1	2	0
Theft From Building	39	1	1	0
Theft From Coin Machine	0	0	0	0
Theft From Motor Vehicle	10	0	0	0
Theft of Motor Vehicle Parts	3	1	1	0
Theft - All Other Larceny	13	2	3	0
Crimes Against Society				
Drug/Narcotic Violations	5	5	4	1
Drug/Narcotic Equipment Violations	0	0	0	0
Gambling - Betting/Wagering	0	0	0	0
Gambling - Operating/Promoting	0	0	0	0
Gambling - Equipment Violations	0	0	0	0
Gambling - Sports Tampering	0	0	0	0
Pornography/Obscene Material	0	0	0	0
Prostitution	0	0	0	0
Prostitution Assisting/Promoting	0	0	0	0
Weapon Law Violations	1	1	0	0
Total Group A Offenses	161	44	42	1



Blount County Sheriff's Department - 2008

2007 Population Estimate	N/A
Offense Overview	
Offense Total	3,800
Number Cleared	947
Percent Cleared	24.92 %
Group A Crimes per 100,000 population	N/A
Arrest Overview	
Total Arrests	3,716
Adult Arrests	3,400
Juvenile Arrests	316
Unknown Age	0
Arrests per 100,000 population	N/A
Average number offenses/incident	1.14

Domestic Violence Victims		
Offense	Reported	Cleared
Murder	0	0
Aggravated Assault	108	76
Simple Assault	526	274
Intimidation	55	7
Stalking	0	0
Forcible Rape	11	0
Forcible Sodomy	1	0
Sexual Assault W/Object	2	1
Forcible Fondling	11	1
Incest	0	0
Statutory Rape	6	1
Kidnaping/Abduction	0	0
Total	720	360

TIBRS Group B Arrests		
Offense	Adult	Juvenile
Bad Checks	151	0
Curfew/Vagrancy	0	0
Disorderly Conduct	11	1
DUI	144	3
Drunkenness	118	3
Family-Non Violent	1	0
Liquor Law Violations	9	0
Peeping Tom	0	0
Runaway	0	32
Trespass	11	0
All Other Offenses	2,264	180
Total Group B	2,709	219

TIBRS Group A Offenses Crimes Against Persons Murder Negligent Manslaughter Kidnaping/Abduction 1 Forcible Rape Reported 0 Ridnaping/Abduction 1 31	2 0 0 0 0	Adult 2 0 0	Juvenile 0 0
Murder2Negligent Manslaughter0Kidnaping/Abduction1	0 0 0	0 0	_
Negligent Manslaughter 0 Kidnaping/Abduction 1	0 0 0	0 0	1
Kidnaping/Abduction 1	0	0	0
Kidnaping/Abduction 1	0		
	_	0	0
· · · · · · · · · · · · · · · · · · ·	0		0
Forcible Sodomy 3		0	0
Sexual Assault W/Object 2	1	1	0
Forcible Fondling 28	2	2	0
Incest	0	0	0
Statutory Rape 11	2	1	0
Aggravated Assault 242	135	95	9
Simple Assault 743	319	189	20
Intimidation 138	16	3	3
Stalking 1	0	0	0
Crimes Against Property			
Arson 6	0	0	0
Bribery 0	0	0	0
Burglary 786	61	67	9
Counterfeiting/Forgery 22	3	3	0
Destruction/Damage/Vandalism 390	44	20	30
Embezzlement 3	0	0	0
Extortion/Blackmail 0	0	0	0
Fraud - False Pretenses 55	8	7	1
Fraud - Credit Card/ATM 26	1	1	0
Fraud - Impersonation 35	16	15	0
Fraud - Welfare 0	0	0	0
Fraud - Wire 32	0	0	0
Motor Vehicle Theft 140	13	14	0
Robbery 15	2	4	0
Stolen Property Offenses 6	6	11	0
Theft - Pocket-picking 0	0	0	0
Theft - Purse Snatching 1	0	0	0
Theft - Shoplifting 11	4	5	0
Theft From Building 236	36	24	4
Theft From Coin Machine 9	0	0	0
Theft From Motor Vehicle 176	7	5	0
Theft of Motor Vehicle Parts 31	3	2	0
Theft - All Other Larceny 330	20	16	2
Crimes Against Society			
Drug/Narcotic Violations 172	143	140	15
Drug/Narcotic Equipment Violations 96	91	54	3
Gambling - Betting/Wagering 0	0	0	0
Gambling - Operating/Promoting 0	0	0	0
Gambling - Equipment Violations 0	0	0	0
Gambling - Sports Tampering 0	0	0	0
Pornography/Obscene Material 10	2	2	0
Prostitution 0	0	0	0
Prostitution Assisting/Promoting 0	0	0	0
Weapon Law Violations 10	10	8	1
Total Group A Offenses 3,800	947	691	97



Bradley County Sheriff's Department - 2008

2007 Population Estimate	N/A
Offense Overview	
Offense Total	3,388
Number Cleared	1,724
Percent Cleared	50.89 %
Group A Crimes per 100,000 population	N/A
Arrest Overview	
Total Arrests	2,996
Adult Arrests	2,762
Juvenile Arrests	234
Unknown Age	0
Arrests per 100,000 population	N/A
Average number offenses/incident	1.21

Domestic Violence Victims		
Offense	Reported	Cleared
Murder	0	0
Aggravated Assault	143	138
Simple Assault	451	368
Intimidation	128	78
Stalking	0	0
Forcible Rape	9	6
Forcible Sodomy	4	4
Sexual Assault W/Object	0	0
Forcible Fondling	5	4
Incest	0	0
Statutory Rape	2	0
Kidnaping/Abduction	10	9
Total	752	607

TIBRS Group B Arrests		
Offense	Adult	Juvenile
Bad Checks	16	0
Curfew/Vagrancy	0	0
Disorderly Conduct	33	4
DUI	228	0
Drunkenness	83	2
Family-Non Violent	114	0
Liquor Law Violations	26	0
Peeping Tom	0	0
Runaway	0	35
Trespass	8	2
All Other Offenses	1,286	1
Total Group B	1,794	44

	Offenses		Arrests	
TIBRS Group A Offenses	Reported	Cleared	Adult	Juvenile
Crimes Against Persons				
Murder	1	1	1	0
Negligent Manslaughter	0	0	0	0
Kidnaping/Abduction	15	13	11	0
Forcible Rape	18	11	2	0
Forcible Sodomy	6	6	1	1
Sexual Assault W/Object	0	0	0	0
Forcible Fondling	16	14	3	3
Incest	0	0	0	0
Statutory Rape	5	2	0	0
Aggravated Assault	259	232	145	18
Simple Assault	679	514	279	1
Intimidation	343	183	45	8
Stalking	1	1	1	
Crimes Against Property		•		Ü
Arson	5	2	1	0
	1	1	-	
Bribery		-	0	0
Burglary	328	84	68	15
Counterfeiting/Forgery	34	16	15	0
Destruction/Damage/Vandalism	416	79	31	5
Embezzlement	12	7	5	0
Extortion/Blackmail	0	0	0	0
Fraud - False Pretenses	50	17	5	0
Fraud - Credit Card/ATM	36	8	4	0
Fraud - Impersonation	27	13	8	0
Fraud - Welfare	0	0	0	0
Fraud - Wire	0	0	0	0
Motor Vehicle Theft	80	29	13	4
Robbery	8	5	2	0
Stolen Property Offenses	6	6	7	0
Theft - Pocket-picking	0	0	0	0
Theft - Purse Snatching	0	0	0	1
Theft - Shoplifting	42	25	13	1
Theft From Building	172	53	22	16
Theft From Coin Machine	0	0	0	l
Theft From Motor Vehicle	139	21	10	5
Theft of Motor Vehicle Parts	130	19	10	!
Theft - All Other Larceny	222	34	29	2
Crimes Against Society				
Drug/Narcotic Violations	212	208	204	25
Drug/Narcotic Equipment Violations	100	98	14	1
Gambling - Betting/Wagering	0	0	0	0
Gambling - Operating/Promoting	0	0	0	0
Gambling - Equipment Violations	0	0	0	0
Gambling - Sports Tampering	0	0	0	0
Pornography/Obscene Material	1	0	0	0
Prostitution	7	6	8	0
Prostitution Assisting/Promoting	0	0	0	0
Weapon Law Violations	17	16	11	0
Total Group A Offenses	3,388	1,724	968	190



Campbell County Sheriff's Department - 2008

2007 Population Estimate	N/A
Offense Overview	
Offense Total	1,924
Number Cleared	349
Percent Cleared	18.14 %
Group A Crimes per 100,000 population	N/A
Arrest Overview	
Total Arrests	521
Adult Arrests	461
Juvenile Arrests	60
Unknown Age	0
Arrests per 100,000 population	N/A
Average number offenses/incident	1.10

Domestic Violence Victims		
Offense	Reported	Cleared
Murder	0	0
Aggravated Assault	45	40
Simple Assault	45	31
Intimidation	14	8
Stalking	0	0
Forcible Rape	0	0
Forcible Sodomy	0	0
Sexual Assault W/Object	0	0
Forcible Fondling	2	2
Incest	0	0
Statutory Rape	0	0
Kidnaping/Abduction	0	0
Total	106	81

TIBRS Group B Arrests		
Offense	Adult	Juvenile
Bad Checks	1	0
Curfew/Vagrancy	0	0
Disorderly Conduct	0	1
DUI	11	0
Drunkenness	54	2
Family-Non Violent	4	5
Liquor Law Violations	3	3
Peeping Tom	0	0
Runaway	0	2
Trespass	5	2
All Other Offenses	138	7
Total Group B	216	22

	Offenses		Arrests	
TIBRS Group A Offenses	Reported	Cleared	Adult	Juvenile
Crimes Against Persons				
Murder	1	1	2	0
Negligent Manslaughter	0	0	0	0
Kidnaping/Abduction	0	0	0	0
Forcible Rape	5	4	2	1
Forcible Sodomy	0	0	0	0
Sexual Assault W/Object	0	0	0	0
Forcible Fondling	9	3	2	1
Incest	0	0	0	0
Statutory Rape	3	1	1	0
Aggravated Assault	153	92	74	5
Simple Assault	149	58	49	4
Intimidation	129	15	5	0
Stalking	2	0	0	0
Crimes Against Property				
Arson	15	0	0	0
Bribery	0	0	0	0
Burglary	435	30	26	5
Counterfeiting/Forgery	11	5	0	3
Destruction/Damage/Vandalism	101	8	5	1
Embezzlement	3	1	2	0
Extortion/Blackmail		0	0	0
Fraud - False Pretenses	21	1	2	0
Fraud - Credit Card/ATM	25	3	3	0
Fraud - Impersonation	50	5	4	0
Fraud - Welfare	0	0	0	0
Fraud - Wire	8	0	0	0
Motor Vehicle Theft	97	11	6	2
Robbery	9	2	0	0
Stolen Property Offenses	0	0	0	0
Theft - Pocket-picking	4	0	0	0
Theft - Purse Snatching		0	0	0
Theft - Shoplifting	3	1	1	0
Theft From Building	141	9	4	0
Theft From Coin Machine	0	0	0	0
Theft From Motor Vehicle	79	6	4	0
Theft of Motor Vehicle Parts	56	2	1	0
Theft - All Other Larceny	346	27	15	5
Crimes Against Society	040	Li	10	o o
Drug/Narcotic Violations	45	40	29	9
Drug/Narcotic Equipment Violations	17	17	5	0
Gambling - Betting/Wagering	0	0	0	0
Gambling - Detailing/Wagering Gambling - Operating/Promoting		0	0	0
Gambling - Operating/Promoting Gambling - Equipment Violations	2	2	2	0
I				
Gambling - Sports Tampering	0	0	0	0
Pornography/Obscene Material	0	0	0	0
Prostitution	0	0	0	0
Prostitution Assisting/Promoting	0	0	0	0
Weapon Law Violations	5	5	1	2
Total Group A Offenses	1,924	349	245	38



Cannon County Sheriff's Department - 2008

2007 Population Estimate	N/A
Offense Overview	
Offense Total	267
Number Cleared	114
Percent Cleared	42.70 %
Group A Crimes per 100,000 population	N/A
Arrest Overview	
Total Arrests	434
Adult Arrests	417
Juvenile Arrests	17
Unknown Age	0
Arrests per 100,000 population	N/A
Average number offenses/incident	1.14

Domestic Violence Victims		
Offense	Reported	Cleared
Murder	0	0
Aggravated Assault	8	8
Simple Assault	25	25
Intimidation	4	4
Stalking	1	0
Forcible Rape	0	0
Forcible Sodomy	0	0
Sexual Assault W/Object	0	0
Forcible Fondling	0	0
Incest	0	0
Statutory Rape	0	0
Kidnaping/Abduction	1	1
Total	39	38

TIBRS Group B Arrests		
Offense	Adult	Juvenile
Bad Checks	69	0
Curfew/Vagrancy	1	0
Disorderly Conduct	4	0
DUI	29	0
Drunkenness	6	0
Family-Non Violent	5	2
Liquor Law Violations	2	0
Peeping Tom	0	0
Runaway	0	5
Trespass	4	1
All Other Offenses	211	3
Total Group B	331	11

	Offenses		Arrests	
TIBRS Group A Offenses	Reported	Cleared	Adult	Juvenile
Crimes Against Persons				
Murder	1	1	1	0
Negligent Manslaughter	0	0	0	0
Kidnaping/Abduction	1	1	0	0
Forcible Rape	0	0	0	0
Forcible Sodomy	0	0	0	0
Sexual Assault W/Object	0	0	0	0
Forcible Fondling	0	0	0	0
Incest	0	0	0	0
Statutory Rape	0	0	0	0
Aggravated Assault	25	25	16	1
Simple Assault	29	29	25	0
Intimidation	6	6	6	0
Stalking	2	0	0	0
Crimes Against Property				
Arson	1	0	0	0
Bribery	0	0	0	0
Burglary	63	2	3	0
Counterfeiting/Forgery	0	0	0	0
Destruction/Damage/Vandalism	30	6	2	3
Embezzlement	0	0	0	0
Extortion/Blackmail	0	0	0	0
Fraud - False Pretenses	0	0	0	0
Fraud - Credit Card/ATM	1	0	0	0
Fraud - Impersonation	2	2	2	0
Fraud - Welfare	0	0	0	0
Fraud - Wire	0	0	0	0
Motor Vehicle Theft	25	3	3	0
Robbery	1	0	0	0
Stolen Property Offenses	0	0	0	0
Theft - Pocket-picking	0	0	0	0
Theft - Purse Snatching	0	0	0	0
Theft - Shoplifting	0	0	0	0
Theft From Building	8	2	1	1
Theft From Coin Machine	0	0	0	0
Theft From Motor Vehicle	5	0	0	0
Theft of Motor Vehicle Parts	4	0	0	0
Theft - All Other Larceny	33	7	4	0
Crimes Against Society				
Drug/Narcotic Violations	20	20	20	1
Drug/Narcotic Equipment Violations	9	9	2	0
Gambling - Betting/Wagering	0	0	0	0
Gambling - Operating/Promoting	0	0	0	0
Gambling - Equipment Violations	0	0	0	0
Gambling - Sports Tampering		0	0	0
Pornography/Obscene Material	1	1	1	0
Prostitution	0	0	0	0
Prostitution Assisting/Promoting		0	0	0
Weapon Law Violations	0	0	0	0
Total Group A Offenses	267	114	86	6



Carroll County Sheriff's Department - 2008

2007 Population Estimate	N/A
Offense Overview	
Offense Total	368
Number Cleared	172
Percent Cleared	46.74 %
Group A Crimes per 100,000 population	N/A
Arrest Overview	
Total Arrests	405
Adult Arrests	395
Juvenile Arrests	10
Unknown Age	0
Arrests per 100,000 population	N/A
Average number offenses/incident	1.16

Domestic Violence Victims		
Offense	Reported	Cleared
Murder	0	0
Aggravated Assault	17	15
Simple Assault	43	37
Intimidation	8	5
Stalking	2	2
Forcible Rape	0	0
Forcible Sodomy	0	0
Sexual Assault W/Object	0	0
Forcible Fondling	0	0
Incest	0	0
Statutory Rape	0	0
Kidnaping/Abduction	1	1
Total	71	60

TIBRS Group B Arrests		
Offense	Adult	Juvenile
Bad Checks	96	0
Curfew/Vagrancy	0	0
Disorderly Conduct	4	1
DUI	7	0
Drunkenness	17	0
Family-Non Violent	0	0
Liquor Law Violations	2	0
Peeping Tom	0	0
Runaway	0	0
Trespass	12	1
All Other Offenses	103	0
Total Group B	241	2

	Offenses		Arrests	
TIBRS Group A Offenses	Reported	Cleared	Adult	Juvenile
Crimes Against Persons				
Murder	0	0	0	0
Negligent Manslaughter	0	0	0	0
Kidnaping/Abduction	1	1	2	0
Forcible Rape	0	0	0	0
Forcible Sodomy	0	0	0	0
Sexual Assault W/Object	0	0	0	0
Forcible Fondling	0	0	0	0
Incest	0	0	0	0
Statutory Rape	0	0	0	0
Aggravated Assault	29	27	19	1
Simple Assault	62	55	48	3
Intimidation	14	6	3	0
Stalking	2	2	2	0
Crimes Against Property				
Arson	1	1	1	0
Bribery	0	0	0	0
Burglary	42	9	9	0
Counterfeiting/Forgery	2	0	0	0
Destruction/Damage/Vandalism	52	11	6	0
Embezzlement	0	0	0	0
Extortion/Blackmail	0	0	0	0
Fraud - False Pretenses		0	0	0
Fraud - Credit Card/ATM	0	0	0	0
Fraud - Impersonation	2	1	0	0
Fraud - Welfare	0	0	0	0
Fraud - Wire		0	0	0
Motor Vehicle Theft	29	4	5	0
Robbery	1	0	0	0
Stolen Property Offenses	0	0	0	0
Theft - Pocket-picking	0	0	0	0
Theft - Purse Snatching	0	0	0	0
Theft - Shoplifting	0	0	0	0
Theft From Building	13	1	0	0
Theft From Coin Machine	0	0	0	0
Theft From Motor Vehicle	11	1	0	2
Theft of Motor Vehicle Parts	7	1	0	0
Theft - All Other Larceny	52	5	5	0
Crimes Against Society	OL.	G	Ü	Ü
Drug/Narcotic Violations	35	35	51	2
Drug/Narcotic Equipment Violations	10	10	2	0
Gambling - Betting/Wagering	0	0	0	0
Gambling - Operating/Promoting	0	0	0	0
Gambling - Equipment Violations	0	0	0	0
Gambling - Sports Tampering	0	0	0	0
Pornography/Obscene Material	0	0	0	0
Prostitution	0	0	0	0
Prostitution Assisting/Promoting Weapon Law Violations	0 2	0 2	0	0
				0
Total Group A Offenses	368	172	154	8



Carter County Sheriff's Department - 2008

2007 Population Estimate	N/A
Offense Overview	
Offense Total	1,241
Number Cleared	573
Percent Cleared	46.17 %
Group A Crimes per 100,000 population	N/A
Arrest Overview	
Total Arrests	2,335
Adult Arrests	2,253
Juvenile Arrests	82
Unknown Age	0
Arrests per 100,000 population	N/A
Average number offenses/incident	1.11

Domestic Violence Victims		
Offense	Reported	Cleared
Murder	1	1
Aggravated Assault	23	18
Simple Assault	156	119
Intimidation	7	3
Stalking	0	0
Forcible Rape	0	0
Forcible Sodomy	0	0
Sexual Assault W/Object	0	0
Forcible Fondling	1	1
Incest	0	0
Statutory Rape	0	0
Kidnaping/Abduction	0	0
Total	188	142

TIBRS Group B Arrests		
Offense	Adult	Juvenile
Bad Checks	5	0
Curfew/Vagrancy	0	0
Disorderly Conduct	20	5
DUI	125	0
Drunkenness	71	1
Family-Non Violent	36	0
Liquor Law Violations	10	4
Peeping Tom	0	0
Runaway	0	4
Trespass	7	2
All Other Offenses	1,493	14
Total Group B	1,767	30

	Offenses		Arrests	
TIBRS Group A Offenses	Reported	Cleared	Adult	Juvenile
Crimes Against Persons				
Murder	1	1	0	0
Negligent Manslaughter	0	0	0	0
Kidnaping/Abduction	0	0	0	0
Forcible Rape	4	4	3	0
Forcible Sodomy	0	0	0	0
Sexual Assault W/Object	0	0	0	0
Forcible Fondling	4	3	1	2
Incest	0	0	0	0
Statutory Rape	0	0	0	0
Aggravated Assault	49	39	29	0
Simple Assault	210	159	142	16
Intimidation	22	10	5	3
Stalking	0	0	0	0
Crimes Against Property				
Arson	3	2	2	0
Bribery	0	0	0	0
Burglary	208	35	29	9
Counterfeiting/Forgery	2	2	2	0
Destruction/Damage/Vandalism	74	35	31	2
Embezzlement	2	1	1	0
Extortion/Blackmail	0	0	0	0
Fraud - False Pretenses	6	4	3	0
Fraud - Credit Card/ATM		1	1	
Fraud - Impersonation	6	6	6	0
Fraud - Welfare	0	0	0	0
Fraud - Wire		0	0	0
Motor Vehicle Theft	60	18	12	1
Robbery	1	0	0	0
Stolen Property Offenses	1	1	0	0
Theft - Pocket-picking	0	0	0	0
Theft - Purse Snatching	0	0	0	0
Theft - Shoplifting	6	4	6	0
Theft From Building	153	28	27	0
Theft From Coin Machine	0	0	0	l
Theft From Motor Vehicle	75	10	8	1
Theft of Motor Vehicle Parts	57	6	11	0
Theft - All Other Larceny	95	14	15	5
Crimes Against Society				
Drug/Narcotic Violations	118	111	108	7
Drug/Narcotic Equipment Violations	67	64	34	1
Gambling - Betting/Wagering	0	0	0	i
Gambling - Operating/Promoting	0	0	0	
Gambling - Equipment Violations	0	0	0	1
Gambling - Sports Tampering	0	0	0	1
Pornography/Obscene Material	0	0	0	1
Prostitution	0	0	0	
Prostitution Assisting/Promoting	0	0	0	
Weapon Law Violations	15	15	10	2
Total Group A Offenses	1,241	573	486	<u> </u>
Total Group A Offerises	1,241	3/3	400	l 32



Cheatham County Sheriff's Department - 2008

2007 Population Estimate	N/A
Offense Overview	
Offense Total	1,605
Number Cleared	435
Percent Cleared	27.10 %
Group A Crimes per 100,000 population	N/A
Arrest Overview	
Total Arrests	1,169
Adult Arrests	1,100
Juvenile Arrests	69
Unknown Age	0
Arrests per 100,000 population	N/A
Average number offenses/incident	1.16

Domestic Violence Victims		
Offense	Reported	Cleared
Murder	0	0
Aggravated Assault	42	33
Simple Assault	173	116
Intimidation	67	10
Stalking	2	0
Forcible Rape	0	0
Forcible Sodomy	0	0
Sexual Assault W/Object	0	0
Forcible Fondling	6	0
Incest	0	0
Statutory Rape	2	0
Kidnaping/Abduction	3	3
Total	295	162

TIBRS Group B Arrests		
Offense	Adult	Juvenile
Bad Checks	14	0
Curfew/Vagrancy	0	0
Disorderly Conduct	3	0
DUI	55	1
Drunkenness	14	0
Family-Non Violent	1	0
Liquor Law Violations	13	7
Peeping Tom	0	0
Runaway	0	1
Trespass	7	3
All Other Offenses	639	4
Total Group B	746	16

	Offenses		Arrests	
TIBRS Group A Offenses	Reported	Cleared	Adult	Juvenile
Crimes Against Persons				
Murder	0	0	0	0
Negligent Manslaughter	0	0	0	0
Kidnaping/Abduction	3	3	0	0
Forcible Rape	4	0	0	0
Forcible Sodomy	0	0	0	0
Sexual Assault W/Object	1	0	0	0
Forcible Fondling	12	1	1	0
Incest	0	0	0	0
Statutory Rape	3	0	0	0
Aggravated Assault	73	48	36	3
Simple Assault	265	148	132	7
Intimidation	175	28	29	0
Stalking	8	0	0	0
Crimes Against Property				
Arson	2	0	0	0
Bribery	0	0	0	0
Burglary	113	9	9	8
Counterfeiting/Forgery	13	7	5	2
Destruction/Damage/Vandalism	353	35	14	2
 Embezzlement	1	0	1	0
Extortion/Blackmail	0	0	0	0
Fraud - False Pretenses	4	0	1	0
Fraud - Credit Card/ATM	4	0	0	0
Fraud - Impersonation	30	6	5	0
Fraud - Welfare	0	0	0	0
Fraud - Wire	3	0	0	0
Motor Vehicle Theft	70	7	5	5
Robbery	6	2	4	0
Stolen Property Offenses	3	3	4	0
Theft - Pocket-picking	0	0	0	0
Theft - Purse Snatching	0	0	0	0
Theft - Shoplifting	10	2	1	2
Theft From Building	75	8	8	0
Theft From Coin Machine	0	0	0	0
Theft From Motor Vehicle	46	6	3	4
Theft of Motor Vehicle Parts	63	6	6	3
Theft - All Other Larceny	177	29	27	3
Crimes Against Society				
Drug/Narcotic Violations	50	50	59	14
Drug/Narcotic Equipment Violations	32	32	3	0
Gambling - Betting/Wagering	0	0	0	0
Gambling - Operating/Promoting	0	0	0	0
Gambling - Equipment Violations	0	0	0	0
Gambling - Sports Tampering	0	0	0	0
Pornography/Obscene Material	1	0	0	0
Prostitution	0	0	0	0
Prostitution Assisting/Promoting	0	0	0	0
Weapon Law Violations	5	5	1	0
Total Group A Offenses	1,605	435	354	53
- On a protection	.,003	700	334	



Chester County Sheriff's Department - 2008

2007 Population Estimate	N/A
Offense Overview	
Offense Total	373
Number Cleared	156
Percent Cleared	41.82 %
Group A Crimes per 100,000 population	N/A
Arrest Overview	
Total Arrests	369
Adult Arrests	350
Juvenile Arrests	19
Unknown Age	0
Arrests per 100,000 population	N/A
Average number offenses/incident	1.17

Domestic Violence Victims		
Offense	Reported	Cleared
Murder	0	0
Aggravated Assault	11	7
Simple Assault	37	24
Intimidation	14	6
Stalking	0	0
Forcible Rape	4	2
Forcible Sodomy	0	0
Sexual Assault W/Object	0	C
Forcible Fondling	3	1
Incest	0	0
Statutory Rape	0	0
Kidnaping/Abduction	0	C
Total	69	40

TIBRS Group B Arrests		
Offense	Adult	Juvenile
Bad Checks	85	0
Curfew/Vagrancy	0	0
Disorderly Conduct	1	1
DUI	4	0
Drunkenness	7	0
Family-Non Violent	2	0
Liquor Law Violations	1	0
Peeping Tom	0	0
Runaway	0	1
Trespass	1	0
All Other Offenses	163	0
Total Group B	264	2

	Offenses		Arrests	
TIBRS Group A Offenses	Reported	Cleared	Adult	Juvenile
Crimes Against Persons				
Murder	0	0	0	0
Negligent Manslaughter	0	0	0	0
Kidnaping/Abduction	0	0	0	0
Forcible Rape	5	3	1	0
Forcible Sodomy	0	0	0	0
Sexual Assault W/Object	0	0	0	0
Forcible Fondling	3	1	0	0
Incest	0	0	0	0
Statutory Rape	1	1	0	0
Aggravated Assault	25	16	7	1
Simple Assault	58	43	15	4
Intimidation	22	8	4	0
Stalking	0	0	0	0
Crimes Against Property				
Arson	1	0	0	0
Bribery	0	0	0	0
Burglary	49	13	9	2
Counterfeiting/Forgery	3	3	2	0
Destruction/Damage/Vandalism	51	14	6	6
Embezzlement	0	0	0	0
Extortion/Blackmail	0	0	0	0
Fraud - False Pretenses	2	1	0	0
Fraud - Credit Card/ATM	2	0	0	0
Fraud - Impersonation	3	0	0	0
Fraud - Welfare	0	0	0	0
Fraud - Wire	0	0	0	0
Motor Vehicle Theft	15	6	5	1
Robbery	0	0	0	0
Stolen Property Offenses	0	0	0	0
Theft - Pocket-picking	1	0	0	0
Theft - Purse Snatching	0	0	0	0
Theft - Shoplifting	0	0	0	0
Theft From Building	16	7	4	1
Theft From Coin Machine	0	0	0	0
Theft From Motor Vehicle	13	1	1	0
Theft of Motor Vehicle Parts	10	3	2	0
Theft - All Other Larceny	55	14	10	2
Crimes Against Society				
Drug/Narcotic Violations	23	13	18	0
Drug/Narcotic Equipment Violations	12	7	1	0
Gambling - Betting/Wagering	0	0	0	0
Gambling - Operating/Promoting	0	0	0	0
Gambling - Equipment Violations	0	0	0	0
Gambling - Sports Tampering	0	0	0	0
Pornography/Obscene Material	0	0	0	0
Prostitution	0	0	0	0
Prostitution Assisting/Promoting	0	0	0	0
Weapon Law Violations	3	2	1	0
Total Group A Offenses	373	156	86	17
Total Group A Officials	J 3/3	130	50	17



Claiborne County Sheriff's Department - 2008

2007 Population Estimate	N/A
Offense Overview	
Offense Total	1,617
Number Cleared	431
Percent Cleared	26.65 %
Group A Crimes per 100,000 population	N/A
Arrest Overview	
Total Arrests	1,016
Adult Arrests	998
Juvenile Arrests	18
Unknown Age	0
Arrests per 100,000 population	N/A
Average number offenses/incident	1.13

Domestic Violence Victims		
Offense	Reported	Cleared
Murder	1	1
Aggravated Assault	35	27
Simple Assault	125	78
Intimidation	55	7
Stalking	1	0
Forcible Rape	4	2
Forcible Sodomy	1	0
Sexual Assault W/Object	0	0
Forcible Fondling	2	0
Incest	0	0
Statutory Rape	0	0
Kidnaping/Abduction	11	1
Total	235	116

TIBRS Group B Arrests		
Offense	Adult	Juvenile
Bad Checks	15	0
Curfew/Vagrancy	0	0
Disorderly Conduct	9	0
DUI	48	0
Drunkenness	17	0
Family-Non Violent	0	1
Liquor Law Violations	4	1
Peeping Tom	0	0
Runaway	0	3
Trespass	1	0
All Other Offenses	567	4
Total Group B	661	9

	Offenses		Arrests	
TIBRS Group A Offenses	Reported	Cleared	Adult	Juvenile
Crimes Against Persons				
Murder	1	1	1	0
Negligent Manslaughter	1	1	1	0
Kidnaping/Abduction	11	1	1	0
Forcible Rape	6	3	2	0
Forcible Sodomy	1	0	0	0
Sexual Assault W/Object	1	0	0	0
Forcible Fondling	2	0	0	0
Incest	0	0	0	0
Statutory Rape	3	1	2	0
Aggravated Assault	87	59	43	1
Simple Assault	176	94	78	2
Intimidation	142	11	9	0
Stalking	1	0	0	0
Crimes Against Property				
Arson	8	0	0	0
Bribery	0	0	0	0
Burglary	305	20	23	0
Counterfeiting/Forgery	13	6	0	0
Destruction/Damage/Vandalism	239	44	21	5
Embezzlement	239	1	1	0
Extortion/Blackmail	0	0	0	0
Fraud - False Pretenses	15	8	2	0
Fraud - Credit Card/ATM	5	1	1	0
Fraud - Impersonation	6	3	3	0
Fraud - Welfare	0	0	0	0
Fraud - Wire	0	0	0	0
Motor Vehicle Theft	51	3	4	0
Robbery	9	1	1	0
,	0	0	0	0
Stolen Property Offenses That Pocket picking	3	1	0	
Theft - Pocket-picking Theft - Purse Snatching	1	0	0	0
1		0		
Theft - Shoplifting Theft From Building	3		0	0
Theft From Coin Machine	101	12	7	0
	0	0	0	0
Theft From Motor Vehicle	64	6	4	0
Theft of Motor Vehicle Parts	44	2	1	0
Theft - All Other Larceny	179	15	20	0
Crimes Against Society				
Drug/Narcotic Violations	101	101	91	1
Drug/Narcotic Equipment Violations	25	25	15	0
Gambling - Betting/Wagering	0	0	0	0
Gambling - Operating/Promoting	0	0	0	0
Gambling - Equipment Violations	0	0	0	0
Gambling - Sports Tampering	0	0	0	0
Pornography/Obscene Material	0	0	0	0
Prostitution	0	0	0	0
Prostitution Assisting/Promoting	0	0	0	0
Weapon Law Violations	11	11	6	0
Total Group A Offenses	1,617	431	337	9



Clay County Sheriff's Department - 2008

2007 Population Estimate	N/A
Offense Overview	
Offense Total	189
Number Cleared	106
Percent Cleared	56.08 %
Group A Crimes per 100,000 population	N/A
Arrest Overview	
Total Arrests	268
Adult Arrests	268
Juvenile Arrests	0
Unknown Age	0
Arrests per 100,000 population	N/A
Average number offenses/incident	1.20

Domestic Violence Victims		
Offense	Reported	Cleared
Murder	1	1
Aggravated Assault	2	2
Simple Assault	18	18
Intimidation	1	1
Stalking	0	0
Forcible Rape	1	1
Forcible Sodomy	0	0
Sexual Assault W/Object	0	0
Forcible Fondling	0	0
Incest	0	0
Statutory Rape	0	0
Kidnaping/Abduction	0	0
Total	23	23

TIBRS Group B Arrests		
Offense	Adult	Juvenile
Bad Checks	3	0
Curfew/Vagrancy	0	0
Disorderly Conduct	5	0
DUI	48	0
Drunkenness	31	0
Family-Non Violent	0	0
Liquor Law Violations	4	0
Peeping Tom	0	0
Runaway	0	0
Trespass	0	0
All Other Offenses	90	0
Total Group B	181	0

	Offenses		Arrests	
TIBRS Group A Offenses	Reported	Cleared	Adult	Juvenile
Crimes Against Persons				
Murder	1	1	1	0
Negligent Manslaughter	1	0	0	0
Kidnaping/Abduction	0	0	0	0
Forcible Rape	1	1	1	0
Forcible Sodomy	0	0	0	0
Sexual Assault W/Object	0	0	0	0
Forcible Fondling	0	0	0	0
Incest	0	0	0	0
Statutory Rape	1	1	1	0
Aggravated Assault	10	10	8	0
Simple Assault	25	25	23	0
Intimidation	3	3	2	0
Stalking	0	0	0	0
Crimes Against Property				
Arson	1	1	1	0
Bribery	0	0	0	0
Burglary	33	2	3	0
Counterfeiting/Forgery	5	5	4	0
Destruction/Damage/Vandalism	29	7	5	0
Embezzlement	0	0	0	0
Extortion/Blackmail	0	0	0	0
Fraud - False Pretenses	1	1	0	0
Fraud - Credit Card/ATM	1	0	0	0
Fraud - Impersonation	0	0	0	0
Fraud - Welfare	0	0	0	0
Fraud - Wire	0	0	0	0
Motor Vehicle Theft	3	0	0	0
Robbery	1	1	1	0
Stolen Property Offenses	2	2	1	0
Theft - Pocket-picking	0	0	0	0
Theft - Purse Snatching	0	0	0	0
Theft - Shoplifting	0	0	0	0
Theft From Building	5	2	1	0
Theft From Coin Machine	0	0	0	0
Theft From Motor Vehicle	2	0	0	0
Theft of Motor Vehicle Parts	4	2	2	0
Theft - All Other Larceny	20	4	4	0
Crimes Against Society				
Drug/Narcotic Violations	28	27	27	0
Drug/Narcotic Equipment Violations	11	10	2	0
Gambling - Betting/Wagering	0	0	0	0
Gambling - Operating/Promoting		0	0	0
Gambling - Equipment Violations		0	0	
Gambling - Sports Tampering	0	0	0	0
Pornography/Obscene Material		0	0	
Prostitution		0	0	
Prostitution Assisting/Promoting		0	0	
Weapon Law Violations		1	0	0
Total Group A Offenses	189	106	87	0
Total Group A Offenses	189	106	87	ı u



Cocke County Sheriff's Department - 2008

2007 Population Estimate	N/A
Offense Overview	
Offense Total	1,433
Number Cleared	209
Percent Cleared	14.58 %
Group A Crimes per 100,000 population	N/A
Arrest Overview	
Total Arrests	514
Adult Arrests	505
Juvenile Arrests	9
Unknown Age	0
Arrests per 100,000 population	N/A
Average number offenses/incident	1.13

Domestic Violence Victims		
Offense	Reported	Cleared
Murder	0	0
Aggravated Assault	38	16
Simple Assault	105	29
Intimidation	20	1
Stalking	2	0
Forcible Rape	3	1
Forcible Sodomy	0	0
Sexual Assault W/Object	0	0
Forcible Fondling	0	0
Incest	1	0
Statutory Rape	0	0
Kidnaping/Abduction	4	4
Total	173	51

TIBRS Group B Arrests		
Offense	Adult	Juvenile
Bad Checks	2	0
Curfew/Vagrancy	0	0
Disorderly Conduct	1	0
DUI	88	0
Drunkenness	71	0
Family-Non Violent	9	0
Liquor Law Violations	2	0
Peeping Tom	0	0
Runaway	0	0
Trespass	1	0
All Other Offenses	174	1
Total Group B	348	1

	Offenses		Arrests	
TIBRS Group A Offenses	Reported	Cleared	Adult	Juvenile
Crimes Against Persons				
Murder	0	0	0	0
Negligent Manslaughter	0	0	0	0
Kidnaping/Abduction	4	4	1	0
Forcible Rape	4	1	1	0
Forcible Sodomy	0	0	0	0
Sexual Assault W/Object	0	0	0	0
Forcible Fondling	3	1	0	1
Incest	1	0	0	0
Statutory Rape	0	0	0	0
Aggravated Assault	90	31	22	2
Simple Assault	185	40	31	1
Intimidation	45	2	1	0
Stalking	4	0	0	0
Crimes Against Property				
Arson	8	3	3	0
Bribery	0	0	0	0
Burglary	331	14	16	0
Counterfeiting/Forgery	3	0	0	0
Destruction/Damage/Vandalism	127	7	6	0
Embezzlement	0	0	0	0
 Extortion/Blackmail	0	0	0	0
Fraud - False Pretenses	43	2	1	0
Fraud - Credit Card/ATM	27	1	0	0
Fraud - Impersonation	3	2	2	0
Fraud - Welfare	0	0	0	0
Fraud - Wire	0	0	0	0
Motor Vehicle Theft	97	7	5	1
Robbery	11	1	1	0
Stolen Property Offenses	0	0	1	0
Theft - Pocket-picking	1	0	0	0
Theft - Purse Snatching	0	0	0	0
Theft - Shoplifting	1	0	0	0
Theft From Building	16	0	0	0
Theft From Coin Machine	1	0	0	0
Theft From Motor Vehicle	79	2	2	0
Theft of Motor Vehicle Parts	40	0	0	0
Theft - All Other Larceny	231	19	16	0
Crimes Against Society				
Drug/Narcotic Violations	57	52	41	3
Drug/Narcotic Equipment Violations	14	14	4	0
Gambling - Betting/Wagering	0	0	0	0
Gambling - Operating/Promoting	0	0	0	0
Gambling - Equipment Violations	0	0	0	0
Gambling - Sports Tampering	0	0	0	0
Pornography/Obscene Material	0	0	0	0
Prostitution	0	0	0	0
Prostitution Assisting/Promoting	0	0	0	0
Weapon Law Violations	7	6	3	0
Total Group A Offenses	1,433	209	157	8
		_		_



Coffee County Sheriff's Department - 2008

2007 Population Estimate	N/A
Offense Overview	
Offense Total	1,254
Number Cleared	405
Percent Cleared	32.30 %
Group A Crimes per 100,000 population	N/A
Arrest Overview	
Total Arrests	632
Adult Arrests	590
Juvenile Arrests	42
Unknown Age	0
Arrests per 100,000 population	N/A
Average number offenses/incident	1.05

Domestic Violence Victims		
Offense	Reported	Cleared
Murder	0	0
Aggravated Assault	25	17
Simple Assault	154	86
Intimidation	10	2
Stalking	0	0
Forcible Rape	0	0
Forcible Sodomy	0	0
Sexual Assault W/Object	0	0
Forcible Fondling	0	0
Incest	0	0
Statutory Rape	1	1
Kidnaping/Abduction	0	0
Total	190	106

TIBRS Group B Arrests		
Offense	Adult	Juvenile
Bad Checks	0	0
Curfew/Vagrancy	0	2
Disorderly Conduct	15	0
DUI	44	0
Drunkenness	92	0
Family-Non Violent	0	0
Liquor Law Violations	11	4
Peeping Tom	0	0
Runaway	0	3
Trespass	3	0
All Other Offenses	59	3
Total Group B	224	12

	Offenses		Arrests	
TIBRS Group A Offenses	Reported	Cleared	Adult	Juvenile
Crimes Against Persons				
Murder	0	0	0	0
Negligent Manslaughter	0	0	0	0
Kidnaping/Abduction	0	0	0	0
Forcible Rape	0	0	0	0
Forcible Sodomy	0	0	0	0
Sexual Assault W/Object	0	0	0	0
Forcible Fondling	0	0	0	0
Incest	0	0	0	0
Statutory Rape	1	1	1	0
Aggravated Assault	52	29	27	1
Simple Assault	239	115	96	10
Intimidation	102	6	6	0
Stalking	0	0	0	0
Crimes Against Property				
Arson	0	0	0	0
Bribery	0	0	0	0
Burglary	50	6	6	4
Counterfeiting/Forgery	0	0	0	0
Destruction/Damage/Vandalism	174	9	3	2
Embezzlement	0	0	0	0
Extortion/Blackmail	0	0	0	0
Fraud - False Pretenses	7	1	1	0
Fraud - Credit Card/ATM	0	0	0	0
Fraud - Impersonation	1	0	0	0
Fraud - Welfare	0	0	0	0
Fraud - Wire	0	0	0	0
Motor Vehicle Theft	45	7	10	0
Robbery	3	2	2	0
Stolen Property Offenses	0	0	0	0
Theft - Pocket-picking	0	0	0	0
Theft - Purse Snatching	0	0	0	0
Theft - Shoplifting	0	0	0	0
Theft From Building	156	8	6	1
Theft From Coin Machine	0	0	0	0
Theft From Motor Vehicle	55	2	3	0
Theft of Motor Vehicle Parts	16	0	0	0
Theft - All Other Larceny	136	5	5	2
Crimes Against Society				
Drug/Narcotic Violations	197	194	185	10
Drug/Narcotic Equipment Violations	13	13	8	0
Gambling - Betting/Wagering	0	0	0	0
Gambling - Operating/Promoting	0	0	0	0
Gambling - Equipment Violations	o	0	0	0
Gambling - Sports Tampering	0	0	0	0
Pornography/Obscene Material	0	0	0	0
Prostitution	0	0	0	0
Prostitution Assisting/Promoting	0	0	0	0
Weapon Law Violations	7	7	7	0
Total Group A Offenses	1,254	405	366	30



Crockett County Sheriff's Department - 2008

2007 Population Estimate	N/A
Offense Overview	
Offense Total	311
Number Cleared	126
Percent Cleared	40.51 %
Group A Crimes per 100,000 population	N/A
Arrest Overview	
Total Arrests	373
Adult Arrests	333
Juvenile Arrests	40
Unknown Age	0
Arrests per 100,000 population	N/A
Average number offenses/incident	1.13

Domestic Violence Victims		
Offense	Reported	Cleared
Murder	0	0
Aggravated Assault	6	6
Simple Assault	30	29
Intimidation	6	6
Stalking	1	1
Forcible Rape	0	0
Forcible Sodomy	0	0
Sexual Assault W/Object	0	0
Forcible Fondling	0	0
Incest	0	0
Statutory Rape	2	2
Kidnaping/Abduction	1	1
Total	46	45

TIBRS Group B Arrests		
Offense	Adult	Juvenile
Bad Checks	42	0
Curfew/Vagrancy	0	0
Disorderly Conduct	4	3
DUI	5	0
Drunkenness	7	0
Family-Non Violent	9	0
Liquor Law Violations	1	1
Peeping Tom	0	0
Runaway	0	1
Trespass	7	0
All Other Offenses	169	6
Total Group B	244	11

	Offer	ises	Arrests	
TIBRS Group A Offenses	Reported	Cleared	Adult	Juvenile
Crimes Against Persons				
Murder	0	0	0	(
Negligent Manslaughter	0	0	0	
Kidnaping/Abduction	1	1	1	
Forcible Rape	1	1	0	
Forcible Sodomy		0	0	
Sexual Assault W/Object		0	0	
Forcible Fondling	7	4	2	
Incest	0	0	0	
Statutory Rape	2	2	2	
Aggravated Assault	17	14	9	
Simple Assault	53	44	31	
Intimidation	39	17	8	
	2	2	2	
Stalking Crimes Against Property	2	2	۷	
		0	0	
Arson	0	0	0	
Bribery	0	0	0	
Burglary	29	3	3	
Counterfeiting/Forgery	3	3	3	
Destruction/Damage/Vandalism	53	2	1	
Embezzlement	2	2	2	
Extortion/Blackmail	0	0	0	
Fraud - False Pretenses	8	5	3	
Fraud - Credit Card/ATM	0	0	0	
Fraud - Impersonation	0	0	0	
Fraud - Welfare	0	0	0	
Fraud - Wire	0	0	0	
Motor Vehicle Theft	12	2	3	
Robbery	2	1	0	
Stolen Property Offenses	0	0	0	
Theft - Pocket-picking	0	0	0	
Theft - Purse Snatching	0	0	0	
Theft - Shoplifting	1	0	0	
Theft From Building	14	4	1	
Theft From Coin Machine	0	0	0	
Theft From Motor Vehicle	4	0	0	
Theft of Motor Vehicle Parts	10	1	1	
Theft - All Other Larceny	36	4	10	
Crimes Against Society				
Drug/Narcotic Violations	6	6	4	
Drug/Narcotic Equipment Violations	3	3	1	
Gambling - Betting/Wagering	0	0	0	
Gambling - Operating/Promoting	0	0	0	
Gambling - Equipment Violations	0	0	0	
Gambling - Sports Tampering	0	0	0	
Pornography/Obscene Material		0	0	
Prostitution		1	1	
Prostitution Assisting/Promoting		0	0	
Weapon Law Violations	5	4	1	
Total Group A Offenses	311	126	89	2



Cumberland County Sheriffs Department - 2008

2007 Population Estimate	N/A
Offense Overview	
Offense Total	1,737
Number Cleared	460
Percent Cleared	26.48 %
Group A Crimes per 100,000 population	N/A
Arrest Overview	
Total Arrests	1,826
Adult Arrests	1,804
Juvenile Arrests	22
Unknown Age	0
Arrests per 100,000 population	N/A
Average number offenses/incident	1.10

Domestic Violence Victims		
Offense	Reported	Cleared
Murder	1	1
Aggravated Assault	11	11
Simple Assault	92	88
Intimidation	8	2
Stalking	2	1
Forcible Rape	2	2
Forcible Sodomy	0	0
Sexual Assault W/Object	0	0
Forcible Fondling	0	0
Incest	0	0
Statutory Rape	1	1
Kidnaping/Abduction	1	1
Total	118	107

TIBRS Group B Arrests		
Offense	Adult	Juvenile
Bad Checks	138	0
Curfew/Vagrancy	0	0
Disorderly Conduct	20	1
DUI	129	0
Drunkenness	85	0
Family-Non Violent	50	0
Liquor Law Violations	18	1
Peeping Tom	0	0
Runaway	0	6
Trespass	20	1
All Other Offenses	942	0
Total Group B	1,402	9

Crimes Against Persons Murder 3 3 5 0 Murder 0 0 0 0 Kidnaping/Abduction 2 2 1 0 Forcible Rape 8 8 4 1 0 Forcible Sodomy 0 0 0 0 0 Sexual Assault WObject 0 0 0 0 0 Forcible Fondling 3 0 0 0 0 0 Incest 0		Offenses Arrest			Offenses Arrests	
Murder 3 3 5 0 Negligent Manslaughter 0 0 0 0 Kidnaping/Abduction 2 2 1 0 Forcible Rape 8 8 4 1 Forcible Sodomy 0 0 0 0 Sexual Assault WiObject 0 0 0 0 Forcible Fondling 3 0 0 0 Incest 0 0 0 0 Statutory Rape 4 2 2 2 0 Aggravated Assault 40 31 28 0 Simple Assault 133 107 101 2 Intimidation 40 7 5 0 Stalking 7 3 3 0 Crimes Against Property Arson 16 1 1 0 Arson 16 1 1 0 0 0 Bribery	TIBRS Group A Offenses	Reported	Cleared	Adult	Juvenile	
Negligent Manslaughter 0 0 0 Kidnaping/Abduction 2 2 1 0 Forcible Rape 8 8 4 1 Forcible Sodomy 0 0 0 0 Sexual Assault WObject 0 0 0 0 Forcible Fondling 3 0 0 0 Incest 0 0 0 0 Statutory Rape 4 2 2 0 Aggravated Assault 40 31 28 0 Simple Assault 133 107 101 2 Intimidation 40 7 5 0 Stalking 7 3 3 0 Crimes Against Property Arson 16 1 1 0 Arson 16 1 1 0 0 0 0 0 0 0 0 0 0 0 0 0 0	Crimes Against Persons					
Kidnaping/Abduction	Murder	3	3	5	0	
Kidnaping/Abduction	Negligent Manslaughter	0	0	0	0	
Forcible Rape Forcible Sodomy Forcible Sodomy Forcible Sodomy Forcible Sodomy Forcible Sodomy Forcible Fondling	' '	2	2	1	0	
Forcible Sodomy Sexual Assault W/Object O Sexual Assault W/Object O Sexual Assault W/Object O So O So O So O So O So O O O O O O O So Corimes Against Property Arson Bribery O Surglary Arson Bribery O O Surglary Arson Bribery O O Surglary Arson Bribery O O O O Surglary Arson Bribery O O O Surglary Arson Bribery O O O O Surglary Arson Bribery O O O O Surglary Arson Arson	· -	8	8	4	1	
Sexual Assault W/Object 0 0 0 0 Forcible Fondling 3 0 0 0 Incest 0 0 0 0 Statutory Rape 4 2 2 0 Aggravated Assault 40 31 28 0 Simple Assault 133 107 101 2 Intimidation 40 7 5 0 Stalking 7 3 3 0 Crimes Against Property 7 3 3 0 Crimes Against Property 0 0 0 0 Arson 16 1 1 0 0 Birbery 0 0 0 0 0 0 0 Burglary 369 31 31 1 1 0 0 0 0 0 0 0 0 0 0 0 0 0 0 0	<u> </u>	0	0	0	0	
Forcible Fondling 3	· ·	0	0	0	0	
Statutory Rape	· ·	3	0	0	0	
Aggravated Assault 40 31 28 0 Simple Assault 133 107 101 2 Intimidation 40 7 5 0 Stalking 7 3 3 0 Crimes Against Property Arson 16 1 1 0 Bribery 0 0 0 0 Burglary 369 31 31 1 Counterfeiting/Forgery 17 7 3 0 Destruction/Damage/Vandalism 291 24 15 0 Embezzlement 1 1 0 0 Extortion/Blackmail 0 0 0 0 Extortion/Blackmail 0 <t< td=""><td>Incest</td><td></td><td></td><td>0</td><td></td></t<>	Incest			0		
Aggravated Assault	Statutory Rape	4	2	2	0	
Simple Assault 133 107 101 2 Intimidation 40 7 5 0 Stalking 7 3 3 0 Crimes Against Property Arson 16 1 1 0 Bribery 0 0 0 0 Burglary 369 31 31 1 Counterfeiting/Forgery 17 7 3 0 Destruction/Damage/Vandalism 291 24 15 0 Embezzlement 1 1 0 0 0 Embezzlement 1 1 0 0 0 0 0 Embezzlement 1 1 0	, ,	40				
Intimidation 40 7 5 0 Stalking 7 3 3 3 0 0 Crimes Against Property		133	107	101		
Stalking	Intimidation				_	
Crimes Against Property Arson 16 1 1 0 Bribery 0 0 0 0 Burglary 369 31 31 1 Counterfeiting/Forgery 17 7 3 0 Destruction/Damage/Vandalism 291 24 15 0 Embezzlement 1 1 0 0 0 Embezzlement 1 1 0 0 0 0 Embezzlement 1 1 0	Stalking	7	3		0	
Arson 16 1 1 0 Bribery 0 0 0 0 Burglary 369 31 31 1 Counterfeiting/Forgery 17 7 3 0 Destruction/Damage/Vandalism 291 24 15 0 Embezzlement 1 1 0 0 0 Embezzlement 1 1 0 0 0 0 Embezzlement 1 1 0	· ·					
Bribery 0 0 0 0 0 0 0 0 0 0 0 0 0 0 0 0 0 0		16	1	1	0	
Burglary 369 31 31 1	Bribery	0	0	0	0	
Counterfeiting/Forgery 17 7 3 0 Destruction/Damage/Vandalism 291 24 15 0 Embezzlement 1 1 0 0 Embezzlement 1 1 0 0 Embezzlement 1 1 0 0 Extortion/Blackmail 0 0 0 0 Fraud - False Pretenses 10 1 0 0 Fraud - False Pretenses 10 1 0 0 Fraud - Credit Card/ATM 7 2 3 0 Fraud - Impersonation 2 1 1 0 Fraud - Welfare 0 0 0 0 Fraud - Welfare 0 <td< td=""><td>•</td><td>369</td><td>31</td><td>31</td><td>1</td></td<>	•	369	31	31	1	
Destruction/Damage/Vandalism 291 24 15 0 Embezzlement 1 1 0 0 Extortion/Blackmail 0 0 0 0 Fraud - False Pretenses 10 1 0 0 Fraud - False Pretenses 10 1 0 0 Fraud - Credit Card/ATM 7 2 3 0 Fraud - Impersonation 2 1 1 0 Fraud - Welfare 0 0 0 0 Fraud - Welfare 0 0	= -		_		0	
Embezzlement 1 1 0 0 Extortion/Blackmail 0 0 0 0 Fraud - False Pretenses 10 1 0 0 Fraud - Credit Card/ATM 7 2 3 0 Fraud - Impersonation 2 1 1 0 Fraud - Welfare 0 0 0 0 Fraud - Wire 0 0 0 0 Motor Vehicle Theft 102 19 13 5 Robbery 3 1 1 0 Robbery 3 1 1 0 Stolen Property Offenses 6 6 6 6 0 Theft Property Offenses 6 6 6 0 0 0 Stolen Property Offenses 6 6 6 6 0 0 0 0 0 0 0 0 0 0 0 0 0 0 0 <	, , ,					
Extortion/Blackmail	Embezzlement	1				
Fraud - False Pretenses 10 1 0 0 Fraud - Credit Card/ATM 7 2 3 0 Fraud - Impersonation 2 1 1 0 Fraud - Welfare 0 0 0 0 Fraud - Wire 0 0 0 0 Motor Vehicle Theft 102 19 13 5 Robbery 3 1 1 0 Stolen Property Offenses 6 6 6 6 0 Theft - Pocket-picking 0 0 0 0 0 Theft - Porse Snatching 0 0 0 0 0 0 Theft - Porse Snatching 16 4 2 0	Extortion/Blackmail	0				
Fraud - Credit Card/ATM 7 2 3 0 Fraud - Impersonation 2 1 1 0 Fraud - Welfare 0 0 0 0 Fraud - Wire 0 0 0 0 Motor Vehicle Theft 102 19 13 5 Robbery 3 1 1 0 Stolen Property Offenses 6 6 6 6 0 Theft - Pocket-picking 0 0 0 0 0 0 Theft - Pocket-picking 0	Fraud - False Pretenses	10	1	0		
Fraud - Impersonation 2 1 1 0 Fraud - Welfare 0 0 0 0 Fraud - Wire 0 0 0 0 Motor Vehicle Theft 102 19 13 5 Robbery 3 1 1 0 Stolen Property Offenses 6 6 6 6 0 Theft - Pocket-picking 0 0 0 0 Theft - Purse Snatching 0 0 0 0 Theft - Purse Snatching 0 0 0 0 Theft From Building 140 19 14 1 Theft From Building 140 19 14 1 Theft	Fraud - Credit Card/ATM		2	_		
Fraud - Welfare 0 0 0 0 Fraud - Wire 0 0 0 0 Motor Vehicle Theft 102 19 13 5 Robbery 3 1 1 0 Stolen Property Offenses 6 6 6 6 0 Theft - Pocket-picking 0 0 0 0 0 Theft - Pocket-picking 0 0 0 0 0 0 Theft - Pocket-picking 0 </td <td>Fraud - Impersonation</td> <td>2</td> <td></td> <td></td> <td></td>	Fraud - Impersonation	2				
Fraud - Wire 0 0 0 Motor Vehicle Theft 102 19 13 5 Robbery 3 1 1 0 Stolen Property Offenses 6 6 6 6 0 Theft - Pocket-picking 0 0 0 0 Theft - Purse Snatching 0 0 0 0 Theft - Shoplifting 16 4 2 0 Theft From Building 140 19 14 1 Theft From Building 140 19 14 1 Theft From Motor Vehicle 125 3 2 0 Theft of Motor Vehicle Parts 15 3 2 0 Theft - All Other Larceny 207 12 12 3 Crimes Against Society 0 0 0 0 Drug/Narcotic Violations 92 89 115 0 Gambling - Betting/Wagering 0 0 0 0	Fraud - Welfare	0	0	0		
Robbery 3 1 1 0 Stolen Property Offenses 6 6 6 0 Theft - Pocket-picking 0 0 0 0 Theft - Purse Snatching 0 0 0 0 Theft - Purse Snatching 0 0 0 0 Theft - Purse Snatching 0 0 0 0 Theft - Shoplifting 16 4 2 0 Theft From Building 140 19 14 1 Theft From Building 140 19 14 1 Theft From Goin Machine 2 0 0 0 Theft From Motor Vehicle 125 3 2 0 Theft of Motor Vehicle Parts 15 3 2 0 Theft - All Other Larceny 207 12 12 3 Crimes Against Society 89 115 0 Drug/Narcotic Violations 92 89 115 0 <td< td=""><td>Fraud - Wire</td><td>0</td><td>0</td><td>0</td><td>0</td></td<>	Fraud - Wire	0	0	0	0	
Robbery 3 1 1 0 Stolen Property Offenses 6 6 6 0 Theft - Pocket-picking 0 0 0 0 Theft - Purse Snatching 0 0 0 0 Theft - Purse Snatching 0 0 0 0 Theft - Purse Snatching 0 0 0 0 Theft - Shoplifting 16 4 2 0 Theft From Building 140 19 14 1 Theft From Coin Machine 2 0 0 0 Theft From Motor Vehicle 125 3 2 0 Theft of Motor Vehicle Parts 15 3 2 0 Theft - All Other Larceny 207 12 12 3 Crimes Against Society 0 0 0 Drug/Narcotic Violations 92 89 115 0 Gambling - Betting/Wagering 0 0 0 0 <t< td=""><td>Motor Vehicle Theft</td><td>102</td><td>19</td><td>13</td><td></td></t<>	Motor Vehicle Theft	102	19	13		
Stolen Property Offenses 6 6 6 0 Theft - Pocket-picking 0 0 0 0 Theft - Purse Snatching 0 0 0 0 Theft - Shoplifting 16 4 2 0 Theft From Building 140 19 14 1 Theft From Coin Machine 2 0 0 0 Theft From Motor Vehicle 125 3 2 0 Theft of Motor Vehicle Parts 15 3 2 0 Theft - All Other Larceny 207 12 12 3 Crimes Against Society 3 2 0 0 Drug/Narcotic Violations 92 89 115 0 Gambling - Betting/Wagering 0 0 0 0 Gambling - Operating/Promoting 0 0 0 0 Gambling - Sports Tampering 0 0 0 0 Pornography/Obscene Material 0 0 0 <td>Robbery</td> <td></td> <td></td> <td></td> <td></td>	Robbery					
Theft - Pocket-picking 0 0 0 0 Theft - Purse Snatching 0 0 0 0 Theft - Shoplifting 16 4 2 0 Theft From Building 140 19 14 1 Theft From Coin Machine 2 0 0 0 Theft From Motor Vehicle 125 3 2 0 Theft of Motor Vehicle Parts 15 3 2 0 Theft - All Other Larceny 207 12 12 3 Crimes Against Society Drug/Narcotic Violations 92 89 115 0 Drug/Narcotic Equipment Violations 67 64 26 0 Gambling - Betting/Wagering 0 0 0 0 Gambling - Cperating/Promoting 0 0 0 0 Gambling - Sports Tampering 0 0 0 0 Pornography/Obscene Material 0 0 0 0 <t< td=""><td> '</td><td></td><td>6</td><td>6</td><td></td></t<>	'		6	6		
Theft - Purse Snatching 0 0 0 Theft - Shoplifting 16 4 2 0 Theft From Building 140 19 14 1 Theft From Coin Machine 2 0 0 0 Theft From Motor Vehicle 125 3 2 0 Theft of Motor Vehicle Parts 15 3 2 0 Theft - All Other Larceny 207 12 12 3 Crimes Against Society Drug/Narcotic Violations 92 89 115 0 Drug/Narcotic Equipment Violations 67 64 26 0 Gambling - Betting/Wagering 0 0 0 0 Gambling - Operating/Promoting 0 0 0 0 Gambling - Sports Tampering 0 0 0 0 Pornography/Obscene Material 0 0 0 0 Prostitution 0 0 0 0 Weapon Law Violations					_	
Theft - Shoplifting 16 4 2 0 Theft From Building 140 19 14 1 Theft From Coin Machine 2 0 0 0 Theft From Motor Vehicle 125 3 2 0 Theft of Motor Vehicle Parts 15 3 2 0 Theft - All Other Larceny 207 12 12 3 Crimes Against Society Drug/Narcotic Violations 92 89 115 0 Drug/Narcotic Equipment Violations 67 64 26 0 Gambling - Betting/Wagering 0 0 0 0 Gambling - Operating/Promoting 0 0 0 0 Gambling - Equipment Violations 0 0 0 0 Gambling - Sports Tampering 0 0 0 0 Pornography/Obscene Material 0 0 0 0 Prostitution Assisting/Promoting 0 0 0 0	I	0	0	0	0	
Theft From Building 140 19 14 1 Theft From Coin Machine 2 0 0 0 Theft From Motor Vehicle 125 3 2 0 Theft of Motor Vehicle Parts 15 3 2 0 Theft - All Other Larceny 207 12 12 3 Crimes Against Society Drug/Narcotic Violations 92 89 115 0 Drug/Narcotic Equipment Violations 67 64 26 0 Gambling - Betting/Wagering 0 0 0 0 Gambling - Operating/Promoting 0 0 0 0 Gambling - Equipment Violations 0 0 0 0 Gambling - Sports Tampering 0 0 0 0 Pronography/Obscene Material 0 0 0 0 Prostitution 0 0 0 0 Weapon Law Violations 9 9 6 0		16	4	2	0	
Theft From Coin Machine 2 0 0 0 Theft From Motor Vehicle 125 3 2 0 Theft of Motor Vehicle Parts 15 3 2 0 Theft - All Other Larceny 207 12 12 3 Crimes Against Society Drug/Narcotic Violations 92 89 115 0 Drug/Narcotic Equipment Violations 67 64 26 0 Gambling - Betting/Wagering 0 0 0 0 Gambling - Operating/Promoting 0 0 0 0 Gambling - Equipment Violations 0 0 0 0 Gambling - Sports Tampering 0 0 0 0 Pornography/Obscene Material 0 0 0 0 Prostitution 0 0 0 0 Weapon Law Violations 9 9 6 0	· •					
Theft From Motor Vehicle 125 3 2 0 Theft of Motor Vehicle Parts 15 3 2 0 Theft - All Other Larceny 207 12 12 3 Crimes Against Society Drug/Narcotic Violations 92 89 115 0 Drug/Narcotic Equipment Violations 67 64 26 0 Gambling - Betting/Wagering 0 0 0 0 Gambling - Operating/Promoting 0 0 0 0 Gambling - Equipment Violations 0 0 0 0 Gambling - Sports Tampering 0 0 0 0 Pornography/Obscene Material 0 0 0 0 Prostitution 0 0 0 0 Weapon Law Violations 9 9 6 0		2		0	0	
Theft - All Other Larceny 207 12 12 3 Crimes Against Society Brug/Narcotic Violations 92 89 115 0 Drug/Narcotic Equipment Violations 67 64 26 0 Gambling - Betting/Wagering 0 0 0 0 Gambling - Operating/Promoting 0 0 0 0 Gambling - Equipment Violations 0 0 0 0 Gambling - Sports Tampering 0 0 0 0 Pornography/Obscene Material 0 0 0 0 Prostitution 0 0 0 0 Prostitution Assisting/Promoting 0 0 0 0 Weapon Law Violations 9 9 6 0	Theft From Motor Vehicle	125	3	2	0	
Theft - All Other Larceny 207 12 12 3 Crimes Against Society Brug/Narcotic Violations 92 89 115 0 Drug/Narcotic Equipment Violations 67 64 26 0 Gambling - Betting/Wagering 0 0 0 0 Gambling - Operating/Promoting 0 0 0 0 Gambling - Equipment Violations 0 0 0 0 Gambling - Sports Tampering 0 0 0 0 Pornography/Obscene Material 0 0 0 0 Prostitution 0 0 0 0 Prostitution Assisting/Promoting 0 0 0 0 Weapon Law Violations 9 9 6 0	Theft of Motor Vehicle Parts	15	3	2	0	
Drug/Narcotic Violations 92 89 115 0 Drug/Narcotic Equipment Violations 67 64 26 0 Gambling - Betting/Wagering 0 0 0 0 Gambling - Operating/Promoting 0 0 0 0 Gambling - Equipment Violations 0 0 0 0 Gambling - Sports Tampering 0 0 0 0 Pornography/Obscene Material 0 0 0 0 Prostitution 0 0 0 0 Prostitution Assisting/Promoting 0 0 0 0 Weapon Law Violations 9 9 6 0	Theft - All Other Larceny	207	12		3	
Drug/Narcotic Violations 92 89 115 0 Drug/Narcotic Equipment Violations 67 64 26 0 Gambling - Betting/Wagering 0 0 0 0 Gambling - Operating/Promoting 0 0 0 0 Gambling - Equipment Violations 0 0 0 0 Gambling - Sports Tampering 0 0 0 0 Pornography/Obscene Material 0 0 0 0 Prostitution 0 0 0 0 Prostitution Assisting/Promoting 0 0 0 0 Weapon Law Violations 9 9 6 0	·					
Drug/Narcotic Equipment Violations 67 64 26 0 Gambling - Betting/Wagering 0 0 0 0 Gambling - Operating/Promoting 0 0 0 0 Gambling - Equipment Violations 0 0 0 0 Gambling - Sports Tampering 0 0 0 0 Pornography/Obscene Material 0 0 0 0 Prostitution 0 0 0 0 Prostitution Assisting/Promoting 0 0 0 0 Weapon Law Violations 9 9 6 0	Drug/Narcotic Violations	92	89	115	0	
Gambling - Betting/Wagering 0 0 0 0 Gambling - Operating/Promoting 0 0 0 0 Gambling - Equipment Violations 0 0 0 0 Gambling - Sports Tampering 0 0 0 0 Pornography/Obscene Material 0 0 0 0 Prostitution 0 0 0 0 Prostitution Assisting/Promoting 0 0 0 0 Weapon Law Violations 9 9 6 0	~					
Gambling - Operating/Promoting 0 0 0 0 Gambling - Equipment Violations 0 0 0 0 Gambling - Sports Tampering 0 0 0 0 Pornography/Obscene Material 0 0 0 0 Prostitution 0 0 0 0 Prostitution Assisting/Promoting 0 0 0 0 Weapon Law Violations 9 9 6 0	· '	0	0		0	
Gambling - Equipment Violations 0 0 0 0 Gambling - Sports Tampering 0 0 0 0 Pornography/Obscene Material 0 0 0 0 Prostitution 0 0 0 0 Prostitution Assisting/Promoting 0 0 0 0 Weapon Law Violations 9 9 6 0		0	0		0	
Gambling - Sports Tampering 0 0 0 0 Pornography/Obscene Material 0 0 0 0 Prostitution 0 0 0 0 Prostitution Assisting/Promoting 0 0 0 0 Weapon Law Violations 9 9 6 0						
Pornography/Obscene Material 0 0 0 0 Prostitution 0 0 0 0 Prostitution Assisting/Promoting 0 0 0 0 Weapon Law Violations 9 9 6 0	- · · ·					
Prostitution 0 0 0 0 Prostitution Assisting/Promoting 0 0 0 0 Weapon Law Violations 9 9 6 0						
Prostitution Assisting/Promoting 0 0 0 0 0 Weapon Law Violations 9 9 6 0	Prostitution					
Weapon Law Violations 9 9 6 0						
·						
1,737 400 402 131	Total Group A Offenses	1,737	460	402	13	



Decatur County Sheriff's Department - 2008

2007 Population Estimate	N/A
Offense Overview	
Offense Total	496
Number Cleared	123
Percent Cleared	24.80 %
Group A Crimes per 100,000 population	N/A
Arrest Overview	
Total Arrests	351
Adult Arrests	339
Juvenile Arrests	12
Unknown Age	0
Arrests per 100,000 population	N/A
Average number offenses/incident	1.09

Domestic Violence Victims		
Offense	Reported	Cleared
Murder	0	0
Aggravated Assault	17	10
Simple Assault	30	23
Intimidation	18	4
Stalking	0	0
Forcible Rape	2	1
Forcible Sodomy	0	0
Sexual Assault W/Object	0	0
Forcible Fondling	0	0
Incest	0	0
Statutory Rape	0	0
Kidnaping/Abduction	2	2
Total	69	40

TIBRS Group B Arrests		
Offense	Adult	Juvenile
Bad Checks	32	0
Curfew/Vagrancy	0	0
Disorderly Conduct	27	1
DUI	30	0
Drunkenness	29	0
Family-Non Violent	3	1
Liquor Law Violations	2	0
Peeping Tom	0	0
Runaway	0	1
Trespass	3	0
All Other Offenses	112	1
Total Group B	238	4

Offenses Arrests				ests
TIBRS Group A Offenses	Reported	Cleared	Adult	Juvenile
Crimes Against Persons				
Murder	0	0	0	0
Negligent Manslaughter	0	0	0	0
Kidnaping/Abduction	2	2	2	0
Forcible Rape	2	1	1	0
Forcible Sodomy	1	1	1	0
Sexual Assault W/Object	0	0	0	0
Forcible Fondling	2	2	0	1
Incest	0	0	0	0
Statutory Rape	1	0	0	0
Aggravated Assault	26	13	8	1
Simple Assault	55	35	34	0
Intimidation	59	7	5	1
	1	-	1	·
Stalking Crimes Against Property	1	1	1	0
		-		^
Arson	5	0	0	0
Bribery	0	0	0	0
Burglary	74	7	8	0
Counterfeiting/Forgery	8	3	3	0
Destruction/Damage/Vandalism	89	9	3	0
Embezzlement	0	0	0	0
Extortion/Blackmail	0	0	0	0
Fraud - False Pretenses	9	3	0	0
Fraud - Credit Card/ATM	1	0	0	0
Fraud - Impersonation	0	0	0	0
Fraud - Welfare	0	0	0	0
Fraud - Wire	1	0	0	0
Motor Vehicle Theft	15	1	1	0
Robbery	0	0	0	0
Stolen Property Offenses	1	0	0	0
Theft - Pocket-picking	1	0	0	0
Theft - Purse Snatching	0	0	0	0
Theft - Shoplifting	2	0	0	0
Theft From Building	21	2	2	1
Theft From Coin Machine	0	0	0	0
Theft From Motor Vehicle	18	1	0	1
Theft of Motor Vehicle Parts	6	0	0	0
Theft - All Other Larceny	70	10	7	2
Crimes Against Society				
Drug/Narcotic Violations	23	22	24	1
Drug/Narcotic Equipment Violations	1	1	0	0
Gambling - Betting/Wagering	0	0	0	0
Gambling - Operating/Promoting	0	0	0	0
Gambling - Equipment Violations	0	0	0	0
Gambling - Sports Tampering	0	0	0	0
Pornography/Obscene Material	1	1	1	0
Prostitution	0	0	0	0
Prostitution Assisting/Promoting	0	0	0	0
Weapon Law Violations	1	1	0	0
Total Group A Offenses	496	123	101	8



DeKalb County Sheriff's Department - 2008

2007 Population Estimate	N/A
Offense Overview	
Offense Total	815
Number Cleared	417
Percent Cleared	51.17 %
Group A Crimes per 100,000 population	N/A
Arrest Overview	
Total Arrests	1,068
Adult Arrests	992
Juvenile Arrests	76
Unknown Age	0
Arrests per 100,000 population	N/A
Average number offenses/incident	1.22

Domestic Violence Victims		
Offense	Reported	Cleared
Murder	0	0
Aggravated Assault	9	7
Simple Assault	43	35
Intimidation	3	1
Stalking	0	0
Forcible Rape	3	3
Forcible Sodomy	0	0
Sexual Assault W/Object	0	0
Forcible Fondling	0	0
Incest	1	1
Statutory Rape	0	0
Kidnaping/Abduction	0	0
Total	59	47

TIBRS Group B Arrests		
Offense	Adult	Juvenile
Bad Checks	216	0
Curfew/Vagrancy	0	0
Disorderly Conduct	1	15
DUI	36	2
Drunkenness	13	0
Family-Non Violent	0	0
Liquor Law Violations	1	0
Peeping Tom	0	0
Runaway	0	17
Trespass	2	2
All Other Offenses	420	13
Total Group B	689	49

	Offer	nses	Arre	Arrests	
TIBRS Group A Offenses	Reported	Cleared	Adult	Juvenile	
Crimes Against Persons					
Murder	0	0	0	0	
Negligent Manslaughter	0	0	0	0	
Kidnaping/Abduction	0	0	0	0	
Forcible Rape	5	4	2	0	
Forcible Sodomy	0	0	0	0	
Sexual Assault W/Object	1	0	0	0	
Forcible Fondling	2	2	2	0	
Incest	1	1	0	0	
Statutory Rape	l 1	1	1	0	
Aggravated Assault	29	22	19	0	
Simple Assault	105	74	58	16	
Intimidation	35	13	9	1	
Stalking	2	1	1	0	
Crimes Against Property					
Arson	0	0	0	0	
Bribery	0	0	0	0	
Burglary	143	26	32	1	
Counterfeiting/Forgery	51	46	31	0	
Destruction/Damage/Vandalism	60	14	8	2	
Embezzlement	0	0	0	0	
Extortion/Blackmail	0	0	0	0	
Fraud - False Pretenses	50	44	3	0	
Fraud - Credit Card/ATM	5	2	1	0	
Fraud - Impersonation	5	3	2	0	
Fraud - Welfare	0	0	0	0	
Fraud - Wire	0	0	0	0	
Motor Vehicle Theft	33	6	8	0	
Robbery	4	2	2	0	
Stolen Property Offenses	2	2	2	0	
Theft - Pocket-picking	0	0	0	0	
Theft - Purse Snatching	0	0	0	0	
Theft - Shoplifting	6	5	4	0	
Theft From Building	29	13	6	2	
Theft From Coin Machine	0	0	0	0	
Theft From Motor Vehicle	25	5	2	0	
Theft of Motor Vehicle Parts	25	4	5	0	
Theft - All Other Larceny	96	28	27	0	
Crimes Against Society					
Drug/Narcotic Violations	64	63	64	5	
Drug/Narcotic Equipment Violations	33	33	14	0	
Gambling - Betting/Wagering	0	0	0	0	
Gambling - Operating/Promoting	0	0	0	0	
Gambling - Equipment Violations	0	0	0	0	
Gambling - Sports Tampering	0	0	0	0	
Pornography/Obscene Material	0	0	0	0	
Prostitution	0	0	0	0	
Prostitution Assisting/Promoting		0	0	0	
Weapon Law Violations				_	
Ivveapon Law violations] 3	3	0	0	



Dickson County Sheriff's Department - 2008

2007 Population Estimate	N/A
Offense Overview	
Offense Total	2,164
Number Cleared	832
Percent Cleared	38.45 %
Group A Crimes per 100,000 population	N/A
Arrest Overview	
Total Arrests	2,161
Adult Arrests	2,059
Juvenile Arrests	102
Unknown Age	0
Arrests per 100,000 population	N/A
Average number offenses/incident	1.12

Domestic Violence Victims		
Offense	Reported	Cleared
Murder	0	0
Aggravated Assault	45	40
Simple Assault	251	182
Intimidation	170	72
Stalking	4	2
Forcible Rape	5	3
Forcible Sodomy	3	1
Sexual Assault W/Object	0	0
Forcible Fondling	13	2
Incest	0	0
Statutory Rape	1	0
Kidnaping/Abduction	3	3
Total	495	305

TIBRS Group B Arrests		
Offense	Adult	Juvenile
Bad Checks	263	0
Curfew/Vagrancy	0	0
Disorderly Conduct	6	1
DUI	132	1
Drunkenness	25	0
Family-Non Violent	3	0
Liquor Law Violations	6	4
Peeping Tom	0	0
Runaway	0	27
Trespass	10	1
All Other Offenses	1,167	26
Total Group B	1,612	60

	Offenses		Arrests	
TIBRS Group A Offenses	Reported	Cleared	Adult	Juvenile
Crimes Against Persons				
Murder	2	2	0	2
Negligent Manslaughter	0	0	0	0
Kidnaping/Abduction	7	6	4	0
Forcible Rape	10	3	3	0
Forcible Sodomy	3	1	0	0
Sexual Assault W/Object	3	0	0	0
Forcible Fondling	29	6	1	0
Incest	0	0	0	0
Statutory Rape	4	2	3	0
Aggravated Assault	107	- 79	52	7
Simple Assault	413	268	145	12
Intimidation	307	119	30	1
Stalking	7	4	3	0
Crimes Against Property	1	_	9	O
Arson	4	3	2	1
	0		0	'
Bribery	Ī	0 40		0
Burglary	223	_	44	1
Counterfeiting/Forgery	18	11	7	0
Destruction/Damage/Vandalism	304	56	19	5
Embezzlement	0	0	0	0
Extortion/Blackmail	0	0	0	0
Fraud - False Pretenses	61	31	23	0
Fraud - Credit Card/ATM	9	1	0	0
Fraud - Impersonation	33	6	1	0
Fraud - Welfare	0	0	0	0
Fraud - Wire	9	1	0	0
Motor Vehicle Theft	79	33	5	1
Robbery	3	1	1	0
Stolen Property Offenses	1	0	1	0
Theft - Pocket-picking	6	1	18	1
Theft - Purse Snatching	1	0	0	0
Theft - Shoplifting	5	2	3	0
Theft From Building	64	21	3	0
Theft From Coin Machine	3	0	0	0
Theft From Motor Vehicle	83	4	2	0
Theft of Motor Vehicle Parts	32	3	2	0
Theft - All Other Larceny	258	56	19	0
Crimes Against Society				
Drug/Narcotic Violations	46	45	42	8
Drug/Narcotic Equipment Violations	20	19	8	3
Gambling - Betting/Wagering	0	0	0	0
Gambling - Operating/Promoting	0	0	0	0
Gambling - Equipment Violations	0	0	0	0
Gambling - Sports Tampering	0	0	0	0
Pornography/Obscene Material	1	0	0	0
Prostitution	0	0	0	0
Prostitution Assisting/Promoting	0	0	0	0
Weapon Law Violations	9	8	6	0
Total Group A Offenses	2,164	832	447	42



Dyer County Sheriff's Department - 2008

2007 Population Estimate	N/A
Offense Overview	
Offense Total	690
Number Cleared	190
Percent Cleared	27.54 %
Group A Crimes per 100,000 population	N/A
Arrest Overview	
Total Arrests	880
Adult Arrests	790
Juvenile Arrests	90
Unknown Age	0
Arrests per 100,000 population	N/A
Average number offenses/incident	1.07

Domestic Violence Victims		
Offense	Reported	Cleared
Murder	0	0
Aggravated Assault	20	18
Simple Assault	80	43
Intimidation	9	1
Stalking	2	0
Forcible Rape	1	1
Forcible Sodomy	0	0
Sexual Assault W/Object	0	0
Forcible Fondling	0	0
Incest	0	0
Statutory Rape	0	0
Kidnaping/Abduction	0	0
Total	112	63

TIBRS Group B Arrests		
Offense	Adult	Juvenile
Bad Checks	6	0
Curfew/Vagrancy	0	0
Disorderly Conduct	1	0
DUI	50	0
Drunkenness	11	1
Family-Non Violent	119	4
Liquor Law Violations	0	0
Peeping Tom	0	0
Runaway	0	14
Trespass	2	4
All Other Offenses	458	18
Total Group B	647	41

Negligent Manslaughter 0		Offenses		Arrests	
Murder 0 0 0 0 Negligent Manslaughter 0 0 0 0 Kidnaping/Abduction 0 0 0 0 Forcible Rape 3 2 1 1 Forcible Sodomy 1 0 0 0 Sexual Assault WiObject 0 0 0 0 Forcible Fondling 2 1 0 0 Incest 0 0 0 0 0 Statutory Rape 0 <	TIBRS Group A Offenses	Reported	Cleared	Adult	Juvenile
Negligent Manslaughter 0	Crimes Against Persons				
Kidnaping/Abduction 0	Murder	0	0	0	0
Forcible Rape Forcible Sodomy Forcible Sodomy Forcible Sodomy Forcible Sodomy Forcible Sodomy Forcible Fondling	Negligent Manslaughter	0	0	0	0
Forcible Sodomy Sexual Assault W/Object Forcible Fondling Incest O O O O O Forcible Fondling Incest O O O O O O O O O O O O O	Kidnaping/Abduction	0	0	0	0
Forcible Sodomy Sexual Assault W/Object Forcible Fondling Incest O O O O O Forcible Fondling Incest O O O O O O O O O O O O O	Forcible Rape	3	2	1	1
Forcible Fondling	Forcible Sodomy	1	0	0	0
Forcible Fondling	Sexual Assault W/Object	0	0	0	0
Incest	· ·	2	1	0	1
Aggravated Assault	-	0	0	0	0
Aggravated Assault	Statutory Rape	0	0	0	0
Simple Assault 128 58 26 13 Intimidation 21 1 1 0 Stalking 2 0 0 0 Crimes Against Property Crimes Against Property 8 2 0 0 Bribery 0 0 0 0 0 0 Burglary 94 21 23 9 9 21 23 9 9 22 31 9 9 22 31 9 9 22 31 9 9 22 31 9 9 22 31 9 9 22 31 9 9 22 31 9 9 22 31 9 9 22 31 9 9 22 31 9 9 22 31 9 9 22 31 9 9 22 31 9 0 0 0 0 0 0 <t< td=""><td></td><td>_</td><td></td><td>-</td><td>7</td></t<>		_		-	7
Intimidation 21	""				
Stalking 2 0 0 Crimes Against Property Arson 0 0 0 Burglary 94 21 23 9 Counterfeiting/Forgery 6 2 1 0 Destruction/Damage/Vandalism 97 22 31 9 Embezzlement 1 0 0 0 Extortion/Blackmail 0 0 0 0 Fraud - False Pretenses 6 0 0 0 0 Fraud - Ged Card/ATM 2 0 0 0 0 0 0 0 0 0 0 0 0 0 0 0 0 0 0 0 <td> ·</td> <td></td> <td></td> <td></td> <td></td>	·				
Crimes Against Property Arson 0<				•	
Arson 0 0 0 0 Bribery 0 0 0 0 Burglary 94 21 23 9 Counterfeiting/Forgery 6 2 1 0 Destruction/Damage/Vandalism 97 22 31 9 Embezzlement 1 0 0 0 0 Extortion/Blackmail 0 0 0 0 0 Fraud - False Pretenses 6 0 0 0 0 Fraud - Credit Card/ATM 2 0 0 0 0 0 0 0 0 0 0 0 0 0 0 0 0 0 0 0 0 0 0 0 0 0 0 0 0 0 0 0 0 0 0 0 0 0 0 0 0 0 0 0 0 0 0 0 0 0 0 0 0 0 0 0 0 <td< td=""><td></td><td></td><td>O</td><td>Ü</td><td>O O</td></td<>			O	Ü	O O
Bribery		0	0	0	0
Burglary				_	
Counterfeiting/Forgery 6 2 1 0 Destruction/Damage/Vandalism 97 22 31 9 Embezzlement 1 0 0 0 Embezzlement 1 0 0 0 Embezzlement 1 0 0 0 Extortion/Blackmail 0 0 0 0 Fraud - False Pretenses 6 0 0 0 Fraud - False Pretenses 6 0 0 0 Fraud - Credit Card/ATM 2 0 0 0 Fraud - Impersonation 13 7 7 0 Fraud - Welfare 0 0 0 0 0 0 Fraud - Welfare 0	'			_	
Destruction/Damage/Vandalism 97 22 31 98 Embezzlement 1 0 0 0 Extortion/Blackmail 0 0 0 0 Fraud - False Pretenses 6 0 0 0 Fraud - Credit Card/ATM 2 0 0 0 Fraud - Impersonation 13 7 7 0 Fraud - Welfare 0 0 0 0 Fraud - Wire 0 0 0 0 Motor Vehicle Theft 30 8 3 2 Robbery 2 1 1 0 0 Stolen Property Offenses 1 1 1 0 0 Robbery 2 1 1 0 0 0 Stolen Property Offenses 1 1 1 0 0 0 Motor Vehicle Theft 30 8 3 2 3 1 1 1 0		_			
Embezzlement					
Extortion/Blackmail	<u> </u>				
Fraud - False Pretenses 6 0 0 0 Fraud - Credit Card/ATM 2 0 0 0 Fraud - Impersonation 13 7 7 0 Fraud - Welfare 0 0 0 0 Fraud - Wire 0 0 0 0 Motor Vehicle Theft 30 8 3 2 Robbery 2 1 1 0 Stolen Property Offenses 1 1 1 0 Theft - Pocket-picking 1 0 0 0 Theft - Porse Snatching 0 0 0 0 Theft - Purse Snatching 0 0 0 0 Theft - Purse Snatching 0 0 0 0 Theft - Purse Snatching 0 0 0 0 Theft - Shoplifting 3 1 1 0 Theft From Building 52 3 1 1 Theft From Motor Vehicle					
Fraud - Credit Card/ATM 2 0 0 0 Fraud - Impersonation 13 7 7 0 Fraud - Welfare 0 0 0 0 Fraud - Wire 0 0 0 0 Motor Vehicle Theft 30 8 3 2 Robbery 2 1 1 0 Stolen Property Offenses 1 1 1 0 Theft - Pocket-picking 1 0 0 0 Theft - Pocket-picking 1 0 0 0 Theft - Porse Snatching 0 0 0 0 Theft - Purse Snatching 0 0 0 0 Theft - Shoplifting 3 1 1 0 Theft - Shoplifting 3 1 1 0 Theft From Building 52 3 1 1 Theft From Motor Vehicle 37 2 5 0 Theft of Motor Vehicle Parts <td></td> <td></td> <td>_</td> <td>_</td> <td></td>			_	_	
Fraud - Impersonation 13 7 7 0 Fraud - Welfare 0 0 0 0 Fraud - Wire 0 0 0 0 Motor Vehicle Theft 30 8 3 2 Robbery 2 1 1 0 0 Stolen Property Offenses 1 1 1 0 0 0 0 Theft - Pocket-picking 1 0					
Fraud - Welfare 0 0 0 0 Fraud - Wire 0 0 0 0 Motor Vehicle Theft 30 8 3 2 Robbery 2 1 1 0 0 Stolen Property Offenses 1 1 1 0 0 Theft - Pocket-picking 1 0					0
Fraud - Wire 0 0 0 Motor Vehicle Theft 30 8 3 Robbery 2 1 1 0 Stolen Property Offenses 1 1 1 0 Theft - Pocket-picking 1 0 0 0 Theft - Purse Snatching 0 0 0 0 Theft - Shoplifting 3 1 1 0 Theft Shoplifting 52 3 1 1 Theft From Building 52 3 1 1 Theft From Motor Vehicle 37 2 5 0 Theft of Motor Vehicle Parts 31 1 0 1 Theft - All Other Larceny 92 5 3 3 Truey/Narcotic Violations 12	· '				0
Motor Vehicle Theft 30 8 3 2 Robbery 2 1 1 0 Stolen Property Offenses 1 1 1 0 Theft - Pocket-picking 1 0 0 0 Theft - Purse Snatching 0 0 0 0 Theft - Shoplifting 3 1 1 0 Theft From Building 52 3 1 1 0 Theft From Motor Vehicle 37 2 5 0		0		0	0
Robbery 2 1 1 0 Stolen Property Offenses 1 1 1 0 0 Theft - Pocket-picking 1 0 0 0 0 Theft - Purse Snatching 0 0 0 0 0 Theft - Purse Snatching 0 0 0 0 0 Theft - Shoplifting 3 1 1 0 0 Theft From Building 52 3 1 1 0 Theft From Coin Machine 0			0	_	0
Stolen Property Offenses 1 1 1 0 0 Theft - Pocket-picking 1 0 0 0 0 Theft - Purse Snatching 0 0 0 0 0 0 Theft - Purse Snatching 0 0 0 0 0 0 0 Theft - Shoplifting 3 1 1 0 <t< td=""><td>Motor Vehicle Theft</td><td>30</td><td>8</td><td>3</td><td>2</td></t<>	Motor Vehicle Theft	30	8	3	2
Theft - Pocket-picking 1 0 0 0 Theft - Purse Snatching 0 0 0 0 Theft - Shoplifting 3 1 1 0 Theft From Building 52 3 1 1 Theft From Coin Machine 0 0 0 0 Theft From Motor Vehicle 37 2 5 0 Theft of Motor Vehicle Parts 31 1 0 1 Theft - All Other Larceny 92 5 3 3 Crimes Against Society 3 12 12 11 1 1 Drug/Narcotic Violations 6 5 2 0 0 0 0 Gambling - Betting/Wagering 0 0 0 0 0 0 0 Gambling - Equipment Violations 0 0 0 0 0 0 0 0 0 0 0 0 0 0 0 0 0	Robbery	2	1	1	0
Theft - Purse Snatching 0 0 0 Theft - Shoplifting 3 1 1 0 Theft From Building 52 3 1 1 Theft From Coin Machine 0 0 0 0 Theft From Motor Vehicle 37 2 5 0 Theft of Motor Vehicle Parts 31 1 0 1 Theft - All Other Larceny 92 5 3 3 Crimes Against Society 3 12 12 11 1 1 Drug/Narcotic Violations 6 5 2 0 0 0 0 Gambling - Betting/Wagering 0		1	1	1	0
Theft - Shoplifting 3 1 1 0 Theft From Building 52 3 1 1 Theft From Coin Machine 0 0 0 0 Theft From Motor Vehicle 37 2 5 0 Theft of Motor Vehicle Parts 31 1 0 1 Theft - All Other Larceny 92 5 3 3 Crimes Against Society Drug/Narcotic Violations 12 12 11 1 Drug/Narcotic Equipment Violations 6 5 2 0 Gambling - Betting/Wagering 0 0 0 0 Gambling - Operating/Promoting 0 0 0 0 Gambling - Sports Tampering 0 0 0 0 Pornography/Obscene Material 1 1 1 1 0 Prostitution Assisting/Promoting 0 0 0 0 0 Weapon Law Violations 2 2 3 1<	Theft - Pocket-picking	1	0	0	0
Theft From Building 52 3 1 1 Theft From Coin Machine 0 0 0 0 Theft From Motor Vehicle 37 2 5 0 Theft of Motor Vehicle Parts 31 1 0 1 Theft - All Other Larceny 92 5 3 3 Crimes Against Society 3 12 12 11 1 1 Drug/Narcotic Violations 6 5 2 0	Theft - Purse Snatching	0	0	0	0
Theft From Coin Machine 0 0 0 Theft From Motor Vehicle 37 2 5 0 Theft of Motor Vehicle Parts 31 1 0 1 Theft - All Other Larceny 92 5 3 3 Crimes Against Society Drug/Narcotic Violations 12 12 11 1	Theft - Shoplifting	3	1	1	0
Theft From Motor Vehicle 37 2 5 0 Theft of Motor Vehicle Parts 31 1 0 1 Theft - All Other Larceny 92 5 3 3 Crimes Against Society Drug/Narcotic Violations 12 12 11 1 1 Drug/Narcotic Equipment Violations 6 5 2 0 0 Gambling - Betting/Wagering 0 0 0 0 0 0 Gambling - Operating/Promoting 0 0 0 0 0 0 Gambling - Equipment Violations 0 0 0 0 0 0 Gambling - Sports Tampering 0 0 0 0 0 0 Pornography/Obscene Material 1 1 1 1 1 0 Prostitution Assisting/Promoting 0 0 0 0 0 0 Weapon Law Violations 2 2 3 1	Theft From Building	52	3	1	1
Theft of Motor Vehicle Parts 31 1 0 1 Theft - All Other Larceny 92 5 3 3 Crimes Against Society Drug/Narcotic Violations 12 12 11 1 1 Drug/Narcotic Equipment Violations 6 5 2 0 0 Gambling - Betting/Wagering 0 0 0 0 0 0 Gambling - Operating/Promoting 0	Theft From Coin Machine	0	0	0	0
Theft - All Other Larceny 92 5 3 3 Crimes Against Society Drug/Narcotic Violations Drug/Narcotic Equipment Violations 12 12 11 1 Drug/Narcotic Equipment Violations 6 5 2 0 Gambling - Betting/Wagering 0 0 0 0 Gambling - Operating/Promoting 0 0 0 0 Gambling - Equipment Violations 0 0 0 0 Gambling - Sports Tampering 0 0 0 0 Pornography/Obscene Material 1 1 1 1 0 Prostitution 0 0 0 0 0 0 Weapon Law Violations 2 2 3 1	Theft From Motor Vehicle	37	2	5	0
Crimes Against Society 12 12 11 2 2 3 1 2 Weapon Law Violations 2 2 3 1 1 1 1 1 1 1 1 </td <td>Theft of Motor Vehicle Parts</td> <td>31</td> <td>1</td> <td>0</td> <td>1</td>	Theft of Motor Vehicle Parts	31	1	0	1
Drug/Narcotic Violations 12 12 11 1 Drug/Narcotic Equipment Violations 6 5 2 0 Gambling - Betting/Wagering 0 0 0 0 Gambling - Operating/Promoting 0 0 0 0 Gambling - Equipment Violations 0 0 0 0 Gambling - Sports Tampering 0 0 0 0 Pornography/Obscene Material 1 1 1 1 0 Prostitution 0 0 0 0 0 Prostitution Assisting/Promoting 0 0 0 0 Weapon Law Violations 2 2 3 1	Theft - All Other Larceny	92	5	3	3
Drug/Narcotic Equipment Violations 6 5 2 0 Gambling - Betting/Wagering 0 0 0 0 Gambling - Operating/Promoting 0 0 0 0 Gambling - Equipment Violations 0 0 0 0 Gambling - Sports Tampering 0 0 0 0 Pornography/Obscene Material 1 1 1 1 0 Prostitution 0 0 0 0 0 Prostitution Assisting/Promoting 0 0 0 0 Weapon Law Violations 2 2 3 1	Crimes Against Society				
Gambling - Betting/Wagering 0 0 0 0 Gambling - Operating/Promoting 0 0 0 0 Gambling - Equipment Violations 0 0 0 0 Gambling - Sports Tampering 0 0 0 0 Pornography/Obscene Material 1 1 1 1 0 Prostitution 0 0 0 0 Prostitution Assisting/Promoting 0 0 0 0 Weapon Law Violations 2 2 3 1	Drug/Narcotic Violations	12	12	11	1
Gambling - Operating/Promoting 0 0 0 0 Gambling - Equipment Violations 0 0 0 0 Gambling - Sports Tampering 0 0 0 0 Pornography/Obscene Material 1 1 1 1 1 0 Prostitution 0 0 0 0 0 0 0 Weapon Law Violations 2 2 3 1	Drug/Narcotic Equipment Violations	6	5	2	0
Gambling - Equipment Violations 0 0 0 0 Gambling - Sports Tampering 0 0 0 0 Pornography/Obscene Material 1 1 1 1 1 Prostitution 0 0 0 0 Prostitution Assisting/Promoting 0 0 0 0 Weapon Law Violations 2 2 3 1	Gambling - Betting/Wagering	0	0	0	0
Gambling - Sports Tampering 0 0 0 0 Pornography/Obscene Material 1 1 1 1 0 Prostitution 0 0 0 0 Prostitution Assisting/Promoting 0 0 0 0 Weapon Law Violations 2 2 3 1	Gambling - Operating/Promoting	o	0	0	0
Pornography/Obscene Material 1 1 1 0 Prostitution 0 0 0 0 Prostitution Assisting/Promoting 0 0 0 0 Weapon Law Violations 2 2 3 1	Gambling - Equipment Violations	0	0	0	0
Pornography/Obscene Material 1 1 1 0 Prostitution 0 0 0 0 Prostitution Assisting/Promoting 0 0 0 0 Weapon Law Violations 2 2 3 1	Gambling - Sports Tampering	0	0	0	0
Prostitution 0 0 0 0 Prostitution Assisting/Promoting 0 0 0 0 Weapon Law Violations 2 2 3 1		1	1	1	0
Weapon Law Violations 2 2 3 1		0	0	0	0
Weapon Law Violations 2 2 3 1	Prostitution Assisting/Promoting	0	0	0	0
		2	2	3	1
0001 1001 1701 TU	Total Group A Offenses	690	190	143	49



Fayette County Sheriff's Department - 2008

2007 Population Estimate	N/A
Offense Overview	
Offense Total	1,448
Number Cleared	443
Percent Cleared	30.59 %
Group A Crimes per 100,000 population	N/A
Arrest Overview	
Total Arrests	864
Adult Arrests	817
Juvenile Arrests	47
Unknown Age	0
Arrests per 100,000 population	N/A
Average number offenses/incident	1.12

Domestic Violence Victims		
Offense	Reported	Cleared
Murder	1	1
Aggravated Assault	38	37
Simple Assault	92	87
Intimidation	6	5
Stalking	0	0
Forcible Rape	1	1
Forcible Sodomy	0	0
Sexual Assault W/Object	0	0
Forcible Fondling	2	2
Incest	0	0
Statutory Rape	1	1
Kidnaping/Abduction	0	0
Total	141	134

TIBRS Group B Arrests		
Offense	Adult	Juvenile
Bad Checks	15	0
Curfew/Vagrancy	0	0
Disorderly Conduct	5	1
DUI	107	0
Drunkenness	18	0
Family-Non Violent	0	1
Liquor Law Violations	4	0
Peeping Tom	0	0
Runaway	0	2
Trespass	10	4
All Other Offenses	270	0
Total Group B	429	8

	Offenses		Arrests	
TIBRS Group A Offenses	Reported	Cleared	Adult	Juvenile
Crimes Against Persons				
Murder	2	2	2	0
Negligent Manslaughter	0	0	0	0
Kidnaping/Abduction	0	0	0	0
Forcible Rape	1	1	1	0
Forcible Sodomy	1	0	0	0
Sexual Assault W/Object	0	0	0	0
Forcible Fondling	9	3	3	0
Incest	0	0	0	0
Statutory Rape	2	1	1	0
Aggravated Assault	113	64	58	3
Simple Assault	200	116	94	10
Intimidation	104	9	10	0
Stalking	74	2	1	0
Crimes Against Property				
Arson	4	2	2	1
Bribery	0	0	0	0
Burglary	196	11	13	1
Counterfeiting/Forgery	2	0	0	0
Destruction/Damage/Vandalism	125	15	15	0
Embezzlement Control of the control	1	1	0	0
Extortion/Blackmail	0	0	0	0
Fraud - False Pretenses	3	1	1	0
Fraud - Credit Card/ATM	1	0	0	0
Fraud - Impersonation	3	0	0	0
Fraud - Welfare	0	0	0	0
Fraud - Wire	0	0	0	0
Motor Vehicle Theft	71	5	9	2
Robbery	11	2	3	2
Stolen Property Offenses	1	1	1	0
Theft - Pocket-picking	0	0	0	0
Theft - Purse Snatching	0	0	0	0
Theft - Shoplifting	0	0	0	0
Theft From Building	75	10	4	2
Theft From Coin Machine	0	0	0	0
Theft From Motor Vehicle	32	1	2	0
Theft of Motor Vehicle Parts	125	2	2	0
Theft - All Other Larceny	90	4	7	0
Crimes Against Society				
Drug/Narcotic Violations	129	122	141	17
Drug/Narcotic Equipment Violations	65	60	10	0
Gambling - Betting/Wagering	0	0	0	0
Gambling - Operating/Promoting	0	0	0	0
Gambling - Equipment Violations	0	0	0	0
Gambling - Sports Tampering	0	0	0	0
Pornography/Obscene Material	0	0	0	0
Prostitution	0	0	0	0
Prostitution Assisting/Promoting	0	0	0	0
Weapon Law Violations	8	8	8	1
Total Group A Offenses	1,448	443	388	39



Fentress County Sheriff's Department - 2008

2007 Population Estimate	N/A
Offense Overview	
Offense Total	884
Number Cleared	412
Percent Cleared	46.61 %
Group A Crimes per 100,000 population	N/A
Arrest Overview	
Total Arrests	700
Adult Arrests	697
Juvenile Arrests	3
Unknown Age	0
Arrests per 100,000 population	N/A
Average number offenses/incident	1.28

Domestic Violence Victims		
Offense	Reported	Cleared
Murder	0	0
Aggravated Assault	16	16
Simple Assault	62	62
Intimidation	6	6
Stalking	0	0
Forcible Rape	1	1
Forcible Sodomy	1	1
Sexual Assault W/Object	0	0
Forcible Fondling	0	0
Incest	0	0
Statutory Rape	0	0
Kidnaping/Abduction	1	1
Total	87	87

TIBRS Group B Arrests		
Offense	Adult	Juvenile
Bad Checks	22	0
Curfew/Vagrancy	0	0
Disorderly Conduct	21	0
DUI	64	0
Drunkenness	53	0
Family-Non Violent	2	0
Liquor Law Violations	9	0
Peeping Tom	0	0
Runaway	0	0
Trespass	8	0
All Other Offenses	190	0
Total Group B	369	0

	Offer	nses	Arre	ests
TIBRS Group A Offenses	Reported	Cleared	Adult	Juvenile
Crimes Against Persons				
Murder	0	0	0	0
Negligent Manslaughter		0	0	0
Kidnaping/Abduction		1	1	0
Forcible Rape	2	1	0	0
Forcible Sodomy		1	0	0
Sexual Assault W/Object		0	0	0
Forcible Fondling		1	1	0
Incest		0	0	0
		0	0	0
Statutory Rape	49	43	33	0
Aggravated Assault				_
Simple Assault Intimidation	104	96 45	73 45	3
	31	15	15	0
Stalking Crimes Against Brownsty	2	2	1	0
Crimes Against Property	_			_
Arson	3	0	0	0
Bribery	0	0	0	0
Burglary	197	13	17	0
Counterfeiting/Forgery	14	7	0	0
Destruction/Damage/Vandalism	100	14	7	0
Embezzlement	1	0	0	0
Extortion/Blackmail	0	0	0	0
Fraud - False Pretenses	19	10	1	0
Fraud - Credit Card/ATM	4	2	1	0
Fraud - Impersonation	4	1	1	0
Fraud - Welfare	0	0	0	0
Fraud - Wire	0	0	0	0
Motor Vehicle Theft	28	17	16	0
Robbery	1	0	0	0
Stolen Property Offenses	0	0	0	0
Theft - Pocket-picking	0	0	0	0
Theft - Purse Snatching	1	0	0	0
Theft - Shoplifting	5	3	4	0
Theft From Building	2	1	2	0
Theft From Coin Machine	5	1	1	0
Theft From Motor Vehicle	38	4	3	0
Theft of Motor Vehicle Parts	13	0	0	0
Theft - All Other Larceny	106	29	29	0
Crimes Against Society				
Drug/Narcotic Violations	98	97	103	0
Drug/Narcotic Equipment Violations	45	44	16	0
Gambling - Betting/Wagering	0	0	0	0
Gambling - Operating/Promoting	0	0	0	0
Gambling - Equipment Violations	0	0	0	0
Gambling - Sports Tampering	0	0	0	0
Pornography/Obscene Material	0	0	0	0
Prostitution	0	0	0	0
Prostitution Assisting/Promoting	0	0	0	0
Weapon Law Violations	9	9	3	0
Total Group A Offenses	884	412	328	3



Franklin County Sheriff's Department - 2008

2007 Population Estimate	N/A
Offense Overview	
Offense Total	890
Number Cleared	417
Percent Cleared	46.85 %
Group A Crimes per 100,000 population	N/A
Arrest Overview	
Total Arrests	1,128
Adult Arrests	1,063
Juvenile Arrests	65
Unknown Age	0
Arrests per 100,000 population	N/A
Average number offenses/incident	1.08

Domestic Violence Victims		
Offense	Reported	Cleared
Murder	0	0
Aggravated Assault	6	6
Simple Assault	100	77
Intimidation	36	8
Stalking	0	0
Forcible Rape	2	2
Forcible Sodomy	1	1
Sexual Assault W/Object	0	0
Forcible Fondling	2	1
Incest	0	0
Statutory Rape	2	2
Kidnaping/Abduction	1	1
Total	150	98

TIBRS Group B Arrests		
Offense	Adult	Juvenile
Bad Checks	23	0
Curfew/Vagrancy	0	0
Disorderly Conduct	10	24
DUI	112	0
Drunkenness	41	0
Family-Non Violent	0	0
Liquor Law Violations	6	3
Peeping Tom	0	0
Runaway	0	0
Trespass	2	0
All Other Offenses	615	0
Total Group B	809	27

	Offenses		Arrests	
TIBRS Group A Offenses	Reported	Cleared	Adult	Juvenile
Crimes Against Persons				
Murder	0	0	0	0
Negligent Manslaughter	0	0	0	0
Kidnaping/Abduction	1	1	0	0
Forcible Rape	6	4	3	0
Forcible Sodomy	1	1	1	0
Sexual Assault W/Object	0	0	0	0
Forcible Fondling	4	1	1	0
Incest	0	0	0	0
Statutory Rape	4	4	4	0
Aggravated Assault	24	22	17	0
Simple Assault	175	126	81	25
Intimidation	119	35	9	0
Stalking	2	2	0	0
Crimes Against Property				
Arson	4	0	1	0
Bribery	1	1	1	0
Burglary	73	19	8	1
Counterfeiting/Forgery	1	0	0	0
Destruction/Damage/Vandalism	122	35	17	0
Embezzlement	0	0	0	0
Extortion/Blackmail	0	0	0	0
Fraud - False Pretenses	7	3	2	0
Fraud - Credit Card/ATM	5	0	0	0
Fraud - Impersonation	6	3	1	0
Fraud - Welfare	0	0	0	0
Fraud - Wire	1	1	1	0
Motor Vehicle Theft	28	4	3	0
Robbery	3	2	1	0
Stolen Property Offenses	0	0	0	0
Theft - Pocket-picking	0	0	0	0
Theft - Purse Snatching	0	0	0	0
Theft - Shoplifting	1	0	0	0
Theft From Building	107	31	16	5
Theft From Coin Machine	0	0	0	0
Theft From Motor Vehicle	29	2	1	0
Theft of Motor Vehicle Parts	16	2	2	0
Theft - All Other Larceny	36	6	3	0
Crimes Against Society				
Drug/Narcotic Violations	79	77	71	5
Drug/Narcotic Equipment Violations	26	26	4	1
Gambling - Betting/Wagering	0	0	0	0
Gambling - Operating/Promoting	0	0	0	0
Gambling - Equipment Violations	0	0	0	0
Gambling - Sports Tampering	0	0	0	0
Pornography/Obscene Material	0	0	0	0
Prostitution	0	0	0	0
Prostitution Assisting/Promoting	0	0	0	0
Weapon Law Violations	9	9	6	1
Total Group A Offenses	890	417	254	38



Gibson County Sheriff's Department - 2008

2007 Population Estimate	N/A
Offense Overview	
Offense Total	709
Number Cleared	221
Percent Cleared	31.17 %
Group A Crimes per 100,000 population	N/A
Arrest Overview	
Total Arrests	440
Adult Arrests	428
Juvenile Arrests	12
Unknown Age	0
Arrests per 100,000 population	N/A
Average number offenses/incident	1.06

Domestic Violence Victims		
Offense	Reported	Cleared
Murder	0	0
Aggravated Assault	19	16
Simple Assault	87	57
Intimidation	11	3
Stalking	3	3
Forcible Rape	1	1
Forcible Sodomy	0	0
Sexual Assault W/Object	0	0
Forcible Fondling	0	0
Incest	0	0
Statutory Rape	0	0
Kidnaping/Abduction	1	0
Total	122	80

TIBRS Group B Arrests		
Offense	Adult	Juvenile
Bad Checks	103	0
Curfew/Vagrancy	0	0
Disorderly Conduct	4	0
DUI	29	0
Drunkenness	10	0
Family-Non Violent	3	0
Liquor Law Violations	2	0
Peeping Tom	0	0
Runaway	0	4
Trespass	5	0
All Other Offenses	145	1
Total Group B	301	5

	Offenses		Arrests	
TIBRS Group A Offenses	Reported	Cleared	Adult	Juvenile
Crimes Against Persons				
Murder	0	0	0	0
Negligent Manslaughter	0	0	0	0
Kidnaping/Abduction	2	0	0	0
Forcible Rape	3	2	2	0
Forcible Sodomy	1	1	0	1
Sexual Assault W/Object	0	0	0	0
Forcible Fondling	2	1	0	0
Incest	0	0	0	0
Statutory Rape	0	0	0	0
Aggravated Assault	40	29	21	0
Simple Assault	137	78	39	2
Intimidation	42	10	1	0
Stalking	3	3	2	0
Crimes Against Property				
Arson	2	0	0	0
Bribery	0	0	0	0
Burglary	88	12	9	0
Counterfeiting/Forgery	8	4	3	0
Destruction/Damage/Vandalism	141	28	19	4
Embezzlement	0	0	0	0
Extortion/Blackmail	0	0	0	0
Fraud - False Pretenses	2	_		0
Fraud - Paise Freienses	1	0	0	0
	'	0		
Fraud - Impersonation Fraud - Welfare		0	0	0
	0		0	0
Fraud - Wire	-	0	0	0
Motor Vehicle Theft	39	9	3	0
Robbery	0	0	0	0
Stolen Property Offenses	0	0	0	0
Theft - Pocket-picking	0	0	0	0
Theft - Purse Snatching	1	0	0	0
Theft - Shoplifting	0	0	0	0
Theft From Building	57	13	8	0
Theft From Coin Machine	0	0	0	0
Theft From Motor Vehicle	13	0	0	0
Theft of Motor Vehicle Parts	20	0	0	0
Theft - All Other Larceny	87	13	5	0
Crimes Against Society	40	4.0	40	
Drug/Narcotic Violations	16	16	13	0
Drug/Narcotic Equipment Violations	0	0	0	0
Gambling - Betting/Wagering	0	0	0	0
Gambling - Operating/Promoting	0	0	0	0
Gambling - Equipment Violations	0	0	0	0
Gambling - Sports Tampering	0	0	0	0
Pornography/Obscene Material	0	0	0	0
Prostitution	0	0	0	0
Prostitution Assisting/Promoting	0	0	0	0
Weapon Law Violations	2	2	2	0
Total Group A Offenses	709	221	127	7



Giles County Sheriff's Department - 2008

2007 Population Estimate	N/A
Offense Overview	
Offense Total	810
Number Cleared	304
Percent Cleared	37.53 %
Group A Crimes per 100,000 population	N/A
Arrest Overview	
Total Arrests	993
Adult Arrests	956
Juvenile Arrests	37
Unknown Age	0
Arrests per 100,000 population	N/A
Average number offenses/incident	1.19

Domestic Violence Victims		
Offense	Reported	Cleared
Murder	0	0
Aggravated Assault	19	16
Simple Assault	81	48
Intimidation	11	4
Stalking	0	0
Forcible Rape	0	0
Forcible Sodomy	0	0
Sexual Assault W/Object	0	0
Forcible Fondling	0	0
Incest	0	0
Statutory Rape	0	0
Kidnaping/Abduction	2	2
Total	113	70

TIBRS Group B Arrests		
Offense	Adult	Juvenile
Bad Checks	52	0
Curfew/Vagrancy	0	0
Disorderly Conduct	5	7
DUI	44	0
Drunkenness	58	0
Family-Non Violent	0	0
Liquor Law Violations	19	4
Peeping Tom	0	0
Runaway	0	4
Trespass	8	0
All Other Offenses	531	6
Total Group B	717	21

	Offenses		Arrests	
TIBRS Group A Offenses	Reported	Cleared	Adult	Juvenile
Crimes Against Persons				
Murder	0	0	0	0
Negligent Manslaughter	0	0	0	0
Kidnaping/Abduction	2	2	2	0
Forcible Rape	0	0	0	0
Forcible Sodomy	0	0	0	0
Sexual Assault W/Object	0	0	0	0
Forcible Fondling	0	0	0	0
Incest	0	0	0	0
Statutory Rape	2	2	2	0
Aggravated Assault	52	36	26	1
Simple Assault	115	63	61	2
Intimidation	24	6	2	0
Stalking	0	0	0	0
Crimes Against Property				
Arson	2	1	1	0
Bribery	0	0	0	0
Burglary	124	7	10	0
Counterfeiting/Forgery	1	0	0	0
Destruction/Damage/Vandalism	117	19	11	5
Embezzlement	1	0	0	0
Extortion/Blackmail	0	0	0	0
Fraud - False Pretenses	13	2	3	0
Fraud - Credit Card/ATM	4	0	0	0
Fraud - Impersonation	3	2	1	0
Fraud - Welfare	0	0	0	0
Fraud - Wire	0	0	0	0
Motor Vehicle Theft	21	5	5	0
Robbery	2	1	1	0
Stolen Property Offenses	0	0	0	0
Theft - Pocket-picking	1	0	0	0
Theft - Purse Snatching	1	0	0	0
Theft - Shoplifting	1	0	0	0
Theft From Building	43	4	2	0
Theft From Coin Machine	1	0	0	0
Theft From Motor Vehicle	42	3	0	0
Theft of Motor Vehicle Parts	6	0	0	0
Theft - All Other Larceny	82	6	6	1
Crimes Against Society				
Drug/Narcotic Violations	90	85	80	6
Drug/Narcotic Equipment Violations	51	51	20	1
Gambling - Betting/Wagering	0	0	0	0
Gambling - Operating/Promoting	0	0	0	0
Gambling - Equipment Violations	0	0	0	0
Gambling - Sports Tampering	0	0	0	0
Pornography/Obscene Material	0	0	0	0
Prostitution	0	0	0	0
Prostitution Assisting/Promoting	0	0	0	0
Weapon Law Violations	9	9	6	0
Total Group A Offenses	810	304	239	16



Grainger County Sheriff's Department - 2008

2007 Population Estimate	N/A
Offense Overview	
Offense Total	406
Number Cleared	129
Percent Cleared	31.77 %
Group A Crimes per 100,000 population	N/A
Arrest Overview	
Total Arrests	284
Adult Arrests	274
Juvenile Arrests	10
Unknown Age	0
Arrests per 100,000 population	N/A
Average number offenses/incident	1.14

Domestic Violence Victims		
Offense	Reported	Cleared
Murder	0	0
Aggravated Assault	9	8
Simple Assault	41	37
Intimidation	0	0
Stalking	1	1
Forcible Rape	0	0
Forcible Sodomy	0	0
Sexual Assault W/Object	0	0
Forcible Fondling	0	0
Incest	0	0
Statutory Rape	0	0
Kidnaping/Abduction	0	0
Total	51	46

TIBRS Group B Arrests		
Offense	Adult	Juvenile
Bad Checks	11	0
Curfew/Vagrancy	0	0
Disorderly Conduct	2	0
DUI	10	0
Drunkenness	13	0
Family-Non Violent	1	0
Liquor Law Violations	0	0
Peeping Tom	0	0
Runaway	0	1
Trespass	2	1
All Other Offenses	124	2
Total Group B	163	4

	Offenses		Arrests	
TIBRS Group A Offenses	Reported	Cleared	Adult	Juvenile
Crimes Against Persons				
Murder	0	0	0	0
Negligent Manslaughter	0	0	0	0
Kidnaping/Abduction	0	0	0	0
Forcible Rape	0	0	0	0
Forcible Sodomy	0	0	0	0
Sexual Assault W/Object	0	0	0	0
Forcible Fondling	0	0	0	0
Incest	0	0	0	0
Statutory Rape	0	0	0	0
Aggravated Assault	19	17	12	1
Simple Assault	52	44	39	4
Intimidation	0	0	0	0
Stalking	1	1	1	0
Crimes Against Property				
Arson	0	0	0	0
Bribery	0	0	0	0
Burglary	95	11	11	0
Counterfeiting/Forgery	3	1	1	0
Destruction/Damage/Vandalism	37	2	2	0
Embezzlement	0	0	0	0
Extortion/Blackmail	0	0	0	0
Fraud - False Pretenses	0	0	0	0
Fraud - Credit Card/ATM	0	0	0	0
Fraud - Impersonation	0	0	0	0
Fraud - Welfare	0	0	0	0
Fraud - Wire	0	0	0	0
Motor Vehicle Theft	15	0	0	0
Robbery	2	1	2	0
Stolen Property Offenses	0	0	0	0
Theft - Pocket-picking	0	0	0	0
Theft - Purse Snatching	0	0	0	0
Theft - Shoplifting	1	1	1	0
Theft From Building	62	7	7	0
Theft From Coin Machine	1	0	0	0
Theft From Motor Vehicle	10	0	0	0
Theft of Motor Vehicle Parts	6	3	1	0
Theft - All Other Larceny	61	13	9	0
Crimes Against Society				
Drug/Narcotic Violations	25	21	21	1
Drug/Narcotic Equipment Violations	13	5	2	0
Gambling - Betting/Wagering	0	0	0	0
Gambling - Operating/Promoting		0	0	0
Gambling - Equipment Violations		0	0	0
Gambling - Sports Tampering		0	0	0
Pornography/Obscene Material		0	0	0
Prostitution		0	0	0
		_		
Prostitution Assisting/Promoting	0	0	0	0
Weapon Law Violations	3			0
Total Group A Offenses	406	129	111	6



Greene County Sheriff's Department - 2008

2007 Population Estimate	N/A
Offense Overview	
Offense Total	2,453
Number Cleared	583
Percent Cleared	23.77 %
Group A Crimes per 100,000 population	N/A
Arrest Overview	
Total Arrests	1,308
Adult Arrests	1,237
Juvenile Arrests	71
Unknown Age	0
Arrests per 100,000 population	N/A
Average number offenses/incident	1.13

Domestic Violence Victims		
Offense	Reported	Cleared
Murder	1	1
Aggravated Assault	78	46
Simple Assault	198	110
Intimidation	16	12
Stalking	2	1
Forcible Rape	3	1
Forcible Sodomy	0	0
Sexual Assault W/Object	1	C
Forcible Fondling	1	0
Incest	0	0
Statutory Rape	0	0
Kidnaping/Abduction	4	3
Total	304	174

TIBRS Group B Arrests		
Offense	Adult	Juvenile
Bad Checks	239	1
Curfew/Vagrancy	0	0
Disorderly Conduct	14	0
DUI	134	1
Drunkenness	88	0
Family-Non Violent	24	0
Liquor Law Violations	26	10
Peeping Tom	0	0
Runaway	0	31
Trespass	11	0
All Other Offenses	300	3
Total Group B	836	46

	Offer	nses	Arre	ests
TIBRS Group A Offenses	Reported	Cleared	Adult	Juvenile
Crimes Against Persons				
Murder	1	1	0	0
Negligent Manslaughter	0	0	0	0
Kidnaping/Abduction	9	6	6	0
Forcible Rape	14	2	1	0
Forcible Sodomy	0	0	0	0
Sexual Assault W/Object	1	0	0	0
Forcible Fondling	10	3	0	0
Incest	0	0	0	0
Statutory Rape	2	1	1	0
Aggravated Assault	199	72	45	5
Simple Assault	380	162	145	4
Intimidation	53	28	21	1
Stalking	4	2	2	0
Crimes Against Property	-		_	Ü
Arson	25	2	0	3
		0	_	1
Bribery	0	_	0	0
Burglary	415	23	13	1
Counterfeiting/Forgery	39	8	1	0
Destruction/Damage/Vandalism	307	19	12	6
Embezzlement	5	1	0	0
Extortion/Blackmail	0	0	0	0
Fraud - False Pretenses	63	6	0	0
Fraud - Credit Card/ATM	26	3	0	0
Fraud - Impersonation	43	20	19	0
Fraud - Welfare	0	0	0	0
Fraud - Wire	0	0	0	0
Motor Vehicle Theft	123	15	5	3
Robbery	7	1	1	0
Stolen Property Offenses	0	0	0	0
Theft - Pocket-picking	0	0	0	0
Theft - Purse Snatching	0	0	0	0
Theft - Shoplifting	24	8	10	0
Theft From Building	186	13	6	0
Theft From Coin Machine	2	1	1	0
Theft From Motor Vehicle	67	3	2	0
Theft of Motor Vehicle Parts	53	1	1	0
Theft - All Other Larceny	215	11	6	0
Crimes Against Society				
Drug/Narcotic Violations	82	77	84	2
Drug/Narcotic Equipment Violations	83	81	10	0
Gambling - Betting/Wagering	0	0	0	0
Gambling - Operating/Promoting	0	0	0	0
Gambling - Equipment Violations	0	0	0	0
Gambling - Sports Tampering	0	0	0	0
Pornography/Obscene Material	2	0	0	0
Prostitution	0	0	0	0
Prostitution Assisting/Promoting	0	0	0	0
Weapon Law Violations	13	13	9	0
Total Group A Offenses	2,453	583	401	25



Grundy County Sheriff's Department - 2008

2007 Population Estimate	N/A
Offense Overview	
Offense Total	532
Number Cleared	140
Percent Cleared	26.32 %
Group A Crimes per 100,000 population	N/A
Arrest Overview	
Total Arrests	249
Adult Arrests	243
Juvenile Arrests	6
Unknown Age	0
Arrests per 100,000 population	N/A
Average number offenses/incident	1.06

Domestic Violence Victims		
Offense	Reported	Cleared
Murder	1	0
Aggravated Assault	15	7
Simple Assault	93	48
Intimidation	18	5
Stalking	0	0
Forcible Rape	0	0
Forcible Sodomy	0	0
Sexual Assault W/Object	0	0
Forcible Fondling	2	0
Incest	0	0
Statutory Rape	0	0
Kidnaping/Abduction	0	0
Total	129	60

TIBRS Group B Arrests		
Offense	Adult	Juvenile
Bad Checks	0	0
Curfew/Vagrancy	0	0
Disorderly Conduct	5	5
DUI	36	0
Drunkenness	16	0
Family-Non Violent	2	0
Liquor Law Violations	3	1
Peeping Tom	0	0
Runaway	0	0
Trespass	1	0
All Other Offenses	59	0
Total Group B	122	6

	Offer	ises	Arre	ests
TIBRS Group A Offenses	Reported	Cleared	Adult	Juvenile
Crimes Against Persons				
Murder	2	1	1	0
Negligent Manslaughter	0	0	0	0
Kidnaping/Abduction	1	0	0	0
Forcible Rape	0	0	0	0
Forcible Sodomy	0	0	0	0
Sexual Assault W/Object	1	0	0	0
Forcible Fondling	3	0	0	0
Incest	0	0	0	0
Statutory Rape	1	1	1	0
Aggravated Assault	33	15	11	О
Simple Assault	140	65	56	0
Intimidation	64	8	8	0
Stalking	1	0	0	0
Crimes Against Property				
Arson	5	0	0	0
Bribery	0	0	0	0
Burglary	50	4	5	0
Counterfeiting/Forgery	6	1	1	0
Destruction/Damage/Vandalism	70	4	3	0
Embezzlement	0	0	0	0
Extortion/Blackmail	0	0	0	0
Fraud - False Pretenses	1	0	0	0
Fraud - Credit Card/ATM	0	0	0	0
Fraud - Impersonation	0	0	0	0
Fraud - Welfare	0	0	0	0
Fraud - Wire	0	0	0	0
Motor Vehicle Theft	35	3	2	0
Robbery	0	0	0	0
Stolen Property Offenses	0	0	0	0
Theft - Pocket-picking	0	0	0	0
Theft - Purse Snatching	0	0	0	١
Theft - Shoplifting	8	6	4	0
Theft From Building	17	1	0	0
Theft From Coin Machine	0	0	0	0
Theft From Motor Vehicle	19	3	2	0
Theft of Motor Vehicle Parts	7	0	0	0
Theft - All Other Larceny	36	2	2	0
Crimes Against Society	00	_	_	Ü
Drug/Narcotic Violations	21	19	19	0
Drug/Narcotic Equipment Violations	3	1	0	1
Gambling - Betting/Wagering	0	0	0	
Gambling - Operating/Promoting	0	0	0	0
Gambling - Equipment Violations	0	0	0	
Gambling - Sports Tampering	0	0	0	0
Pornography/Obscene Material	0	0	0	
Prostitution	0	0	0	
Prostitution Assisting/Promoting	0	0	0	
Weapon Law Violations	8	6	6	
Total Group A Offenses	532	140	121	0
Total Group A Offenses	532	140	121	l "



Data low for 12/08. Please check www.tncrimeonline.com for updated data.

Hamblen County Sheriff's Department - 2008

2007 Population Estimate	N/A
Offense Overview	
Offense Total	1,305
Number Cleared	463
Percent Cleared	35.48 %
Group A Crimes per 100,000 population	N/A
Arrest Overview	
Total Arrests	1,647
Adult Arrests	1,604
Juvenile Arrests	43
Unknown Age	0
Arrests per 100,000 population	N/A
Average number offenses/incident	1.10

Domestic Violence Victims		
Offense	Reported	Cleared
Murder	1	1
Aggravated Assault	38	27
Simple Assault	99	65
Intimidation	39	5
Stalking	1	0
Forcible Rape	2	1
Forcible Sodomy	0	0
Sexual Assault W/Object	0	0
Forcible Fondling	0	0
Incest	0	0
Statutory Rape	0	0
Kidnaping/Abduction	1	1
Total	181	100

TIBRS Group B Arrests		
Offense	Adult	Juvenile
Bad Checks	135	0
Curfew/Vagrancy	0	0
Disorderly Conduct	11	1
DUI	61	1
Drunkenness	72	1
Family-Non Violent	71	0
Liquor Law Violations	9	3
Peeping Tom	0	0
Runaway	0	16
Trespass	5	0
All Other Offenses	890	0
Total Group B	1,254	22

	Offenses		Arrests	
TIBRS Group A Offenses	Reported	Cleared	Adult	Juvenile
Crimes Against Persons				
Murder	2	2	7	0
Negligent Manslaughter	0	0	0	0
Kidnaping/Abduction	2	2	0	0
Forcible Rape	5	2	1	0
Forcible Sodomy	1	0	0	0
Sexual Assault W/Object	0	0	0	0
Forcible Fondling	3	0	0	0
Incest	0	0	0	0
Statutory Rape	1	1	0	1
Aggravated Assault	72	43	41	2
Simple Assault	156	98	83	6
Intimidation	99	9	2	1
Stalking	1	0	0	0
Crimes Against Property				
Arson	4	0	0	0
Bribery	0	0	0	0
Burglary	215	36	23	2
Counterfeiting/Forgery	3	1	1	0
Destruction/Damage/Vandalism	159	38	16	5
Embezzlement	3	1	10	0
Extortion/Blackmail	3	1	0	0
Fraud - False Pretenses	24	11	7	0
Fraud - Credit Card/ATM	8	1	1	0
Fraud - Impersonation	7	4	3	0
Fraud - Welfare	0	0	0	0
Fraud - Wire		0	0	0
Motor Vehicle Theft	54	17	10	0
Robbery	6	5	6	0
Stolen Property Offenses	5	3	3	0
Theft - Pocket-picking	1	1	1	0
Theft - Purse Snatching	'	1	1	0
Theft - Shoplifting	0	0	0	0
Theft From Building	117	40	32	2
Theft From Coin Machine	2	0		0
Theft From Motor Vehicle	52	11	0 7	0
Theft of Motor Vehicle Parts	58	4	2	0
Theft - All Other Larceny	122	13	10	0
Crimes Against Society	122	10	10	0
Drug/Narcotic Violations	81	80	87	0
ľ	_			
Drug/Narcotic Equipment Violations	29	29	3	0
Gambling - Betting/Wagering	0	0	0	
Gambling - Operating/Promoting	0	0	0	0
Gambling - Equipment Violations	0	0	0	0
Gambling - Sports Tampering	0	0	0	0
Pornography/Obscene Material	0	0	0	0
Prostitution	0	0	0	0
Prostitution Assisting/Promoting	0	0	0	0
Weapon Law Violations	9	9	2	2
Total Group A Offenses	1,305	463	350	21



Hamilton County Sheriff's Department - 2008

2007 Population Estimate	N/A
Offense Overview	
Offense Total	5,697
Number Cleared	2,581
Percent Cleared	45.30 %
Group A Crimes per 100,000 population	N/A
Arrest Overview	
Total Arrests	6,508
Adult Arrests	5,630
Juvenile Arrests	878
Unknown Age	0
Arrests per 100,000 population	N/A
Average number offenses/incident	1.18

Domestic Violence Victims		
Offense	Reported	Cleared
Murder	1	1
Aggravated Assault	132	102
Simple Assault	443	306
Intimidation	53	19
Stalking	3	3
Forcible Rape	5	3
Forcible Sodomy	3	1
Sexual Assault W/Object	2	1
Forcible Fondling	9	3
Incest	0	0
Statutory Rape	6	0
Kidnaping/Abduction	11	10
Total	668	449

TIBRS Group B Arrests		
Offense	Adult	Juvenile
Bad Checks	373	0
Curfew/Vagrancy	0	4
Disorderly Conduct	38	275
DUI	217	1
Drunkenness	74	10
Family-Non Violent	477	0
Liquor Law Violations	89	30
Peeping Tom	0	0
Runaway	0	14
Trespass	20	34
All Other Offenses	3,038	66
Total Group B	4,326	434

	Offenses		Arre	ests
TIBRS Group A Offenses	Reported	Cleared	Adult	Juvenile
Crimes Against Persons				
Murder	2	2	2	0
Negligent Manslaughter	1	1	1	0
Kidnaping/Abduction	16	13	12	1
Forcible Rape	17	4	2	0
Forcible Sodomy	12	7	0	1
Sexual Assault W/Object	2	1	0	1
Forcible Fondling	56	33	7	9
Incest	0	0	0	0
Statutory Rape	11	3	3	0
Aggravated Assault	262	193	123	24
Simple Assault	910	664	283	178
Intimidation	207	93	14	13
Stalking	9	8	3	0
Crimes Against Property				
Arson	1	1	2	0
Bribery	0	0	0	0
Burglary	613	61	47	13
Counterfeiting/Forgery	200	153	5	0
Destruction/Damage/Vandalism	645	114	33	17
Embezzlement	5	0	0	0
Extortion/Blackmail	3	0	0	0
Fraud - False Pretenses	209	154	101	1
Fraud - Credit Card/ATM	209	6	101	0
Fraud - Impersonation	60	40	38	2
Fraud - Welfare	0	0	0	0
Fraud - Wire	7	0	0	0
Motor Vehicle Theft	147	39	24	8
Robbery	147	5	6	1
·	13	10	7	•
Stolen Property Offenses		2		0
Theft - Pocket-picking Theft - Purse Snatching	6 0	0	0	0
	44	_	10	
Theft - Shoplifting		17		1
Theft From Building	479	109	38	38
Theft From Coin Machine	9	0	0	0
Theft From Motor Vehicle	369	34	23	11
Theft of Motor Vehicle Parts	104	4	1	0
Theft - All Other Larceny	364	44	22	3
Crimes Against Society				
Drug/Narcotic Violations	528	463	398	88
Drug/Narcotic Equipment Violations	268	239	75	12
Gambling - Betting/Wagering	0	0	0	0
Gambling - Operating/Promoting	0	0	0	0
Gambling - Equipment Violations	1	0	0	0
Gambling - Sports Tampering	0	0	0	0
Pornography/Obscene Material	10	4	2	0
Prostitution	0	0	0	0
Prostitution Assisting/Promoting	0	0	0	0
Weapon Law Violations	66	60	21	22
Total Group A Offenses	5,697	2,581	1,304	444



Hancock County Sheriff's Department - 2008

2007 Population Estimate	N/A
Offense Overview	
Offense Total	158
Number Cleared	15
Percent Cleared	9.49 %
Group A Crimes per 100,000 population	N/A
Arrest Overview	
Total Arrests	70
Adult Arrests	70
Juvenile Arrests	0
Unknown Age	0
Arrests per 100,000 population	N/A
Average number offenses/incident	1.01

Domestic Violence Victims		
Offense	Reported	Cleared
Murder	0	0
Aggravated Assault	0	0
Simple Assault	2	1
Intimidation	1	0
Stalking	0	0
Forcible Rape	0	0
Forcible Sodomy	0	0
Sexual Assault W/Object	0	0
Forcible Fondling	0	0
Incest	0	0
Statutory Rape	1	1
Kidnaping/Abduction	0	0
Total	4	2

TIBRS Group B Arrests		
Offense	Adult	Juvenile
Bad Checks	0	0
Curfew/Vagrancy	0	0
Disorderly Conduct	1	0
DUI	11	0
Drunkenness	24	0
Family-Non Violent	1	0
Liquor Law Violations	0	0
Peeping Tom	0	0
Runaway	0	0
Trespass	0	0
All Other Offenses	15	0
Total Group B	52	0

	Offer	ises	Arre	ests
TIBRS Group A Offenses	Reported	Cleared	Adult	Juvenile
Crimes Against Persons				
Murder	0	0	0	0
Negligent Manslaughter	0	0	0	0
Kidnaping/Abduction	0	0	0	o
Forcible Rape	0	0	0	C
Forcible Sodomy	0	0	0	C
Sexual Assault W/Object	0	0	0	C
Forcible Fondling	0	0	0	C
Incest	0	0	0	c
Statutory Rape	1	1	1	c
Aggravated Assault	0	0	0	o
Simple Assault	3	1	1	0
Intimidation	1	0	0	0
Stalking	0	0	0	
Crimes Against Property				
Arson	1	0	0	C
Bribery	0	0	0	
'	54	7	9	_
Burglary	_	1		0
Counterfeiting/Forgery	4	-	1	0
Destruction/Damage/Vandalism	12	0	0	0
Embezzlement	0	0	0	0
Extortion/Blackmail	0	0	0	0
Fraud - False Pretenses	1	0	0	0
Fraud - Credit Card/ATM	1	1	1	0
Fraud - Impersonation	0	0	0	0
Fraud - Welfare	0	0	0	C
Fraud - Wire	0	0	0	C
Motor Vehicle Theft	9	1	1	0
Robbery	1	0	0	0
Stolen Property Offenses	0	0	0	0
Theft - Pocket-picking	0	0	0	0
Theft - Purse Snatching	0	0	0	O
Theft - Shoplifting	0	0	0	C
Theft From Building	21	2	2	C
Theft From Coin Machine	0	0	0	C
Theft From Motor Vehicle	10	0	0	C
Theft of Motor Vehicle Parts	0	0	0	O
Theft - All Other Larceny	38	0	0	O
Crimes Against Society				
Drug/Narcotic Violations	1	1	2	C
Drug/Narcotic Equipment Violations	0	0	0	o
Gambling - Betting/Wagering	0	0	0	C
Gambling - Operating/Promoting	0	0	0	C
Gambling - Equipment Violations	0	0	0	C
Gambling - Sports Tampering	0	0	0	O
Pornography/Obscene Material	0	0	0	c
Prostitution	0	0	0	c
Prostitution Assisting/Promoting	0	0	0	C
Weapon Law Violations	0	0	0	C
Total Group A Offenses	158	15	18	0



Hardeman County Sheriff's Department - 2008

2007 Population Estimate	N/A
Offense Overview	
Offense Total	821
Number Cleared	294
Percent Cleared	35.81 %
Group A Crimes per 100,000 population	N/A
Arrest Overview	
Total Arrests	673
Adult Arrests	649
Juvenile Arrests	24
Unknown Age	0
Arrests per 100,000 population	N/A
Average number offenses/incident	1.11

Domestic Violence Victims		
Offense	Reported	Cleared
Murder	1	1
Aggravated Assault	43	37
Simple Assault	60	41
Intimidation	24	13
Stalking	4	2
Forcible Rape	0	0
Forcible Sodomy	1	0
Sexual Assault W/Object	0	0
Forcible Fondling	3	2
Incest	2	0
Statutory Rape	0	0
Kidnaping/Abduction	1	0
Total	139	96

TIBRS Group B Arrests		
Offense	Adult	Juvenile
Bad Checks	18	0
Curfew/Vagrancy	0	0
Disorderly Conduct	7	2
DUI	19	0
Drunkenness	8	0
Family-Non Violent	1	0
Liquor Law Violations	3	0
Peeping Tom	0	0
Runaway	0	1
Trespass	4	0
All Other Offenses	338	2
Total Group B	398	5

	Offenses		Arrests	
TIBRS Group A Offenses	Reported	Cleared	Adult	Juvenile
Crimes Against Persons				
Murder	2	2	2	0
Negligent Manslaughter	0	0	0	0
Kidnaping/Abduction	1	0	0	0
Forcible Rape	3	3	1	1
Forcible Sodomy	1	0	0	0
Sexual Assault W/Object	1	0	0	0
Forcible Fondling	8	2	2	0
Incest	2	0	0	0
Statutory Rape	1	1	1	0
Aggravated Assault	78	56	53	2
Simple Assault	113	67	55	13
Intimidation	46	19	19	1
Stalking	9	6	6	0
Crimes Against Property	5	0	O	O
Arson	4	1	1	0
Bribery	0	0	0	0
'	Ī			
Burglary	131	15	18	2
Counterfeiting/Forgery	3	2	2	0
Destruction/Damage/Vandalism	94	15	9	0
Embezzlement	0	0	0	0
Extortion/Blackmail	1	0	0	0
Fraud - False Pretenses	11	9	9	0
Fraud - Credit Card/ATM	3	0	0	0
Fraud - Impersonation	1	0	0	0
Fraud - Welfare	0	0	0	0
Fraud - Wire	2	0	0	0
Motor Vehicle Theft	43	5	6	0
Robbery	3	2	2	0
Stolen Property Offenses	0	0	0	0
Theft - Pocket-picking	0	0	0	0
Theft - Purse Snatching	0	0	0	0
Theft - Shoplifting	0	0	0	0
Theft From Building	38	7	5	0
Theft From Coin Machine	2	0	0	0
Theft From Motor Vehicle	27	2	3	0
Theft of Motor Vehicle Parts	36	1	1	0
Theft - All Other Larceny	78	7	6	0
Crimes Against Society				
Drug/Narcotic Violations	38	37	38	0
Drug/Narcotic Equipment Violations	13	13	4	0
Gambling - Betting/Wagering	0	0	0	0
Gambling - Operating/Promoting	0	0	0	0
Gambling - Equipment Violations	0	0	0	0
Gambling - Sports Tampering	0	0	0	0
Pornography/Obscene Material	1	1	1	0
Prostitution	0	0	0	0
Prostitution Assisting/Promoting	0	0	0	0
Weapon Law Violations	27	21	7	0
Total Group A Offenses	821	294	251	19



Hardin County Sheriff's Department - 2008

2007 Population Estimate	N/A
Offense Overview	
Offense Total	1,236
Number Cleared	408
Percent Cleared	33.01 %
Group A Crimes per 100,000 population	N/A
Arrest Overview	
Total Arrests	1,014
Adult Arrests	977
Juvenile Arrests	37
Unknown Age	0
Arrests per 100,000 population	N/A
Average number offenses/incident	1.16

Domestic Violence Victims		
Offense	Reported	Cleared
Murder	1	1
Aggravated Assault	44	39
Simple Assault	113	87
Intimidation	45	9
Stalking	1	0
Forcible Rape	1	0
Forcible Sodomy	1	1
Sexual Assault W/Object	2	2
Forcible Fondling	7	2
Incest	0	0
Statutory Rape	0	0
Kidnaping/Abduction	0	0
Total	215	141

TIBRS Group B Arrests		
Offense	Adult	Juvenile
Bad Checks	111	0
Curfew/Vagrancy	0	0
Disorderly Conduct	10	1
DUI	33	0
Drunkenness	82	0
Family-Non Violent	0	0
Liquor Law Violations	2	0
Peeping Tom	0	0
Runaway	0	2
Trespass	1	0
All Other Offenses	401	13
Total Group B	640	16

i .	Offer	nses	Arrests	
TIBRS Group A Offenses	Reported	Cleared	Adult	Juvenile
Crimes Against Persons				
Murder	2	2	2	0
Negligent Manslaughter	0	0	0	0
Kidnaping/Abduction	0	0	0	0
Forcible Rape	2	1	1	0
Forcible Sodomy	2	1	1	0
Sexual Assault W/Object	4	2	2	0
Forcible Fondling	8	3	3	0
Incest	0	0	0	0
Statutory Rape	0	0	0	0
Aggravated Assault	102	71	48	1
Simple Assault	167	99	78	3
Intimidation	131	17	14	1
Stalking	1	0	0	0
Crimes Against Property				
Arson	4	0	0	0
Bribery	0	0	0	0
Burglary	181	19	25	3
Counterfeiting/Forgery	10	5	6	0
Destruction/Damage/Vandalism	178	29	21	6
Embezzlement	3	1	0	0
Extortion/Blackmail	0	0	0	0
Fraud - False Pretenses	39	28	25	0
Fraud - Credit Card/ATM	0	0	0	0
Fraud - Impersonation	9	3	2	0
Fraud - Welfare	0	0	0	0
Fraud - Wire	1	0	0	0
Motor Vehicle Theft	42	19	11	4
Robbery	4	1	3	0
Stolen Property Offenses	1	1	1	0
Theft - Pocket-picking	2	1	1	0
Theft - Purse Snatching	0	0	0	0
Theft - Shoplifting	5	4	3	0
Theft From Building	80	19	19	0
Theft From Coin Machine	1	0	0	0
Theft From Motor Vehicle	35	4	1	1
Theft of Motor Vehicle Parts	21	4	4	0
Theft - All Other Larceny	143	16	20	0
Crimes Against Society				
Drug/Narcotic Violations	30	30	30	2
Drug/Narcotic Equipment Violations	19	19	10	0
Gambling - Betting/Wagering	0	0	0	0
Gambling - Operating/Promoting	0	0	0	0
Gambling - Equipment Violations	0	0	0	0
Gambling - Sports Tampering	0	0	0	0
Pornography/Obscene Material	2	2	1	0
Prostitution	0	0	0	0
Prostitution Assisting/Promoting		0	0	0
Weapon Law Violations	7	7	5	0
Total Group A Offenses	1,236	408	337	21



Hawkins County Sheriff's Department - 2008

2007 Population Estimate	N/A
Offense Overview	
Offense Total	2,558
Number Cleared	733
Percent Cleared	28.66 %
Group A Crimes per 100,000 population	N/A
Arrest Overview	
Total Arrests	1,091
Adult Arrests	1,078
Juvenile Arrests	13
Unknown Age	0
Arrests per 100,000 population	N/A
Average number offenses/incident	1.07

Domestic Violence Victims		
Offense	Reported	Cleared
Murder	0	0
Aggravated Assault	9	7
Simple Assault	234	174
Intimidation	3	1
Stalking	0	0
Forcible Rape	1	1
Forcible Sodomy	0	0
Sexual Assault W/Object	0	0
Forcible Fondling	0	0
Incest	0	0
Statutory Rape	0	0
Kidnaping/Abduction	0	0
Total	247	183

TIBRS Group B Arrests		
Offense	Adult	Juvenile
Bad Checks	6	0
Curfew/Vagrancy	0	0
Disorderly Conduct	2	0
DUI	92	0
Drunkenness	108	0
Family-Non Violent	0	0
Liquor Law Violations	1	0
Peeping Tom	0	0
Runaway	0	0
Trespass	2	0
All Other Offenses	510	1
Total Group B	721	1

Negligent Manslaughter 0 0 0 Kidnaping/Abduction 1 1 1 Forcible Rape 3 1 1 Forcible Sodomy 0 0 0 Sexual Assault W/Object 0 0 0 Forcible Fondling 7 1 0 Incest 0 0 0 0 Statutory Rape 6 2 2 0 Aggravated Assault 68 28 19 0 Simple Assault 567 363 159 6 Intimidation 261 71 1 0 Stalking 5 1 0 0 Orimes Against Property 0 0 0 0 Arson 2 0 0 0 0 Bribery 0 0 0 0 0 0 Bribery 0 0 0 0 0 0 0 <td< th=""><th></th><th>Offer</th><th>nses</th><th>Arre</th><th>ests</th></td<>		Offer	nses	Arre	ests
Crimes Against Persons Murder 0<	TIBRS Group A Offenses			Adult	Juvenile
Murder 0 0 0 0 Negligent Manslaughter 0 0 0 0 Kidnaping/Abduction 1 1 1 1 1 Forcible Rape 3 1 1 0	-				
Negligent Manslaughter 0 0 0 Kidnaping/Abduction 1 1 1 Forcible Rape 3 1 1 Forcible Sodomy 0 0 0 Sexual Assault W/Object 0 0 0 Forcible Fondling 7 1 0 Incest 0 0 0 0 Statutory Rape 6 2 2 0 Aggravated Assault 68 28 19 0 Simple Assault 567 363 159 6 Intimidation 261 71 1 0 Stalking 5 1 0 0 Intimidation 261 71 1 0 Stalking 5 1 0 0 Orimes Against Property 416 33 34 33 Orimes Against Property 15 3 3 34 33 Counterfeiting/Forgery		0	0	0	0
Kidnaping/Abduction 1		_		_	0
Forcible Rape Forcible Rape Forcible Sodomy Forcible Sodomy Forcible Sodomy Forcible Sodomy Forcible Sodomy Forcible Fondling Forcible For		_			0
Forcible Sodomy Sexual Assault W/Object Forcible Fondling Incest O O O Statutory Rape Aggravated Assault Staple Assault Intimidation Stalking Former Against Property Arson Burglary Bur	· -	•	-	1	0
Sexual Assault W/Object 0 0 0 0 Forcible Fondling 7 1 0 0 Incest 0 0 0 0 Statutory Rape 6 2 2 0 Aggravated Assault 567 363 159 6 Intimidation 261 71 1 0 Simple Assault 567 363 159 6 Intimidation 261 71 1 0 6 Stalking 5 1 0 0 0 0 0 Stalking 5 1 0<	I				_
Forcible Fondling	, and the second	_			0
Incest	· ·	_			
Statutory Rape 6 2 2 0 Aggravated Assault 68 28 19 0 Simple Assault 567 363 159 6 Intimidation 261 71 1 0 Stalking 5 1 0 0 Crimes Against Property Arson 2 0 0 0 Bribery 0 0 0 0 Burglary 416 33 34 3 Counterfeiting/Forgery 15 3 3 0 Burglary 416 33 34 3 Counterfeiting/Forgery 15 3 3 0 Destruction/Damage/Vandalism 399 74 26 1 Embezzlement 1 1 1 1 1 1 1 1 1 1 1 1 1 1 1 1 1 1 0 0	l	•			
Aggravated Assault 68 28 19 6 Simple Assault 567 363 159 6 Intimidation 261 71 1 0 Stalking 5 1 0 0 Crimes Against Property Arson 2 0 0 0 Bribery 0 0 0 0 Burglary 416 33 34 3 Counterfeiting/Forgery 15 3 3 6 Destruction/Damage/Vandalism 399 74 26 6 Embezzlement 1 2 2 1 1					
Simple Assault 567 363 159 6 Intimidation 261 71 1 0 Stalking 5 1 0 0 Crimes Against Property 0 0 0 0 Bribery 0 0 0 0 0 Burglary 416 33 34 3 3 Counterfeiting/Forgery 15 3 3 4 3 Destruction/Damage/Vandalism 399 74 26 4 4 Embezzlement 1 0 0 0 0 0 0 <td< td=""><td>, ,</td><td></td><td></td><td></td><td></td></td<>	, ,				
Intimidation 261				_	_
Stalking 5 1 0 0 Crimes Against Property Arson 2 0 0 0 Bribery 0 0 0 0 0 Burglary 416 33 34 3 Counterfeiting/Forgery 15 3 3 3 Destruction/Damage/Vandalism 399 74 26 4 Embezzlement 1 1 1 1 1 Embezzlement 0 0 0 0 0 Embezzlement 1 2 2 1 1	· ·				6
Crimes Against Property 2 0 0 0 Bribery 0 0 0 0 Burglary 416 33 34 3 Counterfeiting/Forgery 15 3 3 3 Destruction/Damage/Vandalism 399 74 26 6 Embezzlement 1 0 0 0 0 0 0 0 0 0 0 0				-	
Arson 2 0 0 0 Bribery 0 0 0 0 Burglary 416 33 34 3 Counterfeiting/Forgery 15 3 3 0 Destruction/Damage/Vandalism 399 74 26 6 Embezzlement 1 1 1 1 1 Embezzlement 1 0 0 0 0 0 0 0 0 0 0 0 0 0 0 0 0 0 0 </td <td></td> <td>5</td> <td>1</td> <td>0</td> <td>0</td>		5	1	0	0
Bribery 0 0 0 Burglary 416 33 34 Counterfeiting/Forgery 15 3 3 Destruction/Damage/Vandalism 399 74 26 Embezzlement 1 1 1 1 Embezzlement 1 1 1 1 1 Extortion/Blackmail 0 0 0 0 0 0 Fraud - False Pretenses 0					
Burglary				_	0
Counterfeiting/Forgery 15 3 3 Destruction/Damage/Vandalism 399 74 26 Embezzlement 1 1 1 Extortion/Blackmail 0 0 0 Fraud - False Pretenses 0 0 0 Fraud - False Pretenses 0 0 0 Fraud - Credit Card/ATM 22 2 1 Fraud - Impersonation 0 0 0 Fraud - Welfare 0 0 0 Fraud - Wire 0 0 0 Motor Vehicle Theft 103 17 9 Robbery 12 4 5 Stolen Property Offenses 0 0 0 Theft - Pocket-picking 0 0 0 Theft - Purse Snatching 1 0 0 Theft - Purse Snatching 1 0 0 Theft From Building 151 16 10 Theft From Motor Vehicle 72 6		_			0
Destruction/Damage/Vandalism 399 74 26 6 Embezzlement 1 1 1 1 1 Extortion/Blackmail 0 0 0 0 0 Fraud - False Pretenses 0 0 0 0 0 0 Fraud - False Pretenses 0					3
Embezzlement 1 0 <t< td=""><td> </td><td></td><td></td><td></td><td>0</td></t<>					0
Extortion/Blackmail	Destruction/Damage/Vandalism	399	74	26	1
Fraud - False Pretenses 0 0 0 Fraud - Credit Card/ATM 22 2 1 Fraud - Impersonation 0 0 0 Fraud - Welfare 0 0 0 Fraud - Wire 0 0 0 Motor Vehicle Theft 103 17 9 Robbery 12 4 5 0 Robbery 12 4 5 0 Stolen Property Offenses 0 0 0 0 Theft - Pocket-picking 0 0 0 0 Theft - Porse Snatching 1 0 0 0 Theft - Purse Snatching 1 0 0 0 Theft - Shoplifting 0 0 0 0 Theft From Building 151 16 10 0 Theft From Motor Vehicle 72 6 6 0 Theft of Motor Vehicle Parts 35 1 1 0 Theft -	Embezzlement	1	1	1	0
Fraud - Credit Card/ATM 22 2 1 0 Fraud - Impersonation 0 0 0 0 Fraud - Welfare 0 0 0 0 Fraud - Wire 0 0 0 0 Motor Vehicle Theft 103 17 9 0 Robbery 12 4 5 0 Stolen Property Offenses 0 0 0 0 Theft - Pocket-picking 0 0 0 0 Theft - Pocket-picking 1 0 0 0 Theft - Pocket-picking 0 0 0 0 Theft - Purse Snatching 1 0 0 0 Theft - Purse Snatching 1 0 0 0 Theft - Shoplifting 0 0 0 0 Theft From Building 151 16 10 0 Theft From Motor Vehicle 72 6 6 0 Theft - All Other Larce	Extortion/Blackmail	0	0	0	0
Fraud - Impersonation 0 0 0 0 Fraud - Welfare 0 0 0 0 Fraud - Wire 0 0 0 0 Motor Vehicle Theft 103 17 9 0 Robbery 12 4 5 0 Stolen Property Offenses 0 0 0 0 Theft - Pocket-picking 0 0 0 0 Theft - Pocket-picking 1 0 0 0 Theft - Pocket-picking 0 0 0 0 Theft - Pocket-picking 1 0 0 0 Theft - Purse Snatching 1 0 0 0 Theft - Shoplifting 0 0 0 0 Theft From Building 151 16 10 0 Theft From Coin Machine 0 0 0 0 Theft of Motor Vehicle 72 6 6 0 Theft - All Other Larceny </td <td>Fraud - False Pretenses</td> <td>0</td> <td>0</td> <td>0</td> <td>0</td>	Fraud - False Pretenses	0	0	0	0
Fraud - Welfare 0 0 0 0 Fraud - Wire 0 0 0 0 Motor Vehicle Theft 103 17 9 0 Robbery 12 4 5 0 Stolen Property Offenses 0 0 0 0 Theft - Pocket-picking 0 0 0 0 Theft - Pocket-picking 1 0 0 0 Theft - Pocket-picking 0 0 0 0 Theft - Pocket-picking 1 0 0 0 Theft - Pocket-picking 0 0 0 0 Theft - Purse Snatching 1 0 0 0 Theft - Shoplifting 0 0 0 0 Theft From Building 151 16 10 0 Theft From Motor Vehicle 72 6 6 0 Theft of Motor Vehicle Parts 35 1 1 0 Treft - All Other	Fraud - Credit Card/ATM	22	2	1	0
Fraud - Wire 0 0 0 Motor Vehicle Theft 103 17 9 Robbery 12 4 5 0 Stolen Property Offenses 0 0 0 0 Theft - Pocket-picking 0 0 0 0 Theft - Purse Snatching 1 0 0 0 Theft - Purse Snatching 1 0 0 0 Theft - Shoplifting 0 0 0 0 Theft From Building 151 16 10 0 Theft From Coin Machine 0 0 0 0 Theft From Motor Vehicle 72 6 6 0 Theft of Motor Vehicle Parts 35 1 1 0 Theft - All Other Larceny 335 32 19 0 Crimes Against Society 0 0 0 0 Drug/Narcotic Violations 44 44 45 2 Gambling - Betting/Wagering	Fraud - Impersonation	0	0	0	0
Motor Vehicle Theft 103 17 9 0 Robbery 12 4 5 0 Stolen Property Offenses 0 0 0 0 Theft - Pocket-picking 0 0 0 0 Theft - Purse Snatching 1 0 0 0 Theft - Purse Snatching 1 0 0 0 Theft - Shoplifting 0 0 0 0 Theft From Building 151 16 10 0 Theft From Coin Machine 0 0 0 0 Theft From Motor Vehicle 72 6 6 0 Theft of Motor Vehicle Parts 35 1 1 0 Theft - All Other Larceny 335 32 19 0 Crimes Against Society 0 0 0 0 Drug/Narcotic Violations 44 44 45 2 Gambling - Betting/Wagering 0 0 0 0	Fraud - Welfare	0	0	0	0
Robbery 12 4 5 0 Stolen Property Offenses 0 0 0 0 Theft - Pocket-picking 0 0 0 0 Theft - Purse Snatching 1 0 0 0 Theft - Shoplifting 0 0 0 0 Theft From Building 151 16 10 0 Theft From Coin Machine 0 0 0 0 Theft From Motor Vehicle 72 6 6 0 Theft of Motor Vehicle Parts 35 1 1 0 Theft - All Other Larceny 335 32 19 0 Crimes Against Society 0 0 0 0 Drug/Narcotic Violations 44 44 45 2 Gambling - Betting/Wagering 0 0 0 0 Gambling - Operating/Promoting 0 0 0 0 Gambling - Equipment Violations 0 0 0 0 <td>Fraud - Wire</td> <td>0</td> <td>0</td> <td>0</td> <td>0</td>	Fraud - Wire	0	0	0	0
Stolen Property Offenses 0 0 0 0 Theft - Pocket-picking 0 0 0 0 Theft - Purse Snatching 1 0 0 0 Theft - Shoplifting 0 0 0 0 Theft From Building 151 16 10 0 Theft From Coin Machine 0 0 0 0 Theft From Motor Vehicle 72 6 6 0 Theft of Motor Vehicle Parts 35 1 1 0 Theft - All Other Larceny 335 32 19 0 Crimes Against Society Drug/Narcotic Violations 44 44 45 2 Drug/Narcotic Violations 30 30 12 0 Gambling - Betting/Wagering 0 0 0 0 Gambling - Coperating/Promoting 0 0 0 0 Gambling - Equipment Violations 0 0 0 0	Motor Vehicle Theft	103	17	9	0
Theft - Pocket-picking 0 0 0 0 Theft - Purse Snatching 1 0 0 0 Theft - Shoplifting 0 0 0 0 Theft From Building 151 16 10 0 Theft From Coin Machine 0 0 0 0 Theft From Motor Vehicle 72 6 6 0 Theft of Motor Vehicle Parts 35 1 1 0 Theft - All Other Larceny 335 32 19 0 Crimes Against Society 0 0 0 0 Drug/Narcotic Violations 44 44 45 2 Gambling - Betting/Wagering 0 0 0 0 Gambling - Operating/Promoting 0 0 0 0 Gambling - Equipment Violations 0 0 0 0	Robbery	12	4	5	0
Theft - Purse Snatching 1 0 0 0 Theft - Shoplifting 0 0 0 0 Theft From Building 151 16 10 0 Theft From Coin Machine 0 0 0 0 Theft From Motor Vehicle 72 6 6 0 Theft of Motor Vehicle Parts 35 1 1 0 Theft - All Other Larceny 335 32 19 0 Crimes Against Society Drug/Narcotic Violations 44 44 45 2 Drug/Narcotic Equipment Violations 30 30 12 0 Gambling - Betting/Wagering 0 0 0 0 Gambling - Operating/Promoting 0 0 0 0 Gambling - Equipment Violations 0 0 0 0	Stolen Property Offenses	0	0	0	0
Theft - Shoplifting 0 0 0 0 Theft From Building 151 16 10 0 Theft From Coin Machine 0 0 0 0 Theft From Motor Vehicle 72 6 6 0 Theft of Motor Vehicle Parts 35 1 1 0 Theft - All Other Larceny 335 32 19 0 Crimes Against Society Drug/Narcotic Violations 44 44 45 2 Drug/Narcotic Equipment Violations 30 30 12 0 Gambling - Betting/Wagering 0 0 0 0 Gambling - Operating/Promoting 0 0 0 0 Gambling - Equipment Violations 0 0 0 0	Theft - Pocket-picking	0	0	0	0
Theft From Building 151 16 10 0 Theft From Coin Machine 0 0 0 0 Theft From Motor Vehicle 72 6 6 0 Theft of Motor Vehicle Parts 35 1 1 0 Theft - All Other Larceny 335 32 19 0 Crimes Against Society Drug/Narcotic Violations 44 44 45 2 Drug/Narcotic Equipment Violations 30 30 12 0 Gambling - Betting/Wagering 0 0 0 0 Gambling - Operating/Promoting 0 0 0 0 Gambling - Equipment Violations 0 0 0 0	Theft - Purse Snatching	1	0	0	0
Theft From Coin Machine 0 0 0 0 Theft From Motor Vehicle 72 6 6 0 Theft of Motor Vehicle Parts 35 1 1 0 Theft - All Other Larceny 335 32 19 0 Crimes Against Society Drug/Narcotic Violations 44 44 45 2 Drug/Narcotic Equipment Violations 30 30 12 0 Gambling - Betting/Wagering 0 0 0 0 Gambling - Operating/Promoting 0 0 0 0 Gambling - Equipment Violations 0 0 0 0	Theft - Shoplifting	0	0	0	0
Theft From Motor Vehicle 72 6 6 0 Theft of Motor Vehicle Parts 35 1 1 0 Theft - All Other Larceny 335 32 19 0 Crimes Against Society Drug/Narcotic Violations 44 44 45 2 Drug/Narcotic Equipment Violations 30 30 12 0 Gambling - Betting/Wagering 0 0 0 0 Gambling - Operating/Promoting 0 0 0 0 Gambling - Equipment Violations 0 0 0 0	Theft From Building	151	16	10	0
Theft of Motor Vehicle Parts 35 1 1 0 Theft - All Other Larceny 335 32 19 0 Crimes Against Society Drug/Narcotic Violations 44 44 45 2 Drug/Narcotic Equipment Violations 30 30 12 0 Gambling - Betting/Wagering 0 0 0 0 Gambling - Operating/Promoting 0 0 0 0 Gambling - Equipment Violations 0 0 0 0	Theft From Coin Machine	0	0	0	0
Theft - All Other Larceny 335 32 19 0 Crimes Against Society Drug/Narcotic Violations 44 44 45 2 Drug/Narcotic Equipment Violations 30 30 12 0 Gambling - Betting/Wagering 0 0 0 0 Gambling - Operating/Promoting 0 0 0 0 Gambling - Equipment Violations 0 0 0 0	Theft From Motor Vehicle	72	6	6	0
Crimes Against Society Drug/Narcotic Violations 44 44 45 2 Drug/Narcotic Equipment Violations 30 30 12 0 Gambling - Betting/Wagering 0 0 0 0 Gambling - Operating/Promoting 0 0 0 0 Gambling - Equipment Violations 0 0 0 0	Theft of Motor Vehicle Parts	35	1	1	0
Drug/Narcotic Violations 44 44 45 2 Drug/Narcotic Equipment Violations 30 30 12 0 Gambling - Betting/Wagering 0 0 0 0 Gambling - Operating/Promoting 0 0 0 0 Gambling - Equipment Violations 0 0 0 0	Theft - All Other Larceny	335	32	19	0
Drug/Narcotic Equipment Violations 30 30 12 0 Gambling - Betting/Wagering 0 0 0 0 Gambling - Operating/Promoting 0 0 0 0 Gambling - Equipment Violations 0 0 0 0	Crimes Against Society				
Gambling - Betting/Wagering 0 0 0 0 Gambling - Operating/Promoting 0 0 0 0 Gambling - Equipment Violations 0 0 0 0	Drug/Narcotic Violations	44	44	45	2
Gambling - Operating/Promoting 0 0 0 (Gambling - Equipment Violations 0 0 0	Drug/Narcotic Equipment Violations	30	30	12	0
Gambling - Operating/Promoting 0 0 0 (Gambling - Equipment Violations 0 0 0					0
Gambling - Equipment Violations 0 0 0		0	0	0	0
		0	0		0
Gambling - Sports Tampering 0 0 0 0		0	0	0	0
					0
	- ' '	_			0
					0
		_			0
					12



Haywood County Sheriff's Department - 2008

2007 Population Estimate	N/A
Offense Overview	
Offense Total	592
Number Cleared	63
Percent Cleared	10.64 %
Group A Crimes per 100,000 population	N/A
Arrest Overview	
Total Arrests	477
Adult Arrests	469
Juvenile Arrests	8
Unknown Age	0
Arrests per 100,000 population	N/A
Average number offenses/incident	1.11

Domestic Violence Victims		
Offense	Reported	Cleared
Murder	0	0
Aggravated Assault	13	5
Simple Assault	68	20
Intimidation	11	0
Stalking	3	0
Forcible Rape	1	0
Forcible Sodomy	1	0
Sexual Assault W/Object	0	0
Forcible Fondling	2	0
Incest	0	0
Statutory Rape	0	0
Kidnaping/Abduction	1	0
Total	100	25

TIBRS Group B Arrests		
Offense	Adult	Juvenile
Bad Checks	64	0
Curfew/Vagrancy	0	0
Disorderly Conduct	0	0
DUI	6	0
Drunkenness	2	0
Family-Non Violent	0	0
Liquor Law Violations	1	0
Peeping Tom	0	0
Runaway	0	0
Trespass	0	0
All Other Offenses	346	0
Total Group B	419	0

	Offenses		Arrests	
TIBRS Group A Offenses	Reported	Cleared	Adult	Juvenile
Crimes Against Persons				
Murder	0	0	0	0
Negligent Manslaughter	0	0	0	0
Kidnaping/Abduction	1	0	0	0
Forcible Rape	4	1	1	0
Forcible Sodomy	1	0	0	0
Sexual Assault W/Object	0	0	0	0
Forcible Fondling	2	0	0	0
Incest	0	0	0	0
Statutory Rape	0	0	0	0
Aggravated Assault	44	8	7	0
Simple Assault	116	24	21	0
Intimidation	35	0	1	0
Stalking	4	0	0	0
Crimes Against Property				
Arson	0	0	0	0
Bribery	0	0	0	0
Burglary	109	3	4	2
Counterfeiting/Forgery	11	1	1	0
Destruction/Damage/Vandalism	74	5	0	2
Embezzlement	1	0	0	0
 Extortion/Blackmail	0	0	0	0
Fraud - False Pretenses	0	0	0	0
Fraud - Credit Card/ATM	2	0	0	0
Fraud - Impersonation	2	0	0	0
Fraud - Welfare	0	0	0	0
Fraud - Wire	0	0	0	0
Motor Vehicle Theft	31	3	0	0
Robbery	7	2	1	3
Stolen Property Offenses	2	1	0	0
Theft - Pocket-picking	0	0	0	0
Theft - Purse Snatching	0	0	0	0
Theft - Shoplifting	0	0	0	0
Theft From Building	13	0	0	0
Theft From Coin Machine	0	0	0	0
Theft From Motor Vehicle	17	1	0	0
Theft of Motor Vehicle Parts	20	0	0	0
Theft - All Other Larceny	80	2	3	0
Crimes Against Society				
Drug/Narcotic Violations	12	9	7	1
Drug/Narcotic Equipment Violations	1	1	1	0
Gambling - Betting/Wagering	0	0	0	0
Gambling - Operating/Promoting	0	0	0	0
Gambling - Equipment Violations	0	0	0	0
Gambling - Sports Tampering	0	0	0	0
Pornography/Obscene Material	0	0	0	0
Prostitution	0	0	0	0
Prostitution Assisting/Promoting	0	0	0	0
Weapon Law Violations	3	2	3	0
Total Group A Offenses	592	63	50	8
Total Group A Offenses	592	03	50	°



Henderson County Sheriff's Department - 2008

2007 Population Estimate	N/A
Offense Overview	
Offense Total	956
Number Cleared	324
Percent Cleared	33.89 %
Group A Crimes per 100,000 population	N/A
Arrest Overview	
Total Arrests	691
Adult Arrests	686
Juvenile Arrests	5
Unknown Age	0
Arrests per 100,000 population	N/A
Average number offenses/incident	1.15

Domestic Violence Victims		
Offense	Reported	Cleared
Murder	0	0
Aggravated Assault	21	14
Simple Assault	110	78
Intimidation	16	1
Stalking	1	0
Forcible Rape	2	1
Forcible Sodomy	3	2
Sexual Assault W/Object	0	0
Forcible Fondling	6	2
Incest	0	0
Statutory Rape	3	2
Kidnaping/Abduction	0	0
Total	162	100

TIBRS Group B Arrests		
Offense	Adult	Juvenile
Bad Checks	3	0
Curfew/Vagrancy	0	0
Disorderly Conduct	19	1
DUI	30	0
Drunkenness	59	0
Family-Non Violent	13	0
Liquor Law Violations	3	0
Peeping Tom	0	0
Runaway	0	0
Trespass	2	0
All Other Offenses	282	0
Total Group B	411	1

	Offenses		Arrests	
TIBRS Group A Offenses	Reported	Cleared	Adult	Juvenile
Crimes Against Persons				
Murder	0	0	0	0
Negligent Manslaughter	0	0	0	0
Kidnaping/Abduction	1	0	0	0
Forcible Rape	8	5	5	0
Forcible Sodomy	3	2	0	0
Sexual Assault W/Object	1	0	0	0
Forcible Fondling	9	3	3	0
Incest	0	0	0	0
Statutory Rape	7	4	2	0
Aggravated Assault	60	34	30	1
Simple Assault	184	85	79	2
Intimidation	47	1	0	0
Stalking	7	0	0	0
Crimes Against Property				
Arson	2	1	1	0
Bribery	0	0	0	0
Burglary	100	10	15	0
Counterfeiting/Forgery	13	3	2	0
Destruction/Damage/Vandalism	143	10	6	0
Embezzlement	0	0	0	0
 Extortion/Blackmail	0	0	0	0
Fraud - False Pretenses	7	1	0	0
Fraud - Credit Card/ATM	6	0	1	0
Fraud - Impersonation	6	5	2	0
Fraud - Welfare	0	0	0	0
Fraud - Wire	0	0	0	0
Motor Vehicle Theft	25	3	2	0
Robbery	2	0	0	0
Stolen Property Offenses	2	1	2	0
Theft - Pocket-picking	1	0	0	0
Theft - Purse Snatching	0	0	0	0
Theft - Shoplifting	4	2	1	0
Theft From Building	34	6	2	0
Theft From Coin Machine	0	0	0	0
Theft From Motor Vehicle	27	2	5	0
Theft of Motor Vehicle Parts	12	2	2	0
Theft - All Other Larceny	124	25	27	0
Crimes Against Society				
Drug/Narcotic Violations	76	75	73	1
Drug/Narcotic Equipment Violations	33	32	3	0
Gambling - Betting/Wagering	0	0	0	0
Gambling - Operating/Promoting	0	0	0	0
Gambling - Equipment Violations	0	0	0	0
Gambling - Sports Tampering	0	0	0	0
Pornography/Obscene Material	0	0	0	0
Prostitution	6	6	7	0
Prostitution Assisting/Promoting	0	0	0	0
Weapon Law Violations	6	6	5	0
Total Group A Offenses	956	324	275	4
		021	0	



Henry County Sheriff's Department - 2008

2007 Population Estimate	N/A
Offense Overview	
Offense Total	1,288
Number Cleared	519
Percent Cleared	40.30 %
Group A Crimes per 100,000 population	N/A
Arrest Overview	
Total Arrests	1,501
Adult Arrests	1,415
Juvenile Arrests	86
Unknown Age	0
Arrests per 100,000 population	N/A
Average number offenses/incident	1.11

Domestic Violence Victims		
Offense	Reported	Cleared
Murder	0	0
Aggravated Assault	16	16
Simple Assault	72	63
Intimidation	14	9
Stalking	3	0
Forcible Rape	2	1
Forcible Sodomy	0	0
Sexual Assault W/Object	6	5
Forcible Fondling	1	1
Incest	1	1
Statutory Rape	0	0
Kidnaping/Abduction	0	0
Total	115	96

TIBRS Group B Arrests		
Offense	Adult	Juvenile
Bad Checks	227	0
Curfew/Vagrancy	0	0
Disorderly Conduct	3	14
DUI	57	0
Drunkenness	55	1
Family-Non Violent	3	0
Liquor Law Violations	31	14
Peeping Tom	0	0
Runaway	0	1
Trespass	7	0
All Other Offenses	581	1
Total Group B	964	31

	Offenses		Arrests	
TIBRS Group A Offenses	Reported	Cleared	Adult	Juvenile
Crimes Against Persons				
Murder	1	1	1	0
Negligent Manslaughter	0	0	0	0
Kidnaping/Abduction	1	1	1	0
Forcible Rape	6	4	2	1
Forcible Sodomy	3	2	0	2
Sexual Assault W/Object	17	11	9	2
Forcible Fondling	2	1	0	1
Incest	1	1	0	1
Statutory Rape	0	0	1	0
Aggravated Assault	66	49	29	1
Simple Assault	131	92	85	2
Intimidation	95	18	13	3
Stalking	6	0	1	0
Crimes Against Property				
Arson	2	0	0	0
Bribery	0	0	0	0
Burglary	172	27	22	11
Counterfeiting/Forgery	15	8	10	0
Destruction/Damage/Vandalism	161	24	14	3
Embezzlement	0	0	0	0
Extortion/Blackmail	2	1	1	0
Fraud - False Pretenses	7	1	1	0
Fraud - Credit Card/ATM	15	3	3	0
Fraud - Impersonation	29	6	6	0
Fraud - Welfare	0	0	0	0
Fraud - Wire	4	0	0	0
Motor Vehicle Theft	23	5	4	1
Robbery	2	2	4	0
Stolen Property Offenses	0	0	0	0
Theft - Pocket-picking	1	1	1	0
Theft - Purse Snatching	0	0	0	0
Theft - Shoplifting	1	1	2	0
Theft From Building	111	24	20	7
Theft From Coin Machine	0	0	0	0
Theft From Motor Vehicle	29	5	5	1
Theft of Motor Vehicle Parts	30	1	0	0
Theft - All Other Larceny	146	25	39	0
Crimes Against Society				
Drug/Narcotic Violations	106	105	129	14
Drug/Narcotic Equipment Violations	87	85	36	3
Gambling - Betting/Wagering	1	1	0	2
Gambling - Operating/Promoting	0	0	0	0
Gambling - Equipment Violations	0	0	0	0
Gambling - Sports Tampering	0	0	0	0
Pornography/Obscene Material	1	1	1	0
Prostitution	0	0	0	0
Prostitution Assisting/Promoting	0	0	0	0
Weapon Law Violations	14	13	11	0
Total Group A Offenses	1,288	519	451	55



Hickman County Sheriff's Department - 2008

2007 Population Estimate	N/A
Offense Overview	
Offense Total	881
Number Cleared	348
Percent Cleared	39.50 %
Group A Crimes per 100,000 population	N/A
Arrest Overview	
Total Arrests	655
Adult Arrests	655
Juvenile Arrests	0
Unknown Age	0
Arrests per 100,000 population	N/A
Average number offenses/incident	1.08

Domestic Violence Victims		
Offense	Reported	Cleared
Murder	1	0
Aggravated Assault	10	10
Simple Assault	136	117
Intimidation	27	17
Stalking	0	0
Forcible Rape	2	1
Forcible Sodomy	0	0
Sexual Assault W/Object	0	0
Forcible Fondling	0	0
Incest	0	0
Statutory Rape	1	0
Kidnaping/Abduction	0	0
Total	177	145

TIBRS Group B Arrests		
Offense	Adult	Juvenile
Bad Checks	72	0
Curfew/Vagrancy	0	0
Disorderly Conduct	14	0
DUI	103	0
Drunkenness	79	0
Family-Non Violent	1	0
Liquor Law Violations	6	0
Peeping Tom	0	0
Runaway	0	0
Trespass	6	0
All Other Offenses	32	0
Total Group B	313	0

	Offenses		Arrests	
TIBRS Group A Offenses	Reported	Cleared	Adult	Juvenile
Crimes Against Persons				
Murder	1	0	0	0
Negligent Manslaughter	0	0	0	0
Kidnaping/Abduction	1	1	0	0
Forcible Rape	6	1	1	0
Forcible Sodomy	1	0	0	0
Sexual Assault W/Object	0	0	0	0
Forcible Fondling	6	3	3	0
Incest	0	0	0	0
Statutory Rape	1	0	0	0
Aggravated Assault	36	31	27	0
Simple Assault	181	151	147	0
Intimidation	50	26	24	0
Stalking	0	0	0	0
Crimes Against Property				
Arson	5	1	1	0
Bribery	0	0	0	0
Burglary	97	12	15	0
Counterfeiting/Forgery	16	4	4	0
Destruction/Damage/Vandalism	127	7	5	0
Embezzlement	0	0	0	0
Extortion/Blackmail	0	0	0	0
Fraud - False Pretenses	1	0	0	0
Fraud - Credit Card/ATM	3	0	0	0
Fraud - Impersonation	7	7	6	0
Fraud - Welfare	0	0	0	0
Fraud - Wire	0	0	0	0
Motor Vehicle Theft	45	4	5	0
Robbery	1	1	2	0
Stolen Property Offenses	0	0	0	0
Theft - Pocket-picking	1	0	0	0
Theft - Purse Snatching	2	0	0	0
Theft - Shoplifting	8	4	6	0
Theft From Building	49	3	5	0
Theft From Coin Machine	0	0	0	0
Theft From Motor Vehicle	30	0	0	0
Theft of Motor Vehicle Parts	6	1	1	0
Theft - All Other Larceny	100	11	10	0
Crimes Against Society				
Drug/Narcotic Violations	80	68	74	0
Drug/Narcotic Equipment Violations	16	9	4	0
Gambling - Betting/Wagering	0	0	0	0
Gambling - Operating/Promoting	0	0	0	0
Gambling - Equipment Violations	0	0	0	0
Gambling - Sports Tampering	0	0	0	0
Pornography/Obscene Material	1	1	1	0
Prostitution	0	0	0	0
Prostitution Assisting/Promoting	0	0	0	0
Weapon Law Violations	3	2	1	0
Total Group A Offenses	881	348	342	0
Total-Group A Officials	J 001	340	J+2	٥



Houston County Sheriff's Department - 2008

2007 Population Estimate	N/A
Offense Overview	
Offense Total	528
Number Cleared	288
Percent Cleared	54.55 %
Group A Crimes per 100,000 population	N/A
Arrest Overview	
Total Arrests	435
Adult Arrests	419
Juvenile Arrests	16
Unknown Age	0
Arrests per 100,000 population	N/A
Average number offenses/incident	1.16

Domestic Violence Victims		
Offense	Reported	Cleared
Murder	1	1
Aggravated Assault	9	7
Simple Assault	33	33
Intimidation	17	11
Stalking	1	1
Forcible Rape	0	0
Forcible Sodomy	0	0
Sexual Assault W/Object	0	0
Forcible Fondling	2	1
Incest	0	0
Statutory Rape	0	0
Kidnaping/Abduction	0	0
Total	63	54

TIBRS Group B Arrests		
Offense	Adult	Juvenile
Bad Checks	32	0
Curfew/Vagrancy	0	0
Disorderly Conduct	4	0
DUI	14	0
Drunkenness	6	0
Family-Non Violent	1	0
Liquor Law Violations	0	1
Peeping Tom	0	0
Runaway	0	0
Trespass	0	1
All Other Offenses	162	1
Total Group B	219	3

	Offenses		Arrests	
TIBRS Group A Offenses	Reported	Cleared	Adult	Juvenile
Crimes Against Persons				
Murder	1	1	1	0
Negligent Manslaughter	0	0	0	0
Kidnaping/Abduction	0	0	0	0
Forcible Rape	1	1	0	0
Forcible Sodomy	0	0	0	0
Sexual Assault W/Object	0	0	0	0
Forcible Fondling	4	1	1	0
Incest	0	0	0	0
Statutory Rape	0	0	0	0
Aggravated Assault	22	19	12	1
Simple Assault	79	70	52	1
Intimidation	109	56	17	2
Stalking	1	1	1	0
Crimes Against Property				
Arson	1	1	1	0
Bribery	0	0	0	0
Burglary	79	33	32	6
Counterfeiting/Forgery	3	1	1	0
Destruction/Damage/Vandalism	78	24	5	0
Embezzlement	0	0	0	0
Extortion/Blackmail	0	0	0	0
Fraud - False Pretenses	2	1	0	0
Fraud - Credit Card/ATM	2	0	0	0
Fraud - Impersonation	1	0	0	0
Fraud - Welfare	0	0	0	0
Fraud - Wire	0	0	0	0
Motor Vehicle Theft	10	3	3	0
Robbery	0	0	0	0
Stolen Property Offenses	0	0	0	0
Theft - Pocket-picking	1	0	0	0
Theft - Purse Snatching	0	0	0	0
Theft - Shoplifting	0	0	0	0
Theft From Building	0	0	0	0
Theft From Coin Machine	1	1	2	0
Theft From Motor Vehicle	15	7	7	1
Theft of Motor Vehicle Parts	6	0	0	0
Theft - All Other Larceny	55	18	9	0
Crimes Against Society				
Drug/Narcotic Violations	48	41	56	2
Drug/Narcotic Equipment Violations	8	8	0	0
Gambling - Betting/Wagering	0	0	0	О
Gambling - Operating/Promoting	0	0	0	0
Gambling - Equipment Violations	0	0	0	0
Gambling - Sports Tampering	0	0	0	0
Pornography/Obscene Material) о	0	0	0
Prostitution	0	0	0	0
Prostitution Assisting/Promoting) о	0	0	0
Weapon Law Violations	1	1	0	0
Total Group A Offenses	528	288	200	13



Humphreys County Sheriff's Department - 2008

2007 Population Estimate	N/A
Offense Overview	
Offense Total	276
Number Cleared	140
Percent Cleared	50.72 %
Group A Crimes per 100,000 population	N/A
Arrest Overview	
Total Arrests	662
Adult Arrests	649
Juvenile Arrests	13
Unknown Age	0
Arrests per 100,000 population	N/A
Average number offenses/incident	1.10

Domestic Violence Victims		
Offense	Reported	Cleared
Murder	0	0
Aggravated Assault	7	6
Simple Assault	38	35
Intimidation	10	10
Stalking	0	0
Forcible Rape	1	1
Forcible Sodomy	0	0
Sexual Assault W/Object	0	0
Forcible Fondling	0	0
Incest	0	0
Statutory Rape	0	0
Kidnaping/Abduction	0	0
Total	56	52

TIBRS Group B Arrests		
Offense	Adult	Juvenile
Bad Checks	27	0
Curfew/Vagrancy	0	3
Disorderly Conduct	7	0
DUI	34	1
Drunkenness	7	1
Family-Non Violent	0	0
Liquor Law Violations	10	2
Peeping Tom	0	0
Runaway	0	3
Trespass	6	0
All Other Offenses	429	0
Total Group B	520	10

	Offenses		Arrests	
TIBRS Group A Offenses	Reported	Cleared	Adult	Juvenile
Crimes Against Persons				
Murder	1	1	1	0
Negligent Manslaughter	0	0	0	0
Kidnaping/Abduction	0	0	0	0
Forcible Rape	1	1	1	0
Forcible Sodomy	0	0	0	0
Sexual Assault W/Object	0	0	0	0
Forcible Fondling	0	0	0	0
Incest	0	0	0	0
Statutory Rape	0	0	0	0
Aggravated Assault	14	10	13	0
Simple Assault	47	42	40	1
Intimidation	18	16	17	0
Stalking	1	1	1	0
Crimes Against Property				
Arson	0	0	0	0
Bribery	0	0	0	0
Burglary	47	6	9	0
Counterfeiting/Forgery	0	0	0	0
Destruction/Damage/Vandalism	27	6	4	0
Embezzlement	0	0	0	0
 Extortion/Blackmail	0	0	0	0
Fraud - False Pretenses	0	0	0	0
Fraud - Credit Card/ATM	0	0	0	0
Fraud - Impersonation	0	0	0	0
Fraud - Welfare	0	0	0	0
Fraud - Wire	0	0	0	0
Motor Vehicle Theft	8	1	1	0
Robbery	1	1	2	0
Stolen Property Offenses	0	0	0	0
Theft - Pocket-picking	0	0	0	0
Theft - Purse Snatching	0	0	0	0
Theft - Shoplifting	0	0	0	0
Theft From Building	11	2	2	0
Theft From Coin Machine	0	0	0	0
Theft From Motor Vehicle	11	0	0	0
Theft of Motor Vehicle Parts	3	0	0	0
Theft - All Other Larceny	35	6	7	0
Crimes Against Society				
Drug/Narcotic Violations	26	23	16	2
Drug/Narcotic Equipment Violations	19	18	12	
Gambling - Betting/Wagering	0	0	0	0
Gambling - Operating/Promoting	0	0	0	0
Gambling - Equipment Violations	0	0	0	0
Gambling - Sports Tampering	0	0	0	0
Pornography/Obscene Material	0	0	0	0
Prostitution	0	0	0	0
Prostitution Assisting/Promoting	0	0	0	0
Weapon Law Violations		6	3	0
	6	O		U



Jackson County Sheriff's Department - 2008

2007 Population Estimate	N/A
Offense Overview	
Offense Total	328
Number Cleared	171
Percent Cleared	52.13 %
Group A Crimes per 100,000 population	N/A
Arrest Overview	
Total Arrests	847
Adult Arrests	846
Juvenile Arrests	1
Unknown Age	0
Arrests per 100,000 population	N/A
Average number offenses/incident	1.27

Domestic Violence Victims		
Offense	Reported	Cleared
Murder	0	0
Aggravated Assault	7	6
Simple Assault	13	12
Intimidation	0	0
Stalking	0	0
Forcible Rape	3	3
Forcible Sodomy	0	0
Sexual Assault W/Object	0	0
Forcible Fondling	0	0
Incest	1	1
Statutory Rape	1	1
Kidnaping/Abduction	1	1
Total	26	24

TIBRS Group B Arrests		
Offense	Adult	Juvenile
Bad Checks	33	0
Curfew/Vagrancy	0	0
Disorderly Conduct	8	0
DUI	27	0
Drunkenness	13	0
Family-Non Violent	3	0
Liquor Law Violations	4	0
Peeping Tom	0	0
Runaway	0	0
Trespass	6	0
All Other Offenses	607	0
Total Group B	701	0

	Offenses		Arrests	
TIBRS Group A Offenses	Reported	Cleared	Adult	Juvenile
Crimes Against Persons				
Murder	0	0	0	0
Negligent Manslaughter	0	0	0	0
Kidnaping/Abduction	1	1	0	0
Forcible Rape	3	3	2	0
Forcible Sodomy	0	0	0	0
Sexual Assault W/Object	0	0	0	0
Forcible Fondling	0	0	0	0
Incest	1	1	1	0
Statutory Rape	1	1	1	0
Aggravated Assault	16	12	11	0
Simple Assault	20	18	15	1
Intimidation	0	0	0	0
Stalking	0	0	0	0
Crimes Against Property	Ü	Ü	J	
Arson	0	0	0	0
Bribery	0	0	0	0
Burglary	49	15	18	0
Counterfeiting/Forgery	5	4	3	0
		-		0
Destruction/Damage/Vandalism	22	8	5	
Embezzlement	0	0	0	0
Extortion/Blackmail	0	0	0	0
Fraud - False Pretenses	1	0	0	0
Fraud - Credit Card/ATM	1	0	0	0
Fraud - Impersonation	1	1	0	0
Fraud - Welfare	0	0	0	0
Fraud - Wire	1	0	0	0
Motor Vehicle Theft	16	7	7	0
Robbery	1	1	0	0
Stolen Property Offenses	2	1	1	0
Theft - Pocket-picking	0	0	0	0
Theft - Purse Snatching	0	0	0	0
Theft - Shoplifting	1	1	1	0
Theft From Building	38	13	10	0
Theft From Coin Machine	1	0	0	0
Theft From Motor Vehicle	9	1	1	0
Theft of Motor Vehicle Parts	5	1	1	0
Theft - All Other Larceny	60	13	10	0
Crimes Against Society				
Drug/Narcotic Violations	54	51	50	0
Drug/Narcotic Equipment Violations	14	13	3	0
Gambling - Betting/Wagering	0	0	0	0
Gambling - Operating/Promoting	0	0	0	0
Gambling - Equipment Violations	0	0	0	0
Gambling - Sports Tampering	0	0	0	0
Pornography/Obscene Material	1	1	1	0
Prostitution	0	0	0	0
Prostitution Assisting/Promoting	0	0	0	0
Weapon Law Violations	4	4	4	0
Total Group A Offenses	328	171	145	1



Data low for 08, 09, and 11/08. Please check www.tncrimineonline.com for updated data.

Jefferson County Sheriff's Department - 2008

2007 Population Estimate	N/A
Offense Overview	
Offense Total	1,785
Number Cleared	734
Percent Cleared	41.12 %
Group A Crimes per 100,000 population	N/A
Arrest Overview	
Total Arrests	1,899
Adult Arrests	1,839
Juvenile Arrests	60
Unknown Age	0
Arrests per 100,000 population	N/A
Average number offenses/incident	1.17

Domestic Violence Victims		
Offense	Reported	Cleared
Murder	1	1
Aggravated Assault	29	27
Simple Assault	175	149
Intimidation	20	1
Stalking	3	1
Forcible Rape	4	3
Forcible Sodomy	1	1
Sexual Assault W/Object	0	0
Forcible Fondling	3	1
Incest	0	0
Statutory Rape	3	2
Kidnaping/Abduction	0	0
Total	239	186

TIBRS Group B Arrests		
Offense	Adult	Juvenile
Bad Checks	31	0
Curfew/Vagrancy	0	0
Disorderly Conduct	10	0
DUI	86	0
Drunkenness	62	12
Family-Non Violent	2	0
Liquor Law Violations	2	2
Peeping Tom	0	0
Runaway	0	0
Trespass	9	0
All Other Offenses	1,044	11
Total Group B	1,246	25

Crimes Against Persons Murder 1 1 1 Negligent Manslaughter 0 0 0 Kidnaping/Abduction 2 1 3 Forcible Rape 11 8 3 Forcible Sodomy 2 1 1 Sexual Assault W/Object 1 1 0 Forcible Fondling 7 2 2	0 0 0 1 0 0 0 0
Murder 1 1 1 Negligent Manslaughter 0 0 0 Kidnaping/Abduction 2 1 3 Forcible Rape 11 8 3 Forcible Sodomy 2 1 1 Sexual Assault W/Object 1 1 0 Forcible Fondling 7 2 2	0 0 1 0 0 0 0
Negligent Manslaughter 0 0 0 Kidnaping/Abduction 2 1 3 Forcible Rape 11 8 3 Forcible Sodomy 2 1 1 Sexual Assault W/Object 1 1 0 Forcible Fondling 7 2 2	0 0 1 0 0 0 0
Kidnaping/Abduction 2 1 3 Forcible Rape 11 8 3 Forcible Sodomy 2 1 1 Sexual Assault W/Object 1 1 0 Forcible Fondling 7 2 2	0 1 0 0 0 0
Kidnaping/Abduction 2 1 3 Forcible Rape 11 8 3 Forcible Sodomy 2 1 1 Sexual Assault W/Object 1 1 0 Forcible Fondling 7 2 2	1 0 0 0 0 0
Forcible Rape 11 8 3 Forcible Sodomy 2 1 1 Sexual Assault W/Object 1 1 0 Forcible Fondling 7 2 2	0 0 0 0 0
Forcible Sodomy 2 1 1 Sexual Assault W/Object 1 1 0 Forcible Fondling 7 2 2	0 0 0 0
Sexual Assault W/Object 1 1 0 Forcible Fondling 7 2 2	0 0 0 1
Forcible Fondling 7 2 2	0 0 1
1 1 1 1	0
Incest 0 0 0	1
Statutory Rape 6 2 1	_
Aggravated Assault 70 52 46	7
Simple Assault 246 187 160	
Intimidation 45 5 2	0
Stalking 4 1 0	0
Crimes Against Property	
Arson 10 3 3	0
Bribery 0 0 0	0
Burglary 392 62 65	2
Counterfeiting/Forgery 18 7 5	0
Destruction/Damage/Vandalism 198 28 13	4
Embezzlement 1 0 0	0
Extortion/Blackmail 0 0 0	0
Fraud - False Pretenses 0 0 0	0
Fraud - Credit Card/ATM 8 0 0	0
Fraud - Impersonation 10 8 10	0
Fraud - Welfare 0 0 0	0
Fraud - Wire 1 0 0	0
Motor Vehicle Theft 83 30 23	1
Robbery 8 3 1	0
Stolen Property Offenses 1 1 1	2
Theft - Pocket-picking 1 0 0	1
Theft - Purse Snatching 0 0 0	0
Theft - Shoplifting 3 0 0	0
Theft From Building 39 18 17	1
Theft From Coin Machine 3 1 2	0
Theft From Motor Vehicle 80 18 17	0
Theft of Motor Vehicle Parts 27 6 9	0
Theft - All Other Larceny 280 67 58	3
Crimes Against Society	
Drug/Narcotic Violations 140 135 127	10
Drug/Narcotic Equipment Violations 74 73 15	1
Gambling - Betting/Wagering 0 0 0	0
Gambling - Operating/Promoting 0 0 0	0
Gambling - Equipment Violations 0 0 0	0
Gambling - Sports Tampering 0 0 0	0
Pornography/Obscene Material 1 1 1	0
Prostitution 0 0	0
Prostitution Assisting/Promoting 0 0 0	0
Weapon Law Violations 12 12 7	1
Total Group A Offenses 1,785 734 593	35



Johnson County Sheriff's Department - 2008

2007 Population Estimate	N/A
Offense Overview	
Offense Total	575
Number Cleared	322
Percent Cleared	56.00 %
Group A Crimes per 100,000 population	N/A
Arrest Overview	
Total Arrests	655
Adult Arrests	638
Juvenile Arrests	17
Unknown Age	0
Arrests per 100,000 population	N/A
Average number offenses/incident	1.26

Domestic Violence Victims		
Offense	Reported	Cleared
Murder	0	0
Aggravated Assault	34	30
Simple Assault	83	73
Intimidation	52	40
Stalking	1	1
Forcible Rape	0	0
Forcible Sodomy	0	0
Sexual Assault W/Object	1	0
Forcible Fondling	1	0
Incest	0	0
Statutory Rape	1	0
Kidnaping/Abduction	1	1
Total	174	145

TIBRS Group B Arrests		
Offense	Adult	Juvenile
Bad Checks	10	0
Curfew/Vagrancy	0	0
Disorderly Conduct	4	1
DUI	62	0
Drunkenness	44	1
Family-Non Violent	24	0
Liquor Law Violations	2	0
Peeping Tom	0	0
Runaway	0	0
Trespass	4	0
All Other Offenses	251	1
Total Group B	401	3

	Offenses		Arrests	
TIBRS Group A Offenses	Reported	Cleared	Adult	Juvenile
Crimes Against Persons				
Murder	0	0	0	0
Negligent Manslaughter	0	0	0	0
Kidnaping/Abduction	3	3	1	0
Forcible Rape	0	0	0	0
Forcible Sodomy	0	0	0	0
Sexual Assault W/Object	1	0	0	0
Forcible Fondling	1	0	0	0
Incest	0	0	0	0
Statutory Rape	1	0	0	0
Aggravated Assault	64	56	46	3
Simple Assault	111	91	80	2
Intimidation	60	43	33	3
Stalking	2	2	2	0
Crimes Against Property				
Arson	0	0	0	0
Bribery	0	0	0	0
Burglary	79	12	12	3
Counterfeiting/Forgery	11	6	5	0
Destruction/Damage/Vandalism	62	25	8	1
Embezzlement	0	0	0	0
Extortion/Blackmail	0	0	0	0
Fraud - False Pretenses	11	5	1	0
Fraud - Credit Card/ATM	6	2	2	0
Fraud - Impersonation	0	0	0	0
Fraud - Welfare	0	0	0	0
Fraud - Wire	0	0	0	0
Motor Vehicle Theft	20	10	5	1
Robbery	0	0	0	0
Stolen Property Offenses	3	2	2	0
Theft - Pocket-picking	0	0	0	0
Theft - Purse Snatching	0	0	0	0
Theft - Shoplifting	1	1	1	0
Theft From Building	18	5	2	0
Theft From Coin Machine	0	0	0	0
Theft From Motor Vehicle	11	6	6	0
Theft of Motor Vehicle Parts	16	2	1	0
Theft - All Other Larceny	42	3	1	0
Crimes Against Society				
Drug/Narcotic Violations	24	22	21	1
Drug/Narcotic Equipment Violations	19	18	5	0
Gambling - Betting/Wagering	0	0	0	0
Gambling - Operating/Promoting	0	0	0	0
Gambling - Equipment Violations	0	0	0	0
Gambling - Sports Tampering	0	0	0	0
Pornography/Obscene Material	0	0	0	0
Prostitution	0	0	0	0
Prostitution Assisting/Promoting	0	0	0	0
Weapon Law Violations	9	8	3	0
Total Group A Offenses	575	322	237	14



Knox County Sheriff's Department - 2008

2007 Population Estimate	N/A
Offense Overview	
Offense Total	10,611
Number Cleared	3,923
Percent Cleared	36.97 %
Group A Crimes per 100,000 population	N/A
Arrest Overview	
Total Arrests	7,444
Adult Arrests	6,803
Juvenile Arrests	641
Unknown Age	0
Arrests per 100,000 population	N/A
Average number offenses/incident	1.10

Domestic Violence Victims		
Offense	Reported	Cleared
Murder	2	2
Aggravated Assault	157	138
Simple Assault	1,215	997
Intimidation	210	162
Stalking	6	3
Forcible Rape	5	3
Forcible Sodomy	4	2
Sexual Assault W/Object	5	1
Forcible Fondling	13	2
Incest	1	1
Statutory Rape	1	0
Kidnaping/Abduction	1	1
Total	1,620	1,312

TIBRS Group B Arrests		
Offense	Adult	Juvenile
Bad Checks	425	0
Curfew/Vagrancy	0	0
Disorderly Conduct	36	21
DUI	397	2
Drunkenness	309	1
Family-Non Violent	41	0
Liquor Law Violations	88	48
Peeping Tom	0	0
Runaway	0	64
Trespass	15	4
All Other Offenses	3,870	150
Total Group B	5,181	290

	Offenses		Arrests	
TIBRS Group A Offenses	Reported	Cleared	Adult	Juvenile
Crimes Against Persons				
Murder	6	5	6	0
Negligent Manslaughter	1	1	1	0
Kidnaping/Abduction	3	2	1	0
Forcible Rape	23	15	5	1
Forcible Sodomy	5	3	0	1
Sexual Assault W/Object	10	2	0	2
Forcible Fondling	34	13	4	1
Incest	1	1	1	0
Statutory Rape	5	2	0	0
Aggravated Assault	413	312	126	20
Simple Assault	1,662	1,253	360	122
Intimidation	469	304	13	5
Stalking	16	8	2	0
Crimes Against Property				
Arson	30	9	6	3
Bribery	2	0	0	0
Burglary	1,718	264	153	32
Counterfeiting/Forgery	1,710	71	40	0
Destruction/Damage/Vandalism	1,017	156	48	23
Embezzlement	1,017	58	36	1
Extortion/Blackmail	0	0	0	0
Fraud - False Pretenses	169	80	24	0
Fraud - Credit Card/ATM	86	33	12	0
Fraud - Impersonation	68	26	6	0
Fraud - Welfare	0	0	0	0
Fraud - Wire	14	3	2	0
Motor Vehicle Theft	399	38	27	3
Robbery	117	44	37	9
Stolen Property Offenses	23	23	23	1
Theft - Pocket-picking	4	1	1	0
Theft - Purse Snatching	10	3	5	0
Theft - Shoplifting	278	156	160	20
Theft From Building	533	167	71	5
Theft From Coin Machine	13	3	5	0
Theft From Motor Vehicle	1,082	153	50 50	7
Theft of Motor Vehicle Parts	568	45	16	2
Theft - All Other Larceny	1,034	93	61	3
Crimes Against Society	1,004	33	01	3
Drug/Narcotic Violations	244	244	227	58
Drug/Narcotic Equipment Violations	293	293	75	11
Gambling - Betting/Wagering	293	293	73 1	0
		0		
Gambling - Operating/Promoting Gambling - Equipment Violations	0	1	0	0 0
_ · · ·		0		0
Gambling - Sports Tampering	0		0	
Pornography/Obscene Material	4	0	0	0
Prostitution	4	4	3	0
Prostitution Assisting/Promoting	1	1	1	0
Weapon Law Violations	33	33	13	21
Total Group A Offenses	10,611	3,923	1,622	351



Lake County Sheriff's Department - 2008

2007 Population Estimate	N/A
Offense Overview	
Offense Total	65
Number Cleared	32
Percent Cleared	49.23 %
Group A Crimes per 100,000 population	N/A
Arrest Overview	
Total Arrests	110
Adult Arrests	110
Juvenile Arrests	0
Unknown Age	0
Arrests per 100,000 population	N/A
Average number offenses/incident	1.02

Domestic Violence Victims		
Offense	Reported	Cleared
Murder	0	0
Aggravated Assault	0	0
Simple Assault	6	3
Intimidation	0	0
Stalking	0	0
Forcible Rape	0	0
Forcible Sodomy	0	0
Sexual Assault W/Object	0	0
Forcible Fondling	0	0
Incest	0	0
Statutory Rape	0	0
Kidnaping/Abduction	0	0
Total	6	3

TIBRS Group B Arrests		
Offense	Adult	Juvenile
Bad Checks	4	0
Curfew/Vagrancy	0	0
Disorderly Conduct	4	0
DUI	9	0
Drunkenness	5	0
Family-Non Violent	4	0
Liquor Law Violations	0	0
Peeping Tom	0	0
Runaway	0	0
Trespass	2	0
All Other Offenses	51	0
Total Group B	79	0

	Offenses		Arrests	
TIBRS Group A Offenses	Reported	Cleared	Adult	Juvenile
Crimes Against Persons				
Murder	0	0	0	0
Negligent Manslaughter	0	0	0	0
Kidnaping/Abduction	0	0	0	0
Forcible Rape	0	0	0	0
Forcible Sodomy	0	0	0	0
Sexual Assault W/Object	0	0	0	0
Forcible Fondling	0	0	0	0
Incest	0	0	0	0
Statutory Rape	0	0	0	0
Aggravated Assault	2	2	2	0
Simple Assault	10	6	6	0
Intimidation	0	0	0	0
Stalking	0	0	0	0
Crimes Against Property				
Arson	0	0	0	0
Bribery	0	0	0	0
Burglary	6	3	3	0
Counterfeiting/Forgery	3	3	3	0
Destruction/Damage/Vandalism	7	2	1	0
Embezzlement	0	0	0	0
Extortion/Blackmail	0	0	0	0
Fraud - False Pretenses	0	0	0	0
Fraud - Credit Card/ATM	0	0	0	0
Fraud - Impersonation		0	0	0
Fraud - Welfare	0	0	0	0
Fraud - Wire	0	0	0	0
Motor Vehicle Theft	3	1	1	0
Robbery	0	0	0	0
Stolen Property Offenses		0	0	0
Theft - Pocket-picking	0	0	0	0
Theft - Purse Snatching		0	0	0
Theft - Shoplifting	0	0	0	0
Theft From Building	7	0	0	0
Theft From Coin Machine	0	0	0	0
Theft From Motor Vehicle		0	0	0
Theft of Motor Vehicle Parts	6	4	4	0
Theft - All Other Larceny	15	6	6	0
Crimes Against Society	10	O	O	0
Drug/Narcotic Violations	5	4	4	0
"				0
Drug/Narcotic Equipment Violations	0	0	0	0
Gambling - Betting/Wagering	0	0	0	0
Gambling - Operating/Promoting	0	0	0	0
Gambling - Equipment Violations	0	0	0	0
Gambling - Sports Tampering	0	0	0	0
Pornography/Obscene Material	0	0	0	0
Prostitution	0	0	0	0
Prostitution Assisting/Promoting	0	0	0	0
Weapon Law Violations	1	1	1	0
Total Group A Offenses	65	32	31	0



Lauderdale County Sheriff's Department - 2008

2007 Population Estimate	N/A
Offense Overview	
Offense Total	748
Number Cleared	237
Percent Cleared	31.68 %
Group A Crimes per 100,000 population	N/A
Arrest Overview	
Total Arrests	1,102
Adult Arrests	1,096
Juvenile Arrests	6
Unknown Age	0
Arrests per 100,000 population	N/A
Average number offenses/incident	1.08

Domestic Violence Victims		
Offense	Reported	Cleared
Murder	0	0
Aggravated Assault	16	11
Simple Assault	82	59
Intimidation	29	5
Stalking	0	O
Forcible Rape	1	O
Forcible Sodomy	1	C
Sexual Assault W/Object	0	O
Forcible Fondling	5	4
Incest	0	O
Statutory Rape	1	1
Kidnaping/Abduction	0	O
Total	135	80

TIBRS Group B Arrests		
Offense	Adult	Juvenile
Bad Checks	284	0
Curfew/Vagrancy	0	0
Disorderly Conduct	6	0
DUI	23	0
Drunkenness	4	0
Family-Non Violent	1	0
Liquor Law Violations	5	0
Peeping Tom	0	0
Runaway	0	0
Trespass	13	0
All Other Offenses	544	0
Total Group B	880	0

	Offenses		Arrests	
TIBRS Group A Offenses	Reported	Cleared	Adult	Juvenile
Crimes Against Persons				
Murder	1	0	0	0
Negligent Manslaughter	0	0	0	0
Kidnaping/Abduction	0	0	0	0
Forcible Rape	4	1	1	0
Forcible Sodomy	1	0	0	0
Sexual Assault W/Object	0	0	0	0
Forcible Fondling	6	4	2	1
Incest	0	0	0	0
Statutory Rape	1	1	1	0
Aggravated Assault	56	33	34	1
Simple Assault	124	79	72	0
Intimidation	74	9	8	0
Stalking	0	0	0	0
Crimes Against Property				
Arson	0	0	0	0
Bribery	0	0	0	0
Burglary	94	9	10	0
Counterfeiting/Forgery	5	3	3	0
Destruction/Damage/Vandalism	131	19	18	0
Embezzlement	0	0	0	0
Extortion/Blackmail	0	0	0	0
Fraud - False Pretenses	4	2	1	0
Fraud - Credit Card/ATM	1	0	0	0
Fraud - Impersonation	8	3	3	0
Fraud - Welfare	0	0	0	0
Fraud - Wire	0	0	0	0
Motor Vehicle Theft	36	8	5	2
Robbery	2	0	0	0
Stolen Property Offenses	0	0	0	0
Theft - Pocket-picking	1	1	1	0
Theft - Purse Snatching			0	0
Theft - Shoplifting	0	0	0	0
Theft From Building	24	5	3	0
Theft From Coin Machine	0	0	0	0
Theft From Motor Vehicle	17	2	1	0
Theft of Motor Vehicle Parts	26	3	5	1
Theft - All Other Larceny	87	10	11	0
Crimes Against Society	01	10	• •	O O
Drug/Narcotic Violations	36	36	34	1
Drug/Narcotic Equipment Violations	4	4	1	0
Gambling - Betting/Wagering	0	0	0	0
	1	1	1	
Gambling - Operating/Promoting Gambling - Equipment Violations	1	1	0	0
Gambling - Equipment Violations Gambling - Sports Tampering	0	0	0	0
Pornography/Obscene Material Prostitution	0	0	0	0
	0	0	-	0
Prostitution Assisting/Promoting	0	3	0	0
Weapon Law Violations	3			0
Total Group A Offenses	748	237	216	6



Lawrence County Sheriff's Department - 2008

2007 Population Estimate	N/A
Offense Overview	
Offense Total	2,065
Number Cleared	702
Percent Cleared	34.00 %
Group A Crimes per 100,000 population	N/A
Arrest Overview	
Total Arrests	1,880
Adult Arrests	1,786
Juvenile Arrests	94
Unknown Age	0
Arrests per 100,000 population	N/A
Average number offenses/incident	1.31

Domestic Violence Victims		
Offense	Reported	Cleared
Murder	2	2
Aggravated Assault	37	26
Simple Assault	207	123
Intimidation	103	16
Stalking	1	0
Forcible Rape	6	3
Forcible Sodomy	0	0
Sexual Assault W/Object	1	0
Forcible Fondling	4	0
Incest	1	1
Statutory Rape	3	3
Kidnaping/Abduction	1	0
Total	366	174

TIBRS Group B Arrests		
Offense	Adult	Juvenile
Bad Checks	263	1
Curfew/Vagrancy	0	0
Disorderly Conduct	10	8
DUI	37	0
Drunkenness	31	10
Family-Non Violent	63	0
Liquor Law Violations	0	0
Peeping Tom	0	0
Runaway	0	0
Trespass	2	3
All Other Offenses	873	2
Total Group B	1,279	24

	Offenses		Arrests	
TIBRS Group A Offenses	Reported	Cleared	Adult	Juvenile
Crimes Against Persons				
Murder	2	2	1	1
Negligent Manslaughter	0	0	0	0
Kidnaping/Abduction	2	0	0	0
Forcible Rape	10	3	4	1
Forcible Sodomy	0	0	0	0
Sexual Assault W/Object	1	0	0	0
Forcible Fondling	8	2	1	1
Incest	1	1	0	0
Statutory Rape	4	3	2	0
Aggravated Assault	74	42	28	3
Simple Assault	276	148	112	18
Intimidation	256	40	28	7
Stalking	5	3	1	0
Crimes Against Property		O		O
Arson	12	2	3	0
				0
Bribery	0	0	0	0
Burglary	241	33	33	7
Counterfeiting/Forgery	12	6	6	1
Destruction/Damage/Vandalism	414	83	25	7
Embezzlement	1	1	1	0
Extortion/Blackmail	1	0	0	0
Fraud - False Pretenses	8	3	1	0
Fraud - Credit Card/ATM	22	4	2	0
Fraud - Impersonation	11	1	1	0
Fraud - Welfare	0	0	0	0
Fraud - Wire	8	0	0	0
Motor Vehicle Theft	66	11	5	0
Robbery	4	1	3	0
Stolen Property Offenses	1	1	1	0
Theft - Pocket-picking	0	0	0	0
Theft - Purse Snatching	0	0	0	0
Theft - Shoplifting	0	0	0	0
Theft From Building	85	25	16	8
Theft From Coin Machine	0	0	0	0
Theft From Motor Vehicle	48	5	4	0
Theft of Motor Vehicle Parts	35	4	3	0
Theft - All Other Larceny	161	18	21	1
Crimes Against Society				
Drug/Narcotic Violations	191	165	196	12
Drug/Narcotic Equipment Violations	90	82	7	1
Gambling - Betting/Wagering	0	0	0	0
Gambling - Operating/Promoting	0	0	0	0
Gambling - Equipment Violations	0	0	0	0
Gambling - Sports Tampering	0	0	0	0
Pornography/Obscene Material	1	1	1	0
Prostitution	0	0	0	0
Prostitution Assisting/Promoting	0	0	0	0
Weapon Law Violations	14	12	1	2
Total Group A Offenses	2,065	702	507	70



Lewis County Sheriff's Department - 2008

2007 Population Estimate	N/A
Offense Overview	
Offense Total	387
Number Cleared	124
Percent Cleared	32.04 %
Group A Crimes per 100,000 population	N/A
Arrest Overview	
Total Arrests	423
Adult Arrests	420
Juvenile Arrests	3
Unknown Age	0
Arrests per 100,000 population	N/A
Average number offenses/incident	1.12

Domestic Violence Victims		
Offense	Reported	Cleared
Murder	0	0
Aggravated Assault	13	10
Simple Assault	53	40
Intimidation	9	1
Stalking	0	0
Forcible Rape	1	1
Forcible Sodomy	0	0
Sexual Assault W/Object	0	0
Forcible Fondling	0	0
Incest	0	0
Statutory Rape	0	0
Kidnaping/Abduction	0	0
Total	76	52

TIBRS Group B Arrests		
Offense	Adult	Juvenile
Bad Checks	48	0
Curfew/Vagrancy	0	0
Disorderly Conduct	0	0
DUI	15	0
Drunkenness	6	0
Family-Non Violent	0	0
Liquor Law Violations	0	0
Peeping Tom	0	0
Runaway	0	0
Trespass	11	0
All Other Offenses	244	0
Total Group B	324	0

	Offenses		Arrests	
TIBRS Group A Offenses	Reported	Cleared	Adult	Juvenile
Crimes Against Persons				
Murder	0	0	0	0
Negligent Manslaughter	0	0	0	0
Kidnaping/Abduction	0	0	0	0
Forcible Rape	3	2	3	1
Forcible Sodomy	0	0	0	0
Sexual Assault W/Object	0	0	0	0
Forcible Fondling	2	2	1	0
Incest	0	0	0	0
Statutory Rape	0	0	0	0
Aggravated Assault	32	26	19	0
Simple Assault	86	54	46	0
Intimidation	20	3	2	0
Stalking	0	0	0	0
Crimes Against Property				
Arson	3	1	0	0
Bribery	0	0	0	0
Burglary	65	6	5	2
Counterfeiting/Forgery	4	0	0	0
Destruction/Damage/Vandalism	36	4	2	0
Embezzlement	0	0	0	0
Extortion/Blackmail	0	0	0	0
Fraud - False Pretenses	5	0	0	0
Fraud - Credit Card/ATM	3	1	0	0
Fraud - Impersonation	2	2	0	0
Fraud - Welfare	0	0	0	0
Fraud - Wire		0	0	0
Motor Vehicle Theft	10	2	2	0
Robbery	1	0	0	0
Stolen Property Offenses	2	0	0	0
Theft - Pocket-picking	0	0	0	0
Theft - Purse Snatching		0	0	0
Theft - Shoplifting		1	1	0
Theft From Building	25	3	2	0
Theft From Coin Machine	0	0	0	0
Theft From Motor Vehicle	11	0	0	0
Theft of Motor Vehicle Parts	14	1	0	0
Theft - All Other Larceny	48	8	5	0
Crimes Against Society	40	8	3	U
		4	A	0
Drug/Narcotic Violations	6	4	4	0
Drug/Narcotic Equipment Violations	5	4	4	0
Gambling - Betting/Wagering	0	0	0	
Gambling - Operating/Promoting	0	0	0	0
Gambling - Equipment Violations	0	0	0	0
Gambling - Sports Tampering	0	0	0	0
Pornography/Obscene Material	0	0	0	0
Prostitution	0	0	0	0
Prostitution Assisting/Promoting	0	0	0	0
Weapon Law Violations	2	0	0	0
Total Group A Offenses	387	124	96	3



Lincoln County Sheriff's Department - 2008

2007 Population Estimate	N/A
Offense Overview	
Offense Total	1,329
Number Cleared	421
Percent Cleared	31.68 %
Group A Crimes per 100,000 population	N/A
Arrest Overview	
Total Arrests	935
Adult Arrests	888
Juvenile Arrests	47
Unknown Age	0
Arrests per 100,000 population	N/A
Average number offenses/incident	1.20

Domestic Violence Victims		
Offense	Reported	Cleared
Murder	1	1
Aggravated Assault	56	33
Simple Assault	189	67
Intimidation	39	2
Stalking	0	0
Forcible Rape	0	0
Forcible Sodomy	0	0
Sexual Assault W/Object	0	0
Forcible Fondling	0	0
Incest	1	1
Statutory Rape	0	0
Kidnaping/Abduction	3	1
Total	289	105

TIBRS Group B Arrests		
Offense	Adult	Juvenile
Bad Checks	60	0
Curfew/Vagrancy	0	5
Disorderly Conduct	16	0
DUI	46	1
Drunkenness	62	2
Family-Non Violent	4	0
Liquor Law Violations	21	3
Peeping Tom	0	0
Runaway	0	7
Trespass	8	0
All Other Offenses	392	4
Total Group B	609	22

	Offenses		Arrests	
TIBRS Group A Offenses	Reported	Cleared	Adult	Juvenile
Crimes Against Persons				
Murder	1	1	1	0
Negligent Manslaughter	0	0	0	0
Kidnaping/Abduction	3	1	1	0
Forcible Rape	0	0	0	0
Forcible Sodomy	0	0	0	0
Sexual Assault W/Object	0	0	0	0
Forcible Fondling	2	1	1	0
Incest	1	1	1	0
Statutory Rape	0	0	0	0
Aggravated Assault	108	54	40	4
Simple Assault	232	82	65	8
Intimidation	119	8	5	2
Stalking	0	0	0	0
Crimes Against Property				
Arson	2	2	2	0
Bribery	0	0	0	0
Burglary	215	24	30	1
Counterfeiting/Forgery	44	41	13	0
Destruction/Damage/Vandalism	116	16	12	0
Embezzlement	0	0	0	0
Extortion/Blackmail	0	0	0	0
Fraud - False Pretenses	54	41	1	0
Fraud - Credit Card/ATM	34	1	0	1
Fraud - Impersonation	11	1	1	0
Fraud - Welfare	0	0	0	0
Fraud - Wire	0	0	0	0
Motor Vehicle Theft	25	5	3	0
Robbery	23	0	0	0
1 '	5	4	3	2
Stolen Property Offenses That: Pocket picking	1		0	0
Theft - Pocket-picking Theft - Purse Snatching	0	0	0	0
	3	1	1	
Theft - Shoplifting				0
Theft From Building	56	6	6	1
Theft From Coin Machine Theft From Motor Vehicle	4	0	0	0
	35	2	3	0
Theft of Motor Vehicle Parts	32	2	2	0
Theft - All Other Larceny	120	10	10	1
Crimes Against Society				
Drug/Narcotic Violations	82	72	71	5
Drug/Narcotic Equipment Violations	44	38	5	0
Gambling - Betting/Wagering	0	0	0	0
Gambling - Operating/Promoting	0	0	0	0
Gambling - Equipment Violations	0	0	0	0
Gambling - Sports Tampering	0	0	0	0
Pornography/Obscene Material	0	0	0	0
Prostitution	0	0	0	0
Prostitution Assisting/Promoting	0	0	0	0
Weapon Law Violations	9	7	2	0
Total Group A Offenses	1,329	421	279	25



Loudon County Sheriff's Department - 2008

2007 Population Estimate	N/A
Offense Overview	
Offense Total	1,546
Number Cleared	462
Percent Cleared	29.88 %
Group A Crimes per 100,000 population	N/A
Arrest Overview	
Total Arrests	1,389
Adult Arrests	1,203
Juvenile Arrests	186
Unknown Age	0
Arrests per 100,000 population	N/A
Average number offenses/incident	1.09

Domestic Violence Victims		
Offense	Reported	Cleared
Murder	1	1
Aggravated Assault	30	25
Simple Assault	128	62
Intimidation	53	14
Stalking	0	0
Forcible Rape	1	0
Forcible Sodomy	0	0
Sexual Assault W/Object	0	0
Forcible Fondling	1	0
Incest	1	1
Statutory Rape	2	1
Kidnaping/Abduction	0	0
Total	217	104

TIBRS Group B Arrests		
Offense	Adult	Juvenile
Bad Checks	22	0
Curfew/Vagrancy	1	2
Disorderly Conduct	2	1
DUI	135	0
Drunkenness	67	1
Family-Non Violent	46	0
Liquor Law Violations	43	21
Peeping Tom	0	0
Runaway	0	11
Trespass	6	3
All Other Offenses	541	64
Total Group B	863	103

	Offenses		Arrests	
TIBRS Group A Offenses	Reported	Cleared	Adult	Juvenile
Crimes Against Persons				
Murder	1	1	1	0
Negligent Manslaughter	0	0	0	0
Kidnaping/Abduction	3	2	0	0
Forcible Rape	1	0	0	0
Forcible Sodomy	0	0	0	0
Sexual Assault W/Object	0	0	0	0
Forcible Fondling	7	1	1	0
Incest	1	1	1	0
Statutory Rape	3	2	2	0
Aggravated Assault	62	43	29	6
Simple Assault	191	81	63	13
Intimidation	162	25	12	11
Stalking	5	2	2	0
Crimes Against Property				
Arson	6	2	3	0
Bribery	0	0	0	0
Burglary	167	15	16	6
Counterfeiting/Forgery	10	1	1	
Destruction/Damage/Vandalism	221	26	8	18
Embezzlement	5	1	1	0
Extortion/Blackmail	0	0	0	
Fraud - False Pretenses	8	1	1	0
Fraud - Paise Freienses	20	3	2	0
	_	5 5		
Fraud - Impersonation Fraud - Welfare	15 1	0	5 0	1
Fraud - Wire	'7	0	_	0
		_	0	0
Motor Vehicle Theft	46	10	8	1
Robbery	7	3	2	0
Stolen Property Offenses	9	7	4	0
Theft - Pocket-picking	0	0	0	0
Theft - Purse Snatching	1	0	0	0
Theft - Shoplifting	9	3	3	1
Theft From Building	126	19	13	6
Theft From Coin Machine	0	0	0	0
Theft of Mater Vehicle	58	3	1	8
Theft of Motor Vehicle Parts	53	5	5	1
Theft - All Other Larceny	153	18	22	0
Crimes Against Society	444	440	400	^
Drug/Narcotic Violations	114	110	102	8
Drug/Narcotic Equipment Violations	61	60	23	3
Gambling - Betting/Wagering	0	0	0	0
Gambling - Operating/Promoting	0	0	0	0
Gambling - Equipment Violations	0	0	0	0
Gambling - Sports Tampering	0	0	0	0
Pornography/Obscene Material	1	1	1	0
Prostitution	0	0	0	0
Prostitution Assisting/Promoting	0	0	0	0
Weapon Law Violations	12	11	8	0
Total Group A Offenses	1,546	462	340	83



Macon County Sheriff's Department - 2008

2007 Population Estimate	N/A
Offense Overview	
Offense Total	263
Number Cleared	167
Percent Cleared	63.50 %
Group A Crimes per 100,000 population	N/A
Arrest Overview	
Total Arrests	873
Adult Arrests	768
Juvenile Arrests	105
Unknown Age	0
Arrests per 100,000 population	N/A
Average number offenses/incident	1.09

Domestic Violence Victims		
Offense	Reported	Cleared
Murder	0	0
Aggravated Assault	11	11
Simple Assault	26	23
Intimidation	4	3
Stalking	1	1
Forcible Rape	0	0
Forcible Sodomy	0	0
Sexual Assault W/Object	0	C
Forcible Fondling	0	0
Incest	0	0
Statutory Rape	0	0
Kidnaping/Abduction	0	0
Total	42	38

TIBRS Group B Arrests		
Offense	Adult	Juvenile
Bad Checks	85	0
Curfew/Vagrancy	0	0
Disorderly Conduct	8	2
DUI	32	0
Drunkenness	42	8
Family-Non Violent	17	0
Liquor Law Violations	0	0
Peeping Tom	0	0
Runaway	0	0
Trespass	9	0
All Other Offenses	417	73
Total Group B	610	83

	Offenses		Arrests	
TIBRS Group A Offenses	Reported	Cleared	Adult	Juvenile
Crimes Against Persons				
Murder	0	0	0	0
Negligent Manslaughter	0	0	0	0
Kidnaping/Abduction	0	0	0	0
Forcible Rape	2	2	2	0
Forcible Sodomy	0	0	0	0
Sexual Assault W/Object	0	0	0	0
Forcible Fondling	0	0	0	0
Incest	0	0	0	0
Statutory Rape	1	1	1	0
Aggravated Assault	21	21	20	1
Simple Assault	61	57	48	14
Intimidation	14	9	7	0
Stalking	2	2	2	0
Crimes Against Property	2	2	2	
Arson	1	0	0	0
Bribery				0
1 '	0	0	0	
Burglary	25	7	13	0
Counterfeiting/Forgery	3	3	2	0
Destruction/Damage/Vandalism	38	15	21	2
Embezzlement	0	0	0	0
Extortion/Blackmail	0	0	0	0
Fraud - False Pretenses	1	1	0	0
Fraud - Credit Card/ATM	0	0	0	0
Fraud - Impersonation	0	0	0	0
Fraud - Welfare	0	0	0	0
Fraud - Wire	0	0	0	0
Motor Vehicle Theft	8	3	4	0
Robbery	1	0	0	0
Stolen Property Offenses	0	0	0	0
Theft - Pocket-picking	3	2	2	0
Theft - Purse Snatching	0	0	0	0
Theft - Shoplifting	2	2	2	0
Theft From Building	0	0	0	0
Theft From Coin Machine	0	0	0	0
Theft From Motor Vehicle	4	1	1	0
Theft of Motor Vehicle Parts	3	2	3	0
Theft - All Other Larceny	47	15	15	1
Crimes Against Society				
Drug/Narcotic Violations	21	19	14	4
Drug/Narcotic Equipment Violations	4	4	0	0
Gambling - Betting/Wagering	0	0	0	0
Gambling - Operating/Promoting	0	0	0	0
Gambling - Equipment Violations	0	0	0	0
Gambling - Sports Tampering	0	0	0	0
Pornography/Obscene Material	0	0	0	0
Prostitution	0	0	0	0
Prostitution Assisting/Promoting	0	0	0	0
Weapon Law Violations	1	1	1	0
Total Group A Offenses	263	167	158	22



Data low for 08 - 12/08. Please check www.tncrimeonline.com for updated data.

Madison County Sheriff's Department - 2008

2007 Population Estimate	N/A
Offense Overview	
Offense Total	2,257
Number Cleared	706
Percent Cleared	31.28 %
Group A Crimes per 100,000 population	N/A
Arrest Overview	
Total Arrests	1,634
Adult Arrests	1,480
Juvenile Arrests	154
Unknown Age	0
Arrests per 100,000 population	N/A
Average number offenses/incident	1.15

Domestic Violence Victims		
Offense	Reported	Cleared
Murder	3	3
Aggravated Assault	51	38
Simple Assault	227	141
Intimidation	48	27
Stalking	1	1
Forcible Rape	2	1
Forcible Sodomy	2	1
Sexual Assault W/Object	0	0
Forcible Fondling	4	2
Incest	0	0
Statutory Rape	1	0
Kidnaping/Abduction	2	1
Total	341	215

TIBRS Group B Arrests		
Offense	Adult	Juvenile
Bad Checks	198	0
Curfew/Vagrancy	0	0
Disorderly Conduct	7	17
DUI	85	1
Drunkenness	50	4
Family-Non Violent	0	0
Liquor Law Violations	25	15
Peeping Tom	0	0
Runaway	0	9
Trespass	13	6
All Other Offenses	701	7
Total Group B	1,079	59

	Offenses		Arrests	
TIBRS Group A Offenses	Reported	Cleared	Adult	Juvenile
Crimes Against Persons				
Murder	3	3	2	0
Negligent Manslaughter	0	0	0	0
Kidnaping/Abduction	4	2	0	0
Forcible Rape	9	3	2	0
Forcible Sodomy	2	1	0	1
Sexual Assault W/Object	0	0	0	0
Forcible Fondling	14	4	1	0
Incest	0	0	0	0
Statutory Rape	2	1	0	0
Aggravated Assault	136	74	56	3
Simple Assault	421	239	112	47
Intimidation	156	58	9	1
Stalking	3	1	0	0
Crimes Against Property				
Arson	4	3	1	0
Bribery	0	0	0	0
Burglary	308	44	14	6
Counterfeiting/Forgery	15	8	5	0
Destruction/Damage/Vandalism	293	40	12	5
Embezzlement	293	1	0	0
Extortion/Blackmail	0	0	0	0
Fraud - False Pretenses	11	4	4	0
Fraud - Credit Card/ATM	27	2	0	0
	26	13	10	1
Fraud - Impersonation Fraud - Welfare	0	0	0	0
Fraud - Wire	1	0	0	
			_	0
Motor Vehicle Theft	103 11	14	8	6
Robbery Stolen Bronerty Offenses		2	3	3
Stolen Property Offenses	3	3	6	0
Theft - Pocket-picking	0	0	0	0
Theft - Purse Snatching	0	0	0	0
Theft - Shoplifting	5	1	1	0
Theft From Building	85	20	10	0
Theft From Coin Machine	1	0	0	0
Theft From Motor Vehicle	91	8	3	5
Theft of Motor Vehicle Parts	90	3	5	0
Theft - All Other Larceny	275	14	33	6
Crimes Against Society				
Drug/Narcotic Violations	93	84	85	7
Drug/Narcotic Equipment Violations	36	35	7	0
Gambling - Betting/Wagering	0	0	0	0
Gambling - Operating/Promoting	0	0	0	0
Gambling - Equipment Violations	3	0	0	0
Gambling - Sports Tampering	0	0	0	0
Pornography/Obscene Material	0	0	1	0
Prostitution	0	0	0	0
Prostitution Assisting/Promoting	0	0	0	0
Weapon Law Violations	24	21	11	4
Total Group A Offenses	2,257	706	401	95



Marion County Sheriff's Department - 2008

2007 Population Estimate	N/A
Offense Overview	
Offense Total	750
Number Cleared	251
Percent Cleared	33.47 %
Group A Crimes per 100,000 population	N/A
Arrest Overview	
Total Arrests	971
Adult Arrests	964
Juvenile Arrests	7
Unknown Age	0
Arrests per 100,000 population	N/A
Average number offenses/incident	1.07

Domestic Violence Victims		
Offense	Reported	Cleared
Murder	0	0
Aggravated Assault	20	13
Simple Assault	67	42
Intimidation	20	3
Stalking	1	0
Forcible Rape	1	1
Forcible Sodomy	0	0
Sexual Assault W/Object	0	0
Forcible Fondling	3	0
Incest	0	0
Statutory Rape	0	0
Kidnaping/Abduction	2	2
Total	114	61

TIBRS Group B Arrests		
Offense	Adult	Juvenile
Bad Checks	24	0
Curfew/Vagrancy	0	0
Disorderly Conduct	41	0
DUI	68	0
Drunkenness	90	1
Family-Non Violent	3	0
Liquor Law Violations	31	0
Peeping Tom	0	0
Runaway	0	0
Trespass	9	0
All Other Offenses	453	2
Total Group B	719	3

	Offer	nses	Arrests		
TIBRS Group A Offenses	Reported	Cleared	Adult	Juvenile	
Crimes Against Persons					
Murder	0	0	0	0	
Negligent Manslaughter	0	0	0	0	
Kidnaping/Abduction	2	2	2	0	
Forcible Rape	2	2	2	0	
Forcible Sodomy	1	1	1	0	
Sexual Assault W/Object	0	0	0	0	
Forcible Fondling	4	1	1	o	
Incest	0	0	0	0	
Statutory Rape	0	0	0	0	
Aggravated Assault	47	23	22	0	
Simple Assault	120	66	62	1	
Intimidation	76	12	11	0	
Stalking	3	2	2	l o	
Crimes Against Property					
Arson	3	1	1	0	
Bribery	0	0	0		
Burglary	82	6	7	1	
Counterfeiting/Forgery	3	3	3	0	
Destruction/Damage/Vandalism	93	10	12		
Embezzlement	1	10	1		
Extortion/Blackmail	0	0	0		
Fraud - False Pretenses		_	_	1	
Fraud - Faise Pretenses Fraud - Credit Card/ATM	7	2 19	0	0	
	24	-	19	0	
Fraud - Impersonation Fraud - Welfare	4	2	1	0	
	0	0	0	0	
Fraud - Wire	0	0	0	0	
Motor Vehicle Theft	41	8	6	0	
Robbery	5	2	3	0	
Stolen Property Offenses	0	0	0	0	
Theft - Pocket-picking	0	0	0	0	
Theft - Purse Snatching	0	0	0	0	
Theft - Shoplifting	2	0	0	1	
Theft From Building	32	7	8	0	
Theft From Coin Machine	0	0	0	0	
Theft From Motor Vehicle	36	2	3	0	
Theft of Motor Vehicle Parts	13	2	2	2	
Theft - All Other Larceny	78	9	11	0	
Crimes Against Society					
Drug/Narcotic Violations	50	49	55	0	
Drug/Narcotic Equipment Violations	14	13	4	0	
Gambling - Betting/Wagering	0	0	0	0	
Gambling - Operating/Promoting	0	0	0	0	
Gambling - Equipment Violations	0	0	0	0	
Gambling - Sports Tampering	0	0	0	0	
Pornography/Obscene Material	1	0	0	0	
Prostitution	2	2	2	0	
Prostitution Assisting/Promoting	0	0	0	0	
Weapon Law Violations	4	4	4	0	
Total Group A Offenses	750	251	245	4	



Marshall County Sheriff's Department - 2008

2007 Population Estimate	N/A
Offense Overview	
Offense Total	500
Number Cleared	184
Percent Cleared	36.80 %
Group A Crimes per 100,000 population	N/A
Arrest Overview	
Total Arrests	647
Adult Arrests	628
Juvenile Arrests	19
Unknown Age	0
Arrests per 100,000 population	N/A
Average number offenses/incident	1.11

Domestic Violence Victims		
Offense	Reported	Cleared
Murder	0	0
Aggravated Assault	25	23
Simple Assault	72	37
Intimidation	22	3
Stalking	1	0
Forcible Rape	0	0
Forcible Sodomy	0	0
Sexual Assault W/Object	0	0
Forcible Fondling	0	0
Incest	0	0
Statutory Rape	1	1
Kidnaping/Abduction	0	0
Total	121	64

TIBRS Group B Arrests		
Offense	Adult	Juvenile
Bad Checks	77	1
Curfew/Vagrancy	0	0
Disorderly Conduct	3	0
DUI	33	1
Drunkenness	23	2
Family-Non Violent	37	0
Liquor Law Violations	15	3
Peeping Tom	0	0
Runaway	0	2
Trespass	4	0
All Other Offenses	285	0
Total Group B	477	9

	Offenses		Arrests	
TIBRS Group A Offenses	Reported	Cleared	Adult	Juvenile
Crimes Against Persons				
Murder	0	0	0	0
Negligent Manslaughter	0	0	0	0
Kidnaping/Abduction	0	0	0	0
Forcible Rape	0	0	0	0
Forcible Sodomy	0	0	0	0
Sexual Assault W/Object	0	0	0	0
Forcible Fondling	1	1	1	0
Incest	0	0	0	0
Statutory Rape	2	1	1	0
Aggravated Assault	48	41	31	3
Simple Assault	108	54	45	1
Intimidation	49	6	5	0
Stalking	1	0	0	0
Crimes Against Property	'	0	O	O O
Arson	0	0	0	0
	0	0	0	0
Bribery				
Burglary	52	3	4	0
Counterfeiting/Forgery	5	1	1	0
Destruction/Damage/Vandalism	31	10	7	0
Embezzlement	0	0	0	0
Extortion/Blackmail	0	0	0	0
Fraud - False Pretenses	10	4	5	0
Fraud - Credit Card/ATM	2	1	2	0
Fraud - Impersonation	2	0	0	0
Fraud - Welfare	0	0	0	0
Fraud - Wire	0	0	0	0
Motor Vehicle Theft	17	3	3	0
Robbery	0	0	0	0
Stolen Property Offenses	0	0	0	0
Theft - Pocket-picking	0	0	0	0
Theft - Purse Snatching	0	0	0	0
Theft - Shoplifting	1	0	0	0
Theft From Building	13	0	0	0
Theft From Coin Machine	0	0	0	0
Theft From Motor Vehicle	29	3	3	0
Theft of Motor Vehicle Parts	8	0	0	0
Theft - All Other Larceny	73	12	15	0
Crimes Against Society				
Drug/Narcotic Violations	27	23	19	3
Drug/Narcotic Equipment Violations	10	10	2	0
Gambling - Betting/Wagering	0	0	0	0
Gambling - Operating/Promoting	0	0	0	0
Gambling - Equipment Violations	0	0	0	0
Gambling - Sports Tampering	0	0	0	0
Pornography/Obscene Material	4	4	4	0
Prostitution	0	0	0	0
Prostitution Assisting/Promoting	0	0	0	0
Weapon Law Violations	7	7	3	3
Total Group A Offenses	500	184	151	10



Maury County Sheriff's Department - 2008

2007 Population Estimate	N/A
Offense Overview	
Offense Total	2,800
Number Cleared	1,266
Percent Cleared	45.21 %
Group A Crimes per 100,000 population	N/A
Arrest Overview	
Total Arrests	3,365
Adult Arrests	3,086
Juvenile Arrests	279
Unknown Age	0
Arrests per 100,000 population	N/A
Average number offenses/incident	1.16

Domestic Violence Victims		
Offense	Reported	Cleared
Murder	0	0
Aggravated Assault	66	63
Simple Assault	307	213
Intimidation	38	17
Stalking	0	0
Forcible Rape	3	1
Forcible Sodomy	0	0
Sexual Assault W/Object	1	0
Forcible Fondling	6	1
Incest	1	0
Statutory Rape	3	1
Kidnaping/Abduction	9	4
Total	434	300

TIBRS Group B Arrests		
Offense	Adult	Juvenile
Bad Checks	108	0
Curfew/Vagrancy	0	3
Disorderly Conduct	48	22
DUI	110	0
Drunkenness	157	1
Family-Non Violent	233	0
Liquor Law Violations	69	6
Peeping Tom	0	0
Runaway	0	21
Trespass	15	0
All Other Offenses	1,404	51
Total Group B	2,144	104

	Offenses		Arrests	
TIBRS Group A Offenses	Reported	Cleared	Adult	Juvenile
Crimes Against Persons				
Murder	0	0	0	0
Negligent Manslaughter	1	1	1	0
Kidnaping/Abduction	12	5	5	0
Forcible Rape	11	2	2	0
Forcible Sodomy	1	0	0	0
Sexual Assault W/Object	1	0	0	0
Forcible Fondling	31	4	4	0
Incest	1	0	0	0
Statutory Rape	9	2	2	0
Aggravated Assault	121	98	73	6
Simple Assault	541	356	229	99
Intimidation	87	23	21	1
Stalking	8	1	1	0
Crimes Against Property				
Arson	8	1	1	0
Bribery	0	0	0	0
Burglary	249	34	36	6
Counterfeiting/Forgery	38	27	26	1
Destruction/Damage/Vandalism	345	45	24	6
Embezzlement	8	5	4	0
Extortion/Blackmail	0	0	0	0
Fraud - False Pretenses	34	7	7	1
Fraud - Credit Card/ATM	43	4	2	0
Fraud - Impersonation	52	25	21	2
Fraud - Welfare	0	0	0	0
Fraud - Wire	0	0	0	0
Motor Vehicle Theft	94	28	30	1
Robbery	11	5	6	1
Stolen Property Offenses	8	8	9	0
Theft - Pocket-picking	0	0	0	0
Theft - Purse Snatching	0	0	0	0
Theft - Shoplifting	4	1	1	0
Theft From Building	157	24	19	7
Theft From Coin Machine	0	0	0	0
Theft From Motor Vehicle	89	13	18	0
Theft of Motor Vehicle Parts	79	9	15	0
Theft - All Other Larceny	231	31	28	3
Crimes Against Society	231	31	20	3
	225	242	207	25
Drug/Narcotic Violations	325	313	297	35
Drug/Narcotic Equipment Violations	139	135	32	1
Gambling - Betting/Wagering	0	0	0	0
Gambling - Operating/Promoting	0	0	0	0
Gambling - Equipment Violations	0	0	0	0
Gambling - Sports Tampering	0	0	0	0
Pornography/Obscene Material	2	1	1	0
Prostitution	0	0	0	0
Prostitution Assisting/Promoting	0	0	0	0
Weapon Law Violations	60	58	27	5
Total Group A Offenses	2,800	1,266	942	175



McMinn County Sheriff's Department - 2008

2007 Population Estimate	N/A
Offense Overview	
Offense Total	2,413
Number Cleared	575
Percent Cleared	23.83 %
Group A Crimes per 100,000 population	N/A
Arrest Overview	
Total Arrests	1,897
Adult Arrests	1,718
Juvenile Arrests	179
Unknown Age	0
Arrests per 100,000 population	N/A
Average number offenses/incident	1.09

Domestic Violence Victims		
Offense	Reported	Cleared
Murder	0	0
Aggravated Assault	35	27
Simple Assault	224	54
Intimidation	134	4
Stalking	6	1
Forcible Rape	2	1
Forcible Sodomy	0	0
Sexual Assault W/Object	0	0
Forcible Fondling	2	1
Incest	0	0
Statutory Rape	0	0
Kidnaping/Abduction	3	3
Total	406	91

TIBRS Group B Arrests		
Offense	Adult	Juvenile
Bad Checks	81	1
Curfew/Vagrancy	0	3
Disorderly Conduct	7	24
DUI	76	1
Drunkenness	22	0
Family-Non Violent	28	0
Liquor Law Violations	5	2
Peeping Tom	0	0
Runaway	0	6
Trespass	11	0
All Other Offenses	1,037	90
Total Group B	1,267	127

	Offenses		Arrests	
TIBRS Group A Offenses	Reported	Cleared	Adult	Juvenile
Crimes Against Persons				
Murder	0	0	0	0
Negligent Manslaughter	0	0	0	0
Kidnaping/Abduction	3	3	2	0
Forcible Rape	4	2	1	1
Forcible Sodomy	0	0	0	0
Sexual Assault W/Object	0	0	0	0
Forcible Fondling	9	3	2	1
Incest	0	0	0	0
Statutory Rape	4	0	0	0
Aggravated Assault	90	47	35	2
Simple Assault	368	100	92	4
Intimidation	344	18	16	0
Stalking	13	3	2	0
Crimes Against Property	10	3	2	0
Arson	6	3	3	0
Bribery				0
1 '	0 252	0	0	0
Burglary	_	25	27	12
Counterfeiting/Forgery	3	2	1	0
Destruction/Damage/Vandalism	377	37	20	1
Embezzlement	2	1	1	0
Extortion/Blackmail	0	0	0	0
Fraud - False Pretenses	26	1	1	0
Fraud - Credit Card/ATM	16	2	2	0
Fraud - Impersonation	16	6	4	1
Fraud - Welfare	0	0	0	0
Fraud - Wire	0	0	0	0
Motor Vehicle Theft	80	19	14	4
Robbery	5	2	3	0
Stolen Property Offenses	3	1	1	0
Theft - Pocket-picking	11	1	1	0
Theft - Purse Snatching	1	1	1	0
Theft - Shoplifting	13	3	3	0
Theft From Building	47	19	11	8
Theft From Coin Machine	0	0	0	0
Theft From Motor Vehicle	70	0	0	0
Theft of Motor Vehicle Parts	17	1	0	0
Theft - All Other Larceny	367	16	12	0
Crimes Against Society				
Drug/Narcotic Violations	156	154	157	15
Drug/Narcotic Equipment Violations	86	85	25	1
Gambling - Betting/Wagering	0	0	0	0
Gambling - Operating/Promoting	0	0	0	0
Gambling - Equipment Violations	0	0	0	0
Gambling - Sports Tampering	0	0	0	0
Pornography/Obscene Material	3	1	1	0
Prostitution	0	0	0	0
Prostitution Assisting/Promoting	o	0	0	0
Weapon Law Violations	21	19	13	2
Total Group A Offenses	2,413	575	451	52



McNairy County Sheriff's Department - 2008

2007 Population Estimate	N/A
Offense Overview	
Offense Total	700
Number Cleared	175
Percent Cleared	25.00 %
Group A Crimes per 100,000 population	N/A
Arrest Overview	
Total Arrests	573
Adult Arrests	560
Juvenile Arrests	13
Unknown Age	0
Arrests per 100,000 population	N/A
Average number offenses/incident	1.09

Domestic Violence Victims		
Offense	Reported	Cleared
Murder	0	0
Aggravated Assault	14	13
Simple Assault	67	44
Intimidation	4	0
Stalking	0	0
Forcible Rape	2	2
Forcible Sodomy	2	2
Sexual Assault W/Object	0	0
Forcible Fondling	0	0
Incest	0	0
Statutory Rape	0	0
Kidnaping/Abduction	0	0
Total	89	61

TIBRS Group B Arrests		
Offense	Adult	Juvenile
Bad Checks	59	0
Curfew/Vagrancy	0	0
Disorderly Conduct	4	2
DUI	26	0
Drunkenness	21	0
Family-Non Violent	0	0
Liquor Law Violations	1	0
Peeping Tom	0	0
Runaway	0	7
Trespass	3	0
All Other Offenses	298	0
Total Group B	412	9

	Offenses		Arrests	
TIBRS Group A Offenses	Reported	Cleared	Adult	Juvenile
Crimes Against Persons				
Murder	0	0	0	0
Negligent Manslaughter	0	0	0	0
Kidnaping/Abduction	0	0	0	0
Forcible Rape	4	3	1	0
Forcible Sodomy	3	2	0	1
Sexual Assault W/Object	0	0	0	0
Forcible Fondling	1	1	0	0
Incest	0	0	0	0
Statutory Rape	1	1	1	0
Aggravated Assault	36	28	24	2
Simple Assault	118	59	58	0
Intimidation	43	0	0	0
Stalking	1	0	0	0
Crimes Against Property				
Arson	4	0	0	0
Bribery	0	0	0	0
Burglary	128	17	16	0
Counterfeiting/Forgery	5	0	0	0
Destruction/Damage/Vandalism	114	17	12	0
Embezzlement	0	0	0	0
Extortion/Blackmail	0	0	0	0
Fraud - False Pretenses	7	2	2	0
Fraud - Credit Card/ATM	0	0	0	0
Fraud - Impersonation	4	0	0	0
Fraud - Welfare	0	0	0	0
Fraud - Wire	0	0	0	0
Motor Vehicle Theft	25	4	2	0
Robbery	1	1	0	0
Stolen Property Offenses	0	0	0	0
Theft - Pocket-picking	0	0	0	0
Theft - Purse Snatching		0	0	0
Theft - Shoplifting	0	0	0	0
Theft From Building	16	1	1	0
Theft From Coin Machine	0	0	0	0
Theft From Motor Vehicle	12	1	0	0
Theft of Motor Vehicle Parts	9	2	2	0
Theft - All Other Larceny	144	12	11	0
Crimes Against Society	1-1-1	12		Ü
Drug/Narcotic Violations	16	16	14	1
Drug/Narcotic Equipment Violations	6	6	4	0
Gambling - Betting/Wagering		0	0	0
	0	0	0	0
Gambling - Operating/Promoting Gambling - Equipment Violations	0	0	0	0
Gambling - Equipment Violations Gambling - Sports Tampering	0	0	0	0
		0		0
Pornography/Obscene Material Prostitution	0	0	0	0
	0		0	
Prostitution Assisting/Promoting Weapon Law Violations	0 2	0 2	0	0
		175	149	0
Total Group A Offenses	700	1/5	148	4



Meigs County Sheriff's Department - 2008

2007 Population Estimate	N/A
Offense Overview	
Offense Total	746
Number Cleared	206
Percent Cleared	27.61 %
Group A Crimes per 100,000 population	N/A
Arrest Overview	
Total Arrests	540
Adult Arrests	533
Juvenile Arrests	7
Unknown Age	0
Arrests per 100,000 population	N/A
Average number offenses/incident	1.15

Domestic Violence Victims		
Offense	Reported	Cleared
Murder	0	0
Aggravated Assault	16	12
Simple Assault	72	32
Intimidation	13	1
Stalking	1	0
Forcible Rape	2	2
Forcible Sodomy	1	1
Sexual Assault W/Object	0	0
Forcible Fondling	0	0
Incest	0	0
Statutory Rape	1	1
Kidnaping/Abduction	0	0
Total	106	49

TIBRS Group B Arrests		
Offense	Adult	Juvenile
Bad Checks	7	0
Curfew/Vagrancy	0	0
Disorderly Conduct	8	0
DUI	51	0
Drunkenness	30	1
Family-Non Violent	4	0
Liquor Law Violations	1	0
Peeping Tom	0	0
Runaway	0	0
Trespass	2	0
All Other Offenses	238	3
Total Group B	341	4

	Offenses		Arrests	
TIBRS Group A Offenses	Reported	Cleared	Adult	Juvenile
Crimes Against Persons				
Murder	0	0	0	0
Negligent Manslaughter	0	0	0	0
Kidnaping/Abduction	0	0	0	0
Forcible Rape	4	3	4	0
Forcible Sodomy	1	1	0	0
Sexual Assault W/Object	0	0	0	0
Forcible Fondling	0	0	0	0
Incest	0	0	0	0
Statutory Rape	2	1	0	0
Aggravated Assault	32	19	17	0
Simple Assault	135	52	46	0
Intimidation	63	10	5	0
Stalking	3	0	0	0
Crimes Against Property	Ü	O	Ü	Ü
Arson	9	3	5	0
Bribery	0	0	0	0
Burglary	90	10	12	0
Counterfeiting/Forgery	7	4	4	0
Destruction/Damage/Vandalism	100	16	11	2
Embezzlement	0	0	0	0
Extortion/Blackmail	0	0	0	0
Fraud - False Pretenses	1	0	0	0
Fraud - Credit Card/ATM	8	0	0	0
Fraud - Impersonation	4	3	2	0
Fraud - Welfare	0	0	0	0
Fraud - Wire	0	0	0	0
Motor Vehicle Theft	42	8	12	0
Robbery	1	0	0	0
Stolen Property Offenses	4	2	2	0
Theft - Pocket-picking	0	0	0	0
Theft - Purse Snatching	1	1	1	0
Theft - Shoplifting	1	1	0	0
Theft From Building	33	4	2	0
Theft From Coin Machine	1	1	2	0
Theft From Motor Vehicle	41	4	4	0
Theft of Motor Vehicle Parts	3	0	0	0
Theft - All Other Larceny	109	12	13	0
Crimes Against Society				
Drug/Narcotic Violations	29	29	44	1
Drug/Narcotic Equipment Violations	16	16	5	0
Gambling - Betting/Wagering	0	0	0	0
Gambling - Operating/Promoting	0	0	0	0
Gambling - Equipment Violations	0	0	0	0
Gambling - Sports Tampering	0	0	0	0
Pornography/Obscene Material	0	0	0	0
Prostitution	0	0	0	0
Prostitution Assisting/Promoting	0	0	0	0
Weapon Law Violations	6	6	1	0
Total Group A Offenses	746	206	192	3



Metro Hartsville/Trousdale County Sheriff's Dept. - 2008

2007 Population Estimate	N/A
Offense Overview	
Offense Total	525
Number Cleared	261
Percent Cleared	49.71 %
Group A Crimes per 100,000 population	N/A
Arrest Overview	
Total Arrests	1,110
Adult Arrests	1,033
Juvenile Arrests	77
Unknown Age	0
Arrests per 100,000 population	N/A
Average number offenses/incident	1.07

Domestic Violence Victims		
Offense	Reported	Cleared
Murder	0	0
Aggravated Assault	7	7
Simple Assault	45	44
Intimidation	7	6
Stalking	0	0
Forcible Rape	0	0
Forcible Sodomy	0	0
Sexual Assault W/Object	0	0
Forcible Fondling	0	0
Incest	0	0
Statutory Rape	0	0
Kidnaping/Abduction	0	0
Total	59	57

TIBRS Group B Arrests		
Offense	Adult	Juvenile
Bad Checks	263	0
Curfew/Vagrancy	1	7
Disorderly Conduct	8	12
DUI	85	1
Drunkenness	121	2
Family-Non Violent	18	2
Liquor Law Violations	29	4
Peeping Tom	0	0
Runaway	0	3
Trespass	6	1
All Other Offenses	304	19
Total Group B	835	51

	Offer	nses	Arre	ests
TIBRS Group A Offenses	Reported	Cleared	Adult	Juvenile
Crimes Against Persons				
Murder	0	0	0	0
Negligent Manslaughter	0	0	0	0
Kidnaping/Abduction	0	0	0	0
Forcible Rape	2	1	0	0
Forcible Sodomy	0	0	0	0
Sexual Assault W/Object	0	0	0	0
Forcible Fondling	3	0	0	0
Incest	0	0	0	0
Statutory Rape	2	2	3	0
Aggravated Assault	30	26	24	1
Simple Assault	75	64	43	7
Intimidation	39	27	25	2
	1	1	0	0
Stalking Crimes Against Property	 		0	
Arson	1	1	1	^
			•	0
Bribery	0	0	0	0
Burglary	53	9	8	4
Counterfeiting/Forgery	21	12	9	3
Destruction/Damage/Vandalism	38	12	10	0
Embezzlement	1	1	0	0
Extortion/Blackmail	0	0	0	0
Fraud - False Pretenses	13	9	6	0
Fraud - Credit Card/ATM	62	20	0	0
Fraud - Impersonation	6	1	1	0
Fraud - Welfare	1	1	0	0
Fraud - Wire	0	0	0	0
Motor Vehicle Theft	10	3	2	0
Robbery	3	2	4	0
Stolen Property Offenses	0	0	0	0
Theft - Pocket-picking	15	0	0	0
Theft - Purse Snatching	0	0	0	0
Theft - Shoplifting	9	8	8	2
Theft From Building	31	11	9	4
Theft From Coin Machine	1	0	0	0
Theft From Motor Vehicle	15	2	2	0
Theft of Motor Vehicle Parts	11	0	0	0
Theft - All Other Larceny	32	3	6	0
Crimes Against Society				
Drug/Narcotic Violations	35	32	30	2
Drug/Narcotic Equipment Violations	10	8	1	0
Gambling - Betting/Wagering	0	0	0	0
Gambling - Operating/Promoting	0	0	0	0
Gambling - Equipment Violations	0	0	0	0
Gambling - Sports Tampering	0	0	0	0
Pornography/Obscene Material	0	0	0	0
Prostitution	0	0	0	0
Prostitution Assisting/Promoting	0	0	0	0
Weapon Law Violations	5	5	6	1
Total Group A Offenses	525	261	198	26



Monroe County Sheriff's Department - 2008

2007 Population Estimate	N/A
Offense Overview	
Offense Total	1,387
Number Cleared	427
Percent Cleared	30.79 %
Group A Crimes per 100,000 population	N/A
Arrest Overview	
Total Arrests	695
Adult Arrests	660
Juvenile Arrests	35
Unknown Age	0
Arrests per 100,000 population	N/A
Average number offenses/incident	1.14

Domestic Violence Victims		
Offense	Reported	Cleared
Murder	0	0
Aggravated Assault	31	25
Simple Assault	143	67
Intimidation	34	8
Stalking	2	1
Forcible Rape	0	0
Forcible Sodomy	0	0
Sexual Assault W/Object	0	0
Forcible Fondling	0	0
Incest	0	0
Statutory Rape	0	0
Kidnaping/Abduction	0	0
Total	210	101

TIBRS Group B Arrests		
Offense	Adult	Juvenile
Bad Checks	13	0
Curfew/Vagrancy	0	0
Disorderly Conduct	15	0
DUI	41	0
Drunkenness	41	0
Family-Non Violent	7	1
Liquor Law Violations	8	6
Peeping Tom	0	0
Runaway	0	15
Trespass	21	0
All Other Offenses	232	0
Total Group B	378	22

	Offenses		Arrests	
TIBRS Group A Offenses	Reported	Cleared	Adult	Juvenile
Crimes Against Persons				
Murder	2	2	2	0
Negligent Manslaughter	0	0	0	0
Kidnaping/Abduction	0	0	0	0
Forcible Rape	0	0	0	0
Forcible Sodomy	0	0	0	0
Sexual Assault W/Object	0	0	0	0
Forcible Fondling	0	0	0	0
Incest	0	0	0	0
Statutory Rape	1	0	0	0
Aggravated Assault	100	70	43	1
Simple Assault	248	106	74	5
Intimidation	96	23	20	
Stalking	2	1	0	
Crimes Against Property		l	0	0
	4.0	_		
Arson	10	7	2	5
Bribery	0	0	0	0
Burglary	245	33	32	2
Counterfeiting/Forgery	4	2	2	0
Destruction/Damage/Vandalism	160	24	20	0
Embezzlement	0	0	0	0
Extortion/Blackmail	0	0	0	0
Fraud - False Pretenses	3	2	3	0
Fraud - Credit Card/ATM	0	0	0	0
Fraud - Impersonation	1	0	0	0
Fraud - Welfare	0	0	0	0
Fraud - Wire	0	0	0	0
Motor Vehicle Theft	67	15	7	0
Robbery	1	0	0	0
Stolen Property Offenses	3	2	2	0
Theft - Pocket-picking	1	0	0	0
Theft - Purse Snatching	0	0	0	0
Theft - Shoplifting	1	0	0	0
Theft From Building	76	14	9	0
Theft From Coin Machine	1	0	0	0
Theft From Motor Vehicle	57	5	4	0
Theft of Motor Vehicle Parts	32	1	0	0
Theft - All Other Larceny	165	14	13	0
Crimes Against Society				
Drug/Narcotic Violations	65	62	38	0
Drug/Narcotic Equipment Violations	33	31	5	0
Gambling - Betting/Wagering	0	0	0	0
Gambling - Operating/Promoting	0	0	0	0
Gambling - Operating/Promoting Gambling - Equipment Violations	0	0	0	0
_ · · ·		0		0
Gambling - Sports Tampering	0		0	
Pornography/Obscene Material	0	0	0	0
Prostitution	0	0	0	0
Prostitution Assisting/Promoting	0	0	0	0
Weapon Law Violations	13	13	6	0
Total Group A Offenses	1,387	427	282	13



Montgomery County Sheriff's Department - 2008

2007 Population Estimate	N/A
Offense Overview	
Offense Total	2,353
Number Cleared	812
Percent Cleared	34.51 %
Group A Crimes per 100,000 population	N/A
Arrest Overview	
Total Arrests	1,819
Adult Arrests	1,463
Juvenile Arrests	356
Unknown Age	0
Arrests per 100,000 population	N/A
Average number offenses/incident	1.17

Domestic Violence Victims		
Offense	Reported	Cleared
Murder	0	0
Aggravated Assault	58	47
Simple Assault	221	143
Intimidation	44	23
Stalking	0	0
Forcible Rape	2	0
Forcible Sodomy	0	0
Sexual Assault W/Object	0	0
Forcible Fondling	2	2
Incest	0	0
Statutory Rape	0	0
Kidnaping/Abduction	2	2
Total	329	217

TIBRS Group B Arrests		
Offense	Adult	Juvenile
Bad Checks	227	0
Curfew/Vagrancy	0	6
Disorderly Conduct	8	70
DUI	126	0
Drunkenness	28	1
Family-Non Violent	3	0
Liquor Law Violations	34	23
Peeping Tom	0	0
Runaway	0	0
Trespass	9	1
All Other Offenses	636	37
Total Group B	1,071	138

Crimes Against Persons		Offenses		Arrests	
Murder	TIBRS Group A Offenses	Reported	Cleared	Adult	Juvenile
Negligent Manslaughter	Crimes Against Persons				
Kidnaping/Abduction	Murder	0	0	0	0
Forcible Rape Forcible Sodomy Forcible Fondling Fon	Negligent Manslaughter	0	0	0	0
Forcible Rape Forcible Sodomy Forcible Fondling Fon	Kidnaping/Abduction	4	3	1	1
Forcible Sodomy Sexual Assault W/Object O Sexual Assault W/Object O Forcible Fondling 14 6 2 2 Incest O O O O O Statlutory Rape 1 1 1 1 1 1 1 0 0 0 0 0 0 0 0 0 0 0 0	Forcible Rape	14	3	3	0
Sexual Assault W/Object 0 0 0 0 Forcible Fondling 14 6 2 2 Incest 0 0 0 0 Statutory Rape 1 1 1 0 Aggravated Assault 133 99 57 6 Simple Assault 428 265 160 50 Intimidation 166 46 9 4 Stalking 6 0 0 0 Crimes Against Property 2 4 46 9 4 Arson 5 1 0 0 0 0 0 Bribery 0	· ·	1	1	0	0
Forcible Fondling	•	0	0	0	0
Statutory Rape		14	6	2	2
Aggravated Assault 133 99 57 6 Simple Assault 428 265 160 50 Intimidation 166 46 9 4 Stalking 6 0 0 0 Crimes Against Property Arson 5 1 0 1 Bribery 0 0 0 0 Burglary 220 16 14 2 Counterfeiting/Forgery 34 14 8 1 Destruction/Damage/Vandalism 403 65 26 7 Embezzlement 1 1 0 0 Ertud - False Pretenses 5 1 2 0 Ertud - False Pretenses <td>Incest</td> <td>0</td> <td>0</td> <td>0</td> <td>0</td>	Incest	0	0	0	0
Aggravated Assault 133 99 57 6 Simple Assault 428 265 160 50 Intimidation 166 46 9 4 Stalking 6 0 0 0 Crimes Against Property Arson 5 1 0 1 Bribery 0 0 0 0 Burglary 220 16 14 2 Counterfeiting/Forgery 34 14 8 1 Destruction/Damage/Vandalism 403 65 26 7 Embezzlement 1 1 0 0 Ertud - False Pretenses 5 1 2 0 Ertud - False Pretenses <td>Statutory Rape</td> <td>1</td> <td>1</td> <td>1</td> <td>0</td>	Statutory Rape	1	1	1	0
Simple Assault 428 265 160 50 Intimidation 166 46 9 4 Stalking 6 0 0 0 Crimes Against Property Arson 5 1 0 1 Bribery 0 0 0 0 0 Burglary 220 16 14 8 1 Counterfeiting/Forgery 34 14 8 1 Destruction/Damage/Vandalism 403 65 26 7 Embezzlement 1 1 0 0 Embezzlement 1 1 0 0 Extortion/Blackmail 2 1 0 0 Extortion/Blackmail 2 1 0 0 Fraud - False Pretenses 5 1 2 0 Fraud - Gredit Card/ATM 42 2 1 0 Fraud - Wire 0 0 0 0 Frau		133	99	57	6
Intimidation 166		428	265	160	50
Crimes Against Property Arson 5 1 0 1 Bribery 0 0 0 0 Burglary 220 16 14 2 Counterfeiting/Forgery 34 14 8 1 Destruction/Damage/Vandalism 403 65 26 7 Embezzlement 1 1 0 0 Extortion/Blackmail 2 1 0 0 Fraud - False Pretenses 5 1 2 0 Fraud - Credit Card/ATM 42 2 1 0 Fraud - Welfare 0 0 0 0 Fraud - Welfare 1 0 0 0 Fraud - Wire 1 0 0 0 Motor Vehicle Theft 95 10 6 0 Robbery 4 3 6 0 Stolen Property Offenses 0 0 0 0 Theft - Pocket-p	Intimidation	166	46	9	4
Arson	Stalking	6	0	0	0
Bribery	Crimes Against Property				
Bribery	Arson	5	1	0	1
Burglary 220	Bribery	0	0	0	0
Counterfeiting/Forgery 34 14 8 1 Destruction/Damage/Vandalism 403 65 26 7 Embezzlement 1 1 0 0 Embezzlement 1 1 0 0 Extortion/Blackmail 2 1 0 0 Fraud - False Pretenses 5 1 2 0 Fraud - False Pretenses 5 1 2 0 Fraud - Credit Card/ATM 42 2 1 0 Fraud - Impersonation 19 14 10 1 Fraud - Impersonation 19 14 10 0 Fraud - Welfare 0 0 0 0 Fraud - Welfare 1 0 0 0 Robbery </td <td>•</td> <td>220</td> <td>16</td> <td>14</td> <td>2</td>	•	220	16	14	2
Destruction/Damage/Vandalism 403 65 26 7 Embezzlement 1 1 0 0 Extortion/Blackmail 2 1 0 0 Fraud - False Pretenses 5 1 2 0 Fraud - Credit Card/ATM 42 2 1 0 Fraud - Impersonation 19 14 10 1 Fraud - Welfare 0 0 0 0 Fraud - Wire 1 0 0 0 Fraud - Welfare 0 0 0 0 Fraud - Welfare 1 0 0 0 Fraud - Welfare 1 0	• •	34	14	8	
Embezzlement 1 1 0 0 Extortion/Blackmail 2 1 0 0 Fraud - False Pretenses 5 1 2 0 Fraud - False Pretenses 5 1 2 0 Fraud - Credit Card/ATM 42 2 1 0 Fraud - Impersonation 19 14 10 1 Fraud - Welfare 0 0 0 0 Motor Vehicle Treft 95 10 6 0 Robbery 4 3 6 0 0 Theft - Pocket-picking 0 0 0 0 0 Theft - Shoplifting		403	65		7
Extortion/Blackmail	Embezzlement	1			0
Fraud - Credit Card/ATM 42 2 1 0 Fraud - Impersonation 19 14 10 1 Fraud - Welfare 0 0 0 0 Fraud - Wire 1 0 0 0 Motor Vehicle Theft 95 10 6 0 Robbery 4 3 6 0 Stolen Property Offenses 0 0 0 0 Stolen Property Offenses 0 0 0 0 Theft - Pocket-picking 0 0 0 0 Theft - Pocket-picking 0 0 0 0 Theft - Porse Snatching 0 0 0 0 Theft - Purse Snatching 5 2 1 0 Theft - Purse Snatching 5 2 1 0 Theft - Shoplifting 5 2 1 0 Theft - Snoplifting 130 37 9 26 Theft From Motor Vehic	Extortion/Blackmail	2	1	0	
Fraud - Credit Card/ATM 42 2 1 0 Fraud - Impersonation 19 14 10 1 Fraud - Welfare 0 0 0 0 Fraud - Wire 1 0 0 0 Motor Vehicle Theft 95 10 6 0 Robbery 4 3 6 0 Stolen Property Offenses 0 0 0 0 Stolen Property Offenses 0 0 0 0 Theft - Pocket-picking 0 0 0 0 Theft - Porses Satching 0 0 0 0 Theft - Shoplifing 130 37 9 26 Theft From Building <td>Fraud - False Pretenses</td> <td>5</td> <td>1</td> <td>2</td> <td></td>	Fraud - False Pretenses	5	1	2	
Fraud - Welfare 0 0 0 0 Fraud - Wire 1 0 0 0 Motor Vehicle Theft 95 10 6 0 Robbery 4 3 6 0 Stolen Property Offenses 0 0 0 0 Theft - Pocket-picking 0 0 0 0 Theft - Porse Snatching 0 0 0 0 Theft - Purse Snatching 0 0 0 0 Theft - Purse Snatching 0 0 0 0 Theft - Purse Snatching 0 0 0 0 Theft - Shoplifting 5 2 1 0 0 Theft - Shoplifting 130 37 9 26 1 0	Fraud - Credit Card/ATM	42	2		
Fraud - Welfare 0 0 0 0 Fraud - Wire 1 0 0 0 Motor Vehicle Theft 95 10 6 0 Robbery 4 3 6 0 Stolen Property Offenses 0 0 0 0 Theft - Pocket-picking 0 0 0 0 Theft - Pocket-picking 0 0 0 0 Theft - Poscet-picking 0 0 0 0 Theft - Poscet-picking 0 0 0 0 Theft - Purse Snatching 0 0 0 0 Theft - Shoplifting 5 2 1 0 0 Theft - Shoplifting 130 37 9 26 1 0 0 Theft From Motor Vehicle 121 3 1 1 1 1 0 0 Theft From Motor Vehicle Parts 38 0 0 0 0	Fraud - Impersonation	19	14	10	1
Motor Vehicle Theft 95 10 6 0 Robbery 4 3 6 0 Stolen Property Offenses 0 0 0 0 Theft - Pocket-picking 0 0 0 0 Theft - Purse Snatching 0 0 0 0 Theft - Shoplifting 5 2 1 0 Theft From Building 130 37 9 26 Theft From Building 130 37 9 26 Theft From Motor Vehicle 121 3 1 1 Theft From Motor Vehicle Parts 38 0 0 0 Theft - All Other Larceny 268 42 21 16 Crimes Against Society 0 0 0 0 Drug/Narcotic Violations 92 87 33 56 Drug/Narcotic Equipment Violations 37 33 7 2 Gambling - Betting/Wagering 0 0 0 0 <td>Fraud - Welfare</td> <td>0</td> <td>0</td> <td>0</td> <td>0</td>	Fraud - Welfare	0	0	0	0
Robbery 4 3 6 0 Stolen Property Offenses 0 0 0 0 Theft - Pocket-picking 0 0 0 0 Theft - Purse Snatching 0 0 0 0 Theft - Purse Snatching 0 0 0 0 Theft - Purse Snatching 0 0 0 0 Theft - Shoplifting 5 2 1 0 0 Theft From Building 130 37 9 26 26 1 0 <td>Fraud - Wire</td> <td>1</td> <td>0</td> <td>0</td> <td>0</td>	Fraud - Wire	1	0	0	0
Stolen Property Offenses 0 0 0 Theft - Pocket-picking 0 0 0 Theft - Purse Snatching 0 0 0 Theft - Purse Snatching 0 0 0 Theft - Shoplifting 5 2 1 0 Theft From Building 130 37 9 26 Theft From Coin Machine 4 1 0 0 Theft From Motor Vehicle 121 3 1 1 Theft of Motor Vehicle Parts 38 0 0 0 Theft - All Other Larceny 268 42 21 16 Crimes Against Society Drug/Narcotic Violations 92 87 33 56 Drug/Narcotic Equipment Violations 37 33 7 2 Gambling - Betting/Wagering 0 0 0 0 Gambling - Equipment Violations 0 0 0 0 Gambling - Sports Tampering 0 0 <td< td=""><td>Motor Vehicle Theft</td><td>95</td><td>10</td><td>6</td><td>0</td></td<>	Motor Vehicle Theft	95	10	6	0
Theft - Pocket-picking 0 0 0 0 Theft - Purse Snatching 0 0 0 0 Theft - Shoplifting 5 2 1 0 Theft From Building 130 37 9 26 Theft From Coin Machine 4 1 0 0 Theft From Motor Vehicle 121 3 1 1 Theft of Motor Vehicle Parts 38 0 0 0 Theft - All Other Larceny 268 42 21 16 Crimes Against Society Drug/Narcotic Violations 92 87 33 56 Drug/Narcotic Equipment Violations 37 33 7 2 Gambling - Betting/Wagering 0 0 0 0 Gambling - Operating/Promoting 0 0 0 0 Gambling - Sports Tampering 0 0 0 0 Prostitution 0 0 0 0 0	Robbery	4	3	6	0
Theft - Pocket-picking 0 0 0 0 Theft - Purse Snatching 0 0 0 0 Theft - Shoplifting 5 2 1 0 Theft From Building 130 37 9 26 Theft From Coin Machine 4 1 0 0 Theft From Motor Vehicle 121 3 1 1 Theft of Motor Vehicle Parts 38 0 0 0 Theft - All Other Larceny 268 42 21 16 Crimes Against Society Drug/Narcotic Violations 92 87 33 56 Drug/Narcotic Equipment Violations 37 33 7 2 Gambling - Betting/Wagering 0 0 0 0 Gambling - Operating/Promoting 0 0 0 0 Gambling - Sports Tampering 0 0 0 0 Prostitution 0 0 0 0 0	Stolen Property Offenses	0	0	0	0
Theft - Purse Snatching 0 0 0 0 Theft - Shoplifting 5 2 1 0 Theft From Building 130 37 9 26 Theft From Coin Machine 4 1 0 0 Theft From Motor Vehicle 121 3 1 1 Theft of Motor Vehicle Parts 38 0 0 0 Theft - All Other Larceny 268 42 21 16 Crimes Against Society 2 87 33 56 Drug/Narcotic Violations 92 87 33 56 Drug/Narcotic Equipment Violations 37 33 7 2 Gambling - Betting/Wagering 0 0 0 0 Gambling - Operating/Promoting 0 0 0 0 Gambling - Sports Tampering 0 0 0 0 Prostitution 0 0 0 0 Prostitution Assisting/Promoting 0 0		0	0	0	0
Theft From Building 130 37 9 26 Theft From Coin Machine 4 1 0 0 Theft From Motor Vehicle 121 3 1 1 Theft of Motor Vehicle Parts 38 0 0 0 Theft - All Other Larceny 268 42 21 16 Crimes Against Society Drug/Narcotic Violations 92 87 33 56 Drug/Narcotic Equipment Violations 37 33 7 2 Gambling - Betting/Wagering 0 0 0 0 Gambling - Operating/Promoting 0 0 0 0 Gambling - Equipment Violations 0 0 0 0 Gambling - Sports Tampering 0 0 0 0 Pornography/Obscene Material 3 0 0 0 Prostitution 0 0 0 0 Weapon Law Violations 57 55 14 42	Theft - Purse Snatching	0	0	0	0
Theft From Coin Machine 4 1 0 0 Theft From Motor Vehicle 121 3 1 1 Theft of Motor Vehicle Parts 38 0 0 0 Theft - All Other Larceny 268 42 21 16 Crimes Against Society Drug/Narcotic Violations 92 87 33 56 Drug/Narcotic Equipment Violations 37 33 7 2 Gambling - Betting/Wagering 0 0 0 0 Gambling - Operating/Promoting 0 0 0 0 Gambling - Equipment Violations 0 0 0 0 Gambling - Sports Tampering 0 0 0 0 Pornography/Obscene Material 3 0 0 0 Prostitution 0 0 0 0 Weapon Law Violations 57 55 14 42	Theft - Shoplifting	5	2	1	0
Theft From Motor Vehicle 121 3 1 1 Theft of Motor Vehicle Parts 38 0 0 0 Theft - All Other Larceny 268 42 21 16 Crimes Against Society Drug/Narcotic Violations 92 87 33 56 Drug/Narcotic Equipment Violations 37 33 7 2 Gambling - Betting/Wagering 0 0 0 0 Gambling - Operating/Promoting 0 0 0 0 Gambling - Equipment Violations 0 0 0 0 Gambling - Sports Tampering 0 0 0 0 Pornography/Obscene Material 3 0 0 0 Prostitution 0 0 0 0 Prostitution Assisting/Promoting 0 0 0 0 Weapon Law Violations 57 55 14 42	Theft From Building	130	37	9	26
Theft of Motor Vehicle Parts 38 0 0 0 Theft - All Other Larceny 268 42 21 16 Crimes Against Society Drug/Narcotic Violations 92 87 33 56 Drug/Narcotic Equipment Violations 37 33 7 2 Gambling - Betting/Wagering 0 0 0 0 Gambling - Operating/Promoting 0 0 0 0 Gambling - Equipment Violations 0 0 0 0 Gambling - Sports Tampering 0 0 0 0 Pornography/Obscene Material 3 0 0 0 Prostitution 0 0 0 0 Prostitution Assisting/Promoting 0 0 0 0 Weapon Law Violations 57 55 14 42	Theft From Coin Machine	4	1	0	0
Theft - All Other Larceny 268 42 21 16 Crimes Against Society Drug/Narcotic Violations 92 87 33 56 Drug/Narcotic Equipment Violations 37 33 7 2 Gambling - Betting/Wagering 0 0 0 0 Gambling - Operating/Promoting 0 0 0 0 Gambling - Equipment Violations 0 0 0 0 Gambling - Sports Tampering 0 0 0 0 Pornography/Obscene Material 3 0 0 0 Prostitution 0 0 0 0 Prostitution Assisting/Promoting 0 0 0 0 Weapon Law Violations 57 55 14 42	Theft From Motor Vehicle	121	3	1	1
Crimes Against Society 92 87 33 56 Drug/Narcotic Equipment Violations 37 33 7 2 Gambling - Betting/Wagering 0 0 0 0 Gambling - Operating/Promoting 0 0 0 0 Gambling - Equipment Violations 0 0 0 0 Gambling - Sports Tampering 0 0 0 0 Pornography/Obscene Material 3 0 0 0 Prostitution 0 0 0 0 Prostitution Assisting/Promoting 0 0 0 0 Weapon Law Violations 57 55 14 42	Theft of Motor Vehicle Parts	38	0	0	0
Drug/Narcotic Violations 92 87 33 56 Drug/Narcotic Equipment Violations 37 33 7 2 Gambling - Betting/Wagering 0 0 0 0 Gambling - Operating/Promoting 0 0 0 0 Gambling - Equipment Violations 0 0 0 0 Gambling - Sports Tampering 0 0 0 0 Pornography/Obscene Material 3 0 0 0 Prostitution 0 0 0 0 Prostitution Assisting/Promoting 0 0 0 0 Weapon Law Violations 57 55 14 42	Theft - All Other Larceny	268	42	21	16
Drug/Narcotic Equipment Violations 37 33 7 2 Gambling - Betting/Wagering 0 0 0 0 Gambling - Operating/Promoting 0 0 0 0 Gambling - Equipment Violations 0 0 0 0 Gambling - Sports Tampering 0 0 0 0 Pornography/Obscene Material 3 0 0 0 Prostitution 0 0 0 0 Prostitution Assisting/Promoting 0 0 0 0 Weapon Law Violations 57 55 14 42	Crimes Against Society				
Gambling - Betting/Wagering 0 0 0 0 Gambling - Operating/Promoting 0 0 0 0 Gambling - Equipment Violations 0 0 0 0 Gambling - Sports Tampering 0 0 0 0 Pornography/Obscene Material 3 0 0 0 Prostitution 0 0 0 0 Prostitution Assisting/Promoting 0 0 0 0 Weapon Law Violations 57 55 14 42	Drug/Narcotic Violations	92	87	33	56
Gambling - Operating/Promoting 0 0 0 0 Gambling - Equipment Violations 0 0 0 0 Gambling - Sports Tampering 0 0 0 0 Pornography/Obscene Material 3 0 0 0 Prostitution 0 0 0 0 Prostitution Assisting/Promoting 0 0 0 0 Weapon Law Violations 57 55 14 42	Drug/Narcotic Equipment Violations	37	33	7	2
Gambling - Equipment Violations 0 0 0 0 Gambling - Sports Tampering 0 0 0 0 Pornography/Obscene Material 3 0 0 0 Prostitution 0 0 0 0 Prostitution Assisting/Promoting 0 0 0 0 Weapon Law Violations 57 55 14 42	Gambling - Betting/Wagering	0	0	0	0
Gambling - Equipment Violations 0 0 0 0 Gambling - Sports Tampering 0 0 0 0 Pornography/Obscene Material 3 0 0 0 Prostitution 0 0 0 0 Prostitution Assisting/Promoting 0 0 0 0 Weapon Law Violations 57 55 14 42	Gambling - Operating/Promoting	0	0	0	0
Gambling - Sports Tampering 0 0 0 0 Pornography/Obscene Material 3 0 0 0 Prostitution 0 0 0 0 Prostitution Assisting/Promoting 0 0 0 0 Weapon Law Violations 57 55 14 42	Gambling - Equipment Violations	0	0	0	0
Pornography/Obscene Material 3 0 0 0 Prostitution 0 0 0 0 Prostitution Assisting/Promoting 0 0 0 0 Weapon Law Violations 57 55 14 42	Gambling - Sports Tampering	0	0	0	0
Prostitution 0 0 0 0 Prostitution Assisting/Promoting 0 0 0 0 Weapon Law Violations 57 55 14 42	Pornography/Obscene Material	3	0	0	0
Prostitution Assisting/Promoting0000Weapon Law Violations57551442	Prostitution				
Weapon Law Violations 57 55 14 42	Prostitution Assisting/Promoting	0	0	0	
	Weapon Law Violations	57	55	14	42
/:::I F:=I F:=I	Total Group A Offenses	2,353	812	392	218



Moore County Sheriff's Department - 2008

2007 Population Estimate	N/A
Offense Overview	
Offense Total	228
Number Cleared	60
Percent Cleared	26.32 %
Group A Crimes per 100,000 population	N/A
Arrest Overview	
Total Arrests	137
Adult Arrests	128
Juvenile Arrests	9
Unknown Age	0
Arrests per 100,000 population	N/A
Average number offenses/incident	1.05

Domestic Violence Victims		
Offense	Reported	Cleared
Murder	0	0
Aggravated Assault	4	4
Simple Assault	27	11
Intimidation	7	0
Stalking	2	2
Forcible Rape	5	2
Forcible Sodomy	0	0
Sexual Assault W/Object	0	0
Forcible Fondling	1	0
Incest	0	0
Statutory Rape	0	0
Kidnaping/Abduction	0	0
Total	46	19

TIBRS Group B Arrests		
Offense	Adult	Juvenile
Bad Checks	7	0
Curfew/Vagrancy	0	0
Disorderly Conduct	0	0
DUI	9	0
Drunkenness	8	0
Family-Non Violent	0	1
Liquor Law Violations	3	1
Peeping Tom	0	0
Runaway	0	2
Trespass	0	0
All Other Offenses	47	1
Total Group B	74	5

TIBRS Group A Offenses Crimes Against Persons Murder Negligent Manslaughter Kidnaping/Abduction Forcible Rape Forcible Sodomy Sexual Assault W/Object Forcible Fondling Incest Statutory Rape Aggravated Assault Simple Assault Simple Assault Crimes Against Persons Reported Reported Reported Reported Reported	Cleared 1 0 0 2 0 1 1 0 0	Adult 1 0 0 0 2 0 0 0 0 0 0	0 0 0 0 0 0 0 0 0 0 0 0 0 0 0 0 0 0 0
Murder 1 Negligent Manslaughter 0 Kidnaping/Abduction 0 Forcible Rape 6 Forcible Sodomy 0 Sexual Assault W/Object 0 Forcible Fondling 2 Incest 0 Statutory Rape 0 Aggravated Assault 8 Simple Assault 33	0 0 2 0 0 1	0 0 2 0 0	0 0 0 0
Negligent Manslaughter Kidnaping/Abduction Forcible Rape Forcible Sodomy Sexual Assault W/Object Forcible Fondling Incest Statutory Rape Aggravated Assault Simple Assault 33	0 0 2 0 0 1	0 0 2 0 0	0 0 0 0
Kidnaping/Abduction 0 Forcible Rape 6 Forcible Sodomy 0 Sexual Assault W/Object 0 Forcible Fondling 2 Incest 0 Statutory Rape 0 Aggravated Assault 8 Simple Assault 33	0 2 0 0 1	0 2 0 0	0 0 0
Forcible Rape 6 Forcible Sodomy 0 Sexual Assault W/Object 0 Forcible Fondling 2 Incest 0 Statutory Rape 0 Aggravated Assault 8 Simple Assault 33	2 0 0 1 0	2 0 0	0
Forcible Sodomy 0 Sexual Assault W/Object 0 Forcible Fondling 2 Incest 0 Statutory Rape 0 Aggravated Assault 8 Simple Assault 33	0 0 1 0	0 0 0	0
Sexual Assault W/Object 0 Forcible Fondling 2 Incest 0 Statutory Rape 0 Aggravated Assault 8 Simple Assault 33	0 1 0	0	
Forcible Fondling 2 Incest 0 Statutory Rape 0 Aggravated Assault 8 Simple Assault 33	1	0	0
Incest 0 Statutory Rape 0 Aggravated Assault 8 Simple Assault 33	0	_	
Statutory Rape 0 Aggravated Assault 8 Simple Assault 33			0
Aggravated Assault 8 Simple Assault 33	0	0	0
Simple Assault 33	0	0	0
·	7	7	0
Intimidation 24	12	9	1
	0	0	0
Stalking 4	4	4	0
Crimes Against Property			
Arson 0	0	0	0
Bribery 0	0	0	0
Burglary 30	2	2	0
Counterfeiting/Forgery 0	0	0	0
Destruction/Damage/Vandalism 24	4	4	0
Embezzlement 0	0	0	0
Extortion/Blackmail 0	0	0	0
Fraud - False Pretenses 10	4	4	0
Fraud - Credit Card/ATM 2	0	0	0
Fraud - Impersonation 0	0	0	0
Fraud - Welfare 0	0	0	0
Fraud - Wire 0	0	0	0
Motor Vehicle Theft 12	3	2	1
Robbery 0	0	0	0
Stolen Property Offenses 0	0	0	0
Theft - Pocket-picking 0	0	0	0
Theft - Purse Snatching 0	0	0	0
Theft - Shoplifting 1	1	0	1
Theft From Building 4	2	2	0
Theft From Coin Machine	0	0	0
Theft From Motor Vehicle 4	0	0	0
Theft of Motor Vehicle Parts 0	0	0	0
Theft - All Other Larceny 51	6	7	0
Crimes Against Society			
Drug/Narcotic Violations 6	6	6	1
Drug/Narcotic Equipment Violations 2	2	2	0
Gambling - Betting/Wagering 0	0	0	0
Gambling - Operating/Promoting 0	0	0	0
Gambling - Equipment Violations 0	0	0	0
Gambling - Sports Tampering 0	0	0	0
Pornography/Obscene Material 1	1	1	0
Prostitution 0	0	0	0
Prostitution Assisting/Promoting 0	0	0	0
Weapon Law Violations 2	2	1	0
Total Group A Offenses 228	60	54	4



Morgan County Sheriff's Department - 2008

2007 Population Estimate	N/A
Offense Overview	
Offense Total	678
Number Cleared	262
Percent Cleared	38.64 %
Group A Crimes per 100,000 population	N/A
Arrest Overview	
Total Arrests	666
Adult Arrests	663
Juvenile Arrests	3
Unknown Age	0
Arrests per 100,000 population	N/A
Average number offenses/incident	1.07

Domestic Violence Victims		
Offense	Reported	Cleared
Murder	0	0
Aggravated Assault	9	8
Simple Assault	60	50
Intimidation	3	3
Stalking	2	2
Forcible Rape	0	0
Forcible Sodomy	0	0
Sexual Assault W/Object	0	0
Forcible Fondling	0	0
Incest	0	0
Statutory Rape	0	0
Kidnaping/Abduction	1	1
Total	75	64

TIBRS Group B Arrests		
Offense	Adult	Juvenile
Bad Checks	17	0
Curfew/Vagrancy	0	0
Disorderly Conduct	10	0
DUI	43	0
Drunkenness	36	0
Family-Non Violent	0	0
Liquor Law Violations	2	0
Peeping Tom	0	0
Runaway	0	1
Trespass	7	0
All Other Offenses	291	0
Total Group B	406	1

	Offenses		Arrests	
TIBRS Group A Offenses	Reported	Cleared	Adult	Juvenile
Crimes Against Persons				
Murder	1	1	1	0
Negligent Manslaughter	0	0	0	0
Kidnaping/Abduction	1	1	1	0
Forcible Rape	0	0	0	0
Forcible Sodomy	0	0	0	0
Sexual Assault W/Object	0	0	0	0
Forcible Fondling	1	0	0	0
Incest	0	0	0	0
Statutory Rape	0	0	0	0
Aggravated Assault	16	13	11	0
Simple Assault	89	70	66	1
Intimidation	13	8	8	0
Stalking	3	3	3	0
Crimes Against Property	3	3	3	0
	2			^
Arson	3	0	0	0
Bribery	0	0	0	0
Burglary	90	11	16	0
Counterfeiting/Forgery	6	2	3	0
Destruction/Damage/Vandalism	81	11	9	0
Embezzlement	1	1	1	0
Extortion/Blackmail	0	0	0	0
Fraud - False Pretenses	14	7	9	0
Fraud - Credit Card/ATM	3	1	1	0
Fraud - Impersonation	1	1	1	0
Fraud - Welfare	0	0	0	0
Fraud - Wire	0	0	0	0
Motor Vehicle Theft	24	8	9	0
Robbery	1	1	1	0
Stolen Property Offenses	0	0	0	0
Theft - Pocket-picking	0	0	0	0
Theft - Purse Snatching	0	0	0	0
Theft - Shoplifting	7	5	5	0
Theft From Building	101	15	16	0
Theft From Coin Machine	1	0	0	0
Theft From Motor Vehicle	35	1	1	0
Theft of Motor Vehicle Parts	23	3	3	0
Theft - All Other Larceny	81	17	20	0
Crimes Against Society				
Drug/Narcotic Violations	51	51	52	1
Drug/Narcotic Equipment Violations	29	29	19	0
Gambling - Betting/Wagering	0	0	0	0
Gambling - Operating/Promoting	0	0	0	0
Gambling - Equipment Violations	0	0	0	0
Gambling - Sports Tampering	0	0	0	0
Pornography/Obscene Material	0	0	0	0
Prostitution	0	0	0	0
Prostitution Assisting/Promoting	0	0	0	0
Weapon Law Violations	2	2	1	0
	_	_		ı



Data low for 09/08. Please check www.tncrimeonline.com for updated data.

Obion County Sheriff's Department - 2008

2007 Population Estimate	N/A
Offense Overview	
Offense Total	513
Number Cleared	198
Percent Cleared	38.60 %
Group A Crimes per 100,000 population	N/A
Arrest Overview	
Total Arrests	693
Adult Arrests	683
Juvenile Arrests	10
Unknown Age	0
Arrests per 100,000 population	N/A
Average number offenses/incident	1.13

Domestic Violence Victims		
Offense	Reported	Cleared
Murder	0	0
Aggravated Assault	10	10
Simple Assault	63	51
Intimidation	14	3
Stalking	0	0
Forcible Rape	0	0
Forcible Sodomy	0	0
Sexual Assault W/Object	0	0
Forcible Fondling	1	0
Incest	0	0
Statutory Rape	0	0
Kidnaping/Abduction	1	1
Total	89	65

TIBRS Group B Arrests		
Offense	Adult	Juvenile
Bad Checks	239	0
Curfew/Vagrancy	0	0
Disorderly Conduct	6	0
DUI	22	0
Drunkenness	22	0
Family-Non Violent	0	0
Liquor Law Violations	0	0
Peeping Tom	0	0
Runaway	0	0
Trespass	6	0
All Other Offenses	216	1
Total Group B	511	1

	Offenses		Arrests	
TIBRS Group A Offenses	Reported	Cleared	Adult	Juvenile
Crimes Against Persons				
Murder	0	0	0	0
Negligent Manslaughter	0	0	0	0
Kidnaping/Abduction	1	1	2	0
Forcible Rape	2	1	0	0
Forcible Sodomy	0	0	0	0
Sexual Assault W/Object	0	0	0	0
Forcible Fondling	4	2	2	0
Incest	0	0	0	0
Statutory Rape	3	2	2	1
Aggravated Assault	19	16	11	1
Simple Assault	94	72	62	0
Intimidation	32	6	6	0
Stalking	1	0	0	0
Crimes Against Property				
Arson	4	2	2	0
Bribery	0	0	0	0
Burglary	40	12	14	0
Counterfeiting/Forgery	5	2	2	0
Destruction/Damage/Vandalism	58	6	5	2
Embezzlement	0	0	0	0
Extortion/Blackmail	0	0	0	0
Fraud - False Pretenses	6	2	0	0
Fraud - Credit Card/ATM	5	1	0	0
Fraud - Impersonation	5	0	0	0
Fraud - Welfare	0	0	0	0
Fraud - Wire	0	0	0	0
Motor Vehicle Theft	14	6	5	1
Robbery	0	0	0	0
Stolen Property Offenses	0	0	0	0
Theft - Pocket-picking	0	0	0	0
Theft - Purse Snatching	0	0	0	0
Theft - Shoplifting	0	0	0	0
Theft From Building	61	7	5	2
Theft From Coin Machine	0	0	0	0
Theft From Motor Vehicle	25	4	4	0
Theft of Motor Vehicle Parts	26	1	2	0
Theft - All Other Larceny	60	7	7	2
Crimes Against Society				
Drug/Narcotic Violations	30	30	37	0
Drug/Narcotic Equipment Violations	15	15	3	0
Gambling - Betting/Wagering	0	0	0	0
Gambling - Operating/Promoting	0	0	0	0
Gambling - Equipment Violations	0	0	0	0
Gambling - Sports Tampering	0	0	0	0
Pornography/Obscene Material	0	0	0	0
Prostitution	0	0	0	0
Prostitution Assisting/Promoting	0	0	0	0
Weapon Law Violations	3	3	1	0
Total Group A Offenses	513	198	172	9



Overton County Sheriff's Department - 2008

2007 Population Estimate	N/A
Offense Overview	
Offense Total	539
Number Cleared	159
Percent Cleared	29.50 %
Group A Crimes per 100,000 population	N/A
Arrest Overview	
Total Arrests	508
Adult Arrests	505
Juvenile Arrests	3
Unknown Age	0
Arrests per 100,000 population	N/A
Average number offenses/incident	1.05

Domestic Violence Victims		
Offense	Reported	Cleared
Murder	0	0
Aggravated Assault	13	13
Simple Assault	48	45
Intimidation	0	0
Stalking	1	1
Forcible Rape	0	0
Forcible Sodomy	0	0
Sexual Assault W/Object	0	0
Forcible Fondling	0	0
Incest	0	0
Statutory Rape	1	0
Kidnaping/Abduction	0	0
Total	63	59

TIBRS Group B Arrests		
Offense	Adult	Juvenile
Bad Checks	13	0
Curfew/Vagrancy	0	0
Disorderly Conduct	11	0
DUI	37	0
Drunkenness	19	0
Family-Non Violent	0	0
Liquor Law Violations	6	0
Peeping Tom	0	0
Runaway	0	0
Trespass	4	2
All Other Offenses	264	0
Total Group B	354	2

	Offenses		Arrests	
TIBRS Group A Offenses	Reported	Cleared	Adult	Juvenile
Crimes Against Persons				
Murder	1	1	0	0
Negligent Manslaughter	0	0	0	0
Kidnaping/Abduction	1	1	1	0
Forcible Rape	0	0	0	0
Forcible Sodomy	0	0	0	0
Sexual Assault W/Object	0	0	0	0
Forcible Fondling	0	0	0	0
Incest	0	0	0	0
Statutory Rape	1	0	0	0
Aggravated Assault	26	24	21	0
Simple Assault	66	53	49	1
Intimidation	9	4	5	0
Stalking	1	1	1	0
Crimes Against Property				
Arson	4	0	0	0
Bribery	0	0	0	0
Burglary	121	1	2	0
Counterfeiting/Forgery	4	1	1	0
Destruction/Damage/Vandalism	61	4	4	0
Embezzlement	0	0	0	0
Extortion/Blackmail	0	0	0	0
Fraud - False Pretenses	0	0	0	0
Fraud - Credit Card/ATM	3	0	0	0
Fraud - Impersonation	0	0	0	0
Fraud - Welfare	0	0	0	0
Fraud - Wire	0	0	0	0
Motor Vehicle Theft	7	1	1	0
Robbery	4	1	1	0
Stolen Property Offenses	0	0	0	0
Theft - Pocket-picking		0	0	0
Theft - Purse Snatching		0	0	0
Theft - Shoplifting		1	1	0
Theft From Building	33	4	4	0
Theft From Coin Machine	0	0	0	0
Theft From Motor Vehicle	21	2	1	0
Theft of Motor Vehicle Parts	9	0	0	0
Theft - All Other Larceny	101	11	12	0
Crimes Against Society	101		12	Ü
Drug/Narcotic Violations	54	41	44	0
Drug/Narcotic Equipment Violations	11	8	3	0
Gambling - Betting/Wagering	0	0	0	0
Gambling - Detting/Wagering Gambling - Operating/Promoting		0	0	0
Gambling - Equipment Violations		0	0	0
Gambling - Sports Tampering		0	0	0
Pornography/Obscene Material		0	0	0
Prostitution		0	0	0
Prostitution Assisting/Promoting		0	0	0
Weapon Law Violations		0	0	0
	539	1 59	1 51	1
Total Group A Offenses	539	159	151	1



Perry County Sheriff's Department - 2008

2007 Population Estimate	N/A
Offense Overview	
Offense Total	391
Number Cleared	103
Percent Cleared	26.34 %
Group A Crimes per 100,000 population	N/A
Arrest Overview	
Total Arrests	247
Adult Arrests	239
Juvenile Arrests	8
Unknown Age	0
Arrests per 100,000 population	N/A
Average number offenses/incident	1.06

Domestic Violence Victims		
Offense	Reported	Cleared
Murder	0	0
Aggravated Assault	8	7
Simple Assault	37	25
Intimidation	8	4
Stalking	0	0
Forcible Rape	0	0
Forcible Sodomy	4	3
Sexual Assault W/Object	0	0
Forcible Fondling	2	0
Incest	1	1
Statutory Rape	0	0
Kidnaping/Abduction	1	1
Total	61	41

TIBRS Group B Arrests		
Offense	Adult	Juvenile
Bad Checks	7	0
Curfew/Vagrancy	0	2
Disorderly Conduct	3	0
DUI	22	0
Drunkenness	14	0
Family-Non Violent	8	0
Liquor Law Violations	6	0
Peeping Tom	0	0
Runaway	0	0
Trespass	3	0
All Other Offenses	95	2
Total Group B	158	4

Offenses			Arrests	
TIBRS Group A Offenses	Reported	Cleared	Adult	Juvenile
Crimes Against Persons				
Murder	0	0	0	0
Negligent Manslaughter	0	0	0	0
Kidnaping/Abduction	1	1	1	0
Forcible Rape	1	0	0	0
Forcible Sodomy	4	3	0	1
Sexual Assault W/Object	0	0	0	0
Forcible Fondling	4	0	0	0
Incest	1	1	1	0
Statutory Rape	2	0	0	0
Aggravated Assault	18	13	10	0
Simple Assault	66	34	30	0
Intimidation	18	6	1	0
Stalking	1	1	1	0
Crimes Against Property	ı	1	ı	0
Arson	0	0	0	0
	0	_	0	_
Bribery	0	0	0	0
Burglary	64	6	5	2
Counterfeiting/Forgery	3	2	3	0
Destruction/Damage/Vandalism	68	6	6	0
Embezzlement	0	0	0	0
Extortion/Blackmail	0	0	0	0
Fraud - False Pretenses	7	1	0	0
Fraud - Credit Card/ATM	1	0	0	0
Fraud - Impersonation	2	1	1	0
Fraud - Welfare	0	0	0	0
Fraud - Wire	0	0	0	0
Motor Vehicle Theft	12	1	1	0
Robbery	2	1	1	0
Stolen Property Offenses	1	1	1	0
Theft - Pocket-picking	0	0	0	0
Theft - Purse Snatching	0	0	0	0
Theft - Shoplifting	8	7	5	1
Theft From Building	17	2	0	0
Theft From Coin Machine	1	0	0	0
Theft From Motor Vehicle	14	0	0	0
Theft of Motor Vehicle Parts	7	0	0	0
Theft - All Other Larceny	55	5	4	0
Crimes Against Society				
Drug/Narcotic Violations	9	7	7	0
Drug/Narcotic Equipment Violations	2	2	1	0
Gambling - Betting/Wagering	0	0	0	0
Gambling - Operating/Promoting	0	0	0	0
Gambling - Equipment Violations	0	0	0	0
Gambling - Sports Tampering	0	0	0	0
Pornography/Obscene Material	0	0	0	0
Prostitution	0	0	0	0
Prostitution Assisting/Promoting	0	0	0	0
Weapon Law Violations	2	2	2	0
IVVCapon Law Violations			_	



Pickett County Sheriff's Department - 2008

2007 Population Estimate	N/A
Offense Overview	
Offense Total	98
Number Cleared	3
Percent Cleared	3.06 %
Group A Crimes per 100,000 population	N/A
Arrest Overview	
Total Arrests	72
Adult Arrests	72
Juvenile Arrests	0
Unknown Age	0
Arrests per 100,000 population	N/A
Average number offenses/incident	1.07

Domestic Violence Victims		
Offense	Reported	Cleared
Murder	0	0
Aggravated Assault	0	0
Simple Assault	0	0
Intimidation	0	0
Stalking	0	0
Forcible Rape	0	0
Forcible Sodomy	0	0
Sexual Assault W/Object	0	0
Forcible Fondling	0	0
Incest	0	0
Statutory Rape	0	0
Kidnaping/Abduction	0	0
Total	0	0

TIBRS Group B Arrests		
Offense	Adult	Juvenile
Bad Checks	0	0
Curfew/Vagrancy	0	0
Disorderly Conduct	1	0
DUI	23	0
Drunkenness	19	0
Family-Non Violent	1	0
Liquor Law Violations	0	0
Peeping Tom	0	0
Runaway	0	0
Trespass	0	0
All Other Offenses	25	0
Total Group B	69	0

	Offenses			Arrests		
TIBRS Group A Offenses	Reported	Cleared	Adult	Juvenile		
Crimes Against Persons						
Murder	0	0	0	0		
Negligent Manslaughter	0	0	0	0		
Kidnaping/Abduction	0	0	0	0		
Forcible Rape	0	0	0	0		
Forcible Sodomy	o	0	0	0		
Sexual Assault W/Object	0	0	0	0		
Forcible Fondling	0	0	0	0		
Incest	0	0	0	0		
Statutory Rape	0	0	0	0		
Aggravated Assault	1	0	0	0		
Simple Assault	0	0	0	0		
Intimidation	0	0	0	0		
Stalking	0	0	0	0		
Crimes Against Property						
Arson	0	0	0	0		
Bribery	0	0	0	0		
Burglary	12	0	0	0		
Counterfeiting/Forgery	0	0	0	0		
Destruction/Damage/Vandalism	23	2	2	0		
Embezzlement	1	0	0	0		
Extortion/Blackmail	0	0	0	0		
Fraud - False Pretenses	1	0	0	0		
Fraud - Credit Card/ATM	0	0	0	0		
Fraud - Impersonation		0	0	0		
Fraud - Welfare	0	0	0	0		
Fraud - Wire	0	0	0	0		
Motor Vehicle Theft	1	0	0	0		
Robbery	0	0	0	0		
Stolen Property Offenses		0	0	0		
Theft - Pocket-picking		0	0	0		
Theft - Purse Snatching		0	0	0		
Theft - Shoplifting	0	0	0	0		
Theft From Building	40	1	1	0		
Theft From Coin Machine	0	0	0	0		
Theft From Motor Vehicle	6	0	0	0		
Theft of Motor Vehicle Parts	2	0	0	0		
Theft - All Other Larceny	11	0	0	0		
Crimes Against Society	, ,	0	O	0		
Drug/Narcotic Violations	0	0	0	0		
"	0	0	0	0		
Drug/Narcotic Equipment Violations	0	0	0	0		
Gambling - Betting/Wagering	0	0	0	0		
Gambling - Operating/Promoting	0	0	0	0		
Gambling - Equipment Violations	0	0	0	0		
Gambling - Sports Tampering	0	0	0	0		
Pornography/Obscene Material	0	0	0	0		
Prostitution Prostitution	0	0	0	0		
Prostitution Assisting/Promoting	0	0	0	0		
Weapon Law Violations	0	0	0	0		
Total Group A Offenses	98	3	3	0		



Polk County Sheriff's Department - 2008

2007 Population Estimate	N/A
Offense Overview	
Offense Total	793
Number Cleared	411
Percent Cleared	51.83 %
Group A Crimes per 100,000 population	N/A
Arrest Overview	
Total Arrests	586
Adult Arrests	579
Juvenile Arrests	7
Unknown Age	0
Arrests per 100,000 population	N/A
Average number offenses/incident	1.21

Domestic Violence Victims		
Offense	Reported	Cleared
Murder	0	0
Aggravated Assault	13	12
Simple Assault	75	63
Intimidation	10	3
Stalking	1	0
Forcible Rape	0	0
Forcible Sodomy	0	0
Sexual Assault W/Object	0	0
Forcible Fondling	0	0
Incest	0	0
Statutory Rape	1	1
Kidnaping/Abduction	0	0
Total	100	79

TIBRS Group B Arrests		
Offense	Adult	Juvenile
Bad Checks	0	0
Curfew/Vagrancy	0	0
Disorderly Conduct	21	0
DUI	43	0
Drunkenness	32	0
Family-Non Violent	3	0
Liquor Law Violations	54	1
Peeping Tom	0	0
Runaway	0	0
Trespass	6	0
All Other Offenses	127	3
Total Group B	286	4

Offenses		Arrests		
TIBRS Group A Offenses	Reported	Cleared	Adult	Juvenile
Crimes Against Persons				
Murder	1	1	1	0
Negligent Manslaughter	0	0	0	0
Kidnaping/Abduction	O	0	0	0
Forcible Rape	1	1	1	0
Forcible Sodomy	0	0	0	0
Sexual Assault W/Object	0	0	0	0
Forcible Fondling	0	0	0	0
Incest	0	0	0	0
Statutory Rape	1	1	0	0
Aggravated Assault	37	26	15	0
Simple Assault	105	79	57	1
Intimidation	28	8	7	0
Stalking	1	0	0	0
Crimes Against Property				
Arson	6	4	3	0
Bribery	0	0	0	0
Burglary	80	19	22	0
Counterfeiting/Forgery	11	2	3	0
Destruction/Damage/Vandalism	104	23	10	0
Embezzlement	1	0	0	0
Extortion/Blackmail	0	0	0	0
Fraud - False Pretenses		0	0	0
Fraud - Credit Card/ATM	13	1	1	0
Fraud - Impersonation	2	0	0	0
Fraud - Welfare	0	0	0	0
Fraud - Wire		0	0	0
Motor Vehicle Theft	38	12	7	0
Robbery	1	1	1	0
Stolen Property Offenses	1	1	1	0
Theft - Pocket-picking	0	0	0	0
Theft - Purse Snatching		0	0	0
Theft - Shoplifting	8	5	6	0
Theft From Building	88	24	27	1
Theft From Coin Machine	1	0	0	0
Theft From Motor Vehicle	41	4	2	0
Theft of Motor Vehicle Parts	7	1	1	0
Theft - All Other Larceny	12	0	0	0
Crimes Against Society				
Drug/Narcotic Violations	131	127	115	1
Drug/Narcotic Equipment Violations	61	60	10	0
Gambling - Betting/Wagering	0	0	0	0
Gambling - Detaing/Wagering Gambling - Operating/Promoting	0	0	0	0
Gambling - Operating/Promoting Gambling - Equipment Violations	0	0	0	
Gambling - Sports Tampering		0	0	0
Pornography/Obscene Material	0	0	0	
Prostitution	0	0	0	0
Prostitution Assisting/Promoting	0	0	0	
Weapon Law Violations	11	11	3	0
			J	



Putnam County Sheriff's Department - 2008

2007 Population Estimate	N/A
Offense Overview	
Offense Total	1,696
Number Cleared	246
Percent Cleared	14.50 %
Group A Crimes per 100,000 population	N/A
Arrest Overview	
Total Arrests	3,166
Adult Arrests	3,137
Juvenile Arrests	29
Unknown Age	0
Arrests per 100,000 population	N/A
Average number offenses/incident	1.07

Domestic Violence Victims		
Offense	Reported	Cleared
Murder	0	0
Aggravated Assault	56	42
Simple Assault	114	93
Intimidation	65	27
Stalking	0	0
Forcible Rape	0	0
Forcible Sodomy	0	0
Sexual Assault W/Object	0	0
Forcible Fondling	1	0
Incest	0	0
Statutory Rape	0	0
Kidnaping/Abduction	0	0
Total	236	162

TIBRS Group B Arrests		
Offense	Adult	Juvenile
Bad Checks	455	0
Curfew/Vagrancy	0	4
Disorderly Conduct	9	4
DUI	70	0
Drunkenness	57	0
Family-Non Violent	0	2
Liquor Law Violations	2	3
Peeping Tom	0	0
Runaway	0	3
Trespass	5	0
All Other Offenses	2,309	2
Total Group B	2,907	18

	Offenses		Arrests	
TIBRS Group A Offenses	Reported	Cleared	Adult	Juvenile
Crimes Against Persons				
Murder	2	2	0	0
Negligent Manslaughter	0	0	0	0
Kidnaping/Abduction	1	0	0	0
Forcible Rape	5	1	1	0
Forcible Sodomy	0	0	0	0
Sexual Assault W/Object	0	0	0	0
Forcible Fondling	6	1	0	1
Incest	1	0	0	0
Statutory Rape	0	0	0	0
Aggravated Assault	69	51	46	4
Simple Assault	162	99	89	4
Intimidation	280	27	27	0
Stalking	0	0	0	0
Crimes Against Property				
Arson	3	0	0	0
Bribery	0	0	0	0
Burglary	185	10	12	1
Counterfeiting/Forgery	16	2	2	0
Destruction/Damage/Vandalism	278	2	2	0
Embezzlement	45	0	0	0
Extortion/Blackmail	0	0	0	0
Fraud - False Pretenses	20	1	0	0
Fraud - Credit Card/ATM	9	1	1	0
Fraud - Impersonation	45	3	3	0
Fraud - Welfare	0	0	0	0
Fraud - Wire	7	0	0	0
Motor Vehicle Theft	65	3	3	0
Robbery	7	2	4	0
Stolen Property Offenses	1	0	0	0
Theft - Pocket-picking	0	0	0	0
Theft - Purse Snatching	0	0	0	0
Theft - Shoplifting	2	0	0	0
Theft From Building	82	5	5	0
Theft From Coin Machine	1	0	0	0
Theft From Motor Vehicle	107	0	0	0
Theft of Motor Vehicle Parts	32	0	0	0
Theft - All Other Larceny	238	10	13	0
Crimes Against Society	200	. 0	. 0	
Drug/Narcotic Violations	14	14	12	1
Drug/Narcotic Equipment Violations	8	8	7	0
Gambling - Betting/Wagering		0	0	0
Gambling - Detaing/Wagering Gambling - Operating/Promoting		0	0	0
Gambling - Equipment Violations		0	0	0
Gambling - Sports Tampering		0	0	0
Pornography/Obscene Material	2	1	1	0
Prostitution	0	0	0	0
Prostitution Assisting/Promoting		0	0	0
Weapon Law Violations	3	3	2	0
Total Group A Offenses	1,696	246	230	11
Total Group A Offenses	1,096	∠46	230	11



Rhea County Sheriff's Department - 2008

2007 Population Estimate	N/A
Offense Overview	
Offense Total	787
Number Cleared	188
Percent Cleared	23.89 %
Group A Crimes per 100,000 population	N/A
Arrest Overview	
Total Arrests	541
Adult Arrests	505
Juvenile Arrests	36
Unknown Age	0
Arrests per 100,000 population	N/A
Average number offenses/incident	1.08

Domestic Violence Victims		
Offense	Reported	Cleared
Murder	0	0
Aggravated Assault	16	10
Simple Assault	70	35
Intimidation	27	5
Stalking	3	0
Forcible Rape	2	1
Forcible Sodomy	0	0
Sexual Assault W/Object	0	0
Forcible Fondling	1	1
Incest	0	0
Statutory Rape	0	0
Kidnaping/Abduction	0	0
Total	119	52

TIBRS Group B Arrests		
Offense	Adult	Juvenile
Bad Checks	26	0
Curfew/Vagrancy	0	0
Disorderly Conduct	9	6
DUI	34	0
Drunkenness	36	0
Family-Non Violent	0	0
Liquor Law Violations	7	3
Peeping Tom	0	0
Runaway	0	3
Trespass	0	0
All Other Offenses	229	3
Total Group B	341	15

	Offer	nses	Arre	ests
TIBRS Group A Offenses	Reported	Cleared	Adult	Juvenile
Crimes Against Persons				
Murder	0	0	0	0
Negligent Manslaughter	0	0	0	0
Kidnaping/Abduction	0	0	0	0
Forcible Rape	2	1	0	O
Forcible Sodomy	0	0	0	o
Sexual Assault W/Object	0	0	0	O
Forcible Fondling	1	1	0	d
Incest	0	0	0	c
Statutory Rape	0	0	0	c
Aggravated Assault	33	21	17	2
Simple Assault	98	40	38	1
Intimidation	81	5	4	1
Stalking	6	0	0	C
Crimes Against Property				
Arson	0	0	0	O
Bribery	0	0	0	o
Burglary	58	5	5	o c
Counterfeiting/Forgery	l 1	0	0	l c
Destruction/Damage/Vandalism	118	1	1	C
Embezzlement	0	0	0	0
Extortion/Blackmail	0	0	0	0
Fraud - False Pretenses	3	0	0	0
Fraud - Credit Card/ATM	0	0	0	0
Fraud - Impersonation	3	0	0	0
Fraud - Welfare	0	0	0	0
Fraud - Wire	0	0	0	0
Motor Vehicle Theft	38	3	3	1
Robbery	3	1	1	
Stolen Property Offenses	0	0	0	0
Theft - Pocket-picking		0	0	
Theft - Purse Snatching	0	0	0	0
Theft - Shoplifting	3	1	1	
Theft From Building	101	6	5	1
Theft From Coin Machine	0	0	0	C
Theft From Motor Vehicle	29	0	0	
Theft of Motor Vehicle Parts	25	1	3	0
Theft - All Other Larceny	83	2	2	
Crimes Against Society				
Drug/Narcotic Violations	74	74	78	15
Drug/Narcotic Equipment Violations	23	23	5	0
Gambling - Betting/Wagering	0	0	0	
Gambling - Operating/Promoting	0	0	0	
Gambling - Equipment Violations		0	0	
Gambling - Sports Tampering		0	0	
Pornography/Obscene Material		0	0	
Prostitution		0	0	
Prostitution Assisting/Promoting	0	0	0	
Weapon Law Violations	3	3	1	
Total Group A Offenses	787	188	164	21
Total Group A Offenses	101	100	104	



Data low 07 - 12/08. Please check www.tncrimeonline.com for updated data.

Roane County Sheriff's Department - 2008

2007 Population Estimate	N/A
Offense Overview	
Offense Total	1,759
Number Cleared	351
Percent Cleared	19.95 %
Group A Crimes per 100,000 population	N/A
Arrest Overview	
Total Arrests	1,100
Adult Arrests	1,094
Juvenile Arrests	6
Unknown Age	0
Arrests per 100,000 population	N/A
Average number offenses/incident	1.12

Domestic Violence Victims		
Offense	Reported	Cleared
Murder	0	0
Aggravated Assault	9	5
Simple Assault	72	52
Intimidation	4	3
Stalking	0	0
Forcible Rape	0	0
Forcible Sodomy	0	0
Sexual Assault W/Object	0	0
Forcible Fondling	0	0
Incest	0	0
Statutory Rape	0	0
Kidnaping/Abduction	1	1
Total	86	61

TIBRS Group B Arrests		
Offense	Adult	Juvenile
Bad Checks	0	0
Curfew/Vagrancy	0	0
Disorderly Conduct	4	0
DUI	42	0
Drunkenness	38	0
Family-Non Violent	0	0
Liquor Law Violations	9	0
Peeping Tom	0	0
Runaway	0	0
Trespass	4	0
All Other Offenses	701	0
Total Group B	798	0

	Offenses		Arrests	
TIBRS Group A Offenses	Reported	Cleared	Adult	Juvenile
Crimes Against Persons				
Murder	1	1	1	0
Negligent Manslaughter	0	0	0	0
Kidnaping/Abduction	2	2	3	0
Forcible Rape	2	0	0	0
Forcible Sodomy	0	0	0	0
Sexual Assault W/Object	0	0	0	0
Forcible Fondling	0	0	0	0
Incest	0	0	0	0
Statutory Rape	0	0	0	0
Aggravated Assault	45	23	18	0
Simple Assault	199	103	90	1
Intimidation	166	10	9	0
Stalking	0	0	0	0
Crimes Against Property				
Arson	7	0	0	0
Bribery	0	0	0	0
Burglary	230	17	12	1
Counterfeiting/Forgery	4	0	0	0
Destruction/Damage/Vandalism	277	27	16	4
Embezzlement	0	0	0	0
 Extortion/Blackmail	0	0	0	0
Fraud - False Pretenses	19	2	3	0
Fraud - Credit Card/ATM	14	0	0	0
Fraud - Impersonation	1	0	0	0
Fraud - Welfare	0	0	0	0
Fraud - Wire	0	0	0	0
Motor Vehicle Theft	68	8	7	0
Robbery	5	2	1	0
Stolen Property Offenses	0	0	0	0
Theft - Pocket-picking	0	0	0	0
Theft - Purse Snatching	0	0	0	0
Theft - Shoplifting	3	2	2	0
Theft From Building	267	23	17	0
Theft From Coin Machine	0	0	0	0
Theft From Motor Vehicle	62	2	1	0
Theft of Motor Vehicle Parts	16	0	0	0
Theft - All Other Larceny	246	17	21	0
Crimes Against Society				
Drug/Narcotic Violations	89	82	78	0
Drug/Narcotic Equipment Violations	35	29	16	0
Gambling - Betting/Wagering	0	0	0	0
Gambling - Operating/Promoting	0	0	0	0
Gambling - Equipment Violations	0	0	0	0
Gambling - Sports Tampering	0	0	0	0
Pornography/Obscene Material	0	0	0	0
Prostitution	0	0	0	0
Prostitution Assisting/Promoting	0	0	0	0
Weapon Law Violations	1	1	1	0
Total Group A Offenses	1,759	351	296	6
	.,. 55			



Robertson County Sheriff's Department - 2008

2007 Population Estimate	N/A
Offense Overview	
Offense Total	1,198
Number Cleared	384
Percent Cleared	32.05 %
Group A Crimes per 100,000 population	N/A
Arrest Overview	
Total Arrests	2,126
Adult Arrests	1,939
Juvenile Arrests	187
Unknown Age	0
Arrests per 100,000 population	N/A
Average number offenses/incident	1.12

Domestic Violence Victims		
Offense	Reported	Cleared
Murder	0	0
Aggravated Assault	33	26
Simple Assault	131	101
Intimidation	4	0
Stalking	0	0
Forcible Rape	1	1
Forcible Sodomy	0	0
Sexual Assault W/Object	0	0
Forcible Fondling	3	0
Incest	0	0
Statutory Rape	4	2
Kidnaping/Abduction	1	1
Total	177	131

TIBRS Group B Arrests		
Offense	Adult	Juvenile
Bad Checks	4	0
Curfew/Vagrancy	0	0
Disorderly Conduct	12	45
DUI	60	1
Drunkenness	35	3
Family-Non Violent	0	0
Liquor Law Violations	2	0
Peeping Tom	0	0
Runaway	0	3
Trespass	14	5
All Other Offenses	1,578	16
Total Group B	1,705	73

	Offenses		Arrests	
TIBRS Group A Offenses	Reported	Cleared	Adult	Juvenile
Crimes Against Persons				
Murder	0	0	0	0
Negligent Manslaughter	0	0	0	0
Kidnaping/Abduction	1	1	1	0
Forcible Rape	6	1	0	0
Forcible Sodomy	0	0	0	0
Sexual Assault W/Object	0	0	0	0
Forcible Fondling	12	7	0	6
Incest	0	0	0	0
Statutory Rape	4	2	1	0
Aggravated Assault	70	47	41	11
Simple Assault	253	165	100	51
Intimidation	14	2	0	0
Stalking	0	0	0	
Crimes Against Property	0	U	0	0
Arson	1	0	0	0
Bribery	0	0	0	0
Burglary	173	26	22	11
Counterfeiting/Forgery	1	0	2	0
Destruction/Damage/Vandalism	204	18	2	10
Embezzlement	0	0	0	0
Extortion/Blackmail	0	0	0	0
Fraud - False Pretenses	2	1	2	2
Fraud - Credit Card/ATM	4	1	1	0
Fraud - Impersonation	2	1	1	0
Fraud - Welfare	0	0	0	0
Fraud - Wire	0	0	0	0
Motor Vehicle Theft	42	4	1	0
Robbery	7	2	2	0
Stolen Property Offenses	0	0	0	0
Theft - Pocket-picking	0	0	0	0
Theft - Purse Snatching	0	0	0	0
Theft - Shoplifting	1	0	0	0
Theft From Building	23	3	0	0
Theft From Coin Machine	0	0	0	0
Theft From Motor Vehicle	27	2	2	0
Theft of Motor Vehicle Parts	36	0	0	0
Theft - All Other Larceny	198	20	15	8
Crimes Against Society				
Drug/Narcotic Violations	67	47	32	12
Drug/Narcotic Equipment Violations	34	21	2	2
Gambling - Betting/Wagering	0	0	0	0
Gambling - Operating/Promoting	0	0	0	0
Gambling - Equipment Violations	0	0	0	0
Gambling - Sports Tampering		0	0	0
		0	0	0
Pornography/Obscene Material Prostitution	1	1	1	0
			-	
Prostitution Assisting/Promoting	1	1	2	0
Weapon Law Violations	14	11	4	1
Total Group A Offenses	1,198	384	234	114



Rutherford County Sheriff's Department - 2008

2007 Population Estimate	N/A
Offense Overview	
Offense Total	3,933
Number Cleared	890
Percent Cleared	22.63 %
Group A Crimes per 100,000 population	N/A
Arrest Overview	
Total Arrests	7,566
Adult Arrests	6,775
Juvenile Arrests	791
Unknown Age	0
Arrests per 100,000 population	N/A
Average number offenses/incident	1.07

Domestic Violence Victims		
Offense	Reported	Cleared
Murder	1	1
Aggravated Assault	101	63
Simple Assault	434	188
Intimidation	56	3
Stalking	3	1
Forcible Rape	10	3
Forcible Sodomy	2	2
Sexual Assault W/Object	3	0
Forcible Fondling	7	1
Incest	0	0
Statutory Rape	2	0
Kidnaping/Abduction	5	3
Total	624	265

TIBRS Group B Arrests		
Offense	Adult	Juvenile
Bad Checks	138	0
Curfew/Vagrancy	0	5
Disorderly Conduct	10	55
DUI	247	1
Drunkenness	108	1
Family-Non Violent	6	0
Liquor Law Violations	40	6
Peeping Tom	0	0
Runaway	0	3
Trespass	17	3
All Other Offenses	5,606	486
Total Group B	6,172	560

	Offenses		Arrests	
TIBRS Group A Offenses	Reported	Cleared	Adult	Juvenile
Crimes Against Persons				
Murder	3	3	1	0
Negligent Manslaughter	0	0	0	0
Kidnaping/Abduction	7	4	3	0
Forcible Rape	25	4	2	2
Forcible Sodomy	7	2	0	2
Sexual Assault W/Object	3	0	0	0
Forcible Fondling	32	3	2	1
Incest	0	0	0	0
Statutory Rape	9	0	0	0
Aggravated Assault	231	98	77	7
Simple Assault	660	245	166	70
Intimidation	208	6	2	4
Stalking	18	2	2	0
Crimes Against Property				
Arson	9	0	0	0
Bribery	0	0	0	0
Burglary	434	22	26	11
Counterfeiting/Forgery	76	1	2	0
Destruction/Damage/Vandalism	431	24	16	4
Embezzlement	8	0	0	0
Extortion/Blackmail	1	0	0	0
Fraud - False Pretenses	36	0	0	0
Fraud - Credit Card/ATM	238	17	0	17
Fraud - Impersonation	129	4	4	0
Fraud - Welfare	0	0	0	0
Fraud - Wire	35	0	0	0
Motor Vehicle Theft	147	11	9	5
Robbery	5	1	1	0
Stolen Property Offenses	1	0	0	0
Theft - Pocket-picking	0	0	0	0
Theft - Purse Snatching	0	0	0	0
Theft - Shoplifting	14	9	8	2
Theft From Building	154	16	5	26
Theft From Coin Machine	0	0	0	0
Theft From Motor Vehicle	181	6	5	1
Theft of Motor Vehicle Parts	73	2	4	0
Theft - All Other Larceny	341	10	12	3
Crimes Against Society				
Drug/Narcotic Violations	267	257	210	63
Drug/Narcotic Equipment Violations	116	112	28	0
Gambling - Betting/Wagering	0	0	0	0
Gambling - Operating/Promoting	0	0	0	0
Gambling - Equipment Violations	0	0	0	0
Gambling - Sports Tampering	0	0	0	0
Pornography/Obscene Material	3	0	0	0
Prostitution	0	0	0	0
Prostitution Assisting/Promoting	0	0	0	0
Weapon Law Violations	31	31	18	13
Total Group A Offenses	3,933	890	603	231



Scott County Sheriff's Department - 2008

2007 Population Estimate	N/A
Offense Overview	
Offense Total	1,555
Number Cleared	511
Percent Cleared	32.86 %
Group A Crimes per 100,000 population	N/A
Arrest Overview	
Total Arrests	1,301
Adult Arrests	1,278
Juvenile Arrests	23
Unknown Age	0
Arrests per 100,000 population	N/A
Average number offenses/incident	1.19

Domestic Violence Victims		
Offense	Reported	Cleared
Murder	0	0
Aggravated Assault	26	22
Simple Assault	59	31
Intimidation	44	5
Stalking	6	0
Forcible Rape	2	1
Forcible Sodomy	1	0
Sexual Assault W/Object	0	0
Forcible Fondling	7	4
Incest	1	0
Statutory Rape	1	1
Kidnaping/Abduction	4	2
Total	151	66

TIBRS Group B Arrests		
Offense	Adult	Juvenile
Bad Checks	44	0
Curfew/Vagrancy	0	0
Disorderly Conduct	8	0
DUI	39	0
Drunkenness	47	0
Family-Non Violent	102	0
Liquor Law Violations	13	0
Peeping Tom	0	0
Runaway	0	1
Trespass	9	0
All Other Offenses	589	9
Total Group B	851	10

Crimes Against Persons Murder 0 0 0 0 Murder 0 0 0 0 0 Negligent Manslaughter 0 0 0 0 0 Forcible Rape 7 2 2 0 0 0 Forcible Sodomy 2 0		Offenses		Arre	Arrests	
Murder 0 0 0 0 Negligent Manslaughter 0 0 0 0 Kidnaping/Abduction 6 3 1 0 Forcible Rape 7 2 2 0 0 Forcible Sodomy 2 0 0 0 0 Sexual Assault WiObject 0 0 0 0 0 0 Forcible Fondling 12 6 5 0	TIBRS Group A Offenses	Reported	Cleared	Adult	Juvenile	
Negligent Manslaughter 0 0 0 Kidnaping/Abduction 6 3 1 0 Forcible Rape 7 2 2 0 Forcible Sodomy 2 0 0 0 Sexual Assault WObject 0 0 0 0 Forcible Fondling 12 6 5 0 Incest 1 0 0 0 Statutory Rape 7 4 4 0 Aggravated Assault 90 49 42 0 Simple Assault 106 44 33 3 1 1 0 Stalking 13 1 1 0	Crimes Against Persons					
Kidnaping/Abduction 6	Murder	0	0	0	0	
Kidnaping/Abduction 6	Negligent Manslaughter	0	0	0	0	
Forcible Rape Forcible Sodomy Forcible Sodomy Forcible Sodomy Forcible Sodomy Forcible Sodomy Forcible Fondling	' '	6	3	1	0	
Forcible Sodomy	· -	7	2	2	0	
Sexual Assault W/Object 0 0 0 0 Forcible Fondling 12 6 5 0 Incest 1 0 0 0 Statutory Rape 7 4 4 0 Aggravated Assault 90 49 42 0 Simple Assault 106 44 33 3 Intimidation 207 35 24 2 Stalking 13 1 1 0 Crimes Against Property 2 35 24 2 Stalking 0 0 0 0 0 Bribery 0 0 0 0 0 0 Bribery 0	<u> </u>	2	0	0	0	
Forcible Fondling	· ·	0	0	0	0	
Incest 1	· ·	12	6	5	0	
Aggravated Assault 90 49 42 0 Simple Assault 106 44 33 3 Intimidation 207 35 24 2 Stalking 13 1 1 0 Crimes Against Property 30 8 14 0 Bribery 0 0 0 0 Burglary 213 25 30 2 Counterfeiting/Forgery 30 18 14 0 Destruction/Damage/Vandalism 211 16 12 1 Embezzlement 0 0 0 0 Extortion/Blackmail 0 0 0 0 Extortion/Blackmail 0 0 0 0 Fraud - False Pretenses 29 11 7 1 Fraud - Gredit Card/ATM 9 2 2 0 Fraud - Wire 0 0 0 0 Robbery 0 0	Incest	1				
Aggravated Assault 90 49 42 0 Simple Assault 106 44 33 3 Intimidation 207 35 24 2 Stalking 13 1 1 0 Crimes Against Property 30 8 14 0 Bribery 0 0 0 0 Burglary 213 25 30 2 Counterfeiting/Forgery 30 18 14 0 Destruction/Damage/Vandalism 211 16 12 1 Embezzlement 0 0 0 0 Extortion/Blackmail 0 0 0 0 Extortion/Blackmail 0 0 0 0 Fraud - False Pretenses 29 11 7 1 Fraud - Gredit Card/ATM 9 2 2 0 Fraud - Wire 0 0 0 0 Robbery 0 0	Statutory Rape	7	4	4	0	
Simple Assault 106 44 33 3 Intimidation 207 35 24 2 Stalking 13 1 1 0 Crimes Against Property 0	, ,	90				
Intimidation 207 35 24 2 2 Stalking 13 1 1 1 0 0 Crimes Against Property		106	44	33		
Stalking	Intimidation		35			
Crimes Against Property Arson 0 0 0 0 Bribery 0 0 0 0 Burglary 213 25 30 2 Counterfeiting/Forgery 30 18 14 0 Destruction/Damage/Vandalism 211 16 12 1 Embezzlement 0 0 0 0 0 Extortion/Blackmail 0 0 0 0 0 0 Extortion/Blackmail 0 <	Stalking					
Arson	· ·					
Bribery	Arson	0	Ω	O	0	
Burglary 213 25 30 2	Bribery	0		0	0	
Counterfeiting/Forgery 30 18 14 0 Destruction/Damage/Vandalism 211 16 12 1 Embezzlement 0 0 0 0 Extortion/Blackmail 0 0 0 0 Fraud - False Pretenses 29 11 7 1 Fraud - Credit Card/ATM 9 2 2 0 Fraud - Impersonation 12 2 1 0 Fraud - Welfare 0 0 0 0 Fraud - Welfare 0 <t< td=""><td>•</td><td>213</td><td>25</td><td>30</td><td>2</td></t<>	•	213	25	30	2	
Destruction/Damage/Vandalism 211 16 12 1 Embezzlement 0 0 0 0 Extortion/Blackmail 0 0 0 0 Fraud - False Pretenses 29 11 7 1 Fraud - Credit Card/ATM 9 2 2 0 Fraud - Impersonation 12 2 1 0 Fraud - Welfare 0 0 0 0 Fraud - Welfare 0 0	= -					
Embezzlement 0 0 0 Extortion/Blackmail 0 0 0 Fraud - False Pretenses 29 11 7 1 Fraud - Credit Card/ATM 9 2 2 0 Fraud - Impersonation 12 2 1 0 Fraud - Welfare 0 0 0 0 Fraud - Wire 0 0 0 0 Motor Vehicle Theft 30 6 6 0 Robbery 0 0 0 0 Stolen Property Offenses 2 1 0 0 Theft - Pocket-picking 5 0 0 0 Theft - Porsetting Snatching 1 0 0 0 Theft - Shoplifting 35 8 6	, , ,		_			
Extortion/Blackmail	Embezzlement	0			0	
Fraud - False Pretenses 29 11 7 1 Fraud - Credit Card/ATM 9 2 2 0 Fraud - Impersonation 12 2 1 0 Fraud - Welfare 0 0 0 0 Fraud - Wire 0 0 0 0 Motor Vehicle Theft 30 6 6 0 Robbery 0 0 0 0 Stolen Property Offenses 2 1 0 0 Theft - Pocket-picking 5 0 0 0 Theft - Poscket-picking 5 0 0 0 Theft - Porse Snatching 1 0 0 0 Theft - Shoplifting 35 8 6 1 Theft From Building <td> Extortion/Blackmail</td> <td>0</td> <td></td> <td></td> <td></td>	 Extortion/Blackmail	0				
Fraud - Credit Card/ATM 9 2 2 0 Fraud - Impersonation 12 2 1 0 Fraud - Welfare 0 0 0 0 Fraud - Wire 0 0 0 0 Motor Vehicle Theft 30 6 6 0 Robbery 0 0 0 0 Stolen Property Offenses 2 1 0 0 Stolen Property Offenses 2 1 0 0 Theft - Pocket-picking 5 0 0 0 Theft - Pocket-picking 5 0 0 0 Theft - Pocket-picking 5 0 0 0 Theft - Porse Snatching 1 0 0 0 Theft - Purse Snatching 1 0 0 0 Theft - Shoplifting 35 8 6 1 Theft - Shoplifting 35 8 6 1 Theft From Motor Vehicle	Fraud - False Pretenses	29	11			
Fraud - Impersonation 12 2 1 0 Fraud - Welfare 0 0 0 0 Fraud - Wire 0 0 0 0 Motor Vehicle Theft 30 6 6 0 Robbery 0 0 0 0 Stolen Property Offenses 2 1 0 0 Theft - Pocket-picking 5 0 0 0 Theft - Poscetiting 1 0 0 0 Theft - Purse Snatching 1 0 0 0 Theft From Building 35 8 6 1 Theft From Building 35 8 6 1 Theft From Motor Vehicle	Fraud - Credit Card/ATM				_	
Fraud - Welfare 0 0 0 0 Fraud - Wire 0 0 0 0 Motor Vehicle Theft 30 6 6 0 Robbery 0 0 0 0 Stolen Property Offenses 2 1 0 0 Theft - Pocket-picking 5 0 0 0 Theft - Pocket-picking 1 0 0 0 Theft - Pocket-picking 1 0 0 0 Theft - Poscet-picking 1 0 0 0 Theft - Purse Snatching 1 0 0 0 Theft - Shoplifting 9 4 4 0 Theft - Shoplifting 35 8 6 1 Theft From Building 35 8 6 1 Theft From Motor Vehicle 30 2 0 0 Theft From Motor Vehicle Parts 21 3 4 0 Theft - All Other Larcen	Fraud - Impersonation	12			0	
Fraud - Wire 0 0 0 0 Motor Vehicle Theft 30 6 6 0 Robbery 0 0 0 0 Stolen Property Offenses 2 1 0 0 Theft - Pocket-picking 5 0 0 0 Theft - Pocket-picking 1 0 0 0 Theft - Pocket-picking 1 0 0 0 Theft - Purse Snatching 1 0 0 0 Theft - Shoplifting 9 4 4 0 Theft From Building 35 8 6 1 Theft From Building 35 8 6 1 Theft From Motor Vehicle 30 2 0 0 Theft of Motor Vehicle Parts 21 3 4 0 Theft of Motor Vehicle Parts 21 3 4 0 Truefl - All Other Larceny 241 53 52 0 Crim	Fraud - Welfare	0	0	0		
Robbery 0 0 0 Stolen Property Offenses 2 1 0 0 Theft - Pocket-picking 5 0 0 0 Theft - Purse Snatching 1 0 0 0 Theft - Purse Snatching 1 0 0 0 Theft - Purse Snatching 1 0 0 0 Theft - Shoplifting 9 4 4 0 Theft - Shoplifting 9 4 4 0 Theft From Building 35 8 6 1 Theft From Building 35 8 6 1 Theft From Motor Vehicle 30 2 0 0 Theft of Motor Vehicle Parts 21 3 4 0 Theft - All Other Larceny 241 53 52 0 Crimes Against Society 0 0 0 0 Drug/Narcotic Violations 150 143 158 2 Gambling - B	Fraud - Wire	0	0	0	0	
Robbery 0 0 0 Stolen Property Offenses 2 1 0 0 Theft - Pocket-picking 5 0 0 0 Theft - Purse Snatching 1 0 0 0 Theft - Purse Snatching 1 0 0 0 Theft - Purse Snatching 1 0 0 0 Theft - Shoplifting 9 4 4 0 Theft - Shoplifting 9 4 4 0 Theft From Building 35 8 6 1 Theft From Building 35 8 6 1 Theft From Motor Vehicle 30 2 0 0 Theft of Motor Vehicle Parts 21 3 4 0 Theft - All Other Larceny 241 53 52 0 Crimes Against Society 0 0 0 0 Drug/Narcotic Violations 150 143 158 2 Gambling - B	Motor Vehicle Theft	30				
Stolen Property Offenses 2 1 0 0 Theft - Pocket-picking 5 0 0 0 Theft - Purse Snatching 1 0 0 0 Theft - Purse Snatching 1 0 0 0 Theft - Shoplifting 9 4 4 0 Theft From Building 35 8 6 1 Theft From Coin Machine 1 0 0 0 Theft From Motor Vehicle 30 2 0 0 Theft of Motor Vehicle Parts 21 3 4 0 Theft of Motor Vehicle Parts 21 3 4 0 Theft of Motor Vehicle Parts 21 3 4 0 Theft - All Other Larceny 241 53 52 0 Crimes Against Society 0 0 0 0 Drug/Narcotic Equipment Violations 71 69 18 1 Gambling - Betting/Wagering 0 0 0 <td>Robberv</td> <td></td> <td></td> <td></td> <td></td>	Robberv					
Theft - Pocket-picking 5 0 0 0 Theft - Purse Snatching 1 0 0 0 Theft - Shoplifting 9 4 4 0 Theft From Building 35 8 6 1 Theft From Coin Machine 1 0 0 0 Theft From Motor Vehicle 30 2 0 0 Theft of Motor Vehicle Parts 21 3 4 0 Theft - All Other Larceny 241 53 52 0 Crimes Against Society 2 0 0 0 Drug/Narcotic Violations 150 143 158 2 Drug/Narcotic Equipment Violations 71 69 18 1 Gambling - Betting/Wagering 0 0 0 0 Gambling - Cperating/Promoting 0 0 0 0 Gambling - Sports Tampering 0 0 0 0 Pornography/Obscene Material 0 0	'	2	1	0		
Theft - Purse Snatching 1 0 0 Theft - Shoplifting 9 4 4 0 Theft From Building 35 8 6 1 Theft From Coin Machine 1 0 0 0 Theft From Motor Vehicle 30 2 0 0 Theft of Motor Vehicle Parts 21 3 4 0 Theft - All Other Larceny 241 53 52 0 Crimes Against Society Drug/Narcotic Violations 150 143 158 2 Drug/Narcotic Equipment Violations 71 69 18 1 Gambling - Betting/Wagering 0 0 0 0 Gambling - Operating/Promoting 0 0 0 0 Gambling - Sports Tampering 0 0 0 0 Pornography/Obscene Material 0 0 0 0 Prostitution 0 0 0 0 Overaging Law Violations 4		5	0	0	0	
Theft - Shoplifting 9 4 4 0 Theft From Building 35 8 6 1 Theft From Coin Machine 1 0 0 0 Theft From Motor Vehicle 30 2 0 0 Theft of Motor Vehicle Parts 21 3 4 0 Theft - All Other Larceny 241 53 52 0 Crimes Against Society 0 0 150 143 158 2 Drug/Narcotic Violations 71 69 18 1 1 Gambling - Betting/Wagering 0 0 0 0 Gambling - Operating/Promoting 0 0 0 0 Gambling - Equipment Violations 0 0 0 0 Gambling - Sports Tampering 0 0 0 0 Pornography/Obscene Material 0 0 0 0 Prostitution Assisting/Promoting 0 0 0 0 Weapon La	I	1	0	0	0	
Theft From Building 35 8 6 1 Theft From Coin Machine 1 0 0 0 Theft From Motor Vehicle 30 2 0 0 Theft of Motor Vehicle Parts 21 3 4 0 Theft - All Other Larceny 241 53 52 0 Crimes Against Society 0 0 143 158 2 Drug/Narcotic Violations 71 69 18 1 Gambling - Betting/Wagering 0 0 0 0 Gambling - Operating/Promoting 0 0 0 0 Gambling - Equipment Violations 0 0 0 0 Gambling - Sports Tampering 0 0 0 0 Prostitution 0 0 0 0 Prostitution Assisting/Promoting 0 0 0 0 Weapon Law Violations 4 4 1 0	•	9	4	4	0	
Theft From Coin Machine 1 0 0 0 Theft From Motor Vehicle 30 2 0 0 Theft of Motor Vehicle Parts 21 3 4 0 Theft - All Other Larceny 241 53 52 0 Crimes Against Society Drug/Narcotic Violations 150 143 158 2 Drug/Narcotic Equipment Violations 71 69 18 1 Gambling - Betting/Wagering 0 0 0 0 Gambling - Operating/Promoting 0 0 0 0 Gambling - Equipment Violations 0 0 0 0 Gambling - Sports Tampering 0 0 0 0 Pornography/Obscene Material 0 0 0 0 Prostitution 0 0 0 0 Weapon Law Violations 4 4 1 0	·	35	8		1	
Theft From Motor Vehicle 30 2 0 0 Theft of Motor Vehicle Parts 21 3 4 0 Theft - All Other Larceny 241 53 52 0 Crimes Against Society Drug/Narcotic Violations 150 143 158 2 Drug/Narcotic Equipment Violations 71 69 18 1 Gambling - Betting/Wagering 0 0 0 0 Gambling - Operating/Promoting 0 0 0 0 Gambling - Equipment Violations 0 0 0 0 Gambling - Sports Tampering 0 0 0 0 Pornography/Obscene Material 0 0 0 0 Prostitution 0 0 0 0 Weapon Law Violations 4 4 1 0	Theft From Coin Machine				0	
Theft - All Other Larceny 241 53 52 0 Crimes Against Society Brug/Narcotic Violations 150 143 158 2 Drug/Narcotic Equipment Violations 71 69 18 1 Gambling - Betting/Wagering 0 0 0 0 Gambling - Operating/Promoting 0 0 0 0 Gambling - Equipment Violations 0 0 0 0 Gambling - Sports Tampering 0 0 0 0 Pornography/Obscene Material 0 0 0 0 Prostitution 0 0 0 0 Prostitution Assisting/Promoting 0 0 0 0 Weapon Law Violations 4 4 1 0	Theft From Motor Vehicle	30	2	0	0	
Crimes Against Society 150 143 158 2 Drug/Narcotic Violations 71 69 18 1 Gambling - Betting/Wagering 0 0 0 0 Gambling - Operating/Promoting 0 0 0 0 Gambling - Equipment Violations 0 0 0 0 Gambling - Sports Tampering 0 0 0 0 Pornography/Obscene Material 0 0 0 0 Prostitution 0 0 0 0 Prostitution Assisting/Promoting 0 0 0 0 Weapon Law Violations 4 4 1 0	Theft of Motor Vehicle Parts	21	3	4	0	
Drug/Narcotic Violations 150 143 158 2 Drug/Narcotic Equipment Violations 71 69 18 1 Gambling - Betting/Wagering 0 0 0 0 Gambling - Operating/Promoting 0 0 0 0 Gambling - Equipment Violations 0 0 0 0 Gambling - Sports Tampering 0 0 0 0 Pornography/Obscene Material 0 0 0 0 Prostitution 0 0 0 0 Prostitution Assisting/Promoting 0 0 0 0 Weapon Law Violations 4 4 1 0	Theft - All Other Larceny	241	53	52	0	
Drug/Narcotic Violations 150 143 158 2 Drug/Narcotic Equipment Violations 71 69 18 1 Gambling - Betting/Wagering 0 0 0 0 Gambling - Operating/Promoting 0 0 0 0 Gambling - Equipment Violations 0 0 0 0 Gambling - Sports Tampering 0 0 0 0 Pornography/Obscene Material 0 0 0 0 Prostitution 0 0 0 0 Prostitution Assisting/Promoting 0 0 0 0 Weapon Law Violations 4 4 1 0	·					
Drug/Narcotic Equipment Violations 71 69 18 1 Gambling - Betting/Wagering 0 0 0 0 Gambling - Operating/Promoting 0 0 0 0 Gambling - Equipment Violations 0 0 0 0 Gambling - Sports Tampering 0 0 0 0 Pornography/Obscene Material 0 0 0 0 Prostitution 0 0 0 0 Prostitution Assisting/Promoting 0 0 0 0 Weapon Law Violations 4 4 1 0		150	143	158	2	
Gambling - Betting/Wagering 0 0 0 0 Gambling - Operating/Promoting 0 0 0 0 Gambling - Equipment Violations 0 0 0 0 Gambling - Sports Tampering 0 0 0 0 Pornography/Obscene Material 0 0 0 0 Prostitution 0 0 0 0 Prostitution Assisting/Promoting 0 0 0 0 Weapon Law Violations 4 4 1 0	"		69	18	1	
Gambling - Operating/Promoting 0 0 0 0 Gambling - Equipment Violations 0 0 0 0 Gambling - Sports Tampering 0 0 0 0 Pornography/Obscene Material 0 0 0 0 Prostitution 0 0 0 0 Prostitution Assisting/Promoting 0 0 0 0 Weapon Law Violations 4 4 1 0		0	0	0	0	
Gambling - Equipment Violations 0 0 0 0 Gambling - Sports Tampering 0 0 0 0 Pornography/Obscene Material 0 0 0 0 Prostitution 0 0 0 0 Prostitution Assisting/Promoting 0 0 0 0 Weapon Law Violations 4 4 1 0		0	0	0	0	
Gambling - Sports Tampering 0 0 0 0 Pornography/Obscene Material 0 0 0 0 Prostitution 0 0 0 0 Prostitution Assisting/Promoting 0 0 0 0 Weapon Law Violations 4 4 1 0						
Pornography/Obscene Material 0 0 0 0 Prostitution 0 0 0 0 Prostitution Assisting/Promoting 0 0 0 0 Weapon Law Violations 4 4 1 0		_				
Prostitution 0 0 0 0 Prostitution Assisting/Promoting 0 0 0 0 Weapon Law Violations 4 4 1 0	' '					
Prostitution Assisting/Promoting 0 0 0 0 Weapon Law Violations 4 4 1 0	Prostitution					
Weapon Law Violations 4 4 1 0						
·		4				
1,000 011 721 10	Total Group A Offenses	1,555	-	427	13	



Sequatchie County Sheriff's Department - 2008

2007 Population Estimate	N/A
Offense Overview	
Offense Total	298
Number Cleared	139
Percent Cleared	46.64 %
Group A Crimes per 100,000 population	N/A
Arrest Overview	
Total Arrests	464
Adult Arrests	458
Juvenile Arrests	6
Unknown Age	0
Arrests per 100,000 population	N/A
Average number offenses/incident	1.10

Domestic Violence Victims		
Offense	Reported	Cleared
Murder	0	0
Aggravated Assault	9	7
Simple Assault	25	22
Intimidation	6	3
Stalking	1	1
Forcible Rape	0	0
Forcible Sodomy	0	0
Sexual Assault W/Object	0	0
Forcible Fondling	1	0
Incest	0	0
Statutory Rape	0	0
Kidnaping/Abduction	0	0
Total	42	33

TIBRS Group B Arrests		
Offense	Adult	Juvenile
Bad Checks	16	0
Curfew/Vagrancy	0	0
Disorderly Conduct	9	0
DUI	71	0
Drunkenness	27	0
Family-Non Violent	1	0
Liquor Law Violations	5	0
Peeping Tom	0	0
Runaway	0	0
Trespass	5	0
All Other Offenses	199	1
Total Group B	333	1

	Offenses		Arrests	
TIBRS Group A Offenses	Reported	Cleared	Adult	Juvenile
Crimes Against Persons				
Murder	1	1	1	0
Negligent Manslaughter	0	0	0	0
Kidnaping/Abduction	1	0	0	0
Forcible Rape	3	2	0	1
Forcible Sodomy	0	0	0	0
Sexual Assault W/Object	0	0	0	0
Forcible Fondling	1	0	0	0
Incest	0	0	0	0
Statutory Rape	0	0	0	0
Aggravated Assault	17	12	11	1
Simple Assault	40	31	29	0
Intimidation	13	5	4	0
Stalking	3	2	2	0
Crimes Against Property				
Arson	3	1	2	0
Bribery	0	0	0	0
Burglary	24	2	2	0
Counterfeiting/Forgery	8	3	2	0
Destruction/Damage/Vandalism	18	3	2	0
Embezzlement	0	0	0	0
Extortion/Blackmail	0	0	0	0
Fraud - False Pretenses	3	2	2	0
Fraud - Credit Card/ATM	3	0	0	0
Fraud - Impersonation	3	2	2	0
Fraud - Welfare	0	0	0	0
Fraud - Wire	0	0	0	0
Motor Vehicle Theft	30	3	1	2
Robbery	0	0	0	0
Stolen Property Offenses	5	0	0	0
Theft - Pocket-picking		0	0	0
Theft - Purse Snatching	0	0	0	0
Theft - Shoplifting	0	0	0	0
Theft From Building	38	5	10	0
Theft From Coin Machine	1	0	0	0
Theft From Motor Vehicle	12	1	1	0
Theft of Motor Vehicle Parts	1	0	0	0
Theft - All Other Larceny	1	0	0	0
Crimes Against Society				
Drug/Narcotic Violations	50	45	49	1
Drug/Narcotic Equipment Violations	11	11	1	0
Gambling - Betting/Wagering	0	0	0	0
Gambling - Operating/Promoting		0	0	0
Gambling - Equipment Violations	0	0	0	0
Gambling - Sports Tampering		0	0	0
Pornography/Obscene Material	0	0	0	0
Prostitution	0	0	0	0
Prostitution Assisting/Promoting	0	0	0	0
Weapon Law Violations	8	8	4	0
Total Group A Offenses	298	139	125	5
Total Group A Gilchaca	230	133	123	J



Sevier County Sheriff's Department - 2008

2007 Population Estimate	N/A
Offense Overview	
Offense Total	4,264
Number Cleared	1,892
Percent Cleared	44.37 %
Group A Crimes per 100,000 population	N/A
Arrest Overview	
Total Arrests	901
Adult Arrests	827
Juvenile Arrests	74
Unknown Age	0
Arrests per 100,000 population	N/A
Average number offenses/incident	1.07

Domestic Violence Victims		
Offense	Reported	Cleared
Murder	0	0
Aggravated Assault	41	39
Simple Assault	362	356
Intimidation	221	218
Stalking	4	4
Forcible Rape	2	1
Forcible Sodomy	0	0
Sexual Assault W/Object	0	0
Forcible Fondling	48	35
Incest	0	0
Statutory Rape	1	1
Kidnaping/Abduction	0	0
Total	679	654

TIBRS Group B Arrests		
Offense	Adult	Juvenile
Bad Checks	0	0
Curfew/Vagrancy	0	0
Disorderly Conduct	6	3
DUI	33	1
Drunkenness	25	0
Family-Non Violent	1	0
Liquor Law Violations	3	2
Peeping Tom	0	0
Runaway	0	13
Trespass	1	0
All Other Offenses	67	4
Total Group B	136	23

	Offenses		Arrests	
TIBRS Group A Offenses	Reported	Cleared	Adult	Juvenile
Crimes Against Persons				
Murder	0	0	0	0
Negligent Manslaughter	0	0	0	0
Kidnaping/Abduction	1	1	0	0
Forcible Rape	19	11	3	1
Forcible Sodomy	0	0	0	0
Sexual Assault W/Object	0	0	0	0
Forcible Fondling	85	62	4	1
Incest	1	0	0	0
Statutory Rape	8	6	1	0
Aggravated Assault	111	101	47	2
Simple Assault	538	522	157	13
Intimidation	375	357	25	0
Stalking	14	11	0	0
Crimes Against Property				
Arson	2	0	0	0
Bribery	0	0	0	0
Burglary	1,110	138	127	6
Counterfeiting/Forgery	33	17	15	0
Destruction/Damage/Vandalism	740	166	14	6
Embezzlement	2	0	0	0
Extortion/Blackmail	0	0	0	0
Fraud - False Pretenses	23	14	2	0
Fraud - Credit Card/ATM	9	5	2	0
Fraud - Impersonation	12	5	2	0
Fraud - Welfare	0	0	0	0
Fraud - Wire		0	0	0
Motor Vehicle Theft	125	50	25	2
Robbery	6	1	2	0
Stolen Property Offenses	0	0	0	0
Theft - Pocket-picking	0	0	0	0
Theft - Purse Snatching	0	0	0	0
Theft - Shoplifting	9	6	2	0
Theft From Building	204	61	29	2
Theft From Coin Machine	3	1	1	0
Theft From Motor Vehicle	109	21	14	1
Theft of Motor Vehicle Parts	7	2	0	0
Theft - All Other Larceny	544	163	50	7
Crimes Against Society	344	100	30	,
Drug/Narcotic Violations	152	150	158	9
Drug/Narcotic Equipment Violations	17	16	7	1
Gambling - Betting/Wagering	0	0	0	0
	0		0	0
Gambling - Operating/Promoting Gambling - Equipment Violations	0	0	0	0
		0	0	0
Gambling - Sports Tampering	0	1	_	
Pornography/Obscene Material			0	0
Prostitution Assisting/Promoting	0	0	0	0
Prostitution Assisting/Promoting Weapon Law Violations	0	0 4	0	0
				51
Total Group A Offenses	4,264	1,892	691	51



Shelby County Sheriff's Department - 2008

2007 Population Estimate	N/A
Offense Overview	
Offense Total	9,585
Number Cleared	2,066
Percent Cleared	21.55 %
Group A Crimes per 100,000 population	N/A
Arrest Overview	
Total Arrests	2,612
Adult Arrests	1,817
Juvenile Arrests	795
Unknown Age	0
Arrests per 100,000 population	N/A
Average number offenses/incident	1.13

Domestic Violence Victims		
Offense	Reported	Cleared
Murder	3	2
Aggravated Assault	124	68
Simple Assault	1,042	386
Intimidation	207	12
Stalking	22	3
Forcible Rape	13	3
Forcible Sodomy	3	0
Sexual Assault W/Object	1	1
Forcible Fondling	20	4
Incest	1	1
Statutory Rape	5	1
Kidnaping/Abduction	10	1
Total	1,451	482

TIBRS Group B Arrests		
Offense	Adult	Juvenile
Bad Checks	0	0
Curfew/Vagrancy	0	21
Disorderly Conduct	42	69
DUI	240	4
Drunkenness	11	8
Family-Non Violent	1	0
Liquor Law Violations	5	1
Peeping Tom	0	0
Runaway	0	14
Trespass	14	14
All Other Offenses	232	33
Total Group B	545	164

	Offenses		Arrests	
TIBRS Group A Offenses	Reported	Cleared	Adult	Juvenile
Crimes Against Persons				
Murder	4	2	3	0
Negligent Manslaughter	0	0	0	0
Kidnaping/Abduction	11	2	4	1
Forcible Rape	39	8	0	5
Forcible Sodomy	11	5	0	0
Sexual Assault W/Object	5	4	0	1
Forcible Fondling	55	15	2	4
Incest	1	1	0	0
Statutory Rape	10	2	2	0
Aggravated Assault	365	168	99	40
Simple Assault	1,829	755	418	283
Intimidation	683	34	1	7
Stalking	48	5	4	0
Crimes Against Property	40	3	4	U
	04	9	0	
Arson	21		8	0
Bribery		0	0	0
Burglary	1,309	94	72	45
Counterfeiting/Forgery	88	33	31	3
Destruction/Damage/Vandalism	1,075	95	32	37
Embezzlement	51	17	16	1
Extortion/Blackmail	3	1	0	2
Fraud - False Pretenses	49	4	2	0
Fraud - Credit Card/ATM	12	1	4	2
Fraud - Impersonation	151	7	8	0
Fraud - Welfare	0	0	0	0
Fraud - Wire	4	0	0	0
Motor Vehicle Theft	225	11	23	7
Robbery	82	19	15	24
Stolen Property Offenses	191	83	82	0
Theft - Pocket-picking	5	2	2	1
Theft - Purse Snatching	0	0	0	0
Theft - Shoplifting	181	77	68	27
Theft From Building	384	50	26	22
Theft From Coin Machine	1	0	0	0
Theft From Motor Vehicle	717	13	7	4
Theft of Motor Vehicle Parts	231	7	10	0
Theft - All Other Larceny	683	48	33	10
Crimes Against Society				
Drug/Narcotic Violations	751	309	248	76
Drug/Narcotic Equipment Violations	171	89	9	9
Gambling - Betting/Wagering	0	0	0	0
Gambling - Operating/Promoting	1	1	0	0
Gambling - Equipment Violations	0	0	0	0
Gambling - Sports Tampering	0	0	0	0
Pornography/Obscene Material	0	0	0	0
Prostitution	1	1	1	0
Prostitution Assisting/Promoting	1	1	0	0
Weapon Law Violations	135	93	42	20
Total Group A Offenses	9,585	2,066	1,272	631



Smith County Sheriff's Department - 2008

2007 Population Estimate	N/A
Offense Overview	
Offense Total	9
Number Cleared	6
Percent Cleared	66.67 %
Group A Crimes per 100,000 population	N/A
Arrest Overview	
Total Arrests	14
Adult Arrests	14
Juvenile Arrests	0
Unknown Age	0
Arrests per 100,000 population	N/A
Average number offenses/incident	1.13

Domestic Violence Victims		
Offense	Reported	Cleared
Murder	0	0
Aggravated Assault	0	0
Simple Assault	2	2
Intimidation	1	1
Stalking	0	0
Forcible Rape	0	0
Forcible Sodomy	0	0
Sexual Assault W/Object	0	0
Forcible Fondling	0	0
Incest	0	0
Statutory Rape	0	0
Kidnaping/Abduction	0	0
Total	3	3

TIBRS Group B Arrests		
Offense	Adult	Juvenile
Bad Checks	1	0
Curfew/Vagrancy	0	0
Disorderly Conduct	0	0
DUI	2	0
Drunkenness	3	0
Family-Non Violent	0	0
Liquor Law Violations	1	0
Peeping Tom	0	0
Runaway	0	0
Trespass	0	0
All Other Offenses	2	0
Total Group B	9	0

	Offer	nses	Arre	ests
TIBRS Group A Offenses	Reported	Cleared	Adult	Juvenile
Crimes Against Persons				
Murder	0	0	0	0
Negligent Manslaughter	0	0	0	0
Kidnaping/Abduction	0	0	0	0
Forcible Rape	0	0	0	0
Forcible Sodomy	0	0	0	0
Sexual Assault W/Object	0	0	0	0
Forcible Fondling	0	0	0	0
Incest	0	0	0	
		0		
Statutory Rape	0		0	0
Aggravated Assault	0	0	0	0
Simple Assault	2	2	2	0
Intimidation	2	1	1	0
Stalking	0	0	0	0
Crimes Against Property				
Arson	0	0	0	0
Bribery	0	0	0	0
Burglary	0	0	0	0
Counterfeiting/Forgery	0	0	0	0
Destruction/Damage/Vandalism	0	0	0	0
Embezzlement	0	0	0	0
Extortion/Blackmail	0	0	0	0
Fraud - False Pretenses	o	0	0	0
Fraud - Credit Card/ATM	0	0	0	0
Fraud - Impersonation	0	0	0	0
Fraud - Welfare	0	0	0	0
Fraud - Wire	0	0	0	0
Motor Vehicle Theft	1	0	0	0
Robbery	0	0	0	0
Stolen Property Offenses	0	0	0	0
Theft - Pocket-picking	0	0	0	
Theft - Purse Snatching		0	0	
		0	0	
Theft - Shoplifting	0	0	0	
Theft From Building	1	0	0	0
Theft From Coin Machine	0	0	0	0
Theft From Motor Vehicle	0	0	0	0
Theft of Motor Vehicle Parts	0	0	0	0
Theft - All Other Larceny	0	0	0	0
Crimes Against Society				
Drug/Narcotic Violations	2	2	2	0
Drug/Narcotic Equipment Violations	1	1	0	0
Gambling - Betting/Wagering	0	0	0	0
Gambling - Operating/Promoting	0	0	0	0
Gambling - Equipment Violations	0	0	0	0
Gambling - Sports Tampering	0	0	0	0
Pornography/Obscene Material	0	0	0	О
Prostitution	0	0	0	0
Prostitution Assisting/Promoting	0	0	0	0
Weapon Law Violations	0	0	0	0
Total Group A Offenses	9	6	5	0



Data very low for entire year. Please check www.tncrimeonline.com for updated data.

Stewart County Sheriff's Department - 2008

2007 Population Estimate	N/A
Offense Overview	
Offense Total	521
Number Cleared	244
Percent Cleared	46.83 %
Group A Crimes per 100,000 population	N/A
Arrest Overview	
Total Arrests	709
Adult Arrests	637
Juvenile Arrests	72
Unknown Age	0
Arrests per 100,000 population	N/A
Average number offenses/incident	1.25

Domestic Violence Victims		
Offense	Reported	Cleared
Murder	0	0
Aggravated Assault	16	16
Simple Assault	62	56
Intimidation	14	8
Stalking	1	1
Forcible Rape	3	3
Forcible Sodomy	3	3
Sexual Assault W/Object	0	0
Forcible Fondling	0	0
Incest	0	0
Statutory Rape	0	0
Kidnaping/Abduction	2	2
Total	101	89

TIBRS Group B Arrests		
Offense	Adult	Juvenile
Bad Checks	45	0
Curfew/Vagrancy	0	0
Disorderly Conduct	3	11
DUI	31	0
Drunkenness	9	2
Family-Non Violent	0	0
Liquor Law Violations	6	4
Peeping Tom	1	0
Runaway	0	1
Trespass	14	0
All Other Offenses	345	24
Total Group B	454	42

	Offenses		Arrests	
TIBRS Group A Offenses	Reported	Cleared	Adult	Juvenile
Crimes Against Persons				
Murder	0	0	0	0
Negligent Manslaughter	0	0	0	0
Kidnaping/Abduction	2	2	2	0
Forcible Rape	4	3	3	0
Forcible Sodomy	3	3	1	0
Sexual Assault W/Object	0	0	0	0
Forcible Fondling	3	3	2	1
Incest	0	0	0	0
Statutory Rape	0	0	0	0
Aggravated Assault	39	34	23	2
Simple Assault	82	70	61	5
Intimidation	16	9	9	0
Stalking	2	2	2	0
Crimes Against Property				
Arson	3	1	0	0
Bribery	0	0	0	0
Burglary	97	14	12	12
Counterfeiting/Forgery	8	4	2	0
Destruction/Damage/Vandalism	105	35	17	0
Embezzlement	1	0	0	0
Extortion/Blackmail	0	0	0	0
Fraud - False Pretenses	11	4	3	0
Fraud - Faise Pretenses Fraud - Credit Card/ATM	10	2	3 1	0
		1		
Fraud - Impersonation Fraud - Welfare	10	-	1	0
Fraud - Wire		0	0	0
Motor Vehicle Theft	0		0	0
	17	5	5	1
Robbery	0	0	0	0
Stolen Property Offenses	0	0	0	0
Theft - Pocket-picking	0	0	0	0
Theft - Purse Snatching	0	0	0	0
Theft - Shoplifting	0	0	0	0
Theft From Building	17	3	4	0
Theft From Coin Machine Theft From Motor Vehicle	0	0	0	0
	3	0	0	0
Theft of Motor Vehicle Parts	1	0	0	0
Theft - All Other Larceny Crimes Against Society	44	8	9	0
	04	20	20	
Drug/Narcotic Violations	21	20	22	6
Drug/Narcotic Equipment Violations	15	14	3	1
Gambling - Betting/Wagering	0	0	0	0
Gambling - Operating/Promoting	0	0	0	0
Gambling - Equipment Violations	0	0	0	0
Gambling - Sports Tampering	0	0	0	0
Pornography/Obscene Material	1	1	1	0
Prostitution	0	0	0	0
Prostitution Assisting/Promoting	0	0	0	0
Weapon Law Violations	6	6	0	2
Total Group A Offenses	521	244	183	30



Data low for 11/08. Please check www.tncrimeonline.com for updated data.

Sullivan County Sheriff's Department - 2008

2007 Population Estimate	N/A
Offense Overview	
Offense Total	4,955
Number Cleared	1,818
Percent Cleared	36.69 %
Group A Crimes per 100,000 population	N/A
Arrest Overview	
Total Arrests	3,923
Adult Arrests	3,686
Juvenile Arrests	237
Unknown Age	0
Arrests per 100,000 population	N/A
Average number offenses/incident	1.16

Domestic Violence Victims		
Offense	Reported	Cleared
Murder	1	1
Aggravated Assault	86	73
Simple Assault	711	411
Intimidation	129	52
Stalking	10	6
Forcible Rape	14	4
Forcible Sodomy	12	4
Sexual Assault W/Object	2	1
Forcible Fondling	40	21
Incest	3	1
Statutory Rape	1	1
Kidnaping/Abduction	9	6
Total	1,018	581

TIBRS Group B Arrests		
Offense	Adult	Juvenile
Bad Checks	6	0
Curfew/Vagrancy	0	0
Disorderly Conduct	8	0
DUI	218	2
Drunkenness	29	0
Family-Non Violent	3	0
Liquor Law Violations	4	1
Peeping Tom	1	0
Runaway	0	48
Trespass	6	0
All Other Offenses	2,561	13
Total Group B	2,836	64

	Offenses		Arrests	
TIBRS Group A Offenses	Reported	Cleared	Adult	Juvenile
Crimes Against Persons				
Murder	1	1	1	0
Negligent Manslaughter	0	0	0	0
Kidnaping/Abduction	14	8	6	0
Forcible Rape	44	15	3	0
Forcible Sodomy	21	7	0	1
Sexual Assault W/Object	5	3	0	1
Forcible Fondling	95	37	3	0
Incest	3	1	0	1
Statutory Rape	10	4	3	0
Aggravated Assault	210	159	89	13
Simple Assault	1,044	601	290	49
Intimidation	378	120	37	6
Stalking	16	9	3	0
Crimes Against Property				
Arson	17	2	0	0
Bribery	0	0	0	0
Burglary	704	103	57	14
Counterfeiting/Forgery	33	14	5	0
Destruction/Damage/Vandalism	637	114	53	31
Embezzlement	9	5	4	0
Extortion/Blackmail	0	0	0	0
Fraud - False Pretenses	84	17	6	0
Fraud - Credit Card/ATM	51	28	1	0
Fraud - Impersonation	72	23	14	1
Fraud - Welfare	0	0	0	0
Fraud - Wire	1	0	0	0
Motor Vehicle Theft	164	49	21	5
Robbery	14	8	2	0
Stolen Property Offenses	1	1	1	0
Theft - Pocket-picking	1	0	0	0
Theft - Purse Snatching	1	0	0	0
Theft - Shoplifting	11	0	0	0
Theft From Building	299	87	21	7
Theft From Coin Machine	0	0	0	0
Theft From Motor Vehicle	181	17	14	1
Theft of Motor Vehicle Parts	129	8	6	0
Theft - All Other Larceny	341	29	15	0
Crimes Against Society				
Drug/Narcotic Violations	206	198	169	35
Drug/Narcotic Equipment Violations	132	127	21	7
Gambling - Betting/Wagering	0	0	0	0
Gambling - Operating/Promoting	0	0	0	0
Gambling - Equipment Violations	0	0	0	0
Gambling - Sports Tampering	0	0	0	0
Pornography/Obscene Material	1	0	0	0
Prostitution	2	1	0	0
Prostitution Assisting/Promoting	0	0	0	0
Weapon Law Violations	23	22	5	1
Total Group A Offenses	4,955	1,818	850	173
rotal Group A Officiacs	7,333	1,010	050	113



Sumner County Sheriff's Department - 2008

2007 Population Estimate	N/A
Offense Overview	
Offense Total	2,555
Number Cleared	926
Percent Cleared	36.24 %
Group A Crimes per 100,000 population	N/A
Arrest Overview	
Total Arrests	5,065
Adult Arrests	4,810
Juvenile Arrests	255
Unknown Age	0
Arrests per 100,000 population	N/A
Average number offenses/incident	1.18

Domestic Violence Victims		
Offense	Reported	Cleared
Murder	0	0
Aggravated Assault	65	58
Simple Assault	301	202
Intimidation	121	24
Stalking	4	3
Forcible Rape	7	1
Forcible Sodomy	3	2
Sexual Assault W/Object	0	0
Forcible Fondling	19	14
Incest	1	0
Statutory Rape	0	0
Kidnaping/Abduction	2	1
Total	523	305

TIBRS Group B Arrests		
Offense	Adult	Juvenile
Bad Checks	815	2
Curfew/Vagrancy	0	3
Disorderly Conduct	8	18
DUI	281	3
Drunkenness	67	7
Family-Non Violent	2	0
Liquor Law Violations	9	5
Peeping Tom	0	0
Runaway	0	18
Trespass	13	4
All Other Offenses	2,998	59
Total Group B	4,193	119

	Offenses		Arrests	
TIBRS Group A Offenses	Reported	Cleared	Adult	Juvenile
Crimes Against Persons				
Murder	0	0	0	0
Negligent Manslaughter	0	0	0	0
Kidnaping/Abduction	3	2	0	0
Forcible Rape	13	1	0	0
Forcible Sodomy	7	4	0	2
Sexual Assault W/Object	0	0	0	0
Forcible Fondling	44	27	12	8
Incest	1	0	0	0
Statutory Rape	10	4	3	0
Aggravated Assault	122	94	61	9
Simple Assault	480	282	197	31
Intimidation	285	39	26	1
Stalking	7	3	3	0
Crimes Against Property				
Arson	8	1	1	0
Bribery	0	0	0	0
Burglary	239	41	42	11
Counterfeiting/Forgery	19	10	11	0
Destruction/Damage/Vandalism	353	51	30	12
Embezzlement	0	0	0	0
Extortion/Blackmail	1	0	0	0
Fraud - False Pretenses	79	34	31	0
Fraud - Credit Card/ATM	39	8	2	0
Fraud - Impersonation	23	8	7	1
Fraud - Welfare	0	0	0	0
Fraud - Wire	4	0	0	0
Motor Vehicle Theft	64	17	12	1
Robbery	8	5	3	0
Stolen Property Offenses	13	3	0	0
Theft - Pocket-picking	1	0	0	0
Theft - Purse Snatching	2	0	0	0
	3	2	2	•
Theft - Shoplifting Theft From Building	96	20	8	0 8
Theft From Coin Machine				
Theft From Motor Vehicle	0 78	0 19	0 7	0 4
Theft of Motor Vehicle Parts	45			0
Theft - All Other Larceny	271	38	5 26	6
Crimes Against Society	27 1	30	20	0
Drug/Narcotic Violations	137	121	103	32
Drug/Narcotic Equipment Violations	81	73	20	5
1 ' '				
Gambling - Betting/Wagering	0	0	0	0
Gambling - Operating/Promoting	0	0	0	0
Gambling - Equipment Violations	0	0	0	0
Gambling - Sports Tampering	0	0	0	0
Pornography/Obscene Material	2	1	0	0
Prostitution	1	0	0	0
Prostitution Assisting/Promoting	0	0	0	0
Weapon Law Violations	16	14	5	5
Total Group A Offenses	2,555	926	617	136



Tipton County Sheriff's Department - 2008

2007 Population Estimate	N/A
Offense Overview	
Offense Total	2,613
Number Cleared	912
Percent Cleared	34.90 %
Group A Crimes per 100,000 population	N/A
Arrest Overview	
Total Arrests	2,193
Adult Arrests	2,059
Juvenile Arrests	134
Unknown Age	0
Arrests per 100,000 population	N/A
Average number offenses/incident	1.16

Domestic Violence Victims		
Offense	Reported	Cleared
Murder	0	0
Aggravated Assault	170	159
Simple Assault	266	201
Intimidation	124	9
Stalking	0	0
Forcible Rape	8	4
Forcible Sodomy	1	0
Sexual Assault W/Object	0	0
Forcible Fondling	13	3
Incest	1	0
Statutory Rape	4	2
Kidnaping/Abduction	0	0
Total	587	378

TIBRS Group B Arrests		
Offense	Adult	Juvenile
Bad Checks	18	0
Curfew/Vagrancy	0	0
Disorderly Conduct	25	1
DUI	105	3
Drunkenness	55	1
Family-Non Violent	72	4
Liquor Law Violations	47	30
Peeping Tom	0	0
Runaway	0	4
Trespass	5	1
All Other Offenses	1,001	8
Total Group B	1,328	52

	Offenses		Arrests	
TIBRS Group A Offenses	Reported	Cleared	Adult	Juvenile
Crimes Against Persons				
Murder	0	0	0	0
Negligent Manslaughter	0	0	0	0
Kidnaping/Abduction	0	0	0	0
Forcible Rape	13	6	4	0
Forcible Sodomy	2	0	0	0
Sexual Assault W/Object	2	1	0	1
Forcible Fondling	38	6	2	1
Incest	1	0	0	0
Statutory Rape	6	4	4	0
Aggravated Assault	254	205	161	13
Simple Assault	384	226	171	32
Intimidation	405	15	14	1
Stalking	2	2	2	0
Crimes Against Property		2		0
	2	4	1	0
Arson	2	1	-	0
Bribery	0	0	0	0
Burglary	190	29	32	8
Counterfeiting/Forgery	41	13	10	0
Destruction/Damage/Vandalism	345	37	15	7
Embezzlement	6	2	2	0
Extortion/Blackmail	0	0	0	0
Fraud - False Pretenses	56	3	3	0
Fraud - Credit Card/ATM	17	2	1	0
Fraud - Impersonation	32	6	6	0
Fraud - Welfare	9	1	1	0
Fraud - Wire	3	0	0	0
Motor Vehicle Theft	112	22	13	9
Robbery	8	2	3	0
Stolen Property Offenses	0	0	0	0
Theft - Pocket-picking	4	0	0	0
Theft - Purse Snatching	0	0	0	0
Theft - Shoplifting	3	3	5	0
Theft From Building	100	9	6	0
Theft From Coin Machine	2	0	0	0
Theft From Motor Vehicle	77	7	5	0
Theft of Motor Vehicle Parts	65	3	4	0
Theft - All Other Larceny	128	13	15	0
Crimes Against Society				
Drug/Narcotic Violations	188	180	205	10
Drug/Narcotic Equipment Violations	92	89	25	0
Gambling - Betting/Wagering	0	0	0	0
Gambling - Operating/Promoting	0	0	0	0
Gambling - Equipment Violations	0	0	0	0
Gambling - Sports Tampering	0	0	0	0
Pornography/Obscene Material	1	0	0	0
Prostitution	0	0	0	0
Prostitution Assisting/Promoting	0	0	0	0
Weapon Law Violations	25	25	21	0
Total Group A Offenses	2,613	912	731	82



Unicoi County Sheriff's Department - 2008

2007 Population Estimate	N/A
Offense Overview	
Offense Total	408
Number Cleared	344
Percent Cleared	84.31 %
Group A Crimes per 100,000 population	N/A
Arrest Overview	
Total Arrests	592
Adult Arrests	582
Juvenile Arrests	10
Unknown Age	0
Arrests per 100,000 population	N/A
Average number offenses/incident	1.25

Domestic Violence Victims		
Offense	Reported	Cleared
Murder	0	0
Aggravated Assault	7	6
Simple Assault	58	49
Intimidation	10	7
Stalking	0	0
Forcible Rape	0	0
Forcible Sodomy	0	0
Sexual Assault W/Object	0	0
Forcible Fondling	3	2
Incest	0	0
Statutory Rape	0	0
Kidnaping/Abduction	0	0
Total	78	64

TIBRS Group B Arrests		
Offense	Adult	Juvenile
Bad Checks	0	0
Curfew/Vagrancy	1	0
Disorderly Conduct	9	1
DUI	112	0
Drunkenness	78	0
Family-Non Violent	2	0
Liquor Law Violations	7	1
Peeping Tom	0	0
Runaway	0	0
Trespass	5	0
All Other Offenses	54	4
Total Group B	268	6

	Offenses		Arrests	
TIBRS Group A Offenses	Reported	Cleared	Adult	Juvenile
Crimes Against Persons				
Murder	0	0	0	0
Negligent Manslaughter	1	1	0	0
Kidnaping/Abduction	2	2	1	0
Forcible Rape	0	0	0	0
Forcible Sodomy	1	1	1	0
Sexual Assault W/Object	0	0	0	0
Forcible Fondling	3	2	2	0
Incest	0	0	0	0
Statutory Rape	2	2	1	0
Aggravated Assault	9	8	8	0
Simple Assault	67	56	50	0
Intimidation	17	10	11	0
Stalking	2	1	1	0
Crimes Against Property				
Arson	0	0	0	0
Bribery	0	0	0	0
Burglary	12	6	9	1
Counterfeiting/Forgery	0	0	0	0
Destruction/Damage/Vandalism	19	6	3	0
Embezzlement	1	1	1	0
Extortion/Blackmail	0	0	0	0
Fraud - False Pretenses		0	0	0
Fraud - Credit Card/ATM	1	1	1	0
Fraud - Impersonation		1	1	0
Fraud - Welfare	0	0	0	0
Fraud - Wire	0	0	0	0
Motor Vehicle Theft	1	0	0	0
Robbery	0	0	0	0
Stolen Property Offenses	4	4	2	0
Theft - Pocket-picking	1	0	0	0
Theft - Purse Snatching	0	0	0	0
Theft - Shoplifting	8	7	8	0
Theft From Building	20	11	13	0
Theft From Coin Machine	0	0	0	0
Theft From Motor Vehicle	10	3	3	0
Theft of Motor Vehicle Parts	0	0	0	0
Theft - All Other Larceny	9	6	5	0
Crimes Against Society				
Drug/Narcotic Violations	131	130	157	2
Drug/Narcotic Equipment Violations	75	75	33	0
Gambling - Betting/Wagering	0	0	0	0
Gambling - Operating/Promoting	0	0	0	0
Gambling - Equipment Violations	0	0	0	0
Gambling - Sports Tampering	0	0	0	0
Pornography/Obscene Material	0	0	0	0
Prostitution	0	0	0	0
Prostitution Assisting/Promoting	0	0	0	0
Weapon Law Violations	10	10	3	1
Total Group A Offenses	408	344	314	4
	L	.	•	



Union County Sheriff's Department - 2008

2007 Population Estimate	N/A
Offense Overview	
Offense Total	432
Number Cleared	131
Percent Cleared	30.32 %
Group A Crimes per 100,000 population	N/A
Arrest Overview	
Total Arrests	551
Adult Arrests	545
Juvenile Arrests	6
Unknown Age	0
Arrests per 100,000 population	N/A
Average number offenses/incident	1.08

Domestic Violence Victims		
Offense	Reported	Cleared
Murder	1	1
Aggravated Assault	11	11
Simple Assault	44	40
Intimidation	3	3
Stalking	0	0
Forcible Rape	0	0
Forcible Sodomy	0	0
Sexual Assault W/Object	0	0
Forcible Fondling	0	0
Incest	0	0
Statutory Rape	1	1
Kidnaping/Abduction	0	0
Total	60	56

TIBRS Group B Arrests		
Offense	Adult	Juvenile
Bad Checks	19	0
Curfew/Vagrancy	0	0
Disorderly Conduct	5	0
DUI	56	0
Drunkenness	53	0
Family-Non Violent	45	0
Liquor Law Violations	9	1
Peeping Tom	0	0
Runaway	0	2
Trespass	2	0
All Other Offenses	236	0
Total Group B	425	3

	Offenses		Arrests	
TIBRS Group A Offenses	Reported	Cleared	Adult	Juvenile
Crimes Against Persons				
Murder	1	1	1	0
Negligent Manslaughter	0	0	0	0
Kidnaping/Abduction	0	0	0	0
Forcible Rape	0	0	0	0
Forcible Sodomy	0	0	0	0
Sexual Assault W/Object	0	0	0	0
Forcible Fondling	1	0	0	0
Incest	0	0	0	0
Statutory Rape	1	1	1	0
Aggravated Assault	16	12	11	0
Simple Assault	59	47	41	3
Intimidation	7	3	3	0
Stalking	0	0	0	0
Crimes Against Property				
Arson	0	0	0	0
Bribery	0	0	0	0
Burglary	110	8	12	0
Counterfeiting/Forgery	l 1	0	0	0
Destruction/Damage/Vandalism	40	2	2	0
Embezzlement	0	0	0	0
Extortion/Blackmail	0	0	0	0
Fraud - False Pretenses	4	0	0	0
Fraud - Credit Card/ATM	3	0	0	0
Fraud - Impersonation	0	0	0	0
Fraud - Welfare	0	0	0	0
Fraud - Wire	0	0	0	0
Motor Vehicle Theft	24	2	2	0
Robbery	3	1	0	0
Stolen Property Offenses	1	1	1	0
Theft - Pocket-picking	0	0	0	0
Theft - Purse Snatching		0	0	0
Theft - Shoplifting	3	1	1	0
Theft From Building	46	9	10	0
Theft From Coin Machine	0	0	0	0
Theft From Motor Vehicle	24	2	0	0
Theft of Motor Vehicle Parts	15	1	1	0
Theft - All Other Larceny	37	4	3	0
Crimes Against Society	01	_	o o	- O
Drug/Narcotic Violations	26	26	27	0
Drug/Narcotic Equipment Violations	6	6	1	0
Gambling - Betting/Wagering	0	0	0	0
Gambling - Derating/Promoting	0	0	0	0
Gambling - Operating/Promoting Gambling - Equipment Violations	0	0	0	0
Gambling - Equipment Violations Gambling - Sports Tampering	0	0	0	0
		0		0
Pornography/Obscene Material Prostitution	0		0	0
	0	0	0	
Prostitution Assisting/Promoting Weapon Law Violations	0	0 4	0	0
	432		3 120	0
Total Group A Offenses	432	131	120	3



Van Buren County Sheriff's Department - 2008

2007 Population Estimate	N/A
Offense Overview	
Offense Total	104
Number Cleared	21
Percent Cleared	20.19 %
Group A Crimes per 100,000 population	N/A
Arrest Overview	
Total Arrests	118
Adult Arrests	118
Juvenile Arrests	0
Unknown Age	0
Arrests per 100,000 population	N/A
Average number offenses/incident	1.02

Domestic Violence Victims		
Offense	Reported	Cleared
Murder	0	0
Aggravated Assault	2	0
Simple Assault	4	4
Intimidation	0	0
Stalking	0	0
Forcible Rape	0	0
Forcible Sodomy	0	0
Sexual Assault W/Object	0	0
Forcible Fondling	0	0
Incest	0	0
Statutory Rape	0	0
Kidnaping/Abduction	0	0
Total	6	4

TIBRS Group B Arrests		
Offense	Adult	Juvenile
Bad Checks	1	0
Curfew/Vagrancy	0	0
Disorderly Conduct	0	0
DUI	3	0
Drunkenness	4	0
Family-Non Violent	0	0
Liquor Law Violations	0	0
Peeping Tom	0	0
Runaway	0	0
Trespass	0	0
All Other Offenses	90	0
Total Group B	98	0

	Offenses		Arrests	
TIBRS Group A Offenses	Reported	Cleared	Adult	Juvenile
Crimes Against Persons				
Murder	0	0	0	0
Negligent Manslaughter	0	0	0	0
Kidnaping/Abduction	0	0	0	0
Forcible Rape	0	0	0	0
Forcible Sodomy	0	0	0	0
Sexual Assault W/Object	0	0	0	0
Forcible Fondling	0	0	0	0
Incest	0	0	0	0
Statutory Rape	0	0	0	0
Aggravated Assault	6	4	4	0
Simple Assault	12	10	10	0
Intimidation	1	0	0	0
Stalking	1	0	0	0
Crimes Against Property				
Arson	1	0	0	0
Bribery	0	0	0	0
Burglary	13	0	0	0
Counterfeiting/Forgery	0	0	0	0
Destruction/Damage/Vandalism	17	0	0	0
 Embezzlement	0	0	0	0
Extortion/Blackmail	0	0	0	0
Fraud - False Pretenses	0	0	0	0
Fraud - Credit Card/ATM	0	0	0	0
Fraud - Impersonation	0	0	0	0
Fraud - Welfare	0	0	0	0
Fraud - Wire	0	0	0	0
Motor Vehicle Theft	7	1	1	0
Robbery	0	0	0	0
Stolen Property Offenses	0	0	0	0
Theft - Pocket-picking	0	0	0	0
Theft - Purse Snatching	0	0	0	0
Theft - Shoplifting	0	0	0	0
Theft From Building	17	1	1	0
Theft From Coin Machine	0	0	0	0
Theft From Motor Vehicle	2	0	0	0
Theft of Motor Vehicle Parts	1	0	0	0
Theft - All Other Larceny	21	0	0	0
Crimes Against Society				
Drug/Narcotic Violations	3	3	3	0
Drug/Narcotic Equipment Violations	1	1	0	0
Gambling - Betting/Wagering	0	0	0	0
Gambling - Operating/Promoting	0	0	0	0
Gambling - Equipment Violations	0	0	0	0
Gambling - Sports Tampering	0	0	0	0
Pornography/Obscene Material	0	0	0	0
Prostitution	0	0	0	0
Prostitution Assisting/Promoting	0	0	0	0
Weapon Law Violations	1	1	1	0
Total Group A Offenses	104	21	20	0
Total Group A Offenses	104	41	20	ı o



Warren County Sheriff's Department - 2008

2007 Population Estimate	N/A
Offense Overview	
Offense Total	826
Number Cleared	350
Percent Cleared	42.37 %
Group A Crimes per 100,000 population	N/A
Arrest Overview	
Total Arrests	1,305
Adult Arrests	1,196
Juvenile Arrests	109
Unknown Age	0
Arrests per 100,000 population	N/A
Average number offenses/incident	1.09

Domestic Violence Victims		
Offense	Reported	Cleared
Murder	0	0
Aggravated Assault	18	18
Simple Assault	82	65
Intimidation	2	1
Stalking	1	1
Forcible Rape	1	1
Forcible Sodomy	0	0
Sexual Assault W/Object	0	0
Forcible Fondling	1	0
Incest	0	0
Statutory Rape	0	0
Kidnaping/Abduction	3	3
Total	108	89

TIBRS Group B Arrests		
Offense	Adult	Juvenile
Bad Checks	24	0
Curfew/Vagrancy	0	0
Disorderly Conduct	9	13
DUI	47	0
Drunkenness	52	2
Family-Non Violent	51	0
Liquor Law Violations	8	0
Peeping Tom	0	0
Runaway	0	10
Trespass	4	0
All Other Offenses	716	29
Total Group B	911	54

	Offenses		Arrests	
TIBRS Group A Offenses	Reported	Cleared	Adult	Juvenile
Crimes Against Persons				
Murder	0	0	0	0
Negligent Manslaughter	0	0	0	0
Kidnaping/Abduction	4	4	2	0
Forcible Rape	1	1	1	0
Forcible Sodomy	0	0	0	0
Sexual Assault W/Object	0	0	0	0
Forcible Fondling	5	3	1	1
Incest	0	0	0	0
Statutory Rape	3	2	2	0
Aggravated Assault	45	39	28	2
Simple Assault	125	90	81	14
Intimidation	6	5	5	1
Stalking	1	1	1	0
Crimes Against Property				
Arson	3	1	1	0
Bribery	0	0	0	0
Burglary	148	24	17	6
Counterfeiting/Forgery	7	1	2	0
Destruction/Damage/Vandalism	95	13	14	0
Embezzlement	2	2	4	0
Extortion/Blackmail	1	1	1	0
Fraud - False Pretenses	3	1	1	0
Fraud - Credit Card/ATM	0	0	0	0
Fraud - Impersonation	3	3	3	0
Fraud - Welfare	0	0	0	0
Fraud - Wire	0	0	0	0
Motor Vehicle Theft	44	9	12	3
Robbery	3	2	1	0
Stolen Property Offenses	3	3	2	0
Theft - Pocket-picking	1	0	0	0
Theft - Purse Snatching	0	0	0	0
Theft - Shoplifting	2	1	0	1
Theft From Building	44	9	6	1
Theft From Coin Machine	4	0	0	0
Theft From Motor Vehicle	28	3	3	0
Theft of Motor Vehicle Parts	34	1	2	0
Theft - All Other Larceny	102	22	26	2
Crimes Against Society				
Drug/Narcotic Violations	73	73	60	22
Drug/Narcotic Equipment Violations	28	28	1	0
Gambling - Betting/Wagering	0	0	0	0
Gambling - Operating/Promoting	1	1	3	0
Gambling - Equipment Violations	0	0	0	0
Gambling - Sports Tampering	0	0	0	0
Pornography/Obscene Material	0	0	0	0
Prostitution	0	0	0	0
Prostitution Assisting/Promoting	1	1	0	1
Weapon Law Violations	6	6	5	1
Total Group A Offenses	826	350	285	55



Washington County Sheriff's Department - 2008

2007 Population Estimate	N/A
Offense Overview	
Offense Total	2,731
Number Cleared	1,231
Percent Cleared	45.08 %
Group A Crimes per 100,000 population	N/A
Arrest Overview	
Total Arrests	3,323
Adult Arrests	3,182
Juvenile Arrests	141
Unknown Age	0
Arrests per 100,000 population	N/A
Average number offenses/incident	1.18

Domestic Violence Victims		
Offense	Reported	Cleared
Murder	1	1
Aggravated Assault	134	123
Simple Assault	358	308
Intimidation	156	67
Stalking	1	0
Forcible Rape	7	6
Forcible Sodomy	1	0
Sexual Assault W/Object	1	0
Forcible Fondling	0	0
Incest	0	0
Statutory Rape	3	2
Kidnaping/Abduction	5	5
Total	667	512

TIBRS Group B Arrests		
Offense	Adult	Juvenile
Bad Checks	1	0
Curfew/Vagrancy	0	7
Disorderly Conduct	17	3
DUI	103	1
Drunkenness	180	4
Family-Non Violent	2	0
Liquor Law Violations	8	5
Peeping Tom	0	0
Runaway	0	0
Trespass	8	1
All Other Offenses	2,074	23
Total Group B	2,393	44

	Offenses		Arrests	
TIBRS Group A Offenses	Reported	Cleared	Adult	Juvenile
Crimes Against Persons				
Murder	2	2	2	0
Negligent Manslaughter	0	0	0	0
Kidnaping/Abduction	7	7	6	0
Forcible Rape	14	8	4	0
Forcible Sodomy	2	1	0	0
Sexual Assault W/Object	1	0	0	0
Forcible Fondling	12	5	1	1
Incest	1	1	0	0
Statutory Rape	5	2	1	0
Aggravated Assault	223	196	135	11
Simple Assault	526	392	268	40
Intimidation	279	100	37	1
Stalking	1	0	0	0
Crimes Against Property				
Arson	7	2	1	2
Bribery	0	0	0	0
Burglary	372	61	55	3
Counterfeiting/Forgery	27	17	11	0
Destruction/Damage/Vandalism	300	61	16	6
Embezzlement	1	0	0	0
Extortion/Blackmail	0	0	0	0
Fraud - False Pretenses	14	1	1	0
Fraud - Credit Card/ATM	25	4	4	0
Fraud - Impersonation	36	13	8	1
Fraud - Welfare	0	0	0	0
Fraud - Wire		0	0	0
Motor Vehicle Theft	63	24	12	4
Robbery	10	24	2	0
Stolen Property Offenses	5	4	2	0
Theft - Pocket-picking	0	0	0	0
Theft - Purse Snatching		0	0	0
		0	0	0
Theft - Shoplifting Theft From Building	287	51	37	6
Theft From Coin Machine				
Theft From Motor Vehicle	99	0 12	0 11	0
Theft of Motor Vehicle Parts	36	3	3	1
Theft - All Other Larceny	124	20	15	1
Crimes Against Society	124	20	15	
Drug/Narcotic Violations	146	142	133	14
Drug/Narcotic Equipment Violations	77	75	16	
Gambling - Betting/Wagering	0	0	0	0
Gambling - Operating/Promoting	0	0	0	0
Gambling - Equipment Violations	0	0	0	0
Gambling - Sports Tampering	0	0	0	0
Pornography/Obscene Material	2	0	0	0
Prostitution	0	0	0	0
Prostitution Assisting/Promoting	0	0	0	0
Weapon Law Violations	26	25	8	4
Total Group A Offenses	2,731	1,231	789	97



Wayne County Sheriff's Department - 2008

2007 Population Estimate	N/A
Offense Overview	
Offense Total	348
Number Cleared	232
Percent Cleared	66.67 %
Group A Crimes per 100,000 population	N/A
Arrest Overview	
Total Arrests	777
Adult Arrests	765
Juvenile Arrests	12
Unknown Age	0
Arrests per 100,000 population	N/A
Average number offenses/incident	1.10

Domestic Violence Victims		
Offense	Reported	Cleared
Murder	0	0
Aggravated Assault	11	10
Simple Assault	31	29
Intimidation	7	4
Stalking	2	1
Forcible Rape	0	0
Forcible Sodomy	0	0
Sexual Assault W/Object	0	0
Forcible Fondling	0	0
Incest	0	0
Statutory Rape	0	0
Kidnaping/Abduction	0	0
Total	51	44

TIBRS Group B Arrests		
Offense	Adult	Juvenile
Bad Checks	85	0
Curfew/Vagrancy	0	0
Disorderly Conduct	12	1
DUI	44	0
Drunkenness	33	0
Family-Non Violent	20	0
Liquor Law Violations	11	1
Peeping Tom	0	0
Runaway	0	7
Trespass	6	0
All Other Offenses	364	2
Total Group B	575	11

	Offenses		Arrests	
TIBRS Group A Offenses	Reported	Cleared	Adult	Juvenile
Crimes Against Persons				
Murder	0	0	0	0
Negligent Manslaughter	0	0	0	0
Kidnaping/Abduction	0	0	0	0
Forcible Rape	1	0	0	0
Forcible Sodomy	0	0	0	0
Sexual Assault W/Object	0	0	0	0
Forcible Fondling	0	0	0	0
Incest	0	0	0	0
Statutory Rape	1	1	0	0
Aggravated Assault	17	14	12	0
Simple Assault	40	36	31	1
Intimidation	14	8	6	0
Stalking	3	2	2	0
Crimes Against Property				
Arson	6	1	1	0
Bribery	0	0	0	0
Burglary	26	3	4	0
Counterfeiting/Forgery	3	2	1	0
Destruction/Damage/Vandalism	31	10	4	0
Embezzlement	0	0	0	0
Extortion/Blackmail	0	0	0	0
Fraud - False Pretenses	0	0	0	0
Fraud - Credit Card/ATM		0	0	0
Fraud - Impersonation	0	0	0	0
Fraud - Welfare	0	0	0	0
Fraud - Wire	0	0	0	0
Motor Vehicle Theft	5	2	2	0
Robbery	0	0	0	0
1 '				0
Stolen Property Offenses Theft - Pocket-picking	0	0	0	0
• •	0	0	0	
Theft - Purse Snatching	0	0	0	0
Theft - Shoplifting	26	7	0	0
Theft From Building Theft From Coin Machine			4	0
Theft From Motor Vehicle	0 7	3	0	0
Theft of Motor Vehicle Parts				
Theft - All Other Larceny	4	0	0	0
Crimes Against Society	14	3	2	0
	105	110	117	0
Drug/Narcotic Violations	125	119	117	0
Drug/Narcotic Equipment Violations	24	21	2	0
Gambling - Betting/Wagering	0	0	0	
Gambling - Operating/Promoting	0	0	0	0
Gambling - Equipment Violations	0	0	0	0
Gambling - Sports Tampering	0	0	0	0
Pornography/Obscene Material	0	0	0	0
Prostitution	0	0	0	0
Prostitution Assisting/Promoting	0	0	0	0
Weapon Law Violations	0	0	0	0
Total Group A Offenses	348	232	190	1



Weakley County Sheriff's Department - 2008

2007 Population Estimate	N/A
Offense Overview	
Offense Total	603
Number Cleared	253
Percent Cleared	41.96 %
Group A Crimes per 100,000 population	N/A
Arrest Overview	
Total Arrests	1,423
Adult Arrests	1,400
Juvenile Arrests	23
Unknown Age	0
Arrests per 100,000 population	N/A
Average number offenses/incident	1.17

Domestic Violence Victims		
Offense	Reported	Cleared
Murder	3	3
Aggravated Assault	17	12
Simple Assault	70	34
Intimidation	32	8
Stalking	0	0
Forcible Rape	2	2
Forcible Sodomy	0	0
Sexual Assault W/Object	0	0
Forcible Fondling	0	0
Incest	0	0
Statutory Rape	0	0
Kidnaping/Abduction	1	1
Total	125	60

TIBRS Group B Arrests		
Offense	Adult	Juvenile
Bad Checks	394	0
Curfew/Vagrancy	0	0
Disorderly Conduct	8	0
DUI	46	0
Drunkenness	20	0
Family-Non Violent	9	0
Liquor Law Violations	14	7
Peeping Tom	0	0
Runaway	0	3
Trespass	6	0
All Other Offenses	681	0
Total Group B	1,178	10

	Offenses		Arrests	
TIBRS Group A Offenses	Reported	Cleared	Adult	Juvenile
Crimes Against Persons				
Murder	3	3	1	0
Negligent Manslaughter	0	0	0	0
Kidnaping/Abduction	1	1	1	0
Forcible Rape	4	4	3	0
Forcible Sodomy	0	0	0	0
Sexual Assault W/Object	0	0	0	0
Forcible Fondling	0	0	0	0
Incest	0	0	0	0
Statutory Rape	0	0	0	0
Aggravated Assault	35	24	17	0
Simple Assault	102	52	40	3
Intimidation	54	12	11	0
Stalking	0	0	0	0
Crimes Against Property				
Arson	1	0	0	0
Bribery	0	0	0	0
Burglary	90	23	26	3
Counterfeiting/Forgery	0	0	0	0
Destruction/Damage/Vandalism	70	20	9	3
Embezzlement	0	0	0	0
Extortion/Blackmail	0	0	0	0
Fraud - False Pretenses	19	4	4	0
Fraud - Credit Card/ATM	2	0	0	0
Fraud - Impersonation	4	2	2	0
Fraud - Welfare	0	0	0	0
Fraud - Wire	1	0	0	0
Motor Vehicle Theft	23	5	3	2
Robbery	2	2	2	0
Stolen Property Offenses	0	0	0	0
Theft - Pocket-picking	0	0	0	0
Theft - Purse Snatching	0	0	0	0
Theft - Shoplifting	0	0	0	0
Theft From Building	38	11	6	1
Theft From Coin Machine	1	0	0	0
Theft From Motor Vehicle	10	0	0	0
Theft of Motor Vehicle Parts	20	6	6	0
Theft - All Other Larceny	49	12	17	1
Crimes Against Society				
Drug/Narcotic Violations	38	37	55	0
Drug/Narcotic Equipment Violations	31	30	17	0
Gambling - Betting/Wagering	0	0	0	0
Gambling - Operating/Promoting	0	0	0	0
Gambling - Equipment Violations	0	0	0	0
Gambling - Sports Tampering	0	0	0	0
Pornography/Obscene Material	0	0	0	0
Prostitution	0	0	0	0
Prostitution Assisting/Promoting	0	0	0	0
Weapon Law Violations	5	5	2	0
Total Group A Offenses	603	253	222	13
Total Oroup A Orichaea	J 003	233	222	13



White County Sheriff's Department - 2008

2007 Population Estimate	N/A
Offense Overview	
Offense Total	921
Number Cleared	275
Percent Cleared	29.86 %
Group A Crimes per 100,000 population	N/A
Arrest Overview	
Total Arrests	581
Adult Arrests	560
Juvenile Arrests	21
Unknown Age	0
Arrests per 100,000 population	N/A
Average number offenses/incident	1.13

Domestic Violence Victims		
Offense	Reported	Cleared
Murder	1	1
Aggravated Assault	82	58
Simple Assault	69	47
Intimidation	21	4
Stalking	2	1
Forcible Rape	0	0
Forcible Sodomy	0	0
Sexual Assault W/Object	0	0
Forcible Fondling	2	0
Incest	0	0
Statutory Rape	0	0
Kidnaping/Abduction	1	1
Total	178	112

TIBRS Group B Arrests		
Offense	Adult	Juvenile
Bad Checks	0	0
Curfew/Vagrancy	0	0
Disorderly Conduct	10	1
DUI	46	0
Drunkenness	28	0
Family-Non Violent	1	0
Liquor Law Violations	7	0
Peeping Tom	0	0
Runaway	0	2
Trespass	4	0
All Other Offenses	243	4
Total Group B	339	7

	Offenses		Arrests	
TIBRS Group A Offenses	Reported	Cleared	Adult	Juvenile
Crimes Against Persons				
Murder	1	1	1	0
Negligent Manslaughter	0	0	0	0
Kidnaping/Abduction	1	1	0	0
Forcible Rape	0	0	0	0
Forcible Sodomy	0	0	0	0
Sexual Assault W/Object	0	0	0	0
Forcible Fondling	3	0	0	0
Incest	0	0	0	0
Statutory Rape	0	0	0	0
Aggravated Assault	109	75	61	1
Simple Assault	118	57	44	5
Intimidation	51	6	6	0
Stalking	3	1	1	0
Crimes Against Property				
Arson	1	0	0	0
Bribery	0	0	0	0
Burglary	82	6	3	2
Counterfeiting/Forgery	15	3	1	0
Destruction/Damage/Vandalism	121	16	11	0
Embezzlement	27	5	3	0
Extortion/Blackmail	0	0	0	0
Fraud - False Pretenses	7	0	0	0
Fraud - Credit Card/ATM	3	0	0	0
Fraud - Impersonation	3	2	2	0
Fraud - Welfare	2	0	0	0
Fraud - Wire	0	0	0	0
Motor Vehicle Theft	36	7	6	0
Robbery	2	0	0	0
Stolen Property Offenses	2	1	0	0
Theft - Pocket-picking	0	0	0	0
Theft - Purse Snatching	0	0	0	0
Theft - Shoplifting	4	3	4	0
Theft From Building	116	10	8	3
Theft From Coin Machine	0	0	0	0
Theft From Motor Vehicle	49	5	5	2
Theft of Motor Vehicle Parts	11	0	0	0
Theft - All Other Larceny	82	7	8	0
Crimes Against Society	02	•		
Drug/Narcotic Violations	49	47	44	1
Drug/Narcotic Equipment Violations	15	15	9	0
Gambling - Betting/Wagering	0	0	0	0
Gambling - Operating/Promoting		0	0	0
Gambling - Equipment Violations		0	0	0
Gambling - Sports Tampering		0	0	0
Pornography/Obscene Material		0	0	
Prostitution		0	0	0
Prostitution Assisting/Promoting		0	0	
Weapon Law Violations	7	7	4	0
Total Group A Offenses	921	275	221	14
Total Group A Offenses	921	2/5	221	14



Williamson County Sheriff's Department - 2008

2007 Population Estimate	N/A
Offense Overview	
Offense Total	1,468
Number Cleared	824
Percent Cleared	56.13 %
Group A Crimes per 100,000 population	N/A
Arrest Overview	
Total Arrests	2,345
Adult Arrests	2,092
Juvenile Arrests	253
Unknown Age	0
Arrests per 100,000 population	N/A
Average number offenses/incident	1.17

Domestic Violence Victims		
Offense	Reported	Cleared
Murder	0	0
Aggravated Assault	26	26
Simple Assault	165	156
Intimidation	37	31
Stalking	0	0
Forcible Rape	0	0
Forcible Sodomy	1	1
Sexual Assault W/Object	0	0
Forcible Fondling	3	3
Incest	0	0
Statutory Rape	6	4
Kidnaping/Abduction	4	2
Total	242	223

TIBRS Group B Arrests		
Offense	Adult	Juvenile
Bad Checks	41	0
Curfew/Vagrancy	0	0
Disorderly Conduct	6	11
DUI	124	2
Drunkenness	37	6
Family-Non Violent	17	0
Liquor Law Violations	79	22
Peeping Tom	0	0
Runaway	0	16
Trespass	6	2
All Other Offenses	1,404	82
Total Group B	1,714	141

Negligent Manslaughter 0 0 0 Kidnaping/Abduction 5 3 2 0 Forcible Rape 2 0 0 0 Forcible Sodomy 1 1 0 0 Sexual Assault W/Object 0 0 0 0 Forcible Fondling 11 10 0 2 Incest 0 0 0 0 Statutory Rape 8 6 3 0 Aggravated Assault 63 53 30 3 Simple Assault 229 209 100 28 Intimidation 92 71 11 1 Stalking 3 1 0 0 Intimidation 92 71 11 1 Stalking 3 1 0 0 Intimidation 92 71 11 1 Stalking 3 1 0 0		Offenses		Arre	ests
Murder 1 1 1 0 <th>TIBRS Group A Offenses</th> <th>Reported</th> <th>Cleared</th> <th>Adult</th> <th>Juvenile</th>	TIBRS Group A Offenses	Reported	Cleared	Adult	Juvenile
Negligent Manslaughter 0 0 0 Kidnaping/Abduction 5 3 2 0 Forcible Rape 2 0 0 0 Forcible Sodomy 1 1 0 0 Sexual Assault W/Object 0 0 0 0 Forcible Fondling 11 10 0 2 Incest 0 0 0 0 Statutory Rape 8 6 3 0 Aggravated Assault 63 53 30 3 Simple Assault 229 209 100 28 Intimidation 92 71 11 1 Stalking 3 1 0 0 Intimidation 92 71 11 1 Stalking 3 1 0 0 Intimidation 92 71 11 1 Stalking 3 1 0 0	Crimes Against Persons				
Kidnaping/Abduction Forcible Rape Forcible Rape Forcible Rape Forcible Sodomy Forcible Sodomy Forcible Sodomy Forcible Fondling F	Murder	1	1	1	0
Kidnaping/Abduction Forcible Rape Forcible Rape Forcible Rape Forcible Sodomy Forcible Sodomy Forcible Sodomy Forcible Fondling F	Negligent Manslaughter	0	0	0	0
Forcible Rape Forcible Sodomy Forcible Sodomy Forcible Sodomy Forcible Sodomy Forcible Sodomy Forcible Fondling Fondling Forcible Fondling		5	3	2	0
Sexual Assault W/Object 0 0 0 0 Forcible Fondling 11 10 0 2 Incest 0 0 0 0 Statutory Rape 8 6 3 3 0 Aggravated Assault 63 53 30 3 Simple Assault 229 209 100 28 Intimidation 92 71 11 1 Stalking 3 1 0 0 Crimes Against Property 0 0 0 0 Arson 5 1 2 0 0 Bribery 0 0 0 0 0 0 0 Burglary 161 30 16 2 0 <td< td=""><td>Forcible Rape</td><td>2</td><td>0</td><td>0</td><td>0</td></td<>	Forcible Rape	2	0	0	0
Forcible Fondling	Forcible Sodomy	1	1	0	0
Statutory Rape	Sexual Assault W/Object	0	0	0	0
Statutory Rape	· ·	11	10	0	2
Aggravated Assault 63 53 30 3 Simple Assault 229 209 100 28 Intimidation 92 71 111 1 Stalking 3 1 0 0 Crimes Against Property Arson 5 1 2 0 Bribery 0 0 0 0 Burglary 161 30 16 2 Counterfeiting/Forgery 10 7 9 4 Destruction/Damage/Vandalism 195 49 10 4 Embezzlement 4 4 1 0 0 Embezzlement 4 4 1 0 0 0 0 Embezzlement 4 4 1 0	Incest	0	0	0	0
Simple Assault 229 209 100 28 Intimidation 92 71 111 1 Stalking 3 1 0 0 Crimes Against Property W 8 1 0 0 Bribery 0 0 0 0 0 0 Burglary 161 30 16 2 0 <td>Statutory Rape</td> <td>8</td> <td>6</td> <td>3</td> <td>0</td>	Statutory Rape	8	6	3	0
Intimidation 92 71 11 1 1 1 Stalking 3 1 0 0 0 0 0 0 0 0 0	Aggravated Assault	63	53	30	3
Stalking 3 1 0 0 Crimes Against Property Arson 5 1 2 0 Bribery 0 0 0 0 0 Burglary 161 30 16 2 Counterfeiting/Forgery 10 7 9 4 Destruction/Damage/Vandalism 195 49 10 4 Embezzlement 4 4 1 0 Embezzlement 4 1 0 0 Fraud - Credit Card/ATM 11 7	Simple Assault	229	209	100	28
Crimes Against Property Arson 5 1 2 0 Bribery 0 0 0 0 Burglary 161 30 16 2 Counterfeiting/Forgery 10 7 9 4 Destruction/Damage/Vandalism 195 49 10 4 Embezzlement 4 4 1 0 0 Embezzlement 4 4 1 0 0 0 Embezzlement 4 4 1 0	Intimidation	92	71	11	1
Arson 5 1 2 0 Bribery 0 0 0 0 Burglary 161 30 16 2 Counterfeiting/Forgery 10 7 9 4 Destruction/Damage/Vandalism 195 49 10 4 Embezzlement 4 4 1 0 0 Extortion/Blackmail 1 0 0 0 0 Fraud - False Pretenses 12 8 3 1 1 0 0 0 Fraud - Credit Card/ATM 11 7 0 1 1 7 0 1 1 7 0 1 7 1 1 7 0	Stalking	3	1	0	0
Bribery 0 0 0 Burglary 161 30 16 2 Counterfeiting/Forgery 10 7 9 4 Destruction/Damage/Vandalism 195 49 10 4 Embezzlement 4 4 1 0 0 Extortion/Blackmail 1 0 0 0 0 Fraud - False Pretenses 12 8 3 1 1 0 0 0 Fraud - False Pretenses 12 8 3 1 1 7 0 1 1 7 0 1 7 1 1 7 0 1 1 7 0 1 1 7 0 1 1 7 0 <	Crimes Against Property				
Bribery 0 0 0 Burglary 161 30 16 2 Counterfeiting/Forgery 10 7 9 4 Destruction/Damage/Vandalism 195 49 10 4 Embezzlement 4 4 1 0 0 Extortion/Blackmail 1 0 0 0 0 Fraud - False Pretenses 12 8 3 1 1 0 0 0 Fraud - False Pretenses 12 8 3 1 1 7 0 1 1 7 0 1 7 1 1 7 0 1 1 7 0 1 1 7 0 1 1 7 0 <		5	1	2	0
Burglary			0		_
Counterfeiting/Forgery 10 7 9 4 Destruction/Damage/Vandalism 195 49 10 4 Embezzlement 4 4 1 0 0 Extortion/Blackmail 1 0 0 0 0 Fraud - False Pretenses 12 8 3 1 7 0 1 7 0 1 7 1 1 7 0 1 7 1 1 7 0 1 7 1 1 7 0 1 7 1 1 7 0 1 7 1 1 7 0 1 7 1 1 7 0 1 1 7 0 1 1 7 0 1 1 1 0 0 0 0 0 0 0 0 0 0 0 0 0 0 0 0 0 0 <td< td=""><td></td><td>161</td><td>30</td><td>16</td><td></td></td<>		161	30	16	
Destruction/Damage/Vandalism 195 49 10 4 Embezzlement 4 4 1 0 Extortion/Blackmail 1 0 0 0 Fraud - False Pretenses 12 8 3 1 Fraud - Credit Card/ATM 11 7 0 1 Fraud - Impersonation 15 13 7 1 Fraud - Welfare 0 0 0 0 Fraud - Wire 1 0 0 0 Fraud - Wire 1 0 0 0 Fraud - Welfare 0 0 0 0 Fraud - Welfare 1 0 0 0 Fraud - Welfare 1 0 0 0 Fraud - Welfare 1 0	_ • •	_			
Embezzlement 4 4 1 0 Extortion/Blackmail 1 0 0 0 Fraud - False Pretenses 12 8 3 1 Fraud - Credit Card/ATM 11 7 0 1 Fraud - Impersonation 15 13 7 1 Fraud - Welfare 0 0 0 0 Fraud - Wire 1 0 0 0 Motor Vehicle Theft 30 13 4 3 Motor Vehicle Theft 30 13 4 3 Robbery 5 2 3 0 Stolen Property Offenses 2 2 1 0 Obotory 5 2 3 0 Stolen Property Offenses 2 2 1 0 Theft Porperty Offenses 2 2 1 0 Theft - Poscket-picking 0 0 0 0 Theft For Building 133					
Extortion/Blackmail	=				0
Fraud - False Pretenses 12 8 3 1 Fraud - Credit Card/ATM 11 7 0 1 Fraud - Impersonation 15 13 7 1 Fraud - Welfare 0 0 0 0 Fraud - Wire 1 0 0 0 Motor - Whice 1 0 0 0 Motor Vehicle Theft 30 13 4 3 Robbery 5 2 3 0 Stolen Property Offenses 2 2 1 0 Theft - Pocket-picking 0 0 0 0 Theft - Porse Snatching 0 0 0 0 Theft - Porse Snatching 0 0 0 0 Theft - Porse Snatching 0 0 0 0 Theft - Purse Snatching 0 0 0 0 Theft - Shoplifting 133 61 17 25 Theft From Motor Vehicle <td></td> <td>1</td> <td></td> <td></td> <td>_</td>		1			_
Fraud - Credit Card/ATM 11 7 0 1 Fraud - Impersonation 15 13 7 1 Fraud - Welfare 0 0 0 0 Fraud - Wire 1 0 0 0 Motor Vehicle Theft 30 13 4 3 Robbery 5 2 3 0 Stolen Property Offenses 2 2 1 0 Stolen Property Offenses 2 2 1 0 Theft - Pocket-picking 0 0 0 0 Theft - Porse Satatching 0 0 0 0 Theft - Purse Snatching 0 0 0 0 Theft - Shoplifting 133 61 17 25 Theft From Motor Ve	Fraud - False Pretenses	12			
Fraud - Welfare 0 0 0 0 Fraud - Wire 1 0 0 0 Motor Vehicle Theft 30 13 4 3 Robbery 5 2 3 0 Stolen Property Offenses 2 2 1 0 Theft - Pocket-picking 0 0 0 0 Theft - Poscet-picking 0 0 0 0 Theft - Poscet-picking 0 0 0 0 Theft - Shoplifting 0 0 0 0 Theft - Shoplifting 13 61 17 25 Theft From Motor Vehicle 68 7 4 0 Theft of Motor Vehicle Parts 23 0 0 0 Theft - All Other Lar	Fraud - Credit Card/ATM	11			1
Fraud - Welfare 0 0 0 0 Fraud - Wire 1 0 0 0 Motor Vehicle Theft 30 13 4 3 Robbery 5 2 3 0 Stolen Property Offenses 2 2 1 0 Theft - Pocket-picking 0 0 0 0 Theft - Shoplifting 0 0 0 0 Theft - Shoplifting 1 0 0 0 Theft From Motor Vehicle 68 7 4 0 Theft of Motor Vehicle Parts <td>Fraud - Impersonation</td> <td>15</td> <td>13</td> <td>7</td> <td>1</td>	Fraud - Impersonation	15	13	7	1
Motor Vehicle Theft 30 13 4 3 Robbery 5 2 3 0 Stolen Property Offenses 2 2 1 0 Theft - Pocket-picking 0 0 0 0 Theft - Purse Snatching 0 0 0 0 Theft - Shoplifting 0 0 0 0 Theft From Building 133 61 17 25 Theft From Building 133 61 17 25 Theft From Motor Vehicle 68 7 4 0 Theft From Motor Vehicle Parts 23 0 0 0 Theft of Motor Vehicle Parts 23 0 0 0 Theft - All Other Larceny 115 17 11 1 Crimes Against Society Drug/Narcotic Violations 151 143 120 28 Drug/Narcotic Equipment Violations 94 91 13 6 Gambling - Betting/Wager	'			0	0
Robbery 5 2 3 0 Stolen Property Offenses 2 2 1 0 Theft - Pocket-picking 0 0 0 0 Theft - Purse Snatching 0 0 0 0 Theft - Purse Snatching 0 0 0 0 Theft - Purse Snatching 0 0 0 0 Theft - Shoplifting 0 0 0 0 Theft - Shoplifting 133 61 17 25 Theft From Building 133 61 17 25 Theft From Coin Machine 1 0 0 0 Theft From Motor Vehicle 68 7 4 0 Theft of Motor Vehicle Parts 23 0 0 0 Theft - All Other Larceny 115 17 11 1 Crimes Against Society Drug/Narcotic Violations 151 143 120 28 Drug/Narcotic Equipment Violations	Fraud - Wire	1	0	0	0
Stolen Property Offenses 2 2 1 0 Theft - Pocket-picking 0 0 0 0 Theft - Purse Snatching 0 0 0 0 Theft - Purse Snatching 0 0 0 0 Theft - Shoplifting 0 0 0 0 Theft From Building 133 61 17 25 Theft From Coin Machine 1 0 0 0 Theft From Motor Vehicle 68 7 4 0 Theft of Motor Vehicle Parts 23 0 0 0 Theft - All Other Larceny 115 17 11 1 Crimes Against Society Drug/Narcotic Violations 151 143 120 28 Drug/Narcotic Equipment Violations 94 91 13 6 Gambling - Betting/Wagering 0 0 0 0 Gambling - Equipment Violations 0 0 0 0	Motor Vehicle Theft	30	13	4	3
Stolen Property Offenses 2 2 1 0 Theft - Pocket-picking 0 0 0 0 Theft - Purse Snatching 0 0 0 0 Theft - Purse Snatching 0 0 0 0 Theft - Shoplifting 0 0 0 0 Theft From Building 133 61 17 25 Theft From Coin Machine 1 0 0 0 Theft From Motor Vehicle 68 7 4 0 Theft of Motor Vehicle Parts 23 0 0 0 Theft - All Other Larceny 115 17 11 1 Crimes Against Society Drug/Narcotic Violations 151 143 120 28 Drug/Narcotic Equipment Violations 94 91 13 6 Gambling - Betting/Wagering 0 0 0 0 Gambling - Equipment Violations 0 0 0 0	Robbery	5	2	3	0
Theft - Pocket-picking 0 0 0 0 Theft - Purse Snatching 0 0 0 0 Theft - Shoplifting 0 0 0 0 Theft From Building 133 61 17 25 Theft From Coin Machine 1 0 0 0 Theft From Motor Vehicle 68 7 4 0 Theft of Motor Vehicle Parts 23 0 0 0 Theft - All Other Larceny 115 17 11 1 Crimes Against Society Drug/Narcotic Violations 151 143 120 28 Drug/Narcotic Equipment Violations 94 91 13 6 Gambling - Betting/Wagering 0 0 0 0 Gambling - Operating/Promoting 0 0 0 0 Gambling - Sports Tampering 0 0 0 0 Pornography/Obscene Material 2 1 1 0	Stolen Property Offenses	2	2		0
Theft - Purse Snatching 0 0 0 0 Theft - Shoplifting 0 0 0 0 Theft From Building 133 61 17 25 Theft From Coin Machine 1 0 0 0 Theft From Motor Vehicle 68 7 4 0 Theft of Motor Vehicle Parts 23 0 0 0 Theft - All Other Larceny 115 17 11 1 Crimes Against Society Drug/Narcotic Violations 151 143 120 28 Drug/Narcotic Equipment Violations 94 91 13 6 Gambling - Betting/Wagering 0 0 0 0 Gambling - Operating/Promoting 0 0 0 0 Gambling - Sports Tampering 0 0 0 0 Pornography/Obscene Material 2 1 1 0 Prostitution Assisting/Promoting 0 0 0 0 <tr< td=""><td></td><td>0</td><td>0</td><td>0</td><td>0</td></tr<>		0	0	0	0
Theft - Shoplifting 0 0 0 0 Theft From Building 133 61 17 25 Theft From Coin Machine 1 0 0 0 Theft From Motor Vehicle 68 7 4 0 Theft of Motor Vehicle Parts 23 0 0 0 Theft - All Other Larceny 115 17 11 1 Crimes Against Society Drug/Narcotic Violations 151 143 120 28 Drug/Narcotic Equipment Violations 94 91 13 6 Gambling - Betting/Wagering 0 0 0 0 Gambling - Operating/Promoting 0 0 0 0 Gambling - Equipment Violations 0 0 0 0 Gambling - Sports Tampering 0 0 0 0 Prostitution 0 0 0 0 Prostitution Assisting/Promoting 0 0 0 0		0	0	0	0
Theft From Building 133 61 17 25 Theft From Coin Machine 1 0 0 0 Theft From Motor Vehicle 68 7 4 0 Theft of Motor Vehicle Parts 23 0 0 0 Theft - All Other Larceny 115 17 11 1 Crimes Against Society Drug/Narcotic Violations 151 143 120 28 Drug/Narcotic Equipment Violations 94 91 13 6 Gambling - Betting/Wagering 0 0 0 0 Gambling - Operating/Promoting 0 0 0 0 Gambling - Equipment Violations 0 0 0 0 Gambling - Sports Tampering 0 0 0 0 Pronography/Obscene Material 2 1 1 0 Prostitution 0 0 0 0 Weapon Law Violations 14 13 9 2		0	0	0	0
Theft From Coin Machine 1 0 0 Theft From Motor Vehicle 68 7 4 0 Theft of Motor Vehicle Parts 23 0 0 0 Theft - All Other Larceny 115 17 11 1 Crimes Against Society Drug/Narcotic Violations 151 143 120 28 Drug/Narcotic Equipment Violations 94 91 13 6 Gambling - Betting/Wagering 0 0 0 0 Gambling - Operating/Promoting 0 0 0 0 Gambling - Equipment Violations 0 0 0 0 Gambling - Sports Tampering 0 0 0 0 Pornography/Obscene Material 2 1 1 0 Prostitution 0 0 0 0 Weapon Law Violations 14 13 9 2	· -	133	61	17	25
Theft of Motor Vehicle Parts 23 0 0 0 Theft - All Other Larceny 115 17 11 1 Crimes Against Society Drug/Narcotic Violations 151 143 120 28 Drug/Narcotic Equipment Violations 94 91 13 6 Gambling - Betting/Wagering 0 0 0 0 Gambling - Operating/Promoting 0 0 0 0 Gambling - Equipment Violations 0 0 0 0 Gambling - Sports Tampering 0 0 0 0 Pornography/Obscene Material 2 1 1 0 Prostitution 0 0 0 0 Prostitution Assisting/Promoting 0 0 0 0 Weapon Law Violations 14 13 9 2		1	0	0	0
Theft - All Other Larceny 115 17 11 1 Crimes Against Society Use Against Society Drug/Narcotic Violations 151 143 120 28 Drug/Narcotic Equipment Violations 94 91 13 6 Gambling - Betting/Wagering 0 0 0 0 Gambling - Operating/Promoting 0 0 0 0 Gambling - Equipment Violations 0 0 0 0 Gambling - Sports Tampering 0 0 0 0 Pornography/Obscene Material 2 1 1 0 Prostitution 0 0 0 0 Prostitution Assisting/Promoting 0 0 0 0 Weapon Law Violations 14 13 9 2	Theft From Motor Vehicle	68	7	4	0
Crimes Against Society Drug/Narcotic Violations 151 143 120 28 Drug/Narcotic Equipment Violations 94 91 13 6 Gambling - Betting/Wagering 0 0 0 0 Gambling - Operating/Promoting 0 0 0 0 Gambling - Equipment Violations 0 0 0 0 Gambling - Sports Tampering 0 0 0 0 Pornography/Obscene Material 2 1 1 0 Prostitution 0 0 0 0 Prostitution Assisting/Promoting 0 0 0 0 Weapon Law Violations 14 13 9 2	Theft of Motor Vehicle Parts	23	0	0	0
Drug/Narcotic Violations 151 143 120 28 Drug/Narcotic Equipment Violations 94 91 13 6 Gambling - Betting/Wagering 0 0 0 0 Gambling - Operating/Promoting 0 0 0 0 Gambling - Equipment Violations 0 0 0 0 Gambling - Sports Tampering 0 0 0 0 Pornography/Obscene Material 2 1 1 0 Prostitution 0 0 0 0 Prostitution Assisting/Promoting 0 0 0 0 Weapon Law Violations 14 13 9 2	Theft - All Other Larceny	115	17	11	1
Drug/Narcotic Equipment Violations 94 91 13 6 Gambling - Betting/Wagering 0 0 0 0 Gambling - Operating/Promoting 0 0 0 0 Gambling - Equipment Violations 0 0 0 0 Gambling - Sports Tampering 0 0 0 0 Pornography/Obscene Material 2 1 1 0 Prostitution 0 0 0 0 Prostitution Assisting/Promoting 0 0 0 0 Weapon Law Violations 14 13 9 2	Crimes Against Society				
Drug/Narcotic Equipment Violations 94 91 13 6 Gambling - Betting/Wagering 0 0 0 0 Gambling - Operating/Promoting 0 0 0 0 Gambling - Equipment Violations 0 0 0 0 Gambling - Sports Tampering 0 0 0 0 Pornography/Obscene Material 2 1 1 0 Prostitution 0 0 0 0 Prostitution Assisting/Promoting 0 0 0 0 Weapon Law Violations 14 13 9 2	Drug/Narcotic Violations	151	143	120	28
Gambling - Betting/Wagering 0 0 0 0 Gambling - Operating/Promoting 0 0 0 0 Gambling - Equipment Violations 0 0 0 0 Gambling - Sports Tampering 0 0 0 0 Pornography/Obscene Material 2 1 1 0 Prostitution 0 0 0 0 Prostitution Assisting/Promoting 0 0 0 0 Weapon Law Violations 14 13 9 2	=			13	
Gambling - Operating/Promoting 0 0 0 0 Gambling - Equipment Violations 0 0 0 0 Gambling - Sports Tampering 0 0 0 0 Pornography/Obscene Material 2 1 1 0 Prostitution 0 0 0 0 Prostitution Assisting/Promoting 0 0 0 0 Weapon Law Violations 14 13 9 2	- · · · ·				
Gambling - Equipment Violations 0 0 0 0 Gambling - Sports Tampering 0 0 0 0 Pornography/Obscene Material 2 1 1 0 Prostitution 0 0 0 0 Prostitution Assisting/Promoting 0 0 0 0 Weapon Law Violations 14 13 9 2		0	0	0	
Gambling - Sports Tampering 0 0 0 0 Pornography/Obscene Material 2 1 1 0 Prostitution 0 0 0 0 Prostitution Assisting/Promoting 0 0 0 0 Weapon Law Violations 14 13 9 2					
Pornography/Obscene Material 2 1 1 0 Prostitution 0 0 0 0 Prostitution Assisting/Promoting 0 0 0 0 Weapon Law Violations 14 13 9 2					
Prostitution 0 0 0 0 Prostitution Assisting/Promoting 0 0 0 0 Weapon Law Violations 14 13 9 2					
Prostitution Assisting/Promoting 0 0 0 0 Weapon Law Violations 14 13 9 2	= ' '				
Weapon Law Violations 14 13 9 2					
	Total Group A Offenses	1,468		378	112



Wilson County Sheriff's Department - 2008

2007 Population Estimate	N/A
Offense Overview	
Offense Total	3,363
Number Cleared	891
Percent Cleared	26.49 %
Group A Crimes per 100,000 population	N/A
Arrest Overview	
Total Arrests	2,966
Adult Arrests	2,757
Juvenile Arrests	209
Unknown Age	0
Arrests per 100,000 population	N/A
Average number offenses/incident	1.17

Domestic Violence Victims		
Offense	Reported	Cleared
Murder	1	1
Aggravated Assault	115	73
Simple Assault	353	146
Intimidation	144	38
Stalking	1	0
Forcible Rape	8	5
Forcible Sodomy	0	0
Sexual Assault W/Object	1	0
Forcible Fondling	3	0
Incest	0	0
Statutory Rape	2	0
Kidnaping/Abduction	10	6
Total	638	269

TIBRS Group B Arrests		
Offense	Adult	Juvenile
Bad Checks	134	0
Curfew/Vagrancy	0	0
Disorderly Conduct	9	25
DUI	80	0
Drunkenness	64	5
Family-Non Violent	129	0
Liquor Law Violations	0	0
Peeping Tom	0	0
Runaway	0	29
Trespass	6	6
All Other Offenses	1,864	20
Total Group B	2,286	85

	Offenses		Arrests	
TIBRS Group A Offenses	Reported	Cleared	Adult	Juvenile
Crimes Against Persons				
Murder	1	1	1	0
Negligent Manslaughter	0	0	0	0
Kidnaping/Abduction	13	6	4	0
Forcible Rape	20	8	6	0
Forcible Sodomy	4	1	1	0
Sexual Assault W/Object	1	0	0	0
Forcible Fondling	9	0	0	0
Incest	0	0	0	0
Statutory Rape	4	0	0	0
Aggravated Assault	230	133	77	11
Simple Assault	604	277	106	52
Intimidation	390	73	49	6
Stalking	3	0	0	0
Crimes Against Property				
Arson	6	1	1	0
Bribery		0	0	0
Burglary	411	40	34	0
Counterfeiting/Forgery	4	0	0	0
Destruction/Damage/Vandalism	505	51	22	5
Embezzlement	9	4	4	0
Extortion/Blackmail	2	0	0	0
Fraud - False Pretenses	78	6	4	0
Fraud - Credit Card/ATM	16	0	0	0
Fraud - Impersonation	36	3	3	0
Fraud - Welfare		0	0	0
Fraud - Wire	4	0	0	0
Motor Vehicle Theft	102	17	13	0
Robbery	4	2	3	0
Stolen Property Offenses	2	2	2	0
Theft - Pocket-picking	_ 1	0	0	0
Theft - Purse Snatching	0	0	0	0
Theft - Shoplifting	10	8	1	4
Theft From Building	139	18	11	3
Theft From Coin Machine	2	0	0	0
Theft From Motor Vehicle	193	7	5	0
Theft of Motor Vehicle Parts	78	0	0	0
Theft - All Other Larceny	250	19	15	4
Crimes Against Society				
Drug/Narcotic Violations	151	141	92	27
Drug/Narcotic Equipment Violations	56	51	8	4
Gambling - Betting/Wagering	0	0	0	0
Gambling - Operating/Promoting		0	0	0
Gambling - Equipment Violations		0	0	0
Gambling - Sports Tampering		0	0	0
Pornography/Obscene Material	2	2	1	3
Prostitution		1	2	0
Prostitution Assisting/Promoting	2	1	0	0
Weapon Law Violations	20	18	6	5
Total Group A Offenses	3,363	891	471	124



MUNICIPAL POLICE DEPARTMENTS



Adamsville Police Department - 2008

2007 Population Estimate	2,103
Offense Overview	
Offense Total	106
Number Cleared	33
Percent Cleared	31.13 %
Group A Crimes per 100,000 population	5,040.4
Arrest Overview	
Total Arrests	44
Adult Arrests	43
Juvenile Arrests	1
Unknown Age	0
Arrests per 100,000 population	2,092.2
Average number offenses/incident	1.09

Domestic Violence Victims		
Offense	Reported	Cleared
Murder	0	0
Aggravated Assault	3	2
Simple Assault	7	6
Intimidation	0	0
Stalking	0	0
Forcible Rape	0	0
Forcible Sodomy	0	0
Sexual Assault W/Object	0	0
Forcible Fondling	0	0
Incest	0	0
Statutory Rape	0	0
Kidnaping/Abduction	0	0
Total	10	8

TIBRS Group B Arrests		
Offense	Adult	Juvenile
Bad Checks	0	0
Curfew/Vagrancy	0	0
Disorderly Conduct	0	0
DUI	8	0
Drunkenness	7	0
Family-Non Violent	0	0
Liquor Law Violations	0	0
Peeping Tom	0	0
Runaway	0	0
Trespass	0	0
All Other Offenses	3	0
Total Group B	18	0

	Offenses		Arrests	
TIBRS Group A Offenses	Reported	Cleared	Adult	Juvenile
Crimes Against Persons				
Murder	0	0	0	0
Negligent Manslaughter	0	0	0	0
Kidnaping/Abduction	1	1	1	0
Forcible Rape	0	0	0	0
Forcible Sodomy	0	0	0	0
Sexual Assault W/Object	0	0	0	0
Forcible Fondling	0	0	0	0
Incest	0	0	0	0
Statutory Rape	0	0	0	0
Aggravated Assault	8	6	3	0
Simple Assault	17	11	10	0
Intimidation	2	1	0	1
Stalking		0	0	0
Crimes Against Property	0	0	O	0
Arson	0	0	0	0
	0	_	0	0 0
Bribery		0	0	
Burglary	11	2	1	0
Counterfeiting/Forgery	1	1	1	0
Destruction/Damage/Vandalism	10	1	0	0
Embezzlement	0	0	0	0
Extortion/Blackmail	0	0	0	0
Fraud - False Pretenses	1	1	1	0
Fraud - Credit Card/ATM	1	0	0	0
Fraud - Impersonation	0	0	0	0
Fraud - Welfare	0	0	0	0
Fraud - Wire	1	0	0	0
Motor Vehicle Theft	7	1	1	0
Robbery	1	0	0	0
Stolen Property Offenses	1	0	0	0
Theft - Pocket-picking	0	0	0	0
Theft - Purse Snatching	0	0	0	0
Theft - Shoplifting	3	1	1	0
Theft From Building	19	3	1	0
Theft From Coin Machine	0	0	0	0
Theft From Motor Vehicle	9	0	0	0
Theft of Motor Vehicle Parts	4	0	0	0
Theft - All Other Larceny	5	0	0	0
Crimes Against Society				
Drug/Narcotic Violations	3	3	3	0
Drug/Narcotic Equipment Violations	0	0	0	0
Gambling - Betting/Wagering	0	0	0	0
Gambling - Operating/Promoting	0	0	0	0
Gambling - Equipment Violations	0	0	0	0
Gambling - Sports Tampering	0	0	0	0
Pornography/Obscene Material	0	0	0	0
Prostitution	0	0	0	0
Prostitution Assisting/Promoting	0	0	0	0
Weapon Law Violations	1	1	2	0
Total Group A Offenses	106	33	25	1



Alamo Police Department - 2008

2007 Population Estimate	2,326
Offense Overview	
Offense Total	116
Number Cleared	51
Percent Cleared	43.97 %
Group A Crimes per 100,000 population	4,987.1
Arrest Overview	
Total Arrests	108
Adult Arrests	95
Juvenile Arrests	13
Unknown Age	0
Arrests per 100,000 population	4,643.2
Average number offenses/incident	1.05

Domestic Violence Victims		
Offense	Reported	Cleared
Murder	0	0
Aggravated Assault	2	2
Simple Assault	9	9
Intimidation	1	1
Stalking	0	0
Forcible Rape	0	0
Forcible Sodomy	0	0
Sexual Assault W/Object	0	0
Forcible Fondling	0	0
Incest	0	0
Statutory Rape	0	0
Kidnaping/Abduction	1	1
Total	13	13

TIBRS Group B Arrests		
Offense	Adult	Juvenile
Bad Checks	1	0
Curfew/Vagrancy	0	0
Disorderly Conduct	10	1
DUI	9	0
Drunkenness	15	0
Family-Non Violent	2	0
Liquor Law Violations	6	4
Peeping Tom	0	0
Runaway	0	0
Trespass	2	0
All Other Offenses	10	1
Total Group B	55	6

	Offenses A			Offenses Arrests	
TIBRS Group A Offenses	Reported	Cleared	Adult	Juvenile	
Crimes Against Persons					
Murder	0	0	0	0	
Negligent Manslaughter	0	0	0	0	
Kidnaping/Abduction	1	1	1	0	
Forcible Rape	1	0	0	0	
Forcible Sodomy	0	0	0	0	
Sexual Assault W/Object	0	0	0	0	
Forcible Fondling	0	0	0	0	
Incest	0	0	0	0	
Statutory Rape	0	0	0	0	
Aggravated Assault	7	6	2	1	
Simple Assault	21	19	18	2	
Intimidation	7	4	2	1	
Stalking	'	0	0	0	
Crimes Against Property	ı	U	U	U	
	0	0	0	0	
Arson	0	0	0	0	
Bribery	0	0	0	0	
Burglary	18	3	3	1	
Counterfeiting/Forgery	3	2	2	0	
Destruction/Damage/Vandalism	21	6	3	2	
Embezzlement	0	0	0	0	
Extortion/Blackmail	0	0	0	0	
Fraud - False Pretenses	1	0	0	0	
Fraud - Credit Card/ATM	1	1	1	0	
Fraud - Impersonation	0	0	0	0	
Fraud - Welfare	0	0	0	0	
Fraud - Wire	0	0	0	0	
Motor Vehicle Theft	0	0	0	0	
Robbery	2	0	0	0	
Stolen Property Offenses	1	0	0	0	
Theft - Pocket-picking	0	0	0	0	
Theft - Purse Snatching	0	0	0	0	
Theft - Shoplifting	3	1	1	0	
Theft From Building	6	1	1	0	
Theft From Coin Machine	0	0	0	0	
Theft From Motor Vehicle	2	0	0	0	
Theft of Motor Vehicle Parts	4	0	0	0	
Theft - All Other Larceny	10	2	2	0	
Crimes Against Society					
Drug/Narcotic Violations	1	1	1	0	
Drug/Narcotic Equipment Violations	2	1	1	0	
Gambling - Betting/Wagering	0	0	0	0	
Gambling - Operating/Promoting	0	0	0	0	
Gambling - Equipment Violations	0	0	0	0	
Gambling - Sports Tampering	0	0	0	0	
Pornography/Obscene Material	0	0	0	0	
Prostitution	1	1	0	0	
Prostitution Assisting/Promoting	0	0	0	0	
Weapon Law Violations	2	2	2	0	
Total Group A Offenses	116	51	40	7	



Alcoa Police Department - 2008

8,548
1,586
809
51.01 %
18,554.0
994
902
92
0
11,628.5
1.20

Domestic Violence Victims		
Offense	Reported	Cleared
Murder	0	0
Aggravated Assault	34	24
Simple Assault	131	77
Intimidation	22	14
Stalking	0	0
Forcible Rape	1	1
Forcible Sodomy	0	0
Sexual Assault W/Object	0	0
Forcible Fondling	0	0
Incest	0	0
Statutory Rape	0	0
Kidnaping/Abduction	0	0
Total	188	116

TIBRS Group B Arrests		
Offense	Adult	Juvenile
Bad Checks	0	0
Curfew/Vagrancy	0	1
Disorderly Conduct	13	1
DUI	95	0
Drunkenness	118	0
Family-Non Violent	0	0
Liquor Law Violations	51	7
Peeping Tom	0	0
Runaway	0	4
Trespass	2	0
All Other Offenses	36	17
Total Group B	315	30

	Offenses		Arrests	
TIBRS Group A Offenses	Reported	Cleared	Adult	Juvenile
Crimes Against Persons				
Murder	1	1	1	0
Negligent Manslaughter	0	0	0	0
Kidnaping/Abduction	0	0	0	0
Forcible Rape	3	3	0	1
Forcible Sodomy	0	0	0	0
Sexual Assault W/Object	1	1	1	0
Forcible Fondling	5	0	0	0
Incest	0	0	0	0
Statutory Rape	4	2	2	0
Aggravated Assault	94	59	38	4
Simple Assault	188	99	61	3
Intimidation	44	16	9	1
Stalking	0	0	0	0
Crimes Against Property	, and the second	Ü	J	
Arson	6	1	0	0
Bribery	1	1	0	
'	80	10	11	
Burglary	81	35	14	0
Counterfeiting/Forgery	93	35 16	4	2
Destruction/Damage/Vandalism Embezzlement				
	34	9	7	0
Extortion/Blackmail	0	0	0	0
Fraud - False Pretenses	95	39	8	0
Fraud - Credit Card/ATM	69	22	15	0
Fraud - Impersonation	33	30	25	1
Fraud - Welfare	0	0	0	0
Fraud - Wire	1	0	0	0
Motor Vehicle Theft	32	9	3	0
Robbery	18	8	11	0
Stolen Property Offenses	8	8	7	1
Theft - Pocket-picking	0	0	0	0
Theft - Purse Snatching	3	2	2	0
Theft - Shoplifting	158	144	135	31
Theft From Building	83	15	5	2
Theft From Coin Machine	2	1	2	0
Theft From Motor Vehicle	52	2	2	0
Theft of Motor Vehicle Parts	40	1	2	0
Theft - All Other Larceny	71	5	7	0
Crimes Against Society				
Drug/Narcotic Violations	158	148	143	14
Drug/Narcotic Equipment Violations	114	109	65	1
Gambling - Betting/Wagering	0	0	0	0
Gambling - Operating/Promoting	0	0	0	0
Gambling - Equipment Violations	0	0	0	0
Gambling - Sports Tampering	0	0	0	0
Pornography/Obscene Material	0	0	0	0
Prostitution	0	0	0	0
Prostitution Assisting/Promoting	0	0	0	0
Weapon Law Violations	14	13	7	1
Total Group A Offenses	1,586	809	587	62



Alexandria Police Department - 2008

2007 Population Estimate	866
Offense Overview	
Offense Total	28
Number Cleared	11
Percent Cleared	39.29 %
Group A Crimes per 100,000 population	3,233.3
Arrest Overview	
Total Arrests	18
Adult Arrests	18
Juvenile Arrests	0
Unknown Age	0
Arrests per 100,000 population	2,078.5
Average number offenses/incident	1.04

Domestic Violence Victims		
Offense	Reported	Cleared
Murder	0	0
Aggravated Assault	1	0
Simple Assault	4	4
Intimidation	0	0
Stalking	0	0
Forcible Rape	0	0
Forcible Sodomy	0	0
Sexual Assault W/Object	0	0
Forcible Fondling	0	0
Incest	0	0
Statutory Rape	0	0
Kidnaping/Abduction	0	0
Total	5	4

TIBRS Group B Arrests		
Offense	Adult	Juvenile
Bad Checks	0	0
Curfew/Vagrancy	0	0
Disorderly Conduct	0	0
DUI	2	0
Drunkenness	4	0
Family-Non Violent	1	0
Liquor Law Violations	0	0
Peeping Tom	0	0
Runaway	0	0
Trespass	0	0
All Other Offenses	1	0
Total Group B	8	0

	Offenses		Arrests	
TIBRS Group A Offenses	Reported	Cleared	Adult	Juvenile
Crimes Against Persons				
Murder	0	0	0	0
Negligent Manslaughter	0	0	0	0
Kidnaping/Abduction	0	0	0	o
Forcible Rape	0	0	0	C
Forcible Sodomy	0	0	0	o
Sexual Assault W/Object	0	0	0	c
Forcible Fondling	0	0	0	c
Incest	0	0	0	c
Statutory Rape	0	0	0	c
Aggravated Assault	1	0	0	c
Simple Assault	5	4	3	c
Intimidation	0	0	0	c
Stalking	0	0	0	c
Crimes Against Property				
Arson	0	0	0	C
Bribery	0	0	0	C
Burglary	10	2	4	C
Counterfeiting/Forgery	0	0	0	C
Destruction/Damage/Vandalism	1	0	0	
Embezzlement	0	0	0	
Extortion/Blackmail	0	0	0	
Fraud - False Pretenses	0	0	0	0
Fraud - Credit Card/ATM	0	0	0	0
Fraud - Impersonation	0	0	0	0
Fraud - Welfare	0	0	0	C
Fraud - Wire	0	0	0	c
Motor Vehicle Theft	1	0	0	C
Robbery	0	0	0	
Stolen Property Offenses	0	0	0	C
Theft - Pocket-picking	0	0	0	C
Theft - Purse Snatching	0	0	0	
Theft - Shoplifting	0	0	0	
Theft From Building	0	0	0	C
Theft From Coin Machine	0	0	0	
Theft From Motor Vehicle	1	0	0	
Theft of Motor Vehicle Parts	0	0	0	
Theft - All Other Larceny	3	0	0	
Crimes Against Society				
Drug/Narcotic Violations	3	2	1	C
Drug/Narcotic Equipment Violations	2	2	2	
Gambling - Betting/Wagering	0	0	0	
Gambling - Operating/Promoting	0	0	0	
Gambling - Equipment Violations	0	0	0	
Gambling - Sports Tampering	0	0	0	
Pornography/Obscene Material	0	0	0	
Prostitution	0	0	0	
Prostitution Assisting/Promoting	0	0	0	
Weapon Law Violations	1	1	0	
Sapon Lan Violationio		'	10	



Algood Police Department - 2008

2007 Population Estimate	3,317
Offense Overview	
Offense Total	296
Number Cleared	134
Percent Cleared	45.27 %
Group A Crimes per 100,000 population	8,923.7
Arrest Overview	
Total Arrests	334
Adult Arrests	296
Juvenile Arrests	38
Unknown Age	0
Arrests per 100,000 population	10,069.3
Average number offenses/incident	1.04

Domestic Violence Victims		
Offense	Reported	Cleared
Murder	0	0
Aggravated Assault	5	4
Simple Assault	32	25
Intimidation	16	2
Stalking	1	0
Forcible Rape	0	0
Forcible Sodomy	0	0
Sexual Assault W/Object	0	0
Forcible Fondling	0	0
Incest	0	0
Statutory Rape	0	0
Kidnaping/Abduction	4	0
Total	58	31

TIBRS Group B Arrests		
Offense	Adult	Juvenile
Bad Checks	3	0
Curfew/Vagrancy	0	16
Disorderly Conduct	0	1
DUI	17	0
Drunkenness	11	0
Family-Non Violent	3	0
Liquor Law Violations	4	2
Peeping Tom	0	0
Runaway	0	2
Trespass	4	0
All Other Offenses	112	10
Total Group B	154	31

	Offenses		Arrests	
TIBRS Group A Offenses	Reported	Cleared	Adult	Juvenile
Crimes Against Persons				
Murder	0	0	0	0
Negligent Manslaughter	0	0	0	0
Kidnaping/Abduction	4	0	0	0
Forcible Rape	0	0	0	0
Forcible Sodomy	1	0	0	0
Sexual Assault W/Object	0	0	0	0
Forcible Fondling	1	0	0	0
Incest	0	0	0	0
Statutory Rape	0	0	0	0
Aggravated Assault	16	11	7	0
Simple Assault	43	25	24	0
Intimidation	29	2	3	0
Stalking	2	0	0	0
Crimes Against Property				
Arson	0	0	0	0
Bribery	0	0	0	0
Burglary	16	3	3	1
Counterfeiting/Forgery	8	5	7	0
Destruction/Damage/Vandalism	12	0	0	0
 Embezzlement	4	2	3	0
Extortion/Blackmail	0	0	0	0
Fraud - False Pretenses	3	1	2	0
Fraud - Credit Card/ATM	5	1	0	0
Fraud - Impersonation	5	3	2	0
Fraud - Welfare	0	0	0	0
Fraud - Wire	0	0	0	0
Motor Vehicle Theft	6	0	0	0
Robbery	1	0	0	0
Stolen Property Offenses	4	2	4	0
Theft - Pocket-picking	2	0	0	0
Theft - Purse Snatching	1	0	0	0
Theft - Shoplifting	57	43	49	3
Theft From Building	15	0	0	0
Theft From Coin Machine	1	0	0	0
Theft From Motor Vehicle	18	8	17	0
Theft of Motor Vehicle Parts	2	0	0	0
Theft - All Other Larceny	14	5	3	0
Crimes Against Society				
Drug/Narcotic Violations	17	16	12	3
Drug/Narcotic Equipment Violations	5	3	2	0
Gambling - Betting/Wagering	0	0	0	0
Gambling - Operating/Promoting	0	0	0	0
Gambling - Equipment Violations	0	0	0	0
Gambling - Sports Tampering	0	0	0	0
Pornography/Obscene Material	1	1	1	0
Prostitution	0	0	0	0
Prostitution Assisting/Promoting	0	0	0	0
Weapon Law Violations	3	3	3	0
Total Group A Offenses	296	134	142	7
- Tollonos	<u> </u>	104	172	•



Ardmore Police Department - 2008

2007 Population Estimate	1,143
Offense Overview	
Offense Total	100
Number Cleared	35
Percent Cleared	35.00 %
Group A Crimes per 100,000 population	8,748.9
Arrest Overview	
Total Arrests	63
Adult Arrests	61
Juvenile Arrests	2
Unknown Age	0
Arrests per 100,000 population	5,511.8
Average number offenses/incident	1.23

Domestic Violence Victims		
Offense	Reported	Cleared
Murder	0	0
Aggravated Assault	6	6
Simple Assault	3	0
Intimidation	0	0
Stalking	0	0
Forcible Rape	0	0
Forcible Sodomy	0	0
Sexual Assault W/Object	0	0
Forcible Fondling	1	0
Incest	0	0
Statutory Rape	0	0
Kidnaping/Abduction	0	0
Total	10	6

TIBRS Group B Arrests		
Offense	Adult	Juvenile
Bad Checks	0	0
Curfew/Vagrancy	0	0
Disorderly Conduct	1	0
DUI	18	0
Drunkenness	9	0
Family-Non Violent	0	0
Liquor Law Violations	10	0
Peeping Tom	0	0
Runaway	0	0
Trespass	1	0
All Other Offenses	2	1
Total Group B	41	1

	Offenses		Arrests	
TIBRS Group A Offenses	Reported	Cleared	Adult	Juvenile
Crimes Against Persons				
Murder	0	0	0	0
Negligent Manslaughter	0	0	0	0
Kidnaping/Abduction	0	0	0	0
Forcible Rape	0	0	0	0
Forcible Sodomy	0	0	0	0
Sexual Assault W/Object	0	0	0	0
Forcible Fondling	1	0	0	0
Incest	0	0	0	0
Statutory Rape	0	0	0	0
Aggravated Assault	11	8	5	0
Simple Assault	7	2	2	0
Intimidation	5	0	0	0
Stalking	0	0	0	0
Crimes Against Property				
Arson	0	0	0	0
Bribery	0	0	0	0
Burglary	7	1	1	0
Counterfeiting/Forgery	3	1	1	0
Destruction/Damage/Vandalism	12	2	0	0
Embezzlement	2	2	2	0
Extortion/Blackmail	0	0	0	0
Fraud - False Pretenses	4	1	1	0
Fraud - Credit Card/ATM	0	0	0	0
Fraud - Impersonation		0	0	0
Fraud - Welfare	0	0	0	0
Fraud - Wire	0	0	0	0
Motor Vehicle Theft	2	0	0	0
Robbery		0	0	0
Stolen Property Offenses		1	0	0
Theft - Pocket-picking	0	0	0	0
Theft - Purse Snatching		0	0	0
Theft - Shoplifting		0	0	0
Theft From Building	4	0	0	0
Theft From Coin Machine		0	0	0
Theft From Motor Vehicle	9	0	0	0
Theft of Motor Vehicle Parts	2	0	0	0
Theft - All Other Larceny	10	1	0	0
Crimes Against Society	10	•	Ü	Ü
Drug/Narcotic Violations	10	9	5	1
Drug/Narcotic Equipment Violations	6	5	1	0
Gambling - Betting/Wagering	0	0	0	0
Gambling - Derating/Promoting	0	0	0	0
Gambling - Operating/Promoting Gambling - Equipment Violations	0	0	0	0
Gambling - Equipment Violations Gambling - Sports Tampering	0	0	0	0
		0		0
Pornography/Obscene Material Prostitution	0		0	
	0	0	0	0
Prostitution Assisting/Promoting	0 2	0 2	0	0
Weapon Law Violations			2	0
Total Group A Offenses	100	35	20	1



Ashland City Police Department - 2008

2007 Population Estimate	4,538
Offense Overview	
Offense Total	770
Number Cleared	437
Percent Cleared	56.75 %
Group A Crimes per 100,000 population	16,967.8
Arrest Overview	
Total Arrests	580
Adult Arrests	530
Juvenile Arrests	50
Unknown Age	0
Arrests per 100,000 population	12,781.0
Average number offenses/incident	1.18

Domestic Violence Victims		
Offense	Reported	Cleared
Murder	0	0
Aggravated Assault	6	5
Simple Assault	86	63
Intimidation	28	14
Stalking	1	1
Forcible Rape	0	0
Forcible Sodomy	0	0
Sexual Assault W/Object	0	0
Forcible Fondling	0	0
Incest	0	0
Statutory Rape	0	0
Kidnaping/Abduction	1	1
Total	122	84

TIBRS Group B Arrests		
Offense	Adult	Juvenile
Bad Checks	10	0
Curfew/Vagrancy	0	1
Disorderly Conduct	5	0
DUI	42	0
Drunkenness	20	0
Family-Non Violent	0	0
Liquor Law Violations	8	6
Peeping Tom	0	0
Runaway	0	0
Trespass	3	0
All Other Offenses	138	1
Total Group B	226	8

	Offenses		Arrests	
TIBRS Group A Offenses	Reported	Cleared	Adult	Juvenile
Crimes Against Persons				
Murder	0	0	0	0
Negligent Manslaughter	0	0	0	0
Kidnaping/Abduction	1	1	1	0
Forcible Rape	2	2	1	0
Forcible Sodomy	0	0	0	0
Sexual Assault W/Object	0	0	0	0
Forcible Fondling	3	3	3	0
Incest	0	0	0	0
Statutory Rape	0	0	0	0
Aggravated Assault	16	12	8	3
Simple Assault	128	89	52	2
Intimidation	69	33	8	0
Stalking	4	1	0	0
Crimes Against Property				
Arson	1	0	0	0
Bribery	0	0	0	0
Burglary	38	8	7	1
Counterfeiting/Forgery	33	21	29	0
Destruction/Damage/Vandalism	79	13	6	1
Embezzlement	7	5	6	0
Extortion/Blackmail	0	0	0	0
Fraud - False Pretenses	4	1	0	0
Fraud - Credit Card/ATM	5	2	2	0
Fraud - Impersonation	5	5	3	0
Fraud - Welfare	0	0	0	0
Fraud - Wire	0	0	0	0
Motor Vehicle Theft	5	1	1	0
Robbery	0	0	0	0
Stolen Property Offenses	4	4	2	0
Theft - Pocket-picking	0	0	0	0
Theft - Purse Snatching	1	0	0	0
Theft - Shoplifting	60	46	37	20
Theft From Building	16	2	1	0
Theft From Coin Machine	1	0	0	0
Theft From Motor Vehicle	39	16	24	3
Theft of Motor Vehicle Parts	35	0	0	0
Theft - All Other Larceny	53	11	5	2
Crimes Against Society				
Drug/Narcotic Violations	96	96	91	5
Drug/Narcotic Equipment Violations	56	56	14	4
Gambling - Betting/Wagering	0	0	0	0
Gambling - Operating/Promoting	0	0	0	0
Gambling - Equipment Violations	0	0	0	0
Gambling - Sports Tampering	0	0	0	0
Pornography/Obscene Material	0	0	0	0
Prostitution	0	0	0	0
Prostitution Assisting/Promoting	0	0	0	0
Weapon Law Violations	9	9	3	1
Total Group A Offenses	770	437	304	42



Athens Police Department - 2008

2007 Population Estimate	14,128
Offense Overview	
Offense Total	3,028
Number Cleared	740
Percent Cleared	24.44 %
Group A Crimes per 100,000 population	21,432.6
Arrest Overview	
Total Arrests	932
Adult Arrests	853
Juvenile Arrests	79
Unknown Age	0
Arrests per 100,000 population	6,596.8
Average number offenses/incident	1.15

Domestic Violence Victims		
Offense	Reported	Cleared
Murder	0	0
Aggravated Assault	57	30
Simple Assault	253	65
Intimidation	35	1
Stalking	2	0
Forcible Rape	2	0
Forcible Sodomy	1	1
Sexual Assault W/Object	0	0
Forcible Fondling	1	0
Incest	0	0
Statutory Rape	1	1
Kidnaping/Abduction	1	0
Total	353	98

TIBRS Group B Arrests		
Offense	Adult	Juvenile
Bad Checks	0	0
Curfew/Vagrancy	0	10
Disorderly Conduct	24	1
DUI	108	2
Drunkenness	67	0
Family-Non Violent	1	0
Liquor Law Violations	69	12
Peeping Tom	0	0
Runaway	0	3
Trespass	12	1
All Other Offenses	27	7
Total Group B	308	36

	Offenses		Arrests	
TIBRS Group A Offenses	Reported	Cleared	Adult	Juvenile
Crimes Against Persons				
Murder	0	0	0	0
Negligent Manslaughter	0	0	0	0
Kidnaping/Abduction	2	0	0	0
Forcible Rape	5	0	0	0
Forcible Sodomy	1	1	0	1
Sexual Assault W/Object	0	0	0	0
Forcible Fondling	3	0	0	0
Incest	0	0	0	0
Statutory Rape	2	1	1	0
Aggravated Assault	155	51	33	2
Simple Assault	471	89	71	5
Intimidation	151	5	4	2
Stalking	2	0	0	0
Crimes Against Property				
Arson	7	1	0	4
Bribery	0	0	0	0
Burglary	286	17	15	2
Counterfeiting/Forgery	63	8	5	0
Destruction/Damage/Vandalism	324	23	9	3
Embezzlement	33	23 12	11	0
Extortion/Blackmail	0	0	0	0
Fraud - False Pretenses	117			
Fraud - Faise Pretenses Fraud - Credit Card/ATM	49	13	7 3	0
		8 13	12	0
Fraud - Impersonation Fraud - Welfare	13	0	0	0
Fraud - Wire			_	
Motor Vehicle Theft	2	0	0	0
	41	4	2	0
Robbery	34	5	7	0
Stolen Property Offenses	5	4	6	0
Theft - Pocket-picking	1	0	0	0
Theft - Purse Snatching	0	0	440	0
Theft - Shoplifting	263	143	140	11
Theft From Building	182	22	12	1
Theft From Coin Machine	4	0	0	0
Theft From Motor Vehicle	148	14	3	2
Theft of Motor Vehicle Parts	118	8	6	0
Theft - All Other Larceny	213	12	9	1
Crimes Against Society	101	4.0.5	4.50	
Drug/Narcotic Violations	191	165	159	9
Drug/Narcotic Equipment Violations	129	110	24	0
Gambling - Betting/Wagering	0	0	0	0
Gambling - Operating/Promoting	0	0	0	0
Gambling - Equipment Violations	0	0	0	0
Gambling - Sports Tampering	0	0	0	0
Pornography/Obscene Material	1	0	0	0
Prostitution	0	0	0	0
Prostitution Assisting/Promoting	0	0	0	0
Weapon Law Violations	12	11	6	0
Total Group A Offenses	3,028	740	545	43



Atoka Police Department - 2008

2007 Population Estimate	6,946
Offense Overview	
Offense Total	377
Number Cleared	170
Percent Cleared	45.09 %
Group A Crimes per 100,000 population	5,427.6
Arrest Overview	
Total Arrests	256
Adult Arrests	170
Juvenile Arrests	86
Unknown Age	0
Arrests per 100,000 population	3,685.6
Average number offenses/incident	1.04

Domestic Violence Victims		
Offense	Reported	Cleared
Murder	0	0
Aggravated Assault	1	1
Simple Assault	40	34
Intimidation	2	0
Stalking	0	0
Forcible Rape	0	0
Forcible Sodomy	0	0
Sexual Assault W/Object	0	0
Forcible Fondling	0	0
Incest	0	0
Statutory Rape	0	0
Kidnaping/Abduction	0	0
Total	43	35

TIBRS Group B Arrests		
Offense	Adult	Juvenile
Bad Checks	0	0
Curfew/Vagrancy	0	31
Disorderly Conduct	0	0
DUI	8	0
Drunkenness	4	0
Family-Non Violent	0	0
Liquor Law Violations	15	7
Peeping Tom	0	0
Runaway	0	0
Trespass	0	0
All Other Offenses	3	13
Total Group B	30	51

	Offenses		Arrests	
TIBRS Group A Offenses	Reported	Cleared	Adult	Juvenile
Crimes Against Persons				
Murder	0	0	0	0
Negligent Manslaughter	0	0	0	0
Kidnaping/Abduction	0	0	0	0
Forcible Rape	1	0	0	0
Forcible Sodomy	0	0	0	0
Sexual Assault W/Object	0	0	0	0
Forcible Fondling	1	1	0	0
Incest	0	0	0	0
Statutory Rape	0	0	0	0
Aggravated Assault	8	5	3	3
Simple Assault	57	44	33	11
Intimidation	5	1	0	0
Stalking	0	0	0	0
Crimes Against Property	O O	0	O	0
Arson	0	0	0	0
		_		_
Bribery	0	0	0	0
Burglary	25	6	6	0
Counterfeiting/Forgery	7	3	3	0
Destruction/Damage/Vandalism	74	6	4	6
Embezzlement	0	0	0	0
Extortion/Blackmail	0	0	0	0
Fraud - False Pretenses	5	2	2	0
Fraud - Credit Card/ATM	5	1	0	1
Fraud - Impersonation	6	2	2	0
Fraud - Welfare	0	0	0	0
Fraud - Wire	0	0	0	0
Motor Vehicle Theft	4	1	1	0
Robbery	1	0	0	0
Stolen Property Offenses	0	0	0	0
Theft - Pocket-picking	0	0	0	0
Theft - Purse Snatching	0	0	0	0
Theft - Shoplifting	33	28	22	7
Theft From Building	1	0	0	0
Theft From Coin Machine	0	0	0	0
Theft From Motor Vehicle	17	4	2	2
Theft of Motor Vehicle Parts	13	2	2	0
Theft - All Other Larceny	61	11	10	1
Crimes Against Society				
Drug/Narcotic Violations	40	40	42	3
Drug/Narcotic Equipment Violations	11	11	6	1
Gambling - Betting/Wagering	0	0	0	0
Gambling - Operating/Promoting	0	0	0	0
Gambling - Equipment Violations	0	0	0	0
Gambling - Sports Tampering	0	0	0	0
Pornography/Obscene Material	o	0	0	0
Prostitution	0	0	0	0
Prostitution Assisting/Promoting	0	0	0	0
Weapon Law Violations	2	2	2	0
Total Group A Offenses	377	170	140	35



Note: Atoka had a special census certification in 2008 of 8,089 persons.

Baileyton Police Department - 2008

2007 Population Estimate	495
Offense Overview	
Offense Total	29
Number Cleared	3
Percent Cleared	10.34 %
Group A Crimes per 100,000 population	5,858.6
Arrest Overview	
Total Arrests	5
Adult Arrests	5
Juvenile Arrests	0
Unknown Age	0
Arrests per 100,000 population	1,010.1
Average number offenses/incident	1.04

Domestic Violence Victims		
Offense	Reported	Cleared
Murder	0	0
Aggravated Assault	0	0
Simple Assault	0	0
Intimidation	0	0
Stalking	0	0
Forcible Rape	0	0
Forcible Sodomy	0	0
Sexual Assault W/Object	0	0
Forcible Fondling	0	0
Incest	0	0
Statutory Rape	0	0
Kidnaping/Abduction	0	0
Total	0	0

TIBRS Group B Arrests		
Offense	Adult	Juvenile
Bad Checks	0	0
Curfew/Vagrancy	0	0
Disorderly Conduct	0	0
DUI	0	0
Drunkenness	0	0
Family-Non Violent	0	0
Liquor Law Violations	0	0
Peeping Tom	0	0
Runaway	0	0
Trespass	0	0
All Other Offenses	0	0
Total Group B	0	0

	Offenses		Arrests	
TIBRS Group A Offenses	Reported	Cleared	Adult	Juvenile
Crimes Against Persons				
Murder	0	0	0	0
Negligent Manslaughter	0	0	0	0
Kidnaping/Abduction	0	0	0	C
Forcible Rape	0	0	0	C
Forcible Sodomy	0	0	0	o
Sexual Assault W/Object	0	0	0	C
Forcible Fondling	0	0	0	o
Incest	0	0	0	c
Statutory Rape	0	0	0	c
Aggravated Assault	0	0	0	c
Simple Assault	2	0	0	C
Intimidation	0	0	0	o
Stalking	0	0	0	o c
Crimes Against Property				
Arson	0	0	0	C
Bribery	0	0	0	0
Burglary	3	0	0	0
Counterfeiting/Forgery		0	0	
Destruction/Damage/Vandalism	4	0	0	
Embezzlement	0	0	0	
Extortion/Blackmail		0	0	
Fraud - False Pretenses	2	0	0	
Fraud - Credit Card/ATM	0	0	0	
Fraud - Impersonation		0	0	
Fraud - Welfare		0	0	
Fraud - Wire		0	0	
Motor Vehicle Theft		0	0	
Robbery		0	0	
Stolen Property Offenses		0	0	
Theft - Pocket-picking		0	0	
Theft - Purse Snatching		0	0	
Theft - Shoplifting	5	1	1	
Theft From Building	3	1	3	
Theft From Coin Machine	0	0	0	
Theft From Motor Vehicle	6	0	0	
Theft of Motor Vehicle Parts	1	0	0	
Theft - All Other Larceny	0	0	0	
Crimes Against Society	U	U	U	C
Drug/Narcotic Violations	2	1	1	C
~	1			
Drug/Narcotic Equipment Violations	0	0	0	
Gambling - Betting/Wagering			0	
Gambling - Operating/Promoting	0	0	0	0
Gambling - Equipment Violations	0	0	0	
Gambling - Sports Tampering	0	0	0	
Pornography/Obscene Material	0	0	0	C
Prostitution	0	0	0	
Prostitution Assisting/Promoting	0	0	0	
Weapon Law Violations	0	0	0	C
Total Group A Offenses	29	3	5	0



Baneberry Police Department - 2008

2007 Population Estimate	458
Offense Overview	
Offense Total	0
Number Cleared	0
Percent Cleared	0.00 %
Group A Crimes per 100,000 population	0.0
Arrest Overview	
Total Arrests	0
Adult Arrests	0
Juvenile Arrests	0
Unknown Age	0
Arrests per 100,000 population	0.0
Average number offenses/incident	0.00

Domestic Violence Victims		
Offense	Reported	Cleared
Murder	0	0
Aggravated Assault	0	0
Simple Assault	0	0
Intimidation	0	0
Stalking	0	0
Forcible Rape	0	0
Forcible Sodomy	0	0
Sexual Assault W/Object	0	0
Forcible Fondling	0	0
Incest	0	0
Statutory Rape	0	0
Kidnaping/Abduction	0	0
Total	0	0

TIBRS Group B Arrests		
Offense	Adult	Juvenile
Bad Checks	0	0
Curfew/Vagrancy	0	0
Disorderly Conduct	0	0
DUI	0	0
Drunkenness	0	0
Family-Non Violent	0	0
Liquor Law Violations	0	0
Peeping Tom	0	0
Runaway	0	0
Trespass	0	0
All Other Offenses	0	0
Total Group B	0	0

	Offenses		Arrests	
TIBRS Group A Offenses	Reported	Cleared	Adult	Juvenile
Crimes Against Persons				
Murder	0	0	0	C
Negligent Manslaughter	0	0	0	c
Kidnaping/Abduction	0	0	0	c
Forcible Rape	0	0	0	C
Forcible Sodomy	0	0	0	C
Sexual Assault W/Object	0	0	0	C
Forcible Fondling	0	0	0	c
Incest	0	0	0	C
Statutory Rape	0	0	0	C
Aggravated Assault	0	0	0	C
Simple Assault		0	0	C
Intimidation		0	0	C
Stalking		0	0	
Crimes Against Property		0	O	
Arson	0	0	0	C
		_		_
Bribery		0	0	C
Burglary	0	0	0	C
Counterfeiting/Forgery	0	0	0	C
Destruction/Damage/Vandalism	0	0	0	C
Embezzlement	0	0	0	0
Extortion/Blackmail	0	0	0	0
Fraud - False Pretenses	0	0	0	C
Fraud - Credit Card/ATM	0	0	0	0
Fraud - Impersonation	0	0	0	0
Fraud - Welfare	0	0	0	0
Fraud - Wire	0	0	0	C
Motor Vehicle Theft	0	0	0	C
Robbery	0	0	0	C
Stolen Property Offenses	0	0	0	C
Theft - Pocket-picking	0	0	0	C
Theft - Purse Snatching	0	0	0	C
Theft - Shoplifting	0	0	0	C
Theft From Building	0	0	0	C
Theft From Coin Machine	0	0	0	C
Theft From Motor Vehicle	0	0	0	C
Theft of Motor Vehicle Parts	0	0	0	C
Theft - All Other Larceny	0	0	0	C
Crimes Against Society				
Drug/Narcotic Violations	0	0	0	C
Drug/Narcotic Equipment Violations	0	0	0	C
Gambling - Betting/Wagering	0	0	0	C
Gambling - Operating/Promoting	0	0	0	C
Gambling - Equipment Violations	0	0	0	C
Gambling - Sports Tampering	0	0	0	C
Pornography/Obscene Material	0	0	0	(
Prostitution	0	0	0	(
Prostitution Assisting/Promoting	0	0	0	C
Weapon Law Violations	0	0	0	C
Total Group A Offenses	0	0	0	0



Bartlett Police Department - 2008

2007 Population Estimate	47,603
Offense Overview	
Offense Total	3,001
Number Cleared	1,205
Percent Cleared	40.15 %
Group A Crimes per 100,000 population	6,304.2
Arrest Overview	
Total Arrests	2,919
Adult Arrests	2,644
Juvenile Arrests	275
Unknown Age	0
Arrests per 100,000 population	6,132.0
Average number offenses/incident	1.17

Domestic Violence Victims		
Offense	Reported	Cleared
Murder	1	1
Aggravated Assault	53	44
Simple Assault	245	120
Intimidation	88	6
Stalking	4	0
Forcible Rape	1	0
Forcible Sodomy	1	1
Sexual Assault W/Object	0	0
Forcible Fondling	2	2
Incest	0	0
Statutory Rape	0	0
Kidnaping/Abduction	4	4
Total	399	178

TIBRS Group B Arrests		
Offense	Adult	Juvenile
Bad Checks	0	0
Curfew/Vagrancy	0	1
Disorderly Conduct	5	18
DUI	96	1
Drunkenness	89	4
Family-Non Violent	2	0
Liquor Law Violations	17	12
Peeping Tom	0	0
Runaway	0	10
Trespass	6	2
All Other Offenses	1,540	9
Total Group B	1,755	57

	Offenses		Arrests	
TIBRS Group A Offenses	Reported	Cleared	Adult	Juvenile
Crimes Against Persons				
Murder	1	1	0	0
Negligent Manslaughter	0	0	0	0
Kidnaping/Abduction	9	4	1	0
Forcible Rape	4	1	0	1
Forcible Sodomy	1	1	0	1
Sexual Assault W/Object	2	1	0	1
Forcible Fondling	4	3	1	2
Incest	0	0	0	0
Statutory Rape	1	0	0	0
Aggravated Assault	105	74	44	11
Simple Assault	361	169	104	41
Intimidation	286	21	8	11
Stalking	10	1	1	0
Crimes Against Property				
Arson	2	1	4	0
Bribery	0	0	0	0
Burglary	192	22	18	4
Counterfeiting/Forgery	82	39	37	1
Destruction/Damage/Vandalism	294	27	12	17
Embezzlement	30	10	11	0
Extortion/Blackmail	1	0	0	0
Fraud - False Pretenses	36	12	9	1
Fraud - Credit Card/ATM	32	1	0	0
Fraud - Impersonation	68	23	18	1
Fraud - Welfare	0	0	0	0
Fraud - Wire	1	0	0	0
Motor Vehicle Theft	53	8	4	2
Robbery	17	4	8	10
Stolen Property Offenses	24	23	17	0
Theft - Pocket-picking	1	0	0	0
Theft - Purse Snatching	0	0	0	0
Theft - Shoplifting	249	185	180	56
Theft From Building	175	28	19	5
Theft From Coin Machine	4	1	0	0
Theft From Motor Vehicle	165	7	8	0
Theft of Motor Vehicle Parts	61	0	0	0
Theft - All Other Larceny	162	9	8	1
Crimes Against Society				
Drug/Narcotic Violations	334	309	307	38
Drug/Narcotic Equipment Violations	174	161	40	11
Gambling - Betting/Wagering	0	0	0	0
Gambling - Operating/Promoting	0	0	0	0
Gambling - Equipment Violations	0	0	0	0
Gambling - Sports Tampering	0	0	0	0
Pornography/Obscene Material	1	0	0	0
Prostitution	0	0	0	0
Prostitution Assisting/Promoting	0	0	0	0
Weapon Law Violations	59	59	30	3
Total Group A Offenses	3,001	1,205	889	218



Baxter Police Department - 2008

2007 Population Estimate	1,368
Offense Overview	
Offense Total	106
Number Cleared	21
Percent Cleared	19.81 %
Group A Crimes per 100,000 population	7,748.5
Arrest Overview	
Total Arrests	45
Adult Arrests	43
Juvenile Arrests	2
Unknown Age	0
Arrests per 100,000 population	3,289.5
Average number offenses/incident	1.06

Domestic Violence Victims		
Offense	Reported	Cleared
Murder	0	0
Aggravated Assault	2	2
Simple Assault	13	5
Intimidation	2	0
Stalking	0	0
Forcible Rape	0	0
Forcible Sodomy	0	0
Sexual Assault W/Object	0	0
Forcible Fondling	0	0
Incest	0	0
Statutory Rape	0	0
Kidnaping/Abduction	0	0
Total	17	7

TIBRS Group B Arrests		
Offense	Adult	Juvenile
Bad Checks	0	0
Curfew/Vagrancy	0	0
Disorderly Conduct	1	0
DUI	10	0
Drunkenness	6	0
Family-Non Violent	1	1
Liquor Law Violations	2	0
Peeping Tom	0	0
Runaway	0	0
Trespass	1	0
All Other Offenses	2	0
Total Group B	23	1

	Offenses		Arrests	
TIBRS Group A Offenses	Reported	Cleared	Adult	Juvenile
Crimes Against Persons				
Murder	0	0	0	0
Negligent Manslaughter	0	0	0	0
Kidnaping/Abduction	0	0	0	0
Forcible Rape	1	0	0	0
Forcible Sodomy	0	0	0	0
Sexual Assault W/Object	0	0	0	0
Forcible Fondling	2	0	0	0
Incest	0	0	0	0
Statutory Rape	0	0	0	0
Aggravated Assault	6	2	2	0
Simple Assault	19	6	5	1
Intimidation	8	1	1	0
Stalking	0	0	0	0
Crimes Against Property				
Arson	1	1	2	0
Bribery	0	0	0	0
Burglary	12	3	3	0
Counterfeiting/Forgery	0	0	0	0
Destruction/Damage/Vandalism	15	0	0	0
Embezzlement	0	0	0	0
Extortion/Blackmail		0	0	0
Fraud - False Pretenses		1	1	0
Fraud - Paise Freienses Fraud - Credit Card/ATM		0	0	0
Fraud - Impersonation		1	1	0
Fraud - Welfare		0	0	0
Fraud - Wire		0	0	0
Motor Vehicle Theft	2	0	0	0
Robbery	0	0	0	0
		0	0	0
Stolen Property Offenses	1	0		_
Theft - Pocket-picking Theft - Purse Snatching	0	0	0	0
_		1	1	ľ
Theft - Shoplifting	4			0
Theft From Building	7	0	0	0
Theft From Coin Machine	2	0	0	0
Theft From Motor Vehicle	5	0	0	0
Theft of Motor Vehicle Parts	0	0	0	0
Theft - All Other Larceny	13	1	1	0
Crimes Against Society				
Drug/Narcotic Violations	3	3	3	0
Drug/Narcotic Equipment Violations	1	1	0	0
Gambling - Betting/Wagering	0	0	0	0
Gambling - Operating/Promoting	0	0	0	0
Gambling - Equipment Violations	0	0	0	0
Gambling - Sports Tampering	0	0	0	0
Pornography/Obscene Material	1	0	0	0
Prostitution	0	0	0	0
Prostitution Assisting/Promoting	0	0	0	0
Weapon Law Violations	1	0	0	0
Total Group A Offenses	106	21	20	1



Bean Station Police Department - 2008

2007 Population Estimate	3,021
Offense Overview	
Offense Total	486
Number Cleared	248
Percent Cleared	51.03 %
Group A Crimes per 100,000 population	16,087.4
Arrest Overview	
Total Arrests	280
Adult Arrests	268
Juvenile Arrests	12
Unknown Age	0
Arrests per 100,000 population	9,268.5
Average number offenses/incident	1.21

Domestic Violence Victims		
Offense	Reported	Cleared
Murder	0	0
Aggravated Assault	10	6
Simple Assault	35	14
Intimidation	9	5
Stalking	0	0
Forcible Rape	0	0
Forcible Sodomy	0	0
Sexual Assault W/Object	0	0
Forcible Fondling	0	0
Incest	0	0
Statutory Rape	0	0
Kidnaping/Abduction	0	0
Total	54	25

TIBRS Group B Arrests		
Offense	Adult	Juvenile
Bad Checks	0	0
Curfew/Vagrancy	0	0
Disorderly Conduct	1	0
DUI	24	0
Drunkenness	20	0
Family-Non Violent	2	0
Liquor Law Violations	8	0
Peeping Tom	0	0
Runaway	0	0
Trespass	2	0
All Other Offenses	26	0
Total Group B	83	0

	Offenses		Arrests	
TIBRS Group A Offenses	Reported	Cleared	Adult	Juvenile
Crimes Against Persons				
Murder	0	0	0	0
Negligent Manslaughter	0	0	0	0
Kidnaping/Abduction	0	0	0	0
Forcible Rape	1	0	0	0
Forcible Sodomy	0	0	0	0
Sexual Assault W/Object	0	0	0	0
Forcible Fondling	0	0	0	0
Incest	0	0	0	0
Statutory Rape	0	0	0	0
Aggravated Assault	16	8	8	0
Simple Assault	52	25	18	2
Intimidation	30	6	6	0
Stalking	0	0	0	0
Crimes Against Property				
Arson	0	0	0	0
Bribery	0	0	0	0
Burglary	46	11	11	3
Counterfeiting/Forgery	12	5	2	0
Destruction/Damage/Vandalism	38	5	1	0
Embezzlement	0	0	0	0
Extortion/Blackmail	0	0	0	0
Fraud - False Pretenses	10	2	0	0
Fraud - Credit Card/ATM	3	0	0	0
Fraud - Impersonation	10	8	4	0
Fraud - Welfare	0	0	0	0
Fraud - Wire	0	0	0	0
Motor Vehicle Theft	21	1	1	
Robbery	1	0	0	0
· ·		_		
Stolen Property Offenses	2	2	3	0
Theft - Pocket-picking Theft - Purse Snatching	0	0	0	0
	11	·	ŭ	ľ
Theft - Shoplifting		8	6	3
Theft From Building	1	0	0	0
Theft From Coin Machine Theft From Motor Vehicle	1	0	0	0
	13	0	0	0
Theft of Motor Vehicle Parts	15 40	2	3	0
Theft - All Other Larceny Crimes Against Society	40	3	3	0
	91	04	100	2
Drug/Narcotic Violations	_	91 59	100	3
Drug/Narcotic Equipment Violations	58	58	15	0
Gambling - Betting/Wagering	0	0	0	0
Gambling - Operating/Promoting	0	0	0	0
Gambling - Equipment Violations	0	0	0	0
Gambling - Sports Tampering	0	0	0	0
Pornography/Obscene Material	0	0	0	0
Prostitution	0	0	0	0
Prostitution Assisting/Promoting	0	0	0	0
Weapon Law Violations	12	12	4	1
Total Group A Offenses	486	248	185	12



Data low for 12/08. Please check www.tncrimeonline.com for updated data.

Belle Meade Police Department - 2008

2007 Population Estimate	3,394
Offense Overview	
Offense Total	38
Number Cleared	9
Percent Cleared	23.68 %
Group A Crimes per 100,000 population	1,119.6
Arrest Overview	
Total Arrests	27
Adult Arrests	14
Juvenile Arrests	13
Unknown Age	0
Arrests per 100,000 population	795.5
Average number offenses/incident	1.12

Domestic Violence Victims		
Offense	Reported	Cleared
Murder	0	0
Aggravated Assault	2	2
Simple Assault	1	1
Intimidation	0	0
Stalking	0	0
Forcible Rape	0	0
Forcible Sodomy	0	0
Sexual Assault W/Object	0	0
Forcible Fondling	0	0
Incest	0	0
Statutory Rape	0	0
Kidnaping/Abduction	0	0
Total	3	3

TIBRS Group B Arrests		
Offense	Adult	Juvenile
Bad Checks	0	0
Curfew/Vagrancy	0	8
Disorderly Conduct	0	0
DUI	3	0
Drunkenness	0	0
Family-Non Violent	0	0
Liquor Law Violations	5	1
Peeping Tom	0	0
Runaway	0	0
Trespass	0	0
All Other Offenses	0	0
Total Group B	8	9

	Offenses		Arrests	
TIBRS Group A Offenses	Reported	Cleared	Adult	Juvenile
Crimes Against Persons				
Murder	0	0	0	0
Negligent Manslaughter	0	0	0	0
Kidnaping/Abduction	0	0	0	0
Forcible Rape	0	0	0	0
Forcible Sodomy	0	0	0	0
Sexual Assault W/Object	0	0	0	0
Forcible Fondling	0	0	0	0
Incest	0	0	0	0
Statutory Rape	0	0	0	0
Aggravated Assault	2	2	0	1
Simple Assault	2	1	1	0
Intimidation	0	0	0	0
Stalking	0	0	0	0
Crimes Against Property		O	Ü	Ü
Arson	0	0	0	0
		_		
Bribery	0	0 1	0 1	0
Burglary	6	•	•	0
Counterfeiting/Forgery	0	0	0	0
Destruction/Damage/Vandalism	7	1	0	3
Embezzlement	0	0	0	0
Extortion/Blackmail	0	0	0	0
Fraud - False Pretenses	0	0	0	0
Fraud - Credit Card/ATM	0	0	0	0
Fraud - Impersonation	1	1	1	0
Fraud - Welfare	0	0	0	0
Fraud - Wire	0	0	0	0
Motor Vehicle Theft	1	0	0	0
Robbery	0	0	0	0
Stolen Property Offenses	0	0	0	0
Theft - Pocket-picking	0	0	0	0
Theft - Purse Snatching	0	0	0	0
Theft - Shoplifting	0	0	0	0
Theft From Building	5	0	0	0
Theft From Coin Machine	0	0	0	0
Theft From Motor Vehicle	4	0	0	0
Theft of Motor Vehicle Parts	1	1	1	0
Theft - All Other Larceny	6	0	0	0
Crimes Against Society				
Drug/Narcotic Violations	3	2	2	0
Drug/Narcotic Equipment Violations	0	0	0	0
Gambling - Betting/Wagering	0	0	0	0
Gambling - Operating/Promoting	0	0	0	0
Gambling - Equipment Violations	0	0	0	0
Gambling - Sports Tampering	0	0	0	0
Pornography/Obscene Material	0	0	0	0
Prostitution	0	0	0	0
Prostitution Assisting/Promoting	o	0	0	0
Weapon Law Violations	0	0	0	0
Total Group A Offenses	38	9	6	4



Bells Police Department - 2008

2,259
150
51
34.00 %
6,640.1
73
72
1
0
3,231.5
1.10

Domestic Violence Victims		
Offense	Reported	Cleared
Murder	0	0
Aggravated Assault	5	5
Simple Assault	11	11
Intimidation	3	2
Stalking	0	0
Forcible Rape	0	0
Forcible Sodomy	0	0
Sexual Assault W/Object	0	0
Forcible Fondling	0	0
Incest	0	0
Statutory Rape	0	0
Kidnaping/Abduction	0	0
Total	19	18

TIBRS Group B Arrests		
Offense	Adult	Juvenile
Bad Checks	0	0
Curfew/Vagrancy	0	0
Disorderly Conduct	0	0
DUI	4	0
Drunkenness	14	0
Family-Non Violent	0	0
Liquor Law Violations	0	0
Peeping Tom	0	0
Runaway	0	1
Trespass	0	0
All Other Offenses	11	0
Total Group B	29	1

	Offer	nses	Arre	ests
TIBRS Group A Offenses	Reported	Cleared	Adult	Juvenile
Crimes Against Persons				
Murder	0	0	0	0
Negligent Manslaughter	0	0	0	0
Kidnaping/Abduction	1	0	0	0
Forcible Rape	1	0	0	0
Forcible Sodomy	0	0	0	0
Sexual Assault W/Object	0	0	0	0
Forcible Fondling	0	0	0	0
Incest	0	0	0	0
Statutory Rape	0	0	0	0
Aggravated Assault	11	9	7	0
Simple Assault	31	20	16	0
Intimidation	6	2	2	0
Stalking	1	0	0	0
Crimes Against Property				
Arson	0	0	0	0
Bribery		0	0	0
Burglary	25	5	6	0
Counterfeiting/Forgery	3	1	1	0
Destruction/Damage/Vandalism	28	3	1	0
Embezzlement	1	3 1	1	
Extortion/Blackmail	0	0	0	0
Fraud - False Pretenses			_	_
Fraud - Faise Pretenses Fraud - Credit Card/ATM	0	0	0	0
Fraud - Impersonation	0 0	0	0	0
Fraud - Impersonation		0	0	0 0
		_	_	
Fraud - Wire	0	0	0	0
Motor Vehicle Theft	8	3	3	0
Robbery	0	0	0	0
Stolen Property Offenses	0	0	0	0
Theft - Pocket-picking	0	0	0	0
Theft - Purse Snatching	0	0	0	0
Theft - Shoplifting	3	1	1	0
Theft From Building	8	0	0	0
Theft From Coin Machine	1 1	1	1	0
Theft From Motor Vehicle	5	0	0	0
Theft of Motor Vehicle Parts	4	0	0	0
Theft - All Other Larceny	7	0	0	0
Crimes Against Society		0	0	
Drug/Narcotic Violations	3	3	3	0
Drug/Narcotic Equipment Violations	0	0	0	0
Gambling - Betting/Wagering	0	0	0	0
Gambling - Operating/Promoting	0	0	0	0
Gambling - Equipment Violations	0	0	0	0
Gambling - Sports Tampering	0	0	0	0
Pornography/Obscene Material	0	0	0	0
Prostitution	0	0	0	0
Prostitution Assisting/Promoting	0	0	0	0
Weapon Law Violations	3	2	1	0
Total Group A Offenses	150	51	43	0



Benton Police Department - 2008

2007 Population Estimate	1,130
Offense Overview	
Offense Total	166
Number Cleared	118
Percent Cleared	71.08 %
Group A Crimes per 100,000 population	14,690.3
Arrest Overview	
Total Arrests	230
Adult Arrests	186
Juvenile Arrests	44
Unknown Age	0
Arrests per 100,000 population	20,354.0
Average number offenses/incident	1.24

Domestic Violence Victims		
Offense	Reported	Cleared
Murder	0	0
Aggravated Assault	1	0
Simple Assault	6	5
Intimidation	0	0
Stalking	0	0
Forcible Rape	0	0
Forcible Sodomy	0	0
Sexual Assault W/Object	0	0
Forcible Fondling	0	0
Incest	0	0
Statutory Rape	0	0
Kidnaping/Abduction	0	0
Total	7	5

TIBRS Group B Arrests		
Offense	Adult	Juvenile
Bad Checks	0	0
Curfew/Vagrancy	0	0
Disorderly Conduct	4	0
DUI	9	1
Drunkenness	9	1
Family-Non Violent	1	0
Liquor Law Violations	64	0
Peeping Tom	0	0
Runaway	0	0
Trespass	1	2
All Other Offenses	9	29
Total Group B	97	33

	Offenses		Offenses Arrests		ests
TIBRS Group A Offenses	Reported	Cleared	Adult	Juvenile	
Crimes Against Persons					
Murder	0	0	0	0	
Negligent Manslaughter	0	0	0	0	
Kidnaping/Abduction	0	0	0	0	
Forcible Rape	0	0	0	0	
Forcible Sodomy	0	0	0	0	
Sexual Assault W/Object	0	0	0	0	
Forcible Fondling	1	1	1	0	
Incest	0	0	0	0	
Statutory Rape	0	0	0	0	
Aggravated Assault	4	2	2	0	
Simple Assault	13	10	7	2	
Intimidation	7	4	1	3	
Stalking	0	0	0	0	
Crimes Against Property					
Arson	0	0	0	0	
Bribery		0	0	0	
Burglary	10	2	1	0	
Counterfeiting/Forgery	1	1	1	0	
Destruction/Damage/Vandalism	15	0	0	0	
Embezzlement		0			
Extortion/Blackmail	0	0	0	0	
Fraud - False Pretenses	0	_			
Fraud - Faise Pretenses Fraud - Credit Card/ATM	1	1 0	1	0	
	0	1	0	0	
Fraud - Impersonation Fraud - Welfare	0	0	0	0	
Fraud - Wire		_			
Motor Vehicle Theft	0	0	0	0	
	3	0	0	0	
Robbery	0	0	0	0	
Stolen Property Offenses	0	0	0	0	
Theft - Pocket-picking	0	0	0	0	
Theft - Purse Snatching	0	0	0	0	
Theft - Shoplifting	8	8	7	1	
Theft From Building	1	0	0	0	
Theft From Coin Machine	0	0	0	0	
Theft From Motor Vehicle	2	0	0	0	
Theft of Motor Vehicle Parts	0	0	0	0	
Theft - All Other Larceny	12	3	2	0	
Crimes Against Society		5. 4	50		
Drug/Narcotic Violations	55	54	59	4	
Drug/Narcotic Equipment Violations	26	26	5	0	
Gambling - Betting/Wagering	0	0	0	0	
Gambling - Operating/Promoting	0	0	0	0	
Gambling - Equipment Violations	0	0	0	0	
Gambling - Sports Tampering	0	0	0	0	
Pornography/Obscene Material	0	0	0	0	
Prostitution	0	0	0	0	
Prostitution Assisting/Promoting	0	0	0	0	
Weapon Law Violations	6	5	2	1	
Total Group A Offenses	166	118	89	11	



Berry Hill Police Department - 2008

2007 Population Estimate	737
Offense Overview	
Offense Total	174
Number Cleared	41
Percent Cleared	23.56 %
Group A Crimes per 100,000 population	23,609.2
Arrest Overview	
Total Arrests	68
Adult Arrests	67
Juvenile Arrests	1
Unknown Age	0
Arrests per 100,000 population	9,226.6
Average number offenses/incident	1.11

Domestic Violence Victims		
Offense	Reported	Cleared
Murder	0	0
Aggravated Assault	0	0
Simple Assault	8	3
Intimidation	1	0
Stalking	0	0
Forcible Rape	0	0
Forcible Sodomy	0	0
Sexual Assault W/Object	0	0
Forcible Fondling	0	0
Incest	0	0
Statutory Rape	0	0
Kidnaping/Abduction	0	0
Total	9	3

TIBRS Group B Arrests		
Offense	Adult	Juvenile
Bad Checks	0	0
Curfew/Vagrancy	1	0
Disorderly Conduct	6	0
DUI	17	0
Drunkenness	8	0
Family-Non Violent	0	0
Liquor Law Violations	0	0
Peeping Tom	0	0
Runaway	0	1
Trespass	0	0
All Other Offenses	7	0
Total Group B	39	1

	Offenses		Offenses Arrests		ests
TIBRS Group A Offenses	Reported	Cleared	Adult	Juvenile	
Crimes Against Persons					
Murder	0	0	0	0	
Negligent Manslaughter	0	0	0	0	
Kidnaping/Abduction	0	0	0	0	
Forcible Rape	0	0	0	0	
Forcible Sodomy	0	0	0	0	
Sexual Assault W/Object	0	0	0	0	
Forcible Fondling	0	0	0	0	
Incest	0	0	0	0	
Statutory Rape	0	0	0	0	
Aggravated Assault	4	1	2	0	
Simple Assault	15	8	4	0	
Intimidation	14	6	2	0	
Stalking	0	0	0	0	
Crimes Against Property					
Arson	0	0	0	0	
Bribery	0	0	0	0	
Burglary	9	1	1	0	
Counterfeiting/Forgery	6	1	1	0	
Destruction/Damage/Vandalism	14	1	0	0	
Embezzlement	11	0	0	0	
 Extortion/Blackmail	0	0	0	0	
Fraud - False Pretenses	7	0	0	0	
Fraud - Credit Card/ATM	1	0	0	0	
Fraud - Impersonation	2	2	1	0	
Fraud - Welfare	0	0	0	0	
Fraud - Wire	0	0	0	0	
Motor Vehicle Theft	11	1	0	0	
Robbery	2	0	0	0	
Stolen Property Offenses	0	0	0	0	
Theft - Pocket-picking	1	1	0	0	
Theft - Purse Snatching	1	0	0	0	
Theft - Shoplifting	25	13	11	0	
Theft From Building	1	0	0	0	
Theft From Coin Machine	1	0	0	0	
Theft From Motor Vehicle	17	0	0	0	
Theft of Motor Vehicle Parts	11	0	0	0	
Theft - All Other Larceny	16	2	3	0	
Crimes Against Society	. 0	_	, and the second se		
Drug/Narcotic Violations	2	2	2	0	
Drug/Narcotic Equipment Violations	3	2	1	0	
Gambling - Betting/Wagering	0	0	0	0	
Gambling - Detaing/Wagering Gambling - Operating/Promoting	0	0	0	0	
Gambling - Equipment Violations	0	0	0	0	
Gambling - Sports Tampering	0	0	0	0	
Pornography/Obscene Material	0	0	0	0	
Prostitution	0	0	0	0	
Prostitution Assisting/Promoting	0	0	0		
Weapon Law Violations	0	0	0	0	
Total Group A Offenses	174	41	28	0	
Total Group A Offenses	1/4	41	28	ı "	



Bethel Springs Police Department - 2008

2007 Population Estimate	774
Offense Overview	
Offense Total	16
Number Cleared	0
Percent Cleared	0.00 %
Group A Crimes per 100,000 population	2,067.2
Arrest Overview	
Total Arrests	1
Adult Arrests	1
Juvenile Arrests	0
Unknown Age	0
Arrests per 100,000 population	129.2
Average number offenses/incident	1.14

Domestic Violence Victims		
Offense	Reported	Cleared
Murder	0	0
Aggravated Assault	0	0
Simple Assault	0	0
Intimidation	1	0
Stalking	0	0
Forcible Rape	0	0
Forcible Sodomy	0	0
Sexual Assault W/Object	0	0
Forcible Fondling	0	0
Incest	0	0
Statutory Rape	0	0
Kidnaping/Abduction	0	0
Total	1	0

TIBRS Group B Arrests			
Offense	Adult	Juvenile	
Bad Checks	0	0	
Curfew/Vagrancy	0	0	
Disorderly Conduct	0	0	
DUI	0	0	
Drunkenness	1	0	
Family-Non Violent	0	0	
Liquor Law Violations	0	0	
Peeping Tom	0	0	
Runaway	0	0	
Trespass	0	0	
All Other Offenses	0	0	
Total Group B	1	0	

	Offer	Offenses		Arrests	
TIBRS Group A Offenses	Reported	Cleared	Adult	Juvenile	
Crimes Against Persons					
Murder	0	0	0	(
Negligent Manslaughter	0	0	0	(
Kidnaping/Abduction	0	0	0	(
Forcible Rape	0	0	0	(
Forcible Sodomy	0	0	0	(
Sexual Assault W/Object	0	0	0	(
Forcible Fondling	0	0	0		
Incest	0	0	0		
Statutory Rape	0	0	0		
Aggravated Assault	0	0	0		
Simple Assault	2	0	0		
Intimidation	1	0	0		
Stalking	0	0	0		
Crimes Against Property	ű	G	Ü		
Arson	0	0	0		
Bribery		0	0		
Burglary	2	0	0		
Counterfeiting/Forgery	0	0	_		
Destruction/Damage/Vandalism		0	0		
	4	_	0		
Embezzlement	0	0	0		
Extortion/Blackmail	0	0	0		
Fraud - False Pretenses	0	0	0		
Fraud - Credit Card/ATM	0	0	0	(
Fraud - Impersonation	0	0	0	(
Fraud - Welfare	0	0	0	(
Fraud - Wire	0	0	0	(
Motor Vehicle Theft	0	0	0	(
Robbery	0	0	0	(
Stolen Property Offenses	0	0	0	'	
Theft - Pocket-picking	0	0	0	'	
Theft - Purse Snatching	0	0	0	'	
Theft - Shoplifting	0	0	0	(
Theft From Building	2	0	0	(
Theft From Coin Machine	0	0	0	(
Theft From Motor Vehicle	2	0	0	(
Theft of Motor Vehicle Parts	0	0	0	(
Theft - All Other Larceny	3	0	0	(
Crimes Against Society					
Drug/Narcotic Violations	0	0	0	(
Drug/Narcotic Equipment Violations	0	0	0		
Gambling - Betting/Wagering	0	0	0		
Gambling - Operating/Promoting	0	0	0		
Gambling - Equipment Violations	0	0	0		
Gambling - Sports Tampering	0	0	0		
Pornography/Obscene Material	0	0	0		
Prostitution	0	0	0		
Prostitution Assisting/Promoting	0	0	0		
Weapon Law Violations	0	0	0		
Total Group A Offenses	16	0	0		



Data low 10-12/08. Please check www.tncrimeonline.com for updated data.

Big Sandy Police Department - 2008

2007 Population Estimate	512
Offense Overview	
Offense Total	25
Number Cleared	19
Percent Cleared	76.00 %
Group A Crimes per 100,000 population	4,882.8
Arrest Overview	
Total Arrests	27
Adult Arrests	22
Juvenile Arrests	5
Unknown Age	0
Arrests per 100,000 population	5,273.4
Average number offenses/incident	1.32

Domestic Violence Victims		
Offense	Reported	Cleared
Murder	0	0
Aggravated Assault	3	3
Simple Assault	4	4
Intimidation	0	0
Stalking	0	0
Forcible Rape	0	0
Forcible Sodomy	0	0
Sexual Assault W/Object	0	0
Forcible Fondling	0	0
Incest	0	0
Statutory Rape	0	0
Kidnaping/Abduction	0	0
Total	7	7

TIBRS Group B Arrests		
Offense	Adult	Juvenile
Bad Checks	0	0
Curfew/Vagrancy	0	0
Disorderly Conduct	0	0
DUI	4	0
Drunkenness	1	0
Family-Non Violent	2	0
Liquor Law Violations	1	0
Peeping Tom	0	0
Runaway	0	0
Trespass	0	0
All Other Offenses	2	0
Total Group B	10	0

	Offenses		Arrests	
TIBRS Group A Offenses	Reported	Cleared	Adult	Juvenile
Crimes Against Persons				
Murder	0	0	0	0
Negligent Manslaughter	0	0	0	0
Kidnaping/Abduction	0	0	0	0
Forcible Rape	0	0	0	0
Forcible Sodomy	0	0	0	0
Sexual Assault W/Object	0	0	0	0
Forcible Fondling	0	0	0	0
Incest	0	0	0	0
Statutory Rape	0	0	0	0
Aggravated Assault	3	3	3	0
Simple Assault	4	4	3	0
Intimidation	0	0	0	0
Stalking	0	0	0	0
Crimes Against Property				
Arson	0	0	0	0
Bribery	0	0	0	0
Burglary	3	0	0	0
Counterfeiting/Forgery	0	0	0	0
Destruction/Damage/Vandalism	1	1	0	3
Embezzlement	0	0	0	0
Extortion/Blackmail	0	0	0	0
Fraud - False Pretenses	0	0	0	0
Fraud - Credit Card/ATM	0	0	0	0
Fraud - Impersonation	0	0	0	0
Fraud - Welfare	0	0	0	0
Fraud - Wire	0	0	0	0
Motor Vehicle Theft	0	0	0	0
Robbery	0	0	0	0
Stolen Property Offenses	0	0	0	0
Theft - Pocket-picking	0	0	0	0
Theft - Purse Snatching	0	0	0	0
Theft - Shoplifting	0	0	0	0
Theft From Building	1	0	0	0
Theft From Coin Machine	0	0	0	0
Theft From Motor Vehicle	1	0	0	0
Theft of Motor Vehicle Parts	1	0	0	0
Theft - All Other Larceny	1	1	2	0
Crimes Against Society				
Drug/Narcotic Violations	6	6	2	2
Drug/Narcotic Equipment Violations	3	3	1	0
Gambling - Betting/Wagering	0	0	0	0
Gambling - Operating/Promoting	0	0	0	0
Gambling - Equipment Violations	0	0	0	0
Gambling - Sports Tampering	0	0	0	0
Pornography/Obscene Material	0	0	0	0
Prostitution	0	0	0	0
Prostitution Assisting/Promoting	0	0	0	0
Weapon Law Violations	1	1	1	0
Total Group A Offenses	25	19	12	5



Blaine Police Department - 2008

2007 Population Estimate	1,738
Offense Overview	
Offense Total	14
Number Cleared	5
Percent Cleared	35.71 %
Group A Crimes per 100,000 population	805.5
Arrest Overview	
Total Arrests	10
Adult Arrests	10
Juvenile Arrests	0
Unknown Age	0
Arrests per 100,000 population	575.4
Average number offenses/incident	1.17

Domestic Violence Victims		
Offense	Reported	Cleared
Murder	0	0
Aggravated Assault	0	0
Simple Assault	2	0
Intimidation	0	0
Stalking	0	0
Forcible Rape	0	0
Forcible Sodomy	0	0
Sexual Assault W/Object	0	0
Forcible Fondling	0	0
Incest	0	0
Statutory Rape	0	0
Kidnaping/Abduction	0	0
Total	2	0

TIBRS Group B Arrests		
Offense	Adult	Juvenile
Bad Checks	0	0
Curfew/Vagrancy	0	0
Disorderly Conduct	1	0
DUI	1	0
Drunkenness	1	0
Family-Non Violent	0	0
Liquor Law Violations	1	0
Peeping Tom	0	0
Runaway	0	0
Trespass	0	0
All Other Offenses	0	0
Total Group B	4	0

	Offenses		Arrests	
TIBRS Group A Offenses	Reported	Cleared	Adult	Juvenile
Crimes Against Persons				
Murder	0	0	0	0
Negligent Manslaughter	0	0	0	0
Kidnaping/Abduction	0	0	0	0
Forcible Rape	0	0	0	0
Forcible Sodomy	0	0	0	0
Sexual Assault W/Object	0	0	0	0
Forcible Fondling	o	0	0	0
Incest	0	0	0	0
Statutory Rape	o	0	0	0
Aggravated Assault	1	1	3	0
Simple Assault	2	0	0	0
Intimidation	0	0	0	0
Stalking	0	0	0	0
Crimes Against Property				
Arson	0	0	0	0
Bribery	0	0	0	0
Burglary	2	0	0	0
Counterfeiting/Forgery	0	0	0	0
Destruction/Damage/Vandalism		0	0	0
Embezzlement		0	0	0
Extortion/Blackmail	0	0	0	0
Fraud - False Pretenses		0	0	0
Fraud - Credit Card/ATM		0	0	0
Fraud - Impersonation		0	0	0
Fraud - Welfare		0	0	0
Fraud - Wire	0	0	0	0
Motor Vehicle Theft	1	0	0	0
Robbery	0	0	0	0
Stolen Property Offenses		0	0	0
Theft - Pocket-picking		0	0	0
Theft - Purse Snatching		0	0	0
Theft - Shoplifting	2	1	1	0
Theft From Building	3	0	0	0
Theft From Coin Machine		0	0	0
Theft From Motor Vehicle		0	0	0
Theft of Motor Vehicle Parts		0	0	0
Theft - All Other Larceny		0	0	0
Crimes Against Society		Ü	,	,
Drug/Narcotic Violations	2	2	2	0
Drug/Narcotic Equipment Violations	1	1	0	0
Gambling - Betting/Wagering	0	0	0	0
Gambling - Operating/Promoting	0	0	0	0
Gambling - Equipment Violations		0	0	0
Gambling - Sports Tampering		0	0	0
Pornography/Obscene Material	0	0	0	0
Prostitution	0	0	0	0
Prostitution Assisting/Promoting	0	0	0	0
Weapon Law Violations	0	0	0	0
Total Group A Offenses	14	5	6	0
Total Group A Offenses	14	ວ	O	ı ^u



Data low 04-12/08. Please check www.tncrimeonline.com for updated data.

Bluff City Police Department - 2008

2007 Population Estimate	1,611
Offense Overview	
Offense Total	164
Number Cleared	85
Percent Cleared	51.83 %
Group A Crimes per 100,000 population	10,180.0
Arrest Overview	
Total Arrests	124
Adult Arrests	122
Juvenile Arrests	2
Unknown Age	0
Arrests per 100,000 population	7,697.1
Average number offenses/incident	1.18

Domestic Violence Victims		
Offense	Reported	Cleared
Murder	0	C
Aggravated Assault	0	C
Simple Assault	11	9
Intimidation	1	1
Stalking	0	0
Forcible Rape	0	0
Forcible Sodomy	0	O
Sexual Assault W/Object	0	C
Forcible Fondling	0	C
Incest	0	0
Statutory Rape	0	0
Kidnaping/Abduction	0	C
Total	12	10

TIBRS Group B Arrests		
Offense	Adult	Juvenile
Bad Checks	0	0
Curfew/Vagrancy	0	0
Disorderly Conduct	3	0
DUI	36	0
Drunkenness	2	0
Family-Non Violent	0	0
Liquor Law Violations	0	0
Peeping Tom	0	0
Runaway	0	0
Trespass	0	0
All Other Offenses	6	0
Total Group B	47	0

	Offenses		Arrests	
TIBRS Group A Offenses	Reported	Cleared	Adult	Juvenile
Crimes Against Persons				
Murder	1	1	1	0
Negligent Manslaughter	0	0	0	0
Kidnaping/Abduction	0	0	0	0
Forcible Rape	0	0	0	0
Forcible Sodomy	0	0	0	0
Sexual Assault W/Object	0	0	0	0
Forcible Fondling	0	0	0	0
Incest	0	0	0	0
Statutory Rape	0	0	0	0
Aggravated Assault	1	1	1	0
Simple Assault	18	10	10	0
Intimidation	5	4	2	0
Stalking	0	0	0	0
Crimes Against Property				
Arson	0	0	0	0
Bribery	0	0	0	0
Burglary	17	3	3	0
Counterfeiting/Forgery	7	4	4	0
Destruction/Damage/Vandalism	24	6	1	1
Embezzlement	0	0	0	0
Extortion/Blackmail	0	0	0	0
Fraud - False Pretenses		0	0	0
Fraud - Credit Card/ATM	1	0	0	0
Fraud - Impersonation	1	1	1	0
Fraud - Welfare	0	0	0	0
Fraud - Wire		0	0	0
Motor Vehicle Theft	1	0	0	0
Robbery	0	0	0	0
Stolen Property Offenses		0	0	0
Theft - Pocket-picking		0	0	0
Theft - Purse Snatching		0	0	0
Theft - Shoplifting	3	2	2	0
Theft From Building	19	3	2	0
Theft From Coin Machine	0	0	0	0
Theft From Motor Vehicle	1	0	0	0
Theft of Motor Vehicle Parts	9	7	14	0
Theft - All Other Larceny	17	4	4	0
Crimes Against Society	17	4	4	U
Drug/Narcotic Violations	20	20	04	4
ľ	20	20	21	1
Drug/Narcotic Equipment Violations	16		8	0
Gambling - Betting/Wagering	0	0	0	0
Gambling - Operating/Promoting	0	0	0	0
Gambling - Equipment Violations	0	0	0	0
Gambling - Sports Tampering	0	0	0	0
Pornography/Obscene Material	0	0	0	0
Prostitution	0	0	0	0
Prostitution Assisting/Promoting	0	0	0	0
Weapon Law Violations	3	3	1	0
Total Group A Offenses	164	85	75	2



Bolivar Police Department - 2008

2007 Population Estimate	5,610
Offense Overview	
Offense Total	922
Number Cleared	411
Percent Cleared	44.58 %
Group A Crimes per 100,000 population	16,434.9
Arrest Overview	
Total Arrests	541
Adult Arrests	430
Juvenile Arrests	111
Unknown Age	0
Arrests per 100,000 population	9,643.5
Average number offenses/incident	1.14

Domestic Violence Victims		
Offense	Reported	Cleared
Murder	0	C
Aggravated Assault	10	9
Simple Assault	59	53
Intimidation	10	9
Stalking	0	O
Forcible Rape	1	1
Forcible Sodomy	0	O
Sexual Assault W/Object	0	C
Forcible Fondling	0	C
Incest	0	C
Statutory Rape	0	o d
Kidnaping/Abduction	1	1
Total	81	73

TIBRS Group B Arrests		
Offense	Adult	Juvenile
Bad Checks	0	0
Curfew/Vagrancy	0	27
Disorderly Conduct	7	6
DUI	19	0
Drunkenness	11	0
Family-Non Violent	1	0
Liquor Law Violations	23	3
Peeping Tom	0	0
Runaway	0	0
Trespass	21	3
All Other Offenses	20	2
Total Group B	102	41

	Offenses		Arrests	
TIBRS Group A Offenses	Reported	Cleared	Adult	Juvenile
Crimes Against Persons				
Murder	0	0	0	0
Negligent Manslaughter	0	0	0	0
Kidnaping/Abduction	1	1	1	0
Forcible Rape	4	3	1	2
Forcible Sodomy	0	0	0	0
Sexual Assault W/Object	0	0	0	0
Forcible Fondling	0	0	0	0
Incest	0	0	0	0
Statutory Rape	2	1	1	0
Aggravated Assault	41	23	21	3
Simple Assault	130	99	73	15
Intimidation	21	16	15	1
Stalking	1	0	0	0
Crimes Against Property				
Arson	6	1	1	0
Bribery	0	0	0	0
Burglary	97	11	9	4
Counterfeiting/Forgery	28	14	12	0
Destruction/Damage/Vandalism	98	33	18	3
Embezzlement	13	7	12	1
Extortion/Blackmail	0	0	0	0
Fraud - False Pretenses	35	26	21	0
Fraud - Credit Card/ATM	3	2	2	0
Fraud - Impersonation	17	7	7	0
Fraud - Welfare	0	0	0	0
Fraud - Wire	2	0	0	0
Motor Vehicle Theft	34	5	1	1
Robbery	9	3	5	0
Stolen Property Offenses	4	2	1	0
Theft - Pocket-picking	1	0	0	0
Theft - Purse Snatching	0	0	0	0
Theft - Shoplifting	53	38	39	9
Theft From Building	51	8	6	4
Theft From Coin Machine	0	0	0	0
Theft From Motor Vehicle	44	4	1	5
Theft of Motor Vehicle Parts	36	0	0	0
Theft - All Other Larceny	91	10	11	0
Crimes Against Society				
Drug/Narcotic Violations	63	61	60	20
Drug/Narcotic Equipment Violations	26	26	5	0
Gambling - Betting/Wagering	0	0	0	0
Gambling - Operating/Promoting	0	0	0	0
Gambling - Equipment Violations	0	0	0	0
Gambling - Sports Tampering	0	0	0	0
Pornography/Obscene Material	0	0	0	0
Prostitution	0	0	0	
Prostitution Assisting/Promoting	0	0	0	
Weapon Law Violations	11	10	5	2
Total Group A Offenses	922	411	328	
Total Group A Offenses	922	417	328	L "



Data low for 10 and 12/08. Please check www.tncrimeonline.com for updated data.

Bradford Police Department - 2008

2007 Population Estimate	1,065
Offense Overview	
Offense Total	44
Number Cleared	4
Percent Cleared	9.09 %
Group A Crimes per 100,000 population	4,131.5
Arrest Overview	
Total Arrests	5
Adult Arrests	4
Juvenile Arrests	1
Unknown Age	0
Arrests per 100,000 population	469.5
Average number offenses/incident	1.05

Domestic Violence Victims		
Offense	Reported	Cleared
Murder	0	0
Aggravated Assault	0	0
Simple Assault	1	0
Intimidation	3	0
Stalking	0	0
Forcible Rape	0	0
Forcible Sodomy	0	0
Sexual Assault W/Object	0	0
Forcible Fondling	1	0
Incest	0	0
Statutory Rape	0	0
Kidnaping/Abduction	0	0
Total	5	0

TIBRS Group B Arrests		
Offense	Adult	Juvenile
Bad Checks	0	0
Curfew/Vagrancy	0	0
Disorderly Conduct	0	0
DUI	0	0
Drunkenness	1	0
Family-Non Violent	0	0
Liquor Law Violations	0	0
Peeping Tom	0	0
Runaway	0	0
Trespass	0	0
All Other Offenses	1	0
Total Group B	2	0

	Offenses		Arrests	
TIBRS Group A Offenses	Reported	Cleared	Adult	Juvenile
Crimes Against Persons				
Murder	0	0	0	0
Negligent Manslaughter	0	0	0	0
Kidnaping/Abduction	0	0	0	0
Forcible Rape	0	0	0	0
Forcible Sodomy	0	0	0	0
Sexual Assault W/Object	0	0	0	0
Forcible Fondling	1	0	0	0
Incest	0	0	0	0
Statutory Rape	0	0	0	0
Aggravated Assault	2	0	0	0
Simple Assault	7	2	1	0
Intimidation	5	0	0	0
Stalking	0	0	0	0
Crimes Against Property				
Arson	0	0	0	0
Bribery	0	0	0	0
Burglary	2	0	0	0
Counterfeiting/Forgery		0	0	0
Destruction/Damage/Vandalism	7	0	0	0
Embezzlement	0	0	0	0
Extortion/Blackmail		0	0	0
Fraud - False Pretenses		0	0	0
Fraud - Credit Card/ATM		0	0	0
Fraud - Impersonation		0	0	0
Fraud - Welfare	0	0	0	0
Fraud - Wire		0	0	0
Motor Vehicle Theft	4	1	1	0
Robbery	0	0	0	0
Stolen Property Offenses		0	0	0
Theft - Pocket-picking		0	0	0
Theft - Purse Snatching		0	0	٥
Theft - Shoplifting		0	0	0
Theft From Building	6	1	0	1
Theft From Coin Machine		0	0	0
Theft From Motor Vehicle	2	0	0	0
Theft of Motor Vehicle Parts	2	0	0	0
Theft - All Other Larceny	3	0	0	0
Crimes Against Society	3	O	O	0
	0	0	0	0
Drug/Narcotic Violations	0	0	0	0
Drug/Narcotic Equipment Violations	0	0	0	0
Gambling - Betting/Wagering	0	0	0	0
Gambling - Operating/Promoting	0	0	0	0
Gambling - Equipment Violations	0	0	0	0
Gambling - Sports Tampering	0	0	0	0
Pornography/Obscene Material	0	0	0	0
Prostitution	0	0	0	0
Prostitution Assisting/Promoting	0	0	0	0
Weapon Law Violations	1	0	0	0
Total Group A Offenses	44	4	2	1



Brentwood Police Department - 2008

2007 Population Estimate	35,058
Offense Overview	
Offense Total	997
Number Cleared	443
Percent Cleared	44.43 %
Group A Crimes per 100,000 population	2,843.9
Arrest Overview	
Total Arrests	578
Adult Arrests	452
Juvenile Arrests	126
Unknown Age	0
Arrests per 100,000 population	1,648.7
Average number offenses/incident	1.13

Domestic Violence Victims		
Offense	Reported	Cleared
Murder	0	0
Aggravated Assault	6	6
Simple Assault	48	41
Intimidation	9	8
Stalking	2	2
Forcible Rape	2	1
Forcible Sodomy	0	0
Sexual Assault W/Object	0	0
Forcible Fondling	0	0
Incest	0	0
Statutory Rape	0	0
Kidnaping/Abduction	1	1
Total	68	59

TIBRS Group B Arrests		
Offense	Adult	Juvenile
Bad Checks	0	0
Curfew/Vagrancy	0	12
Disorderly Conduct	3	0
DUI	117	3
Drunkenness	26	1
Family-Non Violent	3	0
Liquor Law Violations	34	24
Peeping Tom	0	0
Runaway	0	4
Trespass	2	2
All Other Offenses	27	16
Total Group B	212	62

	Offenses		Arrests		
TIBRS Group A Offenses	Reported	Cleared	Adult	Juvenile	
Crimes Against Persons					
Murder	0	0	0	0	
Negligent Manslaughter	0	0	0	0	
Kidnaping/Abduction	3	3	1	0	
Forcible Rape	6	2	1	0	
Forcible Sodomy	0	0	0	0	
Sexual Assault W/Object	0	0	0	0	
Forcible Fondling	5	3	0	2	
Incest	0	0	0	0	
Statutory Rape	3	2	2	0	
Aggravated Assault	20	16	8	3	
Simple Assault	84	69	29	4	
Intimidation	26	17	3	0	
Stalking	4	2	0	0	
Crimes Against Property					
Arson	1	0	0	0	
Bribery	0	0	0	0	
Burglary	96	13	4	4	
Counterfeiting/Forgery	17	7	5	0	
Destruction/Damage/Vandalism	90	18	4	6	
Embezzlement	20	9	7	0	
Extortion/Blackmail	1	1	1	0	
Fraud - False Pretenses	32	8	1	1	
Fraud - Credit Card/ATM	22	5	3	0	
Fraud - Impersonation	16	8	6	0	
Fraud - Welfare	0	0	0	0	
Fraud - Wire	1	0	0	0	
Motor Vehicle Theft	13	4	1	2	
Robbery	4	1	2	0	
Stolen Property Offenses	14	11	9	2	
Theft - Pocket-picking	0	0	0	0	
Theft - Purse Snatching	0	0	0	0	
Theft - Shoplifting	59	39	41	4	
Theft From Building	97	19	7	7	
Theft From Coin Machine	1	0	0	0	
Theft From Motor Vehicle	110	16	9	5	
Theft of Motor Vehicle Parts	28	0	0	0	
Theft - All Other Larceny	62	15	8	1	
Crimes Against Society					
Drug/Narcotic Violations	77	73	48	11	
Drug/Narcotic Equipment Violations	68	67	28	11	
Gambling - Betting/Wagering	0	0	0	0	
Gambling - Operating/Promoting	0	0	0	0	
Gambling - Equipment Violations	0	0	0	0	
Gambling - Sports Tampering	0	0	0	0	
Pornography/Obscene Material	4	2	0	1	
Prostitution	6	6	7	0	
Prostitution Assisting/Promoting	o	0	0	0	
Weapon Law Violations	7	7	5	0	
Total Group A Offenses	997	443	240	64	



Brighton Police Department - 2008

2007 Population Estimate	2,548
Offense Overview	
Offense Total	142
Number Cleared	61
Percent Cleared	42.96 %
Group A Crimes per 100,000 population	5,573.0
Arrest Overview	
Total Arrests	62
Adult Arrests	44
Juvenile Arrests	18
Unknown Age	0
Arrests per 100,000 population	2,433.3
Average number offenses/incident	1.23

Domestic Violence Victims		
Offense	Reported	Cleared
Murder	0	0
Aggravated Assault	3	3
Simple Assault	8	4
Intimidation	0	0
Stalking	0	0
Forcible Rape	0	0
Forcible Sodomy	0	0
Sexual Assault W/Object	0	0
Forcible Fondling	0	0
Incest	0	0
Statutory Rape	0	0
Kidnaping/Abduction	0	0
Total	11	7

TIBRS Group B Arrests		
Offense	Adult	Juvenile
Bad Checks	0	0
Curfew/Vagrancy	0	0
Disorderly Conduct	0	0
DUI	6	0
Drunkenness	2	0
Family-Non Violent	0	0
Liquor Law Violations	2	3
Peeping Tom	0	0
Runaway	0	0
Trespass	0	0
All Other Offenses	0	0
Total Group B	10	3

	Offer	nses	Arrests		
TIBRS Group A Offenses	Reported	Cleared	Adult	Juvenile	
Crimes Against Persons					
Murder	0	0	0	0	
Negligent Manslaughter	0	0	0	0	
Kidnaping/Abduction	0	0	0	0	
Forcible Rape	0	0	0	0	
Forcible Sodomy	0	0	0	0	
Sexual Assault W/Object	4	4	0	0	
Forcible Fondling	0	0	0	0	
Incest	0	0	0	0	
Statutory Rape	0	0	0	0	
Aggravated Assault	7	5	2	0	
Simple Assault	15	6	4	5	
Intimidation	0	0	0	0	
Stalking	0	0	0	0	
Crimes Against Property	O O	0	O	0	
Arson	0	0	0	0	
Bribery	0	_	-	0	
'		0	0	0	
Burglary	10	4	2	0	
Counterfeiting/Forgery	2	0	0	0	
Destruction/Damage/Vandalism	30	1	0	0	
Embezzlement	0	0	0	0	
Extortion/Blackmail	0	0	0	0	
Fraud - False Pretenses	0	0	0	0	
Fraud - Credit Card/ATM	1	0	0	0	
Fraud - Impersonation Fraud - Welfare	0	0	0	0	
	0	0	0	0	
Fraud - Wire	0	0	0	0	
Motor Vehicle Theft	2	0	0	0	
Robbery	0	0	0	0	
Stolen Property Offenses	1	0	0	0	
Theft - Pocket-picking	0	0	0	0	
Theft - Purse Snatching	0	0	0	0	
Theft - Shoplifting	0	0	0	0	
Theft From Building	1	0	0	0	
Theft From Coin Machine	0	0	0	0	
Theft From Motor Vehicle	4	1	1	0	
Theft of Motor Vehicle Parts	6	1	1	0	
Theft - All Other Larceny	18	2	2	0	
Crimes Against Society					
Drug/Narcotic Violations	21	18	16	7	
Drug/Narcotic Equipment Violations	13	13	3	0	
Gambling - Betting/Wagering	0	0	0	0	
Gambling - Operating/Promoting	0	0	0	0	
Gambling - Equipment Violations	0	0	0	0	
Gambling - Sports Tampering	0	0	0	0	
Pornography/Obscene Material	0	0	0	0	
Prostitution	0	0	0	0	
Prostitution Assisting/Promoting	0	0	0	0	
Weapon Law Violations	7	6	3	3	
Total Group A Offenses	142	61	34	15	



Bristol Police Department - 2008

2007 Population Estimate	25,474
Offense Overview	
Offense Total	3,827
Number Cleared	1,804
Percent Cleared	47.14 %
Group A Crimes per 100,000 population	15,023.2
Arrest Overview	
Total Arrests	1,720
Adult Arrests	1,389
Juvenile Arrests	331
Unknown Age	0
Arrests per 100,000 population	6,752.0
Average number offenses/incident	1.17

Domestic Violence Victims		
Offense	Reported	Cleared
Murder	2	2
Aggravated Assault	39	33
Simple Assault	322	211
Intimidation	18	15
Stalking	5	5
Forcible Rape	5	1
Forcible Sodomy	3	0
Sexual Assault W/Object	1	1
Forcible Fondling	4	1
Incest	0	0
Statutory Rape	2	0
Kidnaping/Abduction	6	5
Total	407	274

TIBRS Group B Arrests		
Offense	Adult	Juvenile
Bad Checks	1	0
Curfew/Vagrancy	0	22
Disorderly Conduct	46	17
DUI	171	2
Drunkenness	247	5
Family-Non Violent	3	0
Liquor Law Violations	24	25
Peeping Tom	0	0
Runaway	0	46
Trespass	20	1
All Other Offenses	95	29
Total Group B	607	147

	Offenses		Arrests	
TIBRS Group A Offenses	Reported	Cleared	Adult	Juvenile
Crimes Against Persons				
Murder	7	7	2	0
Negligent Manslaughter	0	0	0	0
Kidnaping/Abduction	8	7	3	1
Forcible Rape	11	5	1	0
Forcible Sodomy	5	1	0	0
Sexual Assault W/Object	2	2	0	0
Forcible Fondling	15	6	2	1
Incest	0	0	0	0
Statutory Rape	3	1	0	0
Aggravated Assault	100	82	46	5
Simple Assault	620	428	173	58
Intimidation	64	49	7	2
Stalking	10	8	1	0
Crimes Against Property				
Arson	6	1	0	0
Bribery	1	1	1	0
Burglary	176	40	15	5
Counterfeiting/Forgery	177	117	44	1
Destruction/Damage/Vandalism	460	128	32	29
Embezzlement	70	9	3	0
Extortion/Blackmail	1	1	0	0
Fraud - False Pretenses	289	179	26	1
Fraud - Credit Card/ATM	175	33	8	2
Fraud - Impersonation	61	46	30	1
Fraud - Welfare	0	0	0	0
Fraud - Wire	0	0	0	0
Motor Vehicle Theft	97	41	15	15
Robbery	7	2	2	0
Stolen Property Offenses	8	8	5	1
Theft - Pocket-picking	2	0	0	0
Theft - Purse Snatching	0	0	0	0
Theft - Shoplifting	134	111	90	6
Theft From Building	184	69	21	12
Theft From Coin Machine	17	2	2	0
Theft From Motor Vehicle	166	20	4	10
Theft of Motor Vehicle Parts	132	12	8	0
Theft - All Other Larceny	438	68	28	13
Crimes Against Society	.00		20	. 0
Drug/Narcotic Violations	274	217	169	17
Drug/Narcotic Equipment Violations	87	86	35	3
Gambling - Betting/Wagering	0	0	0	0
		0		0
Gambling - Operating/Promoting Gambling - Equipment Violations	0	0	0	0
		0	0	
Gambling - Sports Tampering Perpagraphy/Obscapa Material	0	_		0
Pornography/Obscene Material Prostitution	3	1	0	0
	0	0	0	0
Prostitution Assisting/Promoting	0	0	0	0
Weapon Law Violations	17	16	9	1
Total Group A Offenses	3,827	1,804	782	184



Brownsville Police Department - 2008

2007 Population Estimate	10,384
Offense Overview	
Offense Total	1,771
Number Cleared	405
Percent Cleared	22.87 %
Group A Crimes per 100,000 population	17,055.1
Arrest Overview	
Total Arrests	505
Adult Arrests	425
Juvenile Arrests	80
Unknown Age	0
Arrests per 100,000 population	4,863.3
Average number offenses/incident	1.19

Domestic Violence Victims		
Offense	Reported	Cleared
Murder	0	0
Aggravated Assault	43	28
Simple Assault	171	82
Intimidation	1	1
Stalking	0	0
Forcible Rape	2	2
Forcible Sodomy	1	0
Sexual Assault W/Object	0	0
Forcible Fondling	1	1
Incest	0	0
Statutory Rape	0	0
Kidnaping/Abduction	1	1
Total	220	115

TIBRS Group B Arrests		
Offense	Adult	Juvenile
Bad Checks	0	0
Curfew/Vagrancy	0	0
Disorderly Conduct	15	3
DUI	48	0
Drunkenness	20	0
Family-Non Violent	1	0
Liquor Law Violations	8	0
Peeping Tom	0	0
Runaway	0	1
Trespass	15	7
All Other Offenses	25	9
Total Group B	132	20

	Offenses		Arrests	
TIBRS Group A Offenses	Reported	Cleared	Adult	Juvenile
Crimes Against Persons				
Murder	1	1	2	0
Negligent Manslaughter	0	0	0	0
Kidnaping/Abduction	2	1	1	0
Forcible Rape	5	3	1	0
Forcible Sodomy	1	0	0	0
Sexual Assault W/Object	0	0	0	0
Forcible Fondling	6	2	1	1
Incest	0	0	0	0
Statutory Rape	1	0	0	0
Aggravated Assault	152	57	42	4
Simple Assault	326	104	86	12
Intimidation	85	2	0	1
Stalking	7	0	0	0
Crimes Against Property				
Arson	3	1	0	2
Bribery	0	0	0	0
Burglary	246	24	15	13
Counterfeiting/Forgery	35	5	2	0
Destruction/Damage/Vandalism	222	19	2	0
Embezzlement	0	0	0	0
Extortion/Blackmail	0	0	0	0
Fraud - False Pretenses	14	4	2	0
Fraud - Credit Card/ATM	9	2	0	0
Fraud - Impersonation	35	12	5	1
Fraud - Welfare	0	0	0	0
Fraud - Wire	0	0	0	0
Motor Vehicle Theft	25	2	2	0
Robbery	22	4	4	0
Stolen Property Offenses	4	3	2	0
Theft - Pocket-picking	0	0	0	0
Theft - Purse Snatching	0	0	0	0
Theft - Shoplifting	64	39	35	11
Theft From Building	57	6	5	2
Theft From Coin Machine	2	0	0	0
Theft From Motor Vehicle	68	1	1	0
Theft of Motor Vehicle Parts	29	0	0	0
Theft - All Other Larceny	241	18	15	2
Crimes Against Society		. 0	. 0	_
Drug/Narcotic Violations	53	48	44	8
Drug/Narcotic Equipment Violations	41	35	22	0
Gambling - Betting/Wagering	0	0	0	0
Gambling - Detaing/Wagering Gambling - Operating/Promoting	0	0	0	0
Gambling - Equipment Violations	0	0	0	0
Gambling - Sports Tampering	0	0	0	0
Pornography/Obscene Material	1	0	0	0
Prostitution	'	1	1	0
Prostitution Assisting/Promoting	'	1	1	0
Weapon Law Violations	12	10	2	3
Total Group A Offenses	1,771	405	293	60
Total Group A Offenses	1,77	405	293	00



Bruceton Police Department - 2008

2007 Population Estimate	1,464
Offense Overview	
Offense Total	60
Number Cleared	40
Percent Cleared	66.67 %
Group A Crimes per 100,000 population	4,098.4
Arrest Overview	
Total Arrests	72
Adult Arrests	71
Juvenile Arrests	1
Unknown Age	0
Arrests per 100,000 population	4,918.0
Average number offenses/incident	1.25

Domestic Violence Victims		
Offense	Reported	Cleared
Murder	0	0
Aggravated Assault	0	0
Simple Assault	9	8
Intimidation	0	0
Stalking	1	1
Forcible Rape	0	0
Forcible Sodomy	0	0
Sexual Assault W/Object	0	0
Forcible Fondling	0	0
Incest	0	0
Statutory Rape	0	0
Kidnaping/Abduction	0	0
Total	10	9

TIBRS Group B Arrests		
Offense	Adult	Juvenile
Bad Checks	0	0
Curfew/Vagrancy	0	0
Disorderly Conduct	2	0
DUI	11	0
Drunkenness	4	0
Family-Non Violent	0	0
Liquor Law Violations	3	0
Peeping Tom	0	0
Runaway	0	0
Trespass	3	0
All Other Offenses	5	0
Total Group B	28	0

	Offer	nses	Arre	ests
TIBRS Group A Offenses	Reported	Cleared	Adult	Juvenile
Crimes Against Persons				
Murder	0	0	0	0
Negligent Manslaughter	0	0	0	0
Kidnaping/Abduction	0	0	0	0
Forcible Rape	0	0	0	0
Forcible Sodomy	0	0	0	0
Sexual Assault W/Object	0	0	0	0
Forcible Fondling	0	0	0	0
Incest	0	0	0	0
Statutory Rape	0	0	0	0
Aggravated Assault	3	0	0	0
Simple Assault	10	9	7	0
Intimidation	1	1	0	1
Stalking	1	1	1	0
Crimes Against Property				
Arson	0	0	0	0
Bribery	0	0	0	0
Burglary		0	0	0
Counterfeiting/Forgery	1	0	0	0
Destruction/Damage/Vandalism	2	0	0	0
Embezzlement	0	0	0	0
Extortion/Blackmail	0	0	0	0
Fraud - False Pretenses		1	1	0
Fraud - Credit Card/ATM	2	0	0	0
Fraud - Impersonation		0	0	0
Fraud - Welfare	0	0	0	0
Fraud - Wire		0	0	0
Motor Vehicle Theft		0	0	0
Robbery	0	0	0	0
Stolen Property Offenses		0	0	0
Theft - Pocket-picking	0	0	0	0
Theft - Purse Snatching		0	0	0
Theft - Shoplifting		1	3	0
Theft From Building		0	0	0
Theft From Coin Machine	0	0	0	0
Theft From Motor Vehicle	3	0	0	0
Theft of Motor Vehicle Parts		0	0	0
Theft - All Other Larceny	5	1	1	
Crimes Against Society		'	'	O O
Drug/Narcotic Violations	14	14	21	0
Drug/Narcotic Equipment Violations	11	11	8	0
Gambling - Betting/Wagering	0	0	0	0
Gambling - Operating/Promoting	0	0	0	0
Gambling - Operating/Promoting Gambling - Equipment Violations	0	0	0	0
Gambling - Equipment Violations Gambling - Sports Tampering	0	0	0	0
Pornography/Obscene Material	0	0	0	0
Prostitution	0	0	0	0
Prostitution Assisting/Promoting	0	0	0	
Weapon Law Violations	1	1	1	0
	60	40	43	1
Total Group A Offenses	60	40	43	1



Data low for 04, 11-12/08. Please check www.tncrimeonline.com for updated data.

Burns Police Department - 2008

2007 Population Estimate	1,405
Offense Overview	
Offense Total	69
Number Cleared	17
Percent Cleared	24.64 %
Group A Crimes per 100,000 population	4,911.0
Arrest Overview	
Total Arrests	13
Adult Arrests	9
Juvenile Arrests	4
Unknown Age	0
Arrests per 100,000 population	925.3
Average number offenses/incident	1.05

Domestic Violence Victims		
Offense	Reported	Cleared
Murder	0	0
Aggravated Assault	0	0
Simple Assault	10	8
Intimidation	2	1
Stalking	0	0
Forcible Rape	1	1
Forcible Sodomy	0	0
Sexual Assault W/Object	0	0
Forcible Fondling	0	0
Incest	0	0
Statutory Rape	0	0
Kidnaping/Abduction	1	0
Total	14	10

TIBRS Group B Arrests		
Offense	Adult	Juvenile
Bad Checks	0	0
Curfew/Vagrancy	0	0
Disorderly Conduct	0	0
DUI	3	0
Drunkenness	0	0
Family-Non Violent	0	0
Liquor Law Violations	0	0
Peeping Tom	0	0
Runaway	0	0
Trespass	0	0
All Other Offenses	0	4
Total Group B	3	4

	Offenses		Arrests	
TIBRS Group A Offenses	Reported	Cleared	Adult	Juvenile
Crimes Against Persons				
Murder	0	0	0	0
Negligent Manslaughter	0	0	0	0
Kidnaping/Abduction	1	0	0	0
Forcible Rape	1	1	0	0
Forcible Sodomy	0	0	0	0
Sexual Assault W/Object	0	0	0	0
Forcible Fondling	0	0	0	0
Incest	0	0	0	0
Statutory Rape	0	0	0	0
Aggravated Assault	0	0	0	0
Simple Assault	15	11	3	0
Intimidation	4	2	1	0
Stalking	0	0	0	0
Crimes Against Property				
Arson	0	0	0	0
Bribery	0	0	0	
Burglary	7	0	0	
Counterfeiting/Forgery	4	1	1	
Destruction/Damage/Vandalism	14	1	0	
Embezzlement	0	0	0	
Extortion/Blackmail	0	0	0	
Fraud - False Pretenses			_	1
Fraud - Faise Pretenses Fraud - Credit Card/ATM	0	0	0	0
	0	0	0	0
Fraud - Impersonation	1	0	0	0
Fraud - Welfare	0	0	0	0
Fraud - Wire	0	0	0	0
Motor Vehicle Theft	2	0	0	0
Robbery	0	0	0	0
Stolen Property Offenses	0	0	0	0
Theft - Pocket-picking	0	0	0	0
Theft - Purse Snatching	0	0	0	0
Theft - Shoplifting	1	1	1	0
Theft From Building	2	0	0	0
Theft From Coin Machine	0	0	0	0
Theft From Motor Vehicle	9	0	0	0
Theft of Motor Vehicle Parts	1	0	0	0
Theft - All Other Larceny	7	0	0	0
Crimes Against Society				
Drug/Narcotic Violations	0	0	0	0
Drug/Narcotic Equipment Violations	0	0	0	0
Gambling - Betting/Wagering	0	0	0	0
Gambling - Operating/Promoting	0	0	0	0
Gambling - Equipment Violations	0	0	0	0
Gambling - Sports Tampering	0	0	0	0
Pornography/Obscene Material	0	0	0	0
Prostitution	0	0	0	0
Prostitution Assisting/Promoting	0	0	0	0
Weapon Law Violations	0	0	0	0
Total Group A Offenses	69	17	6	0



Low data for 10/08. Please check www.tncrimeonline.com for updated data.

Calhoun Police Department - 2008

2007 Population Estimate	519
Offense Overview	
Offense Total	71
Number Cleared	29
Percent Cleared	40.85 %
Group A Crimes per 100,000 population	13,680.2
Arrest Overview	
Total Arrests	42
Adult Arrests	41
Juvenile Arrests	1
Unknown Age	0
Arrests per 100,000 population	8,092.5
Average number offenses/incident	1.29

Domestic Violence Victims		
Offense	Reported	Cleared
Murder	0	0
Aggravated Assault	1	0
Simple Assault	1	0
Intimidation	0	0
Stalking	0	0
Forcible Rape	0	0
Forcible Sodomy	0	0
Sexual Assault W/Object	0	0
Forcible Fondling	0	0
Incest	0	0
Statutory Rape	0	0
Kidnaping/Abduction	0	0
Total	2	0

TIBRS Group B Arrests		
Offense	Adult	Juvenile
Bad Checks	0	0
Curfew/Vagrancy	0	0
Disorderly Conduct	1	0
DUI	5	0
Drunkenness	0	0
Family-Non Violent	0	0
Liquor Law Violations	11	0
Peeping Tom	0	0
Runaway	0	0
Trespass	2	0
All Other Offenses	0	0
Total Group B	19	0

	Offenses		Arrests	
TIBRS Group A Offenses	Reported	Cleared	Adult	Juvenile
Crimes Against Persons				
Murder	0	0	0	0
Negligent Manslaughter	0	0	0	0
Kidnaping/Abduction	0	0	0	0
Forcible Rape	1	0	0	0
Forcible Sodomy	0	0	0	0
Sexual Assault W/Object	0	0	0	0
Forcible Fondling	0	0	0	0
Incest	0	0	0	0
Statutory Rape	0	0	0	0
Aggravated Assault	3	2	1	0
Simple Assault	4	1	0	0
Intimidation	14	0	0	0
Stalking	0	0	0	0
Crimes Against Property				
Arson	0	0	0	0
Bribery	0	0	0	0
Burglary	4	0	0	0
Counterfeiting/Forgery	0	0	0	0
Destruction/Damage/Vandalism	8	0	0	0
Embezzlement		0	0	0
Extortion/Blackmail		0	0	0
Fraud - False Pretenses	4	1	1	0
Fraud - Credit Card/ATM		1	1	0
Fraud - Impersonation	0	0	0	0
Fraud - Welfare		0	0	0
Fraud - Wire	1	0	0	0
Motor Vehicle Theft	0	0	0	0
Robbery		0	0	0
Stolen Property Offenses		0	0	0
Theft - Pocket-picking		0	0	0
Theft - Purse Snatching		0	0	0
Theft - Shoplifting	0	0	0	0
Theft From Building	3	0	0	0
Theft From Coin Machine		0	0	0
Theft From Motor Vehicle		0	0	0
Theft of Motor Vehicle Parts	0	0	0	0
Theft - All Other Larceny	3	0	0	0
Crimes Against Society	J	G	Ü	Ü
Drug/Narcotic Violations	16	16	14	1
Drug/Narcotic Equipment Violations	8	8	5	0
Gambling - Betting/Wagering		0	0	0
Gambling - Detaing/Wagering Gambling - Operating/Promoting		0	0	0
Gambling - Equipment Violations		0	0	0
Gambling - Sports Tampering		0	0	0
Pornography/Obscene Material		0	0	0
Prostitution		0	0	0
		0	0	0
Prostitution Assisting/Promoting Weapon Law Violations		0	0	0
Total Group A Offenses	71	29	22	1
Total Group A Offenses	/1	29	22	1



Camden Police Department - 2008

2007 Population Estimate	3,679
Offense Overview	
Offense Total	477
Number Cleared	212
Percent Cleared	44.44 %
Group A Crimes per 100,000 population	12,965.5
Arrest Overview	
Total Arrests	255
Adult Arrests	229
Juvenile Arrests	26
Unknown Age	0
Arrests per 100,000 population	6,931.2
Average number offenses/incident	1.13

Domestic Violence Victims		
Offense	Reported	Cleared
Murder	0	0
Aggravated Assault	3	2
Simple Assault	23	20
Intimidation	2	2
Stalking	0	0
Forcible Rape	0	0
Forcible Sodomy	0	0
Sexual Assault W/Object	0	0
Forcible Fondling	0	0
Incest	0	0
Statutory Rape	0	0
Kidnaping/Abduction	0	0
Total	28	24

TIBRS Group B Arrests		
Offense	Adult	Juvenile
Bad Checks	0	0
Curfew/Vagrancy	0	0
Disorderly Conduct	11	2
DUI	18	0
Drunkenness	10	0
Family-Non Violent	1	0
Liquor Law Violations	0	2
Peeping Tom	0	0
Runaway	0	0
Trespass	7	0
All Other Offenses	7	3
Total Group B	54	7

	Offenses		Arrests	
TIBRS Group A Offenses	Reported	Cleared	Adult	Juvenile
Crimes Against Persons				
Murder	0	0	0	0
Negligent Manslaughter	0	0	0	0
Kidnaping/Abduction	0	0	0	0
Forcible Rape	0	0	0	0
Forcible Sodomy	0	0	0	0
Sexual Assault W/Object	0	0	0	0
Forcible Fondling	4	0	0	0
Incest	0	0	0	0
Statutory Rape	3	0	0	0
Aggravated Assault	6	4	4	0
Simple Assault	50	32	26	2
Intimidation	4	2	1	0
Stalking	0	0	0	0
Crimes Against Property				
Arson	1	1	0	0
Bribery	0	0	0	0
Burglary	32	1	1	0
Counterfeiting/Forgery	18	2	4	0
Destruction/Damage/Vandalism	77	13	7	4
Embezzlement	4	2	1	0
Extortion/Blackmail	0	0	0	0
Fraud - False Pretenses	8	0	0	0
Fraud - Credit Card/ATM	4	0	0	0
Fraud - Impersonation	8	1	1	0
Fraud - Welfare	0	0	0	0
Fraud - Wire	0	0	0	0
Motor Vehicle Theft	7	1	1	0
Robbery	1	1	1	0
Stolen Property Offenses	0	0	0	0
Theft - Pocket-picking	0	0	0	0
Theft - Purse Snatching	1	0	0	0
Theft - Shoplifting	66	60	49	8
Theft From Building	33	3	4	0
Theft From Coin Machine	0	0	0	0
Theft From Motor Vehicle	20	1	2	0
Theft of Motor Vehicle Parts	1	0	0	0
Theft - All Other Larceny	40	2	2	0
Crimes Against Society				
Drug/Narcotic Violations	66	63	59	4
Drug/Narcotic Equipment Violations	20	20	12	1
Gambling - Betting/Wagering	0	0	0	0
Gambling - Detaing/Wagering Gambling - Operating/Promoting	0	0	0	0
Gambling - Equipment Violations	0	0	0	0
Gambling - Sports Tampering	0	0	0	0
Pornography/Obscene Material	0	0	0	0
Prostitution	0	0	0	0
Prostitution Assisting/Promoting	0	0	0	0
Weapon Law Violations	3	3	0	0
Total Group A Offenses	477	212	175	19
Total Group A Offerises	4//	212	1/3	19



Carthage Police Department - 2008

2007 Population Estimate	2,227
Offense Overview	
Offense Total	234
Number Cleared	106
Percent Cleared	45.30 %
Group A Crimes per 100,000 population	10,507.4
Arrest Overview	
Total Arrests	280
Adult Arrests	266
Juvenile Arrests	14
Unknown Age	0
Arrests per 100,000 population	12,573.0
Average number offenses/incident	1.19

Domestic Violence Victims		
Offense	Reported	Cleared
Murder	0	0
Aggravated Assault	5	2
Simple Assault	19	17
Intimidation	0	0
Stalking	0	0
Forcible Rape	0	0
Forcible Sodomy	0	0
Sexual Assault W/Object	0	0
Forcible Fondling	0	0
Incest	0	0
Statutory Rape	0	0
Kidnaping/Abduction	1	1
Total	25	20

TIBRS Group B Arrests		
Offense	Adult	Juvenile
Bad Checks	109	0
Curfew/Vagrancy	0	2
Disorderly Conduct	10	0
DUI	11	1
Drunkenness	30	0
Family-Non Violent	0	0
Liquor Law Violations	13	0
Peeping Tom	1	0
Runaway	0	0
Trespass	1	0
All Other Offenses	9	4
Total Group B	184	7

Crimes Against Persons		Offer	ises	Arre	ests
Murder 0 0 0 Negligent Manslaughter 0 0 0 Kidnaping/Abduction 1 1 1 1 Forcible Rape 0 0 0 0 Forcible Sodomy 0 0 0 0 Sexual Assault W/Object 0 0 0 0 Forcible Fondling 0 0 0 0 Incest 0 0 0 0 Incest 0 0 0 0 Aggravated Assault 11 4 1 1 Sitatutory Rape 0 0 0 0 Aggravated Assault 31 21 20 0 Intimidation 1 0 0 0 0 Staking 0 0 0 0 0 0 0 0 0 0 0 0 0 0 0 0 0 0 0	TIBRS Group A Offenses	Reported	Cleared	Adult	Juvenile
Negligent Manslaughter	Crimes Against Persons				
Kidnaping/Abduction	Murder	0	0	0	0
Forcible Rape Forcible Sodomy Forcible Sodomy Forcible Sodomy Forcible Sodomy Forcible Sodomy Forcible Fondling	Negligent Manslaughter	0	0	0	0
Forcible Sodomy Sexual Assault W/Object Forcible Fondling Incest O O Statutory Rape O Aggravated Assault III Simple Assault III O O Stalking O O Crimes Against Property Arson Bribery O O Burglary III Counterfeiting/Forgery III Simple Assault III O O Stalking O O Counterfeiting/Forgery III Simple Assault III O O Stalking O O Crimes Against Property Arson Bribery O O O Stalking O O Counterfeiting/Forgery III Simple Assault III O O Counterfeiting/Forgery III Simple Assault III O O Counterfeiting/Forgery III Simple Assault III O O O O O O O O O O O	Kidnaping/Abduction	1	1	1	0
Sexual Assault W/Object 0 0 0 Forcible Fondling 0 0 0 Incest 0 0 0 Statutory Rape 0 0 0 Aggravated Assault 11 4 1 Simple Assault 31 21 20 Intimidation 1 0 0 Stalking 0 0 0 Crimes Against Property 2 0 0 Arson 1 0 0 0 Bribery 0 0 0 0 Burglary 16 0 0 0 Counterfeiting/Forgery 21 5 5 Destruction/Damage/Vandalism 22 7 6 Embezzlement 5 3 2 Extortion/Blackmail 0 0 0 Fraud - False Pretenses 15 5 5 Fraud - Credit Card/ATM 1 0 0 <	Forcible Rape	0	0	0	0
Forcible Fondling	Forcible Sodomy	0	0	0	0
Incest	Sexual Assault W/Object	0	0	0	0
Statutory Rape 0 0 0 Aggravated Assault 11 4 1 Simple Assault 31 21 20 Intimidation 1 0 0 Stalking 0 0 0 Crimes Against Property Arson 1 0 0 Bribery 0 0 0 Burglary 16 0 0 Counterfeiting/Forgery 21 5 5 Destruction/Damage/Vandalism 22 7 6 Embezzlement 5 3 2 Extortion/Blackmail 0 0 0 Fraud - False Pretenses 15 5 0 Fraud - Gredit Card/ATM 1 0 0 Fraud - Welfare 0 0	Forcible Fondling	0	0	0	0
Aggravated Assault 11 4 1 20 Intimidation 1 0 0 0 Stalking 0 0 0 0 0 0 0 0 0 0 0 0 0 0 0 0 0 0 0	Incest	0	0	0	0
Simple Assault 31 21 20 Intimidation 1 0 0 Stalking 0 0 0 Crimes Against Property Arson 1 0 0 Bribery 0 0 0 Burglary 16 0 0 Counterfeiting/Forgery 21 5 5 Destruction/Damage/Vandalism 22 7 6 Embezzlement 5 3 2 Extortion/Blackmail 0 0 0 Fraud - False Pretenses 15 5 0 Fraud - False Pretenses 15 5 0 Fraud - Credit Card/ATM 1 0 0 Fraud - Welfare 0 0 0 Fraud - Welfare 0 0 0 Fraud - Welfare 0 0 0 Robbery 1 1 1 1 Robbery 1 1 1	Statutory Rape	0	0	0	0
Intimidation	Aggravated Assault	11	4	1	0
Stalking 0 0 0 Crimes Against Property 0 0 0 Bribery 0 0 0 0 Burglary 16 0 0 0 Counterfeiting/Forgery 21 5 5 0 Destruction/Damage/Vandalism 22 7 6 5 Embezzlement 5 3 2 2 Extortion/Blackmail 0 0 0 0 Fraud - False Pretenses 15 5 0 0 Fraud - Credit Card/ATM 1 0 0 0 Fraud - Unpersonation 0 0 0 0 Fraud - Welfare 0 0 0 0	Simple Assault	31	21	20	0
Crimes Against Property Arson 1 0 0 Bribery 0 0 0 Burglary 16 0 0 Counterfeiting/Forgery 21 5 5 Destruction/Damage/Vandalism 22 7 6 Embezzlement 5 3 2 Extortion/Blackmail 0 0 0 Fraud - False Pretenses 15 5 0 Fraud - False Pretenses 15 5 0 Fraud - Credit Card/ATM 1 0 0 Fraud - Unpersonation 0 0 0 Fraud - Welfare 0 0 0 Roberty 1 1 1 <	Intimidation	1	0	0	0
Arson 1 0 0 Bribery 0 0 0 Burglary 16 0 0 Counterfeiting/Forgery 21 5 5 Destruction/Damage/Vandalism 22 7 6 Embezzlement 5 3 2 Extortion/Blackmail 0 0 0 Fraud - False Pretenses 15 5 0 Fraud - False Pretenses 15 5 0 Fraud - Credit Card/ATM 1 0 0 Fraud - Impersonation 0 0 0 Fraud - Welfare <	Stalking	0	0	0	0
Bribery	Crimes Against Property				
Burglary 16 0 0 Counterfeiting/Forgery 21 5 5 Destruction/Damage/Vandalism 22 7 6 Embezzlement 5 3 2 Extortion/Blackmail 0 0 0 Fraud - False Pretenses 15 5 0 Fraud - False Pretenses 15 5 0 Fraud - Credit Card/ATM 1 0 0 Fraud - Under Land - Under La	Arson	1	0	0	0
Counterfeiting/Forgery 21 5 5 Destruction/Damage/Vandalism 22 7 6 Embezzlement 5 3 2 Extortion/Blackmail 0 0 0 Fraud - False Pretenses 15 5 0 Fraud - Credit Card/ATM 1 0 0 Fraud - Unipersonation 0 0 0 Fraud - Welfare 0 0 0 Fraud - Wire 0 0 0 Motor Velidre 4 2 1 Robbery 1 1 1 Stolen Property Offenses 1 1 1 Theft - Pocket-picking 0 0 0 Theft - Porse Snatching 1 0 0 Theft - Purse Snatching 1 0 0 Theft - Porse Snatching 1 0 0 Theft - Porse Snatching 1 0 0 Theft From Building 13 4 4 <	Bribery	0	0	0	0
Counterfeiting/Forgery 21 5 5 Destruction/Damage/Vandalism 22 7 6 Embezzlement 5 3 2 Extortion/Blackmail 0 0 0 Fraud - False Pretenses 15 5 0 Fraud - Credit Card/ATM 1 0 0 Fraud - Unipersonation 0 0 0 Fraud - Welfare 0 0 0 Fraud - Wire 0 0 0 Motor Velidre 4 2 1 Robbery 1 1 1 Stolen Property Offenses 1 1 1 Theft - Pocket-picking 0 0 0 Theft - Porse Snatching 1 0 0 Theft - Purse Snatching 1 0 0 Theft - Porse Snatching 1 0 0 Theft - Porse Snatching 1 0 0 Theft From Building 13 4 4 <	Burglary	16	0	0	0
Destruction/Damage/Vandalism 22 7 6 Embezzlement 5 3 2 Extortion/Blackmail 0 0 0 Fraud - False Pretenses 15 5 0 Fraud - Gredit Card/ATM 1 0 0 Fraud - Impersonation 0 0 0 Fraud - Welfare 0 0 0 Theft - Porchiche 1 1 1 1 Th	• •	21	5	5	0
Embezzlement 5 3 2 Extortion/Blackmail 0 0 0 Fraud - False Pretenses 15 5 0 Fraud - Credit Card/ATM 1 0 0 Fraud - Impersonation 0 0 0 Fraud - Welfare 0 0 0 Fraud - Wire 0 0 0 Motor Vehicle Theft 4 2 1 Robbery 1 1 1 Stolen Property Offenses 1 1 1 Theft - Pocket-picking 0 0 0 Theft - Pocket-picking 0 0 0 Theft - Pocket-picking 1 1 1 Theft - Pocket-picking 0 0 0 Theft - Pocket-picking 0 0 0 Theft - Postating 0 0 0 Theft - Shoplifting 5 5 6 Theft From Building 13 4 4		22			2
Extortion/Blackmail 0 0 0 0 Fraud - False Pretenses 15 5 0 Fraud - Credit Card/ATM 1 0 0 0 Fraud - University of the property	Ī		3		1
Fraud - False Pretenses 15 5 0 Fraud - Credit Card/ATM 1 0 0 Fraud - Impersonation 0 0 0 Fraud - Welfare 0 0 0 Fraud - Wire 0 0 0 Motor Vehicle Theft 4 2 1 Robbery 1 1 1 1 Stolen Property Offenses 1 1 1 1 Theft - Pocket-picking 0 0 0 0 0 0 Theft - Pocket-picking 1 0					0
Fraud - Credit Card/ATM 1 0 0 Fraud - Impersonation 0 0 0 Fraud - Welfare 0 0 0 Fraud - Wire 0 0 0 Motor Vehicle Theft 4 2 1 Robbery 1 1 1 1 Stolen Property Offenses 1				_	0
Fraud - Impersonation 0 0 0 Fraud - Welfare 0 0 0 Fraud - Wire 0 0 0 Motor Vehicle Theft 4 2 1 Robbery 1 1 1 Stolen Property Offenses 1 1 1 Theft - Pocket-picking 0 0 0 Theft - Pocket-picking 0 0 0 Theft - Purse Snatching 1 0 0 Theft - Shoplifting 5 5 6 Theft - Shoplifting 13 4 4 Theft From Building 13 4 4 Theft From Motor Vehicle 8 0 0 Theft From Motor Vehicle Parts 8 0 0 Theft - All Other Larceny 26 5 5 Crimes Against Society Drug/Narcotic Violations 7 7 0 Gambling - Betting/Wagering 0 0 0 Gambling -				_	0
Fraud - Welfare 0 0 0 Fraud - Wire 0 0 0 Motor Vehicle Theft 4 2 1 Robbery 1 1 1 1 Stolen Property Offenses 1 1 1 1 1 Theft - Pocket-picking 0	Fraud - Impersonation	0	0	0	0
Motor Vehicle Theft 4 2 1 Robbery 1 1 1 1 Stolen Property Offenses 1 1 1 1 Theft - Pocket-picking 0 0 0 0 Theft - Purse Snatching 1 0 0 0 Theft - Purse Snatching 1 0 0 0 Theft - Purse Snatching 1 0 0 0 Theft - Shoplifting 5 5 6 6 6 Theft From Building 13 4 4 4 4 1 4	· '		0	0	0
Robbery 1 1 1 1 Stolen Property Offenses 1 1 1 1 Theft - Pocket-picking 0 0 0 0 Theft - Purse Snatching 1 0 0 0 Theft - Purse Snatching 1 0 0 0 Theft - Shoplifting 5 5 6 6 Theft From Building 13 4 4 Theft From Coin Machine 0 0 0 Theft From Motor Vehicle 8 0 0 Theft of Motor Vehicle Parts 8 0 0 Theft - All Other Larceny 26 5 5 Crimes Against Society 2 24 24 23 Drug/Narcotic Violations 24 24 23 24 24 23 Drug/Narcotic Equipment Violations 7 7 0 0 0 0 Gambling - Betting/Wagering 0 0 0 0 0	Fraud - Wire	0	0	0	0
Stolen Property Offenses 1 1 1 Theft - Pocket-picking 0 0 0 Theft - Purse Snatching 1 0 0 Theft - Purse Snatching 1 0 0 Theft - Shoplifting 5 5 6 Theft From Building 13 4 4 Theft From Coin Machine 0 0 0 Theft From Motor Vehicle 8 0 0 Theft of Motor Vehicle Parts 8 0 0 Theft - All Other Larceny 26 5 5 Crimes Against Society 0 0 0 Drug/Narcotic Violations 24 24 23 Drug/Narcotic Equipment Violations 7 7 0 Gambling - Betting/Wagering 0 0 0 Gambling - Equipment Violations 0 0 0 Gambling - Sports Tampering 0 0 0 Pornography/Obscene Material 0 0 0 <	Motor Vehicle Theft	4	2	1	1
Theft - Pocket-picking 0 0 0 Theft - Purse Snatching 1 0 0 Theft - Shoplifting 5 5 6 Theft From Building 13 4 4 Theft From Coin Machine 0 0 0 Theft From Motor Vehicle 8 0 0 Theft of Motor Vehicle Parts 8 0 0 Theft - All Other Larceny 26 5 5 Crimes Against Society Drug/Narcotic Violations 24 24 23 Drug/Narcotic Equipment Violations 7 7 0 Gambling - Betting/Wagering 0 0 0 Gambling - Operating/Promoting 0 0 0 Gambling - Sports Tampering 0 0 0 Pornography/Obscene Material 0 0 0 Prostitution 0 0 0 Prostitution Assisting/Promoting 0 0 0 Weapon Law Violations 11	Robbery	1	1	1	0
Theft - Pocket-picking 0 0 0 Theft - Purse Snatching 1 0 0 Theft - Shoplifting 5 5 6 Theft From Building 13 4 4 Theft From Coin Machine 0 0 0 Theft From Motor Vehicle 8 0 0 Theft of Motor Vehicle Parts 8 0 0 Theft - All Other Larceny 26 5 5 Crimes Against Society Drug/Narcotic Violations 24 24 23 Drug/Narcotic Equipment Violations 7 7 0 Gambling - Betting/Wagering 0 0 0 Gambling - Operating/Promoting 0 0 0 Gambling - Sports Tampering 0 0 0 Pornography/Obscene Material 0 0 0 Prostitution 0 0 0 Prostitution Assisting/Promoting 0 0 0 Weapon Law Violations 11	l '	1	1	1	0
Theft - Purse Snatching 1 0 0 Theft - Shoplifting 5 5 6 Theft From Building 13 4 4 Theft From Coin Machine 0 0 0 Theft From Motor Vehicle 8 0 0 Theft of Motor Vehicle Parts 8 0 0 Theft - All Other Larceny 26 5 5 Crimes Against Society Drug/Narcotic Violations 24 24 23 Drug/Narcotic Equipment Violations 7 7 0 Gambling - Betting/Wagering 0 0 0 Gambling - Operating/Promoting 0 0 0 Gambling - Sports Tampering 0 0 0 Pornography/Obscene Material 0 0 0 Prostitution Assisting/Promoting 0 0 0 Weapon Law Violations 11 11 6		0	0	0	0
Theft - Shoplifting 5 5 6 Theft From Building 13 4 4 Theft From Coin Machine 0 0 0 Theft From Motor Vehicle 8 0 0 Theft of Motor Vehicle Parts 8 0 0 Theft - All Other Larceny 26 5 5 Crimes Against Society Drug/Narcotic Violations 24 24 23 24 Drug/Narcotic Equipment Violations 7 7 0 0 0 Gambling - Betting/Wagering 0 0 0 0 0 0 Gambling - Operating/Promoting 0					0
Theft From Building 13 4 4 Theft From Coin Machine 0 0 0 Theft From Motor Vehicle 8 0 0 Theft of Motor Vehicle Parts 8 0 0 Theft - All Other Larceny 26 5 5 Crimes Against Society 24 24 23 Drug/Narcotic Violations 7 7 0 Gambling - Betting/Wagering 0 0 0 Gambling - Operating/Promoting 0 0 0 Gambling - Equipment Violations 0 0 0 Gambling - Sports Tampering 0 0 0 Pornography/Obscene Material 0 0 0 Prostitution 0 0 0 Prostitution Assisting/Promoting 0 0 0 Weapon Law Violations 11 11 6	_	5	5	6	0
Theft From Coin Machine 0 0 0 Theft From Motor Vehicle 8 0 0 Theft of Motor Vehicle Parts 8 0 0 Theft - All Other Larceny 26 5 5 Crimes Against Society Drug/Narcotic Violations 24 24 23 Drug/Narcotic Equipment Violations 7 7 0 Gambling - Betting/Wagering 0 0 0 Gambling - Operating/Promoting 0 0 0 Gambling - Equipment Violations 0 0 0 Gambling - Sports Tampering 0 0 0 Pornography/Obscene Material 0 0 0 Prostitution 0 0 0 Prostitution Assisting/Promoting 0 0 0 Weapon Law Violations 11 11 6					0
Theft From Motor Vehicle 8 0 0 Theft of Motor Vehicle Parts 8 0 0 Theft - All Other Larceny 26 5 5 Crimes Against Society Drug/Narcotic Violations 24 24 23 Drug/Narcotic Equipment Violations 7 7 0 Gambling - Betting/Wagering 0 0 0 Gambling - Operating/Promoting 0 0 0 Gambling - Equipment Violations 0 0 0 Gambling - Sports Tampering 0 0 0 Pornography/Obscene Material 0 0 0 Prostitution 0 0 0 Prostitution Assisting/Promoting 0 0 0 Weapon Law Violations 11 11 6	_		0	0	0
Theft - All Other Larceny 26 5 5 Crimes Against Society	Theft From Motor Vehicle		0		0
Theft - All Other Larceny 26 5 5 Crimes Against Society	Theft of Motor Vehicle Parts	8	0	0	0
Crimes Against Society 24 24 23 Drug/Narcotic Violations 7 7 0 Drug/Narcotic Equipment Violations 7 7 0 Gambling - Betting/Wagering 0 0 0 Gambling - Operating/Promoting 0 0 0 Gambling - Equipment Violations 0 0 0 Gambling - Sports Tampering 0 0 0 Pornography/Obscene Material 0 0 0 Prostitution 0 0 0 Prostitution Assisting/Promoting 0 0 0 Weapon Law Violations 11 11 6	Theft - All Other Larceny	26	5	5	1
Drug/Narcotic Equipment Violations 7 7 0 Gambling - Betting/Wagering 0 0 0 Gambling - Operating/Promoting 0 0 0 Gambling - Equipment Violations 0 0 0 Gambling - Sports Tampering 0 0 0 Pornography/Obscene Material 0 0 0 Prostitution 0 0 0 Prostitution Assisting/Promoting 0 0 0 Weapon Law Violations 11 11 6	-				
Drug/Narcotic Equipment Violations 7 7 0 Gambling - Betting/Wagering 0 0 0 Gambling - Operating/Promoting 0 0 0 Gambling - Equipment Violations 0 0 0 Gambling - Sports Tampering 0 0 0 Pornography/Obscene Material 0 0 0 Prostitution 0 0 0 Prostitution Assisting/Promoting 0 0 0 Weapon Law Violations 11 11 6		24	24	23	2
Gambling - Betting/Wagering 0 0 0 Gambling - Operating/Promoting 0 0 0 Gambling - Equipment Violations 0 0 0 Gambling - Sports Tampering 0 0 0 Pornography/Obscene Material 0 0 0 Prostitution 0 0 0 Prostitution Assisting/Promoting 0 0 0 Weapon Law Violations 11 11 6	"				0
Gambling - Operating/Promoting 0 0 0 Gambling - Equipment Violations 0 0 0 Gambling - Sports Tampering 0 0 0 Pornography/Obscene Material 0 0 0 Prostitution 0 0 0 Prostitution Assisting/Promoting 0 0 0 Weapon Law Violations 11 11 6					0
Gambling - Equipment Violations 0 0 0 Gambling - Sports Tampering 0 0 0 Pornography/Obscene Material 0 0 0 Prostitution 0 0 0 Prostitution Assisting/Promoting 0 0 0 Weapon Law Violations 11 11 6					0
Gambling - Sports Tampering 0 0 0 Pornography/Obscene Material 0 0 0 Prostitution 0 0 0 Prostitution Assisting/Promoting 0 0 0 Weapon Law Violations 11 11 6					0
Pornography/Obscene Material 0 0 0 Prostitution 0 0 0 Prostitution Assisting/Promoting 0 0 0 Weapon Law Violations 11 11 6					0
Prostitution 0 0 0 Prostitution Assisting/Promoting 0 0 0 Weapon Law Violations 11 11 6					0
Prostitution Assisting/Promoting 0 0 0 Weapon Law Violations 11 11 6					0
Weapon Law Violations 11 11 6			_		
					0
Total Group A Offenses 234 106 82	-				7



Low data for 11/08. Please check www.tncrimeonline.com for updated data.

Caryville Police Department - 2008

2007 Population Estimate	2,379
Offense Overview	
Offense Total	291
Number Cleared	66
Percent Cleared	22.68 %
Group A Crimes per 100,000 population	12,232.0
Arrest Overview	
Total Arrests	111
Adult Arrests	109
Juvenile Arrests	2
Unknown Age	0
Arrests per 100,000 population	4,665.8
Average number offenses/incident	1.11

Domestic Violence Victims		
Offense	Reported	Cleared
Murder	0	0
Aggravated Assault	13	8
Simple Assault	21	16
Intimidation	13	2
Stalking	1	0
Forcible Rape	1	0
Forcible Sodomy	0	0
Sexual Assault W/Object	0	0
Forcible Fondling	0	0
Incest	0	0
Statutory Rape	0	0
Kidnaping/Abduction	0	0
Total	49	26

TIBRS Group B Arrests		
Offense	Adult	Juvenile
Bad Checks	0	0
Curfew/Vagrancy	0	0
Disorderly Conduct	15	0
DUI	5	0
Drunkenness	29	0
Family-Non Violent	0	0
Liquor Law Violations	0	0
Peeping Tom	0	0
Runaway	0	1
Trespass	2	0
All Other Offenses	0	0
Total Group B	51	1

	Offer	nses	Arre	Arrests	
TIBRS Group A Offenses	Reported	Cleared	Adult	Juvenile	
Crimes Against Persons					
Murder	0	0	0	0	
Negligent Manslaughter	0	0	0	0	
Kidnaping/Abduction	0	0	0	0	
Forcible Rape	3	1	2	0	
Forcible Sodomy	0	0	0	0	
Sexual Assault W/Object	0	0	0	0	
Forcible Fondling	0	0	0	0	
Incest	0	0	0	0	
Statutory Rape	0	0	0	0	
Aggravated Assault	26	11	10	0	
Simple Assault	34	20	19	1	
Intimidation	30	3	3	0	
Stalking	5	0	0	0	
Crimes Against Property					
Arson	0	0	0	0	
Bribery	0	0	0	0	
Burglary	41	2	1	0	
Counterfeiting/Forgery	8	0	0	0	
Destruction/Damage/Vandalism	38	4	1	0	
Embezzlement	0	0	0	0	
Extortion/Blackmail	0	0	0	0	
Fraud - False Pretenses	6	1	2	0	
Fraud - Credit Card/ATM	0	0	0	0	
Fraud - Impersonation	0	0	0	0	
Fraud - Welfare	0	0	0	0	
Fraud - Wire	0	0	0	0	
Motor Vehicle Theft	8	0	0	0	
Robbery	5	0	0	0	
Stolen Property Offenses	0	0	0	0	
Theft - Pocket-picking	2	0	0	0	
Theft - Purse Snatching	0	0	0	0	
Theft - Shoplifting	1	1	1	0	
Theft From Building	10	1	1	0	
Theft From Coin Machine	1	1	1	0	
Theft From Motor Vehicle	28	0	0	0	
Theft of Motor Vehicle Parts	3	0	0	0	
Theft - All Other Larceny	16	1	0	0	
Crimes Against Society	10	'			
Drug/Narcotic Violations	14	10	11	0	
ľ					
Drug/Narcotic Equipment Violations	8 0	6	3	0	
Gambling - Betting/Wagering		0	0	0	
Gambling - Operating/Promoting	0	0	0	0	
Gambling - Equipment Violations	0	0		0	
Gambling - Sports Tampering	0	0	0	0	
Pornography/Obscene Material	0	0	0	0	
Prostitution	1	1	1	0	
Prostitution Assisting/Promoting	2	2	1	0	
Weapon Law Violations	1	1	1	0	
Total Group A Offenses	291	66	58	1	



Celina Police Department - 2008

2007 Population Estimate	1,349
Offense Overview	
Offense Total	45
Number Cleared	32
Percent Cleared	71.11 %
Group A Crimes per 100,000 population	3,335.8
Arrest Overview	
Total Arrests	157
Adult Arrests	157
Juvenile Arrests	0
Unknown Age	0
Arrests per 100,000 population	11,638.3
Average number offenses/incident	1.05

Domestic Violence Victims		
Offense	Reported	Cleared
Murder	0	0
Aggravated Assault	2	2
Simple Assault	9	9
Intimidation	1	1
Stalking	0	0
Forcible Rape	0	0
Forcible Sodomy	0	0
Sexual Assault W/Object	0	0
Forcible Fondling	0	0
Incest	0	0
Statutory Rape	0	0
Kidnaping/Abduction	0	0
Total	12	12

TIBRS Group B Arrests		
Offense	Adult	Juvenile
Bad Checks	6	0
Curfew/Vagrancy	0	0
Disorderly Conduct	2	0
DUI	18	0
Drunkenness	21	0
Family-Non Violent	0	0
Liquor Law Violations	2	0
Peeping Tom	0	0
Runaway	0	0
Trespass	5	0
All Other Offenses	73	0
Total Group B	127	0

	Offenses		Arrests	
TIBRS Group A Offenses	Reported	Cleared	Adult	Juvenile
Crimes Against Persons				
Murder	0	0	0	(
Negligent Manslaughter	0	0	0	(
Kidnaping/Abduction	0	0	0	(
Forcible Rape	0	0	0	(
Forcible Sodomy	0	0	0	(
Sexual Assault W/Object	0	0	0	(
Forcible Fondling	0	0	0	(
Incest	0	0	0	
Statutory Rape	0	0	0	
Aggravated Assault	5	4	4	
Simple Assault	11	11	10	
Intimidation	3	3	3	
Stalking		0	0	
Crimes Against Property		Ü	J	
Arson	0	0	0	
Bribery		0	0	Ì
Burglary	6	1	1	
Counterfeiting/Forgery		1	1	
Destruction/Damage/Vandalism	3	0	0	
Embezzlement	1	1	1	
Embezziement Extortion/Blackmail		-	·	
	0	0	0	
Fraud - False Pretenses	0	0	0	9
Fraud - Credit Card/ATM	0	0	0	(
Fraud - Impersonation	0	0	0	(
Fraud - Welfare	0	0	0	(
Fraud - Wire	0	0	0	(
Motor Vehicle Theft	0	0	0	(
Robbery	0	0	0	(
Stolen Property Offenses	0	0	0	(
Theft - Pocket-picking	0	0	0	(
Theft - Purse Snatching	0	0	0	(
Theft - Shoplifting	2	2	3	(
Theft From Building	8	6	5	(
Theft From Coin Machine	0	0	0	(
Theft From Motor Vehicle	2	0	0	(
Theft of Motor Vehicle Parts	0	0	0	(
Theft - All Other Larceny	0	0	0	(
Crimes Against Society				
Drug/Narcotic Violations	2	2	2	(
Drug/Narcotic Equipment Violations	1	1	0	(
Gambling - Betting/Wagering	0	0	0	
Gambling - Operating/Promoting	0	0	0	
Gambling - Equipment Violations	0	0	0	(
Gambling - Sports Tampering	0	0	0	
Pornography/Obscene Material	0	0	0	
Prostitution	0	0	0	
Prostitution Assisting/Promoting	0	0	0	
Weapon Law Violations	0	0	0	
Total Group A Offenses	45	32	30	



No 12/08 data. Please check www.tncrimeonline.com for updated data.

Centerville Police Department - 2008

2007 Population Estimate	3,978
Offense Overview	
Offense Total	297
Number Cleared	118
Percent Cleared	39.73 %
Group A Crimes per 100,000 population	7,466.1
Arrest Overview	
Total Arrests	221
Adult Arrests	199
Juvenile Arrests	22
Unknown Age	0
Arrests per 100,000 population	5,555.6
Average number offenses/incident	1.12
5 0 10 1	

Domestic Violence Victims		
Offense	Reported	Cleared
Murder	0	0
Aggravated Assault	1	1
Simple Assault	36	22
Intimidation	2	0
Stalking	0	0
Forcible Rape	0	0
Forcible Sodomy	0	0
Sexual Assault W/Object	0	0
Forcible Fondling	1	0
Incest	0	0
Statutory Rape	0	0
Kidnaping/Abduction	0	0
Total	40	23

TIBRS Group B Arrests		
Offense	Adult	Juvenile
Bad Checks	0	0
Curfew/Vagrancy	0	0
Disorderly Conduct	0	0
DUI	24	1
Drunkenness	17	0
Family-Non Violent	0	0
Liquor Law Violations	9	0
Peeping Tom	0	0
Runaway	0	4
Trespass	2	0
All Other Offenses	47	2
Total Group B	99	7

	Offenses		Arrests	
TIBRS Group A Offenses	Reported	Cleared	Adult	Juvenile
Crimes Against Persons				
Murder	0	0	0	0
Negligent Manslaughter	0	0	0	0
Kidnaping/Abduction	0	0	0	0
Forcible Rape	0	0	0	0
Forcible Sodomy	0	0	0	0
Sexual Assault W/Object	0	0	0	0
Forcible Fondling	1	0	0	0
Incest	0	0	0	0
Statutory Rape	0	0	0	0
Aggravated Assault	2	1	1	0
Simple Assault	52	27	21	0
Intimidation	12	0	0	0
Stalking	1	0	0	0
Crimes Against Property				
Arson	0	0	0	0
Bribery	0	0	0	0
Burglary	26	4	4	1
Counterfeiting/Forgery	11	3	2	1
Destruction/Damage/Vandalism	41	3	1	4
Embezzlement	0	0	0	0
Extortion/Blackmail	0	0	0	0
Fraud - False Pretenses	6	0	0	0
Fraud - Credit Card/ATM	3	0	0	0
Fraud - Impersonation	0	0	0	0
Fraud - Welfare	0	0	0	0
Fraud - Wire	0	0	0	0
Motor Vehicle Theft	4	0	0	0
Robbery	1	0	0	0
Stolen Property Offenses	0	0	0	0
Theft - Pocket-picking		1	1	0
Theft - Purse Snatching			0	0
Theft - Shoplifting	13	9	8	1
Theft From Building	27	6	7	1
Theft From Coin Machine	2	0	0	0
Theft From Motor Vehicle	9	1	0	0
Theft of Motor Vehicle Parts	7	0	0	0
Theft - All Other Larceny	16	3	5	0
Crimes Against Society	. 0	Ü	, and the second	J
Drug/Narcotic Violations	39	38	38	6
Drug/Narcotic Equipment Violations	21	20	10	0
Gambling - Betting/Wagering	0	0	0	0
Gambling - Detaing/Wagering Gambling - Operating/Promoting	0	0	0	0
Gambling - Equipment Violations	0	0	0	0
Gambling - Sports Tampering	0	0	0	0
Pornography/Obscene Material	0	0	0	0
Prostitution	0	0	0	0
Prostitution Assisting/Promoting	0	0	0	0
Weapon Law Violations	2	2	2	1
Total Group A Offenses	297	118	100	15
Total Group A Offenses	297	118	100	15



Chapel Hill Police Department - 2008

2007 Population Estimate	1,298
Offense Overview	
Offense Total	91
Number Cleared	38
Percent Cleared	41.76 %
Group A Crimes per 100,000 population	7,010.8
Arrest Overview	
Total Arrests	33
Adult Arrests	28
Juvenile Arrests	5
Unknown Age	0
Arrests per 100,000 population	2,542.4
Average number offenses/incident	1.30

Domestic Violence Victims		
Offense	Reported	Cleared
Murder	0	0
Aggravated Assault	8	5
Simple Assault	2	0
Intimidation	2	2
Stalking	0	0
Forcible Rape	0	0
Forcible Sodomy	0	0
Sexual Assault W/Object	0	0
Forcible Fondling	0	0
Incest	0	0
Statutory Rape	0	0
Kidnaping/Abduction	0	0
Total	12	7

TIBRS Group B Arrests		
Offense	Adult	Juvenile
Bad Checks	0	0
Curfew/Vagrancy	0	0
Disorderly Conduct	3	1
DUI	4	0
Drunkenness	1	0
Family-Non Violent	0	0
Liquor Law Violations	4	0
Peeping Tom	0	0
Runaway	0	0
Trespass	0	0
All Other Offenses	2	0
Total Group B	14	1

	Offenses		Arrests	
TIBRS Group A Offenses	Reported	Cleared	Adult	Juvenile
Crimes Against Persons				
Murder	0	0	0	0
Negligent Manslaughter	0	0	0	0
Kidnaping/Abduction	0	0	0	0
Forcible Rape	0	0	0	0
Forcible Sodomy	o	0	0	0
Sexual Assault W/Object	0	0	0	0
Forcible Fondling	o	0	0	0
Incest	0	0	0	0
Statutory Rape	o	0	0	0
Aggravated Assault	13	10	3	1
Simple Assault	11	4	2	0
Intimidation	2	2	2	0
Stalking	0	0	0	0
Crimes Against Property				
Arson	0	0	0	0
Bribery	0	0	0	0
Burglary	12	0	0	0
Counterfeiting/Forgery	0	0	0	0
Destruction/Damage/Vandalism	19	3	0	1
Embezzlement	0	0	0	0
Extortion/Blackmail	0	0	0	0
Fraud - False Pretenses	1	0	0	0
Fraud - Credit Card/ATM	1	0	0	0
Fraud - Impersonation	0	0	0	0
Fraud - Welfare	0	0	0	0
Fraud - Wire	0	0	0	0
Motor Vehicle Theft	2	0	0	0
Robbery	0	0	0	0
Stolen Property Offenses	0	0	0	0
Theft - Pocket-picking	0	0	0	0
Theft - Purse Snatching	0	0	0	0
Theft - Shoplifting	3	3	1	1
Theft From Building	5	0	0	0
Theft From Coin Machine	0	0	0	0
Theft From Motor Vehicle		0	0	0
Theft of Motor Vehicle Parts	0	0	0	0
Theft - All Other Larceny	6	0	0	0
Crimes Against Society				
Drug/Narcotic Violations	9	9	5	1
Drug/Narcotic Equipment Violations	7	7	1	0
Gambling - Betting/Wagering	0	0	0	0
Gambling - Operating/Promoting		0	0	0
Gambling - Equipment Violations		0	0	0
Gambling - Sports Tampering		0	0	0
Pornography/Obscene Material		0	0	
Prostitution		0	0	0
Prostitution Assisting/Promoting		0	0	
Weapon Law Violations	0	0	0	
Total Group A Offenses	91	38	14	4
Total Group A Offenses	91	30	14	4



Charleston Police Department - 2008

2007 Population Estimate	662
Offense Overview	
Offense Total	31
Number Cleared	9
Percent Cleared	29.03 %
Group A Crimes per 100,000 population	4,682.8
Arrest Overview	
Total Arrests	11
Adult Arrests	11
Juvenile Arrests	0
Unknown Age	0
Arrests per 100,000 population	1,661.6
Average number offenses/incident	1.00

Domestic Violence Victims		
Offense	Reported	Cleared
Murder	0	0
Aggravated Assault	1	0
Simple Assault	1	1
Intimidation	0	0
Stalking	0	0
Forcible Rape	0	0
Forcible Sodomy	0	0
Sexual Assault W/Object	0	0
Forcible Fondling	0	0
Incest	0	0
Statutory Rape	0	0
Kidnaping/Abduction	0	0
Total	2	1

TIBRS Group B Arrests		
Offense	Adult	Juvenile
Bad Checks	0	0
Curfew/Vagrancy	0	0
Disorderly Conduct	0	0
DUI	0	0
Drunkenness	1	0
Family-Non Violent	0	0
Liquor Law Violations	0	0
Peeping Tom	0	0
Runaway	0	0
Trespass	0	0
All Other Offenses	1	0
Total Group B	2	0

	Offer	nses	Arre	ests
TIBRS Group A Offenses	Reported	Cleared	Adult	Juvenile
Crimes Against Persons				
Murder	0	0	0	0
Negligent Manslaughter	0	0	0	0
Kidnaping/Abduction	0	0	0	C
Forcible Rape	0	0	0	C
Forcible Sodomy	0	0	0	o
Sexual Assault W/Object	0	0	0	C
Forcible Fondling	0	0	0	c
Incest	0	0	0	c
Statutory Rape	0	0	0	c
Aggravated Assault	2	0	0	c
Simple Assault	3	2	2	C
Intimidation	1	0	0	c
Stalking	0	0	0	C
Crimes Against Property				
Arson	0	0	0	C
Bribery	0	0	0	0
Burglary	5	1	1	0
Counterfeiting/Forgery		0	0	
Destruction/Damage/Vandalism		0	0	
Embezzlement		0	0	
Extortion/Blackmail		0	0	
Fraud - False Pretenses	3	1	1	
Fraud - Credit Card/ATM		0	0	
Fraud - Impersonation		0	0	
Fraud - Welfare		0	0	
Fraud - Wire		0	0	
Motor Vehicle Theft		0	0	
Robbery		0	0	
Stolen Property Offenses		0	0	
Theft - Pocket-picking		0	0	
Theft - Purse Snatching		0	0	
Theft - Shoplifting	2	1	1	
Theft From Building	2	0	0	
Theft From Coin Machine	0	0	0	
Theft From Motor Vehicle	3	0	0	
Theft of Motor Vehicle Parts	0	0	0	
Theft - All Other Larceny	1	0	0	
Crimes Against Society	ı	U	U	C
Drug/Narcotic Violations	9	4	4	C
~	1			
Drug/Narcotic Equipment Violations	0	0	0	
Gambling - Betting/Wagering	0	0	0	
Gambling - Operating/Promoting	0	0	0	
Gambling - Equipment Violations	0	0	0	0
Gambling - Sports Tampering	0	0	0	
Pornography/Obscene Material	0	0	0	
Prostitution	0	0	0	
Prostitution Assisting/Promoting	0	0	0	
Weapon Law Violations	0	0	0	C
Total Group A Offenses	31	9	9	0



Chattanooga Police Department - 2008

2007 Population Estimate	169,884
Offense Overview	
Offense Total	24,780
Number Cleared	6,047
Percent Cleared	24.40 %
Group A Crimes per 100,000 population	14,586.4
Arrest Overview	
Total Arrests	8,604
Adult Arrests	7,890
Juvenile Arrests	714
Unknown Age	0
Arrests per 100,000 population	5,064.6
Average number offenses/incident	1.09

Domestic Violence Victims		
Offense	Reported	Cleared
Murder	4	3
Aggravated Assault	424	319
Simple Assault	1,479	988
Intimidation	58	17
Stalking	24	15
Forcible Rape	13	2
Forcible Sodomy	6	0
Sexual Assault W/Object	3	1
Forcible Fondling	16	3
Incest	0	0
Statutory Rape	7	1
Kidnaping/Abduction	30	16
Total	2,064	1,365

TIBRS Group B Arrests		
Offense	Adult	Juvenile
Bad Checks	32	0
Curfew/Vagrancy	0	14
Disorderly Conduct	300	38
DUI	547	0
Drunkenness	581	0
Family-Non Violent	37	0
Liquor Law Violations	43	3
Peeping Tom	0	0
Runaway	0	42
Trespass	275	14
All Other Offenses	1,232	17
Total Group B	3,047	128

	Offenses		Arrests	
TIBRS Group A Offenses	Reported	Cleared	Adult	Juvenile
Crimes Against Persons				
Murder	20	15	18	2
Negligent Manslaughter	0	0	0	0
Kidnaping/Abduction	44	19	31	1
Forcible Rape	67	9	6	0
Forcible Sodomy	12	0	0	0
Sexual Assault W/Object	8	3	0	0
Forcible Fondling	64	12	10	0
Incest	0	0	0	0
Statutory Rape	17	3	3	0
Aggravated Assault	1,288	632	410	50
Simple Assault	3,021	1,395	1,122	103
Intimidation	297	66	37	9
Stalking	39	22	14	0
Crimes Against Property	00			Ü
Arson	16	2	1	0
Bribery	2	2	2	0
Burglary	2,800	243	143	67
Counterfeiting/Forgery	306	42	39	4
Destruction/Damage/Vandalism	3,633	329	152	41
Embezzlement	77	329	152	
Extortion/Blackmail	2	0	1	2
Fraud - False Pretenses	162	26	14	2
Fraud - Credit Card/ATM	222	20	3	0
Fraud - Impersonation	166	46	32	2
Fraud - Welfare	1	0	0	0
Fraud - Wire	12	0	0	0
Motor Vehicle Theft	1,096	161	98	31
Robbery	514	107	515	22
Stolen Property Offenses	27	24	13	0
Theft - Pocket-picking	18	3	_	0
· -			2	
Theft - Purse Snatching	38 1,852	6 934	3 744	2 171
Theft - Shoplifting Theft From Building	541	934 46	29	_
Theft From Coin Machine				0
Theft From Motor Vehicle	61 2,446	2	0 40	0 5
Theft of Motor Vehicle Parts	<i>'</i>	56	12	
Theft - All Other Larceny	965 3,129	23 298	214	1 14
Crimes Against Society	3,129	290	214	14
	4 440	074	000	4.4
Drug/Narcotic Violations	1,119	874	802	44
Drug/Narcotic Equipment Violations	393	336	138	1
Gambling - Betting/Wagering	5	2	11	0
Gambling - Operating/Promoting	30	11	15	0
Gambling - Equipment Violations	8	7	1	0
Gambling - Sports Tampering	0	0	0	0
Pornography/Obscene Material	2	0	0	0
Prostitution	61	61	60	0
Prostitution Assisting/Promoting	9	9	6	0
Weapon Law Violations	190	171	85	12
Total Group A Offenses	24,780	6,047	4,843	586



Church Hill Public Safety - 2008

2007 Population Estimate	6,676
Offense Overview	
Offense Total	477
Number Cleared	237
Percent Cleared	49.69 %
Group A Crimes per 100,000 population	7,145.0
Arrest Overview	
Total Arrests	217
Adult Arrests	198
Juvenile Arrests	19
Unknown Age	0
Arrests per 100,000 population	3,250.4
Average number offenses/incident	1.23

Domestic Violence Victims		
Offense	Reported	Cleared
Murder	0	0
Aggravated Assault	4	2
Simple Assault	52	31
Intimidation	11	2
Stalking	0	0
Forcible Rape	0	0
Forcible Sodomy	0	0
Sexual Assault W/Object	0	0
Forcible Fondling	0	0
Incest	0	0
Statutory Rape	0	0
Kidnaping/Abduction	0	0
Total	67	35

TIBRS Group B Arrests		
Offense	Adult	Juvenile
Bad Checks	2	0
Curfew/Vagrancy	0	0
Disorderly Conduct	8	1
DUI	29	0
Drunkenness	22	0
Family-Non Violent	0	0
Liquor Law Violations	4	1
Peeping Tom	0	0
Runaway	0	0
Trespass	3	0
All Other Offenses	6	0
Total Group B	74	2

	Offer	nses	Arre	ests
TIBRS Group A Offenses	Reported	Cleared	Adult	Juvenile
Crimes Against Persons				
Murder	0	0	0	0
Negligent Manslaughter	0	0	0	0
Kidnaping/Abduction	0	0	0	0
Forcible Rape	2	0	0	0
Forcible Sodomy	0	0	0	0
Sexual Assault W/Object	0	0	0	0
Forcible Fondling	0	0	0	0
Incest	0	0	0	0
Statutory Rape	2	1	1	0
Aggravated Assault	6	3	3	0
Simple Assault	85	39	30	3
Intimidation	33	8	4	0
Stalking	0	0	0	0
Crimes Against Property				
Arson	0	0	0	0
Bribery	0	0	0	0
Burglary	27	8	10	0
Counterfeiting/Forgery	41	38	5	0
Destruction/Damage/Vandalism	52	9	6	0
Embezzlement	0	0	0	0
Extortion/Blackmail	0	0	0	0
Fraud - False Pretenses	40	38	2	0
Fraud - Credit Card/ATM	7	4	4	0
Fraud - Impersonation	4	2	1	0
Fraud - Welfare	0	0	0	0
Fraud - Wire	0	0	0	0
Motor Vehicle Theft	5	2	2	1
Robbery	0	0	0	0
Stolen Property Offenses	8	8	0	2
Theft - Pocket-picking	0	0	0	0
Theft - Purse Snatching	0	0	0	0
Theft - Shoplifting	18	15	13	2
Theft From Building	29	9	5	1
Theft From Coin Machine	2	0	0	0
Theft From Motor Vehicle	19	3	1	3
Theft of Motor Vehicle Parts	7	0	0	0
Theft - All Other Larceny	30	1	1	1
Crimes Against Society				
Drug/Narcotic Violations	38	30	29	3
Drug/Narcotic Equipment Violations	18	15	6	0
Gambling - Betting/Wagering	0	0	0	0
Gambling - Operating/Promoting	0	0	0	0
Gambling - Equipment Violations	0	0	0	0
Gambling - Sports Tampering	0	0	0	0
Pornography/Obscene Material	0	0	0	0
Prostitution	0	0	0	0
Prostitution Assisting/Promoting	0	0	0	0
Weapon Law Violations	4	4	1	1
Total Group A Offenses	477	237	124	17



Clarksburg Police Department - 2008

2007 Population Estimate	373
Offense Overview	
Offense Total	6
Number Cleared	0
Percent Cleared	0.00 %
Group A Crimes per 100,000 population	1,608.6
Arrest Overview	
Total Arrests	4
Adult Arrests	4
Juvenile Arrests	0
Unknown Age	0
Arrests per 100,000 population	1,072.4
Average number offenses/incident	1.20

Domestic Violence Victims		
Offense	Reported	Cleared
Murder	0	0
Aggravated Assault	0	0
Simple Assault	0	0
Intimidation	0	0
Stalking	0	0
Forcible Rape	0	0
Forcible Sodomy	0	0
Sexual Assault W/Object	0	0
Forcible Fondling	0	0
Incest	0	0
Statutory Rape	0	0
Kidnaping/Abduction	0	0
Total	0	0

TIBRS Group B Arrests		
Offense	Adult	Juvenile
Bad Checks	0	0
Curfew/Vagrancy	0	0
Disorderly Conduct	1	0
DUI	0	0
Drunkenness	0	0
Family-Non Violent	0	0
Liquor Law Violations	3	0
Peeping Tom	0	0
Runaway	0	0
Trespass	0	0
All Other Offenses	0	0
Total Group B	4	0

	Offenses		Arrests	
TIBRS Group A Offenses	Reported	Cleared	Adult	Juvenile
Crimes Against Persons				
Murder	0	0	0	0
Negligent Manslaughter	0	0	0	C
Kidnaping/Abduction	0	0	0	C
Forcible Rape	0	0	0	C
Forcible Sodomy	0	0	0	c
Sexual Assault W/Object	0	0	0	C
Forcible Fondling	0	0	0	c
Incest	0	0	0	(
Statutory Rape	0	0	0	c
Aggravated Assault	0	0	0	
Simple Assault	1	0	0	C
Intimidation	0	0	0	C
Stalking	0	0	0	
Crimes Against Property				
Arson	0	0	0	C
Bribery		0	0	
Burglary	3	0	0	
Counterfeiting/Forgery		0	0	
Destruction/Damage/Vandalism		0	0	
Embezzlement		0	0	
Extortion/Blackmail		0	0	
Fraud - False Pretenses		0	0	
Fraud - Credit Card/ATM		0	0	
Fraud - Impersonation		0	0	
Fraud - Welfare		0	0	
Fraud - Wire		0	0	
Motor Vehicle Theft		0	0	
Robbery		0	0	
•		0	0	
Stolen Property Offenses Theft - Pocket-picking		0	0	
Theft - Purse Snatching		0	0	
Theft - Shoplifting	1	0		
, •	0		0	
Theft From Building Theft From Coin Machine		0	0	
Theft From Motor Vehicle	0 0	0	0	
	1			
Theft of Motor Vehicle Parts Theft - All Other Larceny	0 0	0	0	
Crimes Against Society	0	U	Ü	C
Drug/Narcotic Violations	0	0	0	
9	0	0	0	
Drug/Narcotic Equipment Violations	0	0	0	
Gambling - Betting/Wagering	0	0	0	
Gambling - Operating/Promoting	0	0	0	
Gambling - Equipment Violations	0	0	0	
Gambling - Sports Tampering	0	0	0	(
Pornography/Obscene Material	0	0	0	
Prostitution	0	0	0	(
Prostitution Assisting/Promoting	0	0	0	
Weapon Law Violations	0	0	0	(
Total Group A Offenses	6	0	0	(



Clarksville Police Department - 2008

2007 Population Estimate	119,284
Offense Overview	
Offense Total	13,098
Number Cleared	4,383
Percent Cleared	33.46 %
Group A Crimes per 100,000 population	10,980.5
Arrest Overview	
Total Arrests	5,953
Adult Arrests	5,573
Juvenile Arrests	380
Unknown Age	0
Arrests per 100,000 population	4,990.6
Average number offenses/incident	1.12

Domestic Violence Victims		
Offense	Reported	Cleared
Murder	1	1
Aggravated Assault	218	170
Simple Assault	1,456	1,010
Intimidation	65	9
Stalking	10	6
Forcible Rape	10	3
Forcible Sodomy	0	0
Sexual Assault W/Object	1	0
Forcible Fondling	17	4
Incest	0	0
Statutory Rape	3	2
Kidnaping/Abduction	5	5
Total	1,786	1,210

TIBRS Group B Arrests		
Offense	Adult	Juvenile
Bad Checks	0	0
Curfew/Vagrancy	0	3
Disorderly Conduct	100	5
DUI	798	4
Drunkenness	508	2
Family-Non Violent	8	0
Liquor Law Violations	46	4
Peeping Tom	0	0
Runaway	0	1
Trespass	41	6
All Other Offenses	488	23
Total Group B	1,989	48

	Offenses		Arrests	
TIBRS Group A Offenses	Reported	Cleared	Adult	Juvenile
Crimes Against Persons				
Murder	6	3	4	0
Negligent Manslaughter	0	0	0	0
Kidnaping/Abduction	22	11	12	0
Forcible Rape	61	14	7	1
Forcible Sodomy	8	4	1	2
Sexual Assault W/Object	4	1	0	1
Forcible Fondling	57	14	10	2
Incest	0	0	0	0
Statutory Rape	12	6	4	0
Aggravated Assault	682	376	303	14
Simple Assault	2,219	1,139	1,011	75
Intimidation	363	17	9	1
Stalking	34	8	9	0
Crimes Against Property				
Arson	21	5	5	0
Bribery	2	1	1	
Burglary	1,390	196	170	37
Counterfeiting/Forgery	305	55	41	3
Destruction/Damage/Vandalism	1,530	135	55	14
Embezzlement	52	25	23	0
Extortion/Blackmail	4	23	1	
Fraud - False Pretenses	178	14	6	0
Fraud - Credit Card/ATM	960	100	39	1
Fraud - Impersonation	228	134	105	5
Fraud - Welfare	1	0	0	
Fraud - Wire	3	0	0	
Motor Vehicle Theft	253	55	50	8
Robbery	233	69	69	23
	11	9	8	0
Stolen Property Offenses Theft - Pocket-picking	''	0	0	
Theft - Purse Snatching	4	0	0	
1	641	458	475	52
Theft - Shoplifting Theft From Building	755	438 67	473	l
Theft From Coin Machine				2
Theft From Motor Vehicle	74 673	5 77	3 61	0 8
) °
Theft of Motor Vehicle Parts Theft - All Other Larceny	254 687	22 61	17 47	11
·	007	01	47	11
Crimes Against Society	750	000	000	0.4
Drug/Narcotic Violations	752	690	682	61
Drug/Narcotic Equipment Violations	466	445	207	4
Gambling - Betting/Wagering	0	0	0	
Gambling - Operating/Promoting	0	0	0	0
Gambling - Equipment Violations	0	0	0	0
Gambling - Sports Tampering	0	0	0	0
Pornography/Obscene Material	4	4	2	0
Prostitution	14	14	11	0
Prostitution Assisting/Promoting	1	1	0	0
Weapon Law Violations	156	146	87	6
Total Group A Offenses	13,098	4,383	3,584	332



Cleveland Police Department - 2008

2007 Population Estimate	39,190
Offense Overview	
Offense Total	5,565
Number Cleared	1,634
Percent Cleared	29.36 %
Group A Crimes per 100,000 population	14,200.1
Arrest Overview	
Total Arrests	2,411
Adult Arrests	2,217
Juvenile Arrests	194
Unknown Age	0
Arrests per 100,000 population	6,152.1
Average number offenses/incident	1.15

Domestic Violence Victims		
Offense	Reported	Cleared
Murder	0	0
Aggravated Assault	140	92
Simple Assault	334	172
Intimidation	106	18
Stalking	4	1
Forcible Rape	3	1
Forcible Sodomy	1	1
Sexual Assault W/Object	3	3
Forcible Fondling	3	2
Incest	0	0
Statutory Rape	2	1
Kidnaping/Abduction	5	3
Total	601	294

TIBRS Group B Arrests		
Offense	Adult	Juvenile
Bad Checks	0	0
Curfew/Vagrancy	0	0
Disorderly Conduct	34	15
DUI	180	1
Drunkenness	165	1
Family-Non Violent	6	0
Liquor Law Violations	57	6
Peeping Tom	0	0
Runaway	0	0
Trespass	41	3
All Other Offenses	698	11
Total Group B	1,181	37

	Offenses		Arrests	
TIBRS Group A Offenses	Reported	Cleared	Adult	Juvenile
Crimes Against Persons				
Murder	1	1	1	0
Negligent Manslaughter	0	0	0	0
Kidnaping/Abduction	7	3	2	0
Forcible Rape	17	8	2	1
Forcible Sodomy	3	2	1	0
Sexual Assault W/Object	5	4	0	0
Forcible Fondling	18	9	1	0
Incest	0	0	0	0
Statutory Rape	3	1	1	0
Aggravated Assault	392	206	111	11
Simple Assault	629	286	176	16
Intimidation	377	48	15	4
Stalking	7	3	1	0
Crimes Against Property				
Arson	10	2	0	1
Bribery	0	0	0	0
Burglary	441	48	23	13
Counterfeiting/Forgery	108	28	17	0
Destruction/Damage/Vandalism	844	116	42	15
Embezzlement	66	35	26	5
Extortion/Blackmail	0	0	0	0
Fraud - False Pretenses	180	51	19	0
Fraud - Credit Card/ATM	102	13	7	0
Fraud - Impersonation	56	25	14	0
Fraud - Welfare	0	0	0	0
Fraud - Wire	6	0	0	0
Motor Vehicle Theft	92	25	11	2
Robbery	44	12	11	1
Stolen Property Offenses	20	6	3	0
Theft - Pocket-picking	3	1	0	1
Theft - Purse Snatching	4	2	1	0
Theft - Shoplifting	440	306	298	59
Theft From Building	399	50	28	2
Theft From Coin Machine	13	2	4	1
Theft From Motor Vehicle	400	28	13	4
Theft of Motor Vehicle Parts	201	5	5	0
Theft - All Other Larceny	365	27	24	5
Crimes Against Society				
Drug/Narcotic Violations	172	156	132	13
Drug/Narcotic Equipment Violations	108	99	29	2
Gambling - Betting/Wagering	0	0	0	0
Gambling - Operating/Promoting	0	0	0	0
Gambling - Equipment Violations	0	0	0	0
Gambling - Sports Tampering	0	0	0	0
Pornography/Obscene Material	2	0	0	0
Prostitution	3	2	1	0
Prostitution Assisting/Promoting	0	0	0	0
Weapon Law Violations	27	24	17	1
Total Group A Offenses	5,565	1,634	1,036	157
Total Oroup A Officiaco	L 5,505	.,054	.,000	157



Clifton Police Department - 2008

2007 Population Estimate	2,693
Offense Overview	
Offense Total	50
Number Cleared	28
Percent Cleared	56.00 %
Group A Crimes per 100,000 population	1,856.7
Arrest Overview	
Total Arrests	47
Adult Arrests	43
Juvenile Arrests	4
Unknown Age	0
Arrests per 100,000 population	1,745.3
Average number offenses/incident	1.06

Domestic Violence Victims		
Offense	Reported	Cleared
Murder	0	0
Aggravated Assault	1	1
Simple Assault	1	1
Intimidation	0	0
Stalking	0	0
Forcible Rape	0	0
Forcible Sodomy	0	0
Sexual Assault W/Object	0	0
Forcible Fondling	0	0
Incest	0	0
Statutory Rape	0	0
Kidnaping/Abduction	0	0
Total	2	2

TIBRS Group B Arrests		
Offense	Adult	Juvenile
Bad Checks	0	0
Curfew/Vagrancy	0	0
Disorderly Conduct	0	0
DUI	1	0
Drunkenness	6	0
Family-Non Violent	0	0
Liquor Law Violations	5	1
Peeping Tom	0	0
Runaway	0	1
Trespass	0	1
All Other Offenses	1	0
Total Group B	13	3

	Offenses		Arrests	
TIBRS Group A Offenses	Reported	Cleared	Adult	Juvenile
Crimes Against Persons				
Murder	0	0	0	0
Negligent Manslaughter	0	0	0	0
Kidnaping/Abduction	0	0	0	0
Forcible Rape	0	0	0	0
Forcible Sodomy	0	0	0	0
Sexual Assault W/Object	0	0	0	0
Forcible Fondling	0	0	0	0
Incest	0	0	0	0
Statutory Rape	0	0	0	0
Aggravated Assault	1	1	1	0
Simple Assault	11	6	7	0
Intimidation	1	0	0	0
Stalking	0	0	0	0
Crimes Against Property		G	Ü	Ü
Arson	0	0	0	0
Bribery	0	0	0	0
,	4	1	2	0
Burglary	0	0		_
Counterfeiting/Forgery	1	_	0	0
Destruction/Damage/Vandalism	3	0	0	0
Embezzlement	1	1	1	0
Extortion/Blackmail	0	0	0	0
Fraud - False Pretenses	0	0	0	0
Fraud - Credit Card/ATM	0	0	0	0
Fraud - Impersonation	0	0	0	0
Fraud - Welfare	0	0	0	0
Fraud - Wire	0	0	0	0
Motor Vehicle Theft	2	0	0	0
Robbery	0	0	0	0
Stolen Property Offenses	0	0	0	0
Theft - Pocket-picking	0	0	0	0
Theft - Purse Snatching	0	0	0	0
Theft - Shoplifting	0	0	0	0
Theft From Building	2	0	0	0
Theft From Coin Machine	0	0	0	0
Theft From Motor Vehicle	4	0	0	0
Theft of Motor Vehicle Parts	0	0	0	0
Theft - All Other Larceny	3	1	2	0
Crimes Against Society				
Drug/Narcotic Violations	17	17	16	1
Drug/Narcotic Equipment Violations	1	1	1	0
Gambling - Betting/Wagering	0	0	0	0
Gambling - Operating/Promoting	0	0	0	0
Gambling - Equipment Violations	0	0	0	0
Gambling - Sports Tampering	0	0	0	0
Pornography/Obscene Material	0	0	0	0
Prostitution	0	0	0	0
Prostitution Assisting/Promoting	0	0	0	0
Weapon Law Violations	0	0	0	0
Total Group A Offenses	50	28	30	1



Clinton Police Department - 2008

2007 Population Estimate	9,541
Offense Overview	
Offense Total	1,493
Number Cleared	664
Percent Cleared	44.47 %
Group A Crimes per 100,000 population	15,648.3
Arrest Overview	
Total Arrests	733
Adult Arrests	683
Juvenile Arrests	50
Unknown Age	0
Arrests per 100,000 population	7,682.6
Average number offenses/incident	1.23

Domestic Violence Victims		
Offense	Reported	Cleared
Murder	0	0
Aggravated Assault	10	7
Simple Assault	89	56
Intimidation	17	4
Stalking	1	0
Forcible Rape	0	0
Forcible Sodomy	0	0
Sexual Assault W/Object	0	0
Forcible Fondling	0	0
Incest	0	0
Statutory Rape	1	1
Kidnaping/Abduction	1	1
Total	119	69

TIBRS Group B Arrests		
Offense	Adult	Juvenile
Bad Checks	1	0
Curfew/Vagrancy	0	0
Disorderly Conduct	12	2
DUI	31	0
Drunkenness	39	0
Family-Non Violent	1	0
Liquor Law Violations	2	0
Peeping Tom	0	0
Runaway	0	4
Trespass	16	2
All Other Offenses	161	3
Total Group B	263	11

	Offenses		Arrests	
TIBRS Group A Offenses	Reported	Cleared	Adult	Juvenile
Crimes Against Persons				
Murder	0	0	0	0
Negligent Manslaughter	0	0	0	0
Kidnaping/Abduction	5	1	0	0
Forcible Rape	0	0	0	0
Forcible Sodomy	0	0	0	0
Sexual Assault W/Object	0	0	0	0
Forcible Fondling	1	0	0	0
Incest	0	0	0	0
Statutory Rape	1	1	0	0
Aggravated Assault	46	28	21	1
Simple Assault	160	94	57	3
Intimidation	59	10	1	1
Stalking	1	0	0	0
Crimes Against Property				
Arson	6	1	0	0
Bribery	0	0	0	0
Burglary	114	11	8	1
Counterfeiting/Forgery	141	39	10	0
Destruction/Damage/Vandalism	121	37	18	4
Embezzlement	30	15	11	3
Extortion/Blackmail	0	0	0	0
Fraud - False Pretenses	104	51	11	0
Fraud - Credit Card/ATM	65	3	1	0
Fraud - Impersonation	20	15	7	1
Fraud - Welfare	0	0	0	0
Fraud - Wire	0	0	0	0
Motor Vehicle Theft	30	8	4	0
Robbery	4	2	2	0
Stolen Property Offenses	1	1	1	0
Theft - Pocket-picking	0	0	0	0
Theft - Purse Snatching	1	0	0	0
Theft - Shoplifting	152	119	110	9
Theft From Building	68	15	6	0
Theft From Coin Machine	7	1	1	0
Theft From Motor Vehicle	57	11	4	1
Theft of Motor Vehicle Parts	41	1	1	2
Theft - All Other Larceny	60	10	9	3
Crimes Against Society				
Drug/Narcotic Violations	104	102	101	8
Drug/Narcotic Equipment Violations	89	83	33	1
Gambling - Betting/Wagering	0	0	0	0
Gambling - Operating/Promoting	0	0	0	0
Gambling - Equipment Violations	0	0	0	0
Gambling - Sports Tampering	0	0	0	0
Pornography/Obscene Material	0	0	0	0
Prostitution	0	0	0	0
Prostitution Assisting/Promoting	0	0	0	0
Weapon Law Violations	5	5	3	1
Total Group A Offenses	1,493	664	420	39



Collegedale Police Department - 2008

7,490
549
194
35.34 %
7,329.8
474
454
20
0
6,328.4
1.16

Domestic Violence Victims		
Offense	Reported	Cleared
Murder	0	0
Aggravated Assault	1	1
Simple Assault	16	8
Intimidation	1	0
Stalking	0	0
Forcible Rape	0	0
Forcible Sodomy	0	0
Sexual Assault W/Object	0	0
Forcible Fondling	0	0
Incest	0	0
Statutory Rape	0	0
Kidnaping/Abduction	0	0
Total	18	9

TIBRS Group B Arrests		
Offense	Adult	Juvenile
Bad Checks	0	0
Curfew/Vagrancy	0	0
Disorderly Conduct	0	1
DUI	52	0
Drunkenness	6	0
Family-Non Violent	3	0
Liquor Law Violations	17	2
Peeping Tom	0	0
Runaway	0	1
Trespass	2	0
All Other Offenses	217	1
Total Group B	297	5

	Offenses		Arrests	
TIBRS Group A Offenses	Reported	Cleared	Adult	Juvenile
Crimes Against Persons				
Murder	0	0	0	0
Negligent Manslaughter	0	0	0	0
Kidnaping/Abduction	0	0	0	0
Forcible Rape	1	0	0	0
Forcible Sodomy	0	0	0	0
Sexual Assault W/Object	0	0	0	0
Forcible Fondling	2	0	0	0
Incest	0	0	0	0
Statutory Rape	0	0	0	0
Aggravated Assault	6	5	3	0
Simple Assault	31	21	13	0
Intimidation	12	4	2	0
Stalking	0	0	0	0
Crimes Against Property				
Arson	0	0	0	0
Bribery	0	0	0	0
Burglary	33	3	4	0
Counterfeiting/Forgery	6	3	3	0
Destruction/Damage/Vandalism	38	7	5	0
Embezzlement	10	8	10	0
Extortion/Blackmail	0	0	0	0
Fraud - False Pretenses	5	2	0	0
Fraud - Credit Card/ATM	15	5	6	0
Fraud - Impersonation	13	11	5	0
Fraud - Welfare	0	0	0	0
Fraud - Wire	0	0	0	0
Motor Vehicle Theft	8	4	3	2
Robbery	3	1	1	0
Stolen Property Offenses	4	4	1	0
Theft - Pocket-picking	0	0	0	0
Theft - Purse Snatching		1	1	0
Theft - Shoplifting	74	49	58	9
Theft From Building	30	4	5	0
Theft From Coin Machine	3	0	0	0
Theft From Motor Vehicle	50	1	1	0
Theft of Motor Vehicle Parts	12	1	1	0
Theft - All Other Larceny	114	3	3	1
Crimes Against Society	117	3	3	'
Drug/Narcotic Violations	43	33	29	3
"				
Drug/Narcotic Equipment Violations	29	20 0	3	0
Gambling - Betting/Wagering	0		0	
Gambling - Operating/Promoting	0	0	0	0
Gambling - Equipment Violations	0	0	0	0
Gambling - Sports Tampering	0	0	0	0
Pornography/Obscene Material	0	0	0	0
Prostitution	0	0	0	0
Prostitution Assisting/Promoting	0	0	0	0
Weapon Law Violations	6	4	0	0
Total Group A Offenses	549	194	157	15



Collierville Police Department - 2008

2007 Population Estimate	39,152
Offense Overview	
Offense Total	2,250
Number Cleared	1,219
Percent Cleared	54.18 %
Group A Crimes per 100,000 population	5,746.8
Arrest Overview	
Total Arrests	1,978
Adult Arrests	1,413
Juvenile Arrests	565
Unknown Age	0
Arrests per 100,000 population	5,052.1
Average number offenses/incident	1.15

Domestic Violence Victims		
Offense	Reported	Cleared
Murder	0	0
Aggravated Assault	17	17
Simple Assault	121	113
Intimidation	33	28
Stalking	0	0
Forcible Rape	0	0
Forcible Sodomy	1	1
Sexual Assault W/Object	0	0
Forcible Fondling	1	0
Incest	0	0
Statutory Rape	2	2
Kidnaping/Abduction	1	1
Total	176	162

TIBRS Group B Arrests		
Offense	Adult	Juvenile
Bad Checks	6	0
Curfew/Vagrancy	6	256
Disorderly Conduct	16	4
DUI	118	5
Drunkenness	70	11
Family-Non Violent	0	0
Liquor Law Violations	87	96
Peeping Tom	0	0
Runaway	0	6
Trespass	9	3
All Other Offenses	415	17
Total Group B	727	398

	Offenses		Arrests	
TIBRS Group A Offenses	Reported	Cleared	Adult	Juvenile
Crimes Against Persons				
Murder	1	1	1	0
Negligent Manslaughter	0	0	0	0
Kidnaping/Abduction	1	1	0	0
Forcible Rape	5	4	3	0
Forcible Sodomy	2	2	1	1
Sexual Assault W/Object	0	0	0	0
Forcible Fondling	2	1	1	0
Incest	0	0	0	0
Statutory Rape	4	3	3	0
Aggravated Assault	49	43	26	8
Simple Assault	250	214	71	23
Intimidation	115	72	18	6
Stalking	2	1	0	0
Crimes Against Property				
Arson	2	1	1	0
Bribery	0	0	0	0
Burglary	111	21	7	4
Counterfeiting/Forgery	75	51	38	0
Destruction/Damage/Vandalism	325	79	19	13
Embezzlement	81	73	64	1
Extortion/Blackmail	0	0	0	0
Fraud - False Pretenses	30	12	9	1
Fraud - Credit Card/ATM	31	8	3	0
Fraud - Impersonation	90	39	20	3
Fraud - Welfare	0	0	0	0
Fraud - Wire	0	0	0	0
Motor Vehicle Theft	32	17	7	2
Robbery	15	8	6	1
Stolen Property Offenses	10	8	8	0
Theft - Pocket-picking	4	2	0	0
Theft - Purse Snatching	0	0	0	0
Theft - Shoplifting	203	155	130	46
Theft From Building	136	35	13	5
Theft From Coin Machine	2	2	1	0
Theft From Motor Vehicle	136	9	6	0
Theft of Motor Vehicle Parts	64	2	1	0
Theft - All Other Larceny	119	20	6	1
Crimes Against Society				
Drug/Narcotic Violations	210	201	193	42
Drug/Narcotic Equipment Violations	117	110	19	6
Gambling - Betting/Wagering	0	0	0	0
Gambling - Operating/Promoting	0	0	0	0
Gambling - Equipment Violations	0	0	0	0
Gambling - Sports Tampering	0	0	0	0
Pornography/Obscene Material	1	1	2	0
Prostitution	0	0	0	0
Prostitution Assisting/Promoting	0	0	0	0
Weapon Law Violations	25	23	9	4
Total Group A Offenses	2,250	1,219	686	167



Note: Collierville had a special census certification of 44,304 in 2008.

Collinwood Police Department - 2008

2007 Population Estimate	1,018
Offense Overview	
Offense Total	15
Number Cleared	12
Percent Cleared	80.00 %
Group A Crimes per 100,000 population	1,473.5
Arrest Overview	
Total Arrests	23
Adult Arrests	21
Juvenile Arrests	2
Unknown Age	0
Arrests per 100,000 population	2,259.3
Average number offenses/incident	1.00

Domestic Violence Victims		
Offense	Reported	Cleared
Murder	0	0
Aggravated Assault	0	0
Simple Assault	0	0
Intimidation	0	0
Stalking	0	0
Forcible Rape	0	0
Forcible Sodomy	0	0
Sexual Assault W/Object	0	0
Forcible Fondling	0	0
Incest	0	0
Statutory Rape	0	0
Kidnaping/Abduction	0	0
Total	0	0

TIBRS Group B Arrests		
Offense	Adult	Juvenile
Bad Checks	0	0
Curfew/Vagrancy	0	0
Disorderly Conduct	2	0
DUI	7	0
Drunkenness	2	2
Family-Non Violent	0	0
Liquor Law Violations	2	0
Peeping Tom	0	0
Runaway	0	0
Trespass	0	0
All Other Offenses	1	0
Total Group B	14	2

	Offenses		Arrests	
TIBRS Group A Offenses	Reported	Cleared	Adult	Juvenile
Crimes Against Persons				
Murder	0	0	0	(
Negligent Manslaughter	0	0	0	
Kidnaping/Abduction	0	0	0	
Forcible Rape	0	0	0	
Forcible Sodomy	0	0	0	
Sexual Assault W/Object	0	0	0	
Forcible Fondling	0	0	0	
Incest	0	0	0	
Statutory Rape	0	0	0	
Aggravated Assault	0	0	0	
Simple Assault	3	2	1	
Intimidation		0	0	
Stalking		0	0	
Crimes Against Property		Ü	Ü	
Arson	0	0	0	
Bribery		0	0	
Burglary		0	0	
Counterfeiting/Forgery		0	0	
Destruction/Damage/Vandalism	2	1	0	
Embezzlement	0	0	0	
Embezziement Extortion/Blackmail	0	0	0	
			_	
Fraud - False Pretenses Fraud - Credit Card/ATM	0	0	0	
		0		
Fraud - Impersonation Fraud - Welfare	0	0	0	
Fraud - Wellale Fraud - Wire		0	_	
	0	_	0	
Motor Vehicle Theft	2	1	1	
Robbery	0	0	0	
Stolen Property Offenses	0	0	0	
Theft - Pocket-picking	1	1	0	
Theft - Purse Snatching	0	0	0	
Theft - Shoplifting	0	0	0	
Theft From Building	0	0	0	
Theft From Coin Machine	0	0	0	
Theft From Motor Vehicle	0	0	0	
Theft of Motor Vehicle Parts	0	0	0	
Theft - All Other Larceny	1	1	1	
Crimes Against Society		_	0	
Drug/Narcotic Violations	5	5	3	
Drug/Narcotic Equipment Violations	0	0	0	
Gambling - Betting/Wagering	0	0	0	
Gambling - Operating/Promoting	0	0	0	
Gambling - Equipment Violations	0	0	0	
Gambling - Sports Tampering	0	0	0	
Pornography/Obscene Material	0	0	0	
Prostitution	0	0	0	
Prostitution Assisting/Promoting	0	0	0	
Weapon Law Violations	1	1	1	
Total Group A Offenses	15	12	7	



No data for 06-12/08. Please check www.tncrimeonline.com for updated data.

Columbia Police Department - 2008

2007 Population Estimate	33,983
Offense Overview	
Offense Total	4,973
Number Cleared	1,684
Percent Cleared	33.86 %
Group A Crimes per 100,000 population	14,633.8
Arrest Overview	
Total Arrests	2,324
Adult Arrests	1,911
Juvenile Arrests	413
Unknown Age	0
Arrests per 100,000 population	6,838.7
Average number offenses/incident	1.22

Domestic Violence Victims		
Offense	Reported	Cleared
Murder	0	0
Aggravated Assault	104	75
Simple Assault	839	287
Intimidation	146	16
Stalking	8	3
Forcible Rape	7	5
Forcible Sodomy	1	0
Sexual Assault W/Object	0	0
Forcible Fondling	6	5
Incest	0	0
Statutory Rape	1	0
Kidnaping/Abduction	8	4
Total	1,120	395

TIBRS Group B Arrests		
Offense	Adult	Juvenile
Bad Checks	0	0
Curfew/Vagrancy	0	46
Disorderly Conduct	37	1
DUI	211	2
Drunkenness	269	2
Family-Non Violent	3	0
Liquor Law Violations	94	22
Peeping Tom	0	0
Runaway	0	82
Trespass	10	1
All Other Offenses	146	40
Total Group B	770	196

	Offenses		Arrests	
TIBRS Group A Offenses	Reported	Cleared	Adult	Juvenile
Crimes Against Persons				
Murder	7	4	5	1
Negligent Manslaughter	0	0	0	0
Kidnaping/Abduction	15	8	5	0
Forcible Rape	18	9	6	1
Forcible Sodomy	4	3	0	0
Sexual Assault W/Object	1	0	0	0
Forcible Fondling	19	14	7	0
Incest	0	0	0	0
Statutory Rape	3	1	0	0
Aggravated Assault	346	201	108	19
Simple Assault	1,170	351	223	30
Intimidation	354	39	12	4
Stalking	25	13	3	0
Crimes Against Property				
Arson	16	5	7	0
Bribery	1	1	1	0
Burglary	465	50	30	7
Counterfeiting/Forgery	108	40	37	1
Destruction/Damage/Vandalism	245	45	11	19
Embezzlement	24	7	0	0
Extortion/Blackmail	0	0	0	0
Fraud - False Pretenses	140	29	13	2
Fraud - Credit Card/ATM	65	10	6	0
Fraud - Impersonation	72	45	32	3
Fraud - Welfare	0	0	0	0
Fraud - Wire	0	0	0	0
Motor Vehicle Theft	81	25	8	2
Robbery	70	27	17	11
Stolen Property Offenses	11	7	6	2
Theft - Pocket-picking	1	1	0	0
Theft - Purse Snatching	1	1	1	0
Theft - Shoplifting	254	186	159	63
Theft From Building	186	13	7	0
Theft From Coin Machine	5	0	0	0
Theft From Motor Vehicle	286	10	6	1
Theft of Motor Vehicle Parts	59	1	0	0
Theft - All Other Larceny	357	38	27	12
Crimes Against Society				
Drug/Narcotic Violations	405	352	346	32
Drug/Narcotic Equipment Violations	110	102	31	3
Gambling - Betting/Wagering	0	0	0	0
Gambling - Operating/Promoting	0	0	0	0
Gambling - Equipment Violations	0	0	0	0
Gambling - Sports Tampering	0	0	0	0
Pornography/Obscene Material	2	2	1	0
Prostitution	0	0	0	0
Prostitution Assisting/Promoting	0	0	0	0
Weapon Law Violations	47	44	26	4
Total Group A Offenses	4,973	1,684	1,141	217



Cookeville Police Department - 2008

2007 Population Estimate	28,901
Offense Overview	
Offense Total	4,162
Number Cleared	1,467
Percent Cleared	35.25 %
Group A Crimes per 100,000 population	14,400.9
Arrest Overview	
Total Arrests	2,392
Adult Arrests	2,163
Juvenile Arrests	229
Unknown Age	0
Arrests per 100,000 population	8,276.5
Average number offenses/incident	1.15

Domestic Violence Victims		
Offense	Reported	Cleared
Murder	1	1
Aggravated Assault	26	25
Simple Assault	277	185
Intimidation	93	11
Stalking	0	0
Forcible Rape	4	2
Forcible Sodomy	0	0
Sexual Assault W/Object	0	0
Forcible Fondling	3	1
Incest	0	0
Statutory Rape	1	1
Kidnaping/Abduction	4	4
Total	409	230

TIBRS Group B Arrests		
Offense	Adult	Juvenile
Bad Checks	0	0
Curfew/Vagrancy	0	44
Disorderly Conduct	30	10
DUI	204	1
Drunkenness	356	0
Family-Non Violent	1	0
Liquor Law Violations	202	25
Peeping Tom	0	0
Runaway	0	14
Trespass	14	0
All Other Offenses	118	4
Total Group B	925	98

	Offenses		Arrests	
TIBRS Group A Offenses	Reported	Cleared	Adult	Juvenile
Crimes Against Persons				
Murder	1	1	1	0
Negligent Manslaughter	0	0	0	0
Kidnaping/Abduction	10	8	6	0
Forcible Rape	20	6	3	0
Forcible Sodomy	2	0	0	0
Sexual Assault W/Object	1	0	0	0
Forcible Fondling	12	5	3	1
Incest	0	0	0	0
Statutory Rape	4	2	2	0
Aggravated Assault	88	70	46	1
Simple Assault	475	226	201	10
Intimidation	161	19	12	0
Stalking	1	0	0	0
Crimes Against Property				
Arson	5	1	1	0
Bribery	0	0	0	0
Burglary	361	38	29	8
Counterfeiting/Forgery	207	39	37	0
Destruction/Damage/Vandalism	436	38	20	6
Embezzlement	27	11	5	0
Extortion/Blackmail	2	0	0	0
Fraud - False Pretenses	143	36	7	1
Fraud - Credit Card/ATM	103	10	19	0
Fraud - Impersonation	62	45	32	7
Fraud - Welfare	0	0	0	0
Fraud - Wire	36	3	2	0
Motor Vehicle Theft	78	20	12	4
Robbery	26	9	11	0
Stolen Property Offenses	3	3	2	0
Theft - Pocket-picking	1	0	0	0
Theft - Purse Snatching	1	0	0	0
Theft - Shoplifting	400	320	334	55
Theft From Building	301	32	14	0
Theft From Coin Machine	67	0	0	0
Theft From Motor Vehicle	223	14	10	4
Theft of Motor Vehicle Parts	152	8	6	0
Theft - All Other Larceny	206	20	57	19
Crimes Against Society				
Drug/Narcotic Violations	335	289	275	13
Drug/Narcotic Equipment Violations	203	189	89	2
Gambling - Betting/Wagering	0	0	0	0
Gambling - Operating/Promoting	0	0	0	0
Gambling - Equipment Violations	0	0	0	0
Gambling - Sports Tampering	0	0	0	0
Pornography/Obscene Material	3	0	0	0
Prostitution	0	0	0	0
Prostitution Assisting/Promoting	0	0	0	0
Weapon Law Violations	6	5	2	0
Total Group A Offenses	4,162	1,467	1,238	131



Coopertown Police Department - 2008

2007 Population Estimate	3,319
Offense Overview	
Offense Total	240
Number Cleared	130
Percent Cleared	54.17 %
Group A Crimes per 100,000 population	7,231.1
Arrest Overview	
Total Arrests	236
Adult Arrests	226
Juvenile Arrests	10
Unknown Age	0
Arrests per 100,000 population	7,110.6
Average number offenses/incident	1.19

Domestic Violence Victims		
Offense	Reported	Cleared
Murder	0	0
Aggravated Assault	3	3
Simple Assault	15	11
Intimidation	7	2
Stalking	1	0
Forcible Rape	0	0
Forcible Sodomy	0	0
Sexual Assault W/Object	0	0
Forcible Fondling	0	0
Incest	0	0
Statutory Rape	0	0
Kidnaping/Abduction	0	0
Total	26	16

TIBRS Group B Arrests		
Offense	Adult	Juvenile
Bad Checks	0	0
Curfew/Vagrancy	0	0
Disorderly Conduct	1	0
DUI	77	0
Drunkenness	6	0
Family-Non Violent	1	0
Liquor Law Violations	17	3
Peeping Tom	0	0
Runaway	0	1
Trespass	1	0
All Other Offenses	8	0
Total Group B	111	4

	Offenses		Arrests	
TIBRS Group A Offenses	Reported	Cleared	Adult	Juvenile
Crimes Against Persons				
Murder	0	0	0	0
Negligent Manslaughter	0	0	0	0
Kidnaping/Abduction	0	0	0	0
Forcible Rape	0	0	0	0
Forcible Sodomy	0	0	0	0
Sexual Assault W/Object	0	0	0	0
Forcible Fondling	0	0	0	0
Incest	0	0	0	0
Statutory Rape	0	0	0	0
Aggravated Assault	6	5	5	0
Simple Assault	23	16	13	0
Intimidation	19	4	0	0
Stalking	4	0	0	0
Crimes Against Property				
Arson	0	0	0	0
Bribery	0	0	0	0
Burglary	18	0	0	0
Counterfeiting/Forgery	2	0	0	0
Destruction/Damage/Vandalism	26	1	0	5
Embezzlement	0	0	0	0
Extortion/Blackmail	0	0	0	0
Fraud - False Pretenses	6	0	0	0
Fraud - Credit Card/ATM	1	0	0	0
Fraud - Impersonation	2	2	3	0
Fraud - Welfare	0	0	0	0
Fraud - Wire	0	0	0	0
Motor Vehicle Theft	4	1	1	0
Robbery	1	0	0	0
Stolen Property Offenses	4	3	4	0
Theft - Pocket-picking	0	0	0	0
Theft - Purse Snatching		0	0	0
Theft - Shoplifting		0	0	0
Theft From Building	6	3	3	0
Theft From Coin Machine		0	0	0
Theft From Motor Vehicle	7	0	0	0
Theft of Motor Vehicle Parts	1 1	0	0	0
Theft - All Other Larceny	9	1	0	0
Crimes Against Society	, and the second	•	Ü	Ü
Drug/Narcotic Violations	63	60	59	1
Drug/Narcotic Equipment Violations	31	28	22	0
Gambling - Betting/Wagering	0	0	0	0
Gambling - Derating/Promoting	0	0	0	0
Gambling - Operating/Promoting Gambling - Equipment Violations	0	0	0	0
Gambling - Equipment Violations Gambling - Sports Tampering	0	0	0	0
		0		0
Pornography/Obscene Material	0		0	
Prostitution Assisting/Promoting	0	0	0	0
Prostitution Assisting/Promoting	0 6	0 6	0	0
Weapon Law Violations			5	0
Total Group A Offenses	240	130	115	6



Copperhill Police Department - 2008

2007 Population Estimate	454
Offense Overview	
Offense Total	27
Number Cleared	8
Percent Cleared	29.63 %
Group A Crimes per 100,000 population	5,947.1
Arrest Overview	
Total Arrests	28
Adult Arrests	26
Juvenile Arrests	2
Unknown Age	0
Arrests per 100,000 population	6,167.4
Average number offenses/incident	1.04

Domestic Violence Victims		
Offense	Reported	Cleared
Murder	0	0
Aggravated Assault	0	0
Simple Assault	0	0
Intimidation	0	0
Stalking	0	0
Forcible Rape	0	0
Forcible Sodomy	0	0
Sexual Assault W/Object	0	0
Forcible Fondling	0	0
Incest	0	0
Statutory Rape	0	0
Kidnaping/Abduction	0	0
Total	0	0

TIBRS Group B Arrests		
Offense	Adult	Juvenile
Bad Checks	0	0
Curfew/Vagrancy	0	0
Disorderly Conduct	4	0
DUI	6	0
Drunkenness	2	0
Family-Non Violent	0	0
Liquor Law Violations	0	0
Peeping Tom	0	0
Runaway	0	0
Trespass	0	0
All Other Offenses	8	0
Total Group B	20	0

	Offenses		Arrests	
TIBRS Group A Offenses	Reported	Cleared	Adult	Juvenile
Crimes Against Persons				
Murder	0	0	0	0
Negligent Manslaughter	0	0	0	0
Kidnaping/Abduction	0	0	0	o
Forcible Rape	0	0	0	o
Forcible Sodomy	0	0	0	o
Sexual Assault W/Object	0	0	0	C
Forcible Fondling	0	0	0	c
Incest	0	0	0	c
Statutory Rape	0	0	0	c
Aggravated Assault	4	2	2	c
Simple Assault	1	0	0	c
Intimidation	1	0	0	c
Stalking	0	0	0	C
Crimes Against Property				
Arson	1	1	0	2
Bribery	0	0	0	c
Burglary	8	0	0	c
Counterfeiting/Forgery	0	0	0	c
Destruction/Damage/Vandalism	1	0	0	c
Embezzlement	0	0	0	c
Extortion/Blackmail	0	0	0	c
Fraud - False Pretenses	0	0	0	C
Fraud - Credit Card/ATM	0	0	0	o
Fraud - Impersonation	1	1	1	C
Fraud - Welfare	0	0	0	o
Fraud - Wire	0	0	0	c
Motor Vehicle Theft	1	1	1	c
Robbery	1	1	1	c
Stolen Property Offenses	0	0	0	o
Theft - Pocket-picking	0	0	0	c
Theft - Purse Snatching	0	0	0	d
Theft - Shoplifting	0	0	0	c
Theft From Building	1	0	0	c
Theft From Coin Machine	0	0	0	c
Theft From Motor Vehicle	2	0	0	c
Theft of Motor Vehicle Parts	3	0	0	o
Theft - All Other Larceny	0	0	0	c
Crimes Against Society				
Drug/Narcotic Violations	1	1	1	C
Drug/Narcotic Equipment Violations	1	1	0	C
Gambling - Betting/Wagering	0	0	0	o d
Gambling - Operating/Promoting	0	0	0	c
Gambling - Equipment Violations	0	0	0	C
Gambling - Sports Tampering	0	0	0	c
Pornography/Obscene Material	0	0	0	c
Prostitution	0	0	0	c
Prostitution Assisting/Promoting	0	0	0	c
Weapon Law Violations	0	0	0	C
Total Group A Offenses	27	8	6	2



Cornersville Police Department - 2008

954
31
14
45.16 %
3,249.5
28
26
2
0
2,935.0
1.11

Domestic Violence Victims		
Offense	Reported	Cleared
Murder	0	0
Aggravated Assault	1	0
Simple Assault	3	1
Intimidation	2	1
Stalking	0	0
Forcible Rape	0	0
Forcible Sodomy	0	0
Sexual Assault W/Object	0	0
Forcible Fondling	0	0
Incest	0	0
Statutory Rape	0	0
Kidnaping/Abduction	0	0
Total	6	2

TIBRS Group B Arrests		
Offense	Adult	Juvenile
Bad Checks	0	0
Curfew/Vagrancy	0	0
Disorderly Conduct	2	0
DUI	11	0
Drunkenness	1	0
Family-Non Violent	0	0
Liquor Law Violations	0	0
Peeping Tom	0	0
Runaway	0	0
Trespass	0	0
All Other Offenses	0	0
Total Group B	14	0

	Offenses		Offenses Arrests		ests
TIBRS Group A Offenses	Reported	Cleared	Adult	Juvenile	
Crimes Against Persons					
Murder	0	0	0	0	
Negligent Manslaughter	0	0	0	0	
Kidnaping/Abduction	0	0	0	0	
Forcible Rape	0	0	0	0	
Forcible Sodomy	0	0	0	0	
Sexual Assault W/Object	0	0	0	0	
Forcible Fondling	0	0	0	0	
Incest	0	0	0	0	
Statutory Rape	0	0	0	0	
Aggravated Assault	2	1	1	0	
Simple Assault	3	1	1	0	
Intimidation	2	1	1	0	
Stalking	0	0	0	0	
Crimes Against Property					
Arson	0	0	0	0	
Bribery	0	0	0	0	
Burglary	1	0	0	0	
Counterfeiting/Forgery	0	0	0	0	
Destruction/Damage/Vandalism	0	0	0	0	
Embezzlement	0	0	0	0	
Extortion/Blackmail		0	0	0	
Fraud - False Pretenses		0	0	0	
Fraud - Credit Card/ATM		0	0	0	
Fraud - Impersonation		0	0	0	
Fraud - Welfare	0	0	0	0	
Fraud - Wire	0	0	0	0	
Motor Vehicle Theft	3	2	0	2	
Robbery		0	0	0	
Stolen Property Offenses		0	0	0	
Theft - Pocket-picking	0	0	0	0	
Theft - Purse Snatching		0	0	0	
Theft - Shoplifting	0	0	0	0	
Theft From Building		0	0	0	
Theft From Coin Machine		0	0	0	
Theft From Motor Vehicle		0	0	0	
Theft of Motor Vehicle Parts		0	0	0	
Theft - All Other Larceny	5	0	0	0	
Crimes Against Society	Ü	G	Ü	Ü	
Drug/Narcotic Violations	9	6	6	0	
Drug/Narcotic Equipment Violations	4	2	2	0	
Gambling - Betting/Wagering	0	0	0	0	
Gambling - Derating/Promoting	0	0	0	0	
Gambling - Operating/Promoting Gambling - Equipment Violations	0	0	0	0	
Gambling - Equipment Violations Gambling - Sports Tampering	0	0	0	0	
		0		0	
Pornography/Obscene Material Prostitution	0		0		
	0	0	0	0	
Prostitution Assisting/Promoting	0	0	0	0	
Weapon Law Violations		1 14	1	0 2	
Total Group A Offenses	31	14	12	2	



Covington Police Department - 2008

2007 Population Estimate	9,094
Offense Overview	
Offense Total	1,465
Number Cleared	334
Percent Cleared	22.80 %
Group A Crimes per 100,000 population	16,109.5
Arrest Overview	
Total Arrests	524
Adult Arrests	472
Juvenile Arrests	52
Unknown Age	0
Arrests per 100,000 population	5,762.0
Average number offenses/incident	1.02

Domestic Violence Victims		
Offense	Reported	Cleared
Murder	0	0
Aggravated Assault	6	4
Simple Assault	86	36
Intimidation	8	0
Stalking	0	0
Forcible Rape	0	0
Forcible Sodomy	0	0
Sexual Assault W/Object	0	0
Forcible Fondling	0	0
Incest	0	0
Statutory Rape	0	0
Kidnaping/Abduction	0	0
Total	100	40

TIBRS Group B Arrests		
Offense	Adult	Juvenile
Bad Checks	0	0
Curfew/Vagrancy	0	0
Disorderly Conduct	20	8
DUI	41	0
Drunkenness	52	0
Family-Non Violent	2	0
Liquor Law Violations	3	1
Peeping Tom	0	0
Runaway	0	0
Trespass	25	2
All Other Offenses	15	0
Total Group B	158	11

	Offenses		Arrests	
TIBRS Group A Offenses	Reported	Cleared	Adult	Juvenile
Crimes Against Persons				
Murder	0	0	0	0
Negligent Manslaughter	0	0	0	0
Kidnaping/Abduction	0	0	0	0
Forcible Rape	1	0	0	0
Forcible Sodomy	0	0	0	0
Sexual Assault W/Object	0	0	0	0
Forcible Fondling	5	1	1	0
Incest	0	0	0	0
Statutory Rape	3	2	2	0
Aggravated Assault	75	27	25	1
Simple Assault	382	138	122	15
Intimidation	138	0	0	0
Stalking	4	0	0	0
Crimes Against Property				
Arson	1	0	0	0
Bribery	0	0	0	0
Burglary	148	18	22	1
Counterfeiting/Forgery	22	4	4	0
Destruction/Damage/Vandalism	194	12	11	2
Embezzlement	0	0	0	0
Extortion/Blackmail	0	0	0	0
Fraud - False Pretenses	40	14	14	0
Fraud - Credit Card/ATM	10	0	0	0
Fraud - Impersonation	1	1	1	0
Fraud - Welfare	0	0	0	0
Fraud - Wire		0	0	0
Motor Vehicle Theft	18	1	1	0
Robbery	15	0	0	0
Stolen Property Offenses	1	0	0	0
Theft - Pocket-picking	'1	0	0	0
Theft - Purse Snatching		0	0	0
Theft - Shoplifting	93	48	45	13
Theft From Building	77	10	11	2
Theft From Coin Machine	'1	0	0	0
Theft From Motor Vehicle	26	0	0	0
Theft of Motor Vehicle Parts	35	0	0	0
Theft - All Other Larceny	105	5	5	0
Crimes Against Society	103	3	3	0
	50	46	40	7
Drug/Narcotic Violations Drug/Narcotic Equipment Violations	59	_	43	
Drug/Narcotic Equipment Violations Gambling Rotting/Wagaring	1 1	1	1	0
Gambling - Betting/Wagering	0	0	0	0
Gambling - Operating/Promoting	0	0	0	0
Gambling - Equipment Violations	0	0	0	0
Gambling - Sports Tampering	0	0	0	0
Pornography/Obscene Material	0	0	0	0
Prostitution	1	1	1	0
Prostitution Assisting/Promoting	0	0	0	0
Weapon Law Violations	8	5	5	0
Total Group A Offenses	1,465	334	314	41



Cowan Police Department - 2008

2007 Population Estimate	1,740
Offense Overview	
Offense Total	128
Number Cleared	34
Percent Cleared	26.56 %
Group A Crimes per 100,000 population	7,356.3
Arrest Overview	
Total Arrests	64
Adult Arrests	60
Juvenile Arrests	4
Unknown Age	0
Arrests per 100,000 population	3,678.2
Average number offenses/incident	1.02

Domestic Violence Victims		
Offense	Reported	Cleared
Murder	0	0
Aggravated Assault	0	0
Simple Assault	18	14
Intimidation	3	0
Stalking	1	1
Forcible Rape	0	0
Forcible Sodomy	0	0
Sexual Assault W/Object	0	0
Forcible Fondling	0	0
Incest	0	0
Statutory Rape	0	0
Kidnaping/Abduction	0	0
Total	22	15

TIBRS Group B Arrests		
Offense	Adult	Juvenile
Bad Checks	0	0
Curfew/Vagrancy	0	1
Disorderly Conduct	5	1
DUI	14	0
Drunkenness	6	0
Family-Non Violent	0	0
Liquor Law Violations	4	0
Peeping Tom	0	0
Runaway	0	0
Trespass	0	0
All Other Offenses	2	0
Total Group B	31	2

TIBRS Group A Offenses Crimes Against Persons Murder Negligent Manslaughter	Reported	Cleared	Adult	1
Murder Negligent Manslaughter				Juvenile
Negligent Manslaughter				
	0	0	0	0
Ki alaa aasi aa aa / A la alii ii a ki a aa	0	0	0	0
Kidnaping/Abduction	0	0	0	0
Forcible Rape	1	0	0	0
Forcible Sodomy	0	0	0	0
Sexual Assault W/Object	0	0	0	0
Forcible Fondling	0	0	0	0
Incest	0	0	0	0
Statutory Rape	2	0	0	0
Aggravated Assault	3	1	1	0
Simple Assault	20	15	14	1
Intimidation	9	0	0	
Stalking	1	1	1	0
Crimes Against Property	'	'	'	· ·
Arson	1	0	0	0
		_	0	0
Bribery	0	0	_	
Burglary	9	0	0	0
Counterfeiting/Forgery	1	0	0	0
Destruction/Damage/Vandalism	14	2	0	1
Embezzlement	0	0	0	0
Extortion/Blackmail	0	0	0	0
Fraud - False Pretenses	1	0	0	0
Fraud - Credit Card/ATM	0	0	0	0
Fraud - Impersonation	0	0	0	0
Fraud - Welfare	0	0	0	0
Fraud - Wire	0	0	0	0
Motor Vehicle Theft	9	0	0	0
Robbery	0	0	0	0
Stolen Property Offenses	0	0	0	0
Theft - Pocket-picking	4	0	0	0
Theft - Purse Snatching	2	1	1	0
Theft - Shoplifting	0	0	0	0
Theft From Building	24	1	1	0
Theft From Coin Machine	0	0	0	0
Theft From Motor Vehicle	9	0	0	0
Theft of Motor Vehicle Parts	2	0	0	0
Theft - All Other Larceny	3	0	0	0
Crimes Against Society				
Drug/Narcotic Violations	10	10	10	0
Drug/Narcotic Equipment Violations	3	3	1	0
Gambling - Betting/Wagering	0	0	0	0
Gambling - Operating/Promoting	0	0	0	0
Gambling - Equipment Violations	0	0	0	0
Gambling - Sports Tampering	0	0	0	0
Pornography/Obscene Material	0	0	0	0
Prostitution	0	0	0	0
Prostitution Assisting/Promoting	0	0	0	0
Weapon Law Violations	0	0	0	0
Total Group A Offenses	128	34	29	2



Cross Plains Police Department - 2008

2007 Population Estimate	1,615
Offense Overview	
Offense Total	51
Number Cleared	2
Percent Cleared	3.92 %
Group A Crimes per 100,000 population	3,157.9
Arrest Overview	
Total Arrests	4
Adult Arrests	4
Juvenile Arrests	0
Unknown Age	0
Arrests per 100,000 population	247.7
Average number offenses/incident	1.00

Domestic Violence Victims		
Offense	Reported	Cleared
Murder	0	0
Aggravated Assault	0	0
Simple Assault	1	0
Intimidation	0	0
Stalking	0	0
Forcible Rape	0	0
Forcible Sodomy	0	0
Sexual Assault W/Object	0	0
Forcible Fondling	0	0
Incest	0	0
Statutory Rape	0	0
Kidnaping/Abduction	0	0
Total	1	0

TIBRS Group B Arrests		
Offense	Adult	Juvenile
Bad Checks	0	0
Curfew/Vagrancy	0	0
Disorderly Conduct	0	0
DUI	1	0
Drunkenness	1	0
Family-Non Violent	0	0
Liquor Law Violations	0	0
Peeping Tom	0	0
Runaway	0	0
Trespass	0	0
All Other Offenses	0	0
Total Group B	2	0

	Offenses		Arrests	
TIBRS Group A Offenses	Reported	Cleared	Adult	Juvenile
Crimes Against Persons				
Murder	0	0	0	0
Negligent Manslaughter	0	0	0	0
Kidnaping/Abduction	0	0	0	0
Forcible Rape	0	0	0	0
Forcible Sodomy	0	0	0	0
Sexual Assault W/Object	0	0	0	0
Forcible Fondling	0	0	0	0
Incest	0	0	0	0
Statutory Rape	0	0	0	0
Aggravated Assault	3	0	0	0
Simple Assault	6	1	1	0
Intimidation	3	0	0	0
Stalking	0	0	0	0
Crimes Against Property				
Arson	0	0	0	0
Bribery	0	0	0	0
Burglary	5	0	0	0
Counterfeiting/Forgery		0	0	0
Destruction/Damage/Vandalism	10	0	0	0
Embezzlement	0	0	0	0
Extortion/Blackmail	0	0	0	0
Fraud - False Pretenses		0	0	0
Fraud - Credit Card/ATM	2	0	0	0
Fraud - Impersonation	0	0	0	0
Fraud - Welfare	0	0	0	0
Fraud - Wire	0	0	0	0
Motor Vehicle Theft	3	0	0	0
Robbery		0	0	0
Stolen Property Offenses	0	0	0	0
Theft - Pocket-picking	0	0	0	0
Theft - Purse Snatching		0	0	0
Theft - Shoplifting	2	0	0	0
Theft From Building	3	0	0	0
Theft From Coin Machine	0	0	0	0
Theft From Motor Vehicle	3	0	0	0
Theft of Motor Vehicle Parts		0	0	0
Theft - All Other Larceny	9	0	0	0
Crimes Against Society		Ü	, and the second	,
Drug/Narcotic Violations	1	1	1	0
Drug/Narcotic Equipment Violations	0	0	0	0
Gambling - Betting/Wagering	0	0	0	0
Gambling - Operating/Promoting	0	0	0	0
Gambling - Equipment Violations	0	0	0	0
Gambling - Sports Tampering		0	0	0
Pornography/Obscene Material	0	0	0	0
Prostitution	0	0	0	0
Prostitution Assisting/Promoting	0	0	0	
Weapon Law Violations	0	0	0	0
	51	2	2	0
Total Group A Offenses	51	2	2	۱ ۷



Crossville Police Department - 2008

2007 Population Estimate	11,268
Offense Overview	
Offense Total	2,259
Number Cleared	709
Percent Cleared	31.39 %
Group A Crimes per 100,000 population	20,047.9
Arrest Overview	
Total Arrests	1,135
Adult Arrests	1,013
Juvenile Arrests	122
Unknown Age	2
Arrests per 100,000 population	10,072.8
Average number offenses/incident	1.19

Domestic Violence Victims		
Offense	Reported	Cleared
Murder	0	0
Aggravated Assault	32	27
Simple Assault	169	121
Intimidation	18	4
Stalking	2	2
Forcible Rape	3	0
Forcible Sodomy	0	0
Sexual Assault W/Object	0	0
Forcible Fondling	2	0
Incest	0	0
Statutory Rape	1	0
Kidnaping/Abduction	0	0
Total	227	154

TIBRS Group B Arrests		
Offense	Adult	Juvenile
Bad Checks	1	0
Curfew/Vagrancy	0	0
Disorderly Conduct	34	12
DUI	92	1
Drunkenness	123	2
Family-Non Violent	1	0
Liquor Law Violations	22	6
Peeping Tom	0	0
Runaway	0	8
Trespass	13	0
All Other Offenses	179	9
Total Group B	465	38

	Offenses		Arrests	
TIBRS Group A Offenses	Reported	Cleared	Adult	Juvenile
Crimes Against Persons				
Murder	1	0	0	0
Negligent Manslaughter	0	0	0	0
Kidnaping/Abduction	3	1	1	0
Forcible Rape	11	2	1	0
Forcible Sodomy	0	0	0	0
Sexual Assault W/Object	1	0	0	0
Forcible Fondling	8	1	1	0
Incest	0	0	0	0
Statutory Rape	2	0	0	0
Aggravated Assault	84	50	36	3
Simple Assault	327	218	153	46
Intimidation	32	7	4	0
Stalking	2	2	2	0
Crimes Against Property				
Arson	1	0	0	0
Bribery	0	0	0	0
Burglary	238	15	17	0
Counterfeiting/Forgery	63	11	10	0
Destruction/Damage/Vandalism	344	35	21	0
Embezzlement	23	10	9	0
Extortion/Blackmail	1	0	0	0
Fraud - False Pretenses	168	41	30	1
Fraud - Credit Card/ATM	2	0	0	0
Fraud - Impersonation	8	2	2	0
Fraud - Welfare	0	0	0	0
Fraud - Wire	3	0	0	0
Motor Vehicle Theft	52	9	9	1
Robbery	10	3	3	0
Stolen Property Offenses	3	2	2	0
Theft - Pocket-picking	2	0	0	0
Theft - Purse Snatching	0	0	0	0
Theft - Shoplifting	144	103	108	21
Theft From Building	159	10	5	3
Theft From Coin Machine	17	1	0	0
Theft From Motor Vehicle	158	7	5	0
Theft of Motor Vehicle Parts	77	3	4	0
Theft - All Other Larceny	121	7	9	0
Crimes Against Society				
Drug/Narcotic Violations	121	108	80	5
Drug/Narcotic Equipment Violations	62	54	30	3
Gambling - Betting/Wagering	0	0	0	0
Gambling - Operating/Promoting	0	0	0	0
Gambling - Equipment Violations	0	0	0	0
Gambling - Sports Tampering	0	0	0	0
Pornography/Obscene Material	0	0	0	0
Prostitution	1	0	0	0
Prostitution Assisting/Promoting	0	0	0	0
Weapon Law Violations	10	7	6	1
Total Group A Offenses	2,259	709	548	84
Total Group A Offenses	2,239	709	340	04



Crump Police Department - 2008

2007 Population Estimate	1,450
Offense Overview	
Offense Total	178
Number Cleared	53
Percent Cleared	29.78 %
Group A Crimes per 100,000 population	12,275.9
Arrest Overview	
Total Arrests	109
Adult Arrests	103
Juvenile Arrests	6
Unknown Age	0
Arrests per 100,000 population	7,517.2
Average number offenses/incident	1.09

Domestic Violence Victims		
Offense	Reported	Cleared
Murder	0	0
Aggravated Assault	6	6
Simple Assault	3	3
Intimidation	0	0
Stalking	0	0
Forcible Rape	0	0
Forcible Sodomy	0	0
Sexual Assault W/Object	0	0
Forcible Fondling	0	0
Incest	0	0
Statutory Rape	0	0
Kidnaping/Abduction	0	0
Total	9	9

TIBRS Group B Arrests		
Offense	Adult	Juvenile
Bad Checks	0	0
Curfew/Vagrancy	0	0
Disorderly Conduct	2	0
DUI	26	0
Drunkenness	12	0
Family-Non Violent	0	0
Liquor Law Violations	4	1
Peeping Tom	0	0
Runaway	0	4
Trespass	0	0
All Other Offenses	10	1
Total Group B	54	6

	Offenses		Arrests	
TIBRS Group A Offenses	Reported	Cleared	Adult	Juvenile
Crimes Against Persons				
Murder	0	0	0	0
Negligent Manslaughter	0	0	0	0
Kidnaping/Abduction	1	1	1	0
Forcible Rape	0	0	0	0
Forcible Sodomy	0	0	0	0
Sexual Assault W/Object	0	0	0	0
Forcible Fondling	3	3	3	0
Incest	0	0	0	0
Statutory Rape	1	1	1	0
Aggravated Assault	17	10	10	0
Simple Assault	14	6	4	0
Intimidation	17	0	0	0
Stalking	1	0	0	0
Crimes Against Property				
Arson	0	0	0	0
Bribery	0	0	0	0
Burglary	24	1	1	0
Counterfeiting/Forgery	3	2	3	0
Destruction/Damage/Vandalism	20	2	1	0
Embezzlement Control of the control	3	0	0	0
Extortion/Blackmail	0	0	0	0
Fraud - False Pretenses	1	1	0	0
Fraud - Credit Card/ATM	1	0	0	0
Fraud - Impersonation	1	0	0	0
Fraud - Welfare	0	0	0	0
Fraud - Wire	0	0	0	0
Motor Vehicle Theft	0	0	0	0
Robbery	1	0	0	0
Stolen Property Offenses	0	0	0	0
Theft - Pocket-picking	0	0	0	0
Theft - Purse Snatching	0	0	0	0
Theft - Shoplifting	3	2	2	0
Theft From Building	12	1	1	0
Theft From Coin Machine	0	0	0	0
Theft From Motor Vehicle	7	0	0	0
Theft of Motor Vehicle Parts	2	0	0	0
Theft - All Other Larceny	31	8	8	0
Crimes Against Society				
Drug/Narcotic Violations	8	8	8	0
Drug/Narcotic Equipment Violations	5	5	4	0
Gambling - Betting/Wagering	0	0	0	0
Gambling - Operating/Promoting	0	0	0	0
Gambling - Equipment Violations	0	0	0	0
Gambling - Sports Tampering	0	0	0	0
Pornography/Obscene Material	0	0	0	0
Prostitution	0	0	0	0
Prostitution Assisting/Promoting	0	0	0	0
Weapon Law Violations	2	2	2	0
Total Group A Offenses	178	53	49	0



Cumberland City Police Department - 2008

2007 Population Estimate	326
Offense Overview	
Offense Total	43
Number Cleared	14
Percent Cleared	32.56 %
Group A Crimes per 100,000 population	13,190.2
Arrest Overview	
Total Arrests	22
Adult Arrests	20
Juvenile Arrests	2
Unknown Age	0
Arrests per 100,000 population	6,748.5
Average number offenses/incident	1.23

Domestic Violence Victims		
Offense	Reported	Cleared
Murder	0	0
Aggravated Assault	1	0
Simple Assault	4	4
Intimidation	1	0
Stalking	0	0
Forcible Rape	0	0
Forcible Sodomy	0	0
Sexual Assault W/Object	0	0
Forcible Fondling	0	0
Incest	0	0
Statutory Rape	0	0
Kidnaping/Abduction	0	0
Total	6	4

TIBRS Group B Arrests		
Offense	Adult	Juvenile
Bad Checks	0	0
Curfew/Vagrancy	0	0
Disorderly Conduct	1	0
DUI	4	0
Drunkenness	3	0
Family-Non Violent	0	0
Liquor Law Violations	0	0
Peeping Tom	0	0
Runaway	0	0
Trespass	1	0
All Other Offenses	0	0
Total Group B	9	0

	Offenses		Arrests	
TIBRS Group A Offenses	Reported	Cleared	Adult	Juvenile
Crimes Against Persons				
Murder	0	0	0	0
Negligent Manslaughter	0	0	0	C
Kidnaping/Abduction	0	0	0	C
Forcible Rape	0	0	0	C
Forcible Sodomy	0	0	0	o
Sexual Assault W/Object	0	0	0	C
Forcible Fondling	0	0	0	c
Incest	0	0	0	c
Statutory Rape	0	0	0	c
Aggravated Assault	12	4	2	c
Simple Assault	5	4	4	c
Intimidation	3	0	0	c
Stalking	0	0	0	o
Crimes Against Property				
Arson	0	0	0	C
Bribery	0	0	0	C
Burglary	5	1	0	2
Counterfeiting/Forgery		0	0	
Destruction/Damage/Vandalism	5	0	0	
Embezzlement		0	0	
Extortion/Blackmail		0	0	
Fraud - False Pretenses		0	0	
Fraud - Credit Card/ATM		0	0	
Fraud - Impersonation		0	0	
Fraud - Welfare		0	0	
Fraud - Wire		0	0	
Motor Vehicle Theft		0	0	
Robbery		0	0	
Stolen Property Offenses		0	0	
Theft - Pocket-picking		0	0	
Theft - Purse Snatching		0	0	
Theft - Shoplifting		0	0	
Theft From Building		0	0	
Theft From Coin Machine		0	0	
Theft From Motor Vehicle		1	1	
Theft of Motor Vehicle Parts	2	0	0	
Theft - All Other Larceny	5	0	0	
Crimes Against Society	3	U	U	C
Drug/Narcotic Violations	1	1	1	C
~				
Drug/Narcotic Equipment Violations	3	3	3	
Gambling - Betting/Wagering	0	0	0	
Gambling - Operating/Promoting	0	0	0	
Gambling - Equipment Violations	0	0	0	0
Gambling - Sports Tampering	0	0	0	
Pornography/Obscene Material	0	0	0	
Prostitution	0	0	0	
Prostitution Assisting/Promoting	0	0	0	
Weapon Law Violations	0	0	0	C
Total Group A Offenses	43	14	11	2



Cumberland Gap Police Department - 2008

2007 Population Estimate	202
Offense Overview	
Offense Total	13
Number Cleared	0
Percent Cleared	0.00 %
Group A Crimes per 100,000 population	6,435.6
Arrest Overview	
Total Arrests	11
Adult Arrests	11
Juvenile Arrests	0
Unknown Age	0
Arrests per 100,000 population	5,445.5
Average number offenses/incident	1.18

Domestic Violence Victims		
Offense	Reported	Cleared
Murder	0	0
Aggravated Assault	0	0
Simple Assault	0	0
Intimidation	0	0
Stalking	0	0
Forcible Rape	0	0
Forcible Sodomy	0	0
Sexual Assault W/Object	0	0
Forcible Fondling	0	0
Incest	0	0
Statutory Rape	0	0
Kidnaping/Abduction	0	0
Total	0	0

TIBRS Group B Arrests		
Offense	Adult	Juvenile
Bad Checks	0	0
Curfew/Vagrancy	0	0
Disorderly Conduct	2	0
DUI	2	0
Drunkenness	2	0
Family-Non Violent	0	0
Liquor Law Violations	3	0
Peeping Tom	0	0
Runaway	0	0
Trespass	0	0
All Other Offenses	2	0
Total Group B	11	0

	Offenses		Arrests	
TIBRS Group A Offenses	Reported	Cleared	Adult	Juvenile
Crimes Against Persons				
Murder	0	0	0	0
Negligent Manslaughter	0	0	0	0
Kidnaping/Abduction	0	0	0	C
Forcible Rape	0	0	0	C
Forcible Sodomy	0	0	0	o
Sexual Assault W/Object	0	0	0	C
Forcible Fondling	0	0	0	c
Incest	0	0	0	c
Statutory Rape	0	0	0	c
Aggravated Assault	0	0	0	c
Simple Assault	0	0	0	c
Intimidation	2	0	0	c
Stalking	0	0	0	o
Crimes Against Property				
Arson	0	0	0	C
Bribery	0	0	0	o
Burglary	2	0	0	l c
Counterfeiting/Forgery	0	0	0	0
Destruction/Damage/Vandalism	4	0	0	
Embezzlement	0	0	0	C
Extortion/Blackmail	0	0	0	0
Fraud - False Pretenses	0	0	0	0
Fraud - Credit Card/ATM	0	0	0	0
Fraud - Impersonation	0	0	0	0
Fraud - Welfare	0	0	0	0
 Fraud - Wire	0	0	0	o c
Motor Vehicle Theft	1	0	0	0
Robbery	0	0	0	
Stolen Property Offenses	0	0	0	
Theft - Pocket-picking	0	0	0	C
Theft - Purse Snatching	0	0	0	0
Theft - Shoplifting	0	0	0	
Theft From Building	0	0	0	C
Theft From Coin Machine	0	0	0	0
Theft From Motor Vehicle	1	0	0	
Theft of Motor Vehicle Parts	0	0	0	0
Theft - All Other Larceny	3	0	0	
Crimes Against Society	Ü	Ü		
Drug/Narcotic Violations	0	0	0	C
Drug/Narcotic Equipment Violations	0	0	0	
Gambling - Betting/Wagering	0	0	0	
Gambling - Detaing/Wagering Gambling - Operating/Promoting	0	0	0	
Gambling - Equipment Violations	0	0	0	
Gambling - Sports Tampering	0	0	0	
Pornography/Obscene Material	0	0	0	
Prostitution	0	0	0	
Prostitution Assisting/Promoting	0	0	0	
Weapon Law Violations	0	0	0	
				0
Total Group A Offenses	13	0	0	



Dandridge Police Department - 2008

2007 Population Estimate	2,557
Offense Overview	
Offense Total	274
Number Cleared	103
Percent Cleared	37.59 %
Group A Crimes per 100,000 population	10,715.7
Arrest Overview	
Total Arrests	121
Adult Arrests	118
Juvenile Arrests	3
Unknown Age	0
Arrests per 100,000 population	4,732.1
Average number offenses/incident	1.06

Domestic Violence Victims		
Offense	Reported	Cleared
Murder	0	0
Aggravated Assault	1	1
Simple Assault	12	11
Intimidation	3	2
Stalking	0	0
Forcible Rape	0	0
Forcible Sodomy	0	0
Sexual Assault W/Object	0	0
Forcible Fondling	0	0
Incest	0	0
Statutory Rape	0	0
Kidnaping/Abduction	0	0
Total	16	14

TIBRS Group B Arrests		
Offense	Adult	Juvenile
Bad Checks	0	0
Curfew/Vagrancy	0	0
Disorderly Conduct	0	0
DUI	22	0
Drunkenness	0	0
Family-Non Violent	0	0
Liquor Law Violations	1	0
Peeping Tom	0	0
Runaway	0	0
Trespass	0	0
All Other Offenses	1	0
Total Group B	24	0

	Offenses		Arrests	
TIBRS Group A Offenses	Reported	Cleared	Adult	Juvenile
Crimes Against Persons				
Murder	0	0	0	0
Negligent Manslaughter	0	0	0	0
Kidnaping/Abduction	0	0	0	0
Forcible Rape	1	1	1	0
Forcible Sodomy	0	0	0	0
Sexual Assault W/Object	0	0	0	0
Forcible Fondling	1	0	0	0
Incest	0	0	0	0
Statutory Rape	0	0	0	0
Aggravated Assault	6	1	1	0
Simple Assault	33	20	19	0
Intimidation	16	3	1	0
Stalking	0	0	0	0
Crimes Against Property				
Arson	0	0	0	0
Bribery	0	0	0	0
Burglary	13	3	5	0
Counterfeiting/Forgery	4	2	2	0
Destruction/Damage/Vandalism	34	3	1	1
Embezzlement			·	
Extortion/Blackmail	0	0	0	0
Fraud - False Pretenses	0	5	0	
Fraud - Faise Pretenses Fraud - Credit Card/ATM	9	2	7	0
	6	1	2	0
Fraud - Impersonation Fraud - Welfare	4	0	1	0
	0		0	0
Fraud - Wire	1	0	0	0
Motor Vehicle Theft	9	0	0	0
Robbery	2	1	1	0
Stolen Property Offenses	0	0	0	0
Theft - Pocket-picking	0	0	0	0
Theft - Purse Snatching	· '	0	0	0
Theft - Shoplifting	2	1	1	0
Theft From Building	45	13	11	1
Theft From Coin Machine	5	4	5	0
Theft From Motor Vehicle	14	3	0	0
Theft of Motor Vehicle Parts	7	0	0	0
Theft - All Other Larceny	23	4	4	0
Crimes Against Society				
Drug/Narcotic Violations	28	26	26	1
Drug/Narcotic Equipment Violations	8	8	4	0
Gambling - Betting/Wagering	0	0	0	0
Gambling - Operating/Promoting	0	0	0	0
Gambling - Equipment Violations	0	0	0	0
Gambling - Sports Tampering	0	0	0	0
Pornography/Obscene Material	0	0	0	0
Prostitution	1	1	1	0
Prostitution Assisting/Promoting	0	0	0	0
Weapon Law Violations	1	1	1	0
Total Group A Offenses	274	103	94	3



Dayton Police Department - 2008

723
364
.35 %
857.5
709
653
56
0
647.2
1.11

Domestic Violence Victims		
Offense	Reported	Cleared
Murder	0	0
Aggravated Assault	3	2
Simple Assault	40	40
Intimidation	7	7
Stalking	0	0
Forcible Rape	0	0
Forcible Sodomy	0	0
Sexual Assault W/Object	0	0
Forcible Fondling	0	0
Incest	0	0
Statutory Rape	1	1
Kidnaping/Abduction	0	0
Total	51	50

TIBRS Group B Arrests		
Offense	Adult	Juvenile
Bad Checks	0	0
Curfew/Vagrancy	0	0
Disorderly Conduct	30	9
DUI	74	2
Drunkenness	173	1
Family-Non Violent	1	0
Liquor Law Violations	65	8
Peeping Tom	0	0
Runaway	0	3
Trespass	8	0
All Other Offenses	21	5
Total Group B	372	28

	Offenses		Offenses Arrests		ests
TIBRS Group A Offenses	Reported	Cleared	Adult	Juvenile	
Crimes Against Persons					
Murder	1	1	1	0	
Negligent Manslaughter	0	0	0	0	
Kidnaping/Abduction	0	0	0	0	
Forcible Rape	1	0	0	0	
Forcible Sodomy	0	0	0	0	
Sexual Assault W/Object	0	0	0	0	
Forcible Fondling	1	1	1	0	
Incest	0	0	0	0	
Statutory Rape	3	2	2	0	
Aggravated Assault	18	13	11	0	
Simple Assault	81	77	58	10	
Intimidation	15	15	16	0	
Stalking	1	1	1	0	
Crimes Against Property					
Arson	2	1	1	0	
Bribery	0	0	0	0	
Burglary	76	24	19	0	
Counterfeiting/Forgery	9	5	3	0	
Destruction/Damage/Vandalism	93	19	8	4	
Embezzlement	3	1	1	0	
Extortion/Blackmail	0	0	0	0	
Fraud - False Pretenses	14	6	5	0	
Fraud - Credit Card/ATM	11	5	3	0	
Fraud - Impersonation	4	2	1	0	
Fraud - Welfare	0	0	0	0	
Fraud - Wire	1	0	0	0	
Motor Vehicle Theft	13	4	3	1	
Robbery	3	2	3	1	
Stolen Property Offenses	0	0	0	0	
Theft - Pocket-picking	2	0	0	0	
Theft - Purse Snatching	0	0	0	0	
Theft - Shoplifting	53	43	48	2	
Theft From Building	39	8	5	1	
Theft From Coin Machine	9	0	0	0	
Theft From Motor Vehicle	49	10	4	0	
Theft of Motor Vehicle Parts	26	2	3	0	
Theft - All Other Larceny	85	13	8	5	
Crimes Against Society					
Drug/Narcotic Violations	66	65	55	3	
Drug/Narcotic Equipment Violations	27	27	6	0	
Gambling - Betting/Wagering	0	0	0	0	
Gambling - Operating/Promoting	0	0	0	0	
Gambling - Equipment Violations	0	0	0	0	
Gambling - Sports Tampering	0	0	0	0	
Pornography/Obscene Material	0	0	0	0	
Prostitution	0	0	0	0	
Prostitution Assisting/Promoting	0	0	0	0	
Weapon Law Violations	17	17	15	1	
Total Group A Offenses	723	364	281	28	



Decatur Police Department - 2008

2007 Population Estimate	1,456
Offense Overview	
Offense Total	130
Number Cleared	54
Percent Cleared	41.54 %
Group A Crimes per 100,000 population	8,928.6
Arrest Overview	
Total Arrests	84
Adult Arrests	82
Juvenile Arrests	2
Unknown Age	0
Arrests per 100,000 population	5,769.2
Average number offenses/incident	1.10

Domestic Violence Victims		
Offense	Reported	Cleared
Murder	0	0
Aggravated Assault	0	0
Simple Assault	17	13
Intimidation	0	0
Stalking	0	0
Forcible Rape	0	0
Forcible Sodomy	0	0
Sexual Assault W/Object	0	0
Forcible Fondling	0	0
Incest	0	0
Statutory Rape	0	0
Kidnaping/Abduction	0	0
Total	17	13

TIBRS Group B Arrests		
Offense	Adult	Juvenile
Bad Checks	0	0
Curfew/Vagrancy	0	0
Disorderly Conduct	4	0
DUI	21	0
Drunkenness	13	0
Family-Non Violent	0	0
Liquor Law Violations	0	0
Peeping Tom	0	0
Runaway	0	0
Trespass	0	0
All Other Offenses	0	0
Total Group B	38	0

	Offenses		Arre	ests
TIBRS Group A Offenses	Reported	Cleared	Adult	Juvenile
Crimes Against Persons				
Murder	0	0	0	0
Negligent Manslaughter	0	0	0	0
Kidnaping/Abduction	0	0	0	0
Forcible Rape	0	0	0	0
Forcible Sodomy	0	0	0	0
Sexual Assault W/Object	0	0	0	0
Forcible Fondling	0	0	0	0
Incest		0	0	0
Statutory Rape	0	0	0	0
Aggravated Assault	2	2	2	0
Simple Assault	23	13	12	0
Intimidation	2	1	1	0
Stalking		0	0	0
Crimes Against Property	Ü	G	Ü	Ü
Arson	0	0	0	0
Bribery		0	0	0
Burglary	13	0	0	
Counterfeiting/Forgery	0	0	1	0
	14	0	0	0
Destruction/Damage/Vandalism Embezzlement	0			
Extortion/Blackmail		0	0	0
Fraud - False Pretenses				
Fraud - Paise Freterises		0	0	0
Fraud - Impersonation	1	1	0	0
Fraud - Impersonation Fraud - Welfare	0	0	0	0
Fraud - Wire	Ī			
Motor Vehicle Theft	0	0	0	0
	2	1	1	0
Robbery	0	0	0	0
Stolen Property Offenses	0	0	0	0
Theft - Pocket-picking	0	0	0	0
Theft - Purse Snatching	10	10	11	0
Theft - Shoplifting	13	12	11	1
Theft From Building	15	0	0	0
Theft From Coin Machine	0	0	0	0
Theft From Motor Vehicle	9	0	0	0
Theft of Motor Vehicle Parts	4	1	1	0
Theft - All Other Larceny	11	2	1	0
Crimes Against Society				
Drug/Narcotic Violations	13	13	12	1
Drug/Narcotic Equipment Violations	8	8	2	0
Gambling - Betting/Wagering	0	0	0	0
Gambling - Operating/Promoting	0	0	0	0
Gambling - Equipment Violations	0	0	0	0
Gambling - Sports Tampering	0	0	0	0
Pornography/Obscene Material	0	0	0	0
Prostitution	0	0	0	0
Prostitution Assisting/Promoting	0	0	0	0
Weapon Law Violations	0	0	0	0
Total Group A Offenses	130	54	44	2



Decaturville Police Department - 2008

2007 Population Estimate	826
Offense Overview	
Offense Total	5
Number Cleared	1
Percent Cleared	20.00 %
Group A Crimes per 100,000 population	605.3
Arrest Overview	
Total Arrests	1
Adult Arrests	1
Juvenile Arrests	0
Unknown Age	0
Arrests per 100,000 population	121.1
Average number offenses/incident	1.00

Domestic Violence Victims		
Offense	Reported	Cleared
Murder	0	0
Aggravated Assault	0	0
Simple Assault	1	1
Intimidation	0	0
Stalking	0	0
Forcible Rape	0	0
Forcible Sodomy	0	0
Sexual Assault W/Object	0	0
Forcible Fondling	0	0
Incest	0	0
Statutory Rape	0	0
Kidnaping/Abduction	0	0
Total	1	1

TIBRS Group B Arrests		
Offense	Adult	Juvenile
Bad Checks	0	0
Curfew/Vagrancy	0	0
Disorderly Conduct	0	0
DUI	0	0
Drunkenness	0	0
Family-Non Violent	0	0
Liquor Law Violations	0	0
Peeping Tom	0	0
Runaway	0	0
Trespass	0	0
All Other Offenses	0	0
Total Group B	0	0

	Offenses		Offenses Arrests	
TIBRS Group A Offenses	Reported	Cleared	Adult	Juvenile
Crimes Against Persons				
Murder	0	0	0	0
Negligent Manslaughter	0	0	0	0
Kidnaping/Abduction	0	0	0	0
Forcible Rape	0	0	0	0
Forcible Sodomy	0	0	0	0
Sexual Assault W/Object	0	0	0	0
Forcible Fondling	0	0	0	0
Incest	0	0	0	0
Statutory Rape	0	0	0	0
Aggravated Assault	0	0	0	0
Simple Assault		1	1	0
Intimidation	0	0	0	0
		0	0	0
Stalking Crimes Against Property	0	U	0	0
Arson	0	0	0	0
				_
Bribery	0	0	0	0
Burglary	3	0	0	0
Counterfeiting/Forgery	0	0	0	0
Destruction/Damage/Vandalism	1	0	0	0
Embezzlement	0	0	0	0
Extortion/Blackmail	0	0	0	0
Fraud - False Pretenses	0	0	0	0
Fraud - Credit Card/ATM	0	0	0	0
Fraud - Impersonation	0	0	0	0
Fraud - Welfare	0	0	0	0
Fraud - Wire	0	0	0	0
Motor Vehicle Theft	0	0	0	0
Robbery	0	0	0	0
Stolen Property Offenses	0	0	0	0
Theft - Pocket-picking	0	0	0	0
Theft - Purse Snatching	0	0	0	0
Theft - Shoplifting	0	0	0	0
Theft From Building	0	0	0	0
Theft From Coin Machine	0	0	0	0
Theft From Motor Vehicle	0	0	0	0
Theft of Motor Vehicle Parts	0	0	0	0
Theft - All Other Larceny	0	0	0	0
Crimes Against Society				
Drug/Narcotic Violations	0	0	0	0
Drug/Narcotic Equipment Violations	0	0	0	0
Gambling - Betting/Wagering	0	0	0	0
Gambling - Operating/Promoting	0	0	0	0
Gambling - Equipment Violations	0	0	0	0
Gambling - Sports Tampering	0	0	0	0
Pornography/Obscene Material	0	0	0	0
Prostitution	0	0	0	0
Prostitution Assisting/Promoting		0	0	0
Weapon Law Violations	0	0	0	0
Total Group A Offenses	5	1	1	0
Total Orotop A Orichses		'	'	ı "



Low data 05-12/08. Please check www.tncrimeonline.com for updated data.

Decherd Police Department - 2008

2007 Population Estimate	2,147
Offense Overview	
Offense Total	160
Number Cleared	53
Percent Cleared	33.13 %
Group A Crimes per 100,000 population	7,452.3
Arrest Overview	
Total Arrests	84
Adult Arrests	80
Juvenile Arrests	4
Unknown Age	0
Arrests per 100,000 population	3,912.4
Average number offenses/incident	1.12

Domestic Violence Victims		
Offense	Reported	Cleared
Murder	0	0
Aggravated Assault	4	4
Simple Assault	18	12
Intimidation	2	0
Stalking	1	0
Forcible Rape	0	0
Forcible Sodomy	0	0
Sexual Assault W/Object	0	0
Forcible Fondling	0	0
Incest	0	0
Statutory Rape	0	0
Kidnaping/Abduction	0	0
Total	25	16

TIBRS Group B Arrests		
Offense	Adult	Juvenile
Bad Checks	0	0
Curfew/Vagrancy	0	0
Disorderly Conduct	2	1
DUI	21	0
Drunkenness	6	0
Family-Non Violent	0	0
Liquor Law Violations	5	1
Peeping Tom	0	0
Runaway	0	0
Trespass	0	0
All Other Offenses	1	0
Total Group B	35	2

	Offenses		Arrests	
TIBRS Group A Offenses	Reported	Cleared	Adult	Juvenile
Crimes Against Persons				
Murder	0	0	0	0
Negligent Manslaughter	0	0	0	0
Kidnaping/Abduction	0	0	0	0
Forcible Rape	0	0	0	0
Forcible Sodomy	0	0	0	0
Sexual Assault W/Object	0	0	0	0
Forcible Fondling	0	0	0	0
Incest	0	0	0	0
Statutory Rape	0	0	0	0
Aggravated Assault	10	7	5	0
Simple Assault	33	14	14	1
Intimidation	3	0	0	0
Stalking	4	0	0	0
Crimes Against Property				
Arson	0	0	0	0
Bribery	0	0	0	0
Burglary	12	1	1	0
Counterfeiting/Forgery	10	1	1	0
Destruction/Damage/Vandalism	9	0	0	0
Embezzlement	2	0	0	0
Extortion/Blackmail	0	0	0	0
Fraud - False Pretenses	1	0	0	0
Fraud - Credit Card/ATM	0	0	0	0
Fraud - Impersonation	2	1	1	0
Fraud - Welfare	0	0	0	0
Fraud - Wire	0	0	0	0
Motor Vehicle Theft	5	0	0	0
Robbery	0	0	0	0
Stolen Property Offenses	0	0	0	0
Theft - Pocket-picking	0	0	0	0
Theft - Purse Snatching	0	0	0	0
Theft - Shoplifting	3	2	4	0
Theft From Building	10	1	1	0
Theft From Coin Machine	4	0	0	0
Theft From Motor Vehicle	7	0	0	0
Theft of Motor Vehicle Parts	2	0	0	0
Theft - All Other Larceny	18	1	1	0
Crimes Against Society				
Drug/Narcotic Violations	17	17	17	1
Drug/Narcotic Equipment Violations	8	8	0	0
Gambling - Betting/Wagering	0	0	0	0
Gambling - Operating/Promoting	0	0	0	0
Gambling - Equipment Violations	0	0	0	0
Gambling - Sports Tampering	0	0	0	0
Pornography/Obscene Material	0	0	0	0
Prostitution	0	0	0	0
Prostitution Assisting/Promoting	0	0	0	0
Weapon Law Violations	0	0	0	0
Total Group A Offenses	160	53	45	



Dickson Police Department - 2008

2007 Population Estimate	13,740
Offense Overview	
Offense Total	2,200
Number Cleared	1,315
Percent Cleared	59.77 %
Group A Crimes per 100,000 population	16,011.6
Arrest Overview	
Total Arrests	1,709
Adult Arrests	1,537
Juvenile Arrests	172
Unknown Age	0
Arrests per 100,000 population	12,438.1
Average number offenses/incident	1.11

Domestic Violence Victims		
Offense	Reported	Cleared
Murder	0	0
Aggravated Assault	30	26
Simple Assault	230	216
Intimidation	144	132
Stalking	6	6
Forcible Rape	0	0
Forcible Sodomy	0	0
Sexual Assault W/Object	0	0
Forcible Fondling	3	0
Incest	0	0
Statutory Rape	5	5
Kidnaping/Abduction	2	2
Total	420	387

TIBRS Group B Arrests		
Offense	Adult	Juvenile
Bad Checks	1	0
Curfew/Vagrancy	0	27
Disorderly Conduct	11	7
DUI	117	1
Drunkenness	51	5
Family-Non Violent	7	0
Liquor Law Violations	24	12
Peeping Tom	0	0
Runaway	0	10
Trespass	18	3
All Other Offenses	674	20
Total Group B	903	85

	Offenses		Arrests	
TIBRS Group A Offenses	Reported	Cleared	Adult	Juvenile
Crimes Against Persons				
Murder	0	0	0	0
Negligent Manslaughter	0	0	0	0
Kidnaping/Abduction	3	3	2	0
Forcible Rape	4	3	2	0
Forcible Sodomy	0	0	0	0
Sexual Assault W/Object	3	1	1	0
Forcible Fondling	10	3	1	1
Incest	0	0	0	0
Statutory Rape	12	10	6	0
Aggravated Assault	81	62	38	3
Simple Assault	372	328	143	13
Intimidation	271	217	38	0
Stalking	8	8	1	0
Crimes Against Property				
Arson	2	0	0	0
Bribery	0	0	0	0
Burglary	85	17	11	1
Counterfeiting/Forgery	46	21	9	0
Destruction/Damage/Vandalism	273	94	25	4
Embezzlement	273	25	13	1
Extortion/Blackmail	0	0	0	0
Fraud - False Pretenses	52	32	15	0
Fraud - Credit Card/ATM	29	8	2	0
Fraud - Impersonation	34	17	9	2
Fraud - Welfare	0	0	0	0
Fraud - Wire	4	0	0	0
Motor Vehicle Theft	42	25	14	1
Robbery	11	8	9	0
Stolen Property Offenses	2	2	0	0
Theft - Pocket-picking	1	0	3	0
Theft - Purse Snatching	2	1	1	0
Theft - Shoplifting	225	206	175	49
Theft From Building	95	31	173	0
Theft From Coin Machine	18	0	0	0
Theft From Motor Vehicle	110	16	7	1
Theft of Motor Vehicle Parts	96	5	4	0
Theft - All Other Larceny	163	63	18	2
Crimes Against Society	100	00	10	_
Drug/Narcotic Violations	80	73	64	4
Drug/Narcotic Equipment Violations	28	28	8	5
Gambling - Betting/Wagering	0	0	0	0
		0		0
Gambling - Operating/Promoting Gambling - Equipment Violations	0	0	0	0
		0		0
Gambling - Sports Tampering	0		0	
Pornography/Obscene Material	1	1	0	0
Prostitution	0	0	0	0
Prostitution Assisting/Promoting	0	0	0	0
Weapon Law Violations	2 200	7	3	0
Total Group A Offenses	2,200	1,315	634	87



Dover Police Department - 2008

2007 Population Estimate	1,575
Offense Overview	
Offense Total	87
Number Cleared	54
Percent Cleared	62.07 %
Group A Crimes per 100,000 population	5,523.8
Arrest Overview	
Total Arrests	62
Adult Arrests	58
Juvenile Arrests	4
Unknown Age	0
Arrests per 100,000 population	3,936.5
Average number offenses/incident	1.26

Domestic Violence Victims		
Offense	Reported	Cleared
Murder	0	0
Aggravated Assault	3	3
Simple Assault	11	9
Intimidation	5	5
Stalking	0	0
Forcible Rape	0	0
Forcible Sodomy	0	O
Sexual Assault W/Object	0	C
Forcible Fondling	0	C
Incest	0	0
Statutory Rape	0	C
Kidnaping/Abduction	0	C
Total	19	17

TIBRS Group B Arrests		
Offense	Adult	Juvenile
Bad Checks	0	0
Curfew/Vagrancy	0	0
Disorderly Conduct	0	0
DUI	13	0
Drunkenness	1	0
Family-Non Violent	0	0
Liquor Law Violations	5	0
Peeping Tom	0	0
Runaway	0	0
Trespass	0	0
All Other Offenses	5	0
Total Group B	24	0

	Offenses		Arrests	
TIBRS Group A Offenses	Reported	Cleared	Adult	Juvenile
Crimes Against Persons				
Murder	0	0	0	0
Negligent Manslaughter	0	0	0	0
Kidnaping/Abduction	0	0	0	0
Forcible Rape	0	0	0	0
Forcible Sodomy	o	0	0	0
Sexual Assault W/Object	0	0	0	0
Forcible Fondling	o	0	0	0
Incest	0	0	0	0
Statutory Rape	o	0	0	0
Aggravated Assault	4	3	2	0
Simple Assault	14	12	8	1
Intimidation	7	5	5	0
Stalking	0	0	0	0
Crimes Against Property				
Arson	0	0	0	0
Bribery	0	0	0	0
Burglary	2	0	0	0
Counterfeiting/Forgery	3	1	0	0
Destruction/Damage/Vandalism	2	0	0	0
Embezzlement	0	0	0	0
Extortion/Blackmail	0	0	0	0
Fraud - False Pretenses	3	1	0	0
Fraud - Credit Card/ATM	1	0	0	0
Fraud - Impersonation	0	0	0	0
Fraud - Welfare	0	0	0	0
Fraud - Wire	0	0	0	0
Motor Vehicle Theft	2	0	0	0
Robbery	0	0	0	0
Stolen Property Offenses	0	0	0	0
Theft - Pocket-picking	0	0	0	0
Theft - Purse Snatching	0	0	0	0
Theft - Shoplifting	2	2	2	0
Theft From Building	5	2	2	0
Theft From Coin Machine	0	0	0	0
Theft From Motor Vehicle	2	0	0	0
Theft of Motor Vehicle Parts	2	0	0	0
Theft - All Other Larceny	7	1	1	0
Crimes Against Society				
Drug/Narcotic Violations	18	16	13	3
Drug/Narcotic Equipment Violations	13	11	1	0
Gambling - Betting/Wagering	0	0	0	0
Gambling - Operating/Promoting		0	0	0
Gambling - Equipment Violations		0	0	0
Gambling - Sports Tampering		0	0	0
Pornography/Obscene Material		0	0	
Prostitution	0	0	0	0
Prostitution Assisting/Promoting	0	0	0	
Weapon Law Violations		0	0	0
Total Group A Offenses	87	54	34	4
Total Group A Orienses	87	54	34	_ 4



Dresden Police Department - 2008

2007 Population Estimate	2,631
Offense Overview	
Offense Total	210
Number Cleared	84
Percent Cleared	40.00 %
Group A Crimes per 100,000 population	7,981.8
Arrest Overview	
Total Arrests	195
Adult Arrests	186
Juvenile Arrests	9
Unknown Age	0
Arrests per 100,000 population	7,411.6
Average number offenses/incident	1.14

Domestic Violence Victims		
Offense	Reported	Cleared
Murder	0	0
Aggravated Assault	8	6
Simple Assault	23	16
Intimidation	7	1
Stalking	0	0
Forcible Rape	0	0
Forcible Sodomy	0	0
Sexual Assault W/Object	0	0
Forcible Fondling	0	0
Incest	0	0
Statutory Rape	0	0
Kidnaping/Abduction	2	2
Total	40	25

TIBRS Group B Arrests		
Offense	Adult	Juvenile
Bad Checks	0	0
Curfew/Vagrancy	0	0
Disorderly Conduct	12	3
DUI	52	0
Drunkenness	32	0
Family-Non Violent	1	0
Liquor Law Violations	9	0
Peeping Tom	0	0
Runaway	0	0
Trespass	2	0
All Other Offenses	8	0
Total Group B	116	3

	Offenses		Arrests	
TIBRS Group A Offenses	Reported	Cleared	Adult	Juvenile
Crimes Against Persons				
Murder	0	0	0	0
Negligent Manslaughter	0	0	0	0
Kidnaping/Abduction	2	2	0	0
Forcible Rape	0	0	0	0
Forcible Sodomy	0	0	0	0
Sexual Assault W/Object	0	0	0	0
Forcible Fondling	0	0	0	0
Incest	0	0	0	0
Statutory Rape	0	0	0	0
Aggravated Assault	13	9	9	0
Simple Assault	45	26	19	2
Intimidation	11	1	1	0
Stalking	0	0	0	0
Crimes Against Property		G	Ü	Ü
Arson	0	0	0	0
Bribery	0	0	0	0
,	14	3	3	0
Burglary		0		_
Counterfeiting/Forgery Destruction/Damage/Vandalism	30	2	0 1	0
Embezzlement		2	•	•
	2		2	0
Extortion/Blackmail	0	0	0	0
Fraud - False Pretenses	12	2	2	0
Fraud - Credit Card/ATM	0	0	0	0
Fraud - Impersonation	1	1	0	1
Fraud - Welfare	0	0	0	0
Fraud - Wire	0	0	0	0
Motor Vehicle Theft	0	0	0	0
Robbery	1	1	1	0
Stolen Property Offenses	0	0	0	0
Theft - Pocket-picking	0	0	0	0
Theft - Purse Snatching	0	0	0	0
Theft - Shoplifting	3	3	4	0
Theft From Building	16	2	3	0
Theft From Coin Machine	0	0	0	0
Theft From Motor Vehicle	8	0	0	0
Theft of Motor Vehicle Parts	2	1	0	0
Theft - All Other Larceny	21	1	0	0
Crimes Against Society				
Drug/Narcotic Violations	24	23	25	0
Drug/Narcotic Equipment Violations	3	3	0	0
Gambling - Betting/Wagering	0	0	0	0
Gambling - Operating/Promoting	0	0	0	0
Gambling - Equipment Violations	0	0	0	0
Gambling - Sports Tampering	0	0	0	0
Pornography/Obscene Material	0	0	0	0
Prostitution	0	0	0	0
Prostitution Assisting/Promoting	0	0	0	0
Weapon Law Violations	2	2	0	2
Total Group A Offenses	210	84	70	6



Dunlap Police Department - 2008

2007 Population Estimate	4,943
Offense Overview	
Offense Total	304
Number Cleared	126
Percent Cleared	41.45 %
Group A Crimes per 100,000 population	6,150.1
Arrest Overview	
Total Arrests	243
Adult Arrests	237
Juvenile Arrests	6
Unknown Age	0
Arrests per 100,000 population	4,916.0
Average number offenses/incident	1.06

Domestic Violence Victims		
Offense	Reported	Cleared
Murder	0	0
Aggravated Assault	6	6
Simple Assault	22	21
Intimidation	4	3
Stalking	1	0
Forcible Rape	0	0
Forcible Sodomy	0	0
Sexual Assault W/Object	0	0
Forcible Fondling	0	0
Incest	0	0
Statutory Rape	0	0
Kidnaping/Abduction	0	0
Total	33	30

TIBRS Group B Arrests		
Offense	Adult	Juvenile
Bad Checks	0	0
Curfew/Vagrancy	0	0
Disorderly Conduct	18	1
DUI	31	0
Drunkenness	53	2
Family-Non Violent	0	0
Liquor Law Violations	2	0
Peeping Tom	0	0
Runaway	0	0
Trespass	1	0
All Other Offenses	23	0
Total Group B	128	3

	Offenses		Offenses		Arrests	
TIBRS Group A Offenses	Reported	Cleared	Adult	Juvenile		
Crimes Against Persons						
Murder	0	0	0	0		
Negligent Manslaughter	0	0	0	0		
Kidnaping/Abduction	0	0	0	0		
Forcible Rape	3	1	0	1		
Forcible Sodomy	1	0	0	0		
Sexual Assault W/Object	0	0	0	0		
Forcible Fondling	2	2	2	0		
Incest	0	0	0	0		
Statutory Rape	0	0	0	0		
Aggravated Assault	17	11	8	0		
Simple Assault	48	38	27	1		
Intimidation	14	3	3	0		
Stalking	1	0	0	0		
Crimes Against Property						
Arson	2	2	3	0		
Bribery	0	0	0	0		
Burglary	15	5	5	0		
Counterfeiting/Forgery	6	2	2	0		
Destruction/Damage/Vandalism	39	0	0	0		
Embezzlement	0	0	0	0		
Extortion/Blackmail	0	0	0	0		
Fraud - False Pretenses	29	28	27	0		
Fraud - Faise Freienses	3	1	1	0		
	1	0				
Fraud - Impersonation Fraud - Welfare	0	0	0	0		
Fraud - Wire	0	0	0	0		
Motor Vehicle Theft	11	2	2			
Robbery		0		0		
l '	0		0	0		
Stolen Property Offenses Theft - Pocket-picking	8	1	0	1		
·	1	0	0	0		
Theft - Purse Snatching	6	2	1	0		
Theft - Shoplifting	3	7	1	0		
Theft From Building	29		10	0		
Theft From Coin Machine	1	0	0	0		
Theft From Motor Vehicle	19	1	1	0		
Theft of Motor Vehicle Parts	4	0	0	0		
Theft - All Other Larceny	25	4	4	0		
Crimes Against Society Drug/Narcotic Violations	10	8	8	^		
"	1	3		0		
Drug/Narcotic Equipment Violations	3		2	0		
Gambling - Betting/Wagering	0	0	0	0		
Gambling - Operating/Promoting	0	0	0	0		
Gambling - Equipment Violations	0	0	0	0		
Gambling - Sports Tampering	0	0	0	0		
Pornography/Obscene Material	0	0	0	0		
Prostitution	0	0	0	0		
Prostitution Assisting/Promoting	0	0	0	0		
Weapon Law Violations	3	3	2	0		
Total Group A Offenses	304	126	109	3		



Crime in Tennessee 2008 Low data 01-04/08. Please check www.tncrimeonline.com for updated data.

Dyer Police Department - 2008

2007 Population Estimate	2,398
Offense Overview	
Offense Total	55
Number Cleared	28
Percent Cleared	50.91 %
Group A Crimes per 100,000 population	2,293.6
Arrest Overview	
Total Arrests	31
Adult Arrests	28
Juvenile Arrests	3
Unknown Age	0
Arrests per 100,000 population	1,292.7
Average number offenses/incident	1.02

Domestic Violence Victims		
Offense	Reported	Cleared
Murder	0	0
Aggravated Assault	1	1
Simple Assault	1	1
Intimidation	0	0
Stalking	0	0
Forcible Rape	0	0
Forcible Sodomy	0	0
Sexual Assault W/Object	0	0
Forcible Fondling	0	0
Incest	0	0
Statutory Rape	0	0
Kidnaping/Abduction	0	0
Total	2	2

TIBRS Group B Arrests		
Offense	Adult	Juvenile
Bad Checks	0	0
Curfew/Vagrancy	0	0
Disorderly Conduct	0	1
DUI	6	0
Drunkenness	0	0
Family-Non Violent	0	1
Liquor Law Violations	0	1
Peeping Tom	0	0
Runaway	0	0
Trespass	0	0
All Other Offenses	0	0
Total Group B	6	3

	Offer	nses	Arre	Arrests	
TIBRS Group A Offenses	Reported	Cleared	Adult	Juvenile	
Crimes Against Persons	•				
Murder	0	0	0	0	
Negligent Manslaughter	0	0	0	0	
Kidnaping/Abduction	0	0	0	0	
Forcible Rape	0	0	0	0	
Forcible Sodomy	0	0	0	0	
Sexual Assault W/Object	0	0	0	0	
Forcible Fondling	0	0	0	0	
Incest	0	0	0		
	0	0	0	0	
Statutory Rape				0	
Aggravated Assault	2	2	2	0	
Simple Assault	10	6	2	0	
Intimidation	0	0	0	0	
Stalking	0	0	0	0	
Crimes Against Property					
Arson	0	0	0	0	
Bribery	0	0	0	0	
Burglary	9	4	5	0	
Counterfeiting/Forgery	0	0	0	0	
Destruction/Damage/Vandalism	9	3	2	0	
Embezzlement	4	4	4	0	
Extortion/Blackmail	0	0	0	0	
Fraud - False Pretenses	0	0	0	0	
Fraud - Credit Card/ATM	0	0	0	0	
Fraud - Impersonation	0	0	0	0	
Fraud - Welfare	0	0	0	0	
Fraud - Wire	0	0	0	0	
Motor Vehicle Theft	1	0	0	0	
Robbery	0	0	0	0	
Stolen Property Offenses	О	0	0	0	
Theft - Pocket-picking	0	0	0	0	
Theft - Purse Snatching	0	0	0	0	
Theft - Shoplifting	0	0	0	0	
Theft From Building	13	2	2	0	
Theft From Coin Machine	0	0	0	0	
Theft From Motor Vehicle	0	0	0	0	
Theft of Motor Vehicle Parts	0	0	0	0	
Theft - All Other Larceny	2	2	2	0	
Crimes Against Society					
Drug/Narcotic Violations	3	3	1	0	
Drug/Narcotic Equipment Violations	0	0	0	0	
Gambling - Betting/Wagering	0	0	0	0	
Gambling - Operating/Promoting	0	0	0	0	
Gambling - Equipment Violations	0	0	0	0	
Gambling - Sports Tampering	0	0	0	0	
Pornography/Obscene Material	0	0	0	0	
Prostitution	0	0	0	0	
Prostitution Assisting/Promoting	0	0	0	0	
Weapon Law Violations	2	2	2	0	
	55	28	22		
Total Group A Offenses	55	28	22	0	



Dyersburg Police Department - 2008

2007 Population Estimate	17,250
Offense Overview	
Offense Total	3,165
Number Cleared	1,124
Percent Cleared	35.51 %
Group A Crimes per 100,000 population	18,347.8
Arrest Overview	
Total Arrests	2,611
Adult Arrests	2,318
Juvenile Arrests	293
Unknown Age	0
Arrests per 100,000 population	15,136.2
Average number offenses/incident	1.10

Domestic Violence Victims		
Offense	Reported	Cleared
Murder	0	0
Aggravated Assault	51	44
Simple Assault	292	189
Intimidation	81	7
Stalking	5	0
Forcible Rape	4	0
Forcible Sodomy	0	0
Sexual Assault W/Object	0	0
Forcible Fondling	2	0
Incest	0	0
Statutory Rape	1	1
Kidnaping/Abduction	9	7
Total	445	248

TIBRS Group B Arrests		
Offense	Adult	Juvenile
Bad Checks	54	0
Curfew/Vagrancy	0	18
Disorderly Conduct	54	37
DUI	57	0
Drunkenness	118	4
Family-Non Violent	1	0
Liquor Law Violations	32	5
Peeping Tom	0	0
Runaway	0	66
Trespass	23	3
All Other Offenses	1,013	26
Total Group B	1,352	159

	Offer	ises	Arre	ests
TIBRS Group A Offenses	Reported	Cleared	Adult	Juvenile
Crimes Against Persons				
Murder	2	2	1	1
Negligent Manslaughter	0	0	0	0
Kidnaping/Abduction	9	7	3	1
Forcible Rape	13	1	1	0
Forcible Sodomy	1	0	0	0
Sexual Assault W/Object	0	0	0	0
Forcible Fondling	14	6	4	0
Incest	o	0	0	0
Statutory Rape	8	2	2	0
Aggravated Assault	109	78	73	1
Simple Assault	539	252	201	21
Intimidation	240	25	22	0
Stalking	10	0	0	0
Crimes Against Property	10	0	0	0
Arson	3	0	0	0
			0	0
Bribery	0	0	0 40	0 19
Burglary	322	45	_	
Counterfeiting/Forgery	49	21	17	0
Destruction/Damage/Vandalism	310	39	13	13
Embezzlement	11	4	4	0
Extortion/Blackmail	0	0	0	0
Fraud - False Pretenses	48	9	7	0
Fraud - Credit Card/ATM	31	8	7	0
Fraud - Impersonation	18	11	9	0
Fraud - Welfare	0	0	0	0
Fraud - Wire	0	0	0	0
Motor Vehicle Theft	71	15	14	0
Robbery	32	9	12	0
Stolen Property Offenses	0	0	0	0
Theft - Pocket-picking	0	0	0	0
Theft - Purse Snatching	3	0	0	0
Theft - Shoplifting	248	196	182	40
Theft From Building	122	15	12	0
Theft From Coin Machine	3	0	0	0
Theft From Motor Vehicle	143	14	14	9
Theft of Motor Vehicle Parts	61	4	5	1
Theft - All Other Larceny	375	65	66	4
Crimes Against Society				
Drug/Narcotic Violations	264	196	206	19
Drug/Narcotic Equipment Violations	84	81	36	2
Gambling - Betting/Wagering	0	0	0	0
Gambling - Operating/Promoting	0	0	0	0
Gambling - Equipment Violations	1	1	4	0
Gambling - Sports Tampering	0	0	0	0
Pornography/Obscene Material	0	0	0	0
Prostitution	3	3	3	0
Prostitution Assisting/Promoting	1	1	1	0
Weapon Law Violations	17	14	7	3
Total Group A Offenses	3,165	1,124	966	134



East Ridge Police Department - 2008

2007 Population Estimate	19,728
Offense Overview	
Offense Total	2,806
Number Cleared	728
Percent Cleared	25.94 %
Group A Crimes per 100,000 population	14,223.4
Arrest Overview	
Total Arrests	1,555
Adult Arrests	1,469
Juvenile Arrests	86
Unknown Age	0
Arrests per 100,000 population	7,882.2
Average number offenses/incident	1.15
	,

Domestic Violence Victims		
Offense	Reported	Cleared
Murder	0	0
Aggravated Assault	50	28
Simple Assault	234	116
Intimidation	26	6
Stalking	6	1
Forcible Rape	0	0
Forcible Sodomy	0	0
Sexual Assault W/Object	0	0
Forcible Fondling	1	0
Incest	0	0
Statutory Rape	0	o
Kidnaping/Abduction	4	3
Total	321	154

TIBRS Group B Arrests		
Offense	Adult	Juvenile
Bad Checks	98	0
Curfew/Vagrancy	0	8
Disorderly Conduct	18	6
DUI	96	0
Drunkenness	91	2
Family-Non Violent	0	0
Liquor Law Violations	24	4
Peeping Tom	0	0
Runaway	0	3
Trespass	11	0
All Other Offenses	634	10
Total Group B	972	33

	Offer	ises	Arre	ests
TIBRS Group A Offenses	Reported	Cleared	Adult	Juvenile
Crimes Against Persons				
Murder	1	1	1	0
Negligent Manslaughter	0	0	0	0
Kidnaping/Abduction	6	4	2	0
Forcible Rape	8	2	1	1
Forcible Sodomy	0	0	0	0
Sexual Assault W/Object	1	0	0	0
Forcible Fondling	16	7	1	0
Incest	0	0	0	0
Statutory Rape	2	2	1	0
Aggravated Assault	132	58	35	3
Simple Assault	376	156	102	14
Intimidation	96	15	5	1
Stalking	9	1	1	0
Crimes Against Property	Ü			,
Arson	5	2	1	0
Bribery	0	0	0	0
Burglary	362	25	19	3
Counterfeiting/Forgery	102	29	34	0
Destruction/Damage/Vandalism	246	29 26	6	3
Embezzlement	9		4	0
Extortion/Blackmail	0	4 0	0	0
Fraud - False Pretenses				
Fraud - Faise Pretenses Fraud - Credit Card/ATM	184 32	45 1	16 1	0
	34	14	9	_
Fraud - Impersonation Fraud - Welfare	0	0	0	0
Fraud - Wire			_	
Motor Vehicle Theft	3	0	0	0
	75	12	8	1
Robbery	33	10	7	1
Stolen Property Offenses	19	17	12	1
Theft - Pocket-picking	3	0	1	0
Theft - Purse Snatching	4	0	0	0
Theft - Shoplifting	171	74	67	14
Theft From Building	195	28	19	2
Theft From Coin Machine	11	3	4	0
Theft From Motor Vehicle	186	12	15	1
Theft of Motor Vehicle Parts	158	3	2	0
Theft - All Other Larceny	145	5	2	1
Crimes Against Society	4.40	4.0.=		
Drug/Narcotic Violations	110	105	94	7
Drug/Narcotic Equipment Violations	53	52	24	0
Gambling - Betting/Wagering	0	0	0	0
Gambling - Operating/Promoting	1	0	0	0
Gambling - Equipment Violations	1	0	0	0
Gambling - Sports Tampering	0	0	0	0
Pornography/Obscene Material	2	0	0	0
Prostitution	0	0	0	0
Prostitution Assisting/Promoting	0	0	0	0
Weapon Law Violations	15	15	3	0
Total Group A Offenses	2,806	728	497	53



Elkton Police Department - 2008

2007 Population Estimate	606
Offense Overview	
Offense Total	18
Number Cleared	6
Percent Cleared	33.33 %
Group A Crimes per 100,000 population	2,970.3
Arrest Overview	
Total Arrests	27
Adult Arrests	27
Juvenile Arrests	0
Unknown Age	0
Arrests per 100,000 population	4,455.4
Average number offenses/incident	1.00

Domestic Violence Victims		
Offense	Reported	Cleared
Murder	0	0
Aggravated Assault	1	1
Simple Assault	1	1
Intimidation	0	0
Stalking	0	0
Forcible Rape	0	0
Forcible Sodomy	0	0
Sexual Assault W/Object	0	0
Forcible Fondling	0	0
Incest	0	0
Statutory Rape	0	0
Kidnaping/Abduction	0	0
Total	2	2

TIBRS Group B Arrests		
Offense	Adult	Juvenile
Bad Checks	0	0
Curfew/Vagrancy	0	0
Disorderly Conduct	2	0
DUI	5	0
Drunkenness	10	0
Family-Non Violent	0	0
Liquor Law Violations	0	0
Peeping Tom	0	0
Runaway	0	0
Trespass	0	0
All Other Offenses	6	0
Total Group B	23	0

Reported Cleared Adult Juvenit
Murder 0 0 0 Negligent Manslaughter 0 0 0 Kidnaping/Abduction 0 0 0 Forcible Rape 0 0 0 Forcible Sodomy 0 0 0 Sexual Assault W/Object 0 0 0 Forcible Fondling 0 0 0 Incest 0 0 0 Statutory Rape 0 0 0 Aggravated Assault 1 1 1 Simple Assault 2 2 2 Intimidation 0 0 0 Stalking 0 0 0 Crimes Against Property 0 0 0 Arson 0 0 0 Bribery 0 0 0 Burglary 2 0 0 Counterfeiting/Forgery 0 0 0 Destruction/Damage/Vandalism 0 0
Negligent Manslaughter 0 0 0 Kidnaping/Abduction 0 0 0 Forcible Rape 0 0 0 Forcible Sodomy 0 0 0 Sexual Assault W/Object 0 0 0 Forcible Fondling 0 0 0 Incest 0 0 0 Statutory Rape 0 0 0 Aggravated Assault 1 1 1 Simple Assault 2 2 2 Intimidation 0 0 0 Stalking 0 0 0 Crimes Against Property 0 0 0 Arson 0 0 0 0 Bribery 0 0 0 0 Burglary 0 0 0 0 Counterfeiting/Forgery 0 0 0 0 Destruction/Damage/Vandalism 0 0 0
Kidnaping/Abduction 0 0 0 Forcible Rape 0 0 0 Forcible Sodomy 0 0 0 Sexual Assault W/Object 0 0 0 Forcible Fondling 0 0 0 Incest 0 0 0 Statutory Rape 0 0 0 Aggravated Assault 1 1 1 Simple Assault 2 2 2 Intimidation 0 0 0 Stalking 0 0 0 Crimes Against Property 0 0 Arson 0 0 0 Bribery 0 0 0 Burglary 0 0 0 Counterfeiting/Forgery 0 0 0 Destruction/Damage/Vandalism 0 0 0 Embezzlement 0 0 0 Extortion/Blackmail 0 0 0
Forcible Rape Forcible Sodomy Sexual Assault W/Object O O O O O O O O O O O O O O O O O O O
Forcible Sodomy
Sexual Assault W/Object 0 0 0 Forcible Fondling 0 0 0 Incest 0 0 0 Statutory Rape 0 0 0 Aggravated Assault 1 1 1 Simple Assault 2 2 2 Intimidation 0 0 0 Stalking 0 0 0 Crimes Against Property 0 0 0 Arson 0 0 0 0 Bribery 0 0 0 0 Burglary 2 0 0 0 Counterfeiting/Forgery 0 0 0 0 Destruction/Damage/Vandalism 0 0 0 0 Embezzlement 0 0 0 0 Extortion/Blackmail 0 0 0 0 Fraud - False Pretenses 0 0 0 Fraud - Gredit Card/ATM
Forcible Fondling 0
Incest
Statutory Rape 0 0 0 Aggravated Assault 1 1 1 1 Simple Assault 2 2 2 2 Intimidation 0 0 0 0 0 Stalking 0
Aggravated Assault 1 1 1 Simple Assault 2 2 2 Intimidation 0 0 0 Stalking 0 0 0 Crimes Against Property 0 0 0 Arson 0 0 0 Bribery 0 0 0 Burglary 2 0 0 Counterfeiting/Forgery 0 0 0 Destruction/Damage/Vandalism 0 0 0 Embezzlement 0 0 0 Extortion/Blackmail 0 0 0 Fraud - False Pretenses 0 0 0 Fraud - Credit Card/ATM 0 0 0 Fraud - Impersonation 0 0 0 Fraud - Welfare 0 0 0 Fraud - Wire 0 0 0 Motor Vehicle Theft 3 1 1 Robbery 1 0 0 Stolen Property Offenses 0 0 0
Simple Assault 2 2 2 Intimidation 0 0 0 Stalking 0 0 0 Crimes Against Property 0 0 0 Arson 0 0 0 Bribery 0 0 0 Burglary 2 0 0 Counterfeiting/Forgery 0 0 0 Destruction/Damage/Vandalism 0 0 0 Embezzlement 0 0 0 Extortion/Blackmail 0 0 0 Fraud - False Pretenses 0 0 0 Fraud - Credit Card/ATM 0 0 0 Fraud - Impersonation 0 0 0 Fraud - Welfare 0 0 0 Fraud - Wire 0 0 0 Motor Vehicle Theft 3 1 1 Robbery 1 0 0 Stolen Property Offenses 0
Intimidation
Stalking 0 0 0 Crimes Against Property Arson 0 0 0 Bribery 0 0 0 0 Burglary 2 0 0 0 Counterfeiting/Forgery 0 0 0 0 Destruction/Damage/Vandalism 0 0 0 0 Embezzlement 0 0 0 0 0 Extortion/Blackmail 0
Crimes Against Property Arson 0 0 0 Bribery 0 0 0 Burglary 2 0 0 Counterfeiting/Forgery 0 0 0 Destruction/Damage/Vandalism 0 0 0 Embezzlement 0 0 0 Extortion/Blackmail 0 0 0 Fraud - False Pretenses 0 0 0 Fraud - Credit Card/ATM 0 0 0 Fraud - Impersonation 0 0 0 Fraud - Welfare 0 0 0 Fraud - Wire 0 0 0 Motor Vehicle Theft 3 1 1 Robbery 1 0 0 Stolen Property Offenses 0 0 0 Theft - Pocket-picking 0 0 0 Theft - Purse Snatching 0 0 0
Arson 0 0 0 Bribery 0 0 0 Burglary 2 0 0 Counterfeiting/Forgery 0 0 0 Destruction/Damage/Vandalism 0 0 0 Embezzlement 0 0 0 Extortion/Blackmail 0 0 0 Fraud - False Pretenses 0 0 0 Fraud - Credit Card/ATM 0 0 0 Fraud - Impersonation 0 0 0 Fraud - Welfare 0 0 0 Fraud - Wire 0 0 0 Motor Vehicle Theft 3 1 1 Robbery 1 0 0 Stolen Property Offenses 0 0 0 Theft - Pocket-picking 0 0 0 Theft - Purse Snatching 0 0 0
Bribery 0 0 0 Burglary 2 0 0 Counterfeiting/Forgery 0 0 0 Destruction/Damage/Vandalism 0 0 0 Embezzlement 0 0 0 Extortion/Blackmail 0 0 0 Fraud - False Pretenses 0 0 0 Fraud - Credit Card/ATM 0 0 0 Fraud - Impersonation 0 0 0 Fraud - Welfare 0 0 0 Fraud - Wire 0 0 0 Motor Vehicle Theft 3 1 1 Robbery 1 0 0 Stolen Property Offenses 0 0 0 Theft - Pocket-picking 0 0 0 Theft - Purse Snatching 0 0 0
Bribery 0 0 0 Burglary 2 0 0 Counterfeiting/Forgery 0 0 0 Destruction/Damage/Vandalism 0 0 0 Embezzlement 0 0 0 Extortion/Blackmail 0 0 0 Fraud - False Pretenses 0 0 0 Fraud - Credit Card/ATM 0 0 0 Fraud - Impersonation 0 0 0 Fraud - Welfare 0 0 0 Fraud - Wire 0 0 0 Motor Vehicle Theft 3 1 1 Robbery 1 0 0 Stolen Property Offenses 0 0 0 Theft - Pocket-picking 0 0 0 Theft - Purse Snatching 0 0 0
Burglary 2 0 0 Counterfeiting/Forgery 0 0 0 Destruction/Damage/Vandalism 0 0 0 Embezzlement 0 0 0 Extortion/Blackmail 0 0 0 Fraud - False Pretenses 0 0 0 Fraud - Credit Card/ATM 0 0 0 Fraud - Impersonation 0 0 0 Fraud - Welfare 0 0 0 Fraud - Wire 0 0 0 Motor Vehicle Theft 3 1 1 Robbery 1 0 0 Stolen Property Offenses 0 0 0 Theft - Pocket-picking 0 0 0 Theft - Purse Snatching 0 0 0
Counterfeiting/Forgery 0 0 0 Destruction/Damage/Vandalism 0 0 0 Embezzlement 0 0 0 Extortion/Blackmail 0 0 0 Fraud - False Pretenses 0 0 0 Fraud - Credit Card/ATM 0 0 0 Fraud - Impersonation 0 0 0 Fraud - Welfare 0 0 0 Fraud - Wire 0 0 0 Motor Vehicle Theft 3 1 1 Robbery 1 0 0 Stolen Property Offenses 0 0 0 Theft - Pocket-picking 0 0 0 Theft - Purse Snatching 0 0 0
Destruction/Damage/Vandalism 0 0 0 Embezzlement 0 0 0 Extortion/Blackmail 0 0 0 Fraud - False Pretenses 0 0 0 Fraud - Credit Card/ATM 0 0 0 Fraud - Impersonation 0 0 0 Fraud - Welfare 0 0 0 Fraud - Wire 0 0 0 Motor Vehicle Theft 3 1 1 Robbery 1 0 0 Stolen Property Offenses 0 0 0 Theft - Pocket-picking 0 0 0 Theft - Purse Snatching 0 0 0
Embezzlement 0 0 0 Extortion/Blackmail 0 0 0 Fraud - False Pretenses 0 0 0 Fraud - Credit Card/ATM 0 0 0 Fraud - Impersonation 0 0 0 Fraud - Welfare 0 0 0 Fraud - Wire 0 0 0 Motor Vehicle Theft 3 1 1 Robbery 1 0 0 Stolen Property Offenses 0 0 0 Theft - Pocket-picking 0 0 0 Theft - Purse Snatching 0 0 0
Extortion/Blackmail 0 0 0 Fraud - False Pretenses 0 0 0 Fraud - Credit Card/ATM 0 0 0 Fraud - Impersonation 0 0 0 Fraud - Welfare 0 0 0 Fraud - Wire 0 0 0 Motor Vehicle Theft 3 1 1 Robbery 1 0 0 Stolen Property Offenses 0 0 0 Theft - Pocket-picking 0 0 0 Theft - Purse Snatching 0 0 0
Fraud - False Pretenses 0 0 0 Fraud - Credit Card/ATM 0 0 0 Fraud - Impersonation 0 0 0 Fraud - Welfare 0 0 0 Fraud - Wire 0 0 0 Motor Vehicle Theft 3 1 1 Robbery 1 0 0 Stolen Property Offenses 0 0 0 Theft - Pocket-picking 0 0 0 Theft - Purse Snatching 0 0 0
Fraud - Credit Card/ATM 0 0 0 Fraud - Impersonation 0 0 0 Fraud - Welfare 0 0 0 Fraud - Wire 0 0 0 Motor Vehicle Theft 3 1 1 Robbery 1 0 0 Stolen Property Offenses 0 0 0 Theft - Pocket-picking 0 0 0 Theft - Purse Snatching 0 0 0
Fraud - Impersonation 0 0 0 Fraud - Welfare 0 0 0 Fraud - Wire 0 0 0 Motor Vehicle Theft 3 1 1 Robbery 1 0 0 Stolen Property Offenses 0 0 0 Theft - Pocket-picking 0 0 0 Theft - Purse Snatching 0 0 0
Fraud - Welfare 0 0 0 Fraud - Wire 0 0 0 Motor Vehicle Theft 3 1 1 Robbery 1 0 0 Stolen Property Offenses 0 0 0 Theft - Pocket-picking 0 0 0 Theft - Purse Snatching 0 0 0
Fraud - Wire 0 0 0 Motor Vehicle Theft 3 1 1 Robbery 1 0 0 Stolen Property Offenses 0 0 0 Theft - Pocket-picking 0 0 0 Theft - Purse Snatching 0 0 0
Motor Vehicle Theft 3 1 1 Robbery 1 0 0 Stolen Property Offenses 0 0 0 Theft - Pocket-picking 0 0 0 Theft - Purse Snatching 0 0 0
Robbery 1 0 0 Stolen Property Offenses 0 0 0 Theft - Pocket-picking 0 0 0 Theft - Purse Snatching 0 0 0
Stolen Property Offenses 0 0 0 Theft - Pocket-picking 0 0 0 Theft - Purse Snatching 0 0 0
Theft - Pocket-picking 0 0 0 Theft - Purse Snatching 0 0 0
Theft - Purse Snatching 0 0 0
1 1 1 1
Theft - Shoplifting 1 0 0
Theft From Building 0 0 0
Theft From Coin Machine 0 0
Theft From Motor Vehicle 3 0
Theft of Motor Vehicle Parts 0 0 0
Theft - All Other Larceny 3 0
Crimes Against Society
Drug/Narcotic Violations 1 1 0
Drug/Narcotic Equipment Violations 1 1 0
Gambling - Betting/Wagering 0 0 0
Gambling - Detailing/Wagering 0 0 0
Gambling - Equipment Violations 0 0 0
Gambling - Sports Tampering 0 0 0
Pornography/Obscene Material 0 0 0
Prostitution 0 0
Prostitution Assisting/Promoting 0 0 0
Weapon Law Violations 0 0 0
Total Group A Offenses 18 6 4



Elizabethton Police Department - 2008

2007 Population Estimate	13,925
Offense Overview	
Offense Total	1,690
Number Cleared	934
Percent Cleared	55.27 %
Group A Crimes per 100,000 population	12,136.4
Arrest Overview	
Total Arrests	1,037
Adult Arrests	890
Juvenile Arrests	147
Unknown Age	0
Arrests per 100,000 population	7,447.0
Average number offenses/incide	nt 1.18
Number Cleared Percent Cleared Group A Crimes per 100,000 population Arrest Overview Total Arrests Adult Arrests Juvenile Arrests Unknown Age Arrests per 100,000 population	95 55.27 12,136 1,03 89 14

Domestic Violence Victims		
Offense	Reported	Cleared
Murder	0	0
Aggravated Assault	26	23
Simple Assault	123	103
Intimidation	29	19
Stalking	1	1
Forcible Rape	1	0
Forcible Sodomy	0	0
Sexual Assault W/Object	0	0
Forcible Fondling	2	0
Incest	0	0
Statutory Rape	1	1
Kidnaping/Abduction	2	2
Total	185	149

TIBRS Group B Arrests		
Offense	Adult	Juvenile
Bad Checks	11	0
Curfew/Vagrancy	0	6
Disorderly Conduct	8	3
DUI	98	3
Drunkenness	71	1
Family-Non Violent	13	0
Liquor Law Violations	18	10
Peeping Tom	0	0
Runaway	0	7
Trespass	10	7
All Other Offenses	135	8
Total Group B	364	45

	Offenses		Arrests	
TIBRS Group A Offenses	Reported	Cleared	Adult	Juvenile
Crimes Against Persons				
Murder	0	0	0	0
Negligent Manslaughter	0	0	0	0
Kidnaping/Abduction	2	2	2	0
Forcible Rape	3	1	0	0
Forcible Sodomy	0	0	0	0
Sexual Assault W/Object	0	0	0	0
Forcible Fondling	9	4	2	0
Incest	0	0	0	0
Statutory Rape	2	2	1	0
Aggravated Assault	67	61	27	3
Simple Assault	229	183	89	16
Intimidation	148	82	20	2
Stalking	3	2	2	0
Crimes Against Property				
Arson	8	4	2	10
Bribery		0	0	0
Burglary	128	26	14	5
Counterfeiting/Forgery	60	35	21	0
Destruction/Damage/Vandalism	156	61	13	13
Embezzlement	150	11	7	0
Extortion/Blackmail	1	1	0	0
Fraud - False Pretenses	58	41	14	0
Fraud - Credit Card/ATM	31	18	10	1
Fraud - Impersonation	3	2	0	0
Fraud - Welfare		0	0	0
Fraud - Wire		0	0	0
Motor Vehicle Theft	35	18	9	3
Robbery	7	3	2	1
1 ′	'	3 1	1	0
Stolen Property Offenses		•	Ī	0
Theft - Pocket-picking	0	0	0	0
Theft - Purse Snatching Theft - Shoplifting	188	172	176	26
· •				
Theft From Building Theft From Coin Machine	76	29	10	2
Theft From Motor Vehicle	107	1 19	1 10	0 4
Theft of Motor Vehicle Parts				
Theft - All Other Larceny	53 182	5 39	2 23	0 5
Crimes Against Society	102	39	23	5
Drug/Narcotic Violations	60	58	53	8
"	60			
Drug/Narcotic Equipment Violations	43	42	9	2
Gambling - Betting/Wagering	0	0	0	0
Gambling - Operating/Promoting	0	0	0	0
Gambling - Equipment Violations	0	0	0	0
Gambling - Sports Tampering	0	0	0	0
Pornography/Obscene Material	1	1	1	0
Prostitution	0	0	0	0
Prostitution Assisting/Promoting	0	0	0	0
Weapon Law Violations	11	10	5	1
Total Group A Offenses	1,690	934	526	102



Englewood Police Department - 2008

2007 Population Estimate	1,724
Offense Overview	
Offense Total	169
Number Cleared	79
Percent Cleared	46.75 %
Group A Crimes per 100,000 population	9,802.8
Arrest Overview	
Total Arrests	110
Adult Arrests	110
Juvenile Arrests	0
Unknown Age	0
Arrests per 100,000 population	6,380.5
Average number offenses/incident	1.30

Domestic Violence Victims		
Offense	Reported	Cleared
Murder	0	0
Aggravated Assault	2	2
Simple Assault	8	7
Intimidation	4	1
Stalking	0	0
Forcible Rape	0	0
Forcible Sodomy	0	0
Sexual Assault W/Object	0	0
Forcible Fondling	0	0
Incest	0	0
Statutory Rape	0	0
Kidnaping/Abduction	0	0
Total	14	10

TIBRS Group B Arrests		
Offense	Adult	Juvenile
Bad Checks	0	0
Curfew/Vagrancy	0	0
Disorderly Conduct	0	0
DUI	29	0
Drunkenness	11	0
Family-Non Violent	0	0
Liquor Law Violations	0	0
Peeping Tom	0	0
Runaway	0	0
Trespass	0	0
All Other Offenses	13	0
Total Group B	53	0

	Offenses		Arrests	
TIBRS Group A Offenses	Reported	Cleared	Adult	Juvenile
Crimes Against Persons				
Murder	0	0	0	0
Negligent Manslaughter	0	0	0	0
Kidnaping/Abduction	0	0	0	0
Forcible Rape	0	0	0	0
Forcible Sodomy	0	0	0	0
Sexual Assault W/Object	0	0	0	0
Forcible Fondling	0	0	0	0
Incest	0	0	0	0
Statutory Rape	0	0	0	0
Aggravated Assault	6	3	2	0
Simple Assault	24	10	10	0
Intimidation	13	1	1	0
Stalking	0	0	0	0
Crimes Against Property				
Arson	0	0	0	0
Bribery	0	0	0	0
Burglary	10	0	0	0
Counterfeiting/Forgery	1	1	1	0
Destruction/Damage/Vandalism	14	1	1	0
Embezzlement	0	0	0	0
Extortion/Blackmail	0	0	0	
Fraud - False Pretenses	0	0	0	0
Fraud - Credit Card/ATM	1	0	0	
Fraud - Impersonation	0	0	0	
Fraud - Welfare	0	0	0	
Fraud - Wire	0	0	0	0
Motor Vehicle Theft	5	2	2	
Robbery	0	0	0	
1 '		_	_	1
Stolen Property Offenses	0	0	0	0
Theft - Pocket-picking Theft - Purse Snatching	0	0	0	0
	0	1	1	0
Theft - Shoplifting	1			0
Theft From Building Theft From Coin Machine	5	0	0	0
Theft From Motor Vehicle	0	0	0	0
	0	0	0	0
Theft All Other Lerenny	5 23	1 0	0	0
Theft - All Other Larceny Crimes Against Society	23	U	0	0
	24	22	20	0
Drug/Narcotic Violations	34	33	36	1
Drug/Narcotic Equipment Violations	24	23	2	0
Gambling - Betting/Wagering	0	0	0	0
Gambling - Operating/Promoting	0	0	0	0
Gambling - Equipment Violations	0	0	0	0
Gambling - Sports Tampering	0	0	0	0
Pornography/Obscene Material	0	0	0	0
Prostitution	0	0	0	0
Prostitution Assisting/Promoting	0	0	0	0
Weapon Law Violations	3	3	1	0
Total Group A Offenses	169	79	57	0



Erin Police Department - 2008

2007 Population Estimate	1,452
Offense Overview	
Offense Total	108
Number Cleared	40
Percent Cleared	37.04 %
Group A Crimes per 100,000 population	7,438.0
Arrest Overview	
Total Arrests	125
Adult Arrests	120
Juvenile Arrests	5
Unknown Age	0
Arrests per 100,000 population	8,608.8
Average number offenses/incident	1.11

Domestic Violence Victims		
Offense	Reported	Cleared
Murder	0	0
Aggravated Assault	0	0
Simple Assault	16	14
Intimidation	3	1
Stalking	2	0
Forcible Rape	0	0
Forcible Sodomy	0	0
Sexual Assault W/Object	0	0
Forcible Fondling	0	0
Incest	0	0
Statutory Rape	0	0
Kidnaping/Abduction	0	0
Total	21	15

TIBRS Group B Arrests		
Offense	Adult	Juvenile
Bad Checks	0	0
Curfew/Vagrancy	0	0
Disorderly Conduct	13	0
DUI	17	0
Drunkenness	4	0
Family-Non Violent	4	0
Liquor Law Violations	30	2
Peeping Tom	0	0
Runaway	0	0
Trespass	0	0
All Other Offenses	21	0
Total Group B	89	2

	Offenses		Arrests	
TIBRS Group A Offenses	Reported	Cleared	Adult	Juvenile
Crimes Against Persons				
Murder	0	0	0	0
Negligent Manslaughter	0	0	0	0
Kidnaping/Abduction	0	0	0	0
Forcible Rape	0	0	0	0
Forcible Sodomy	0	0	0	0
Sexual Assault W/Object	0	0	0	0
Forcible Fondling	o	0	0	0
Incest	0	0	0	0
Statutory Rape	o	0	0	0
Aggravated Assault	5	3	2	0
Simple Assault	30	21	19	1
Intimidation	7	1	1	0
Stalking	2	0	0	0
Crimes Against Property				
Arson	0	0	0	0
Bribery	0	0	0	0
Burglary	5	0	0	0
Counterfeiting/Forgery	3	0	0	0
Destruction/Damage/Vandalism	13	3	3	0
 Embezzlement	0	0	0	0
Extortion/Blackmail	0	0	0	0
Fraud - False Pretenses	0	0	0	0
Fraud - Credit Card/ATM	0	0	0	0
Fraud - Impersonation	0	0	0	0
Fraud - Welfare	0	0	0	0
Fraud - Wire	0	0	0	0
Motor Vehicle Theft	0	0	0	0
Robbery	1	0	0	0
Stolen Property Offenses	0	0	0	0
Theft - Pocket-picking	0	0	0	0
Theft - Purse Snatching	0	0	0	0
Theft - Shoplifting	4	2	1	0
Theft From Building	19	2	1	1
Theft From Coin Machine	0	0	0	0
Theft From Motor Vehicle	7	0	0	0
Theft of Motor Vehicle Parts	0	0	0	0
Theft - All Other Larceny	3	0	0	0
Crimes Against Society				
Drug/Narcotic Violations	5	5	3	1
Drug/Narcotic Equipment Violations	2	2	1	0
Gambling - Betting/Wagering		0	0	0
Gambling - Operating/Promoting		0	0	0
Gambling - Equipment Violations		0	0	0
Gambling - Sports Tampering		0	0	0
Pornography/Obscene Material		0	0	
Prostitution	0	0	0	0
Prostitution Assisting/Promoting		0	0	
Weapon Law Violations	'	1	0	0
Total Group A Offenses	108	40	31	3
Total Group A Offenses	108	40	31	J



Erwin Police Department - 2008

2007 Population Estimate	5,809
Offense Overview	
Offense Total	253
Number Cleared	65
Percent Cleared	25.69 %
Group A Crimes per 100,000 population	4,355.3
Arrest Overview	
Total Arrests	242
Adult Arrests	235
Juvenile Arrests	7
Unknown Age	0
Arrests per 100,000 population	4,165.9
Average number offenses/incident	1.03

Domestic Violence Victims		
Offense	Reported	Cleared
Murder	0	0
Aggravated Assault	1	1
Simple Assault	19	15
Intimidation	4	1
Stalking	1	0
Forcible Rape	0	0
Forcible Sodomy	0	0
Sexual Assault W/Object	0	0
Forcible Fondling	0	0
Incest	0	0
Statutory Rape	0	0
Kidnaping/Abduction	0	0
Total	25	17

TIBRS Group B Arrests		
Offense	Adult	Juvenile
Bad Checks	1	0
Curfew/Vagrancy	0	0
Disorderly Conduct	6	0
DUI	26	0
Drunkenness	51	4
Family-Non Violent	2	0
Liquor Law Violations	1	0
Peeping Tom	0	0
Runaway	0	1
Trespass	4	0
All Other Offenses	83	2
Total Group B	174	7

	Offenses		Arrests	
TIBRS Group A Offenses	Reported	Cleared	Adult	Juvenile
Crimes Against Persons				
Murder	0	0	0	0
Negligent Manslaughter	0	0	0	0
Kidnaping/Abduction	0	0	0	0
Forcible Rape	2	2	1	0
Forcible Sodomy	0	0	0	0
Sexual Assault W/Object	0	0	0	0
Forcible Fondling	1	1	1	0
Incest	0	0	0	0
Statutory Rape	1	1	1	0
Aggravated Assault	4	2	2	0
Simple Assault	33	20	20	0
Intimidation	17	1	1	0
Stalking	3	0	0	0
Crimes Against Property				
Arson	0	0	0	0
Bribery	0	0	0	0
Burglary	15	2	2	0
Counterfeiting/Forgery	3	0	0	0
Destruction/Damage/Vandalism	33	3	3	0
Embezzlement	0	0	0	0
Extortion/Blackmail	0	0	0	0
Fraud - False Pretenses	5	1	1	0
Fraud - Credit Card/ATM	2	0	0	0
Fraud - Impersonation	2	2	2	0
Fraud - Welfare	0	0	0	0
Fraud - Wire	0	0	0	0
Motor Vehicle Theft	3	0	0	0
Robbery	2	1	1	0
Stolen Property Offenses		0	0	0
Theft - Pocket-picking	1	0	0	0
Theft - Purse Snatching	0	0	0	0
Theft - Shoplifting	12	6	6	0
Theft From Building	7	2	2	0
Theft From Coin Machine	1	0	0	0
Theft From Motor Vehicle	12	1	1	0
Theft of Motor Vehicle Parts	6	0	0	0
Theft - All Other Larceny	75	8	8	0
Crimes Against Society				
Drug/Narcotic Violations	10	10	9	0
Drug/Narcotic Equipment Violations	2	1	0	0
Gambling - Betting/Wagering	0	0	0	0
Gambling - Operating/Promoting		0	0	0
Gambling - Equipment Violations		0	0	0
Gambling - Sports Tampering		0	0	0
Pornography/Obscene Material		0	0	0
Prostitution		0	0	0
Prostitution Assisting/Promoting		0	0	0
Weapon Law Violations	1	1	0	0
Total Group A Offenses	253	65	61	0
Total Group A Offenses	∠33	CO	וס	ı



Estill Springs Police Department - 2008

2007 Population Estimate	2,263
Offense Overview	
Offense Total	117
Number Cleared	30
Percent Cleared	25.64 %
Group A Crimes per 100,000 population	5,170.1
Arrest Overview	
Total Arrests	82
Adult Arrests	58
Juvenile Arrests	24
Unknown Age	0
Arrests per 100,000 population	3,623.5
Average number offenses/incident	1.08
Domostic Violence	

Domestic Violence Victims		
Offense	Reported	Cleared
Murder	0	0
Aggravated Assault	0	0
Simple Assault	7	7
Intimidation	1	1
Stalking	0	0
Forcible Rape	0	0
Forcible Sodomy	0	0
Sexual Assault W/Object	0	0
Forcible Fondling	0	0
Incest	0	0
Statutory Rape	0	0
Kidnaping/Abduction	0	0
Total	8	8

TIBRS Group B Arrests		
Offense	Adult	Juvenile
Bad Checks	0	0
Curfew/Vagrancy	0	5
Disorderly Conduct	1	2
DUI	11	1
Drunkenness	12	0
Family-Non Violent	0	0
Liquor Law Violations	1	11
Peeping Tom	0	0
Runaway	0	0
Trespass	2	0
All Other Offenses	6	3
Total Group B	33	22

	Offenses		Arrests	
TIBRS Group A Offenses	Reported	Cleared	Adult	Juvenile
Crimes Against Persons				
Murder	0	0	0	(
Negligent Manslaughter	0	0	0	
Kidnaping/Abduction	0	0	0	
Forcible Rape	1	1	1	
Forcible Sodomy	0	0	0	
Sexual Assault W/Object	0	0	0	
Forcible Fondling	0	0	0	
Incest	0	0	0	
Statutory Rape	0	0	0	
Aggravated Assault	4	3	3	
Simple Assault	19	9	9	
Intimidation	16	1	1	
Stalking	0	0	0	
Crimes Against Property		O	O	
Arson	0	0	0	
Bribery	0	0	0	
•	0	_	0	
Burglary	8	2	2	
Counterfeiting/Forgery	1	0	0	
Destruction/Damage/Vandalism	23	2	0	
Embezzlement	0	0	0	
Extortion/Blackmail	0	0	0	
Fraud - False Pretenses	0	0	0	
Fraud - Credit Card/ATM	1	1	1	
Fraud - Impersonation	1	1	1	
Fraud - Welfare	0	0	0	
Fraud - Wire	0	0	0	
Motor Vehicle Theft	1	0	0	
Robbery	0	0	0	
Stolen Property Offenses	0	0	0	
Theft - Pocket-picking	0	0	0	
Theft - Purse Snatching	0	0	0	
Theft - Shoplifting	0	0	0	
Theft From Building	13	1	0	
Theft From Coin Machine	0	0	0	
Theft From Motor Vehicle	5	0	0	
Theft of Motor Vehicle Parts	1	0	0	
Theft - All Other Larceny	15	1	0	
Crimes Against Society				
Drug/Narcotic Violations	6	6	7	
Drug/Narcotic Equipment Violations	1	1	0	
Gambling - Betting/Wagering	0	0	0	
Gambling - Operating/Promoting	0	0	0	
Gambling - Equipment Violations	0	0	0	
Gambling - Sports Tampering	0	0	0	
Pornography/Obscene Material	0	0	0	
Prostitution	0	0	0	
Prostitution Assisting/Promoting	0	0	0	
Weapon Law Violations	1	1	0	
Total Group A Offenses	117	30	25	



Ethridge Police Department - 2008

2007 Population Estimate	553
Offense Overview	
Offense Total	36
Number Cleared	10
Percent Cleared	27.78 %
Group A Crimes per 100,000 population	6,509.9
Arrest Overview	
Total Arrests	16
Adult Arrests	16
Juvenile Arrests	0
Unknown Age	0
Arrests per 100,000 population	2,893.3
Average number offenses/incident	1.20

Domestic Violence Victims		
Offense	Reported	Cleared
Murder	0	0
Aggravated Assault	0	0
Simple Assault	3	2
Intimidation	0	0
Stalking	0	0
Forcible Rape	0	0
Forcible Sodomy	0	0
Sexual Assault W/Object	0	0
Forcible Fondling	0	0
Incest	0	0
Statutory Rape	0	0
Kidnaping/Abduction	0	0
Total	3	2

TIBRS Group B Arrests		
Offense	Adult	Juvenile
Bad Checks	0	0
Curfew/Vagrancy	0	0
Disorderly Conduct	0	0
DUI	3	0
Drunkenness	2	0
Family-Non Violent	0	0
Liquor Law Violations	2	0
Peeping Tom	0	0
Runaway	0	0
Trespass	1	0
All Other Offenses	0	0
Total Group B	8	0

	Offenses		Arrests	
TIBRS Group A Offenses	Reported	Cleared	Adult	Juvenile
Crimes Against Persons				
Murder	0	0	0	0
Negligent Manslaughter	0	0	0	0
Kidnaping/Abduction	0	0	0	C
Forcible Rape	0	0	0	C
Forcible Sodomy	0	0	0	o
Sexual Assault W/Object	0	0	0	O
Forcible Fondling	o	0	0	c
Incest	0	0	0	c
Statutory Rape	o	0	0	c
Aggravated Assault	0	0	0	c
Simple Assault	5	4	2	c
Intimidation	3	0	1	c
Stalking	0	0	0	o c
Crimes Against Property				
Arson	0	0	0	C
Bribery		0	0	
Burglary	2	0	0	
Counterfeiting/Forgery	0	0	0	
Destruction/Damage/Vandalism	5	1	1	
Embezzlement		0	0	
Extortion/Blackmail		0	0	
Fraud - False Pretenses	3	0	0	
Fraud - Credit Card/ATM	0	0	0	
Fraud - Impersonation	2	1	1	
Fraud - Welfare	0	0	0	
Fraud - Wire		0	0	
Motor Vehicle Theft	2	0	0	
Robbery	0	0	0	
Stolen Property Offenses	0	0	0	
Theft - Pocket-picking		0	0	
Theft - Purse Snatching		0	0	
Theft - Shoplifting		0	0	
Theft From Building	2	0	0	
Theft From Coin Machine	0	0	0	
Theft From Motor Vehicle	0	0	0	
Theft of Motor Vehicle Parts	0	0	0	
Theft - All Other Larceny	4	0	0	
Crimes Against Society	4	U	U	C
Drug/Narcotic Violations	3	2	2	C
"				
Drug/Narcotic Equipment Violations	2	1	0	
Gambling - Betting/Wagering	0	0	0	
Gambling - Operating/Promoting	0	0	0	
Gambling - Equipment Violations	0	0	0	0
Gambling - Sports Tampering	0	0	0	
Pornography/Obscene Material	0	0	0	
Prostitution	0	0	0	
Prostitution Assisting/Promoting	0	0	0	
Weapon Law Violations	2	1	1	C
Total Group A Offenses	36	10	8	0



Etowah Police Department - 2008

2007 Population Estimate	3,757
Offense Overview	
Offense Total	474
Number Cleared	124
Percent Cleared	26.16 %
Group A Crimes per 100,000 population	12,616.4
Arrest Overview	
Total Arrests	110
Adult Arrests	104
Juvenile Arrests	6
Unknown Age	0
Arrests per 100,000 population	2,927.9
Average number offenses/incident	1.12

Domestic Violence Victims		
Offense	Reported	Cleared
Murder	0	0
Aggravated Assault	10	5
Simple Assault	28	14
Intimidation	14	1
Stalking	0	0
Forcible Rape	0	0
Forcible Sodomy	0	0
Sexual Assault W/Object	0	0
Forcible Fondling	0	0
Incest	0	0
Statutory Rape	0	0
Kidnaping/Abduction	3	1
Total	55	21

TIBRS Group B Arrests		
Offense	Adult	Juvenile
Bad Checks	1	0
Curfew/Vagrancy	0	0
Disorderly Conduct	6	1
DUI	20	0
Drunkenness	4	1
Family-Non Violent	0	0
Liquor Law Violations	2	0
Peeping Tom	0	0
Runaway	0	0
Trespass	0	0
All Other Offenses	7	0
Total Group B	40	2

	Offer	ises	Arre	ests
TIBRS Group A Offenses	Reported	Cleared	Adult	Juvenile
Crimes Against Persons				
Murder	0	0	0	0
Negligent Manslaughter	0	0	0	0
Kidnaping/Abduction	3	1	0	0
Forcible Rape	2	0	0	0
Forcible Sodomy	2	1	0	0
Sexual Assault W/Object	0	0	0	0
Forcible Fondling	1	0	0	0
Incest	0	0	0	0
Statutory Rape	0	0	0	0
Aggravated Assault	27	9	6	0
Simple Assault	50	21	17	0
Intimidation	28	1	1	0
Stalking	3	0	0	0
Crimes Against Property				
Arson	3	0	0	0
Bribery	0	0	0	0
Burglary	35	2	0	0
Counterfeiting/Forgery	8	1	1	0
Destruction/Damage/Vandalism	72	3	2	0
Embezzlement	2	0	0	0
Extortion/Blackmail	0	0	0	0
Fraud - False Pretenses	9	1	1	0
Fraud - Credit Card/ATM	1	0	0	0
Fraud - Impersonation	5	2	2	0
Fraud - Welfare	0	0	0	0
Fraud - Wire	0	0	0	0
Motor Vehicle Theft	17	4	1	0
Robbery	2	0	0	0
Stolen Property Offenses	1	1	0	0
Theft - Pocket-picking	1	0	0	0
Theft - Purse Snatching	2	1	1	0
Theft - Shoplifting	18	7	8	0
Theft From Building	44	8	8	0
Theft From Coin Machine	2	0	0	0
Theft From Motor Vehicle	25	1	0	0
Theft of Motor Vehicle Parts	10	0	0	0
Theft - All Other Larceny	41	6	2	0
Crimes Against Society				
Drug/Narcotic Violations	38	37	13	4
Drug/Narcotic Equipment Violations	16	14	0	0
Gambling - Betting/Wagering	0	0	0	0
Gambling - Operating/Promoting	0	0	0	0
Gambling - Equipment Violations	0	0	0	0
Gambling - Sports Tampering		0	0	0
Pornography/Obscene Material		0	0	0
Prostitution	0	0	0	0
Prostitution Assisting/Promoting	0	0	0	0
Weapon Law Violations	5	3	1	0
Total Group A Offenses	474	124	64	4
Total Order A Orienses	7/4	124	04	· •



Fairview Police Department - 2008

2007 Population Estimate	7,693
Offense Overview	
Offense Total	392
Number Cleared	153
Percent Cleared	39.03 %
Group A Crimes per 100,000 population	5,095.5
Arrest Overview	
Total Arrests	292
Adult Arrests	276
Juvenile Arrests	16
Unknown Age	0
Arrests per 100,000 population	3,795.7
Average number offenses/incident	1.12

Domestic Violence Victims		
Offense	Reported	Cleared
Murder	1	1
Aggravated Assault	8	7
Simple Assault	37	24
Intimidation	18	4
Stalking	1	1
Forcible Rape	1	1
Forcible Sodomy	0	0
Sexual Assault W/Object	0	0
Forcible Fondling	1	1
Incest	0	0
Statutory Rape	0	0
Kidnaping/Abduction	1	1
Total	68	40

TIBRS Group B Arrests		
Offense	Adult	Juvenile
Bad Checks	26	0
Curfew/Vagrancy	0	0
Disorderly Conduct	5	0
DUI	30	0
Drunkenness	13	0
Family-Non Violent	0	0
Liquor Law Violations	10	3
Peeping Tom	0	0
Runaway	0	1
Trespass	2	0
All Other Offenses	71	2
Total Group B	157	6

	Offenses		Arrests	
TIBRS Group A Offenses	Reported	Cleared	Adult	Juvenile
Crimes Against Persons				
Murder	1	1	1	0
Negligent Manslaughter	0	0	0	0
Kidnaping/Abduction	1	1	2	0
Forcible Rape	1	1	1	0
Forcible Sodomy	0	0	0	0
Sexual Assault W/Object	0	0	0	0
Forcible Fondling	2	1	1	0
Incest	0	0	0	0
Statutory Rape	2	0	0	0
Aggravated Assault	20	9	7	1
Simple Assault	62	38	28	1
Intimidation	49	8	6	1
Stalking	3	3	3	0
Crimes Against Property				
Arson	0	0	0	0
Bribery	0	0	0	0
Burglary	27	2	3	0
Counterfeiting/Forgery	12	6	5	1
Destruction/Damage/Vandalism	22	3	0	3
Embezzlement	1	1	1	0
Extortion/Blackmail	0	0	0	0
Fraud - False Pretenses	6	4	4	0
Fraud - Credit Card/ATM	9	0	0	
Fraud - Impersonation	4	2	1	1
Fraud - Welfare	0	0	0	0
Fraud - Wire	0	0	0	0
Motor Vehicle Theft	15	0	0	0
Robbery	1	0	0	0
Stolen Property Offenses	1	1	1	0
Theft - Pocket-picking	0	0	0	0
Theft - Purse Snatching		0	0	0
Theft - Shoplifting	4	1	1	0
Theft From Building	13	4	3	0
Theft From Coin Machine	2	1	3	0
Theft From Motor Vehicle	19	0	0	0
Theft of Motor Vehicle Parts	10	0	0	0
Theft - All Other Larceny	42	4	4	0
Crimes Against Society				
Drug/Narcotic Violations	40	39	38	2
Drug/Narcotic Equipment Violations	21	21	5	0
Gambling - Betting/Wagering	0	0	0	0
Gambling - Operating/Promoting	0	0	0	0
Gambling - Operating/Promoting Gambling - Equipment Violations	0	0	0	0
Gambling - Sports Tampering	0	0	0	0
Pornography/Obscene Material				0
Prostitution	0	0	0	0
	0	_	0	
Prostitution Assisting/Promoting	0 2	0 2	0	0
Weapon Law Violations				0
Total Group A Offenses	392	153	119	10



Fayetteville Police Department - 2008

7,091
1,286
515
40.05 %
18,135.7
856
763
93
0
12,071.6
1.14

Domestic Violence Victims		
Offense	Reported	Cleared
Murder	0	0
Aggravated Assault	19	15
Simple Assault	92	58
Intimidation	21	2
Stalking	0	0
Forcible Rape	0	0
Forcible Sodomy	0	0
Sexual Assault W/Object	0	0
Forcible Fondling	0	0
Incest	0	0
Statutory Rape	0	0
Kidnaping/Abduction	0	0
Total	132	75

TIBRS Group B Arrests		
Offense	Adult	Juvenile
Bad Checks	103	0
Curfew/Vagrancy	0	6
Disorderly Conduct	35	13
DUI	39	1
Drunkenness	64	3
Family-Non Violent	0	1
Liquor Law Violations	33	6
Peeping Tom	0	0
Runaway	0	2
Trespass	8	1
All Other Offenses	122	10
Total Group B	404	43

	Offenses		Arrests	
TIBRS Group A Offenses	Reported	Cleared	Adult	Juvenile
Crimes Against Persons				
Murder	1	1	1	0
Negligent Manslaughter	0	0	0	0
Kidnaping/Abduction	0	0	0	0
Forcible Rape	2	0	1	0
Forcible Sodomy	0	0	0	0
Sexual Assault W/Object	1	0	0	0
Forcible Fondling	7	7	2	1
Incest	0	0	0	0
Statutory Rape	1	0	0	0
Aggravated Assault	51	36	24	4
Simple Assault	184	93	66	5
Intimidation	104	7	5	0
Stalking	2	0	0	0
Crimes Against Property				
Arson	3	1	1	0
Bribery	0	0	0	0
Burglary	64	10	10	0
Counterfeiting/Forgery	84	37	13	0
Destruction/Damage/Vandalism	153	10	6	3
Embezzlement	38	33	33	0
Extortion/Blackmail	0	0	0	0
Fraud - False Pretenses	76	33	3	0
Fraud - Credit Card/ATM	3	1	3	0
Fraud - Impersonation	4	1	0	0
Fraud - Welfare	0	0	0	0
Fraud - Wire	0	0	0	0
Motor Vehicle Theft	9	3	2	1
Robbery	9	5	3	2
Stolen Property Offenses	5	4	4	0
Theft - Pocket-picking	0	0	0	0
Theft - Purse Snatching	0	0	0	0
Theft - Shoplifting	76	68	58	16
Theft From Building	87	11	7	0
Theft From Coin Machine	0	0	0	0
Theft From Motor Vehicle	41	3	2	1
Theft of Motor Vehicle Parts	29	0	0	0
Theft - All Other Larceny	104	6	8	5
Crimes Against Society				
Drug/Narcotic Violations	91	88	83	7
Drug/Narcotic Equipment Violations	42	42	17	2
Gambling - Betting/Wagering	0	0	0	0
Gambling - Operating/Promoting	0	0	0	0
Gambling - Equipment Violations	0	0	0	0
Gambling - Sports Tampering		0	0	0
Pornography/Obscene Material	0	0	0	0
Prostitution		0	0	0
Prostitution Assisting/Promoting		0	0	0
Weapon Law Violations	15	15	7	3
Total Group A Offenses	1,286	515	359	50
- Our ordap A officiacs	.,200	3.3	333	



Franklin Police Department - 2008

2007 Population Estimate	57,380
Offense Overview	
Offense Total	2,380
Number Cleared	1,066
Percent Cleared	44.79 %
Group A Crimes per 100,000 population	4,147.8
Arrest Overview	
Total Arrests	1,687
Adult Arrests	1,349
Juvenile Arrests	338
Unknown Age	0
Arrests per 100,000 population	2,940.0
Average number offenses/incident	1.15
5 0 10 1	

Domestic Violence Victims		
Offense	Reported	Cleared
Murder	0	0
Aggravated Assault	36	31
Simple Assault	217	157
Intimidation	12	7
Stalking	2	2
Forcible Rape	3	0
Forcible Sodomy	0	0
Sexual Assault W/Object	0	0
Forcible Fondling	2	1
Incest	0	0
Statutory Rape	2	0
Kidnaping/Abduction	7	6
Total	281	204

TIBRS Group B Arrests		
Offense	Adult	Juvenile
Bad Checks	0	0
Curfew/Vagrancy	0	5
Disorderly Conduct	34	28
DUI	171	5
Drunkenness	87	1
Family-Non Violent	0	0
Liquor Law Violations	80	23
Peeping Tom	0	0
Runaway	0	14
Trespass	23	5
All Other Offenses	289	68
Total Group B	684	149

	Offer	nses	Arrests		
TIBRS Group A Offenses	Reported	Cleared	Adult	Juvenile	
Crimes Against Persons					
Murder	1	1	1	0	
Negligent Manslaughter	0	0	0	0	
Kidnaping/Abduction	8	6	5	0	
Forcible Rape	13	2	1	0	
Forcible Sodomy	1	0	0	0	
Sexual Assault W/Object	1	0	0	0	
Forcible Fondling	12	3	1	0	
Incest	0	0	0	0	
Statutory Rape	8	1	0	0	
Aggravated Assault	84	68	35	7	
Simple Assault	326	222	158	24	
Intimidation	48	21	15	1	
Stalking	5	2	1	0	
Crimes Against Property					
Arson	2	0	0	0	
Bribery	0	0	0	0	
Burglary	131	17	9	13	
Counterfeiting/Forgery	78	37	23	1	
Destruction/Damage/Vandalism	257	43	23 17	6	
Embezzlement	44	31	24	3	
Extortion/Blackmail	0	0		0	
Fraud - False Pretenses		8	0	1	
Fraud - Faise Pretenses Fraud - Credit Card/ATM	46 64	10	3 5		
	_			0	
Fraud - Impersonation Fraud - Welfare	65 0	23 0	14	3	
		_	0		
Fraud - Wire	0	0	0	0	
Motor Vehicle Theft	28	11	6	3	
Robbery	18	6	5	2	
Stolen Property Offenses	5	4	3	0	
Theft - Pocket-picking	6	0	0	0	
Theft - Purse Snatching	1 190	1	1	0	
Theft - Shoplifting		145	93	71	
Theft From Building	161	29	18	5	
Theft From Coin Machine	2	0	0	0	
Theft From Motor Vehicle	167	8	3	5	
Theft of Motor Vehicle Parts	97	1	1	0	
Theft - All Other Larceny	124	23	20	1	
Crimes Against Society	200	400	4.50		
Drug/Narcotic Violations	223	189	156		
Drug/Narcotic Equipment Violations	128	123	32	5	
Gambling - Betting/Wagering	0	0	0	0	
Gambling - Operating/Promoting	0	0	0	0	
Gambling - Equipment Violations	0	0	0	0	
Gambling - Sports Tampering	0	0	0	0	
Pornography/Obscene Material	3	0	0	0	
Prostitution	4	4	4	0	
Prostitution Assisting/Promoting	0	0	0	0	
Weapon Law Violations	29	27	11	5	
Total Group A Offenses	2,380	1,066	665	189	



Friendship Police Department - 2008

596
52
24
46.15 %
8,724.8
11
11
0
0
1,845.6
1.27

Domestic Violence Victims		
Offense	Reported	Cleared
Murder	0	0
Aggravated Assault	0	0
Simple Assault	6	6
Intimidation	0	0
Stalking	0	0
Forcible Rape	0	0
Forcible Sodomy	0	0
Sexual Assault W/Object	0	0
Forcible Fondling	0	0
Incest	0	0
Statutory Rape	0	0
Kidnaping/Abduction	0	0
Total	6	6

TIBRS Group B Arrests		
Offense	Adult	Juvenile
Bad Checks	0	0
Curfew/Vagrancy	0	0
Disorderly Conduct	0	0
DUI	1	0
Drunkenness	1	0
Family-Non Violent	0	0
Liquor Law Violations	0	0
Peeping Tom	0	0
Runaway	0	0
Trespass	0	0
All Other Offenses	0	0
Total Group B	2	0

	Offer	nses	Arre	ests
TIBRS Group A Offenses	Reported	Cleared	Adult	Juvenile
Crimes Against Persons				
Murder	0	0	0	0
Negligent Manslaughter	0	0	0	0
Kidnaping/Abduction	0	0	0	0
Forcible Rape	0	0	0	0
Forcible Sodomy	0	0	0	0
Sexual Assault W/Object	0	0	0	0
Forcible Fondling	0	0	0	0
Incest	0	0	0	0
Statutory Rape	0	0	0	0
Aggravated Assault	1	1	1	0
Simple Assault	9	6	6	0
Intimidation	3	0	0	0
Stalking		0	0	0
Crimes Against Property		Ü	J	, and the second
Arson	0	0	0	0
Bribery	0	0	0	0
Burglary		0	0	0
Counterfeiting/Forgery	8	7	1	0
Destruction/Damage/Vandalism	5	0	0	0
Embezzlement	0	0	0	0
Extortion/Blackmail	0	0	0	0
Fraud - False Pretenses	9	7	0	0
Fraud - Credit Card/ATM	0	0	0	0
Fraud - Impersonation	0	0	0	0
Fraud - Welfare		0	0	0
Fraud - Wire		0	0	0
Motor Vehicle Theft	2	1	0	0
Robbery	0	0	0	0
Stolen Property Offenses	0	0	0	0
Theft - Pocket-picking	0	0	0	0
Theft - Purse Snatching		0	0	0
Theft - Shoplifting	0	0	0	0
Theft From Building	4	1	1	0
Theft From Coin Machine	0	0	0	0
Theft From Motor Vehicle		0	0	0
Theft of Motor Vehicle Parts	0	0	0	0
Theft - All Other Larceny	7	0	0	0
Crimes Against Society	,	0	O	O O
Drug/Narcotic Violations	0	0	0	0
Drug/Narcotic Equipment Violations	0	0	0	0
Gambling - Betting/Wagering	0	0	0	0
		0		0
Gambling - Operating/Promoting Gambling - Equipment Violations	0	0	0	0
Gambling - Equipment Violations Gambling - Sports Tampering	0	0	0	0
Pornography/Obscene Material	0	0	0	0
Prostitution	0	0	0	0
Prostitution Assisting/Promoting	0	0	0	0
Weapon Law Violations	1	1	0	0
Total Group A Offenses	52	24	9	0
Total Group A Offerises	J2	44	9	ı



Gadsden Police Department - 2008

2007 Population Estimate	539
Offense Overview	
Offense Total	30
Number Cleared	9
Percent Cleared	30.00 %
Group A Crimes per 100,000 population	5,565.9
Arrest Overview	
Total Arrests	11
Adult Arrests	9
Juvenile Arrests	2
Unknown Age	0
Arrests per 100,000 population	2,040.8
Average number offenses/incident	1.11

Domestic Violence Victims		
Offense	Reported	Cleared
Murder	0	0
Aggravated Assault	2	2
Simple Assault	4	4
Intimidation	0	0
Stalking	0	0
Forcible Rape	0	0
Forcible Sodomy	0	0
Sexual Assault W/Object	0	0
Forcible Fondling	0	0
Incest	0	0
Statutory Rape	0	0
Kidnaping/Abduction	0	0
Total	6	6

TIBRS Group B Arrests		
Offense	Adult	Juvenile
Bad Checks	0	0
Curfew/Vagrancy	0	0
Disorderly Conduct	0	0
DUI	0	0
Drunkenness	0	0
Family-Non Violent	0	0
Liquor Law Violations	0	0
Peeping Tom	0	0
Runaway	0	0
Trespass	1	0
All Other Offenses	2	0
Total Group B	3	0

	Offenses		Arrests	
TIBRS Group A Offenses	Reported	Cleared	Adult	Juvenile
Crimes Against Persons				
Murder	0	0	0	(
Negligent Manslaughter	0	0	0	(
Kidnaping/Abduction	0	0	0	(
Forcible Rape	0	0	0	(
Forcible Sodomy	0	0	0	(
Sexual Assault W/Object	0	0	0	(
Forcible Fondling	0	0	0	
Incest	0	0	0	
Statutory Rape	0	0	0	
Aggravated Assault	2	2	1	
Simple Assault	5	4	3	
Intimidation	3	0	0	
Stalking		0	0	
Crimes Against Property	Ü	Ü	Ü	
Arson	0	0	0	
Bribery		0	0	
•	4	1	1	
Burglary		-	•	9
Counterfeiting/Forgery	1	0	0	
Destruction/Damage/Vandalism	8	1	1	
Embezzlement	0	0	0	
Extortion/Blackmail	0	0	0	
Fraud - False Pretenses	1	0	0	
Fraud - Credit Card/ATM	0	0	0	(
Fraud - Impersonation	0	0	0	(
Fraud - Welfare	0	0	0	(
Fraud - Wire	0	0	0	
Motor Vehicle Theft	2	1	0	
Robbery	0	0	0	
Stolen Property Offenses	0	0	0	
Theft - Pocket-picking	0	0	0	
Theft - Purse Snatching	0	0	0	
Theft - Shoplifting	0	0	0	(
Theft From Building	0	0	0	(
Theft From Coin Machine	0	0	0	
Theft From Motor Vehicle	3	0	0	
Theft of Motor Vehicle Parts	1	0	0	(
Theft - All Other Larceny	0	0	0	
Crimes Against Society				
Drug/Narcotic Violations	0	0	0	
Drug/Narcotic Equipment Violations	0	0	0	
Gambling - Betting/Wagering	0	0	0	
Gambling - Operating/Promoting	0	0	0	
Gambling - Equipment Violations	0	0	0	
Gambling - Sports Tampering	0	0	0	
Pornography/Obscene Material	0	0	0	
Prostitution	0	0	0	
Prostitution Assisting/Promoting	0	0	0	
Weapon Law Violations	0	0	0	
Total Group A Offenses	30	9		



Gainesboro Police Department - 2008

2007 Population Estimate	841
Offense Overview	
Offense Total	76
Number Cleared	45
Percent Cleared	59.21 %
Group A Crimes per 100,000 population	9,036.9
Arrest Overview	
Total Arrests	70
Adult Arrests	70
Juvenile Arrests	0
Unknown Age	0
Arrests per 100,000 population	8,323.4
Average number offenses/incident	1.19

Domestic Violence Victims		
Offense	Reported	Cleared
Murder	0	0
Aggravated Assault	0	0
Simple Assault	2	0
Intimidation	2	0
Stalking	0	0
Forcible Rape	0	0
Forcible Sodomy	0	0
Sexual Assault W/Object	0	0
Forcible Fondling	0	0
Incest	0	0
Statutory Rape	0	0
Kidnaping/Abduction	0	0
Total	4	0

TIBRS Group B Arrests		
Offense	Adult	Juvenile
Bad Checks	1	0
Curfew/Vagrancy	0	0
Disorderly Conduct	4	0
DUI	19	0
Drunkenness	5	0
Family-Non Violent	0	0
Liquor Law Violations	1	0
Peeping Tom	0	0
Runaway	0	0
Trespass	1	0
All Other Offenses	8	0
Total Group B	39	0

	Offer	nses	Arre	ests
TIBRS Group A Offenses	Reported	Cleared	Adult	Juvenile
Crimes Against Persons				
Murder	0	0	0	0
Negligent Manslaughter	0	0	0	0
Kidnaping/Abduction	0	0	0	0
Forcible Rape	0	0	0	0
Forcible Sodomy	0	0	0	0
Sexual Assault W/Object	0	0	0	0
Forcible Fondling	0	0	0	0
Incest	0	0	0	0
Statutory Rape	0	0	0	0
Aggravated Assault	2	2	1	0
Simple Assault	9	4	1	0
Intimidation	3	0	0	0
Stalking	0	0	0	0
Crimes Against Property				
Arson	0	0	0	0
Bribery	0	0	0	0
Burglary	3	0	1	0
Counterfeiting/Forgery	3	1	0	0
Destruction/Damage/Vandalism	6	2	1	0
Embezzlement	1	1	0	0
Extortion/Blackmail	0	0	0	0
Fraud - False Pretenses	0	0	0	0
Fraud - Credit Card/ATM	0	0	0	
Fraud - Impersonation	0	0	1	0
Fraud - Welfare	0	0	0	0
Fraud - Wire	0	0	0	0
Motor Vehicle Theft	3	3	1	0
Robbery	0	0	0	0
Stolen Property Offenses		1	0	0
Theft - Pocket-picking	0	0	0	0
Theft - Purse Snatching		0	0	0
Theft - Shoplifting	0	0	0	0
Theft From Building	7	4	5	0
Theft From Coin Machine	1	0	0	0
Theft From Motor Vehicle	5	0	1	0
Theft of Motor Vehicle Parts	2	1	1	0
Theft - All Other Larceny	4	1	1	0
Crimes Against Society		•		0
Drug/Narcotic Violations	14	14	13	0
"				
Drug/Narcotic Equipment Violations	12	11	4	0
Gambling - Betting/Wagering	0	0	0	0
Gambling - Operating/Promoting	0	0	0	0
Gambling - Equipment Violations	0	0	0	0
Gambling - Sports Tampering	0	0	0	0
Pornography/Obscene Material	0	0	0	0
Prostitution	0	0	0	0
Prostitution Assisting/Promoting	0	0	0	0
Weapon Law Violations	0	0	0	0
Total Group A Offenses	76	45	31	0



Gallatin Police Department - 2008

2007 Population Estimate	28,747
Offense Overview	
Offense Total	2,671
Number Cleared	1,775
Percent Cleared	66.45 %
Group A Crimes per 100,000 population	9,291.4
Arrest Overview	
Total Arrests	2,988
Adult Arrests	2,663
Juvenile Arrests	325
Unknown Age	0
Arrests per 100,000 population	10,394.1
Average number offenses/incident	1.22

Domestic Violence Victims		
Offense	Reported	Cleared
Murder	1	1
Aggravated Assault	35	33
Simple Assault	341	256
Intimidation	16	2
Stalking	4	4
Forcible Rape	3	1
Forcible Sodomy	2	2
Sexual Assault W/Object	1	0
Forcible Fondling	15	4
Incest	0	0
Statutory Rape	0	0
Kidnaping/Abduction	0	0
Total	418	303

TIBRS Group B Arrests		
Offense	Adult	Juvenile
Bad Checks	4	0
Curfew/Vagrancy	0	23
Disorderly Conduct	64	5
DUI	378	1
Drunkenness	222	3
Family-Non Violent	3	0
Liquor Law Violations	107	10
Peeping Tom	0	0
Runaway	0	31
Trespass	16	11
All Other Offenses	489	81
Total Group B	1,283	165

	Offenses		Arrests	
TIBRS Group A Offenses	Reported	Cleared	Adult	Juvenile
Crimes Against Persons				
Murder	1	1	1	0
Negligent Manslaughter	0	0	0	0
Kidnaping/Abduction	1	1	3	0
Forcible Rape	9	3	1	1
Forcible Sodomy	4	2	0	1
Sexual Assault W/Object	2	1	0	0
Forcible Fondling	31	10	6	3
Incest	0	0	0	0
Statutory Rape	9	5	10	0
Aggravated Assault	96	85	70	7
Simple Assault	568	351	289	27
Intimidation	74	12	5	2
Stalking	10	8	6	0
Crimes Against Property				
Arson	5	2	1	1
Bribery	0	0	0	0
Burglary	92	32	29	14
Counterfeiting/Forgery	161	105	47	0
Destruction/Damage/Vandalism	86	49	22	3
Embezzlement	17	9	9	0
Extortion/Blackmail	0	0	0	0
Fraud - False Pretenses	139	88	5	0
Fraud - Credit Card/ATM	65	33	13	0
Fraud - Impersonation	38	26	19	2
Fraud - Welfare	0	0	0	0
Fraud - Wire	3	0	0	0
Motor Vehicle Theft	35	11	4	0
Robbery	23	13	9	1
Stolen Property Offenses	6	6	5	0
Theft - Pocket-picking	1	0	0	0
Theft - Purse Snatching	0	0	0	0
Theft - Shoplifting	121	111	104	46
Theft From Building	136	67	65	11
Theft From Coin Machine	2	1	0	0
Theft From Motor Vehicle	87	21	10	2
Theft of Motor Vehicle Parts	67	14	8	0
Theft - All Other Larceny	88	32	20	15
Crimes Against Society				
Drug/Narcotic Violations	451	439	492	23
Drug/Narcotic Equipment Violations	205	200	99	1
Gambling - Betting/Wagering	0	0	0	0
Gambling - Operating/Promoting	0	0	0	0
Gambling - Equipment Violations	0	0	0	0
Gambling - Sports Tampering	0	0	0	0
Pornography/Obscene Material		1	1	0
Prostitution	11	11	12	0
Prostitution Assisting/Promoting	0	0	0	0
Weapon Law Violations	26	25	15	0
Total Group A Offenses	2,671	1,775	1,380	
Total Group A Offenses	2,071	1,775	1,300	100



Gallaway Police Department - 2008

2007 Population Estimate	703
Offense Overview	
Offense Total	93
Number Cleared	31
Percent Cleared	33.33 %
Group A Crimes per 100,000 population	13,229.0
Arrest Overview	
Total Arrests	44
Adult Arrests	38
Juvenile Arrests	6
Unknown Age	0
Arrests per 100,000 population	6,258.9
Average number offenses/incident	1.01

Domestic Violence Victims		
Offense	Reported	Cleared
Murder	0	0
Aggravated Assault	5	4
Simple Assault	9	5
Intimidation	1	0
Stalking	0	0
Forcible Rape	0	0
Forcible Sodomy	0	0
Sexual Assault W/Object	0	0
Forcible Fondling	0	0
Incest	0	0
Statutory Rape	0	0
Kidnaping/Abduction	0	0
Total	15	9

TIBRS Group B Arrests		
Offense	Adult	Juvenile
Bad Checks	0	0
Curfew/Vagrancy	0	0
Disorderly Conduct	1	0
DUI	7	0
Drunkenness	1	0
Family-Non Violent	0	0
Liquor Law Violations	0	0
Peeping Tom	0	0
Runaway	0	1
Trespass	1	1
All Other Offenses	2	0
Total Group B	12	2

Crimes Against Persons		Offer	nses	Arre	ests
Murder 0 0 0 Negligent Manslaughter 0 0 0 Kidnaping/Abduction 0 0 0 Forcible Rape 0 0 0 Forcible Rape 0 0 0 Forcible Fondling 0 0 0 Incest 0 0 0 Statutory Rape 0 0 0 Aggravated Assault 12 7 7 Simple Assault 16 9 7 Intimidation 2 1 0 Stalking 0 0 0 Crimes Against Property 0 0 0 Arson 0 0 0 0 Bribery 0 0 0 0 Burglary 8 2 0 0 Counterfeiting/Forgery 0 0 0 0 Burglary 8 2 0 0 <td< th=""><th>TIBRS Group A Offenses</th><th>Reported</th><th>Cleared</th><th>Adult</th><th>Juvenile</th></td<>	TIBRS Group A Offenses	Reported	Cleared	Adult	Juvenile
Negligent Manslaughter	Crimes Against Persons				
Kidnaping/Abduction 0 0 0 0 0 Forcible Rape 0 0 0 0 Forcible Rape 0 <td>Murder</td> <td>0</td> <td>0</td> <td>0</td> <td>0</td>	Murder	0	0	0	0
Forcible Rape Forcible Sodomy Forcible Sodomy Forcible Sodomy Forcible Sodomy Forcible Sodomy Forcible Fondling Forcible	Negligent Manslaughter	0	0	0	0
Forcible Sodomy Sexual Assault W/Object Forcible Fondling Incest O O Statutory Rape O Aggravated Assault 122 T Simple Assault 112 T Simple Assault Intimidation Stalking O Crimes Against Property Arson Bribery Burglary Counterfeiting/Forgery O Destruction/Damage/Vandalism Embezzlement Extortion/Blackmail Fraud - False Pretenses Fraud - Credit Card/ATM Fraud - Impersonation Fraud - Welfare O Stolen Property Offenses Theft - Pocket-picking Theft - Forcket-picking Theft From Building Theft From Coin Machine Theft From Coin Machine Theft - All Other Larceny Theft - All Other Larceny Theft - Purge Sports Tampering O Gambling - Sports Tampering Pornography/Obscene Material Prostitution Assisting/Promoting O Prostitution Assisting/Promoting O Prostitution Assisting/Promoting O Prostitution Assisting/Promoting O O O O O O O O O O O O O	Kidnaping/Abduction	0	0	0	0
Sexual Assault W/Object 0 0 0 Forcible Fondling 0 0 0 Incest 0 0 0 Statutory Rape 0 0 0 Aggravated Assault 12 7 7 Intimidation 2 1 0 Stalking 0 0 0 Otalking 0 0 0 Stalking 0 0 0 Otalking 0 0 0 Stalking 0 0 0 Otalking 0 0 0 Stalking 0 0 0 Bribery 0 0 0 Burglary 0 0 0 Bribery 0 0 0 Burglary 8 2 0 Counterfeiting/Forgery 0 0 0 Destruction/Damage/Vandalism 14 0 0 Extortion	Forcible Rape	0	0	0	0
Forcible Fondling	Forcible Sodomy	0	0	0	0
Incest	Sexual Assault W/Object	0	0	0	0
Statutory Rape 0 0 0 Aggravated Assault 12 7 7 Simple Assault 16 9 7 Intimidation 2 1 0 Stalking 0 0 0 Crimes Against Property Arson 0 0 0 Bribery 0 0 0 Burglary 8 2 0 Counterfeiting/Forgery 0 0 0 Destruction/Damage/Vandalism 14 0 0 Embezzlement 0 0 0 0 Extortion/Blackmail 0 0 0 0 Fraud - False Pretenses 0 0 0 0 Fraud - Welfare 0 0 0 0 Fraud - Welfare 0 0 0 0 Fraud - Wire 0 0 0 0 Robbery 0 0 0 0	Forcible Fondling	0	0	0	0
Aggravated Assault 12 7 7 Simple Assault 16 9 7 Intimidation 2 1 0 Stalking 0 0 0 Crimes Against Property 0 0 0 Arson 0 0 0 0 Bribery 0 0 0 0 Burglary 8 2 0 0 Counterfeiting/Forgery 0 0 0 0 Burglary 8 2 0 0 0 Counterfeiting/Forgery 0 <td>Incest</td> <td>0</td> <td>0</td> <td>0</td> <td>0</td>	Incest	0	0	0	0
Simple Assault 16 9 7 Intimidation 2 1 0 Stalking 0 0 0 Crimes Against Property 0 0 0 Bribery 0 0 0 0 Burglary 8 2 0 0 0 Counterfeiting/Forgery 0 <	Statutory Rape	0	0	0	0
Intimidation	Aggravated Assault	12	7	7	0
Stalking	Simple Assault	16	9	7	1
Crimes Against Property Arson 0 0 0 Bribery 0 0 0 Burglary 8 2 0 Counterfeiting/Forgery 0 0 0 Destruction/Damage/Vandalism 14 0 0 Embezzlement 0 0 0 Extortion/Blackmail 0 0 0 Extortion/Blackmail 0 0 0 Fraud - False Pretenses 0 0 0 Fraud - False Pretenses 0 0 0 Fraud - Credit Card/ATM 0 0 0 Fraud - Impersonation 2 0 0 Fraud - Welfare 0 0 0	Intimidation	2	1	0	0
Arson	Stalking	0	0	0	0
Arson	Crimes Against Property				
Bribery 0 0 0 Burglary 8 2 0 Counterfeiting/Forgery 0 0 0 Destruction/Damage/Vandalism 14 0 0 Embezzlement 0 0 0 Extortion/Blackmail 0 0 0 Fraud - False Pretenses 0 0 0 Fraud - False Pretenses 0 0 0 Fraud - Credit Card/ATM 0 0 0 Fraud - Impersonation 2 0 0 Fraud - Welfare 0 0 0 Fraud - Welfare 0 0 0 Fraud - Wire 0 0 0 Motor Velfare 0 0 0 Fraud - Wire 0 0 0 Robbery 0 0 0 Stolen Property Offenses 0 0 0 Theft - Pocket-picking 0 0 0 Theft - Porsalching		0	0	0	0
Burglary	Bribery	0	0	0	0
Counterfeiting/Forgery 0 0 0 Destruction/Damage/Vandalism 14 0 0 Embezzlement 0 0 0 Extortion/Blackmail 0 0 0 Fraud - False Pretenses 0 0 0 Fraud - Gredit Card/ATM 0 0 0 Fraud - Welfare 0 0 0 Stolen Property Offenses 0 0 0 Theft - Pocket-picking 0 0 0 Theft -	'	8	2	0	3
Destruction/Damage/Vandalism		1	0	0	0
Embezzlement 0 0 0 Extortion/Blackmail 0 0 0 Fraud - False Pretenses 0 0 0 Fraud - Credit Card/ATM 0 0 0 Fraud - Univered Property of Praud - Wire 0 0 0 Fraud - Wire 0 0 0 Motor Vehicle Theft 2 0 0 Robbery 0 0 0 Stolen Property Offenses 0 0 0 Theft - Pocket-picking 0 0 0 Theft - Porse Snatching 0 0 0 Theft - Purse Snatching 0 0 0 Theft - Shoplifting 0 0 0 Theft - Shoplifting 0 0 0 Theft From Building 2 0 0 Theft From Motor Vehicle 3 0 0 Theft of Motor Vehicle Parts 2 0 0 Theft - All Other Larceny 17 1 <td></td> <td></td> <td>_</td> <td></td> <td>0</td>			_		0
Extortion/Blackmail	Ī	0			0
Fraud - False Pretenses 0 0 0 Fraud - Credit Card/ATM 0 0 0 Fraud - Impersonation 2 0 0 Fraud - Welfare 0 0 0 Fraud - Wire 0 0 0 Motor Vehicle Theft 2 0 0 Robbery 0 0 0 Stolen Property Offenses 0 0 0 Theft - Pocket-picking 0 0 0 Theft - Pocket-picking 0 0 0 Theft - Purse Snatching 0 0 0 Theft - Shoplifting 0 0 0 Theft - Shoplifting 0 0 0 Theft From Building 2 0 0 Theft From Coin Machine 0 0 0 Theft From Motor Vehicle 3 0 0 Theft of Motor Vehicle Parts 2 0 0 Theft - All Other Larceny 17 1			_		0
Fraud - Credit Card/ATM 0 0 0 Fraud - Impersonation 2 0 0 Fraud - Welfare 0 0 0 Fraud - Wire 0 0 0 Motor Vehicle Theft 2 0 0 Robbery 0 0 0 Stolen Property Offenses 0 0 0 Theft - Pocket-picking 0 0 0 Theft - Pocket-picking 0 0 0 Theft - Purse Snatching 0 0 0 Theft - Purse Snatching 0 0 0 Theft - Shoplifting 0 0 0 Theft - Shoplifting 2 0 0 Theft From Building 2 0 0 Theft From Motor Vehicle 3 0 0 Theft of Motor Vehicle Parts 2 0 0 Theft - All Other Larceny 17 1 1 Crimes Against Society Drug/Narcotic Equipm			_	_	0
Fraud - Impersonation 2 0 0 Fraud - Welfare 0 0 0 Fraud - Wire 0 0 0 Motor Vehicle Theft 2 0 0 Robbery 0 0 0 Stolen Property Offenses 0 0 0 Theft - Pocket-picking 0 0 0 Theft - Purse Snatching 0 0 0 Theft - Shoplifting 0 0 0 Theft - Shoplifting 0 0 0 Theft From Building 2 0 0 Theft From Motor Vehicle 3 0 0 Theft From Motor Vehicle Parts 2 0 0 Theft - All Other Larceny 17 1 1 Crimes Against Society 0 0 0 Drug/Narcotic Violations 9 7 7 Drug/Narcotic Equipment Violations 0 0 0 Gambling - Betting/Wagering 0 0		1	_	_	0
Fraud - Welfare 0 0 0 Fraud - Wire 0 0 0 Motor Vehicle Theft 2 0 0 Robbery 0 0 0 Stolen Property Offenses 0 0 0 Theft - Pocket-picking 0 0 0 Theft - Shoplifing 0 0 0 Theft - Shoplifing 2 0 0 Theft From Building 2 0 0 Theft From Motor Vehicle 3 0 0 Theft - All Other Larceny 17 1 1 Crimes Against Society 9 7 7	Fraud - Impersonation		0	0	0
Motor Vehicle Theft 2 0 0 Robbery 0 0 0 Stolen Property Offenses 0 0 0 Theft - Pocket-picking 0 0 0 Theft - Purse Snatching 0 0 0 Theft - Purse Snatching 0 0 0 Theft - Shoplifting 0 0 0 Theft From Building 2 0 0 Theft From Coin Machine 0 0 0 Theft From Motor Vehicle 3 0 0 Theft of Motor Vehicle Parts 2 0 0 Theft - All Other Larceny 17 1 1 Crimes Against Society Drug/Narcotic Violations 9 7 7 Drug/Narcotic Equipment Violations 0 0 0 Gambling - Betting/Wagering 0 0 0 Gambling - Equipment Violations 0 0 0 Gambling - Sports Tampering 0 0 0 <td></td> <td>0</td> <td>0</td> <td>0</td> <td>0</td>		0	0	0	0
Motor Vehicle Theft 2 0 0 Robbery 0 0 0 Stolen Property Offenses 0 0 0 Theft - Pocket-picking 0 0 0 Theft - Purse Snatching 0 0 0 Theft - Purse Snatching 0 0 0 Theft - Shoplifting 0 0 0 Theft From Building 2 0 0 Theft From Coin Machine 0 0 0 Theft From Motor Vehicle 3 0 0 Theft of Motor Vehicle Parts 2 0 0 Theft - All Other Larceny 17 1 1 Crimes Against Society Drug/Narcotic Violations 9 7 7 Drug/Narcotic Equipment Violations 0 0 0 Gambling - Betting/Wagering 0 0 0 Gambling - Equipment Violations 0 0 0 Gambling - Sports Tampering 0 0 0 <td>Fraud - Wire</td> <td>0</td> <td>0</td> <td>0</td> <td>0</td>	Fraud - Wire	0	0	0	0
Robbery 0 0 0 Stolen Property Offenses 0 0 0 Theft - Pocket-picking 0 0 0 Theft - Purse Snatching 0 0 0 Theft - Shoplifting 0 0 0 Theft From Building 2 0 0 Theft From Coin Machine 0 0 0 Theft From Motor Vehicle 3 0 0 Theft of Motor Vehicle Parts 2 0 0 Theft - All Other Larceny 17 1 1 Crimes Against Society 17 1 1 Drug/Narcotic Violations 9 7 7 Drug/Narcotic Equipment Violations 9 0 0 Gambling - Betting/Wagering 0 0 0 Gambling - Equipment Violations 0 0 0 Gambling - Sports Tampering 0 0 0 Pornography/Obscene Material 0 0 0 Prostitution Ass	Motor Vehicle Theft				0
Stolen Property Offenses 0	Robberv				0
Theft - Pocket-picking 0 0 0 Theft - Purse Snatching 0 0 0 Theft - Shoplifting 0 0 0 Theft From Building 2 0 0 Theft From Coin Machine 0 0 0 Theft From Motor Vehicle 3 0 0 Theft of Motor Vehicle Parts 2 0 0 Theft - All Other Larceny 17 1 1 Crimes Against Society Drug/Narcotic Violations 9 7 7 Drug/Narcotic Equipment Violations 0 0 0 Gambling - Betting/Wagering 0 0 0 Gambling - Coperating/Promoting 0 0 0 Gambling - Sports Tampering 0 0 0 Pornography/Obscene Material 0 0 0 Prostitution 0 0 0 Prostitution Assisting/Promoting 0 0 0	'	1	_	_	0
Theft - Purse Snatching 0 0 0 Theft - Shoplifting 0 0 0 Theft From Building 2 0 0 Theft From Coin Machine 0 0 0 Theft From Motor Vehicle 3 0 0 Theft of Motor Vehicle Parts 2 0 0 Theft - All Other Larceny 17 1 1 Crimes Against Society Drug/Narcotic Violations 9 7 7 Drug/Narcotic Equipment Violations 0 0 0 Gambling - Betting/Wagering 0 0 0 Gambling - Operating/Promoting 0 0 0 Gambling - Sports Tampering 0 0 0 Pornography/Obscene Material 0 0 0 Prostitution 0 0 0		1	0		0
Theft - Shoplifting 0 0 0 Theft From Building 2 0 0 Theft From Coin Machine 0 0 0 Theft From Motor Vehicle 3 0 0 Theft of Motor Vehicle Parts 2 0 0 Theft - All Other Larceny 17 1 1 Crimes Against Society Drug/Narcotic Violations 9 7 7 Drug/Narcotic Equipment Violations 0 0 0 Gambling - Betting/Wagering 0 0 0 Gambling - Operating/Promoting 0 0 0 Gambling - Sports Tampering 0 0 0 Pornography/Obscene Material 0 0 0 Prostitution 0 0 0 Prostitution Assisting/Promoting 0 0 0		0			0
Theft From Building 2 0 0 Theft From Coin Machine 0 0 0 Theft From Motor Vehicle 3 0 0 Theft of Motor Vehicle Parts 2 0 0 Theft - All Other Larceny 17 1 1 Crimes Against Society Drug/Narcotic Violations 9 7 7 Drug/Narcotic Equipment Violations 0 0 0 Gambling - Betting/Wagering 0 0 0 Gambling - Operating/Promoting 0 0 0 Gambling - Equipment Violations 0 0 0 Gambling - Sports Tampering 0 0 0 Pornography/Obscene Material 0 0 0 Prostitution 0 0 0			0	0	0
Theft From Coin Machine 0 0 0 Theft From Motor Vehicle 3 0 0 Theft of Motor Vehicle Parts 2 0 0 Theft - All Other Larceny 17 1 1 Crimes Against Society Drug/Narcotic Violations 9 7 7 Drug/Narcotic Equipment Violations 0 0 0 Gambling - Betting/Wagering 0 0 0 Gambling - Operating/Promoting 0 0 0 Gambling - Equipment Violations 0 0 0 Gambling - Sports Tampering 0 0 0 Pornography/Obscene Material 0 0 0 Prostitution 0 0 0					0
Theft From Motor Vehicle 3 0 0 Theft of Motor Vehicle Parts 2 0 0 Theft - All Other Larceny 17 1 1 Crimes Against Society Drug/Narcotic Violations 9 7 7 Drug/Narcotic Equipment Violations 0 0 0 Gambling - Betting/Wagering 0 0 0 Gambling - Operating/Promoting 0 0 0 Gambling - Equipment Violations 0 0 0 Gambling - Sports Tampering 0 0 0 Pornography/Obscene Material 0 0 0 Prostitution 0 0 0 Prostitution Assisting/Promoting 0 0 0		1			0
Theft of Motor Vehicle Parts 2 0 0 Theft - All Other Larceny 17 1 1 Crimes Against Society Drug/Narcotic Violations 9 7 7 Drug/Narcotic Equipment Violations 0 0 0 Gambling - Betting/Wagering 0 0 0 Gambling - Operating/Promoting 0 0 0 Gambling - Equipment Violations 0 0 0 Gambling - Sports Tampering 0 0 0 Pornography/Obscene Material 0 0 0 Prostitution 0 0 0 Prostitution Assisting/Promoting 0 0 0			_		0
Theft - All Other Larceny 17 1 1 Crimes Against Society 9 7 7 Drug/Narcotic Violations 9 7 7 Drug/Narcotic Equipment Violations 0 0 0 Gambling - Betting/Wagering 0 0 0 Gambling - Operating/Promoting 0 0 0 Gambling - Equipment Violations 0 0 0 Gambling - Sports Tampering 0 0 0 Pornography/Obscene Material 0 0 0 Prostitution 0 0 0 Prostitution Assisting/Promoting 0 0 0			_		0
Crimes Against Society 9 7 7 Drug/Narcotic Violations 9 7 7 Drug/Narcotic Equipment Violations 0 0 0 Gambling - Betting/Wagering 0 0 0 Gambling - Operating/Promoting 0 0 0 Gambling - Equipment Violations 0 0 0 Gambling - Sports Tampering 0 0 0 Pornography/Obscene Material 0 0 0 Prostitution 0 0 0 Prostitution Assisting/Promoting 0 0 0					0
Drug/Narcotic Violations 9 7 7 Drug/Narcotic Equipment Violations 0 0 0 Gambling - Betting/Wagering 0 0 0 Gambling - Operating/Promoting 0 0 0 Gambling - Equipment Violations 0 0 0 Gambling - Sports Tampering 0 0 0 Pornography/Obscene Material 0 0 0 Prostitution 0 0 0 Prostitution Assisting/Promoting 0 0 0	·				
Drug/Narcotic Equipment Violations 0 0 0 Gambling - Betting/Wagering 0 0 0 Gambling - Operating/Promoting 0 0 0 Gambling - Equipment Violations 0 0 0 Gambling - Sports Tampering 0 0 0 Pornography/Obscene Material 0 0 0 Prostitution 0 0 0 Prostitution Assisting/Promoting 0 0 0		9	7	7	0
Gambling - Betting/Wagering 0 0 0 Gambling - Operating/Promoting 0 0 0 Gambling - Equipment Violations 0 0 0 Gambling - Sports Tampering 0 0 0 Pornography/Obscene Material 0 0 0 Prostitution 0 0 0 Prostitution Assisting/Promoting 0 0 0	~	1			0
Gambling - Operating/Promoting 0 0 0 Gambling - Equipment Violations 0 0 0 Gambling - Sports Tampering 0 0 0 Pornography/Obscene Material 0 0 0 Prostitution 0 0 0 Prostitution Assisting/Promoting 0 0 0	· ·	1			0
Gambling - Equipment Violations 0 0 0 Gambling - Sports Tampering 0 0 0 Pornography/Obscene Material 0 0 0 Prostitution 0 0 0 Prostitution Assisting/Promoting 0 0 0					0
Gambling - Sports Tampering 0 0 0 Pornography/Obscene Material 0 0 0 Prostitution 0 0 0 Prostitution Assisting/Promoting 0 0 0		1	_		0
Pornography/Obscene Material 0 0 0 Prostitution 0 0 0 Prostitution Assisting/Promoting 0 0 0	I				0
Prostitution 0 0 0 0 Prostitution Assisting/Promoting 0 0 0		1			
Prostitution Assisting/Promoting 0 0 0					0
		1	_		
1 Capa = arr + iolationo I = TI = TI = TI					0
			•		4



Gates Police Department - 2008

2007 Population Estimate	853
Offense Overview	
Offense Total	21
Number Cleared	1
Percent Cleared	4.76 %
Group A Crimes per 100,000 population	2,461.9
Arrest Overview	
Total Arrests	1
Adult Arrests	1
Juvenile Arrests	0
Unknown Age	0
Arrests per 100,000 population	117.2
Average number offenses/incident	1.00

Domestic Violence Victims		
Offense	Reported	Cleared
Murder	0	0
Aggravated Assault	0	0
Simple Assault	2	0
Intimidation	0	0
Stalking	0	0
Forcible Rape	0	0
Forcible Sodomy	0	0
Sexual Assault W/Object	0	0
Forcible Fondling	0	0
Incest	0	0
Statutory Rape	0	0
Kidnaping/Abduction	0	0
Total	2	0

TIBRS Group B Arrests		
Offense	Adult	Juvenile
Bad Checks	0	0
Curfew/Vagrancy	0	0
Disorderly Conduct	0	0
DUI	0	0
Drunkenness	0	0
Family-Non Violent	0	0
Liquor Law Violations	0	0
Peeping Tom	0	0
Runaway	0	0
Trespass	0	0
All Other Offenses	0	0
Total Group B	0	0

	Offenses		Arrests	
TIBRS Group A Offenses	Reported	Cleared	Adult	Juvenile
Crimes Against Persons				
Murder	0	0	0	0
Negligent Manslaughter	0	0	0	0
Kidnaping/Abduction	0	0	0	0
Forcible Rape	0	0	0	0
Forcible Sodomy	0	0	0	0
Sexual Assault W/Object	0	0	0	0
Forcible Fondling	0	0	0	0
Incest	0	0	0	0
Statutory Rape	0	0	0	0
Aggravated Assault	1	0	0	0
Simple Assault	3	0	0	0
Intimidation	0	0	0	0
Stalking	0	0	0	0
Crimes Against Property				
Arson	0	0	0	0
Bribery	0	0	0	0
Burglary	9	0	0	0
Counterfeiting/Forgery	0	0	0	0
Destruction/Damage/Vandalism	3	0	0	0
Embezzlement		0		
Extortion/Blackmail	0	_	0	0
Fraud - False Pretenses		0		
Fraud - Faise Pretenses Fraud - Credit Card/ATM	0	0	0	0
	0	_	0	0
Fraud - Impersonation Fraud - Welfare	1	0	0	0 0
	0	_	0	_
Fraud - Wire	0	0	0	0
Motor Vehicle Theft	1	0	0	0
Robbery	1	0	0	0
Stolen Property Offenses	0	0	0	0
Theft - Pocket-picking	0	0	0	0
Theft - Purse Snatching	0	0	0	0
Theft - Shoplifting	0	0	0	0
Theft From Building	0	0	0	0
Theft From Coin Machine	0	0	0	0
Theft From Motor Vehicle	1	0	0	0
Theft of Motor Vehicle Parts	0	0	0	0
Theft - All Other Larceny	0	0	0	0
Crimes Against Society				
Drug/Narcotic Violations	1	1	1	0
Drug/Narcotic Equipment Violations	0	0	0	0
Gambling - Betting/Wagering	0	0	0	0
Gambling - Operating/Promoting	0	0	0	0
Gambling - Equipment Violations	0	0	0	0
Gambling - Sports Tampering	0	0	0	0
Pornography/Obscene Material	0	0	0	0
Prostitution	0	0	0	0
Prostitution Assisting/Promoting	0	0	0	0
Weapon Law Violations	0	0	0	0
Total Group A Offenses	21	1	1	0



Gatlinburg Police Department - 2008

2007 Population Estimate	5,433
Offense Overview	
Offense Total	1,264
Number Cleared	448
Percent Cleared	35.44 %
Group A Crimes per 100,000 population	23,265.2
Arrest Overview	
Total Arrests	1,547
Adult Arrests	1,484
Juvenile Arrests	63
Unknown Age	0
Arrests per 100,000 population	28,474.1
Average number offenses/incident	1.11

Domestic Violence Victims		
Offense	Reported	Cleared
Murder	0	0
Aggravated Assault	3	2
Simple Assault	60	31
Intimidation	10	2
Stalking	1	0
Forcible Rape	1	1
Forcible Sodomy	0	0
Sexual Assault W/Object	0	0
Forcible Fondling	0	0
Incest	1	0
Statutory Rape	1	0
Kidnaping/Abduction	0	0
Total	77	36

TIBRS Group B Arrests		
Offense	Adult	Juvenile
Bad Checks	0	0
Curfew/Vagrancy	0	0
Disorderly Conduct	45	7
DUI	88	0
Drunkenness	692	4
Family-Non Violent	3	0
Liquor Law Violations	133	4
Peeping Tom	0	0
Runaway	0	3
Trespass	6	1
All Other Offenses	177	11
Total Group B	1,144	30

Crimes Against Persons		Offenses		Arrests	
Murder 0 0 0 Negligent Manslaughter 0 0 0 Kidnaping/Abduction 1 1 1 Forcible Rape 6 3 2 Forcible Sodomy 1 0 0 Sexual Assault W/Object 0 0 0 Forcible Fondling 3 0 0 Incest 1 0 0 Statutory Rape 2 0 0 Aggravated Assault 26 16 11 Simple Assault 123 56 46 Intrinidation 43 7 3 Stalking 1 0 0 Crimes Against Property 2 4 1 Arson 4 1 1 Bribery 0 0 0 Bribery 0 0 0 Burglary 244 15 14 Counterfeiting/Forgery 23 6 7<	TIBRS Group A Offenses	Reported	Cleared	Adult	Juvenile
Negligent Manslaughter 0 0 Kidnaping/Abduction 1 1 1 Forcible Rape 6 3 2 Forcible Sodomy 1 0 0 Sexual Assault W/Object 0 0 0 Forcible Fondling 3 0 0 Incest 1 0 0 Statutory Rape 2 0 0 Aggravated Assault 26 16 11 Simple Assault 123 56 46 Intimidation 43 7 3 Stalking 1 0 0 Crimes Against Property 0 0 0 Arson 4 1 1 1 Bribery 0 0 0 0 Burglary 244 15 14 14 Counterfeiting/Forgery 23 6 7 Destruction/Damage/Vandalism 114 18 11 E	Crimes Against Persons				
Kidnaping/Abduction 1 1 1 1 Forcible Rape 6 3 2 Forcible Sodomy 1 0 0 Sexual Assault W/Object 0	Murder	0	0	0	0
Kidnaping/Abduction 1 1 1 1 Forcible Rape 6 3 2 Forcible Rape 6 3 2 Forcible Sodomy 1 0 0 D Sexual Assault W/Object 0 0 0 D Forcible Fondling 3 0 0 D	Negligent Manslaughter	0	0	0	0
Forcible Rape Forcible Sodomy		1	1	1	0
Forcible Sodomy Sexual Assault W/Object Forcible Fondling Incest I 0 0 Forcible Fondling Incest I 0 0 Aggravated Assault Simple Assault Simple Assault Simple Assault Intimidation Stalking I 0 0 Crimes Against Property Arson Bribery Bribery Bribery Bribery Counterfeiting/Forgery Pestruction/Damage/Vandalism III 18 Embezzlement Extortion/Blackmail I 1 0 0 Fraud - False Pretenses Fraud - Credit Card/ATM Fraud - Welfare Fraud - Wire Motor Vehicle Theft Robbery Solon Property Offenses Theft - Pocket-picking Theft - Pocket-picking Theft - Porcket-picking Theft From Goin Machine Theft From Goin Machine Theft From Goin Machine Theft - From Goin Machine Theft - From Goin Machine Theft - All Other Larceny Drug/Narcotic Equipment Violations Gambling - Sports Tampering Pornography/Obscene Material Prostitution O 0 D 0 Prostitution O 0 O 0 O 0 O 0 O 0 O 0 O 0 O		6	3	2	0
Sexual Assault W/Object 0 0 0 Forcible Fondling 3 0 0 Incest 1 0 0 Statutory Rape 2 0 0 Aggravated Assault 26 16 11 Simple Assault 123 56 46 Intimidation 43 7 3 Stalking 1 0 0 Crimes Against Property 1 0 0 Grimes Against Property 1 1 1 1 Arson 4 1 1 1 1 1 1 1 1 1 1 1 1 1 1 1 2 2 4 1 1 1 1 1 1 1 1 1 1 1 1 2 1 1 1 1 2 1 1 1 1 1 1	•	1		0	0
Forcible Fondling		0	0	0	0
Incest	· · · · · · · · · · · · · · · · · · ·	3	0	0	0
Aggravated Assault 26 16 11 Simple Assault 123 56 46 Intimidation 43 7 3 Stalking 1 0 0 Crimes Against Property A 1 1 Arson 4 1 1 Bribery 0 0 0 Burglary 244 15 14 Counterfeiting/Forgery 23 6 7 Destruction/Damage/Vandalism 114 18 11 Embezzlement 24 6 6 Extortion/Blackmail 1 0 0 Fraud - False Pretenses 37 8 3 Fraud - False Pretenses 37 8 3 Fraud - Unpersonation 0 0 0 Fraud				0	0
Aggravated Assault 26 16 11 Simple Assault 123 56 46 Intimidation 43 7 3 Stalking 1 0 0 Crimes Against Property A 1 1 Arson 4 1 1 Bribery 0 0 0 Burglary 244 15 14 Counterfeiting/Forgery 23 6 7 Destruction/Damage/Vandalism 114 18 11 Embezzlement 24 6 6 Extortion/Blackmail 1 0 0 Fraud - False Pretenses 37 8 3 Fraud - False Pretenses 37 8 3 Fraud - Unpersonation 0 0 0 Fraud	 Statutory Rape	2	0	0	0
Simple Assault 123 56 46 Intimidation 43 7 3 Stalking 1 0 0 Crimes Against Property Arson 4 1 1 Bribery 0 0 0 Burglary 244 15 14 Counterfeiting/Forgery 23 6 7 Destruction/Damage/Vandalism 114 18 11 Embezzlement 24 6 6 Extortion/Blackmail 1 0 0 Fraud - False Pretenses 37 8 3 Fraud - False Pretenses 37 8 3 Fraud - Longersonation 0 0 0 Fraud - Welfare 0 0 0 Fraud - Welfare 0 0 0 Fraud - Wire 1 0 0 Motor Velicle Theft 20 3 2 Robbery 6 2 2	' '		_		0
Intimidation		123		46	2
Stalking 1 0 0 Crimes Against Property Arson 4 1 1 Bribery 0 0 0 0 Burglary 244 15 14 Counterfeiting/Forgery 23 6 7 Destruction/Damage/Vandalism 114 18 11 Embezzlement 24 6 6 Extortion/Blackmail 1 0 0 Fraud - False Pretenses 37 8 3 Fraud - False Pretenses 37 8 3 Fraud - Urgersonation 0 0 0 Fraud - Impersonation 0 0 0 Fraud - Welfare 0 0 0 Fraud - Welfare 0 0 0 Fraud - Welfare 1 0 0 Fraud - Welfare 1 0 0 Forberty 0ffenses 0 0 Stolen Property Offenses 0 0 0	'				2
Crimes Against Property Arson 4 1 1 Bribery 0 0 0 Burglary 244 15 14 Counterfeiting/Forgery 23 6 7 Destruction/Damage/Vandalism 114 18 11 Embezzlement 24 6 6 Extortion/Blackmail 1 0 0 Fraud - False Pretenses 37 8 3 Fraud - False Pretenses 37 8 3 Fraud - Credit Card/ATM 18 6 6 Fraud - Impersonation 0 0 0 Fraud - Welfare 0 0 0 Fraud - Welfare 1 0	Stalking		0		0
Arson 4 1 1 Bribery 0 0 0 Burglary 244 15 14 Counterfeiting/Forgery 23 6 7 Destruction/Damage/Vandalism 114 18 11 Embezzlement 24 6 6 Extortion/Blackmail 1 0 0 Fraud - False Pretenses 37 8 3 Fraud - False Pretenses 37 8 3 Fraud - Credit Card/ATM 18 6 6 Fraud - Impersonation 0 0 0 Fraud - Welfare 0 0 0 Fraud - Welfare 0 0 0 Fraud - Wire 1 0 0 Motor Velfare 1 0 0 Fraud - Wire 1 0 0 Motor Velicle Theft 20 3 2 Robbery 6 2 2 Stolen Property Offenses 0 0 0 Theft - Pocket-picking 2 1 <td></td> <td></td> <td></td> <td></td> <td></td>					
Bribery 0 0 0 Burglary 244 15 14 Counterfeiting/Forgery 23 6 7 Destruction/Damage/Vandalism 114 18 11 Embezzlement 24 6 6 Extortion/Blackmail 1 0 0 Fraud - False Pretenses 37 8 3 Fraud - False Pretenses 37 8 3 Fraud - Credit Card/ATM 18 6 6 Fraud - Impersonation 0 0 0 Fraud - Welfare 1 0 0 Fraud - Welfare 1 0 0 Fraud - Veli		4	1	1	0
Burglary	Bribery	0	0	0	0
Counterfeiting/Forgery 23 6 7 Destruction/Damage/Vandalism 114 18 11 Embezzlement 24 6 6 Extortion/Blackmail 1 0 0 Fraud - False Pretenses 37 8 3 Fraud - Gredit Card/ATM 18 6 6 Fraud - Impersonation 0 0 0 Fraud - Welfare 1 0 0 Fraud - Welfare 1 0 0 Fraud - Welfare 1 0 0 Theft - Po	'	244			6
Destruction/Damage/Vandalism	_ · ·	23		7	0
Embezzlement 24 6 6 Extortion/Blackmail 1 0 0 Fraud - False Pretenses 37 8 3 Fraud - Credit Card/ATM 18 6 6 Fraud - Impersonation 0 0 0 Fraud - Welfare 0 0 0 Fraud - Wire 1 0 0 Motor Vehicle Theft 20 3 2 Robbery 6 2 2 Stolen Property Offenses 0 0 0 Theft - Pocket-picking 2 1 1 Theft - Poscket-picking 2 1 1 Theft - Poscket-picking 2 1 1 Theft - Poscket-picking 2 0 0 Theft - Poscket-picking 2 1 1 Theft - Poscket-picking 2 1 1 Theft - Poscket-picking 2 2 9 19 1 Theft From Building 135			_	11	2
Extortion/Blackmail	Ī	24		6	0
Fraud - False Pretenses 37 8 3 Fraud - Credit Card/ATM 18 6 6 Fraud - Impersonation 0 0 0 Fraud - Welfare 0 0 0 Fraud - Wire 1 0 0 Fraud - Wire 1 0 0 Motor Vehicle Theft 20 3 2 Robbery 6 2 2 Stolen Property Offenses 0 0 0 Theft - Pocket-picking 2 1 1 Theft - Pocket-picking 2 1 1 Theft - Purse Snatching 2 0 0 Theft - Purse Snatching 2 0 0 Theft - Purse Snatching 2 0 0 Theft - Shoplifting 52 29 19 1 Theft - Shoplifting 135 12 9 Theft From Building 135 12 9 Theft From Motor Vehicle Parts 10	Extortion/Blackmail				0
Fraud - Credit Card/ATM 18 6 6 Fraud - Impersonation 0 0 0 Fraud - Welfare 0 0 0 Fraud - Wire 1 0 0 Motor Vehicle Theft 20 3 2 Robbery 6 2 2 Stolen Property Offenses 0 0 0 Theft - Pocket-picking 2 1 1 Theft - Purse Snatching 2 0 0 Theft - Purse Snatching 2 0 0 Theft - Shoplifting 52 29 19 1 Theft - Shoplifting 135 12 9 1 Theft From Building 135 12 9 1 Theft From Coin Machine 10 1 3 1 Theft From Motor Vehicle 48 4 6 4 6 4 6 4 6 7 4 6 7 4 6 7 4 </td <td>Fraud - False Pretenses</td> <td>37</td> <td></td> <td></td> <td>0</td>	Fraud - False Pretenses	37			0
Fraud - Impersonation 0 0 0 Fraud - Welfare 0 0 0 Fraud - Wire 1 0 0 Motor Vehicle Theft 20 3 2 Robbery 6 2 2 Stolen Property Offenses 0 0 0 Theft - Pocket-picking 2 1 1 Theft - Porse Snatching 2 0 0 Theft - Purse Snatching 2 0 0 Theft - Pocket-picking 2 1 1 Theft - Porse Snatching 2 0 0 Theft - Shoplifting 52 29 19 1 Theft - Shoplifting 135 12 9 1 Theft From Building 135 12 9 1 Theft From Motor Vehicle 48 4 6 1 Theft of Motor Vehicle Parts 10 0 0 0 Theft - All Other Larceny 52 8 6					0
Fraud - Welfare 0 0 0 Fraud - Wire 1 0 0 Motor Vehicle Theft 20 3 2 Robbery 6 2 2 Stolen Property Offenses 0 0 0 Theft - Pocket-picking 2 1 1 Theft - Pocket-picking 2 1 1 Theft - Purse Snatching 2 0 0 Theft - Purse Snatching 2 0 0 Theft - Purse Snatching 2 0 0 Theft - Shoplifting 52 29 19 1 Theft - Shoplifting 135 12 9 Theft From Building 135 12 9 Theft From Motor Vehicle 48 4 6 Theft of Motor Vehicle Parts 10 0 0 Theft - All Other Larceny 52 8 6 Crimes Against Society 52 8 6 Drug/Narcotic Equipment Violations	Fraud - Impersonation	0			0
Fraud - Wire 1 0 0 Motor Vehicle Theft 20 3 2 Robbery 6 2 2 Stolen Property Offenses 0 0 0 Theft - Pocket-picking 2 1 1 Theft - Purse Snatching 2 0 0 Theft - Purse Snatching 2 0 0 Theft - Shoplifting 52 29 19 1 Theft From Building 135 12 9 Theft From Coin Machine 10 1 3 1 Theft From Motor Vehicle 48 4 6 Theft of Motor Vehicle Parts 10 0 0 Theft - All Other Larceny 52 8 6 Crimes Against Society 52 8 6 Drug/Narcotic Violations 154 149 144 Drug/Narcotic Equipment Violations 80 78 26 Gambling - Betting/Wagering 0 0 0	· ·	0			0
Robbery 6 2 2 Stolen Property Offenses 0 0 0 Theft - Pocket-picking 2 1 1 Theft - Purse Snatching 2 0 0 Theft - Purse Snatching 2 0 0 Theft - Shoplifting 52 29 19 1 Theft From Building 135 12 9 Theft From Coin Machine 10 1 3 Theft From Motor Vehicle 48 4 6 Theft of Motor Vehicle Parts 10 0 0 Theft - All Other Larceny 52 8 6 Crimes Against Society 0 0 0 Drug/Narcotic Violations 154 149 144 Drug/Narcotic Equipment Violations 80 78 26 Gambling - Betting/Wagering 0 0 0 Gambling - Equipment Violations 0 0 0 Gambling - Sports Tampering 0 0 0 <t< td=""><td>Fraud - Wire</td><td>1</td><td>0</td><td>0</td><td>0</td></t<>	Fraud - Wire	1	0	0	0
Robbery 6 2 2 Stolen Property Offenses 0 0 0 Theft - Pocket-picking 2 1 1 Theft - Purse Snatching 2 0 0 Theft - Purse Snatching 2 0 0 Theft - Shoplifting 52 29 19 1 Theft From Building 135 12 9 Theft From Coin Machine 10 1 3 Theft From Motor Vehicle 48 4 6 Theft of Motor Vehicle Parts 10 0 0 Theft - All Other Larceny 52 8 6 Crimes Against Society 0 0 0 Drug/Narcotic Violations 154 149 144 Drug/Narcotic Equipment Violations 80 78 26 Gambling - Betting/Wagering 0 0 0 Gambling - Equipment Violations 0 0 0 Gambling - Sports Tampering 0 0 0 <t< td=""><td>Motor Vehicle Theft</td><td>20</td><td></td><td></td><td>1</td></t<>	Motor Vehicle Theft	20			1
Stolen Property Offenses 0 0 0 0 0 1 1 1 1 1	Robberv				0
Theft - Pocket-picking 2 1 1 Theft - Purse Snatching 2 0 0 Theft - Shoplifting 52 29 19 1 Theft From Building 135 12 9 Theft From Coin Machine 10 1 3 Theft From Motor Vehicle 48 4 6 Theft of Motor Vehicle Parts 10 0 0 Theft - All Other Larceny 52 8 6 Crimes Against Society Drug/Narcotic Violations 154 149 144 Drug/Narcotic Equipment Violations 80 78 26 Gambling - Betting/Wagering 0 0 0 Gambling - Operating/Promoting 0 0 0 Gambling - Equipment Violations 0 0 0 Gambling - Sports Tampering 0 0 0 Pornography/Obscene Material 0 0 0 Prostitution 0 0 0	'		0		0
Theft - Purse Snatching 2 0 0 Theft - Shoplifting 52 29 19 1 Theft From Building 135 12 9 Theft From Coin Machine 10 1 3 Theft From Motor Vehicle 48 4 6 Theft of Motor Vehicle Parts 10 0 0 Theft - All Other Larceny 52 8 6 Crimes Against Society Drug/Narcotic Violations 154 149 144 Drug/Narcotic Equipment Violations 80 78 26 Gambling - Betting/Wagering 0 0 0 Gambling - Operating/Promoting 0 0 0 Gambling - Equipment Violations 0 0 0 Gambling - Sports Tampering 0 0 0 Pornography/Obscene Material 0 0 0 Prostitution 0 0 0		_	_	_	0
Theft - Shoplifting 52 29 19 1 Theft From Building 135 12 9 Theft From Coin Machine 10 1 3 Theft From Motor Vehicle 48 4 6 Theft of Motor Vehicle Parts 10 0 0 Theft - All Other Larceny 52 8 6 Crimes Against Society Drug/Narcotic Violations 154 149 144 Drug/Narcotic Equipment Violations 80 78 26 Gambling - Betting/Wagering 0 0 0 Gambling - Operating/Promoting 0 0 0 Gambling - Equipment Violations 0 0 0 Gambling - Sports Tampering 0 0 0 Pornography/Obscene Material 0 0 0 Prostitution 0 0 0		2	0	0	0
Theft From Building 135 12 9 Theft From Coin Machine 10 1 3 Theft From Motor Vehicle 48 4 6 Theft of Motor Vehicle Parts 10 0 0 Theft - All Other Larceny 52 8 6 Crimes Against Society Drug/Narcotic Violations 154 149 144 Drug/Narcotic Equipment Violations 80 78 26 Gambling - Betting/Wagering 0 0 0 Gambling - Operating/Promoting 0 0 0 Gambling - Equipment Violations 0 0 0 Gambling - Sports Tampering 0 0 0 Pornography/Obscene Material 0 0 0 Prostitution 0 0 0	_	52	29	19	12
Theft From Coin Machine 10 1 3 Theft From Motor Vehicle 48 4 6 Theft of Motor Vehicle Parts 10 0 0 Theft - All Other Larceny 52 8 6 Crimes Against Society Drug/Narcotic Violations 154 149 144 Drug/Narcotic Equipment Violations 80 78 26 Gambling - Betting/Wagering 0 0 0 Gambling - Operating/Promoting 0 0 0 Gambling - Equipment Violations 0 0 0 Gambling - Sports Tampering 0 0 0 Pornography/Obscene Material 0 0 0 Prostitution 0 0 0	· -	135	12	9	0
Theft From Motor Vehicle 48 4 6 Theft of Motor Vehicle Parts 10 0 0 Theft - All Other Larceny 52 8 6 Crimes Against Society Drug/Narcotic Violations 154 149 144 Drug/Narcotic Equipment Violations 80 78 26 Gambling - Betting/Wagering 0 0 0 Gambling - Operating/Promoting 0 0 0 Gambling - Equipment Violations 0 0 0 Gambling - Sports Tampering 0 0 0 Pornography/Obscene Material 0 0 0 Prostitution 0 0 0	l		1		0
Theft - All Other Larceny 52 8 6 Crimes Against Society Drug/Narcotic Violations 154 149 144 Drug/Narcotic Equipment Violations 80 78 26 Gambling - Betting/Wagering 0 0 0 Gambling - Operating/Promoting 0 0 0 Gambling - Equipment Violations 0 0 0 Gambling - Sports Tampering 0 0 0 Pornography/Obscene Material 0 0 0 Prostitution 0 0 0			4		1
Theft - All Other Larceny 52 8 6 Crimes Against Society Drug/Narcotic Violations 154 149 144 Drug/Narcotic Equipment Violations 80 78 26 Gambling - Betting/Wagering 0 0 0 Gambling - Operating/Promoting 0 0 0 Gambling - Equipment Violations 0 0 0 Gambling - Sports Tampering 0 0 0 Pornography/Obscene Material 0 0 0 Prostitution 0 0 0			0		0
Crimes Against Society Drug/Narcotic Violations 154 149 144 Drug/Narcotic Equipment Violations 80 78 26 Gambling - Betting/Wagering 0 0 0 Gambling - Operating/Promoting 0 0 0 Gambling - Equipment Violations 0 0 0 Gambling - Sports Tampering 0 0 0 Pornography/Obscene Material 0 0 0 Prostitution 0 0 0					1
Drug/Narcotic Violations 154 149 144 Drug/Narcotic Equipment Violations 80 78 26 Gambling - Betting/Wagering 0 0 0 Gambling - Operating/Promoting 0 0 0 Gambling - Equipment Violations 0 0 0 Gambling - Sports Tampering 0 0 0 Pornography/Obscene Material 0 0 0 Prostitution 0 0 0	·				
Drug/Narcotic Equipment Violations 80 78 26 Gambling - Betting/Wagering 0 0 0 Gambling - Operating/Promoting 0 0 0 Gambling - Equipment Violations 0 0 0 Gambling - Sports Tampering 0 0 0 Pornography/Obscene Material 0 0 0 Prostitution 0 0 0		154	149	144	3
Gambling - Betting/Wagering 0 0 0 Gambling - Operating/Promoting 0 0 0 Gambling - Equipment Violations 0 0 0 Gambling - Sports Tampering 0 0 0 Pornography/Obscene Material 0 0 0 Prostitution 0 0 0	ľ				2
Gambling - Operating/Promoting 0 0 0 Gambling - Equipment Violations 0 0 0 Gambling - Sports Tampering 0 0 0 Pornography/Obscene Material 0 0 0 Prostitution 0 0 0					0
Gambling - Equipment Violations 0 0 0 Gambling - Sports Tampering 0 0 0 Pornography/Obscene Material 0 0 0 Prostitution 0 0 0					0
Gambling - Sports Tampering 0 0 0 Pornography/Obscene Material 0 0 0 Prostitution 0 0 0					0
Pornography/Obscene Material 0 0 0 0 Prostitution 0 0 0					0
Prostitution 0 0 0					0
	I - · ·				0
iprostitution assisting/promoting I ui ui ui al	Prostitution Assisting/Promoting	0	0	0	0
Weapon Law Violations 20 18 11					1
	-				33



Germantown Police Department - 2008

2007 Population Estimate	37,317
Offense Overview	
Offense Total	1,172
Number Cleared	297
Percent Cleared	25.34 %
Group A Crimes per 100,000 population	3,140.7
Arrest Overview	
Total Arrests	1,712
Adult Arrests	1,592
Juvenile Arrests	120
Unknown Age	0
Arrests per 100,000 population	4,587.7
Average number offenses/incident	1.10

Domestic Violence Victims		
Offense	Reported	Cleared
Murder	0	0
Aggravated Assault	6	6
Simple Assault	39	21
Intimidation	14	0
Stalking	2	0
Forcible Rape	3	2
Forcible Sodomy	0	0
Sexual Assault W/Object	0	0
Forcible Fondling	2	0
Incest	0	0
Statutory Rape	1	1
Kidnaping/Abduction	0	0
Total	67	30

TIBRS Group B Arrests		
Offense	Adult	Juvenile
Bad Checks	1	0
Curfew/Vagrancy	0	23
Disorderly Conduct	0	1
DUI	75	3
Drunkenness	22	1
Family-Non Violent	0	0
Liquor Law Violations	1	11
Peeping Tom	0	0
Runaway	0	0
Trespass	0	0
All Other Offenses	1,291	5
Total Group B	1,390	44

	Offenses		Arrests	
TIBRS Group A Offenses	Reported	Cleared	Adult	Juvenile
Crimes Against Persons				
Murder	0	0	0	0
Negligent Manslaughter	0	0	0	0
Kidnaping/Abduction	1	1	0	0
Forcible Rape	3	2	2	0
Forcible Sodomy	0	0	0	0
Sexual Assault W/Object	0	0	0	0
Forcible Fondling	4	2	0	1
Incest	0	0	0	0
Statutory Rape	1	1	0	0
Aggravated Assault	18	14	6	3
Simple Assault	65	33	20	12
Intimidation	46	1	1	0
Stalking	3	0	0	0
Crimes Against Property				
Arson	7	1	0	1
Bribery	0	0	0	0
Burglary	116	8	9	2
Counterfeiting/Forgery	77	35	30	1
Destruction/Damage/Vandalism	112	12	3	16
Embezzlement	11	7	4	0
Extortion/Blackmail	0	0	0	0
Fraud - False Pretenses	26	5	7	0
Fraud - Credit Card/ATM	26	0	0	0
Fraud - Impersonation	25	13	9	1
Fraud - Welfare	0	0	0	0
Fraud - Wire	3	0	0	0
Motor Vehicle Theft	12	1	0	1
Robbery	5	1	2	0
Stolen Property Offenses	2	2	2	0
Theft - Pocket-picking	0	0	0	0
Theft - Purse Snatching	1	0	0	0
Theft - Shoplifting	37	11	12	2
Theft From Building	185	28	19	15
Theft From Coin Machine	1	0	0	0
Theft From Motor Vehicle	170	1	1	0
Theft of Motor Vehicle Parts	32	0	0	0
Theft - All Other Larceny	59	4	5	0
Crimes Against Society				
Drug/Narcotic Violations	73	66	56	20
Drug/Narcotic Equipment Violations	43	41	8	1
Gambling - Betting/Wagering	o	0	0	0
Gambling - Operating/Promoting	0	0	0	0
Gambling - Equipment Violations	o	0	0	0
Gambling - Sports Tampering	0	0	0	0
Pornography/Obscene Material	0	0	0	0
Prostitution	0	0	0	0
Prostitution Assisting/Promoting	0	0	0	0
Weapon Law Violations	8	7	6	0
Total Group A Offenses	1,172	297	202	76



Gibson Police Department - 2008

2007 Population Estimate	400
Offense Overview	
Offense Total	44
Number Cleared	13
Percent Cleared	29.55 %
Group A Crimes per 100,000 population	11,000.0
Arrest Overview	
Total Arrests	21
Adult Arrests	12
Juvenile Arrests	9
Unknown Age	0
Arrests per 100,000 population	5,250.0
Average number offenses/incident	1.22

Domestic Violence Victims		
Offense	Reported	Cleared
Murder	0	0
Aggravated Assault	0	0
Simple Assault	2	0
Intimidation	1	0
Stalking	0	0
Forcible Rape	0	0
Forcible Sodomy	0	0
Sexual Assault W/Object	0	0
Forcible Fondling	0	0
Incest	0	0
Statutory Rape	0	0
Kidnaping/Abduction	0	0
Total	3	0

TIBRS Group B Arrests		
Offense	Adult	Juvenile
Bad Checks	0	0
Curfew/Vagrancy	0	0
Disorderly Conduct	0	0
DUI	2	0
Drunkenness	3	0
Family-Non Violent	0	0
Liquor Law Violations	1	0
Peeping Tom	0	0
Runaway	0	1
Trespass	0	0
All Other Offenses	1	0
Total Group B	7	1

	Offenses		Arrests	
TIBRS Group A Offenses	Reported	Cleared	Adult	Juvenile
Crimes Against Persons				
Murder	0	0	0	0
Negligent Manslaughter	0	0	0	0
Kidnaping/Abduction	0	0	0	0
Forcible Rape	0	0	0	0
Forcible Sodomy	0	0	0	0
Sexual Assault W/Object	0	0	0	0
Forcible Fondling	0	0	0	0
Incest	0	0	0	0
Statutory Rape	0	0	0	C
Aggravated Assault	0	0	0	C
Simple Assault	9	2	0	2
Intimidation	3	0	0	0
Stalking	0	0	0	o
Crimes Against Property				
Arson	0	0	0	0
Bribery	0	0	0	0
Burglary	5	2	1	2
Counterfeiting/Forgery	4	2	1	0
Destruction/Damage/Vandalism	7	2	1	0
Embezzlement	0	0	0	0
Extortion/Blackmail	0	0	0	
Fraud - False Pretenses	0	0	0	
Fraud - Credit Card/ATM	0	0	0	
Fraud - Impersonation	0	0	0	0
Fraud - Welfare	0	0	0	
Fraud - Wire	0	0	0	0
Motor Vehicle Theft	3	0	0	
Robbery	0	0	0	0
'		_	_	_
Stolen Property Offenses	2	0	0	0
Theft - Pocket-picking Theft - Purse Snatching	0	0	0	0
	0	1	ŭ	Ĭ
Theft - Shoplifting	1		0	1
Theft From Building	1	0	0	0
Theft From Coin Machine Theft From Motor Vehicle	0	0	0	0
	0	0	0	0
Theft of Motor Vehicle Parts	1 6	1	1	0
Theft - All Other Larceny Crimes Against Society	0	ı	U	2
Drug/Narcotic Violations	1	1	1	1
Drug/Narcotic Equipment Violations	'	1		_
Gambling - Betting/Wagering		0	0	0
	0	0	0	0
Gambling - Operating/Promoting	0	0	0	
Gambling - Equipment Violations		_		
Gambling - Sports Tampering	0	0	0	0
Pornography/Obscene Material	0	0	0	0
Prostitution	0	0	0	0
Prostitution Assisting/Promoting	0	0	0	0
Weapon Law Violations	0	0	0	0
Total Group A Offenses	44	13	5	8



No data for 03 and 12/08. Please check Crime in Tennessee 2008 www.tncrimeonline.com for updated data.

Gleason Police Department - 2008

2007 Population Estimate	1,395
Offense Overview	
Offense Total	103
Number Cleared	23
Percent Cleared	22.33 %
Group A Crimes per 100,000 population	7,383.5
Arrest Overview	
Total Arrests	40
Adult Arrests	36
Juvenile Arrests	4
Unknown Age	0
Arrests per 100,000 population	2,867.4
Average number offenses/incident	1.03

Domestic Violence Victims		
Offense	Reported	Cleared
Murder	0	0
Aggravated Assault	6	3
Simple Assault	8	4
Intimidation	7	1
Stalking	0	0
Forcible Rape	0	0
Forcible Sodomy	0	0
Sexual Assault W/Object	0	0
Forcible Fondling	0	0
Incest	0	0
Statutory Rape	0	0
Kidnaping/Abduction	0	0
Total	21	8

TIBRS Group B Arrests		
Offense	Adult	Juvenile
Bad Checks	0	0
Curfew/Vagrancy	0	0
Disorderly Conduct	1	1
DUI	9	0
Drunkenness	2	0
Family-Non Violent	0	0
Liquor Law Violations	1	0
Peeping Tom	0	0
Runaway	0	0
Trespass	0	0
All Other Offenses	3	1
Total Group B	16	2

	Offer	nses	Arre	ests
TIBRS Group A Offenses	Reported	Cleared	Adult	Juvenile
Crimes Against Persons				
Murder	0	0	0	0
Negligent Manslaughter	0	0	0	0
Kidnaping/Abduction	0	0	0	0
Forcible Rape	0	0	0	0
Forcible Sodomy	0	0	0	0
Sexual Assault W/Object	0	0	0	0
Forcible Fondling	0	0	0	0
Incest	0	0	0	0
Statutory Rape	0	0	0	
Aggravated Assault	10	6	4	1
Simple Assault	12	4	4	0
Intimidation	17	3	3	0
Stalking	0	0	0	0
Crimes Against Property				
Arson	1	1	1	0
Bribery	0	0	0	0
Burglary	10	1	1	0
Counterfeiting/Forgery	0	0	0	0
Destruction/Damage/Vandalism	18	1	1	0
Embezzlement	0	0	0	0
Extortion/Blackmail	0	0	0	0
Fraud - False Pretenses	0	0	0	0
Fraud - Credit Card/ATM	1	0	0	0
Fraud - Impersonation	0	0	0	0
Fraud - Welfare	0	0	0	0
Fraud - Wire	0	0	0	0
Motor Vehicle Theft	5	1	1	0
Robbery	0	0	0	0
Stolen Property Offenses	0	0	0	0
Theft - Pocket-picking	0	0	0	0
Theft - Purse Snatching	0	0	0	0
Theft - Shoplifting	1	1	1	0
Theft From Building	8	0	0	0
Theft From Coin Machine	1	0	0	0
Theft From Motor Vehicle	5	0	0	0
Theft of Motor Vehicle Parts	1	0	0	0
Theft - All Other Larceny	8	0	0	0
Crimes Against Society				
Drug/Narcotic Violations	5	5	4	1
Drug/Narcotic Equipment Violations	0	0	0	0
		0	0	0
Gambling - Betting/Wagering	0	0		0
Gambling - Operating/Promoting	0	0	0	
Gambling - Equipment Violations	0		0	
Gambling - Sports Tampering	0	0	0	0
Pornography/Obscene Material	0	0	0	0
Prostitution	0	0	0	0
Prostitution Assisting/Promoting	0	0	0	0
Weapon Law Violations	0	0	0	0
Total Group A Offenses	103	23	20	2



Goodlettsville Police Department - 2008

2007 Population Estimate	16,423
Offense Overview	
Offense Total	1,685
Number Cleared	838
Percent Cleared	49.73 %
Group A Crimes per 100,000 population	10,260.0
Arrest Overview	
Total Arrests	1,063
Adult Arrests	856
Juvenile Arrests	207
Unknown Age	0
Arrests per 100,000 population	6,472.6
Average number offenses/incident	1.12

Domestic Violence Victims		
Offense	Reported	Cleared
Murder	0	0
Aggravated Assault	13	10
Simple Assault	101	70
Intimidation	20	12
Stalking	0	0
Forcible Rape	1	1
Forcible Sodomy	0	0
Sexual Assault W/Object	0	0
Forcible Fondling	0	0
Incest	0	0
Statutory Rape	0	0
Kidnaping/Abduction	1	1
Total	136	94

TIBRS Group B Arrests		
Offense	Adult	Juvenile
Bad Checks	0	0
Curfew/Vagrancy	0	19
Disorderly Conduct	19	7
DUI	125	0
Drunkenness	79	0
Family-Non Violent	7	0
Liquor Law Violations	18	1
Peeping Tom	0	0
Runaway	0	4
Trespass	10	8
All Other Offenses	23	8
Total Group B	281	47

	Offenses		Arrests	
TIBRS Group A Offenses	Reported	Cleared	Adult	Juvenile
Crimes Against Persons				
Murder	0	0	0	0
Negligent Manslaughter	0	0	0	0
Kidnaping/Abduction	4	2	2	0
Forcible Rape	5	5	3	0
Forcible Sodomy	0	0	0	0
Sexual Assault W/Object	0	0	0	0
Forcible Fondling	6	4	2	0
Incest	0	0	0	0
Statutory Rape	0	0	0	0
Aggravated Assault	63	44	26	3
Simple Assault	205	133	82	8
Intimidation	64	28	9	1
Stalking	1	0	0	0
Crimes Against Property				
Arson	0	0	0	0
Bribery	0	0	0	0
Burglary	133	24	16	4
Counterfeiting/Forgery	33	18	14	0
Destruction/Damage/Vandalism	160	38	16	8
Embezzlement	35	22	13	4
Extortion/Blackmail	0	0	0	0
Fraud - False Pretenses	49	20	9	2
Fraud - Credit Card/ATM	8	4	3	0
Fraud - Impersonation	33	22	10	2
Fraud - Welfare	0	0	0	0
Fraud - Wire	0	0	0	0
Motor Vehicle Theft	51	6	6	0
Robbery	21	5	7	0
Stolen Property Offenses	6	6	8	0
Theft - Pocket-picking	2	0	0	0
Theft - Purse Snatching	2	0	0	0
Theft - Shoplifting	305	265	208	118
Theft From Building	55	8	6	0
Theft From Coin Machine	4	0	0	0
Theft From Motor Vehicle	98	11	11	2
Theft of Motor Vehicle Parts	87	3	2	0
Theft - All Other Larceny	68	10	8	0
Crimes Against Society				
Drug/Narcotic Violations	114	91	88	6
Drug/Narcotic Equipment Violations	52	49	17	1
Gambling - Betting/Wagering	0	0	0	0
Gambling - Operating/Promoting	1	1	1	0
Gambling - Equipment Violations	0	0	0	0
Gambling - Sports Tampering	0	0	0	0
Pornography/Obscene Material	0	0	0	0
Prostitution	0	0	0	0
Prostitution Assisting/Promoting	0	0	0	0
Weapon Law Violations	20	19	8	1
Total Group A Offenses	1,685	838	575	160
77.010.000	.,550	30	5.0	



Gordonsville Police Department - 2008

2007 Population Estimate	1,285
Offense Overview	
Offense Total	148
Number Cleared	100
Percent Cleared	67.57 %
Group A Crimes per 100,000 population	11,517.5
Arrest Overview	
Total Arrests	274
Adult Arrests	263
Juvenile Arrests	11
Unknown Age	0
Arrests per 100,000 population	21,323.0
Average number offenses/incident	1.18

Domestic Violence Victims		
Offense	Reported	Cleared
Murder	0	0
Aggravated Assault	4	3
Simple Assault	13	13
Intimidation	7	7
Stalking	1	0
Forcible Rape	0	0
Forcible Sodomy	0	0
Sexual Assault W/Object	0	0
Forcible Fondling	0	0
Incest	0	0
Statutory Rape	0	0
Kidnaping/Abduction	0	0
Total	25	23

TIBRS Group B Arrests		
Offense	Adult	Juvenile
Bad Checks	90	0
Curfew/Vagrancy	0	0
Disorderly Conduct	6	0
DUI	24	1
Drunkenness	28	0
Family-Non Violent	0	0
Liquor Law Violations	17	1
Peeping Tom	0	0
Runaway	0	0
Trespass	0	0
All Other Offenses	12	0
Total Group B	177	2

	Offer	nses	Arre	ests
TIBRS Group A Offenses	Reported	Cleared	Adult	Juvenile
Crimes Against Persons				
Murder	0	0	0	0
Negligent Manslaughter	0	0	0	0
Kidnaping/Abduction	0	0	0	0
Forcible Rape	0	0	0	0
Forcible Sodomy	0	0	0	0
Sexual Assault W/Object	0	0	0	0
Forcible Fondling	0	0	0	0
Incest		0	0	0
Statutory Rape	0	0	0	0
Aggravated Assault	6	5	5	0
Simple Assault	18	17	13	1
Intimidation	12	8	8	0
Stalking	1	0	0	0
Crimes Against Property	•	O	Ü	O O
Arson	0	0	0	0
Bribery		0	0	0
Burglary	8	3	2	0
_ · ·		4		_
Counterfeiting/Forgery	5 14	3	4 1	0
Destruction/Damage/Vandalism Embezzlement			•	
	0	0	0	0
Extortion/Blackmail	0	0	0	0
Fraud - False Pretenses	4	3	0	0
Fraud - Credit Card/ATM	1	0	0	0
Fraud - Impersonation Fraud - Welfare	1	1	0	0
	0	0	0	0
Fraud - Wire	0	0	0	0
Motor Vehicle Theft	1	0	0	0
Robbery	0	0	0	0
Stolen Property Offenses	1	1	1	0
Theft - Pocket-picking	0	0	0	0
Theft - Purse Snatching	0	0	0	0
Theft - Shoplifting	1	1	2	0
Theft From Building	4	1	0	1
Theft From Coin Machine	2	0	0	0
Theft From Motor Vehicle	9	0	0	0
Theft of Motor Vehicle Parts	3	0	0	0
Theft - All Other Larceny	4	0	0	0
Crimes Against Society				
Drug/Narcotic Violations	34	34	45	6
Drug/Narcotic Equipment Violations	12	12	1	0
Gambling - Betting/Wagering	0	0	0	0
Gambling - Operating/Promoting	0	0	0	0
Gambling - Equipment Violations	0	0	0	0
Gambling - Sports Tampering	0	0	0	0
Pornography/Obscene Material	0	0	0	0
Prostitution	0	0	0	0
Prostitution Assisting/Promoting	0	0	0	0
Weapon Law Violations	7	7	4	0
Total Group A Offenses	148	100	86	9



Grand Junction Police Department - 2008

2007 Population Estimate	308
Offense Overview	
Offense Total	32
Number Cleared	20
Percent Cleared	62.50 %
Group A Crimes per 100,000 population	10,389.6
Arrest Overview	
Total Arrests	26
Adult Arrests	20
Juvenile Arrests	6
Unknown Age	0
Arrests per 100,000 population	8,441.6
Average number offenses/incident	1.45

Domestic Violence Victims		
Offense	Reported	Cleared
Murder	0	0
Aggravated Assault	0	0
Simple Assault	5	4
Intimidation	0	0
Stalking	0	0
Forcible Rape	0	0
Forcible Sodomy	0	0
Sexual Assault W/Object	0	0
Forcible Fondling	0	0
Incest	0	0
Statutory Rape	0	0
Kidnaping/Abduction	0	0
Total	5	4

TIBRS Group B Arrests		
Offense	Adult	Juvenile
Bad Checks	0	0
Curfew/Vagrancy	0	0
Disorderly Conduct	0	0
DUI	1	0
Drunkenness	5	0
Family-Non Violent	1	0
Liquor Law Violations	0	0
Peeping Tom	0	0
Runaway	0	0
Trespass	0	0
All Other Offenses	0	0
Total Group B	7	0

	Offenses		Arrests	
TIBRS Group A Offenses	Reported	Cleared	Adult	Juvenile
Crimes Against Persons				
Murder	0	0	0	0
Negligent Manslaughter	0	0	0	0
Kidnaping/Abduction	0	0	0	0
Forcible Rape	0	0	0	0
Forcible Sodomy	0	0	0	0
Sexual Assault W/Object	0	0	0	0
Forcible Fondling	0	0	0	0
Incest	0	0	0	0
Statutory Rape	0	0	0	0
Aggravated Assault	2	2	2	0
Simple Assault	13	12	5	6
Intimidation	2	0	0	0
Stalking	1	0	0	0
Crimes Against Property				
Arson	0	0	0	0
Bribery	0	0	0	0
Burglary	2	1	1	0
Counterfeiting/Forgery	0	0	0	0
Destruction/Damage/Vandalism	3	1	0	0
Embezzlement		0	0	0
Extortion/Blackmail	0	0	0	0
Fraud - False Pretenses		0	0	0
Fraud - Credit Card/ATM		0	0	0
Fraud - Impersonation	0	0	0	0
Fraud - Welfare	0	0	0	0
Fraud - Wire		0	0	0
Motor Vehicle Theft	1	1	2	0
Robbery	0	0	0	0
Stolen Property Offenses	0	0	0	0
Theft - Pocket-picking	0	0	0	0
Theft - Purse Snatching	0	0	0	0
Theft - Shoplifting	0	0	0	0
Theft From Building		0	0	0
Theft From Coin Machine	0	0	0	0
Theft From Motor Vehicle		0	0	0
Theft of Motor Vehicle Parts	0	0	0	0
Theft - All Other Larceny	3	0	0	0
Crimes Against Society		Ü	O	O
Drug/Narcotic Violations	2	2	3	0
Drug/Narcotic Equipment Violations	0	0	0	0
Gambling - Betting/Wagering		0	0	0
Gambling - Detailing/Wagering Gambling - Operating/Promoting		0	0	0
Gambling - Operating/Promoting Gambling - Equipment Violations		0	0	0
Gambling - Equipment Violations Gambling - Sports Tampering		0	0	0
Pornography/Obscene Material Prostitution	0	0	0	0
	_	0	0	0
Prostitution Assisting/Promoting Weapon Law Violations	0	0	0	0
			13	
Total Group A Offenses	32	20	13	6



Graysville Police Department - 2008

2007 Population Estimate	1,426
Offense Overview	
Offense Total	93
Number Cleared	30
Percent Cleared	32.26 %
Group A Crimes per 100,000 population	6,521.7
Arrest Overview	
Total Arrests	52
Adult Arrests	48
Juvenile Arrests	4
Unknown Age	0
Arrests per 100,000 population	3,646.6
Average number offenses/incident	1.09

Domestic Violence Victims		
Offense	Reported	Cleared
Murder	0	0
Aggravated Assault	7	4
Simple Assault	9	7
Intimidation	5	3
Stalking	2	0
Forcible Rape	0	0
Forcible Sodomy	0	0
Sexual Assault W/Object	0	0
Forcible Fondling	0	0
Incest	0	0
Statutory Rape	0	0
Kidnaping/Abduction	0	0
Total	23	14

TIBRS Group B Arrests		
Offense	Adult	Juvenile
Bad Checks	0	0
Curfew/Vagrancy	0	1
Disorderly Conduct	1	1
DUI	9	0
Drunkenness	8	0
Family-Non Violent	1	0
Liquor Law Violations	1	0
Peeping Tom	0	0
Runaway	0	0
Trespass	0	0
All Other Offenses	0	1
Total Group B	20	3

	Offenses		Arrests	
TIBRS Group A Offenses	Reported	Cleared	Adult	Juvenile
Crimes Against Persons				
Murder	0	0	0	0
Negligent Manslaughter	0	0	0	0
Kidnaping/Abduction	0	0	0	0
Forcible Rape	0	0	0	0
Forcible Sodomy	0	0	0	0
Sexual Assault W/Object	1	0	0	0
Forcible Fondling	0	0	0	0
Incest	0	0	0	0
Statutory Rape	0	0	0	0
Aggravated Assault	8	4	5	0
Simple Assault	15	8	7	0
Intimidation	15	3	3	0
Stalking	5	0	0	0
Crimes Against Property				
Arson	1	1	2	0
Bribery	0	0	0	0
Burglary	2	0	0	0
Counterfeiting/Forgery	0	0	0	0
Destruction/Damage/Vandalism	6	1	1	0
Embezzlement	0	0	0	0
Extortion/Blackmail	0	0	0	0
Fraud - False Pretenses	1	0	0	0
Fraud - Credit Card/ATM	0	0	0	0
Fraud - Impersonation	1	1	1	0
Fraud - Welfare	0	0	0	0
Fraud - Wire	0	0	0	0
Motor Vehicle Theft	3	1	1	0
Robbery	1	0	0	0
Stolen Property Offenses	0	0	0	0
Theft - Pocket-picking	0	0	0	0
Theft - Purse Snatching	0	0	0	0
Theft - Shoplifting	0	0	0	0
Theft From Building	15	0	0	0
Theft From Coin Machine	0	0	0	0
Theft From Motor Vehicle	5	0	0	0
Theft of Motor Vehicle Parts	0	0	0	0
Theft - All Other Larceny	2	0	0	0
Crimes Against Society				
Drug/Narcotic Violations	8	7	7	1
Drug/Narcotic Equipment Violations	4	4	1	0
Gambling - Betting/Wagering	0	0	0	0
Gambling - Operating/Promoting	0	0	0	0
Gambling - Equipment Violations	0	0	0	0
Gambling - Sports Tampering	0	0	0	0
Pornography/Obscene Material	0	0	0	0
Prostitution	0	0	0	0
Prostitution Assisting/Promoting	0	0	0	0
Weapon Law Violations	0	0	0	0
Total Group A Offenses	93	30	28	1



Greenbrier Police Department - 2008

2007 Population Estimate	6,379
Offense Overview	
Offense Total	468
Number Cleared	260
Percent Cleared	55.56 %
Group A Crimes per 100,000 population	7,336.6
Arrest Overview	
Total Arrests	251
Adult Arrests	186
Juvenile Arrests	65
Unknown Age	0
Arrests per 100,000 population	3,934.8
Average number offenses/incident	1.17

Domestic Violence Victims		
Offense	Reported	Cleared
Murder	0	0
Aggravated Assault	12	10
Simple Assault	52	48
Intimidation	23	13
Stalking	4	2
Forcible Rape	0	0
Forcible Sodomy	0	0
Sexual Assault W/Object	0	0
Forcible Fondling	1	1
Incest	0	0
Statutory Rape	0	0
Kidnaping/Abduction	0	0
Total	92	74

TIBRS Group B Arrests		
Offense	Adult	Juvenile
Bad Checks	0	0
Curfew/Vagrancy	0	5
Disorderly Conduct	2	1
DUI	30	0
Drunkenness	9	1
Family-Non Violent	1	0
Liquor Law Violations	7	11
Peeping Tom	0	0
Runaway	0	6
Trespass	0	2
All Other Offenses	25	11
Total Group B	74	37

	Offenses		Arrests	
TIBRS Group A Offenses	Reported	Cleared	Adult	Juvenile
Crimes Against Persons				
Murder	0	0	0	0
Negligent Manslaughter	0	0	0	0
Kidnaping/Abduction	0	0	0	0
Forcible Rape	0	0	0	0
Forcible Sodomy	1	1	0	2
Sexual Assault W/Object	0	0	0	0
Forcible Fondling	3	3	0	1
Incest	0	0	0	0
Statutory Rape	0	0	0	0
Aggravated Assault	30	27	18	1
Simple Assault	96	79	38	7
Intimidation	56	36	10	1
Stalking	8	5	1	0
Crimes Against Property				
Arson	0	0	0	0
Bribery	0	0	0	0
Burglary	34	7	5	2
Counterfeiting/Forgery	3	1	1	0
Destruction/Damage/Vandalism	65	16	4	1
Embezzlement	0	0	0	0
Extortion/Blackmail	0	0	0	0
Fraud - False Pretenses	4	2	1	0
Fraud - Credit Card/ATM	0	0	0	0
Fraud - Impersonation	0	0	0	0
Fraud - Welfare	0	0	0	0
Fraud - Wire	3	3	1	0
Motor Vehicle Theft	5	2	0	0
Robbery	1	0	0	0
Stolen Property Offenses	0	0	0	0
Theft - Pocket-picking	0	0	0	0
Theft - Purse Snatching		0	0	0
Theft - Shoplifting	5	4	0	0
Theft From Building	26	10	3	1
Theft From Coin Machine	1	0	0	0
Theft From Motor Vehicle	9	1	0	0
Theft of Motor Vehicle Parts	20	3	0	1
Theft - All Other Larceny	40	9	2	1
Crimes Against Society	40	3		'
Drug/Narcotic Violations	35	32	24	0
"				8
Drug/Narcotic Equipment Violations	18	16	4	0
Gambling - Betting/Wagering	0	0	0	0
Gambling - Operating/Promoting	0	0	0	0
Gambling - Equipment Violations	0	0	0	0
Gambling - Sports Tampering	0	0	0	0
Pornography/Obscene Material	0	0	0	0
Prostitution	0	0	0	0
Prostitution Assisting/Promoting	0	0	0	0
Weapon Law Violations	5	3	0	2
Total Group A Offenses	468	260	112	28



Greeneville Police Department - 2008

2007 Population Estimate	15,446
Offense Overview	
Offense Total	933
Number Cleared	195
Percent Cleared	20.90 %
Group A Crimes per 100,000 population	6,040.4
Arrest Overview	
Total Arrests	371
Adult Arrests	341
Juvenile Arrests	30
Unknown Age	0
Arrests per 100,000 population	2,401.9
Average number offenses/incident	1.14

Domestic Violence Victims		
Offense	Reported	Cleared
Murder	0	0
Aggravated Assault	3	2
Simple Assault	77	50
Intimidation	1	0
Stalking	0	0
Forcible Rape	0	0
Forcible Sodomy	0	0
Sexual Assault W/Object	0	0
Forcible Fondling	0	0
Incest	1	0
Statutory Rape	0	0
Kidnaping/Abduction	1	1
Total	83	53

TIBRS Group B Arrests		
Offense	Adult	Juvenile
Bad Checks	0	0
Curfew/Vagrancy	0	0
Disorderly Conduct	2	2
DUI	51	0
Drunkenness	57	0
Family-Non Violent	0	0
Liquor Law Violations	4	1
Peeping Tom	0	0
Runaway	0	4
Trespass	6	1
All Other Offenses	45	0
Total Group B	165	8

	Offenses		Arrests	
TIBRS Group A Offenses	Reported	Cleared	Adult	Juvenile
Crimes Against Persons				
Murder	0	0	0	0
Negligent Manslaughter	0	0	0	0
Kidnaping/Abduction	1	1	1	0
Forcible Rape	1	0	0	0
Forcible Sodomy	2	0	0	0
Sexual Assault W/Object	0	0	0	0
Forcible Fondling	2	0	0	0
Incest	1	0	0	0
Statutory Rape	1	0	0	0
Aggravated Assault	18	6	5	0
Simple Assault	144	59	48	7
Intimidation	33	1	1	0
Stalking	2	0	0	0
Crimes Against Property				
Arson	1	0	0	0
Bribery	0	0	0	0
Burglary	53	3	2	0
Counterfeiting/Forgery	100	7	8	0
Destruction/Damage/Vandalism	80	5	5	0
Embezzlement	7	1	2	0
Extortion/Blackmail	0	0	0	0
Fraud - False Pretenses	115	15	9	0
Fraud - Credit Card/ATM	11	0	3	0
Fraud - Impersonation	2	2	1	0
Fraud - Welfare	0	0	0	0
Fraud - Wire	0	0	0	0
Motor Vehicle Theft	34	6	6	1
Robbery	6	1	1	0
Stolen Property Offenses	0	0	0	0
Theft - Pocket-picking		0	0	0
Theft - Purse Snatching		0	0	0
Theft - Shoplifting	104	55	57	9
Theft From Building	41	3	1	4
Theft From Coin Machine	0	0	0	0
Theft From Motor Vehicle	45	0	0	0
Theft of Motor Vehicle Parts	19	0	0	0
Theft - All Other Larceny	83	5	3	0
Crimes Against Society		Ü		
Drug/Narcotic Violations	16	16	15	1
Drug/Narcotic Equipment Violations	9	9	8	0
Gambling - Betting/Wagering	0	0	0	0
Gambling - Detting/Wagering Gambling - Operating/Promoting		0	0	0
Gambling - Equipment Violations		0	0	0
Gambling - Sports Tampering		0	0	0
Pornography/Obscene Material		0	0	0
Prostitution		0	0	0
Prostitution Assisting/Promoting		0	0	0
Weapon Law Violations		0	0	0
Total Group A Offenses	933	195	176	22
- Call Group A Girchoos	333	100	.,,	



Greenfield Police Department - 2008

2007 Population Estimate	2,039
Offense Overview	
Offense Total	129
Number Cleared	92
Percent Cleared	71.32 %
Group A Crimes per 100,000 population	6,326.6
Arrest Overview	
Total Arrests	126
Adult Arrests	116
Juvenile Arrests	10
Unknown Age	0
Arrests per 100,000 population	6,179.5
Average number offenses/incident	1.24

Domestic Violence Victims		
Offense	Reported	Cleared
Murder	0	0
Aggravated Assault	3	3
Simple Assault	20	19
Intimidation	0	0
Stalking	0	0
Forcible Rape	0	0
Forcible Sodomy	0	0
Sexual Assault W/Object	0	0
Forcible Fondling	0	0
Incest	1	1
Statutory Rape	1	1
Kidnaping/Abduction	0	0
Total	25	24

TIBRS Group B Arrests		
Offense	Adult	Juvenile
Bad Checks	0	0
Curfew/Vagrancy	0	0
Disorderly Conduct	1	0
DUI	21	1
Drunkenness	10	0
Family-Non Violent	0	0
Liquor Law Violations	2	0
Peeping Tom	0	0
Runaway	0	0
Trespass	0	0
All Other Offenses	6	0
Total Group B	40	1

	Offenses		Arrests	
TIBRS Group A Offenses	Reported	Cleared	Adult	Juvenile
Crimes Against Persons				
Murder	0	0	0	0
Negligent Manslaughter	0	0	0	0
Kidnaping/Abduction	0	0	0	0
Forcible Rape	1	1	1	0
Forcible Sodomy	0	0	0	0
Sexual Assault W/Object	0	0	0	0
Forcible Fondling	0	0	0	0
Incest	1	1	1	0
Statutory Rape	2	2	1	0
Aggravated Assault	10	9	7	1
Simple Assault	26	22	20	0
Intimidation	2	1	0	0
Stalking	0	0	0	0
Crimes Against Property				
Arson	0	0	0	0
Bribery	0	0	0	0
Burglary	7	1	0	0
Counterfeiting/Forgery	4	2	1	0
Destruction/Damage/Vandalism	13	5	2	1
Embezzlement	0	0	0	0
Extortion/Blackmail	0	0	0	0
Fraud - False Pretenses	1	1	0	0
Fraud - Credit Card/ATM	1	0	0	0
Fraud - Impersonation	2	2	2	0
Fraud - Welfare	0	0	0	0
Fraud - Wire	0	0	0	0
Motor Vehicle Theft	2	1	1	0
Robbery	1	1	3	0
Stolen Property Offenses	1	1	1	0
Theft - Pocket-picking	0	0	0	0
Theft - Purse Snatching	0	0	0	0
Theft - Shoplifting	3	3	3	0
Theft From Building	0	0	0	0
Theft From Coin Machine	1	0	0	0
Theft From Motor Vehicle	6	1	1	2
Theft of Motor Vehicle Parts	0	0	0	0
Theft - All Other Larceny	19	12	10	5
Crimes Against Society				
Drug/Narcotic Violations	17	17	21	0
Drug/Narcotic Equipment Violations	8	8	1	0
Gambling - Betting/Wagering	0	0	0	0
Gambling - Operating/Promoting	0	0	0	0
Gambling - Equipment Violations	0	0	0	0
Gambling - Sports Tampering		0	0	0
Pornography/Obscene Material	0	0	0	0
Prostitution	0	0	0	0
Prostitution Assisting/Promoting	0	0	0	0
Weapon Law Violations		1	0	0
Total Group A Offenses	129	92	76	9
Total Group A Offenses	129	32	10	ا



Halls Police Department - 2008

2007 Population Estimate	2,195
Offense Overview	
Offense Total	147
Number Cleared	69
Percent Cleared	46.94 %
Group A Crimes per 100,000 population	6,697.0
Arrest Overview	
Total Arrests	94
Adult Arrests	86
Juvenile Arrests	8
Unknown Age	0
Arrests per 100,000 population	4,282.5
Average number offenses/incident	1.08

Domestic Violence Victims		
Offense	Reported	Cleared
Murder	0	0
Aggravated Assault	6	6
Simple Assault	8	8
Intimidation	0	0
Stalking	0	0
Forcible Rape	0	0
Forcible Sodomy	0	0
Sexual Assault W/Object	0	0
Forcible Fondling	0	0
Incest	0	0
Statutory Rape	0	0
Kidnaping/Abduction	0	0
Total	14	14

TIBRS Group B Arrests		
Offense	Adult	Juvenile
Bad Checks	0	0
Curfew/Vagrancy	0	0
Disorderly Conduct	0	0
DUI	8	0
Drunkenness	3	0
Family-Non Violent	0	0
Liquor Law Violations	0	0
Peeping Tom	0	0
Runaway	0	1
Trespass	0	0
All Other Offenses	1	0
Total Group B	12	1

	Offenses			Arrests	
TIBRS Group A Offenses	Reported	Cleared	Adult	Juvenile	
Crimes Against Persons					
Murder	0	0	0	0	
Negligent Manslaughter	0	0	0	0	
Kidnaping/Abduction	0	0	0	0	
Forcible Rape	0	0	0	0	
Forcible Sodomy	0	0	0	0	
Sexual Assault W/Object	0	0	0	0	
Forcible Fondling	2	2	2	0	
Incest	0	0	0	0	
Statutory Rape	0	0	0	0	
Aggravated Assault	11	10	15	2	
Simple Assault	28	22	18	4	
Intimidation	4	4	4	0	
Stalking	0	0	0	0	
Crimes Against Property		G	Ü	Ü	
Arson	0	0	0	0	
Bribery	0	0	0	0	
,	17	1	0	1	
Burglary		0	-	0	
Counterfeiting/Forgery	2 10	2	0	0	
Destruction/Damage/Vandalism Embezzlement		2	6		
	2		2 1	0	
Extortion/Blackmail	1	1	•	0	
Fraud - False Pretenses	3	0	0	0	
Fraud - Credit Card/ATM	0	0	0	0	
Fraud - Impersonation	0	0	0	0	
Fraud - Welfare	0	0	0	0	
Fraud - Wire	0	0	0	0	
Motor Vehicle Theft	5	0	0	0	
Robbery	1	0	0	0	
Stolen Property Offenses	0	0	0	0	
Theft - Pocket-picking	0	0	0	0	
Theft - Purse Snatching	0	0	0	0	
Theft - Shoplifting	2	1	2	0	
Theft From Building	0	0	0	0	
Theft From Coin Machine	1	0	0	0	
Theft From Motor Vehicle	10	0	0	0	
Theft of Motor Vehicle Parts	8	0	0	0	
Theft - All Other Larceny	21	8	8	0	
Crimes Against Society					
Drug/Narcotic Violations	17	14	15	0	
Drug/Narcotic Equipment Violations	1	1	0	0	
Gambling - Betting/Wagering	0	0	0	0	
Gambling - Operating/Promoting	0	0	0	0	
Gambling - Equipment Violations	0	0	0	0	
Gambling - Sports Tampering	0	0	0	0	
Pornography/Obscene Material	0	0	0	0	
Prostitution	0	0	0	0	
Prostitution Assisting/Promoting	0	0	0	0	
Weapon Law Violations	1	1	1	0	
Total Group A Offenses	147	69	74	7	



Harriman Police Department - 2008

2007 Population Estimate	6,668
Offense Overview	
Offense Total	819
Number Cleared	402
Percent Cleared	49.08 %
Group A Crimes per 100,000 population	12,282.5
Arrest Overview	
Total Arrests	393
Adult Arrests	385
Juvenile Arrests	8
Unknown Age	0
Arrests per 100,000 population	5,893.8
Average number offenses/incident	1.10

Domestic Violence Victims		
Offense	Reported	Cleared
Murder	0	0
Aggravated Assault	12	9
Simple Assault	42	32
Intimidation	6	3
Stalking	0	0
Forcible Rape	0	0
Forcible Sodomy	0	0
Sexual Assault W/Object	0	0
Forcible Fondling	0	0
Incest	0	0
Statutory Rape	0	0
Kidnaping/Abduction	0	0
Total	60	44

TIBRS Group B Arrests		
Offense	Adult	Juvenile
Bad Checks	1	0
Curfew/Vagrancy	0	0
Disorderly Conduct	13	0
DUI	18	0
Drunkenness	20	0
Family-Non Violent	1	0
Liquor Law Violations	10	0
Peeping Tom	0	0
Runaway	0	0
Trespass	5	0
All Other Offenses	20	2
Total Group B	88	2

	Offer	nses	Arrests		
TIBRS Group A Offenses	Reported	Cleared	Adult	Juvenile	
Crimes Against Persons					
Murder	0	0	0	0	
Negligent Manslaughter	0	0	0	0	
Kidnaping/Abduction	o	0	0	0	
Forcible Rape	8	6	2	1	
Forcible Sodomy	0	0	0	0	
Sexual Assault W/Object	0	0	0	0	
Forcible Fondling	5	2	1	0	
Incest	0	0	0	0	
Statutory Rape	3	2	2	0	
Aggravated Assault	31	20	17	0	
Simple Assault	82	41	31	0	
Intimidation	21	6	3	0	
Stalking	0	0	0	0	
Crimes Against Property					
Arson	3	2	2	0	
Bribery	0	0	0	0	
Burglary	86	19	12	1	
Counterfeiting/Forgery	15	10	6	0	
Destruction/Damage/Vandalism	85	8	5	0	
Embezzlement	2	1	1	0	
Extortion/Blackmail	0	0	0	0	
Fraud - False Pretenses	7	5	2	0	
Fraud - Credit Card/ATM	13	4	3	0	
Fraud - Impersonation	8	5	5	0	
Fraud - Welfare	0	0	0	0	
Fraud - Wire	1	0	0	0	
Motor Vehicle Theft	26	14	10	0	
Robbery	7	2	2	0	
Stolen Property Offenses	0	0	0	0	
Theft - Pocket-picking	2	0	0	0	
Theft - Purse Snatching	0	0	0	0	
Theft - Shoplifting	60	43	38	0	
Theft From Building	71	14	10	2	
Theft From Coin Machine	2	0	0	0	
Theft From Motor Vehicle	29	1	0	0	
Theft of Motor Vehicle Parts	12	2	1	0	
Theft - All Other Larceny	54	12	9	1	
Crimes Against Society					
Drug/Narcotic Violations	119	119	109	0	
Drug/Narcotic Equipment Violations	57	55	19	1	
Gambling - Betting/Wagering	0	0	0	0	
Gambling - Operating/Promoting	0	0	0	0	
Gambling - Equipment Violations	0	0	0	0	
Gambling - Sports Tampering	0	0	0	0	
Pornography/Obscene Material	2	2	2	0	
Prostitution	0	0	0	0	
Prostitution Assisting/Promoting	0	0	0	0	
Weapon Law Violations	8	7	5	0	
Total Group A Offenses	819	402	297	6	



Henderson Police Department - 2008

2007 Population Estimate	6,315
Offense Overview	
Offense Total	520
Number Cleared	113
Percent Cleared	21.73 %
Group A Crimes per 100,000 population	8,234.4
Arrest Overview	
Total Arrests	157
Adult Arrests	124
Juvenile Arrests	33
Unknown Age	0
Arrests per 100,000 population	2,486.1
Average number offenses/incident	1.09

Domestic Violence Victims		
Offense	Reported	Cleared
Murder	0	0
Aggravated Assault	6	2
Simple Assault	27	12
Intimidation	8	2
Stalking	0	0
Forcible Rape	0	0
Forcible Sodomy	0	0
Sexual Assault W/Object	0	0
Forcible Fondling	0	0
Incest	0	0
Statutory Rape	0	0
Kidnaping/Abduction	0	0
Total	41	16

TIBRS Group B Arrests		
Offense	Adult	Juvenile
Bad Checks	0	0
Curfew/Vagrancy	0	0
Disorderly Conduct	1	0
DUI	14	0
Drunkenness	5	0
Family-Non Violent	0	0
Liquor Law Violations	17	9
Peeping Tom	0	0
Runaway	0	3
Trespass	2	0
All Other Offenses	4	1
Total Group B	43	13

	Offenses		Arrests	
TIBRS Group A Offenses	Reported	Cleared	Adult	Juvenile
Crimes Against Persons				
Murder	0	0	0	0
Negligent Manslaughter	0	0	0	C
Kidnaping/Abduction	0	0	0	C
Forcible Rape	0	0	0	C
Forcible Sodomy	0	0	0	c
Sexual Assault W/Object	0	0	0	C
Forcible Fondling	0	0	0	c
Incest	0	0	0	c
Statutory Rape	0	0	0	c
Aggravated Assault	24	8	6	c
Simple Assault	66	22	14	1
Intimidation	43	4	1	1
Stalking	4	0	0	c
Crimes Against Property				
Arson	1	0	0	C
Bribery	0	0	0	c
Burglary	39	4	6	C
Counterfeiting/Forgery	7	1	1	d
Destruction/Damage/Vandalism	78	12	8	5
Embezzlement	0	0	0	c
 Extortion/Blackmail	0	0	0	C
 Fraud - False Pretenses	2	1	1	O.
Fraud - Credit Card/ATM	1	0	0	o
Fraud - Impersonation	4	2	2	o c
Fraud - Welfare	0	0	0	C
 Fraud - Wire	0	0	0	l c
Motor Vehicle Theft	4	1	0	1
Robbery	4	1	1	
Stolen Property Offenses	3	0	0	0
Theft - Pocket-picking	1	0	0	0
Theft - Purse Snatching	0	0	0	
Theft - Shoplifting	8	1	1	
Theft From Building	17	6	4	2
Theft From Coin Machine	4	0	0	
Theft From Motor Vehicle	87	2	1	1
Theft of Motor Vehicle Parts	10	0	0	
Theft - All Other Larceny	65	11	7	6
Crimes Against Society				
Drug/Narcotic Violations	33	27	25	2
Drug/Narcotic Equipment Violations	15	10	3	1
Gambling - Betting/Wagering	0	0	0	C
Gambling - Operating/Promoting	0	0	0	C
Gambling - Equipment Violations	0	0	0	C
Gambling - Sports Tampering	0	0	0	
Pornography/Obscene Material	0	0	0	
Prostitution	0	0	0	
Prostitution Assisting/Promoting	0	0	0	
Weapon Law Violations	0	0	0	
1	520	113	81	20



Hendersonville Police Department - 2008

2007 Population Estimate	47,032
Offense Overview	
Offense Total	3,368
Number Cleared	1,386
Percent Cleared	41.15 %
Group A Crimes per 100,000 population	7,161.1
Arrest Overview	
Total Arrests	1,957
Adult Arrests	1,456
Juvenile Arrests	501
Unknown Age	0
Arrests per 100,000 population	4,161.0
Average number offenses/incident	1.15

Domestic Violence Victims		
Offense	Reported	Cleared
Murder	0	0
Aggravated Assault	50	40
Simple Assault	327	225
Intimidation	30	4
Stalking	8	3
Forcible Rape	6	5
Forcible Sodomy	1	1
Sexual Assault W/Object	0	0
Forcible Fondling	2	1
Incest	0	0
Statutory Rape	1	1
Kidnaping/Abduction	8	5
Total	433	285

TIBRS Group B Arrests		
Offense	Adult	Juvenile
Bad Checks	1	0
Curfew/Vagrancy	1	90
Disorderly Conduct	9	4
DUI	227	2
Drunkenness	73	2
Family-Non Violent	4	0
Liquor Law Violations	133	72
Peeping Tom	0	0
Runaway	0	12
Trespass	20	9
All Other Offenses	109	78
Total Group B	577	269

	Offenses		Arrests	
TIBRS Group A Offenses	Reported	Cleared	Adult	Juvenile
Crimes Against Persons				
Murder	0	0	0	0
Negligent Manslaughter	0	0	0	0
Kidnaping/Abduction	14	10	1	0
Forcible Rape	24	12	5	2
Forcible Sodomy	6	2	0	1
Sexual Assault W/Object	0	0	0	0
Forcible Fondling	10	7	4	1
Incest	0	0	0	0
Statutory Rape	6	3	3	0
Aggravated Assault	141	93	59	11
Simple Assault	519	309	227	14
Intimidation	85	10	6	2
Stalking	20	8	5	0
Crimes Against Property				
Arson	3	2	0	1
Bribery	0	0	0	0
Burglary	172	30	23	8
Counterfeiting/Forgery	80	31	17	0
Destruction/Damage/Vandalism	494	75	32	28
Embezzlement	33	14	11	0
Extortion/Blackmail	5	0	0	0
Fraud - False Pretenses	144	44	25	1
Fraud - Credit Card/ATM	71	4	0	1
Fraud - Impersonation	45	18	8	2
Fraud - Welfare	0	0	0	0
Fraud - Wire	1	0	0	0
Motor Vehicle Theft	61	13	7	4
Robbery	24	8	14	5
Stolen Property Offenses	8	6	7	0
Theft - Pocket-picking	3	0	0	0
Theft - Purse Snatching		0	0	0
Theft - Shoplifting	190	144	123	62
Theft From Building	203	29	19	5
Theft From Coin Machine	9	0	0	0
Theft From Motor Vehicle	230	61	8	9
Theft of Motor Vehicle Parts	124	9	0	0
Theft - All Other Larceny	163	14	12	5
Crimes Against Society	100			Ü
Drug/Narcotic Violations	259	232	202	62
Drug/Narcotic Equipment Violations	177	166	44	6
Gambling - Betting/Wagering	0	0	0	0
Gambling - Derating/Promoting	0	0	0	0
Gambling - Operating/Promoting Gambling - Equipment Violations	0	0	0	0
Gambling - Equipment Violations Gambling - Sports Tampering	0	0	0	0
		2	2	0
Pornography/Obscene Material Prostitution	8	0		0
		0	0	
Prostitution Assisting/Promoting Weapon Law Violations	35	_	0 15	0
		30	15	2
Total Group A Offenses	3,368	1,386	879	232



Henning Police Department - 2008

2007 Population Estimate	1,285
Offense Overview	
Offense Total	100
Number Cleared	24
Percent Cleared	24.00 %
Group A Crimes per 100,000 population	7,782.1
Arrest Overview	
Total Arrests	24
Adult Arrests	24
Juvenile Arrests	0
Unknown Age	0
Arrests per 100,000 population	1,867.7
Average number offenses/incident	1.04

Domestic Violence Victims		
Offense	Reported	Cleared
Murder	0	0
Aggravated Assault	9	8
Simple Assault	3	3
Intimidation	0	0
Stalking	0	0
Forcible Rape	0	0
Forcible Sodomy	0	0
Sexual Assault W/Object	0	0
Forcible Fondling	0	0
Incest	0	0
Statutory Rape	0	0
Kidnaping/Abduction	0	0
Total	12	11

TIBRS Group B Arrests		
Offense	Adult	Juvenile
Bad Checks	0	0
Curfew/Vagrancy	0	0
Disorderly Conduct	1	0
DUI	0	0
Drunkenness	0	0
Family-Non Violent	0	0
Liquor Law Violations	0	0
Peeping Tom	0	0
Runaway	0	0
Trespass	0	0
All Other Offenses	0	0
Total Group B	1	0

	Offenses		Arrests	
TIBRS Group A Offenses	Reported	Cleared	Adult	Juvenile
Crimes Against Persons				
Murder	0	0	0	0
Negligent Manslaughter	0	0	0	0
Kidnaping/Abduction	0	0	0	0
Forcible Rape	0	0	0	0
Forcible Sodomy	0	0	0	0
Sexual Assault W/Object	0	0	0	0
Forcible Fondling	2	1	0	0
Incest	0	0	0	0
Statutory Rape	0	0	0	0
Aggravated Assault	16	12	13	0
Simple Assault	8	4	4	0
Intimidation	1	0	0	0
Stalking	0	0	0	0
Crimes Against Property				
Arson	0	0	0	0
Bribery	0	0	0	0
Burglary	25	2	1	0
Counterfeiting/Forgery	2	0	0	0
Destruction/Damage/Vandalism	9	0	0	0
Embezzlement	1	0	0	0
Extortion/Blackmail	0	0	0	0
Fraud - False Pretenses	0	0	0	0
Fraud - Credit Card/ATM	0	0	0	0
Fraud - Impersonation	0	0	0	0
Fraud - Welfare	0	0	0	0
Fraud - Wire	0	0	0	0
Motor Vehicle Theft	3	0	0	0
Robbery	1	0	0	0
Stolen Property Offenses	1	0	0	0
Theft - Pocket-picking	0	0	0	0
Theft - Purse Snatching	0	0	0	0
Theft - Shoplifting	0	0	0	0
Theft From Building	10	0	0	0
Theft From Coin Machine	1	0	0	0
Theft From Motor Vehicle	6	0	0	0
Theft of Motor Vehicle Parts	1	0	0	0
Theft - All Other Larceny	7	1	1	0
Crimes Against Society				
Drug/Narcotic Violations	2	2	3	0
Drug/Narcotic Equipment Violations	0	0	0	0
Gambling - Betting/Wagering	0	0	0	0
Gambling - Operating/Promoting	0	0	0	0
Gambling - Equipment Violations	0	0	0	0
Gambling - Sports Tampering	0	0	0	0
Pornography/Obscene Material		0	0	0
Prostitution	0	0	0	0
Prostitution Assisting/Promoting		0	0	0
Weapon Law Violations	3	2	1	0
Total Group A Offenses	100	24	23	0



Henry Police Department - 2008

2007 Population Estimate	545
Offense Overview	
Offense Total	37
Number Cleared	25
Percent Cleared	67.57 %
Group A Crimes per 100,000 population	6,789.0
Arrest Overview	
Total Arrests	27
Adult Arrests	26
Juvenile Arrests	1
Unknown Age	0
Arrests per 100,000 population	4,954.1
Average number offenses/incident	1.16

Domestic Violence Victims		
Offense	Reported	Cleared
Murder	0	0
Aggravated Assault	2	2
Simple Assault	10	9
Intimidation	0	0
Stalking	0	0
Forcible Rape	0	0
Forcible Sodomy	0	0
Sexual Assault W/Object	0	0
Forcible Fondling	0	0
Incest	0	0
Statutory Rape	0	0
Kidnaping/Abduction	0	0
Total	12	11

TIBRS Group B Arrests		
Offense	Adult	Juvenile
Bad Checks	0	0
Curfew/Vagrancy	0	0
Disorderly Conduct	0	0
DUI	4	0
Drunkenness	0	0
Family-Non Violent	0	0
Liquor Law Violations	0	0
Peeping Tom	0	0
Runaway	0	0
Trespass	0	0
All Other Offenses	0	0
Total Group B	4	0

	Offenses		Arrests	
TIBRS Group A Offenses	Reported	Cleared	Adult	Juvenile
Crimes Against Persons				
Murder	0	0	0	0
Negligent Manslaughter	0	0	0	0
Kidnaping/Abduction	0	0	0	0
Forcible Rape	0	0	0	0
Forcible Sodomy	0	0	0	0
Sexual Assault W/Object	0	0	0	0
Forcible Fondling	0	0	0	0
Incest	0	0	0	0
Statutory Rape	0	0	0	0
Aggravated Assault	2	2	2	0
Simple Assault	10	9	9	0
Intimidation	1	0	0	0
Stalking	0	0	0	0
Crimes Against Property				
Arson	0	0	0	0
Bribery	0	0	0	0
Burglary	3	1	0	1
Counterfeiting/Forgery	0	0	0	0
Destruction/Damage/Vandalism	3	1	0	0
Embezzlement	0	0	0	0
Extortion/Blackmail	0	0	0	0
Fraud - False Pretenses	0	0	0	0
Fraud - Credit Card/ATM	0	0	0	0
Fraud - Impersonation	0	0	0	0
Fraud - Welfare	0	0	0	0
Fraud - Wire	0	0	0	0
Motor Vehicle Theft	0	0	0	0
Robbery	0	0	0	0
Stolen Property Offenses	0	0	0	0
Theft - Pocket-picking	0	0	0	0
Theft - Purse Snatching		0	0	0
Theft - Shoplifting	0	0	0	0
Theft From Building	7	1	1	0
Theft From Coin Machine	0	0	0	0
Theft From Motor Vehicle	0	0	0	0
Theft of Motor Vehicle Parts	0	0	0	0
Theft - All Other Larceny	0	0	0	0
Crimes Against Society		Ü	Ü	Ü
Drug/Narcotic Violations	6	6	6	0
Drug/Narcotic Equipment Violations	4	4	4	
Gambling - Betting/Wagering	0	0	0	0
Gambling - Operating/Promoting	0	0	0	0
Gambling - Operating/Promoting Gambling - Equipment Violations	0	0	0	0
Gambling - Sports Tampering	0	0	0	0
Pornography/Obscene Material	0	0	0	0
Prostitution	0	0	0	
Prostitution Assisting/Promoting	0	_		
Weapon Law Violations	1	0	0	0
Total Group A Offenses	37	25	0 22	1
Total Group A Offenses	3/	25	22	1



No data for 01 or 11/08. Please check

Crime in Tennessee 2008 www.tncrimeonline.com for updated data.

Hohenwald Police Department - 2008

2007 Population Estimate	3,822
Offense Overview	
Offense Total	395
Number Cleared	257
Percent Cleared	65.06 %
Group A Crimes per 100,000 population	10,334.9
Arrest Overview	
Total Arrests	292
Adult Arrests	241
Juvenile Arrests	51
Unknown Age	0
Arrests per 100,000 population	7,640.0
Average number offenses/incident	1.25

Domestic Violence Victims		
Offense	Reported	Cleared
Murder	0	0
Aggravated Assault	8	8
Simple Assault	42	40
Intimidation	3	2
Stalking	0	0
Forcible Rape	1	1
Forcible Sodomy	0	0
Sexual Assault W/Object	0	0
Forcible Fondling	0	0
Incest	0	0
Statutory Rape	0	0
Kidnaping/Abduction	0	0
Total	54	51

TIBRS Group B Arrests		
Offense	Adult	Juvenile
Bad Checks	0	0
Curfew/Vagrancy	0	0
Disorderly Conduct	5	5
DUI	32	1
Drunkenness	8	0
Family-Non Violent	0	0
Liquor Law Violations	30	6
Peeping Tom	0	0
Runaway	0	3
Trespass	3	0
All Other Offenses	7	15
Total Group B	85	30

	Offer	Arrests		
TIBRS Group A Offenses	Reported	Cleared	Adult	Juvenile
Crimes Against Persons				
Murder	0	0	0	0
Negligent Manslaughter	0	0	0	0
Kidnaping/Abduction	0	0	0	0
Forcible Rape	2	1	2	0
Forcible Sodomy	o	0	0	0
Sexual Assault W/Object	0	0	0	0
Forcible Fondling	o	0	0	0
Incest	0	0	0	0
Statutory Rape	o	0	0	0
Aggravated Assault	23	22	14	0
Simple Assault	71	66	53	6
Intimidation	6	3	1	0
Stalking	4	0	0	0
Crimes Against Property				
Arson	0	0	0	0
Bribery	o	0	0	0
Burglary	29	3	2	0
Counterfeiting/Forgery	44	30	6	0
Destruction/Damage/Vandalism	25	14	5	3
 Embezzlement	1	1	1	0
Extortion/Blackmail	0	0	0	0
Fraud - False Pretenses	35	25	4	0
Fraud - Credit Card/ATM	4	3	2	0
Fraud - Impersonation	1	0	0	0
Fraud - Welfare	0	0	0	0
Fraud - Wire	0	0	0	0
Motor Vehicle Theft	6	4	4	0
Robbery	2	0	0	0
Stolen Property Offenses	1	1	1	0
Theft - Pocket-picking	0	0	0	0
Theft - Purse Snatching		0	0	0
Theft - Shoplifting	23	20	18	5
Theft From Building	18	4	6	0
Theft From Coin Machine	0	0	0	0
Theft From Motor Vehicle	24	2	1	2
Theft of Motor Vehicle Parts	1	0	0	0
Theft - All Other Larceny	22	6	6	2
Crimes Against Society		Ü		_
Drug/Narcotic Violations	28	27	25	3
Drug/Narcotic Equipment Violations	21	21	3	0
Gambling - Betting/Wagering	0	0	0	0
Gambling - Operating/Promoting	0	0	0	0
Gambling - Equipment Violations		0	0	0
Gambling - Sports Tampering	0	0	0	0
Pornography/Obscene Material		0	0	
Prostitution	0	0	0	0
Prostitution Assisting/Promoting		0	0	
Weapon Law Violations	4	4	2	
Total Group A Offenses	395	257	156	21
Total Group A Offenses	აყე	237	190	41



Hollow Rock Police Department - 2008

940
40
25
2.50 %
4,255.3
34
34
0
0
3,617.0
1.18

Domestic Violence Victims		
Offense	Reported	Cleared
Murder	0	0
Aggravated Assault	1	1
Simple Assault	3	3
Intimidation	0	0
Stalking	0	0
Forcible Rape	0	0
Forcible Sodomy	0	0
Sexual Assault W/Object	1	0
Forcible Fondling	0	0
Incest	0	0
Statutory Rape	0	0
Kidnaping/Abduction	0	0
Total	5	4

TIBRS Group B Arrests		
Offense	Adult	Juvenile
Bad Checks	0	0
Curfew/Vagrancy	0	0
Disorderly Conduct	0	0
DUI	4	0
Drunkenness	2	0
Family-Non Violent	0	0
Liquor Law Violations	0	0
Peeping Tom	0	0
Runaway	0	0
Trespass	0	0
All Other Offenses	1	0
Total Group B	7	0

	Offenses			Arrests		
TIBRS Group A Offenses	Reported	Cleared	Adult	Juvenile		
Crimes Against Persons						
Murder	0	0	0	0		
Negligent Manslaughter	0	0	0	C		
Kidnaping/Abduction	0	0	0	C		
Forcible Rape	0	0	0	C		
Forcible Sodomy	0	0	0	c		
Sexual Assault W/Object	1	0	0	C		
Forcible Fondling	0	0	0	c		
Incest	0	0	0	c		
Statutory Rape	0	0	0	c		
Aggravated Assault	1	1	1	c		
Simple Assault	3	3	3	c		
Intimidation	1	1	0	c		
Stalking	0	0	0	c		
Crimes Against Property						
Arson	0	0	0	C		
Bribery	0	0	0	C		
Burglary	3	0	0	C		
Counterfeiting/Forgery	0	0	0	C		
Destruction/Damage/Vandalism	4	2	2			
Embezzlement	0	0	0	C		
Extortion/Blackmail	0	0	0			
Fraud - False Pretenses	0	0	0	0		
Fraud - Credit Card/ATM	0	0	0	0		
Fraud - Impersonation	0	0	0	0		
Fraud - Welfare	0	0	0	o		
 Fraud - Wire	0	0	0	o c		
Motor Vehicle Theft	0	0	0	C		
Robbery	0	0	0			
Stolen Property Offenses	0	0	0	C		
Theft - Pocket-picking	0	0	0	C		
Theft - Purse Snatching	0	0	0			
Theft - Shoplifting	0	0	0			
Theft From Building	9	3	4			
Theft From Coin Machine	0	0	0			
Theft From Motor Vehicle	0	0	0			
Theft of Motor Vehicle Parts	3	1	2			
Theft - All Other Larceny	2	1	2			
Crimes Against Society						
Drug/Narcotic Violations	10	10	13	C		
Drug/Narcotic Equipment Violations	3	3	0			
Gambling - Betting/Wagering	0	0	0			
Gambling - Operating/Promoting	0	0	0			
Gambling - Equipment Violations	0	0	0			
Gambling - Sports Tampering	0	0	0			
Pornography/Obscene Material	0	0	0			
Prostitution	0	0	0			
Prostitution Assisting/Promoting	0	0	0			
Weapon Law Violations	0	0	0			
I CAPOII LATE VIOIGIONIO	ı Y	J	U	١		



Hornbeak Police Department - 2008

2007 Population Estimate	420
Offense Overview	
Offense Total	6
Number Cleared	2
Percent Cleared	33.33 %
Group A Crimes per 100,000 population	1,428.6
Arrest Overview	
Total Arrests	13
Adult Arrests	13
Juvenile Arrests	0
Unknown Age	0
Arrests per 100,000 population	3,095.2
Average number offenses/incident	1.00

Domestic Violence Victims		
Offense	Reported	Cleared
Murder	0	0
Aggravated Assault	0	0
Simple Assault	0	0
Intimidation	0	0
Stalking	0	0
Forcible Rape	0	0
Forcible Sodomy	0	0
Sexual Assault W/Object	0	0
Forcible Fondling	0	0
Incest	0	0
Statutory Rape	0	0
Kidnaping/Abduction	0	0
Total	0	0

TIBRS Group B Arrests		
Offense	Adult	Juvenile
Bad Checks	7	0
Curfew/Vagrancy	0	0
Disorderly Conduct	0	0
DUI	0	0
Drunkenness	4	0
Family-Non Violent	0	0
Liquor Law Violations	0	0
Peeping Tom	0	0
Runaway	0	0
Trespass	0	0
All Other Offenses	0	0
Total Group B	11	0

	Offenses		Arrests	
TIBRS Group A Offenses	Reported	Cleared	Adult	Juvenile
Crimes Against Persons				
Murder	0	0	0	(
Negligent Manslaughter	0	0	0	(
Kidnaping/Abduction	0	0	0	(
Forcible Rape	0	0	0	(
Forcible Sodomy	0	0	0	(
Sexual Assault W/Object	0	0	0	
Forcible Fondling	0	0	0	
Incest	0	0	0	
Statutory Rape	0	0	0	
Aggravated Assault	1	0	0	
Simple Assault	0	0	0	
Intimidation	1	0	0	
Stalking	0	0	0	
Crimes Against Property				
Arson	0	0	0	
Bribery	0	0	0	
Burglary	1	0	0	
Counterfeiting/Forgery	0	0	0	
Destruction/Damage/Vandalism	2	1	1	
Embezzlement	0	0	0	
Extortion/Blackmail	0	0	0	
Fraud - False Pretenses	0	0	0	
Fraud - Credit Card/ATM	0	0	0	
Fraud - Impersonation	0	0	0	
Fraud - Welfare	0	0	0	
Fraud - Wire	0	0	0	
Motor Vehicle Theft	0	0	0	
Robbery	0	0	0	
Stolen Property Offenses	0	0	0	
Theft - Pocket-picking	0	0	0	
Theft - Purse Snatching	0	0	0	
Theft - Shoplifting	0	0	0	
Theft From Building	0	0	0	
Theft From Coin Machine	0	0	0	
Theft From Motor Vehicle	0	0	0	
Theft of Motor Vehicle Parts	0	0	0	
Theft - All Other Larceny	0	0	0	
Crimes Against Society	Ü	G	Ü	
Drug/Narcotic Violations	1	1	1	
Drug/Narcotic Equipment Violations	0	0	0	
Gambling - Betting/Wagering	0	0	0	
Gambling - Detailing/Promoting	0	0	0	
Gambling - Equipment Violations	0	0	0	
Gambling - Equipment violations Gambling - Sports Tampering	0	0	0	
Pornography/Obscene Material	0	0	0	
Pornography/Obscene Material Prostitution	0	0	0	
Prostitution Prostitution Assisting/Promoting		0	0	
	0	0	0	
Weapon Law Violations	6	2	2	



Humboldt Police Department - 2008

2007 Population Estimate	9,115
Offense Overview	
Offense Total	1,453
Number Cleared	326
Percent Cleared	22.44 %
Group A Crimes per 100,000 population	15,940.8
Arrest Overview	
Total Arrests	475
Adult Arrests	370
Juvenile Arrests	105
Unknown Age	0
Arrests per 100,000 population	5,211.2
Average number offenses/incident	1.15

Domestic Violence Victims		
Offense	Reported	Cleared
Murder	0	0
Aggravated Assault	23	11
Simple Assault	147	55
Intimidation	15	1
Stalking	1	0
Forcible Rape	0	0
Forcible Sodomy	0	0
Sexual Assault W/Object	0	0
Forcible Fondling	0	0
Incest	0	0
Statutory Rape	1	1
Kidnaping/Abduction	3	3
Total	190	71

TIBRS Group B Arrests		
Offense	Adult	Juvenile
Bad Checks	0	0
Curfew/Vagrancy	0	2
Disorderly Conduct	32	7
DUI	64	1
Drunkenness	40	0
Family-Non Violent	2	0
Liquor Law Violations	18	0
Peeping Tom	0	0
Runaway	0	8
Trespass	4	2
All Other Offenses	21	4
Total Group B	181	24

	Offenses		Arrests	
TIBRS Group A Offenses	Reported	Cleared	Adult	Juvenile
Crimes Against Persons				
Murder	1	1	1	0
Negligent Manslaughter	0	0	0	0
Kidnaping/Abduction	3	3	0	0
Forcible Rape	5	3	2	0
Forcible Sodomy	0	0	0	0
Sexual Assault W/Object	0	0	0	0
Forcible Fondling	6	5	1	1
Incest	0	0	0	0
Statutory Rape	1	1	1	0
Aggravated Assault	55	19	11	2
Simple Assault	298	109	56	40
Intimidation	60	3	2	0
Stalking	8	1	1	0
Crimes Against Property				
Arson	10	3	1	2
Bribery	0	0	0	0
Burglary	127	9	12	3
Counterfeiting/Forgery	34	20	8	0
Destruction/Damage/Vandalism	275	17	4	5
Embezzlement		2	2	0
Extortion/Blackmail	4	0	0	0
Fraud - False Pretenses		0	_	
Fraud - Faise Pretenses Fraud - Credit Card/ATM	4	0	0	0
			_	_
Fraud - Impersonation Fraud - Welfare	10	6 0	4	0
		_	_	
Fraud - Wire	0	0	0	0
Motor Vehicle Theft	35	4	3	0
Robbery	14	6	5	6
Stolen Property Offenses	2	2	2	0
Theft - Pocket-picking	0	0	0	0
Theft - Purse Snatching	1	0	0	0
Theft - Shoplifting	69	16	8	8
Theft From Building	71	6	4	1
Theft From Coin Machine	1	0	0	0
Theft From Motor Vehicle	44	0	0	0
Theft of Motor Vehicle Parts	79	4	3	0
Theft - All Other Larceny	149	4	4	2
Crimes Against Society	- 4		10	
Drug/Narcotic Violations	54	53	46	8
Drug/Narcotic Equipment Violations	18	18	4	0
Gambling - Betting/Wagering	0	0	0	0
Gambling - Operating/Promoting	0	0	0	0
Gambling - Equipment Violations	0	0	0	0
Gambling - Sports Tampering	0	0	0	0
Pornography/Obscene Material	0	0	0	0
Prostitution	1	1	1	0
Prostitution Assisting/Promoting	0	0	0	0
Weapon Law Violations	10	10	3	3
Total Group A Offenses	1,453	326	189	81



Huntingdon Police Department - 2008

2007 Population Estimate	4,155
Offense Overview	
Offense Total	213
Number Cleared	90
Percent Cleared	42.25 %
Group A Crimes per 100,000 population	5,126.4
Arrest Overview	
Total Arrests	153
Adult Arrests	143
Juvenile Arrests	10
Unknown Age	0
Arrests per 100,000 population	3,682.3
Average number offenses/incident	1.09

Domestic Violence Victims		
Offense	Reported	Cleared
Murder	0	0
Aggravated Assault	2	2
Simple Assault	4	3
Intimidation	0	0
Stalking	0	0
Forcible Rape	0	0
Forcible Sodomy	0	0
Sexual Assault W/Object	0	0
Forcible Fondling	0	0
Incest	0	0
Statutory Rape	0	0
Kidnaping/Abduction	0	0
Total	6	5

TIBRS Group B Arrests		
Offense	Adult	Juvenile
Bad Checks	0	0
Curfew/Vagrancy	0	0
Disorderly Conduct	3	0
DUI	17	0
Drunkenness	17	0
Family-Non Violent	0	0
Liquor Law Violations	8	0
Peeping Tom	0	0
Runaway	0	0
Trespass	9	0
All Other Offenses	5	0
Total Group B	59	0

	Offenses		Arrests	
TIBRS Group A Offenses	Reported	Cleared	Adult	Juvenile
Crimes Against Persons				
Murder	0	0	0	0
Negligent Manslaughter	0	0	0	0
Kidnaping/Abduction	0	0	0	0
Forcible Rape	0	0	0	0
Forcible Sodomy	0	0	0	0
Sexual Assault W/Object	0	0	0	0
Forcible Fondling	0	0	0	0
Incest	0	0	0	0
Statutory Rape	0	0	0	0
Aggravated Assault	5	3	3	0
Simple Assault	8	7	6	0
Intimidation	3	0	0	0
Stalking	0	0	0	
Crimes Against Property	O O	O	0	0
	0	0	0	0
Arson	0	0	0	0
Bribery	0	0	0	0
Burglary	32	6	4	1
Counterfeiting/Forgery	3	1	1	0
Destruction/Damage/Vandalism	27	4	3	2
Embezzlement	2	2	2	0
Extortion/Blackmail	0	0	0	0
Fraud - False Pretenses	4	2	1	0
Fraud - Credit Card/ATM	0	0	0	0
Fraud - Impersonation	1	0	0	0
Fraud - Welfare	0	0	0	0
Fraud - Wire	0	0	0	0
Motor Vehicle Theft	2	0	0	0
Robbery	2	0	0	0
Stolen Property Offenses	0	0	0	0
Theft - Pocket-picking	0	0	1	0
Theft - Purse Snatching	0	0	0	0
Theft - Shoplifting	36	36	41	5
Theft From Building	12	2	2	2
Theft From Coin Machine	0	0	0	0
Theft From Motor Vehicle	9	1	1	0
Theft of Motor Vehicle Parts	7	0	0	0
Theft - All Other Larceny	28	3	2	0
Crimes Against Society				
Drug/Narcotic Violations	17	16	15	0
Drug/Narcotic Equipment Violations	15	7	2	0
Gambling - Betting/Wagering	0	0	0	0
Gambling - Operating/Promoting	0	0	0	0
Gambling - Equipment Violations	0	0	0	0
Gambling - Sports Tampering	0	0	0	0
Pornography/Obscene Material	0	0	0	0
Prostitution	0	0	0	0
Prostitution Assisting/Promoting	0	0	0	
Weapon Law Violations	0	0	0	
Total Group A Offenses	213	90	84	10
Total Group A Offenses	213	90	04	l ''



Huntland Police Department - 2008

2007 Population Estimate	875
Offense Overview	
Offense Total	50
Number Cleared	3
Percent Cleared	6.00 %
Group A Crimes per 100,000 population	5,714.3
Arrest Overview	
Total Arrests	30
Adult Arrests	29
Juvenile Arrests	1
Unknown Age	0
Arrests per 100,000 population	3,428.6
Average number offenses/incident	1.00

Domestic Violence Victims		
Offense	Reported	Cleared
Murder	0	0
Aggravated Assault	0	0
Simple Assault	5	1
Intimidation	3	0
Stalking	0	0
Forcible Rape	0	0
Forcible Sodomy	0	0
Sexual Assault W/Object	0	0
Forcible Fondling	0	0
Incest	0	0
Statutory Rape	0	0
Kidnaping/Abduction	0	0
Total	8	1

TIBRS Group B Arrests		
Offense	Adult	Juvenile
Bad Checks	0	0
Curfew/Vagrancy	0	0
Disorderly Conduct	3	0
DUI	8	0
Drunkenness	6	0
Family-Non Violent	0	0
Liquor Law Violations	1	0
Peeping Tom	0	0
Runaway	0	0
Trespass	1	0
All Other Offenses	7	1
Total Group B	26	1

Crimes Against Persons		Offenses		Offenses		Arrests	
Murder 0 0 0 Negligent Manslaughter 0 0 0 Kidnaping/Abduction 1 0 0 Forcible Rape 0 0 0 Forcible Rodomy 0 0 0 Sexual Assault W/Object 0 0 0 Forcible Fondling 0 0 0 Incest 0 0 0 Statutory Rape 0 0 0 Aggravated Assault 0 0 0 Simple Assault 10 1 1 Intimidation 3 0 0 Stalking 0 0 0 Striple Assault 10 1 1 Intimidation 3 0 0 Stalking 0 0 0 Crimes Against Property 0 0 0 Bribery 0 0 0 Burglary 13 1 1 <	TIBRS Group A Offenses	Reported	Cleared	Adult	Juvenile		
Negligent Manslaughter 0 0 0 1 0 0 0 1 0	Crimes Against Persons						
Kidnaping/Abduction	Murder	0	0	0	0		
Forcible Rape Forcible Sodomy Forcible Sodomy Forcible Sodomy Forcible Sodomy Forcible Sodomy Forcible Fondling	Negligent Manslaughter	0	0	0	0		
Forcible Sodomy Sexual Assault W/Object Forcible Fondling Forcible Forcible Forcible Fondling Forcible Forcible Forcible Fondling Forcible Forcible Forcible Forcible Forcible Fondling Fondling Forcible Fondling Forcible Fondling Forcible Fondling Forcible Fondling Fondli	Kidnaping/Abduction	1	0	0	0		
Sexual Assault W/Object 0 0 0 Forcible Fondling 0 0 0 Incest 0 0 0 Statutory Rape 0 0 0 Aggravated Assault 0 0 0 Simple Assault 10 1 1 Intimidation 3 0 0 Stalking 0 0 0 Crimes Against Property 0 0 0 Arson 1 0 0 0 Bribery 0 0 0 0 Burglary 13 1 1 0 Counterfeiting/Forgery 0 0 0 0 Burglary 13 1 1 0 Counterfeiting/Forgery 0 0 0 0 Burglary 13 1 1 0 Extraction/Damage/Vandalism 9 1 1 0 Extraction/Damage/Vandalism	Forcible Rape	0	0	0	0		
Forcible Fondling	Forcible Sodomy	0	0	0	0		
Statutory Rape	Sexual Assault W/Object	0	0	0	0		
Statutory Rape 0	Forcible Fondling	0	0	0	0		
Aggravated Assault 0 0 0 0 1 1 1 1 1 1 1 1 1 1 1 1 1 1 1	Incest	0	0	0	O		
Simple Assault 10 1 1 1 Intimidation 3 0 </td <td>Statutory Rape</td> <td>0</td> <td>0</td> <td>0</td> <td>o</td>	Statutory Rape	0	0	0	o		
Intimidation 3	Aggravated Assault	0	0	0	o		
Stalking	Simple Assault	10	1	1	o		
Crimes Against Property Arson 1 0 0 Bribery 0 0 0 Burglary 13 1 1 Counterfeiting/Forgery 0 0 0 Destruction/Damage/Vandalism 9 1 1 Embezzlement 0 0 0 Extortion/Blackmail 0 0 0 Extortion/Blackmail 0 0 0 Fraud - False Pretenses 0 0 0 Fraud - False Pretenses 0 0 0 Fraud - Credit Card/ATM 3 0 0 Fraud - Welfare 0 0 0 Robbery 0 0 0 Stolen Property Offenses 0 0 0 </td <td>Intimidation</td> <td>3</td> <td>0</td> <td>0</td> <td>C</td>	Intimidation	3	0	0	C		
Arson 1 0 0 Bribery 0 0 0 Burglary 13 1 1 Counterfeiting/Forgery 0 0 0 Destruction/Damage/Vandalism 9 1 1 Embezzlement 0 0 0 Extortion/Blackmail 0 0 0 Fraud - False Pretenses 0 0 0 Fraud - False Pretenses 0 0 0 Fraud - Credit Card/ATM 3 0 0 Fraud - Impersonation 0 0 0 Fraud - Welfare 0 0 0 Fraud - Welfare 0 0 0 Fraud - Welfare 0 0 0 Motor Vehicle Theft 0 0 0 Robbery 0 0 0 Stolen Property Offenses 0 0 0 Theft - Pocket-picking 0 0 0 Theft - Shoplifiting </td <td>Stalking</td> <td>0</td> <td>0</td> <td>0</td> <td>C</td>	Stalking	0	0	0	C		
Bribery	Crimes Against Property						
Bribery		1	0	0	C		
Burglary	Bribery	0	0	0	0		
Counterfeiting/Forgery 0 0 0 Destruction/Damage/Vandalism 9 1 1 Embezzlement 0 0 0 Extortion/Blackmail 0 0 0 Fraud - False Pretenses 0 0 0 Fraud - Credit Card/ATM 3 0 0 Fraud - Impersonation 0 0 0 Fraud - Welfare 0 0 0 Fraud - Wire 0 0 0 Motor Vehicle Theft 0 0 0 Robbery 0 0 0 Stolen Property Offenses 0 0 0 Theft - Pocket-picking 0 0 0 Theft - Porse Snatching 2 0 0 Theft - Purse Snatching 2 0 0 Theft - Porse Snatching 1 0 0 Theft - Porse Snatching 1 0 0 Theft - Porse Snatching 0 0 0	'	13	1	1	0		
Destruction/Damage/Vandalism 9 1 1 Embezzlement 0 0 0 Extortion/Blackmail 0 0 0 Fraud - False Pretenses 0 0 0 Fraud - Credit Card/ATM 3 0 0 Fraud - Impersonation 0 0 0 Fraud - Welfare 0 0 0 Fraud - Wire 0 0 0 Motor Vehicle Theft 0 0 0 Motor Vehicle Theft 0 0 0 Robbery 0 0 0 0 Stolen Property Offenses 0 0 0 0 Theft - Porsetty Offenses 0 0 0 0 Theft - Porsettiting 0 0 0 0 Theft - Purse Snatching 0 0 0 0 Theft - Shoplifting 1 0 0 0 Theft From Building 1 0 0 0<			0	0	0		
Embezzlement 0 <t< td=""><td></td><td></td><td>1</td><td></td><td>0</td></t<>			1		0		
Extortion/Blackmail	=		0	0	0		
Fraud - False Pretenses 0 0 0 Fraud - Credit Card/ATM 3 0 0 Fraud - Impersonation 0 0 0 Fraud - Welfare 0 0 0 Fraud - Wire 0 0 0 Motor Vehicle Theft 0 0 0 Robbery 0 0 0 Stolen Property Offenses 0 0 0 Theft - Pocket-picking 0 0 0 Theft - Poscet-picking 0 0 0 Theft - Shoplifting 0 0 0 Theft - Shoplifting 1 0 0 Theft From Building 1 0 0 <td></td> <td></td> <td>_</td> <td></td> <td>0</td>			_		0		
Fraud - Credit Card/ATM 3 0 0 Fraud - Impersonation 0 0 0 Fraud - Welfare 0 0 0 Fraud - Wire 0 0 0 0 Motor Vehicle Theft 0 0 0 0 Robbery 0 0 0 0 0 Stolen Property Offenses 0 0 0 0 0 0 Theft - Pocket-picking 0			_		0		
Fraud - Impersonation 0 0 0 Fraud - Welfare 0 0 0 Fraud - Wire 0 0 0 Motor Vehicle Theft 0 0 0 Robbery 0 0 0 Stolen Property Offenses 0 0 0 Theft - Pocket-picking 0 0 0 Theft - Posses Snatching 2 0 0 Theft - Purse Snatching 2 0 0 Theft - Shoplifting 0 0 0 Theft - Snoplifting 1 0 0 Theft From Building 1 0 0 Theft From Motor Vehicle 2 0 0 Theft From Motor Vehicle 2 0 0 Theft of Motor Vehicle Parts 0 0 0 Theft - All Other Larceny 5 0 0 Crimes Against Society 0 0 0 Drug/Narcotic Violations 0 0 <t< td=""><td></td><td></td><td>_</td><td></td><td>0</td></t<>			_		0		
Fraud - Welfare 0 0 0 Fraud - Wire 0 0 0 Motor Vehicle Theft 0 0 0 Robbery 0 0 0 Stolen Property Offenses 0 0 0 Theft - Pocket-picking 0 0 0 Theft - Pocket-picking 0 0 0 Theft - Posceth-picking 0 0 0 Theft - Shoplifting 0 0 0 Theft - Shoplifting 0 0 0 Theft From Building 1 0 0 0 Theft From Motor Vehicle 2 0 0 0 Theft of Motor Vehicle Parts 0 0 0 0 Theft - All Other Larce	Fraud - Impersonation		0	0	0		
Fraud - Wire 0 0 0 Motor Vehicle Theft 0 0 0 Robbery 0 0 0 Stolen Property Offenses 0 0 0 Theft - Pocket-picking 0 0 0 Theft - Purse Snatching 2 0 0 Theft - Purse Snatching 2 0 0 Theft - Shoplifting 0 0 0 Theft - Shoplifting 1 0 0 Theft From Building 1 0 0 Theft From Motor Vehicle 2 0 0 Theft From Motor Vehicle Parts 0 0 0 Theft - All Other Larceny 5 0 0 Crimes Against Society 0 0 0 Drug/Narcotic Violations 0 0 0 Gambling - Betting/Wagering 0 0 0 Gambling - Equipment Violations 0 0 0 Gambling - Sports Tampering 0	I		_		0		
Motor Vehicle Theft 0 0 0 Robbery 0 0 0 Stolen Property Offenses 0 0 0 Theft - Pocket-picking 0 0 0 Theft - Purse Snatching 2 0 0 Theft - Shoplifting 0 0 0 Theft From Building 1 0 0 Theft From Motor Vehicle 2 0 0 Theft From Motor Vehicle Parts 0 0 0 Theft of Motor Vehicle Parts 0 0 0 Theft - All Other Larceny 5 0 0 Crimes Against Society 0 0 0 Drug/Narcotic Violations 0 0 0 Orall One of the Company of the Com	Fraud - Wire		0	0	0		
Robbery 0 0 0 Stolen Property Offenses 0 0 0 Theft - Pocket-picking 0 0 0 Theft - Purse Snatching 2 0 0 Theft - Purse Snatching 2 0 0 Theft - Shoplifting 0 0 0 Theft - Shoplifting 1 0 0 Theft From Building 1 0 0 Theft From Coin Machine 0 0 0 Theft From Motor Vehicle 2 0 0 Theft of Motor Vehicle Parts 0 0 0 Theft - All Other Larceny 5 0 0 Crimes Against Society 0 0 0 Drug/Narcotic Violations 0 0 0 Gambling - Betting/Wagering 0 0 0 Gambling - Operating/Promoting 0 0 0 Gambling - Equipment Violations 0 0 0 Gambling - Sports Tampering					0		
Stolen Property Offenses 0 0 0 Theft - Pocket-picking 0 0 0 Theft - Purse Snatching 2 0 0 Theft - Purse Snatching 2 0 0 Theft - Shoplifting 0 0 0 Theft From Building 1 0 0 Theft From Coin Machine 0 0 0 Theft From Motor Vehicle 2 0 0 Theft of Motor Vehicle Parts 0 0 0 Theft - All Other Larceny 5 0 0 Crimes Against Society 0 0 0 Drug/Narcotic Violations 0 0 0 Gambling - Betting/Wagering 0 0 0 Gambling - Operating/Promoting 0 0 0 Gambling - Equipment Violations 0 0 0 Gambling - Sports Tampering 0 0 0 Prostitution 0 0 0 0 Pro					0		
Theft - Pocket-picking 0 0 0 Theft - Purse Snatching 2 0 0 Theft - Shoplifting 0 0 0 Theft From Building 1 0 0 Theft From Coin Machine 0 0 0 Theft From Motor Vehicle 2 0 0 Theft of Motor Vehicle Parts 0 0 0 Theft - All Other Larceny 5 0 0 Crimes Against Society Drug/Narcotic Violations 0 0 0 Drug/Narcotic Equipment Violations 0 0 0 Gambling - Betting/Wagering 0 0 0 Gambling - Operating/Promoting 0 0 0 Gambling - Sports Tampering 0 0 0 Pornography/Obscene Material 0 0 0 Prostitution 0 0 0 Weapon Law Violations 0 0 0	'		_		0		
Theft - Purse Snatching 2 0 0 Theft - Shoplifting 0 0 0 Theft From Building 1 0 0 Theft From Coin Machine 0 0 0 Theft From Motor Vehicle 2 0 0 Theft of Motor Vehicle Parts 0 0 0 Theft - All Other Larceny 5 0 0 Crimes Against Society 0 0 0 Drug/Narcotic Violations 0 0 0 Gambling - Betting/Wagering 0 0 0 Gambling - Operating/Promoting 0 0 0 Gambling - Equipment Violations 0 0 0 Gambling - Sports Tampering 0 0 0 Pornography/Obscene Material 0 0 0 Prostitution 0 0 0 Weapon Law Violations 0 0 0			_		0		
Theft - Shoplifting 0 0 0 0 Theft From Building 1 0 0 0 Theft From Coin Machine 0 0 0 0 Theft From Motor Vehicle 2 0 0 0 Theft of Motor Vehicle Parts 0 0 0 0 Theft - All Other Larceny 5 0 0 0 Crimes Against Society 0 0 0 0 Drug/Narcotic Violations 0 0 0 0 Gambling - Betting/Wagering 0 0 0 0 Gambling - Operating/Promoting 0 0 0 0 Gambling - Equipment Violations 0 0 0 0 Gambling - Sports Tampering 0 0 0 0 Pronography/Obscene Material 0 0 0 0 Prostitution 0 0 0 0 Weapon Law Violations 0 0 0 0					0		
Theft From Building 1 0 0 Theft From Coin Machine 0 0 0 Theft From Motor Vehicle 2 0 0 Theft of Motor Vehicle Parts 0 0 0 Theft - All Other Larceny 5 0 0 Crimes Against Society Drug/Narcotic Violations 0 0 0 Drug/Narcotic Equipment Violations 0 0 0 Gambling - Betting/Wagering 0 0 0 Gambling - Operating/Promoting 0 0 0 Gambling - Equipment Violations 0 0 0 Gambling - Sports Tampering 0 0 0 Pornography/Obscene Material 0 0 0 Prostitution 0 0 0 Weapon Law Violations 0 0 0		0	0	0	0		
Theft From Coin Machine 0 0 0 Theft From Motor Vehicle 2 0 0 Theft of Motor Vehicle Parts 0 0 0 Theft - All Other Larceny 5 0 0 Crimes Against Society Drug/Narcotic Violations 0 0 0 Drug/Narcotic Equipment Violations 0 0 0 Gambling - Betting/Wagering 0 0 0 Gambling - Operating/Promoting 0 0 0 Gambling - Equipment Violations 0 0 0 Gambling - Sports Tampering 0 0 0 Pornography/Obscene Material 0 0 0 Prostitution 0 0 0 Prostitution Assisting/Promoting 0 0 0 Weapon Law Violations 0 0 0					0		
Theft From Motor Vehicle 2 0 0 Theft of Motor Vehicle Parts 0 0 0 Theft - All Other Larceny 5 0 0 Crimes Against Society Drug/Narcotic Violations 0 0 0 Drug/Narcotic Equipment Violations 0 0 0 Gambling - Betting/Wagering 0 0 0 Gambling - Operating/Promoting 0 0 0 Gambling - Equipment Violations 0 0 0 Gambling - Sports Tampering 0 0 0 Pornography/Obscene Material 0 0 0 Prostitution 0 0 0 Prostitution Assisting/Promoting 0 0 0 Weapon Law Violations 0 0 0	_				0		
Theft of Motor Vehicle Parts 0 0 0 Theft - All Other Larceny 5 0 0 Crimes Against Society 0 0 0 Drug/Narcotic Violations 0 0 0 Drug/Narcotic Equipment Violations 0 0 0 Gambling - Betting/Wagering 0 0 0 Gambling - Operating/Promoting 0 0 0 Gambling - Equipment Violations 0 0 0 Gambling - Sports Tampering 0 0 0 Pornography/Obscene Material 0 0 0 Prostitution 0 0 0 Prostitution Assisting/Promoting 0 0 0 Weapon Law Violations 0 0 0							
Theft - All Other Larceny 5 0 0 Crimes Against Society Drug/Narcotic Violations 0 0 0 Drug/Narcotic Equipment Violations 0 0 0 Gambling - Betting/Wagering 0 0 0 Gambling - Operating/Promoting 0 0 0 Gambling - Equipment Violations 0 0 0 Gambling - Sports Tampering 0 0 0 Pornography/Obscene Material 0 0 0 Prostitution 0 0 0 Prostitution Assisting/Promoting 0 0 0 Weapon Law Violations 0 0 0			_		0		
Crimes Against Society 0 0 0 0 Drug/Narcotic Violations 0 0 0 0 Drug/Narcotic Equipment Violations 0 0 0 0 Gambling - Betting/Wagering 0 0 0 0 Gambling - Operating/Promoting 0 0 0 0 Gambling - Equipment Violations 0 0 0 0 Gambling - Sports Tampering 0 0 0 0 Pornography/Obscene Material 0 0 0 0 Prostitution 0 0 0 0 Prostitution Assisting/Promoting 0 0 0 0 Weapon Law Violations 0 0 0 0 0					0		
Drug/Narcotic Violations 0 0 0 Drug/Narcotic Equipment Violations 0 0 0 Gambling - Betting/Wagering 0 0 0 Gambling - Operating/Promoting 0 0 0 Gambling - Equipment Violations 0 0 0 Gambling - Sports Tampering 0 0 0 Pornography/Obscene Material 0 0 0 Prostitution 0 0 0 Prostitution Assisting/Promoting 0 0 0 Weapon Law Violations 0 0 0	-						
Drug/Narcotic Equipment Violations 0 0 0 Gambling - Betting/Wagering 0 0 0 Gambling - Operating/Promoting 0 0 0 Gambling - Equipment Violations 0 0 0 Gambling - Sports Tampering 0 0 0 Pornography/Obscene Material 0 0 0 Prostitution 0 0 0 Prostitution Assisting/Promoting 0 0 0 Weapon Law Violations 0 0 0		0	0	0	C		
Gambling - Betting/Wagering 0 0 0 0 Gambling - Operating/Promoting 0 0 0 0 Gambling - Equipment Violations 0 0 0 0 Gambling - Sports Tampering 0 0 0 0 Pornography/Obscene Material 0 0 0 0 Prostitution 0 0 0 0 Prostitution Assisting/Promoting 0 0 0 0 Weapon Law Violations 0 0 0 0	ľ		_				
Gambling - Operating/Promoting 0 0 0 0 Gambling - Equipment Violations 0 0 0 0 Gambling - Sports Tampering 0 0 0 0 Pornography/Obscene Material 0 0 0 0 Prostitution 0 0 0 0 Prostitution Assisting/Promoting 0 0 0 0 Weapon Law Violations 0 0 0 0			_		0		
Gambling - Equipment Violations 0 0 0 Gambling - Sports Tampering 0 0 0 Pornography/Obscene Material 0 0 0 Prostitution 0 0 0 Prostitution Assisting/Promoting 0 0 0 Weapon Law Violations 0 0 0							
Gambling - Sports Tampering 0 0 0 0 Pornography/Obscene Material 0 0 0 0 Prostitution 0 0 0 0 Prostitution Assisting/Promoting 0 0 0 0 Weapon Law Violations 0 0 0 0							
Pornography/Obscene Material 0 0 0 0 Prostitution 0 0 0 0 Prostitution Assisting/Promoting 0 0 0 0 Weapon Law Violations 0 0 0 0	- · · ·						
Prostitution 0 0 0 0 Prostitution Assisting/Promoting 0 0 0 0 Weapon Law Violations 0 0 0 0							
Prostitution Assisting/Promoting 0 0 0 0 Weapon Law Violations 0 0 0	- : :						
Weapon Law Violations 0 0 0							
· ·							
Total Group A Offenses 501 21 21	Total Group A Offenses	50	3	3	0		



No data for 03/08. Please check www.tncrimeonline.com for updated data.

Jacksboro Police Department - 2008

2007 Population Estimate	2,035
Offense Overview	
Offense Total	474
Number Cleared	289
Percent Cleared	60.97 %
Group A Crimes per 100,000 population	23,292.4
Arrest Overview	
Total Arrests	348
Adult Arrests	340
Juvenile Arrests	8
Unknown Age	0
Arrests per 100,000 population	17,100.7
Average number offenses/incident	1.12

Domestic Violence Victims		
Offense	Reported	Cleared
Murder	0	0
Aggravated Assault	3	3
Simple Assault	30	27
Intimidation	14	5
Stalking	0	0
Forcible Rape	0	0
Forcible Sodomy	0	0
Sexual Assault W/Object	0	0
Forcible Fondling	0	0
Incest	0	0
Statutory Rape	0	0
Kidnaping/Abduction	0	0
Total	47	35

TIBRS Group B Arrests		
Offense	Adult	Juvenile
Bad Checks	6	0
Curfew/Vagrancy	0	0
Disorderly Conduct	3	0
DUI	12	0
Drunkenness	21	0
Family-Non Violent	0	0
Liquor Law Violations	0	0
Peeping Tom	0	0
Runaway	0	0
Trespass	13	0
All Other Offenses	2	0
Total Group B	57	0

	Offer	nses	Arre	ests
TIBRS Group A Offenses	Reported	Cleared	Adult	Juvenile
Crimes Against Persons				
Murder	0	0	0	0
Negligent Manslaughter	0	0	0	0
Kidnaping/Abduction	0	0	0	0
Forcible Rape	0	0	0	0
Forcible Sodomy	0	0	0	0
Sexual Assault W/Object	0	0	0	0
Forcible Fondling	0	0	0	0
Incest	0	0	0	0
Statutory Rape	0	0	0	0
Aggravated Assault	11	10	7	0
Simple Assault	57	40	34	3
Intimidation	31	6	4	0
Stalking	0	0	0	0
Crimes Against Property				
Arson	0	0	0	0
Bribery	0	0	0	0
Burglary	19	4	4	0
Counterfeiting/Forgery	4	4	3	0
Destruction/Damage/Vandalism	47	8	5	3
Embezzlement	4	0	0	0
Extortion/Blackmail	0	0	0	0
Fraud - False Pretenses	3	3	3	0
Fraud - Credit Card/ATM	0	0	0	0
Fraud - Impersonation	1	0	0	0
Fraud - Welfare	0	0	0	0
Fraud - Wire	0	0	0	0
Motor Vehicle Theft	1	0	0	0
Robbery	1	1	2	0
Stolen Property Offenses	0	0	0	0
Theft - Pocket-picking	0	0	0	0
Theft - Purse Snatching	0	0	0	0
Theft - Shoplifting	169	164	193	2
Theft From Building	25	5	6	0
Theft From Coin Machine	0	0	0	0
Theft From Motor Vehicle	17	1	1	0
Theft of Motor Vehicle Parts	4	0	0	0
Theft - All Other Larceny	40	3	3	0
Crimes Against Society				
Drug/Narcotic Violations	23	23	15	0
Drug/Narcotic Equipment Violations	16	16	2	0
Gambling - Betting/Wagering	0	0	0	0
Gambling - Operating/Promoting	0	0	0	0
Gambling - Equipment Violations	0	0	0	0
Gambling - Sports Tampering	0	0	0	0
Pornography/Obscene Material	0	0	0	0
Prostitution	0	0	0	0
Prostitution Assisting/Promoting	0	0	0	0
Weapon Law Violations	1	1	1	0
Total Group A Offenses	474	289	283	8



Jackson Police Department - 2008

2007 Population Estimate	63,196
Offense Overview	
Offense Total	11,697
Number Cleared	4,974
Percent Cleared	42.52 %
Group A Crimes per 100,000 population	18,509.1
Arrest Overview	
Total Arrests	5,268
Adult Arrests	4,344
Juvenile Arrests	924
Unknown Age	0
Arrests per 100,000 population	8,336.0
Average number offenses/incident	1.15

Domestic Violence Victims		
Offense	Reported	Cleared
Murder	0	0
Aggravated Assault	146	132
Simple Assault	1,174	1,010
Intimidation	155	137
Stalking	14	10
Forcible Rape	7	5
Forcible Sodomy	2	0
Sexual Assault W/Object	0	0
Forcible Fondling	7	6
Incest	0	0
Statutory Rape	2	2
Kidnaping/Abduction	25	19
Total	1,532	1,321

TIBRS Group B Arrests		
Offense	Adult	Juvenile
Bad Checks	4	0
Curfew/Vagrancy	0	0
Disorderly Conduct	95	110
DUI	310	2
Drunkenness	249	4
Family-Non Violent	8	0
Liquor Law Violations	58	20
Peeping Tom	0	0
Runaway	0	90
Trespass	81	11
All Other Offenses	933	33
Total Group B	1,738	270

	Offenses		Arrests	
TIBRS Group A Offenses	Reported	Cleared	Adult	Juvenile
Crimes Against Persons				
Murder	7	7	6	0
Negligent Manslaughter	0	0	0	0
Kidnaping/Abduction	39	26	9	0
Forcible Rape	28	14	14	5
Forcible Sodomy	9	5	1	0
Sexual Assault W/Object	1	1	0	0
Forcible Fondling	34	26	10	4
Incest	0	0	0	0
Statutory Rape	6	5	3	0
Aggravated Assault	432	295	239	46
Simple Assault	2,003	1,533	560	137
Intimidation	461	326	97	11
Stalking	31	20	5	1
Crimes Against Property				
Arson	17	4	2	1
Bribery	0	0	0	0
Burglary	1,077	110	57	52
Counterfeiting/Forgery	307	80	95	8
Destruction/Damage/Vandalism	1,793	472	108	32
Embezzlement	85	57	39	2
Extortion/Blackmail	1	1	0	1
Fraud - False Pretenses	340	98	13	1
Fraud - Credit Card/ATM	83	15	4	2
Fraud - Impersonation	190	114	95	10
Fraud - Welfare	0	0	0	0
Fraud - Wire	11	0	0	0
Motor Vehicle Theft	367	49	34	35
Robbery	245	67	78	21
Stolen Property Offenses	24	24	25	6
Theft - Pocket-picking	7	0	0	0
Theft - Purse Snatching	2	1	0	0
Theft - Shoplifting	617	448	376	166
Theft From Building	667	183	53	12
Theft From Coin Machine	9	1	1	0
Theft From Motor Vehicle	652	42	28	7
Theft of Motor Vehicle Parts	643	26	18	4
Theft - All Other Larceny	565	77	39	38
Crimes Against Society				
Drug/Narcotic Violations	530	458	406	38
Drug/Narcotic Equipment Violations	202	184	31	2
Gambling - Betting/Wagering	0	0	0	0
Gambling - Detting/Wagering Gambling - Operating/Promoting	1	0	0	0
Gambling - Equipment Violations	16	16	1	0
Gambling - Sports Tampering	0	0	0	0
Pornography/Obscene Material	0	0	0	0
Prostitution	52	52	52	0
Prostitution Assisting/Promoting	32	3	32	0
Weapon Law Violations	140	134	104	12
Total Group A Offenses	11,697	4,974	2,606	
Total Group A Officiacs	11,037	7,314	2,000	054



Jamestown Police Department - 2008

2007 Population Estimate	1,892
Offense Overview	
Offense Total	303
Number Cleared	152
Percent Cleared	50.17 %
Group A Crimes per 100,000 population	16,014.8
Arrest Overview	
Total Arrests	350
Adult Arrests	337
Juvenile Arrests	13
Unknown Age	0
Arrests per 100,000 population	18,498.9
Average number offenses/incident	1.05

Domestic Violence Victims		
Offense	Reported	Cleared
Murder	0	0
Aggravated Assault	6	6
Simple Assault	17	14
Intimidation	1	1
Stalking	1	0
Forcible Rape	0	0
Forcible Sodomy	0	0
Sexual Assault W/Object	0	0
Forcible Fondling	0	0
Incest	0	0
Statutory Rape	0	0
Kidnaping/Abduction	0	0
Total	25	21

TIBRS Group B Arrests		
Offense	Adult	Juvenile
Bad Checks	5	0
Curfew/Vagrancy	0	2
Disorderly Conduct	13	1
DUI	29	0
Drunkenness	20	0
Family-Non Violent	0	0
Liquor Law Violations	15	6
Peeping Tom	0	0
Runaway	0	0
Trespass	7	0
All Other Offenses	114	1
Total Group B	203	10

	Offenses		Arre	Arrests	
TIBRS Group A Offenses	Reported	Cleared	Adult	Juvenile	
Crimes Against Persons	·				
Murder	0	0	0	0	
Negligent Manslaughter	0	0	0	0	
Kidnaping/Abduction		0	0	0	
Forcible Rape		0	0	0	
Forcible Sodomy	0	0	0	0	
Sexual Assault W/Object		0	0	0	
Forcible Fondling	0	0	0	0	
Incest	0	0	0	0	
Statutory Rape		0	0	0	
Aggravated Assault	8	8	8	0	
Simple Assault	23	19	17	1	
Intimidation	1	1	1	0	
Stalking	'	0	0	0	
Crimes Against Property	'	O	O	O	
Arson	2	1	1	0	
Bribery		0	0	0	
Burglary	31	8	7	0	
• •	3	2	2		
Counterfeiting/Forgery	41	4	2	0	
Destruction/Damage/Vandalism Embezzlement	0	0	0	0	
Extortion/Blackmail		0	0	0	
Fraud - False Pretenses	1	1	1	_	
Fraud - Paise Freterises	'0	0	0	0	
	1		1		
Fraud - Impersonation Fraud - Welfare	'	1		0	
Fraud - Wire	0		0	0	
Motor Vehicle Theft	_	0	0	0	
Robbery	6	0	0	0	
Stolen Property Offenses	2		0	0	
l ' '	0	0		0	
Theft - Pocket-picking Theft - Purse Snatching	1	0	0	0	
Theft - Shoplifting	38	31	29	0	
				0	
Theft From Building Theft From Coin Machine	33	11	9	0	
	1	0	0	0	
Theft From Motor Vehicle	12	0	0	0	
Theft of Motor Vehicle Parts Theft - All Other Larceny	1	0	0	0	
·	38	10	10	0	
Crimes Against Society	40				
Drug/Narcotic Violations	42	41	35	2	
Drug/Narcotic Equipment Violations	12	11	9	0	
Gambling - Betting/Wagering	0	0	0	0	
Gambling - Operating/Promoting	0	0	0	0	
Gambling - Equipment Violations	0	0	0	0	
Gambling - Sports Tampering	0	0	0	0	
Pornography/Obscene Material	0	0	0	0	
Prostitution	0	0	0	0	
Prostitution Assisting/Promoting	0	0	0	0	
Weapon Law Violations	3	3	2	0	
Total Group A Offenses	303	152	134	3	



Jasper Police Department - 2008

2007 Population Estimate	3,118
Offense Overview	
Offense Total	180
Number Cleared	100
Percent Cleared	55.56 %
Group A Crimes per 100,000 population	5,772.9
Arrest Overview	
Total Arrests	222
Adult Arrests	206
Juvenile Arrests	16
Unknown Age	0
Arrests per 100,000 population	7,119.9
Average number offenses/incident	1.08

Domestic Violence Victims		
Offense	Reported	Cleared
Murder	0	0
Aggravated Assault	9	9
Simple Assault	10	10
Intimidation	5	5
Stalking	0	0
Forcible Rape	0	0
Forcible Sodomy	0	0
Sexual Assault W/Object	0	0
Forcible Fondling	0	0
Incest	0	0
Statutory Rape	0	0
Kidnaping/Abduction	0	0
Total	24	24

TIBRS Group B Arrests		
Offense	Adult	Juvenile
Bad Checks	0	0
Curfew/Vagrancy	0	0
Disorderly Conduct	35	3
DUI	17	0
Drunkenness	52	1
Family-Non Violent	0	0
Liquor Law Violations	10	7
Peeping Tom	0	0
Runaway	0	0
Trespass	0	0
All Other Offenses	5	0
Total Group B	119	11

	Offenses		Arrests	
TIBRS Group A Offenses	Reported	Cleared	Adult	Juvenile
Crimes Against Persons				
Murder	0	0	0	0
Negligent Manslaughter	0	0	0	0
Kidnaping/Abduction	0	0	0	0
Forcible Rape	0	0	0	0
Forcible Sodomy	0	0	0	0
Sexual Assault W/Object	0	0	0	0
Forcible Fondling	0	0	0	0
Incest	0	0	0	0
Statutory Rape	0	0	0	0
Aggravated Assault	15	12	9	1
Simple Assault	30	22	18	0
Intimidation	12	7	6	0
Stalking	0	0	0	0
Crimes Against Property				
Arson	0	0	0	0
Bribery	0	0	0	0
Burglary	13	3	4	0
Counterfeiting/Forgery	3	3	2	0
Destruction/Damage/Vandalism	22	3	1	0
Embezzlement	0	0	0	0
Extortion/Blackmail	0	0	0	0
Fraud - False Pretenses		0	0	0
Fraud - Credit Card/ATM	6	1	1	0
Fraud - Impersonation	2	2	2	0
Fraud - Welfare	0	0	0	0
Fraud - Wire	0	0	0	0
Motor Vehicle Theft	6	1	1	0
Robbery		0	0	0
Stolen Property Offenses	2	2	3	0
Theft - Pocket-picking	0	0	0	0
Theft - Purse Snatching		0	0	0
Theft - Shoplifting	2	2	3	0
Theft From Building	15	9	8	3
Theft From Coin Machine	1	0	0	0
Theft From Motor Vehicle	13	7	1	0
Theft of Motor Vehicle Parts	2	0	0	0
Theft - All Other Larceny	13	4	11	0
Crimes Against Society	.0			
Drug/Narcotic Violations	19	18	15	1
Drug/Narcotic Equipment Violations	1	1	0	0
Gambling - Betting/Wagering	0	0	0	0
Gambling - Operating/Promoting	0	0	0	0
Gambling - Equipment Violations	0	0	0	0
Gambling - Sports Tampering		0	0	0
Pornography/Obscene Material	0	0	0	0
Prostitution	0	0	0	0
		_		
Prostitution Assisting/Promoting Weapon Law Violations	0 3	3	0 2	0
		100		5
Total Group A Offenses	180	100	87	1 5



Jefferson City Police Department - 2008

2007 Population Estimate	8,099
Offense Overview	
Offense Total	1,036
Number Cleared	378
Percent Cleared	36.49 %
Group A Crimes per 100,000 population	12,791.7
Arrest Overview	
Total Arrests	469
Adult Arrests	431
Juvenile Arrests	38
Unknown Age	0
Arrests per 100,000 population	5,790.8
Average number offenses/incident	1.13

Domestic Violence Victims		
Offense	Reported	Cleared
Murder	0	0
Aggravated Assault	5	3
Simple Assault	69	36
Intimidation	9	2
Stalking	3	0
Forcible Rape	0	0
Forcible Sodomy	0	0
Sexual Assault W/Object	0	0
Forcible Fondling	1	0
Incest	0	0
Statutory Rape	0	0
Kidnaping/Abduction	0	0
Total	87	41

TIBRS Group B Arrests		
Offense	Adult	Juvenile
Bad Checks	0	0
Curfew/Vagrancy	0	0
Disorderly Conduct	7	0
DUI	42	0
Drunkenness	27	1
Family-Non Violent	0	0
Liquor Law Violations	13	9
Peeping Tom	0	0
Runaway	0	0
Trespass	10	0
All Other Offenses	26	1
Total Group B	125	11

	Offer	nses	Arrests	
TIBRS Group A Offenses	Reported	Cleared	Adult	Juvenile
Crimes Against Persons				
Murder	0	0	0	0
Negligent Manslaughter	0	0	0	0
Kidnaping/Abduction	0	0	0	0
Forcible Rape	3	3	1	0
Forcible Sodomy	0	0	0	0
Sexual Assault W/Object	0	0	0	0
Forcible Fondling	4	2	1	1
Incest	0	0	0	0
Statutory Rape	0	0	0	0
Aggravated Assault	25	17	8	2
Simple Assault	119	44	34	4
Intimidation	48	4	3	0
Stalking	4	0	0	0
Crimes Against Property	4	U	U	0
	0	0	0	0
Arson	0	0	0	0
Bribery	0	0	0	0
Burglary	70	5	4	0
Counterfeiting/Forgery	56	20	21	0
Destruction/Damage/Vandalism	102	9	6	2
Embezzlement	14	9	7	1
Extortion/Blackmail	0	0	0	0
Fraud - False Pretenses	28	11	7	0
Fraud - Credit Card/ATM	7	4	7	0
Fraud - Impersonation	6	2	1	0
Fraud - Welfare	0	0	0	0
Fraud - Wire	0	0	0	0
Motor Vehicle Theft	23	5	5	0
Robbery	3	1	1	0
Stolen Property Offenses	0	0	0	0
Theft - Pocket-picking	0	0	0	0
Theft - Purse Snatching	0	0	0	0
Theft - Shoplifting	117	88	91	14
Theft From Building	87	22	15	0
Theft From Coin Machine	19	1	3	0
Theft From Motor Vehicle	43	9	1	0
Theft of Motor Vehicle Parts	51	0	0	0
Theft - All Other Larceny	92	16	12	0
Crimes Against Society				
Drug/Narcotic Violations	63	58	63	1
Drug/Narcotic Equipment Violations	41	39	9	0
Gambling - Betting/Wagering	0	0	0	0
Gambling - Operating/Promoting	0	0	0	0
Gambling - Equipment Violations	0	0	0	0
Gambling - Sports Tampering	0	0	0	0
Pornography/Obscene Material	1	1	1	0
Prostitution	0	0	0	0
Prostitution Assisting/Promoting	1	0	0	0
Weapon Law Violations	9	8	5	2
Total Group A Offenses	1,036	378	306	27



274

Jellico Police Department - 2008

2007 Population Estimate	2,519
Offense Overview	
Offense Total	303
Number Cleared	96
Percent Cleared	31.68 %
Group A Crimes per 100,000 population	12,028.6
Arrest Overview	
Total Arrests	150
Adult Arrests	150
Juvenile Arrests	0
Unknown Age	0
Arrests per 100,000 population	5,954.7
Average number offenses/incident	1.11

Domestic Violence Victims		
Offense	Reported	Cleared
Murder	0	0
Aggravated Assault	4	4
Simple Assault	8	7
Intimidation	5	3
Stalking	1	0
Forcible Rape	0	0
Forcible Sodomy	0	0
Sexual Assault W/Object	0	0
Forcible Fondling	0	0
Incest	0	0
Statutory Rape	0	0
Kidnaping/Abduction	0	0
Total	18	14

TIBRS Group B Arrests		
Offense	Adult	Juvenile
Bad Checks	1	0
Curfew/Vagrancy	0	0
Disorderly Conduct	11	0
DUI	20	0
Drunkenness	21	0
Family-Non Violent	0	0
Liquor Law Violations	0	0
Peeping Tom	0	0
Runaway	0	0
Trespass	7	0
All Other Offenses	14	0
Total Group B	74	0

	Offenses		Arrests	
TIBRS Group A Offenses	Reported	Cleared	Adult	Juvenile
Crimes Against Persons				
Murder	0	0	0	0
Negligent Manslaughter	0	0	0	0
Kidnaping/Abduction	0	0	0	0
Forcible Rape	0	0	0	0
Forcible Sodomy	0	0	0	0
Sexual Assault W/Object	0	0	0	0
Forcible Fondling	0	0	0	0
Incest	0	0	0	0
Statutory Rape	0	0	0	0
Aggravated Assault	8	5	5	0
Simple Assault	26	22	19	0
Intimidation	18	4	4	0
Stalking	2	1	0	0
Crimes Against Property				
Arson	0	0	0	0
Bribery	0	0	0	0
Burglary	26	5	3	0
Counterfeiting/Forgery	1	0	0	0
Destruction/Damage/Vandalism	36	4	2	0
Embezzlement	1	0	0	0
Extortion/Blackmail	0	0	0	0
Fraud - False Pretenses	1	1	0	0
Fraud - Credit Card/ATM	5	1	1	0
Fraud - Impersonation	0	0	0	0
Fraud - Welfare	0	0	0	0
Fraud - Wire	0	0	0	0
Motor Vehicle Theft	12	1	0	0
Robbery	5	2	1	0
Stolen Property Offenses	0	0	0	0
Theft - Pocket-picking	0	0	0	0
Theft - Purse Snatching	2	1	1	0
Theft - Shoplifting	15	10	10	0
Theft From Building	54	6	6	0
Theft From Coin Machine	3	0	0	0
Theft From Motor Vehicle	19	3	3	0
Theft of Motor Vehicle Parts	6	0	0	0
Theft - All Other Larceny	37	4	4	0
Crimes Against Society				
Drug/Narcotic Violations	18	18	16	0
Drug/Narcotic Equipment Violations	6	6	1	0
Gambling - Betting/Wagering	0	0	0	0
Gambling - Operating/Promoting	0	0	0	0
Gambling - Equipment Violations	0	0	0	0
Gambling - Sports Tampering	0	0	0	0
Pornography/Obscene Material	0	0	0	0
Prostitution	0	0	0	0
Prostitution Assisting/Promoting	0	0	0	0
Weapon Law Violations	2	2	0	0
Total Group A Offenses	303	96	76	0
Total Group A Offenses	303	96	76	"



Johnson City Police Department - 2008

2007 Population Estimate	61,028
Offense Overview	
Offense Total	6,378
Number Cleared	4,004
Percent Cleared	62.78 %
Group A Crimes per 100,000 population	10,450.9
Arrest Overview	
Total Arrests	5,294
Adult Arrests	4,762
Juvenile Arrests	532
Unknown Age	0
Arrests per 100,000 population	8,674.7
Average number offenses/incident	1.12

Domestic Violence Victims		
Offense	Reported	Cleared
Murder	0	0
Aggravated Assault	72	68
Simple Assault	578	558
Intimidation	47	39
Stalking	5	4
Forcible Rape	8	8
Forcible Sodomy	2	2
Sexual Assault W/Object	1	0
Forcible Fondling	1	0
Incest	1	1
Statutory Rape	2	2
Kidnaping/Abduction	6	6
Total	723	688

TIBRS Group B Arrests		
Offense	Adult	Juvenile
Bad Checks	15	0
Curfew/Vagrancy	1	1
Disorderly Conduct	67	21
DUI	321	4
Drunkenness	907	5
Family-Non Violent	8	0
Liquor Law Violations	248	46
Peeping Tom	0	0
Runaway	0	51
Trespass	130	7
All Other Offenses	319	42
Total Group B	2,016	177

	Offenses		Arrests	
TIBRS Group A Offenses	Reported	Cleared	Adult	Juvenile
Crimes Against Persons				
Murder	0	0	0	0
Negligent Manslaughter	0	0	0	0
Kidnaping/Abduction	11	11	10	0
Forcible Rape	20	18	6	2
Forcible Sodomy	7	6	1	0
Sexual Assault W/Object	1	0	0	0
Forcible Fondling	10	9	0	2
Incest	1	1	0	1
Statutory Rape	7	6	6	0
Aggravated Assault	238	207	130	10
Simple Assault	957	871	471	47
Intimidation	227	169	21	3
Stalking	21	15	4	0
Crimes Against Property	21	10	7	0
Arson	15	4	5	1
		0		'
Bribery	0 537	199	0 190	9
Burglary				
Counterfeiting/Forgery	185	126	111	3
Destruction/Damage/Vandalism	656	211	100	21
Embezzlement	68	53	34	3
Extortion/Blackmail	1	1	1	0
Fraud - False Pretenses	191	136	80	2
Fraud - Credit Card/ATM	107	77	48	5
Fraud - Impersonation	127	117	82	8
Fraud - Welfare	0	0	0	0
Fraud - Wire	11	9	0	0
Motor Vehicle Theft	110	49	33	9
Robbery	52	30	32	7
Stolen Property Offenses	15	15	15	4
Theft - Pocket-picking	5	2	1	0
Theft - Purse Snatching	0	0	0	0
Theft - Shoplifting	816	697	655	166
Theft From Building	425	175	93	7
Theft From Coin Machine	17	6	8	0
Theft From Motor Vehicle	392	92	94	5
Theft of Motor Vehicle Parts	257	48	59	2
Theft - All Other Larceny	329	84	41	5
Crimes Against Society				
Drug/Narcotic Violations	307	306	275	21
Drug/Narcotic Equipment Violations	161	161	69	5
Gambling - Betting/Wagering	0	0	0	0
Gambling - Operating/Promoting	0	0	0	0
Gambling - Equipment Violations	0	0	0	0
Gambling - Sports Tampering	0	0	0	0
Pornography/Obscene Material	1	1	1	0
Prostitution	39	39	42	0
Prostitution Assisting/Promoting	6	5	6	0
Weapon Law Violations	48	48	22	7
Total Group A Offenses	6,378	4,004	2,746	355



Jonesborough Police Department - 2008

2007 Population Estimate	5,046
Offense Overview	
Offense Total	234
Number Cleared	150
Percent Cleared	64.10 %
Group A Crimes per 100,000 population	4,637.3
Arrest Overview	
Total Arrests	279
Adult Arrests	256
Juvenile Arrests	23
Unknown Age	0
Arrests per 100,000 population	5,529.1
Average number offenses/incident	1.10

Domestic Violence Victims		
Offense	Reported	Cleared
Murder	0	0
Aggravated Assault	1	1
Simple Assault	31	26
Intimidation	1	1
Stalking	0	0
Forcible Rape	0	0
Forcible Sodomy	0	0
Sexual Assault W/Object	0	0
Forcible Fondling	2	0
Incest	0	0
Statutory Rape	0	0
Kidnaping/Abduction	0	0
Total	35	28

TIBRS Group B Arrests		
Offense	Adult	Juvenile
Bad Checks	0	0
Curfew/Vagrancy	0	1
Disorderly Conduct	10	0
DUI	58	2
Drunkenness	76	0
Family-Non Violent	0	0
Liquor Law Violations	0	1
Peeping Tom	0	0
Runaway	0	0
Trespass	0	3
All Other Offenses	6	0
Total Group B	150	7

	Offer	nses	Arre	ests
TIBRS Group A Offenses	Reported	Cleared	Adult	Juvenile
Crimes Against Persons				
Murder	0	0	0	0
Negligent Manslaughter	0	0	0	0
Kidnaping/Abduction	0	0	0	0
Forcible Rape	0	0	0	0
Forcible Sodomy	0	0	0	0
Sexual Assault W/Object	0	0	0	0
Forcible Fondling	2	0	0	0
Incest	0	0	0	0
Statutory Rape	1	1	1	0
Aggravated Assault	5	4	2	0
Simple Assault	37	31	26	3
Intimidation	3	3	1	1
Stalking	0	0	0	0
Crimes Against Property	U	U	U	0
	0	0	0	0
Arson	0	0	0	0
Bribery	0	0	0	0
Burglary	11	2	0	0
Counterfeiting/Forgery	13	5	3	0
Destruction/Damage/Vandalism	27	4	2	0
Embezzlement	0	0	0	0
Extortion/Blackmail	0	0	0	0
Fraud - False Pretenses	4	2	1	0
Fraud - Credit Card/ATM	4	0	0	0
Fraud - Impersonation	5	4	4	0
Fraud - Welfare	0	0	0	0
Fraud - Wire	0	0	0	0
Motor Vehicle Theft	1	1	1	0
Robbery	1	0	0	0
Stolen Property Offenses	1	1	1	1
Theft - Pocket-picking	0	0	0	0
Theft - Purse Snatching	0	0	0	0
Theft - Shoplifting	16	16	13	2
Theft From Building	7	2	0	0
Theft From Coin Machine	1	0	0	0
Theft From Motor Vehicle	11	0	0	0
Theft of Motor Vehicle Parts	4	0	0	0
Theft - All Other Larceny	15	9	4	1
Crimes Against Society				
Drug/Narcotic Violations	45	45	39	5
Drug/Narcotic Equipment Violations	18	18	7	2
Gambling - Betting/Wagering	0	0	0	0
Gambling - Operating/Promoting	0	0	0	0
Gambling - Equipment Violations	0	0	0	0
Gambling - Sports Tampering	0	0	0	0
Pornography/Obscene Material	0	0	0	0
Prostitution	0	0	0	0
Prostitution Assisting/Promoting	0	0	0	0
Weapon Law Violations	2	2	1	1
Total Group A Offenses	234	150	106	16



Kenton Police Department - 2008

2007 Population Estimate	1,295
Offense Overview	
Offense Total	24
Number Cleared	14
Percent Cleared	58.33 %
Group A Crimes per 100,000 population	1,853.3
Arrest Overview	
Total Arrests	19
Adult Arrests	17
Juvenile Arrests	2
Unknown Age	0
Arrests per 100,000 population	1,467.2
Average number offenses/incident	1.00

Domestic Violence Victims		
Offense	Reported	Cleared
Murder	0	0
Aggravated Assault	2	2
Simple Assault	2	2
Intimidation	0	0
Stalking	0	0
Forcible Rape	0	0
Forcible Sodomy	0	0
Sexual Assault W/Object	0	0
Forcible Fondling	0	0
Incest	0	0
Statutory Rape	0	0
Kidnaping/Abduction	0	0
Total	4	4

TIBRS Group B Arrests		
Offense	Adult	Juvenile
Bad Checks	1	0
Curfew/Vagrancy	0	0
Disorderly Conduct	1	0
DUI	2	0
Drunkenness	0	0
Family-Non Violent	0	0
Liquor Law Violations	0	0
Peeping Tom	0	0
Runaway	0	0
Trespass	0	0
All Other Offenses	3	0
Total Group B	7	0

	Offenses		Arrests	
TIBRS Group A Offenses	Reported	Cleared	Adult	Juvenile
Crimes Against Persons				
Murder	0	0	0	0
Negligent Manslaughter	0	0	0	0
Kidnaping/Abduction	0	0	0	0
Forcible Rape	0	0	0	0
Forcible Sodomy	0	0	0	0
Sexual Assault W/Object	0	0	0	0
Forcible Fondling	0	0	0	0
Incest	0	0	0	0
Statutory Rape	0	0	0	0
Aggravated Assault	4	4	2	2
Simple Assault	2	2	2	0
Intimidation		0	0	0
Stalking		0	0	0
Crimes Against Property	, and the second	G	Ü	Ü
Arson	0	0	0	0
Bribery	0	0	0	0
Burglary	6	1	1	0
Counterfeiting/Forgery	3	3	2	0
Destruction/Damage/Vandalism		0	0	0
Embezzlement	'	1	1	0
Extortion/Blackmail	0	0	0	0
Fraud - False Pretenses		0	0	0
Fraud - Credit Card/ATM		0	0	0
Fraud - Impersonation		0	0	0
Fraud - Welfare		0	0	0
Fraud - Wire		0	0	0
Motor Vehicle Theft		0	0	0
Robbery		0	0	0
Stolen Property Offenses		0	0	0
Theft - Pocket-picking		0	0	0
Theft - Purse Snatching		0	0	٥
Theft - Shoplifting	3	3	2	0
Theft From Building		0	0	0
Theft From Coin Machine		0	0	0
Theft From Motor Vehicle		0	0	0
Theft of Motor Vehicle Parts	'1	0	0	0
Theft - All Other Larceny	2	0	0	0
Crimes Against Society		0	O	O
Drug/Narcotic Violations	0	0	0	0
Drug/Narcotic Equipment Violations	0	0	0	0
Gambling - Betting/Wagering		0	0	0
Gambling - Operating/Promoting Gambling - Equipment Violations	0	0	0	0
Gambling - Sports Tampering Pornography/Obscene Material	0	0	0	0
Prostitution	0	0	0	0
Prostitution			0	0
Weapon Law Violations	0	0	0	0
	24	14	10	2
Total Group A Offenses	24	14	10	2



Kimball Police Department - 2008

2007 Population Estimate	1,389
Offense Overview	
Offense Total	202
Number Cleared	61
Percent Cleared	30.20 %
Group A Crimes per 100,000 population	14,542.8
Arrest Overview	
Total Arrests	126
Adult Arrests	117
Juvenile Arrests	9
Unknown Age	0
Arrests per 100,000 population	9,071.3
Average number offenses/incident	1.08

Domestic Violence Victims		
Offense	Reported	Cleared
Murder	0	0
Aggravated Assault	4	4
Simple Assault	6	2
Intimidation	7	0
Stalking	2	1
Forcible Rape	0	0
Forcible Sodomy	0	0
Sexual Assault W/Object	0	0
Forcible Fondling	0	0
Incest	0	0
Statutory Rape	0	0
Kidnaping/Abduction	0	0
Total	19	7

TIBRS Group B Arrests		
Offense	Adult	Juvenile
Bad Checks	0	0
Curfew/Vagrancy	0	0
Disorderly Conduct	6	1
DUI	17	0
Drunkenness	17	0
Family-Non Violent	0	0
Liquor Law Violations	6	0
Peeping Tom	0	0
Runaway	0	1
Trespass	2	0
All Other Offenses	2	0
Total Group B	50	2

	Offer	nses	Arre	ests
TIBRS Group A Offenses	Reported	Cleared	Adult	Juvenile
Crimes Against Persons				
Murder	0	0	0	0
Negligent Manslaughter	0	0	0	0
Kidnaping/Abduction	0	0	0	0
Forcible Rape	0	0	0	0
Forcible Sodomy	0	0	0	0
Sexual Assault W/Object	0	0	0	0
Forcible Fondling	0	0	0	0
Incest	0	0	0	0
Statutory Rape	0	0	0	0
Aggravated Assault	8	5	3	1
Simple Assault	16	4	4	0
Intimidation	21	0	0	0
Stalking	5	1	1	0
Crimes Against Property				
Arson	1	0	0	0
Bribery	0	0	0	0
Burglary	3	0	0	0
Counterfeiting/Forgery	5	0	0	0
Destruction/Damage/Vandalism	12	1	1	0
Embezzlement	5	0	0	0
Extortion/Blackmail	0	0	0	0
Fraud - False Pretenses	1	0	0	0
Fraud - Credit Card/ATM		0	0	0
Fraud - Impersonation	0	0	0	0
Fraud - Welfare	0	0	0	0
Fraud - Wire	0	0	0	0
Motor Vehicle Theft	9	1	1	0
Robbery		0	0	0
Stolen Property Offenses		1	0	0
Theft - Pocket-picking	0	0	0	0
Theft - Purse Snatching		0	0	0
Theft - Shoplifting	19	16	18	2
Theft From Building	21	4	5	2
Theft From Coin Machine	0	0	0	0
Theft From Motor Vehicle	28	0	0	0
Theft of Motor Vehicle Parts	4	1	2	0
Theft - All Other Larceny	11	0	0	0
Crimes Against Society	• •	Ü	Ü	Ü
Drug/Narcotic Violations	24	21	20	2
"	1		30	2
Drug/Narcotic Equipment Violations Gambling - Betting/Wagering	6	6	2	0
Gambling - Betting/Wagering	0	0	0	
Gambling - Operating/Promoting	0	0	0	0
Gambling - Equipment Violations	0	0	0	0
Gambling - Sports Tampering	0	0	0	0
Pornography/Obscene Material	0	0	0	0
Prostitution	0	0	0	0
Prostitution Assisting/Promoting	0	0	0	0
Weapon Law Violations	1	0	0	0
Total Group A Offenses	202	61	67	7



Kingsport Police Department - 2008

2007 Population Estimate	44,435
Offense Overview	
Offense Total	7,837
Number Cleared	2,974
Percent Cleared	37.95 %
Group A Crimes per 100,000 population	17,637.0
Arrest Overview	
Total Arrests	3,543
Adult Arrests	3,272
Juvenile Arrests	271
Unknown Age	0
Arrests per 100,000 population	7,973.4
Average number offenses/incident	1.24

Domestic Violence Victims		
Offense	Reported	Cleared
Murder	0	0
Aggravated Assault	60	48
Simple Assault	450	252
Intimidation	5	0
Stalking	4	1
Forcible Rape	4	3
Forcible Sodomy	4	0
Sexual Assault W/Object	1	1
Forcible Fondling	13	5
Incest	1	0
Statutory Rape	5	1
Kidnaping/Abduction	4	3
Total	551	314

TIBRS Group B Arrests		
Offense	Adult	Juvenile
Bad Checks	7	0
Curfew/Vagrancy	0	0
Disorderly Conduct	53	6
DUI	214	2
Drunkenness	778	9
Family-Non Violent	9	0
Liquor Law Violations	19	16
Peeping Tom	0	0
Runaway	0	7
Trespass	109	11
All Other Offenses	200	23
Total Group B	1,389	74

	Offenses		Arrests	
TIBRS Group A Offenses	Reported	Cleared	Adult	Juvenile
Crimes Against Persons				
Murder	2	2	5	0
Negligent Manslaughter	0	0	0	0
Kidnaping/Abduction	24	19	4	0
Forcible Rape	18	9	8	0
Forcible Sodomy	8	1	0	0
Sexual Assault W/Object	2	2	0	0
Forcible Fondling	32	18	2	0
Incest	1	0	0	0
Statutory Rape	10	1	0	0
Aggravated Assault	301	222	92	5
Simple Assault	858	347	266	19
Intimidation	31	4	0	0
Stalking	22	1	0	0
Crimes Against Property				
Arson	25	7	7	0
Bribery	0	0	0	0
Burglary	533	87	48	2
Counterfeiting/Forgery	744	152	28	0
Destruction/Damage/Vandalism	764	124	48	22
Embezzlement	62	34	9	1
Extortion/Blackmail	0	0	0	0
Fraud - False Pretenses	506	140	26	1
Fraud - Credit Card/ATM	320	93	4	0
Fraud - Impersonation	358	106	37	1
Fraud - Welfare	2	2	0	0
Fraud - Wire	8	0	0	0
Motor Vehicle Theft	142	45	18	4
Robbery	55	27	26	2
Stolen Property Offenses	16	13	11	0
Theft - Pocket-picking	4	0	0	0
Theft - Purse Snatching	5	0	0	
Theft - Shoplifting	668	535	519	90
Theft From Building	506	67	47	1
Theft From Coin Machine	10	0	0	0
Theft From Motor Vehicle	369	31	12	2
Theft of Motor Vehicle Parts	279	32	10	1
Theft - All Other Larceny	304	36	77	15
Crimes Against Society				
Drug/Narcotic Violations	481	462	454	24
Drug/Narcotic Equipment Violations	290	283	63	4
Gambling - Betting/Wagering	0	0	0	0
Gambling - Operating/Promoting	0	0	0	0
Gambling - Equipment Violations	0	0	0	0
Gambling - Sports Tampering	0	0	0	0
Pornography/Obscene Material	0	0	0	0
Prostitution	21	21	21	0
Prostitution Assisting/Promoting	6	5	4	0
Weapon Law Violations	50	46	37	3
Total Group A Offenses	7,837	2,974	1,883	
Total Group A Offenses	1,837	2,974	1,883	19/



Kingston Police Department - 2008

2007 Population Estimate	5,524
Offense Overview	
Offense Total	214
Number Cleared	81
Percent Cleared	37.85 %
Group A Crimes per 100,000 population	3,874.0
Arrest Overview	
Total Arrests	169
Adult Arrests	166
Juvenile Arrests	3
Unknown Age	0
Arrests per 100,000 population	3,059.4
Average number offenses/incident	1.05

Domestic Violence Victims		
Offense	Reported	Cleared
Murder	0	0
Aggravated Assault	3	3
Simple Assault	16	16
Intimidation	1	0
Stalking	0	0
Forcible Rape	0	0
Forcible Sodomy	0	0
Sexual Assault W/Object	0	0
Forcible Fondling	0	0
Incest	0	0
Statutory Rape	0	0
Kidnaping/Abduction	0	0
Total	20	19

TIBRS Group B Arrests		
Offense	Adult	Juvenile
Bad Checks	0	0
Curfew/Vagrancy	0	0
Disorderly Conduct	0	0
DUI	33	0
Drunkenness	27	0
Family-Non Violent	0	0
Liquor Law Violations	1	0
Peeping Tom	0	0
Runaway	0	1
Trespass	4	0
All Other Offenses	33	0
Total Group B	98	1

	Offer	ises	Arre	ests
TIBRS Group A Offenses	Reported	Cleared	Adult	Juvenile
Crimes Against Persons				
Murder	0	0	0	0
Negligent Manslaughter	0	0	0	0
Kidnaping/Abduction	0	0	0	0
Forcible Rape	0	0	0	0
Forcible Sodomy	0	0	0	0
Sexual Assault W/Object	0	0	0	0
Forcible Fondling	0	0	0	0
Incest	0	0	0	0
Statutory Rape	0	0	0	0
Aggravated Assault	4	3	3	0
Simple Assault	27	20	19	0
Intimidation	33	0	0	0
Stalking	0	0	0	0
Crimes Against Property				
Arson	0	0	0	0
Bribery	0	0	0	0
Burglary	14	4	4	0
Counterfeiting/Forgery	0	0	0	0
Destruction/Damage/Vandalism	22	3	3	0
Embezzlement	1	1	0	0
Extortion/Blackmail	0	0	0	0
Fraud - False Pretenses	3	1	1	0
Fraud - Credit Card/ATM	3	1	0	0
Fraud - Impersonation	0	0	0	0
Fraud - Welfare	0	0	0	0
Fraud - Wire	0	0	0	0
Motor Vehicle Theft	8	2	2	0
Robbery	2	1	1	0
Stolen Property Offenses	0	0	0	0
Theft - Pocket-picking	0	0	0	0
Theft - Purse Snatching	0	0	0	0
Theft - Shoplifting	10	9	8	0
Theft From Building	22	7	5	2
Theft From Coin Machine	1	0	0	0
Theft From Motor Vehicle	21	1	1	0
Theft of Motor Vehicle Parts	3	0	0	0
Theft - All Other Larceny	15	3	3	0
Crimes Against Society				
Drug/Narcotic Violations	17	17	14	0
Drug/Narcotic Equipment Violations	7	7	3	0
Gambling - Betting/Wagering	0	0	0	0
Gambling - Operating/Promoting	0	0	0	0
Gambling - Equipment Violations	0	0	0	0
Gambling - Sports Tampering	0	0	0	0
Pornography/Obscene Material	0	0	0	0
Prostitution		1	1	0
Prostitution Assisting/Promoting	0	0	0	0
Weapon Law Violations	0	0	0	0
Total Group A Offenses	214	81	68	2
Total of out 71 Officiacs	L	01	50	



Low 11/08, no data for 12/08. Please check Crime in Tennessee 2008 | www.tncrrimeonline.com for updated data.

Kingston Springs Police Department - 2008

2007 Population Estimate	2,923
Offense Overview	
Offense Total	121
Number Cleared	44
Percent Cleared	36.36 %
Group A Crimes per 100,000 population	4,139.6
Arrest Overview	
Total Arrests	53
Adult Arrests	46
Juvenile Arrests	7
Unknown Age	0
Arrests per 100,000 population	1,813.2
Average number offenses/incident	1.12

Domestic Violence Victims		
Offense	Reported	Cleared
Murder	0	0
Aggravated Assault	0	0
Simple Assault	10	8
Intimidation	0	0
Stalking	0	0
Forcible Rape	0	0
Forcible Sodomy	0	0
Sexual Assault W/Object	0	0
Forcible Fondling	0	0
Incest	0	0
Statutory Rape	0	0
Kidnaping/Abduction	0	0
Total	10	8

TIBRS Group B Arrests		
Offense	Adult	Juvenile
Bad Checks	0	0
Curfew/Vagrancy	0	0
Disorderly Conduct	0	0
DUI	8	0
Drunkenness	2	0
Family-Non Violent	0	0
Liquor Law Violations	3	5
Peeping Tom	0	0
Runaway	0	0
Trespass	1	0
All Other Offenses	0	0
Total Group B	14	5

	Offer	Offenses		Arrests	
TIBRS Group A Offenses	Reported	Cleared	Adult	Juvenile	
Crimes Against Persons					
Murder	0	0	0	(
Negligent Manslaughter	0	0	0		
Kidnaping/Abduction	0	0	0		
Forcible Rape	0	0	0		
Forcible Sodomy	0	0	0		
Sexual Assault W/Object		0	0		
Forcible Fondling		0	0		
Incest		0	0		
Statutory Rape		0	0		
Aggravated Assault		0	0		
Simple Assault	28	11	7		
Intimidation	6	0	0		
		0	0		
Stalking Crimes Against Property	0	U	U		
	0	0	0		
Arson	0	0	0		
Bribery	0	0	0		
Burglary	3	0	0		
Counterfeiting/Forgery	1	0	0		
Destruction/Damage/Vandalism	12	1	0		
Embezzlement	0	0	0		
Extortion/Blackmail	0	0	0		
Fraud - False Pretenses	1	0	0		
Fraud - Credit Card/ATM	0	0	0		
Fraud - Impersonation	0	0	0		
Fraud - Welfare	0	0	0		
Fraud - Wire	0	0	0		
Motor Vehicle Theft	2	0	0		
Robbery	0	0	0		
Stolen Property Offenses	0	0	0		
Theft - Pocket-picking	0	0	0		
Theft - Purse Snatching	0	0	0		
Theft - Shoplifting	1	0	1		
Theft From Building	7	2	1		
Theft From Coin Machine	0	0	0		
Theft From Motor Vehicle	9	0	0		
Theft of Motor Vehicle Parts	0	0	0		
Theft - All Other Larceny	17	0	0		
Crimes Against Society					
Drug/Narcotic Violations	21	20	22		
Drug/Narcotic Equipment Violations	11	9	1		
Gambling - Betting/Wagering	0	0	0		
Gambling - Operating/Promoting	0	0	0		
Gambling - Equipment Violations	0	0	0		
Gambling - Sports Tampering	0	0	0		
Pornography/Obscene Material		0	0		
Prostitution		0	0		
Prostitution Assisting/Promoting		0	0		
Weapon Law Violations		1	0		
Total Group A Offenses	121	44	32		



Knoxville Police Department - 2008

2007 Population Estimate	183,546
Offense Overview	
Offense Total	26,127
Number Cleared	13,035
Percent Cleared	49.89 %
Group A Crimes per 100,000 population	14,234.6
Arrest Overview	
Total Arrests	18,727
Adult Arrests	16,254
Juvenile Arrests	2,473
Unknown Age	2
Arrests per 100,000 population	10,202.9
Average number offenses/incident	1.10

Domestic Violence Victims		
Offense	Reported	Cleared
Murder	5	5
Aggravated Assault	320	231
Simple Assault	1,453	860
Intimidation	33	13
Stalking	2	0
Forcible Rape	38	21
Forcible Sodomy	19	9
Sexual Assault W/Object	1	0
Forcible Fondling	29	7
Incest	4	0
Statutory Rape	10	8
Kidnaping/Abduction	29	20
Total	1,943	1,174

TIBRS Group B Arrests		
Offense	Adult	Juvenile
Bad Checks	1	0
Curfew/Vagrancy	1	205
Disorderly Conduct	604	274
DUI	1,381	3
Drunkenness	2,492	40
Family-Non Violent	15	0
Liquor Law Violations	109	85
Peeping Tom	2	0
Runaway	0	253
Trespass	370	37
All Other Offenses	2,323	569
Total Group B	7,298	1,466

	Offer	nses	Arrests		
TIBRS Group A Offenses	Reported	Cleared	Adult	Juvenile	
Crimes Against Persons					
Murder	28	21	17	1	
Negligent Manslaughter	0	0	0	0	
Kidnaping/Abduction	58	37	17	0	
Forcible Rape	141	66	12	2	
Forcible Sodomy	30	13	1	1	
Sexual Assault W/Object	4	1	0	0	
Forcible Fondling	77	27	7	2	
Incest	4	0	0	0	
Statutory Rape	19	13	3	0	
Aggravated Assault	1,194	695	326	26	
Simple Assault	2,952	1,672	750	120	
Intimidation	136	1,672	750		
			_	0	
Stalking Crimes Against Branerty	15	4	0	0	
Crimes Against Property	101	2.1			
Arson	101	31	30	9	
Bribery	3	3	1	0	
Burglary	2,693	468	281	45	
Counterfeiting/Forgery	346	177	112	1	
Destruction/Damage/Vandalism	2,119	532	130	43	
Embezzlement	142	103	75	1	
Extortion/Blackmail	3	2	2	0	
Fraud - False Pretenses	164	95	57	5	
Fraud - Credit Card/ATM	218	62	15	0	
Fraud - Impersonation	30	13	6	0	
Fraud - Welfare	0	0	0	0	
Fraud - Wire	3	1	0	0	
Motor Vehicle Theft	1,116	281	128	25	
Robbery	671	169	117	19	
Stolen Property Offenses	160	155	158	8	
Theft - Pocket-picking	23	3	2	0	
Theft - Purse Snatching	18	7	5	1	
Theft - Shoplifting	2,663	2,412	2,080	411	
Theft From Building	962	288	134	10	
Theft From Coin Machine	59	12	8	2	
Theft From Motor Vehicle	2,117	196	129	11	
Theft of Motor Vehicle Parts	893	48	26	5	
Theft - All Other Larceny	1,870	429	183	15	
Crimes Against Society					
Drug/Narcotic Violations	2,475	2,368	2,160	180	
Drug/Narcotic Equipment Violations	1,958	1,952	1,515	28	
Gambling - Betting/Wagering	1	1	1	0	
Gambling - Operating/Promoting	4	4	6	1	
Gambling - Equipment Violations	2	2	2	0	
Gambling - Sports Tampering	0	0	0	0	
Pornography/Obscene Material	1	1	1	0	
Prostitution	326	326	289	0	
Prostitution Assisting/Promoting	5	5	4	0	
Weapon Law Violations	323	299	157	33	
Total Group A Offenses	26,127	13,035	8,956	1,007	
Total Group A Officials	20,127	10,000	0,950	1,007	



LaFayette Police Department - 2008

4,333
262
155
59.16 %
6,046.6
356
328
28
0
8,216.0
1.17

Domestic Violence Victims		
Offense	Reported	Cleared
Murder	1	1
Aggravated Assault	7	7
Simple Assault	15	12
Intimidation	1	1
Stalking	0	0
Forcible Rape	0	0
Forcible Sodomy	0	0
Sexual Assault W/Object	0	0
Forcible Fondling	2	2
Incest	1	1
Statutory Rape	1	1
Kidnaping/Abduction	0	0
Total	28	25

TIBRS Group B Arrests		
Offense	Adult	Juvenile
Bad Checks	22	0
Curfew/Vagrancy	0	0
Disorderly Conduct	10	0
DUI	51	0
Drunkenness	58	0
Family-Non Violent	1	0
Liquor Law Violations	58	17
Peeping Tom	0	0
Runaway	0	0
Trespass	0	0
All Other Offenses	9	1
Total Group B	209	18

	Offenses		Arrests	
TIBRS Group A Offenses	Reported	Cleared	Adult	Juvenile
Crimes Against Persons				
Murder	1	1	0	0
Negligent Manslaughter	0	0	0	0
Kidnaping/Abduction	1	0	0	0
Forcible Rape	0	0	0	0
Forcible Sodomy	0	0	0	0
Sexual Assault W/Object	0	0	0	0
Forcible Fondling	4	4	2	0
Incest	1	1	0	0
Statutory Rape	1	1	1	0
Aggravated Assault	13	10	7	0
Simple Assault	25	21	14	2
Intimidation	9	7	2	0
Stalking	0	0	0	0
Crimes Against Property				
Arson	0	0	0	0
Bribery	0	0	0	0
Burglary	28	10	15	1
Counterfeiting/Forgery	11	5	5	0
Destruction/Damage/Vandalism	36	12	3	4
Embezzlement	5	2	2	0
Extortion/Blackmail	0	0	0	0
Fraud - False Pretenses	4	2	3	0
Fraud - Credit Card/ATM	3	1	1	0
Fraud - Impersonation	7	4	4	0
Fraud - Welfare	0	0	0	0
Fraud - Wire	0	0	0	0
Motor Vehicle Theft	4	3	3	0
Robbery	1	0	0	0
Stolen Property Offenses	0	0	0	0
Theft - Pocket-picking	0	0	0	0
Theft - Purse Snatching	0	0	0	0
Theft - Shoplifting	3	3	6	0
Theft From Building	5	1	0	0
Theft From Coin Machine	3	1	3	0
Theft From Motor Vehicle	16	4	4	0
Theft of Motor Vehicle Parts	5	1	0	0
Theft - All Other Larceny	25	10	9	2
Crimes Against Society				
Drug/Narcotic Violations	32	32	33	0
Drug/Narcotic Equipment Violations	16	16	2	1
Gambling - Betting/Wagering	0	0	0	0
Gambling - Operating/Promoting	0	0	0	0
Gambling - Equipment Violations	0	0	0	0
Gambling - Sports Tampering	0	0	0	0
Pornography/Obscene Material	0	0	0	0
Prostitution	0	0	0	0
Prostitution Assisting/Promoting	0	0	0	0
Weapon Law Violations	3	3	0	0
Total Group A Offenses	262	155	119	10
Total Group A Offenses	202	133	119	۰۰ ا



LaFollette Police Department - 2008

2007 Population Estimate	8,171
Offense Overview	
Offense Total	1,678
Number Cleared	609
Percent Cleared	36.29 %
Group A Crimes per 100,000 population	20,536.0
Arrest Overview	
Total Arrests	665
Adult Arrests	635
Juvenile Arrests	30
Unknown Age	0
Arrests per 100,000 population	8,138.5
Average number offenses/incident	1.14

Domestic Violence Victims		
Offense	Reported	Cleared
Murder	0	0
Aggravated Assault	39	30
Simple Assault	149	96
Intimidation	148	74
Stalking	0	0
Forcible Rape	0	0
Forcible Sodomy	0	0
Sexual Assault W/Object	0	0
Forcible Fondling	0	0
Incest	0	0
Statutory Rape	0	0
Kidnaping/Abduction	2	2
Total	338	202

TIBRS Group B Arrests		
Offense	Adult	Juvenile
Bad Checks	0	0
Curfew/Vagrancy	0	2
Disorderly Conduct	8	2
DUI	68	1
Drunkenness	64	1
Family-Non Violent	1	1
Liquor Law Violations	7	0
Peeping Tom	0	0
Runaway	0	3
Trespass	17	0
All Other Offenses	34	0
Total Group B	199	10

	Offenses		Arrests	
TIBRS Group A Offenses	Reported	Cleared	Adult	Juvenile
Crimes Against Persons				
Murder	1	1	1	0
Negligent Manslaughter	0	0	0	0
Kidnaping/Abduction	2	2	0	0
Forcible Rape	2	0	0	0
Forcible Sodomy	1	0	0	0
Sexual Assault W/Object	1	0	0	0
Forcible Fondling	6	3	3	0
Incest	0	0	0	0
Statutory Rape	1	0	0	0
Aggravated Assault	73	53	45	1
Simple Assault	222	128	107	8
Intimidation	172	76	8	0
Stalking	1	0	0	0
Crimes Against Property				
Arson	3	1	0	0
Bribery	0	0	0	0
Burglary	202	24	25	3
Counterfeiting/Forgery	53	13	8	0
Destruction/Damage/Vandalism	205	20	7	2
Embezzlement	12	2	1	0
Extortion/Blackmail	0	0	0	0
Fraud - False Pretenses	64	14	10	0
Fraud - Credit Card/ATM	13	3	3	0
Fraud - Impersonation	16	10	10	0
Fraud - Welfare	0	0	0	0
Fraud - Wire	0	0	0	0
Motor Vehicle Theft	33	5	1	2
Robbery	6	2	1	0
Stolen Property Offenses	3	2	0	0
Theft - Pocket-picking	0	0	0	0
Theft - Purse Snatching	1	0	0	0
Theft - Shoplifting	38	18	18	1
Theft From Building	155	25	22	1
Theft From Coin Machine	0	0	0	0
Theft From Motor Vehicle	72	4	5	0
Theft of Motor Vehicle Parts	52	4	1	0
Theft - All Other Larceny	67	5	8	0
Crimes Against Society				
Drug/Narcotic Violations	117	114	126	2
Drug/Narcotic Equipment Violations	73	71	22	0
Gambling - Betting/Wagering	0	0	0	0
Gambling - Operating/Promoting	0	0	0	0
Gambling - Equipment Violations	0	0	0	0
Gambling - Sports Tampering	0	0	0	0
Pornography/Obscene Material	2	0	0	0
Prostitution	0	0	0	0
Prostitution Assisting/Promoting	0	0	0	0
Weapon Law Violations	9	9	4	0
Total Group A Offenses	1,678		436	20
Total Group A Offenses	1,070	009	430	20



LaGrange Police Department - 2008

2007 Population Estimate	145
Offense Overview	
Offense Total	4
Number Cleared	2
Percent Cleared	50.00 %
Group A Crimes per 100,000 population	2,758.6
Arrest Overview	
Total Arrests	3
Adult Arrests	3
Juvenile Arrests	0
Unknown Age	0
Arrests per 100,000 population	2,069.0
Average number offenses/incident	1.00

Domestic Violence Victims		
Offense	Reported	Cleared
Murder	0	0
Aggravated Assault	0	0
Simple Assault	0	0
Intimidation	1	0
Stalking	0	0
Forcible Rape	0	0
Forcible Sodomy	0	0
Sexual Assault W/Object	0	0
Forcible Fondling	0	0
Incest	0	0
Statutory Rape	0	0
Kidnaping/Abduction	0	0
Total	1	0

TIBRS Group B Arrests		
Offense	Adult	Juvenile
Bad Checks	0	0
Curfew/Vagrancy	0	0
Disorderly Conduct	0	0
DUI	0	0
Drunkenness	1	0
Family-Non Violent	0	0
Liquor Law Violations	0	0
Peeping Tom	0	0
Runaway	0	0
Trespass	0	0
All Other Offenses	0	0
Total Group B	1	0

	Offer	nses	Arre	ests
TIBRS Group A Offenses	Reported	Cleared	Adult	Juvenile
Crimes Against Persons				
Murder	0	0	0	0
Negligent Manslaughter	0	0	0	0
Kidnaping/Abduction	0	0	0	0
Forcible Rape	0	0	0	0
Forcible Sodomy	0	0	0	0
Sexual Assault W/Object	0	0	0	0
Forcible Fondling	0	0	0	0
Incest		0	0	0
Statutory Rape		0	0	0
Aggravated Assault		0	0	0
Simple Assault		0	0	0
Intimidation		0	0	0
Stalking	0	0	0	0
Crimes Against Property		Ü	J	, and the second
Arson	0	0	0	0
Bribery		0	0	0
Burglary		0	0	0
Counterfeiting/Forgery		0	0	0
Destruction/Damage/Vandalism	0	0	0	0
Embezzlement		0	0	0
Extortion/Blackmail		0	0	0
Fraud - False Pretenses	0	0	0	0
Fraud - Credit Card/ATM		0	0	0
Fraud - Impersonation		0	0	0
Fraud - Welfare		0	0	0
Fraud - Wire		0	0	0
Motor Vehicle Theft		0	0	0
Robbery	0	0	0	0
Stolen Property Offenses		1	1	0
Theft - Pocket-picking	0	0	0	0
Theft - Purse Snatching		0	0	0
Theft - Shoplifting		0	0	0
Theft From Building		0	0	0
Theft From Coin Machine	0	0		
Theft From Motor Vehicle	0	0	0	0
Theft of Motor Vehicle Parts		0	0	0
Theft - All Other Larceny	0	0	0	0
,	0	U	Ü	U
Crimes Against Society	4	4	4	0
Drug/Narcotic Violations	1	1	1	0
Drug/Narcotic Equipment Violations	0	0	0	0
Gambling - Betting/Wagering	0	0	0	0
Gambling - Operating/Promoting	0	0	0	0
Gambling - Equipment Violations	0	0	0	0
Gambling - Sports Tampering	0	0	0	0
Pornography/Obscene Material	0	0	0	0
Prostitution	0	0	0	0
Prostitution Assisting/Promoting	0	0	0	0
Weapon Law Violations	0	0	0	0
Total Group A Offenses	4	2	2	0



Lake City Police Department - 2008

2007 Population Estimate	1,842
Offense Overview	
Offense Total	202
Number Cleared	73
Percent Cleared	36.14 %
Group A Crimes per 100,000 population	10,966.3
Arrest Overview	
Total Arrests	154
Adult Arrests	148
Juvenile Arrests	6
Unknown Age	0
Arrests per 100,000 population	8,360.5
Average number offenses/incident	1.02

Domestic Violence Victims		
Offense	Reported	Cleared
Murder	0	C
Aggravated Assault	2	2
Simple Assault	7	6
Intimidation	0	0
Stalking	0	0
Forcible Rape	0	0
Forcible Sodomy	0	O
Sexual Assault W/Object	0	C
Forcible Fondling	0	C
Incest	0	C
Statutory Rape	0	o d
Kidnaping/Abduction	0	C
Total	9	8

TIBRS Group B Arrests		
Offense	Adult	Juvenile
Bad Checks	0	0
Curfew/Vagrancy	0	0
Disorderly Conduct	5	0
DUI	10	0
Drunkenness	9	0
Family-Non Violent	0	0
Liquor Law Violations	0	0
Peeping Tom	0	0
Runaway	0	0
Trespass	7	0
All Other Offenses	49	0
Total Group B	80	0

	Offenses		Arrests	
TIBRS Group A Offenses	Reported	Cleared	Adult	Juvenile
Crimes Against Persons				
Murder	0	0	0	0
Negligent Manslaughter	0	0	0	0
Kidnaping/Abduction	0	0	0	0
Forcible Rape	0	0	0	0
Forcible Sodomy	0	0	0	0
Sexual Assault W/Object	0	0	0	0
Forcible Fondling	0	0	0	0
Incest	0	0	0	0
Statutory Rape	0	0	0	0
Aggravated Assault	2	2	2	0
Simple Assault	16	12	9	1
Intimidation	0	0	0	0
Stalking	0	0	0	0
Crimes Against Property				
Arson	1	0	0	0
Bribery	0	0	0	0
Burglary	23	3	3	2
Counterfeiting/Forgery	1	0	0	0
Destruction/Damage/Vandalism	18	2	2	0
Embezzlement	0	0	1	0
Extortion/Blackmail	0	0	0	0
Fraud - False Pretenses	6	4	3	0
Fraud - Credit Card/ATM	3	0	0	0
Fraud - Impersonation	0	0	0	0
Fraud - Welfare	0	0	0	0
Fraud - Wire	0	0	0	0
Motor Vehicle Theft	10	1	2	0
Robbery	0	0	0	0
Stolen Property Offenses	0	0	0	0
Theft - Pocket-picking	1	0	0	0
Theft - Purse Snatching	0	0	0	0
Theft - Shoplifting	18	16	15	2
Theft From Building	26	4	4	0
Theft From Coin Machine	4	1	0	1
Theft From Motor Vehicle	21	2	2	0
Theft of Motor Vehicle Parts	9	0	0	0
Theft - All Other Larceny	21	4	4	0
Crimes Against Society				
Drug/Narcotic Violations	13	13	15	0
Drug/Narcotic Equipment Violations	8	8	5	0
Gambling - Betting/Wagering	0	0	0	0
Gambling - Operating/Promoting	0	0	0	0
Gambling - Equipment Violations	0	0	0	0
Gambling - Sports Tampering	0	0	0	0
Pornography/Obscene Material	0	0	0	0
Prostitution	1	1	1	0
Prostitution Assisting/Promoting	0	0	0	0
Weapon Law Violations	0	0	0	0
Total Group A Offenses	202	73	68	6



Lakewood Police Department - 2008

2007 Population Estimate	2,565
Offense Overview	
Offense Total	155
Number Cleared	36
Percent Cleared	23.23 %
Group A Crimes per 100,000 population	6,042.9
Arrest Overview	
Total Arrests	35
Adult Arrests	30
Juvenile Arrests	5
Unknown Age	0
Arrests per 100,000 population	1,364.5
Average number offenses/incident	1.16

Domestic Violence Victims		
Offense	Reported	Cleared
Murder	0	0
Aggravated Assault	2	2
Simple Assault	29	21
Intimidation	2	2
Stalking	0	0
Forcible Rape	0	0
Forcible Sodomy	0	0
Sexual Assault W/Object	0	0
Forcible Fondling	0	0
Incest	0	0
Statutory Rape	0	0
Kidnaping/Abduction	0	0
Total	33	25

TIBRS Group B Arrests		
Offense	Adult	Juvenile
Bad Checks	0	0
Curfew/Vagrancy	0	2
Disorderly Conduct	2	0
DUI	6	0
Drunkenness	1	0
Family-Non Violent	0	0
Liquor Law Violations	0	0
Peeping Tom	0	0
Runaway	0	0
Trespass	1	0
All Other Offenses	15	0
Total Group B	25	2

	Offenses		Arrests	
TIBRS Group A Offenses	Reported	Cleared	Adult	Juvenile
Crimes Against Persons				
Murder	0	0	0	0
Negligent Manslaughter	0	0	0	0
Kidnaping/Abduction	0	0	0	0
Forcible Rape	1	0	0	0
Forcible Sodomy	1	0	0	0
Sexual Assault W/Object	1	0	0	0
Forcible Fondling	0	0	0	0
Incest	0	0	0	0
Statutory Rape	0	0	0	0
Aggravated Assault	6	2	1	0
Simple Assault	40	24	1	1
Intimidation	10	3	0	0
Stalking	0	0	0	0
Crimes Against Property				
Arson	0	0	0	0
Bribery	0	0	0	0
Burglary	18	0	0	0
Counterfeiting/Forgery	0	0	0	0
Destruction/Damage/Vandalism	25	4	0	2
Embezzlement	1	0	0	0
Extortion/Blackmail	0	0	0	0
Fraud - False Pretenses	1	0	0	0
Fraud - Credit Card/ATM	'1	0	0	0
Fraud - Impersonation	2	0	0	0
Fraud - Welfare	0	0	0	0
Fraud - Wire		0	0	0
Motor Vehicle Theft	9	0	0	0
Robbery	2	0	0	0
Stolen Property Offenses	0	0	0	0
Theft - Pocket-picking	0	0	0	0
Theft - Purse Snatching		0	0	0
Theft - Shoplifting	0	0	0	0
Theft From Building	4	0	0	0
Theft From Coin Machine	0	0	0	0
Theft From Motor Vehicle	3	0	0	0
Theft of Motor Vehicle Parts	3	0	0	0
Theft - All Other Larceny	8	0	0	0
Crimes Against Society	0	U	U	0
Drug/Narcotic Violations	14	2	2	0
"		2 1	2	0
Drug/Narcotic Equipment Violations Gambling Retting/Magazing	4		1	0
Gambling - Betting/Wagering	0	0	0	0
Gambling - Operating/Promoting	0	0	0	0
Gambling - Equipment Violations	0	0	0	0
Gambling - Sports Tampering	0	0	0	0
Pornography/Obscene Material	0	0	0	0
Prostitution	0	0	0	0
Prostitution Assisting/Promoting	0	0	0	0
Weapon Law Violations	1	0	0	0
Total Group A Offenses	155	36	5	3



288

LaVergne Police Department - 2008

2007 Population Estimate	29,038
Offense Overview	
Offense Total	2,356
Number Cleared	483
Percent Cleared	20.50 %
Group A Crimes per 100,000 population	8,113.5
Arrest Overview	
Total Arrests	608
Adult Arrests	505
Juvenile Arrests	103
Unknown Age	0
Arrests per 100,000 population	2,093.8
Average number offenses/incident	1.26

Domestic Violence Victims		
Offense	Reported	Cleared
Murder	0	0
Aggravated Assault	53	19
Simple Assault	293	101
Intimidation	3	0
Stalking	0	0
Forcible Rape	2	0
Forcible Sodomy	0	0
Sexual Assault W/Object	13	0
Forcible Fondling	5	0
Incest	0	0
Statutory Rape	1	1
Kidnaping/Abduction	4	1
Total	374	122

TIBRS Group B Arrests		
Offense	Adult	Juvenile
Bad Checks	0	0
Curfew/Vagrancy	0	0
Disorderly Conduct	11	1
DUI	89	1
Drunkenness	34	1
Family-Non Violent	1	0
Liquor Law Violations	14	3
Peeping Tom	0	0
Runaway	0	3
Trespass	4	0
All Other Offenses	45	6
Total Group B	198	15

	Offenses		Arrests	
TIBRS Group A Offenses	Reported	Cleared	Adult	Juvenile
Crimes Against Persons				
Murder	0	0	0	0
Negligent Manslaughter	5	5	1	0
Kidnaping/Abduction	10	1	1	0
Forcible Rape	7	1	1	0
Forcible Sodomy	1	0	0	0
Sexual Assault W/Object	34	2	2	0
Forcible Fondling	9	0	0	0
Incest	0	0	0	0
Statutory Rape	2	2	2	0
Aggravated Assault	155	49	31	14
Simple Assault	472	121	94	13
Intimidation	27	2	0	0
Stalking	7	0	0	0
Crimes Against Property				
Arson	3	1	0	0
Bribery	0	0	0	0
Burglary	246	15	7	13
Counterfeiting/Forgery	33	4	2	0
Destruction/Damage/Vandalism	343	18	4	6
Embezzlement	4	0	0	0
Extortion/Blackmail	1	0	0	0
Fraud - False Pretenses	12	4	3	0
Fraud - Credit Card/ATM	21	0	0	0
Fraud - Impersonation	9	0	1	0
Fraud - Welfare	0	0	0	0
Fraud - Wire	0	0	0	0
Motor Vehicle Theft	82	4	1	0
Robbery	20	2	2	1
Stolen Property Offenses	1	1	1	0
Theft - Pocket-picking	0	0	0	0
Theft - Purse Snatching	0	0	0	0
Theft - Shoplifting	9	1	0	1
Theft From Building	23	2	2	0
Theft From Coin Machine	0	0	0	0
Theft From Motor Vehicle	137	0	0	0
Theft of Motor Vehicle Parts	75	1	0	4
Theft - All Other Larceny	342	18	13	0
Crimes Against Society				
Drug/Narcotic Violations	160	136	120	31
Drug/Narcotic Equipment Violations	75	71	12	3
Gambling - Betting/Wagering	0	0	0	0
Gambling - Operating/Promoting	0	0	0	0
Gambling - Equipment Violations	0	0	0	0
Gambling - Sports Tampering	0	0	0	0
Pornography/Obscene Material	8	0	0	0
Prostitution	0	0	0	0
Prostitution Assisting/Promoting	0	0	0	0
Weapon Law Violations	23	22	7	2
Total Group A Offenses	2,356	483	307	88
Total Group A Officials	2,550	703	307	50



Lawrenceburg Police Department - 2008

2007 Population Estimate	10,783
Offense Overview	
Offense Total	1,873
Number Cleared	771
Percent Cleared	41.16 %
Group A Crimes per 100,000 population	17,369.9
Arrest Overview	
Total Arrests	606
Adult Arrests	564
Juvenile Arrests	42
Unknown Age	0
Arrests per 100,000 population	5,620.0
Average number offenses/incident	1.19

Domestic Violence Victims		
Offense	Reported	Cleared
Murder	0	0
Aggravated Assault	29	19
Simple Assault	212	144
Intimidation	43	26
Stalking	3	2
Forcible Rape	3	1
Forcible Sodomy	3	2
Sexual Assault W/Object	1	1
Forcible Fondling	1	1
Incest	0	0
Statutory Rape	2	0
Kidnaping/Abduction	10	8
Total	307	204

TIBRS Group B Arrests		
Offense	Adult	Juvenile
Bad Checks	0	0
Curfew/Vagrancy	0	4
Disorderly Conduct	23	4
DUI	51	2
Drunkenness	55	1
Family-Non Violent	12	1
Liquor Law Violations	3	3
Peeping Tom	0	0
Runaway	0	9
Trespass	13	0
All Other Offenses	21	3
Total Group B	178	27

	Offenses		Arrests	
TIBRS Group A Offenses	Reported	Cleared	Adult	Juvenile
Crimes Against Persons				
Murder	1	1	3	0
Negligent Manslaughter	0	0	0	0
Kidnaping/Abduction	12	9	5	0
Forcible Rape	5	2	1	0
Forcible Sodomy	8	2	0	0
Sexual Assault W/Object	1	1	0	0
Forcible Fondling	11	3	2	0
Incest	0	0	0	0
Statutory Rape	8	3	3	0
Aggravated Assault	103	51	19	1
Simple Assault	332	203	74	3
Intimidation	167	86	23	0
Stalking	14	7	1	0
Crimes Against Property				
Arson	3	1	1	0
Bribery	0	0	0	0
Burglary	111	14	10	3
Counterfeiting/Forgery	30	9	2	0
Destruction/Damage/Vandalism	270	53	13	2
Embezzlement	8	2	2	0
Extortion/Blackmail	0	0	0	0
Fraud - False Pretenses	45	13	3	0
Fraud - Credit Card/ATM	24	7	1	0
Fraud - Impersonation	20	6	3	0
Fraud - Welfare	0	0	0	0
Fraud - Wire		0	0	0
Motor Vehicle Theft	24	11	11	0
Robbery	13	6	7	0
Stolen Property Offenses	1	1	1	0
Theft - Pocket-picking	'	0	0	0
Theft - Purse Snatching	0	0	0	0
Theft - Shoplifting	79	36	30	0
Theft From Building	134	17	10	0
Theft From Coin Machine	3	1	10	0
Theft From Motor Vehicle	74	3	1	0
Theft of Motor Vehicle Parts	36	2	0	0
Theft - All Other Larceny	106	20	11	0
Crimes Against Society	100	20	1 1	0
Drug/Narcotic Violations	150	133	137	6
Drug/Narcotic Equipment Violations	59	56	5	0
		0	0	0
Gambling - Betting/Wagering	0		0	
Gambling - Operating/Promoting	0	0	0	0
Gambling - Equipment Violations			_	
Gambling - Sports Tampering	0	0	0	0
Pornography/Obscene Material	1	0	0	0
Prostitution	0	0	0	0
Prostitution Assisting/Promoting	0	0	0	0
Weapon Law Violations	18	12	6	0
Total Group A Offenses	1,873	771	386	15



Lebanon Police Department - 2008

2007 Population Estimate	24,103
Offense Overview	
Offense Total	3,458
Number Cleared	1,443
Percent Cleared	41.73 %
Group A Crimes per 100,000 population	14,346.8
Arrest Overview	
Total Arrests	2,106
Adult Arrests	1,967
Juvenile Arrests	139
Unknown Age	15
Arrests per 100,000 population	8,737.5
Average number offenses/incident	1.18
Domostic Wielense	

Domestic Violence Victims		
Offense	Reported	Cleared
Murder	1	1
Aggravated Assault	40	34
Simple Assault	235	173
Intimidation	24	10
Stalking	0	0
Forcible Rape	1	0
Forcible Sodomy	0	0
Sexual Assault W/Object	3	3
Forcible Fondling	1	0
Incest	0	0
Statutory Rape	0	0
Kidnaping/Abduction	2	1
Total	307	222

TIBRS Group B Arrests		
Offense	Adult	Juvenile
Bad Checks	3	0
Curfew/Vagrancy	0	4
Disorderly Conduct	37	0
DUI	205	3
Drunkenness	257	1
Family-Non Violent	0	0
Liquor Law Violations	30	4
Peeping Tom	1	0
Runaway	0	24
Trespass	56	1
All Other Offenses	382	10
Total Group B	971	47

	Offenses		Arrests	
TIBRS Group A Offenses	Reported	Cleared	Adult	Juvenile
Crimes Against Persons				
Murder	2	2	3	0
Negligent Manslaughter	0	0	0	0
Kidnaping/Abduction	2	1	1	0
Forcible Rape	9	3	0	0
Forcible Sodomy	0	0	0	0
Sexual Assault W/Object	9	6	3	3
Forcible Fondling	1	0	0	0
Incest	0	0	0	0
Statutory Rape	3	2	0	0
Aggravated Assault	139	88	60	5
Simple Assault	482	263	205	20
Intimidation	140	30	7	0
Stalking	0	0	0	0
Crimes Against Property				
Arson	11	2	0	2
Bribery	0	0	0	0
Burglary	168	30	22	2
Counterfeiting/Forgery	142	53	31	7
Destruction/Damage/Vandalism	360	54	23	11
Embezzlement	21	12	23 4	
Extortion/Blackmail		0	0	0
Fraud - False Pretenses	0 181	70		
Fraud - Faise Pretenses Fraud - Credit Card/ATM			11	0
	195	28 47	9	3 1
Fraud - Impersonation Fraud - Welfare	69 0	0	36 0	
Fraud - Wire		0		0
Motor Vehicle Theft	0		0	0
Robbery	79 37	15 12	10	3
1 '			16	
Stolen Property Offenses	0	0	0	0
Theft - Pocket-picking	1	0	0	0
Theft - Purse Snatching	0	0	0	10
Theft - Shoplifting	147	106	106	12
Theft From Building	93	22	10	1
Theft From Coin Machine	9	0	0	0
Theft From Motor Vehicle	132	3	2	4
Theft of Motor Vehicle Parts	104	5	3	0
Theft - All Other Larceny	382	67	57	3
Crimes Against Society	200	000		10
Drug/Narcotic Violations	329	320	309	13
Drug/Narcotic Equipment Violations	172	165	51	1
Gambling - Betting/Wagering	0	0	0	0
Gambling - Operating/Promoting	0	0	0	0
Gambling - Equipment Violations	0	0	0	0
Gambling - Sports Tampering	0	0	0	0
Pornography/Obscene Material	0	0	0	0
Prostitution	0	0	0	0
Prostitution Assisting/Promoting	0	0	0	0
Weapon Law Violations	39	37	17	1
Total Group A Offenses	3,458	1,443	996	92



Lenoir City Police Department - 2008

2007 Population Estimate	7,847
Offense Overview	
Offense Total	1,153
Number Cleared	371
Percent Cleared	32.18 %
Group A Crimes per 100,000 population	14,693.5
Arrest Overview	
Total Arrests	779
Adult Arrests	717
Juvenile Arrests	62
Unknown Age	0
Arrests per 100,000 population	9,927.4
Average number offenses/incident	1.11

Domestic Violence Victims		
Offense	Reported	Cleared
Murder	0	0
Aggravated Assault	36	23
Simple Assault	149	47
Intimidation	27	2
Stalking	2	0
Forcible Rape	0	0
Forcible Sodomy	2	0
Sexual Assault W/Object	0	0
Forcible Fondling	2	0
Incest	0	0
Statutory Rape	1	0
Kidnaping/Abduction	0	0
Total	219	72

TIBRS Group B Arrests		
Offense	Adult	Juvenile
Bad Checks	1	0
Curfew/Vagrancy	0	0
Disorderly Conduct	2	0
DUI	101	1
Drunkenness	102	13
Family-Non Violent	1	0
Liquor Law Violations	16	0
Peeping Tom	0	0
Runaway	0	1
Trespass	11	0
All Other Offenses	160	3
Total Group B	394	18

	Offenses		Arrests	
TIBRS Group A Offenses	Reported	Cleared	Adult	Juvenile
Crimes Against Persons				
Murder	0	0	0	0
Negligent Manslaughter	0	0	0	0
Kidnaping/Abduction	1	0	0	0
Forcible Rape	5	1	1	0
Forcible Sodomy	3	0	0	0
Sexual Assault W/Object	1	0	0	0
Forcible Fondling	6	0	0	0
Incest	0	0	0	0
Statutory Rape	3	1	1	0
Aggravated Assault	66	32	28	4
Simple Assault	211	68	37	26
Intimidation	89	4	3	1
Stalking	10	1	1	0
Crimes Against Property				
Arson	1	1	1	0
Bribery	0	0	0	0
Burglary	64	10	10	0
Counterfeiting/Forgery	26	6	6	0
Destruction/Damage/Vandalism	73	8	8	0
Embezzlement Control of the control	19	7	7	0
Extortion/Blackmail	1	0	0	0
Fraud - False Pretenses	37	7	2	1
Fraud - Credit Card/ATM	27	0	0	0
Fraud - Impersonation	9	6	5	0
Fraud - Welfare	0	0	0	0
Fraud - Wire	0	0	0	0
Motor Vehicle Theft	30	3	3	0
Robbery	5	1	1	0
Stolen Property Offenses	0	0	0	0
Theft - Pocket-picking	2	0	0	0
Theft - Purse Snatching	1	0	0	0
Theft - Shoplifting	114	98	116	1
Theft From Building	73	5	2	2
Theft From Coin Machine	3	0	0	0
Theft From Motor Vehicle	50	2	3	0
Theft of Motor Vehicle Parts	37	5	5	0
Theft - All Other Larceny	86	7	6	0
Crimes Against Society				
Drug/Narcotic Violations	59	59	60	8
Drug/Narcotic Equipment Violations	37	37	15	1
Gambling - Betting/Wagering	0	0	0	0
Gambling - Operating/Promoting	0	0	0	0
Gambling - Equipment Violations	0	0	0	0
Gambling - Sports Tampering	0	0	0	0
Pornography/Obscene Material	2	0	0	0
Prostitution	0	0	0	0
Prostitution Assisting/Promoting	0	0	0	0
Weapon Law Violations	2	2	2	0
Total Group A Offenses	1,153	371	323	44



Lewisburg Police Department - 2008

2007 Population Estimate	10,856
Offense Overview	
Offense Total	1,052
Number Cleared	477
Percent Cleared	45.34 %
Group A Crimes per 100,000 population	9,690.5
Arrest Overview	
Total Arrests	969
Adult Arrests	893
Juvenile Arrests	76
Unknown Age	0
Arrests per 100,000 population	8,925.9
Average number offenses/incident	1.10

Domestic Violence Victims		
Offense	Reported	Cleared
Murder	0	0
Aggravated Assault	35	32
Simple Assault	176	151
Intimidation	32	17
Stalking	2	0
Forcible Rape	0	0
Forcible Sodomy	0	0
Sexual Assault W/Object	0	0
Forcible Fondling	0	0
Incest	0	0
Statutory Rape	2	1
Kidnaping/Abduction	0	0
Total	247	201

TIBRS Group B Arrests		
Offense	Adult	Juvenile
Bad Checks	0	0
Curfew/Vagrancy	0	0
Disorderly Conduct	18	4
DUI	121	1
Drunkenness	140	2
Family-Non Violent	0	0
Liquor Law Violations	14	16
Peeping Tom	1	0
Runaway	0	2
Trespass	5	6
All Other Offenses	182	6
Total Group B	481	37

	Offenses		Arrests	
TIBRS Group A Offenses	Reported	Cleared	Adult	Juvenile
Crimes Against Persons				
Murder	0	0	0	0
Negligent Manslaughter	0	0	0	0
Kidnaping/Abduction	1	0	0	0
Forcible Rape	2	2	3	0
Forcible Sodomy	0	0	0	0
Sexual Assault W/Object	0	0	0	0
Forcible Fondling	6	3	3	0
Incest	0	0	0	0
Statutory Rape	3	2	2	0
Aggravated Assault	66	52	41	4
Simple Assault	237	174	155	3
Intimidation	82	26	19	1
Stalking	8	1	1	0
Crimes Against Property				
Arson	2	0	0	0
Bribery	0	0	0	0
Burglary	87	13	17	3
Counterfeiting/Forgery	19	5	4	1
Destruction/Damage/Vandalism	153	28	13	12
Embezzlement	4	0	0	0
Extortion/Blackmail	0	0	0	0
Fraud - False Pretenses	18	8	4	0
Fraud - Credit Card/ATM	10	3	3	0
Fraud - Impersonation	15	10	10	2
Fraud - Welfare	0	0	0	0
Fraud - Wire	0	0	0	0
Motor Vehicle Theft	23	8	7	1
Robbery	6	2	3	0
Stolen Property Offenses	2	2	2	0
Theft - Pocket-picking	0	0	0	0
Theft - Purse Snatching	0	0	0	0
Theft - Shoplifting	59	45	45	8
Theft From Building	49	5	4	1
Theft From Coin Machine	1	0	0	0
Theft From Motor Vehicle	58	8	6	0
Theft of Motor Vehicle Parts	22	1	1	0
Theft - All Other Larceny	46	7	7	0
Crimes Against Society				
Drug/Narcotic Violations	44	44	46	0
Drug/Narcotic Equipment Violations	14	14	6	0
Gambling - Betting/Wagering	0	0	0	0
Gambling - Operating/Promoting	0	0	0	0
Gambling - Equipment Violations	0	0	0	0
Gambling - Sports Tampering	0	0	0	0
Pornography/Obscene Material	1	0	0	0
Prostitution	0	0	0	0
Prostitution Assisting/Promoting	0	0	0	0
Weapon Law Violations	14	14	10	3
Total Group A Offenses	1,052	477	412	39



Lexington Police Department - 2008

2007 Population Estimate	7,804
Offense Overview	
Offense Total	1,506
Number Cleared	800
Percent Cleared	53.12 %
Group A Crimes per 100,000 population	19,297.8
Arrest Overview	
Total Arrests	978
Adult Arrests	775
Juvenile Arrests	203
Unknown Age	0
Arrests per 100,000 population	12,532.0
Average number offenses/incident	1.18

Domestic Violence Victims		
Offense	Reported	Cleared
Murder	0	0
Aggravated Assault	40	36
Simple Assault	148	121
Intimidation	43	28
Stalking	0	0
Forcible Rape	0	0
Forcible Sodomy	1	0
Sexual Assault W/Object	0	0
Forcible Fondling	2	2
Incest	0	0
Statutory Rape	1	1
Kidnaping/Abduction	1	1
Total	236	189

TIBRS Group B Arrests		
Offense	Adult	Juvenile
Bad Checks	0	0
Curfew/Vagrancy	0	26
Disorderly Conduct	7	1
DUI	89	1
Drunkenness	128	1
Family-Non Violent	0	0
Liquor Law Violations	24	7
Peeping Tom	0	0
Runaway	0	1
Trespass	7	0
All Other Offenses	46	4
Total Group B	301	41

	Offenses		Arrests	
TIBRS Group A Offenses	Reported	Cleared	Adult	Juvenile
Crimes Against Persons				
Murder	0	0	0	0
Negligent Manslaughter	0	0	0	0
Kidnaping/Abduction	2	2	2	0
Forcible Rape	1	1	1	0
Forcible Sodomy	1	0	0	0
Sexual Assault W/Object	0	0	0	0
Forcible Fondling	10	9	4	2
Incest	0	0	0	0
Statutory Rape	l 1	1	1	0
Aggravated Assault	89	72	34	4
Simple Assault	222	159	119	7
Intimidation	108	57	13	0
Stalking	7	4	0	0
Crimes Against Property	,	_	O	0
Arson	1	1	2	0
		· ·		
Bribery	0	0	0	0
Burglary	99	28	4	12
Counterfeiting/Forgery	58	35	17	0
Destruction/Damage/Vandalism	172	28	8	10
Embezzlement	11	6	3	0
Extortion/Blackmail	0	0	0	0
Fraud - False Pretenses	58	34	1	0
Fraud - Credit Card/ATM	44	36	0	70
Fraud - Impersonation	4	2	0	0
Fraud - Welfare	0	0	0	0
Fraud - Wire	0	0	0	0
Motor Vehicle Theft	30	11	4	4
Robbery	10	6	6	1
Stolen Property Offenses	2	1	4	0
Theft - Pocket-picking	0	0	0	0
Theft - Purse Snatching	0	0	0	0
Theft - Shoplifting	105	90	78	27
Theft From Building	85	17	14	11
Theft From Coin Machine	1	0	0	0
Theft From Motor Vehicle	40	1	0	4
Theft of Motor Vehicle Parts	23	3	1	0
Theft - All Other Larceny	142	26	26	4
Crimes Against Society				
Drug/Narcotic Violations	128	120	129	6
Drug/Narcotic Equipment Violations	44	43	2	0
Gambling - Betting/Wagering	0	0	0	0
Gambling - Operating/Promoting	0	0	0	0
Gambling - Equipment Violations	0	0	0	0
Gambling - Sports Tampering	0	0	0	0
Pornography/Obscene Material	0	0	0	0
Prostitution	0	0	0	0
Prostitution Assisting/Promoting	0	0	0	0
Weapon Law Violations	8	7	1	0
Total Group A Offenses	1,506	800	474	_
The strong of th	.,000	555	7.7	



Livingston Police Department - 2008

2007 Population Estimate	3,547
Offense Overview	
Offense Total	310
Number Cleared	193
Percent Cleared	62.26 %
Group A Crimes per 100,000 population	8,739.8
Arrest Overview	
Total Arrests	278
Adult Arrests	257
Juvenile Arrests	21
Unknown Age	0
Arrests per 100,000 population	7,837.6
Average number offenses/incident	1.28

Domestic Violence Victims		
Offense	Reported	Cleared
Murder	0	0
Aggravated Assault	21	20
Simple Assault	12	11
Intimidation	5	3
Stalking	0	0
Forcible Rape	0	0
Forcible Sodomy	0	0
Sexual Assault W/Object	0	C
Forcible Fondling	0	0
Incest	0	0
Statutory Rape	0	0
Kidnaping/Abduction	0	C
Total	38	34

TIBRS Group B Arrests		
Offense	Adult	Juvenile
Bad Checks	6	0
Curfew/Vagrancy	0	0
Disorderly Conduct	6	0
DUI	29	0
Drunkenness	24	0
Family-Non Violent	0	0
Liquor Law Violations	19	1
Peeping Tom	0	0
Runaway	0	1
Trespass	0	0
All Other Offenses	17	8
Total Group B	101	10

	Offenses		Arrests	
TIBRS Group A Offenses	Reported	Cleared	Adult	Juvenile
Crimes Against Persons				
Murder	0	0	0	0
Negligent Manslaughter	0	0	0	0
Kidnaping/Abduction	0	0	0	0
Forcible Rape	0	0	0	0
Forcible Sodomy	0	0	0	0
Sexual Assault W/Object	0	0	0	0
Forcible Fondling	0	0	0	0
Incest	0	0	0	0
Statutory Rape	0	0	0	0
Aggravated Assault	30	27	22	2
Simple Assault	20	17	12	4
Intimidation	11	9	6	0
Stalking	0	0	0	0
Crimes Against Property				
Arson	1	1	0	0
Bribery	0	0	0	0
Burglary	32	6	6	0
Counterfeiting/Forgery	23	15	13	0
Destruction/Damage/Vandalism	24	5	0	2
Embezzlement	3	2	2	0
Extortion/Blackmail	0	0	0	0
Fraud - False Pretenses	29	16	6	0
Fraud - Credit Card/ATM	1	0	0	0
Fraud - Impersonation	2	2	1	0
Fraud - Welfare	0	0	0	0
Fraud - Wire	0	0	0	0
Motor Vehicle Theft	1	0	0	0
Robbery	1	0	0	0
Stolen Property Offenses	0	0	0	0
Theft - Pocket-picking	2	2	2	0
Theft - Purse Snatching	0	0	0	0
Theft - Shoplifting	18	16	18	0
Theft From Building	18	7	8	0
Theft From Coin Machine	0	0	0	0
Theft From Motor Vehicle	11	1	1	0
Theft of Motor Vehicle Parts	6	4	5	0
Theft - All Other Larceny	18	4	5	0
Crimes Against Society	.0			J
Drug/Narcotic Violations	37	37	37	3
Drug/Narcotic Equipment Violations	20	20	10	0
Gambling - Betting/Wagering	0	0	0	0
Gambling - Operating/Promoting	0	0	0	0
Gambling - Equipment Violations	0	0	0	0
Gambling - Sports Tampering		0	0	0
Pornography/Obscene Material	0	0	0	0
Prostitution	0	0	0	0
Prostitution Assisting/Promoting	0	0	0	0
Weapon Law Violations	2	2	2	0
Total Group A Offenses	310	193	156	11
Total Group A Officiacs	3,0	193	130	''



Lookout Mountain Police Department - 2008

2007 Population Estimate	1,877
Offense Overview	
Offense Total	26
Number Cleared	7
Percent Cleared	26.92 %
Group A Crimes per 100,000 population	1,385.2
Arrest Overview	
Total Arrests	12
Adult Arrests	8
Juvenile Arrests	4
Unknown Age	0
Arrests per 100,000 population	639.3
Average number offenses/incident	1.08

Domestic Violence Victims		
Offense	Reported	Cleared
Murder	0	0
Aggravated Assault	0	0
Simple Assault	3	2
Intimidation	0	0
Stalking	0	0
Forcible Rape	0	0
Forcible Sodomy	0	0
Sexual Assault W/Object	0	0
Forcible Fondling	0	0
Incest	0	0
Statutory Rape	0	0
Kidnaping/Abduction	0	0
Total	3	2

TIBRS Group B Arrests		
Offense	Adult	Juvenile
Bad Checks	0	0
Curfew/Vagrancy	0	0
Disorderly Conduct	0	0
DUI	1	0
Drunkenness	0	0
Family-Non Violent	0	0
Liquor Law Violations	1	3
Peeping Tom	0	0
Runaway	0	0
Trespass	0	0
All Other Offenses	0	0
Total Group B	2	3

	Offenses		Arrests	
TIBRS Group A Offenses	Reported	Cleared	Adult	Juvenile
Crimes Against Persons				
Murder	0	0	0	(
Negligent Manslaughter	0	0	0	(
Kidnaping/Abduction	0	0	0	
Forcible Rape	0	0	0	
Forcible Sodomy	0	0	0	
Sexual Assault W/Object	0	0	0	
Forcible Fondling	0	0	0	
Incest	0	0	0	
Statutory Rape		0	0	
Aggravated Assault		0	0	
Simple Assault	3	2	2	
Intimidation		0	0	
Stalking		0	0	
Crimes Against Property	ı	U	U	
		0	0	
Arson	0	0	0	
Bribery	0	0	0	
Burglary	1	0	0	
Counterfeiting/Forgery	4	1	1	
Destruction/Damage/Vandalism	0	0	0	
Embezzlement	0	0	0	
Extortion/Blackmail	0	0	0	
Fraud - False Pretenses	1	0	0	
Fraud - Credit Card/ATM	1	0	0	
Fraud - Impersonation	0	0	0	
Fraud - Welfare	0	0	0	
Fraud - Wire	0	0	0	
Motor Vehicle Theft	0	0	0	
Robbery	0	0	0	
Stolen Property Offenses	0	0	0	
Theft - Pocket-picking	0	0	0	
Theft - Purse Snatching	0	0	0	
Theft - Shoplifting	0	0	0	
Theft From Building	4	0	0	
Theft From Coin Machine	1	0	0	
Theft From Motor Vehicle	4	0	0	
Theft of Motor Vehicle Parts	0	0	0	
Theft - All Other Larceny	2	1	1	
Crimes Against Society				
Drug/Narcotic Violations	3	3	2	
Drug/Narcotic Equipment Violations	0	0	0	
Gambling - Betting/Wagering	0	0	0	
Gambling - Operating/Promoting	0	0	0	
Gambling - Equipment Violations	0	0	0	
Gambling - Sports Tampering		0	0	
Pornography/Obscene Material		0	0	
Prostitution		0	0	
Prostitution Assisting/Promoting	0	0	0	
	0	0	0	
Weapon Law Violations Total Group A Offenses	26	7	6	



Loretto Police Department - 2008

2007 Population Estimate	1,701
Offense Overview	
Offense Total	67
Number Cleared	24
Percent Cleared	35.82 %
Group A Crimes per 100,000 population	3,938.9
Arrest Overview	
Total Arrests	97
Adult Arrests	97
Juvenile Arrests	0
Unknown Age	0
Arrests per 100,000 population	5,702.5
Average number offenses/incident	1.29

Domestic Violence Victims		
Offense	Reported	Cleared
Murder	0	0
Aggravated Assault	7	5
Simple Assault	2	1
Intimidation	8	0
Stalking	0	0
Forcible Rape	0	0
Forcible Sodomy	0	0
Sexual Assault W/Object	0	0
Forcible Fondling	0	0
Incest	0	0
Statutory Rape	0	0
Kidnaping/Abduction	0	0
Total	17	6

TIBRS Group B Arrests		
Offense	Adult	Juvenile
Bad Checks	0	0
Curfew/Vagrancy	0	0
Disorderly Conduct	1	0
DUI	5	0
Drunkenness	3	0
Family-Non Violent	0	0
Liquor Law Violations	1	0
Peeping Tom	0	0
Runaway	0	0
Trespass	0	0
All Other Offenses	66	0
Total Group B	76	0

	Offenses		Arrests		
TIBRS Group A Offenses	Reported	Cleared	Adult	Juvenile	
Crimes Against Persons					
Murder	0	0	0	0	
Negligent Manslaughter	0	0	0	0	
Kidnaping/Abduction	0	0	0	0	
Forcible Rape	0	0	0	0	
Forcible Sodomy	0	0	0	0	
Sexual Assault W/Object	0	0	0	0	
Forcible Fondling	0	0	0	0	
Incest	0	0	0	0	
Statutory Rape	0	0	0	0	
Aggravated Assault	8	5	5	0	
Simple Assault	4	1	1	0	
Intimidation	10	0	0	0	
Stalking	0	0	0	0	
Crimes Against Property					
Arson	0	0	0	0	
Bribery	0	0	0	0	
Burglary	3	1	3	0	
Counterfeiting/Forgery	3	1	1	0	
Destruction/Damage/Vandalism	9	0	0	0	
Embezzlement	0	0	0	0	
Extortion/Blackmail	0	0	0	0	
Fraud - False Pretenses	0	0	0	0	
Fraud - Credit Card/ATM		0	0	0	
Fraud - Impersonation	1	0	0	0	
Fraud - Welfare	0	0	0	0	
Fraud - Wire	0	0	0	0	
Motor Vehicle Theft	0	0	0	0	
Robbery		0	0	0	
Stolen Property Offenses	0	0	0	0	
Theft - Pocket-picking	0	0	0	0	
Theft - Purse Snatching	0	0	0	0	
Theft - Shoplifting	5	2	2	0	
Theft From Building	5	1	0	0	
Theft From Coin Machine	0	0	0	0	
Theft From Motor Vehicle	3	0	0	0	
Theft of Motor Vehicle Parts	0	0	0	0	
Theft - All Other Larceny	2	0	0	0	
Crimes Against Society					
Drug/Narcotic Violations	6	6	6	0	
Drug/Narcotic Equipment Violations	7	7	3	0	
Gambling - Betting/Wagering	0	0	0	0	
Gambling - Operating/Promoting		0	0	0	
Gambling - Equipment Violations		0	0	0	
Gambling - Sports Tampering		0	0	0	
Pornography/Obscene Material		0	0	0	
Prostitution		0	0	0	
Prostitution Assisting/Promoting	0	0	0		
Weapon Law Violations	0	0	0		
Total Group A Offenses	67	24	21	0	
Total Group A Offenses	67	24	21		



No data for 02 or 12/08. Please check www.tncrimeonline.com for updated data.

Loudon Police Department - 2008

2007 Population Estimate	4,821
Offense Overview	
Offense Total	295
Number Cleared	143
Percent Cleared	48.47 %
Group A Crimes per 100,000 population	6,119.1
Arrest Overview	
Total Arrests	381
Adult Arrests	340
Juvenile Arrests	41
Unknown Age	0
Arrests per 100,000 population	7,902.9
Average number offenses/incident	1.02

Domestic Violence Victims		
Offense	Reported	Cleared
Murder	0	0
Aggravated Assault	5	5
Simple Assault	14	14
Intimidation	0	0
Stalking	0	0
Forcible Rape	0	0
Forcible Sodomy	0	0
Sexual Assault W/Object	0	0
Forcible Fondling	0	0
Incest	0	0
Statutory Rape	0	0
Kidnaping/Abduction	0	0
Total	19	19

TIBRS Group B Arrests		
Offense	Adult	Juvenile
Bad Checks	0	0
Curfew/Vagrancy	0	1
Disorderly Conduct	3	1
DUI	123	5
Drunkenness	92	17
Family-Non Violent	0	0
Liquor Law Violations	0	0
Peeping Tom	0	0
Runaway	0	0
Trespass	0	0
All Other Offenses	0	0
Total Group B	218	24

	Offenses		Arrests	
TIBRS Group A Offenses	Reported	Cleared	Adult	Juvenile
Crimes Against Persons				
Murder	0	0	0	0
Negligent Manslaughter	0	0	0	0
Kidnaping/Abduction	0	0	0	0
Forcible Rape	0	0	0	0
Forcible Sodomy	0	0	0	0
Sexual Assault W/Object	0	0	0	0
Forcible Fondling	0	0	0	0
Incest	0	0	0	0
Statutory Rape	0	0	0	0
Aggravated Assault	14	13	11	2
Simple Assault	55	38	32	6
Intimidation	34	1	1	0
Stalking	1	0	0	0
Crimes Against Property				
Arson	0	0	0	0
Bribery	0	0	0	0
Burglary	8	0	0	0
Counterfeiting/Forgery	15	12	12	0
Destruction/Damage/Vandalism	25	2	2	0
Embezzlement	0	0	0	0
Extortion/Blackmail	0	0	0	0
Fraud - False Pretenses	0	0	0	0
Fraud - Credit Card/ATM	1	0	0	0
Fraud - Impersonation	4	3	1	2
Fraud - Welfare	0	0	0	0
Fraud - Wire	0	0	0	0
Motor Vehicle Theft	3	0	0	0
Robbery	4	2	2	0
Stolen Property Offenses	0	0	0	0
Theft - Pocket-picking	0	0	0	0
Theft - Purse Snatching	0	0	0	0
Theft - Shoplifting	6	2	1	1
Theft From Building	32	1	1	0
Theft From Coin Machine	0	0	0	0
Theft From Motor Vehicle	7	0	0	0
Theft of Motor Vehicle Parts	0	0	0	0
Theft - All Other Larceny	14	1	1	0
Crimes Against Society				
Drug/Narcotic Violations	53	51	46	4
Drug/Narcotic Equipment Violations	16	14	10	1
Gambling - Betting/Wagering	0	0	0	0
Gambling - Operating/Promoting	0	0	0	0
Gambling - Equipment Violations	0	0	0	0
Gambling - Sports Tampering	0	0	0	0
Pornography/Obscene Material	0	0	0	0
Prostitution	0	0	0	0
Prostitution Assisting/Promoting	0	0	0	0
Weapon Law Violations	3	3	2	1
Total Group A Offenses	295	143	122	17



Lynnville Police Department - 2008

2007 Population Estimate	336
Offense Overview	
Offense Total	0
Number Cleared	0
Percent Cleared	0.00 %
Group A Crimes per 100,000 population	0.0
Arrest Overview	
Total Arrests	0
Adult Arrests	0
Juvenile Arrests	0
Unknown Age	0
Arrests per 100,000 population	0.0
Average number offenses/incident	0.00

Domestic Violence Victims		
Offense	Reported	Cleared
Murder	0	0
Aggravated Assault	0	0
Simple Assault	0	0
Intimidation	0	0
Stalking	0	0
Forcible Rape	0	0
Forcible Sodomy	0	0
Sexual Assault W/Object	0	0
Forcible Fondling	0	0
Incest	0	0
Statutory Rape	0	0
Kidnaping/Abduction	0	0
Total	0	0

TIBRS Group B Arrests		
Offense	Adult	Juvenile
Bad Checks	0	0
Curfew/Vagrancy	0	0
Disorderly Conduct	0	0
DUI	0	0
Drunkenness	0	0
Family-Non Violent	0	0
Liquor Law Violations	0	0
Peeping Tom	0	0
Runaway	0	0
Trespass	0	0
All Other Offenses	0	0
Total Group B	0	0

	Offenses		Arrests	
TIBRS Group A Offenses	Reported	Cleared	Adult	Juvenile
Crimes Against Persons				
Murder	0	0	0	0
Negligent Manslaughter	0	0	0	0
Kidnaping/Abduction	0	0	0	C
Forcible Rape	0	0	0	C
Forcible Sodomy	0	0	0	o
Sexual Assault W/Object	0	0	0	C
Forcible Fondling	0	0	0	c
Incest	0	0	0	c
Statutory Rape	0	0	0	c
Aggravated Assault	0	0	0	c
Simple Assault	0	0	0	c
Intimidation	0	0	0	c
Stalking	0	0	0	o
Crimes Against Property				
Arson	0	0	0	C
Bribery	0	0	0	0
Burglary	0	0	0	l c
Counterfeiting/Forgery	0	0	0	0
Destruction/Damage/Vandalism	0	0	0	
Embezzlement	0	0	0	
Extortion/Blackmail	0	0	0	0
Fraud - False Pretenses	0	0	0	0
Fraud - Credit Card/ATM	0	0	0	0
Fraud - Impersonation	0	0	0	0
Fraud - Welfare	0	0	0	o
Fraud - Wire	0	0	0	o c
Motor Vehicle Theft	0	0	0	0
Robbery	0	0	0	0
Stolen Property Offenses	0	0	0	0
Theft - Pocket-picking	0	0	0	C
Theft - Purse Snatching	0	0	0	0
Theft - Shoplifting	0	0	0	
Theft From Building	0	0	0	C
Theft From Coin Machine	0	0	0	0
Theft From Motor Vehicle	0	0	0	
Theft of Motor Vehicle Parts	0	0	0	
Theft - All Other Larceny	0	0	0	
Crimes Against Society				
Drug/Narcotic Violations	0	0	0	C
Drug/Narcotic Equipment Violations	0	0	0	
Gambling - Betting/Wagering	0	0	0	
Gambling - Operating/Promoting	0	0	0	
Gambling - Equipment Violations	0	0	0	
Gambling - Sports Tampering	0	0	0	
Pornography/Obscene Material	0	0	0	
Prostitution	0	0	0	
Prostitution Assisting/Promoting	0	0	0	
Weapon Law Violations	0	0	0	
Total Group A Offenses	0	0	0	0



Madisonville Police Department - 2008

2007 Population Estimate	4,556
Offense Overview	
Offense Total	593
Number Cleared	148
Percent Cleared	24.96 %
Group A Crimes per 100,000 population	13,015.8
Arrest Overview	
Total Arrests	249
Adult Arrests	235
Juvenile Arrests	14
Unknown Age	0
Arrests per 100,000 population	5,465.3
Average number offenses/incident	1.04

Domestic Violence Victims		
Offense	Reported	Cleared
Murder	0	0
Aggravated Assault	3	3
Simple Assault	34	18
Intimidation	15	1
Stalking	0	0
Forcible Rape	1	1
Forcible Sodomy	0	0
Sexual Assault W/Object	0	0
Forcible Fondling	0	0
Incest	0	0
Statutory Rape	0	0
Kidnaping/Abduction	0	0
Total	53	23

TIBRS Group B Arrests		
Offense	Adult	Juvenile
Bad Checks	0	0
Curfew/Vagrancy	0	0
Disorderly Conduct	6	2
DUI	19	0
Drunkenness	38	0
Family-Non Violent	1	0
Liquor Law Violations	2	0
Peeping Tom	0	0
Runaway	0	4
Trespass	4	0
All Other Offenses	32	0
Total Group B	102	6

	Offer	nses	Arre	ests
TIBRS Group A Offenses	Reported	Cleared	Adult	Juvenile
Crimes Against Persons				
Murder	0	0	0	0
Negligent Manslaughter	0	0	0	0
Kidnaping/Abduction	0	0	0	0
Forcible Rape	2	2	2	0
Forcible Sodomy	0	0	0	0
Sexual Assault W/Object	1	1	1	0
Forcible Fondling	0	0	0	0
Incest	0	0	0	0
Statutory Rape	0	0	0	0
Aggravated Assault	14	7	8	0
Simple Assault	68	23	22	0
Intimidation	80	1	1	0
Stalking	2	1	1	0
Crimes Against Property	2	ı	ı	U
	0	0	0	0
Arson	0	0	0	0
Bribery	0	0	0	0
Burglary	44	5	5	0
Counterfeiting/Forgery	28	9	8	0
Destruction/Damage/Vandalism	83	3	3	0
Embezzlement	2	0	0	0
Extortion/Blackmail	0	0	0	0
Fraud - False Pretenses	3	1	1	0
Fraud - Credit Card/ATM	9	3	2	1
Fraud - Impersonation	1	0	0	0
Fraud - Welfare	0	0	0	0
Fraud - Wire	1	0	0	0
Motor Vehicle Theft	15	3	3	0
Robbery	4	2	3	0
Stolen Property Offenses	0	0	0	0
Theft - Pocket-picking	3	2	1	0
Theft - Purse Snatching	2	1	1	0
Theft - Shoplifting	44	32	29	5
Theft From Building	37	3	1	1
Theft From Coin Machine	3	0	0	0
Theft From Motor Vehicle	25	2	1	1
Theft of Motor Vehicle Parts	17	0	0	0
Theft - All Other Larceny	63	6	6	0
Crimes Against Society				
Drug/Narcotic Violations	28	28	27	0
Drug/Narcotic Equipment Violations	11	11	6	0
Gambling - Betting/Wagering	0	0	0	0
Gambling - Operating/Promoting	0	0	0	0
Gambling - Equipment Violations	0	0	0	0
Gambling - Sports Tampering	0	0	0	0
Pornography/Obscene Material	0	0	0	0
Prostitution	0	0	0	0
Prostitution Assisting/Promoting	0	0	0	0
Weapon Law Violations	3	2	1	0
Total Group A Offenses	593	148	133	8



Manchester Police Department - 2008

2007 Population Estimate	9,803
Offense Overview	
Offense Total	1,540
Number Cleared	461
Percent Cleared	29.94 %
Group A Crimes per 100,000 population	15,709.5
Arrest Overview	
Total Arrests	639
Adult Arrests	559
Juvenile Arrests	80
Unknown Age	0
Arrests per 100,000 population	6,518.4
Average number offenses/incident	1.19

Domestic Violence Victims		
Offense	Reported	Cleared
Murder	0	0
Aggravated Assault	32	21
Simple Assault	205	81
Intimidation	48	9
Stalking	4	0
Forcible Rape	2	2
Forcible Sodomy	0	0
Sexual Assault W/Object	0	0
Forcible Fondling	2	0
Incest	0	0
Statutory Rape	0	0
Kidnaping/Abduction	0	0
Total	293	113

TIBRS Group B Arrests		
Offense	Adult	Juvenile
Bad Checks	0	0
Curfew/Vagrancy	0	11
Disorderly Conduct	28	1
DUI	54	0
Drunkenness	120	2
Family-Non Violent	1	0
Liquor Law Violations	7	3
Peeping Tom	0	0
Runaway	0	6
Trespass	5	2
All Other Offenses	46	16
Total Group B	261	41

	Offenses		Arrests	
TIBRS Group A Offenses	Reported	Cleared	Adult	Juvenile
Crimes Against Persons				
Murder	0	0	1	0
Negligent Manslaughter	0	0	0	0
Kidnaping/Abduction	1	1	1	0
Forcible Rape	2	2	1	0
Forcible Sodomy	0	0	0	0
Sexual Assault W/Object	0	0	0	0
Forcible Fondling	4	0	0	0
Incest	0	0	0	0
Statutory Rape	0	0	0	0
Aggravated Assault	75	46	16	2
Simple Assault	310	112	65	7
Intimidation	173	25	1	0
Stalking	6	0	0	0
Crimes Against Property				
Arson	0	0	0	0
Bribery	0	0	0	0
Burglary	77	14	11	0
Counterfeiting/Forgery	39	17	20	0
Destruction/Damage/Vandalism	239	38	28	9
Embezzlement	8	4	1	0
Extortion/Blackmail	0	0	0	0
Fraud - False Pretenses	46	13	1	0
Fraud - Faise Pretenses Fraud - Credit Card/ATM	19	3	·	0
			6	
Fraud - Impersonation Fraud - Welfare	4	3	1	0
Fraud - Wire	0	0	0	0
		_	0	0
Motor Vehicle Theft	28	9	5 1	2
Robbery	5	2	•	0
Stolen Property Offenses	0	0	0	0
Theft - Pocket-picking	0	0	0	0
Theft - Purse Snatching	1 50	0	0	0
Theft - Shoplifting	50	26	22	6
Theft From Building	36	7	6	1
Theft From Coin Machine Theft From Motor Vehicle	4	1	1	0
	102	5	4	2
Theft of Motor Vehicle Parts	34	0	0	0
Theft - All Other Larceny	158	20	22	1
Crimes Against Society	0.4	70	70	^
Drug/Narcotic Violations	81	76	72	8
Drug/Narcotic Equipment Violations	26	25	6	0
Gambling - Betting/Wagering	0	0	0	0
Gambling - Operating/Promoting	0	0	0	0
Gambling - Equipment Violations	0	0	0	0
Gambling - Sports Tampering	0	0	0	0
Pornography/Obscene Material	0	0	0	0
Prostitution	0	0	0	0
Prostitution Assisting/Promoting	0	0	0	0
Weapon Law Violations	12	12	6	1
Total Group A Offenses	1,540	461	298	39



Martin Police Department - 2008

2007 Population Estimate	10,130
Offense Overview	
Offense Total	1,064
Number Cleared	300
Percent Cleared	28.20 %
Group A Crimes per 100,000 population	10,503.5
Arrest Overview	
Total Arrests	610
Adult Arrests	576
Juvenile Arrests	34
Unknown Age	0
Arrests per 100,000 population	6,021.7
Average number offenses/incident	1.10

Domestic Violence Victims		
Offense	Reported	Cleared
Murder	0	0
Aggravated Assault	10	8
Simple Assault	95	46
Intimidation	25	4
Stalking	1	0
Forcible Rape	1	0
Forcible Sodomy	0	0
Sexual Assault W/Object	0	0
Forcible Fondling	2	0
Incest	0	0
Statutory Rape	0	0
Kidnaping/Abduction	0	0
Total	134	58

TIBRS Group B Arrests		
Offense	Adult	Juvenile
Bad Checks	0	0
Curfew/Vagrancy	0	1
Disorderly Conduct	25	3
DUI	47	0
Drunkenness	81	0
Family-Non Violent	2	0
Liquor Law Violations	124	5
Peeping Tom	0	0
Runaway	0	7
Trespass	11	0
All Other Offenses	18	5
Total Group B	308	21

	Offenses		Arrests	
TIBRS Group A Offenses	Reported	Cleared	Adult	Juvenile
Crimes Against Persons				
Murder	0	0	0	0
Negligent Manslaughter	0	0	0	0
Kidnaping/Abduction	0	0	0	0
Forcible Rape	7	0	0	0
Forcible Sodomy	0	0	0	0
Sexual Assault W/Object	1	1	1	0
Forcible Fondling	9	0	0	0
Incest	0	0	0	0
Statutory Rape	0	0	0	0
Aggravated Assault	36	24	19	0
Simple Assault	197	54	51	2
Intimidation	79	5	4	0
Stalking	3	0	0	0
Crimes Against Property	J	Ü	Ü	Ü
Arson	0	0	0	0
Bribery	0	0	0	0
1 '	67	5	4	0
Burglary Counterfeiting/Forgery	33	6	6	0
	105	14	10	0
Destruction/Damage/Vandalism Embezzlement	11	10	8	1
Extortion/Blackmail	0	0	0	0
Fraud - False Pretenses	24	_	4	_
Fraud - Faise Pretenses Fraud - Credit Card/ATM		6	7	0
	15	_	-	
Fraud - Impersonation Fraud - Welfare	9	5	4	0
Fraud - Wire	0	0	_	0
	1	0	0	0
Motor Vehicle Theft	10	1	1	0
Robbery	3	1	1	0
Stolen Property Offenses	0	0	1	0
Theft - Pocket-picking	1	0	0	0
Theft - Purse Snatching	50	0	10	0
Theft - Shoplifting	56	44	40	4
Theft From Building	81	18	16	0
Theft From Coin Machine	5	1	1	0
Theft From Motor Vehicle	115	8	7	0
Theft of Motor Vehicle Parts	3	1	1	0
Theft - All Other Larceny	110	11	10	0
Crimes Against Society				
Drug/Narcotic Violations	52	50	62	4
Drug/Narcotic Equipment Violations	23	22	6	0
Gambling - Betting/Wagering	0	0	0	0
Gambling - Operating/Promoting	0	0	0	0
Gambling - Equipment Violations	0	0	0	0
Gambling - Sports Tampering	0	0	0	0
Pornography/Obscene Material	0	0	0	0
Prostitution	1	1	1	0
Prostitution Assisting/Promoting	0	0	1	0
Weapon Law Violations	7	6	2	1
Total Group A Offenses	1,064	300	268	13



Maryville Police Department - 2008

2007 Population Estimate	26,766
Offense Overview	
Offense Total	1,568
Number Cleared	831
Percent Cleared	53.00 %
Group A Crimes per 100,000 population	5,858.2
Arrest Overview	
Total Arrests	1,183
Adult Arrests	1,044
Juvenile Arrests	139
Unknown Age	0
Arrests per 100,000 population	4,419.8
Average number offenses/incident	1.08

Domestic Violence Victims		
Offense	Reported	Cleared
Murder	0	0
Aggravated Assault	13	11
Simple Assault	150	123
Intimidation	2	2
Stalking	0	0
Forcible Rape	1	1
Forcible Sodomy	0	0
Sexual Assault W/Object	0	0
Forcible Fondling	1	0
Incest	0	0
Statutory Rape	0	0
Kidnaping/Abduction	0	0
Total	167	137

TIBRS Group B Arrests		
Offense	Adult	Juvenile
Bad Checks	0	0
Curfew/Vagrancy	0	0
Disorderly Conduct	14	2
DUI	207	0
Drunkenness	206	0
Family-Non Violent	0	0
Liquor Law Violations	11	8
Peeping Tom	0	0
Runaway	0	18
Trespass	6	0
All Other Offenses	21	43
Total Group B	465	71

	Offenses		Arrests	
TIBRS Group A Offenses	Reported	Cleared	Adult	Juvenile
Crimes Against Persons				
Murder	0	0	0	0
Negligent Manslaughter	1	1	1	0
Kidnaping/Abduction	1	0	0	0
Forcible Rape	5	4	1	0
Forcible Sodomy	1	1	0	1
Sexual Assault W/Object	0	0	0	0
Forcible Fondling	8	4	0	0
Incest	0	0	0	0
Statutory Rape	1	1	0	0
Aggravated Assault	34	30	16	2
Simple Assault	229	176	53	8
Intimidation	17	12	1	3
Stalking	0	0	0	0
Crimes Against Property				
Arson	2	0	0	0
Bribery	0	0	0	0
Burglary	178	44	37	1
Counterfeiting/Forgery	54	43	26	0
Destruction/Damage/Vandalism	141	22	13	6
Embezzlement	37	23	15	1
Extortion/Blackmail	0	23	0	0
Fraud - False Pretenses	40	28	24	
Fraud - Faise Pretenses Fraud - Credit Card/ATM	_	30		0
	52		23 4	5 1
Fraud - Impersonation Fraud - Welfare	8	5 0	0	0
Fraud - Wire		_	_	
Motor Vehicle Theft	0	0	0	0
	38	15	14	0
Robbery	13	6	5	0
Stolen Property Offenses	0	0	0	0
Theft - Pocket-picking	0	0	0	0
Theft - Purse Snatching	2	1		0
Theft - Shoplifting	176	151	157	29
Theft From Building	133	39	25	1
Theft From Coin Machine	2	0	0	0
Theft From Motor Vehicle	83	12	9	1
Theft of Motor Vehicle Parts	42	5	4	0
Theft - All Other Larceny	107	15	10	1
Crimes Against Society	400	400	440	
Drug/Narcotic Violations	106	106	110	3
Drug/Narcotic Equipment Violations	45	45	19	2
Gambling - Betting/Wagering	0	0	0	0
Gambling - Operating/Promoting	0	0	0	0
Gambling - Equipment Violations	0	0	0	0
Gambling - Sports Tampering	0	0	0	0
Pornography/Obscene Material	0	0	0	0
Prostitution	2	2	2	1
Prostitution Assisting/Promoting	0	0	0	0
Weapon Law Violations	10	10	9	2
Total Group A Offenses	1,568	831	579	68



Mason Police Department - 2008

2007 Population Estimate	1,201
Offense Overview	
Offense Total	128
Number Cleared	61
Percent Cleared	47.66 %
Group A Crimes per 100,000 population	10,657.8
Arrest Overview	
Total Arrests	109
Adult Arrests	100
Juvenile Arrests	9
Unknown Age	0
Arrests per 100,000 population	9,075.8
Average number offenses/incident	1.00

Domestic Violence Victims		
Offense	Reported	Cleared
Murder	0	0
Aggravated Assault	5	5
Simple Assault	3	3
Intimidation	0	0
Stalking	0	0
Forcible Rape	0	0
Forcible Sodomy	0	0
Sexual Assault W/Object	0	0
Forcible Fondling	0	0
Incest	0	0
Statutory Rape	0	0
Kidnaping/Abduction	0	0
Total	8	8

TIBRS Group B Arrests		
Offense	Adult	Juvenile
Bad Checks	1	0
Curfew/Vagrancy	0	0
Disorderly Conduct	4	0
DUI	21	0
Drunkenness	8	0
Family-Non Violent	0	0
Liquor Law Violations	2	0
Peeping Tom	0	0
Runaway	0	0
Trespass	0	0
All Other Offenses	11	2
Total Group B	47	2

	Offenses		Arrests	
TIBRS Group A Offenses	Reported	Cleared	Adult	Juvenile
Crimes Against Persons				
Murder	0	0	0	0
Negligent Manslaughter	1	1	1	0
Kidnaping/Abduction	0	0	0	o
Forcible Rape	0	0	0	C
Forcible Sodomy	1	0	0	C
Sexual Assault W/Object	0	0	0	O
Forcible Fondling	0	0	0	C
Incest	0	0	0	c
Statutory Rape	0	0	0	c
Aggravated Assault	10	7	6	c
Simple Assault	19	12	9	4
Intimidation	1	0	0	c
Stalking	0	0	0	c
Crimes Against Property				
Arson	0	0	0	C
Bribery	0	0	0	c
Burglary	6	1	1	C
Counterfeiting/Forgery	6	2	2	
Destruction/Damage/Vandalism	9	1	1	(
Embezzlement	0	0	0	
Extortion/Blackmail	0	0	0	C
Fraud - False Pretenses	0	0	1	c
Fraud - Credit Card/ATM	0	0	0	c
Fraud - Impersonation	5	3	3	c
Fraud - Welfare	0	0	0	c
Fraud - Wire	0	0	0	c
Motor Vehicle Theft	3	2	0	2
Robbery	0	0	0	C
Stolen Property Offenses	0	0	0	C
Theft - Pocket-picking	0	0	0	C
Theft - Purse Snatching	0	0	0	C
Theft - Shoplifting	0	0	0	C
Theft From Building	1	0	0	C
Theft From Coin Machine	0	0	0	
Theft From Motor Vehicle	5	1	0	
Theft of Motor Vehicle Parts	2	0	0	
Theft - All Other Larceny	15	3	2	
Crimes Against Society				
Drug/Narcotic Violations	36	21	22	1
Drug/Narcotic Equipment Violations	6	5	3	
Gambling - Betting/Wagering	0	0	0	
Gambling - Operating/Promoting	0	0	0	
Gambling - Equipment Violations	0	0	0	
Gambling - Sports Tampering	0	0	0	
Pornography/Obscene Material	0	0	0	
Prostitution	0	0	0	
Prostitution Assisting/Promoting	0	0	0	
Weapon Law Violations	2	2	2	
po = a violationio		61	53	Ļ`



Maury City Police Department - 2008

2007 Population Estimate	693
Offense Overview	
Offense Total	37
Number Cleared	16
Percent Cleared	43.24 %
Group A Crimes per 100,000 population	5,339.1
Arrest Overview	
Total Arrests	18
Adult Arrests	13
Juvenile Arrests	5
Unknown Age	0
Arrests per 100,000 population	2,597.4
Average number offenses/incident	1.16

Domestic Violence Victims		
Offense	Reported	Cleared
Murder	0	0
Aggravated Assault	0	0
Simple Assault	6	6
Intimidation	1	0
Stalking	0	0
Forcible Rape	0	0
Forcible Sodomy	0	0
Sexual Assault W/Object	0	0
Forcible Fondling	0	0
Incest	0	0
Statutory Rape	0	0
Kidnaping/Abduction	0	0
Total	7	6

TIBRS Group B Arrests		
Offense	Adult	Juvenile
Bad Checks	0	0
Curfew/Vagrancy	0	0
Disorderly Conduct	0	0
DUI	1	0
Drunkenness	1	0
Family-Non Violent	0	1
Liquor Law Violations	0	0
Peeping Tom	0	0
Runaway	0	0
Trespass	0	0
All Other Offenses	1	0
Total Group B	3	1

	Offenses		Arrests	
TIBRS Group A Offenses	Reported	Cleared	Adult	Juvenile
Crimes Against Persons				
Murder	0	0	0	0
Negligent Manslaughter	0	0	0	0
Kidnaping/Abduction	0	0	0	0
Forcible Rape	0	0	0	0
Forcible Sodomy	0	0	0	0
Sexual Assault W/Object	0	0	0	0
Forcible Fondling	o	0	0	0
Incest	0	0	0	0
Statutory Rape	o	0	0	o
Aggravated Assault	1	1	1	C
Simple Assault	10	8	4	4
Intimidation	1	0	0	0
Stalking	0	0	0	0
Crimes Against Property				
Arson	0	0	0	0
Bribery	0	0	0	0
Burglary	5	0	0	0
Counterfeiting/Forgery	1	1	1	0
Destruction/Damage/Vandalism	6	1	0	0
Embezzlement		0	0	0
Extortion/Blackmail		0	0	0
Fraud - False Pretenses		1	0	0
Fraud - Credit Card/ATM		1	1	0
Fraud - Impersonation	0	0	0	0
Fraud - Welfare		0	0	0
Fraud - Wire		0	0	0
Motor Vehicle Theft		0	0	0
Robbery		1	1	0
Stolen Property Offenses	0	0	0	0
Theft - Pocket-picking		0	0	
Theft - Purse Snatching		0	0	0
Theft - Shoplifting		0	0	0
Theft From Building	2	0	0	0
Theft From Coin Machine	0	0	0	0
Theft From Motor Vehicle		1	1	0
Theft of Motor Vehicle Parts		0	0	0
Theft - All Other Larceny	4	0	0	
Crimes Against Society	•	G	Ü	
Drug/Narcotic Violations	1	1	1	0
Drug/Narcotic Equipment Violations	'	0	0	0
Gambling - Betting/Wagering	0	0	0	0
Gambling - Detaing/Wagering Gambling - Operating/Promoting		0	0	
Gambling - Equipment Violations		0	0	
Gambling - Sports Tampering		0	0	0
Pornography/Obscene Material		0	0	
Prostitution	0	0	0	
Prostitution Assisting/Promoting	0	0	0	
Weapon Law Violations	0	0	0	
Total Group A Offenses	37	16	10	4
Total Group A Offenses	3/	16	10	4



No data for 12/08. Please check www.tncrimeonline.com for updated data.

Maynardville Police Department - 2008

2007 Population Estimate	1,886
Offense Overview	
Offense Total	168
Number Cleared	48
Percent Cleared	28.57 %
Group A Crimes per 100,000 population	8,907.7
Arrest Overview	
Total Arrests	80
Adult Arrests	80
Juvenile Arrests	0
Unknown Age	0
Arrests per 100,000 population	4,241.8
Average number offenses/incident	1.02

Domestic Violence Victims		
Offense	Reported	Cleared
Murder	0	0
Aggravated Assault	3	3
Simple Assault	7	6
Intimidation	1	0
Stalking	1	0
Forcible Rape	0	0
Forcible Sodomy	0	0
Sexual Assault W/Object	0	0
Forcible Fondling	0	0
Incest	0	0
Statutory Rape	0	0
Kidnaping/Abduction	0	0
Total	12	9

TIBRS Group B Arrests		
Offense	Adult	Juvenile
Bad Checks	0	0
Curfew/Vagrancy	0	0
Disorderly Conduct	3	0
DUI	15	0
Drunkenness	11	0
Family-Non Violent	0	0
Liquor Law Violations	3	0
Peeping Tom	0	0
Runaway	0	0
Trespass	1	0
All Other Offenses	3	0
Total Group B	36	0

	Offer	nses	Arre	ests
TIBRS Group A Offenses	Reported	Cleared	Adult	Juvenile
Crimes Against Persons				
Murder	0	0	0	0
Negligent Manslaughter	0	0	0	0
Kidnaping/Abduction	0	0	0	0
Forcible Rape	0	0	0	0
Forcible Sodomy	0	0	0	0
Sexual Assault W/Object	0	0	0	0
Forcible Fondling	O	0	0	0
Incest	0	0	0	0
Statutory Rape	0	0	0	0
Aggravated Assault	6	4	4	0
Simple Assault	24	13	12	0
Intimidation	7	0	0	0
Stalking	'1	0	0	0
Crimes Against Property	ı	0	O	0
Arson	0	0	0	0
		_		0
Bribery	0	0	0	
Burglary	10	2	2	0
Counterfeiting/Forgery	8	4	3	0
Destruction/Damage/Vandalism	20	2	3	0
Embezzlement	0	0	0	0
Extortion/Blackmail	0	0	0	0
Fraud - False Pretenses	1	0	0	0
Fraud - Credit Card/ATM	1	0	0	0
Fraud - Impersonation	2	1	1	0
Fraud - Welfare	0	0	0	0
Fraud - Wire	0	0	0	0
Motor Vehicle Theft	10	1	1	0
Robbery	0	0	0	0
Stolen Property Offenses	0	0	0	0
Theft - Pocket-picking	0	0	0	0
Theft - Purse Snatching	0	0	0	0
Theft - Shoplifting	14	4	4	0
Theft From Building	17	2	1	0
Theft From Coin Machine	1	0	0	0
Theft From Motor Vehicle	10	0	0	0
Theft of Motor Vehicle Parts	3	0	0	0
Theft - All Other Larceny	18	0	0	0
Crimes Against Society				
Drug/Narcotic Violations	11	11	12	0
Drug/Narcotic Equipment Violations	3	3	1	0
Gambling - Betting/Wagering	0	0	0	0
Gambling - Operating/Promoting	0	0	0	0
Gambling - Equipment Violations	0	0	0	0
Gambling - Sports Tampering	0	0	0	0
Pornography/Obscene Material		0	0	0
Prostitution		0	0	0
Prostitution Assisting/Promoting		0	0	0
Weapon Law Violations		1	0	
Total Group A Offenses	168	48	44	0
Total Group A Offenses	108	48	44	l "



McEwen Police Department - 2008

1,662
88
58
65.91 %
5,294.8
88
86
2
0
5,294.8
1.14

Domestic Violence Victims		
Offense	Reported	Cleared
Murder	0	0
Aggravated Assault	2	2
Simple Assault	23	22
Intimidation	0	0
Stalking	0	0
Forcible Rape	0	0
Forcible Sodomy	0	0
Sexual Assault W/Object	0	0
Forcible Fondling	1	0
Incest	0	0
Statutory Rape	0	0
Kidnaping/Abduction	1	1
Total	27	25

TIBRS Group B Arrests		
Offense	Adult	Juvenile
Bad Checks	0	0
Curfew/Vagrancy	0	0
Disorderly Conduct	3	0
DUI	18	1
Drunkenness	2	0
Family-Non Violent	1	0
Liquor Law Violations	4	1
Peeping Tom	0	0
Runaway	0	0
Trespass	0	0
All Other Offenses	11	0
Total Group B	39	2

	Offenses		Arrests	
TIBRS Group A Offenses	Reported	Cleared	Adult	Juvenile
Crimes Against Persons				
Murder	0	0	0	0
Negligent Manslaughter	0	0	0	0
Kidnaping/Abduction	2	2	0	0
Forcible Rape	0	0	0	0
Forcible Sodomy	0	0	0	0
Sexual Assault W/Object	0	0	0	0
Forcible Fondling	2	0	0	0
Incest	0	0	0	0
Statutory Rape	0	0	0	0
Aggravated Assault	3	3	3	0
Simple Assault	26	23	23	0
Intimidation	o	0	0	0
Stalking	0	0	0	0
Crimes Against Property				
Arson	0	0	0	0
Bribery	0	0	0	0
Burglary	4	2	2	0
Counterfeiting/Forgery	1	1	0	0
Destruction/Damage/Vandalism	8	3	1	0
Embezzlement	1	1	0	0
Extortion/Blackmail	0	0	0	0
Fraud - False Pretenses	2	2	2	0
Fraud - Credit Card/ATM	0	0	0	0
Fraud - Impersonation	0	0	0	0
Fraud - Welfare	0	0	0	0
Fraud - Wire	1	0	0	0
Motor Vehicle Theft	2	2	2	0
Robbery	2	2	2	0
Stolen Property Offenses	1	0	0	0
Theft - Pocket-picking	0	0	0	0
Theft - Purse Snatching		0	0	0
Theft - Shoplifting	0	0	0	0
Theft From Building	3	1	1	0
Theft From Coin Machine		0	0	0
Theft From Motor Vehicle	2	0	0	0
Theft of Motor Vehicle Parts	1	0	0	0
Theft - All Other Larceny	2	1	0	0
Crimes Against Society	_	•	Ü	Ü
Drug/Narcotic Violations	17	10	9	0
Drug/Narcotic Equipment Violations	5	4	1	0
Gambling - Betting/Wagering		0	0	0
Gambling - Detting/Wagering Gambling - Operating/Promoting		0	0	0
Gambling - Equipment Violations		0	0	0
Gambling - Sports Tampering	0	0	0	0
Pornography/Obscene Material	0	0	0	0
Prostitution	0	0	0	0
Prostitution Assisting/Promoting	0	0	0	0
Weapon Law Violations	2	1	1	0
Total Group A Offenses	88	58	47	0
Total Group A Offenses	68	58	47	l o



McKenzie Police Department - 2008

2007 Population Estimate	5,394
Offense Overview	
Offense Total	514
Number Cleared	240
Percent Cleared	46.69 %
Group A Crimes per 100,000 population	9,529.1
Arrest Overview	
Total Arrests	319
Adult Arrests	291
Juvenile Arrests	28
Unknown Age	0
Arrests per 100,000 population	5,914.0
Average number offenses/incident	1.14

Domestic Violence Victims		
Offense	Reported	Cleared
Murder	0	0
Aggravated Assault	3	3
Simple Assault	28	28
Intimidation	8	6
Stalking	0	0
Forcible Rape	0	0
Forcible Sodomy	0	0
Sexual Assault W/Object	0	0
Forcible Fondling	0	0
Incest	0	0
Statutory Rape	1	1
Kidnaping/Abduction	0	0
Total	40	38

TIBRS Group B Arrests		
Offense	Adult	Juvenile
Bad Checks	0	0
Curfew/Vagrancy	0	2
Disorderly Conduct	6	2
DUI	28	1
Drunkenness	32	1
Family-Non Violent	1	0
Liquor Law Violations	8	7
Peeping Tom	0	0
Runaway	0	2
Trespass	5	0
All Other Offenses	11	2
Total Group B	91	17

	Offer	ises	Arre	ests
TIBRS Group A Offenses	Reported	Cleared	Adult	Juvenile
Crimes Against Persons				
Murder	1	1	1	0
Negligent Manslaughter	0	0	0	0
Kidnaping/Abduction	0	0	0	0
Forcible Rape	1	1	0	0
Forcible Sodomy	0	0	0	0
Sexual Assault W/Object	0	0	0	0
Forcible Fondling	2	2	1	1
Incest	0	0	0	0
Statutory Rape	2	2	2	0
Aggravated Assault	13	11	12	0
Simple Assault	40	37	34	1
Intimidation	17	10	6	0
Stalking	0	0	0	0
Crimes Against Property				
Arson	0	0	0	0
Bribery	0	0	0	0
Burglary	50	11	15	1
Counterfeiting/Forgery	22	17	17	0
Destruction/Damage/Vandalism	62	11	8	1
Embezzlement	1	1	1	0
Extortion/Blackmail	0	0	0	0
Fraud - False Pretenses	27	19	2	0
Fraud - Credit Card/ATM	9	4	1	1
Fraud - Impersonation	2	1	1	0
Fraud - Welfare	0	0	0	0
Fraud - Wire	0	0	0	0
Motor Vehicle Theft	9	4	2	0
Robbery	4	1	3	0
Stolen Property Offenses	1	1	2	0
Theft - Pocket-picking	0	0	0	0
Theft - Purse Snatching		0	0	0
Theft - Shoplifting	24	21	20	3
Theft From Building	45	6	4	0
Theft From Coin Machine	2	0	0	0
Theft From Motor Vehicle	24	6	3	0
Theft of Motor Vehicle Parts	8	0	0	0
Theft - All Other Larceny	80	6	6	0
Crimes Against Society		Ü		
Drug/Narcotic Violations	46	45	55	2
Drug/Narcotic Equipment Violations	17	17	3	0
Gambling - Betting/Wagering	0	0	0	0
Gambling - Operating/Promoting	0	0	0	0
Gambling - Operating/Promoting Gambling - Equipment Violations	0	0	0	0
Gambling - Sports Tampering	0	0	0	0
Pornography/Obscene Material	0	0	0	0
Prostitution	0	0	0	0
Prostitution Assisting/Promoting	0	0	0	0
Weapon Law Violations	5	5	1	1
Total Group A Offenses	514	240	200	11
Total Group A Offenses	314	240	200	



McMinnville Police Department - 2008

2007 Population Estimate	13,206
Offense Overview	
Offense Total	1,522
Number Cleared	710
Percent Cleared	46.65 %
Group A Crimes per 100,000 population	11,525.1
Arrest Overview	
Total Arrests	839
Adult Arrests	732
Juvenile Arrests	107
Unknown Age	0
Arrests per 100,000 population	6,353.2
Average number offenses/incident	1.07

Domestic Violence Victims		
Offense	Reported	Cleared
Murder	0	0
Aggravated Assault	22	16
Simple Assault	198	144
Intimidation	18	15
Stalking	7	6
Forcible Rape	3	2
Forcible Sodomy	0	0
Sexual Assault W/Object	0	0
Forcible Fondling	0	0
Incest	0	0
Statutory Rape	0	0
Kidnaping/Abduction	1	0
Total	249	183

TIBRS Group B Arrests		
Offense	Adult	Juvenile
Bad Checks	4	0
Curfew/Vagrancy	0	18
Disorderly Conduct	10	10
DUI	95	1
Drunkenness	70	0
Family-Non Violent	8	1
Liquor Law Violations	26	8
Peeping Tom	0	0
Runaway	0	7
Trespass	10	0
All Other Offenses	33	4
Total Group B	256	49

	Offenses		Arrests	
TIBRS Group A Offenses	Reported	Cleared	Adult	Juvenile
Crimes Against Persons				
Murder	0	0	0	0
Negligent Manslaughter	0	0	0	0
Kidnaping/Abduction	1	0	0	0
Forcible Rape	11	6	1	1
Forcible Sodomy	0	0	0	0
Sexual Assault W/Object	0	0	0	0
Forcible Fondling	11	6	3	1
Incest	0	0	0	0
Statutory Rape	0	0	0	0
Aggravated Assault	50	38	24	2
Simple Assault	280	209	139	9
Intimidation	61	34	18	1
Stalking	7	6	5	0
Crimes Against Property	,	Ö	0	Ü
Arson	0	0	0	0
Bribery	0	0	0	0
Burglary	108	7	6	0
Counterfeiting/Forgery	45	22	10	0
Destruction/Damage/Vandalism	202	39	17	2
Embezzlement	8	6	6	0
Extortion/Blackmail	1	0	0	0
Fraud - False Pretenses	33	18	15	0
Fraud - Credit Card/ATM	17	7	3	0
Fraud - Impersonation	26	, 26	22	3
Fraud - Welfare	0	0	0	0
Fraud - Wire	0	0	0	0
Motor Vehicle Theft	28	4	2	1
Robbery	7	2	0	0
'	5	4	4	_
Stolen Property Offenses Theft - Pocket-picking	1	0	0	0
Theft - Purse Snatching	, ,	2	1	0
	85		69	14
Theft - Shoplifting Theft From Building	110	73 42	18	
Theft From Coin Machine				4
	6	0	0	0
Theft From Motor Vehicle Theft of Motor Vehicle Parts	76	10	7	7
	62	10	3	4
Theft - All Other Larceny	135	19	14	3
Crimes Against Society	400	0.0	7.5	4
Drug/Narcotic Violations	109	89	75	4
Drug/Narcotic Equipment Violations	25	23	10	0
Gambling - Betting/Wagering	0	0	0	0
Gambling - Operating/Promoting	0	0	0	0
Gambling - Equipment Violations	0	0	0	0
Gambling - Sports Tampering	0	0	0	0
Pornography/Obscene Material	2	2	0	0
Prostitution	2	1	1	0
Prostitution Assisting/Promoting	0	0	0	0
Weapon Law Violations	5	5	3	1
Total Group A Offenses	1,522	710	476	58



Medina Police Department - 2008

2007 Population Estimate	1,857
Offense Overview	
Offense Total	101
Number Cleared	41
Percent Cleared	40.59 %
Group A Crimes per 100,000 population	5,438.9
Arrest Overview	
Total Arrests	54
Adult Arrests	43
Juvenile Arrests	11
Unknown Age	0
Arrests per 100,000 population	2,907.9
Average number offenses/incident	1.11

Domestic Violence Victims		
Offense	Reported	Cleared
Murder	0	0
Aggravated Assault	1	1
Simple Assault	7	5
Intimidation	8	4
Stalking	0	0
Forcible Rape	0	0
Forcible Sodomy	0	0
Sexual Assault W/Object	0	0
Forcible Fondling	0	0
Incest	0	0
Statutory Rape	0	0
Kidnaping/Abduction	0	0
Total	16	10

TIBRS Group B Arrests		
Offense	Adult	Juvenile
Bad Checks	0	0
Curfew/Vagrancy	0	0
Disorderly Conduct	0	0
DUI	12	0
Drunkenness	4	0
Family-Non Violent	0	0
Liquor Law Violations	1	3
Peeping Tom	0	0
Runaway	0	2
Trespass	0	1
All Other Offenses	0	0
Total Group B	17	6

	Offenses		Arrests	
TIBRS Group A Offenses	Reported	Cleared	Adult	Juvenile
Crimes Against Persons				
Murder	0	0	0	0
Negligent Manslaughter	0	0	0	0
Kidnaping/Abduction	0	0	0	0
Forcible Rape	0	0	0	0
Forcible Sodomy	0	0	0	0
Sexual Assault W/Object	1	0	0	0
Forcible Fondling	0	0	0	0
Incest	0	0	0	0
Statutory Rape	0	0	0	0
Aggravated Assault	5	2	2	0
Simple Assault	11	7	5	0
Intimidation	12	4	1	1
Stalking	0	0	0	0
Crimes Against Property	U	O	O	0
Arson	1	0	0	0
[1	0	0	0
Bribery	0	0	0	0
Burglary	11	1	0	0
Counterfeiting/Forgery	2	0	0	0
Destruction/Damage/Vandalism	19	5	0	3
Embezzlement	0	0	0	0
Extortion/Blackmail	0	0	0	0
Fraud - False Pretenses	0	0	0	0
Fraud - Credit Card/ATM	1	0	0	0
Fraud - Impersonation	1	0	0	0
Fraud - Welfare	0	0	0	0
Fraud - Wire	0	0	0	0
Motor Vehicle Theft	2	1	1	0
Robbery	1	1	1	0
Stolen Property Offenses	0	0	0	0
Theft - Pocket-picking	0	0	0	0
Theft - Purse Snatching	0	0	0	0
Theft - Shoplifting	0	0	0	0
Theft From Building	3	0	0	0
Theft From Coin Machine	0	0	0	0
Theft From Motor Vehicle	4	0	0	0
Theft of Motor Vehicle Parts	1	0	0	0
Theft - All Other Larceny	6	0	0	0
Crimes Against Society				
Drug/Narcotic Violations	13	13	12	1
Drug/Narcotic Equipment Violations	5	5	2	0
Gambling - Betting/Wagering	0	0	0	0
Gambling - Operating/Promoting	0	0	0	0
Gambling - Equipment Violations	0	0	0	0
Gambling - Sports Tampering	0	0	0	0
Pornography/Obscene Material		0	0	0
Prostitution	0	0	0	0
Prostitution Assisting/Promoting		0	0	0
Weapon Law Violations	2	2	2	0
Total Group A Offenses	101	41	26	5
Total Group A Offenses	101	41	26	1 5



No 11/08 data. Please check www.tncrimeonline.com for updated data.

Memphis Police Department - 2008

2007 Population Estimate	674,028
Offense Overview	
Offense Total	129,171
Number Cleared	28,889
Percent Cleared	22.36 %
Group A Crimes per 100,000 population	19,164.0
Arrest Overview	
Total Arrests	42,112
Adult Arrests	33,031
Juvenile Arrests	9,081
Unknown Age	0
Arrests per 100,000 population	6,247.8
Average number offenses/incident	1.10

Domestic Violence Victims		
Offense	Reported	Cleared
Murder	25	24
Aggravated Assault	2,343	803
Simple Assault	13,759	3,813
Intimidation	2,904	236
Stalking	286	22
Forcible Rape	89	49
Forcible Sodomy	13	7
Sexual Assault W/Object	9	5
Forcible Fondling	49	26
Incest	3	2
Statutory Rape	20	13
Kidnaping/Abduction	240	133
Total	19,740	5,133

TIBRS Group B Arrests		
Offense	Adult	Juvenile
Bad Checks	25	2
Curfew/Vagrancy	13	335
Disorderly Conduct	2,254	1,659
DUI	1,817	16
Drunkenness	637	118
Family-Non Violent	4	1
Liquor Law Violations	820	44
Peeping Tom	4	1
Runaway	0	85
Trespass	1,400	487
All Other Offenses	5,628	676
Total Group B	12,602	3,424

	Offenses		Arrests	
TIBRS Group A Offenses	Reported	Cleared	Adult	Juvenile
Crimes Against Persons				
Murder	138	86	114	6
Negligent Manslaughter	4	4	7	0
Kidnaping/Abduction	404	188	87	8
Forcible Rape	368	175	45	11
Forcible Sodomy	64	23	4	5
Sexual Assault W/Object	29	15	4	2
Forcible Fondling	215	114	18	8
Incest	3	2	0	1
Statutory Rape	56	39	16	0
Aggravated Assault	7,674	3,968	1,288	211
Simple Assault	22,771	6,154	3,403	2,041
Intimidation	7,810	432	124	42
Stalking	434	82	25	1
Crimes Against Property				
Arson	190	26	11	19
Bribery	3	2	1	0
Burglary	15,850	1,148	1,065	539
Counterfeiting/Forgery	1,919	568	615	24
Destruction/Damage/Vandalism	15,893	1,121	407	316
Embezzlement	564	128	53	4
Extortion/Blackmail	15	9	1	0
Fraud - False Pretenses	615	49	44	1
Fraud - Credit Card/ATM	997	15	13	0
Fraud - Impersonation	1,554	82	69	9
Fraud - Welfare	3	0	0	0
Fraud - Wire	37	6	1	0
Motor Vehicle Theft	5,129	478	566	118
Robbery	4,806	993	603	277
Stolen Property Offenses	180	144	157	16
Theft - Pocket-picking	133	5	38	9
Theft - Purse Snatching	199	34	11	6
Theft - Shoplifting	7,453	3,623	3,453	854
Theft From Building	1,779	107	128	44
Theft From Coin Machine	100	34	29	1
Theft From Motor Vehicle	10,414	343	266	43
Theft of Motor Vehicle Parts	5,212	100	97	6
Theft - All Other Larceny	7,606	449	451	98
Crimes Against Society				
Drug/Narcotic Violations	4,794	4,560	4,731	634
Drug/Narcotic Equipment Violations	1,118	1,069	574	16
Gambling - Betting/Wagering	51	50	118	44
Gambling - Operating/Promoting	8	8	8	1
Gambling - Equipment Violations	41	41	12	1
Gambling - Sports Tampering	1	1	0	0
Pornography/Obscene Material	3	2	2	0
Prostitution	955	948	1,004	24
Prostitution Assisting/Promoting	72	71	21	0
Weapon Law Violations	1,507	1,393	745	217
Total Group A Offenses	129,171	28,889	20,429	5,657



Middleton Police Department - 2008

2007 Population Estimate	613
Offense Overview	
Offense Total	64
Number Cleared	42
Percent Cleared	65.63 %
Group A Crimes per 100,000 population	10,440.5
Arrest Overview	
Total Arrests	66
Adult Arrests	52
Juvenile Arrests	14
Unknown Age	0
Arrests per 100,000 population	10,766.7
Average number offenses/incident	1.10

Domestic Violence Victims		
Offense	Reported	Cleared
Murder	0	0
Aggravated Assault	0	0
Simple Assault	6	6
Intimidation	3	2
Stalking	0	0
Forcible Rape	0	0
Forcible Sodomy	0	0
Sexual Assault W/Object	0	0
Forcible Fondling	0	0
Incest	0	0
Statutory Rape	0	0
Kidnaping/Abduction	0	0
Total	9	8

TIBRS Group B Arrests		
Offense	Adult	Juvenile
Bad Checks	0	0
Curfew/Vagrancy	0	0
Disorderly Conduct	1	0
DUI	9	0
Drunkenness	3	0
Family-Non Violent	0	0
Liquor Law Violations	4	1
Peeping Tom	0	0
Runaway	0	0
Trespass	0	0
All Other Offenses	0	0
Total Group B	17	1

	Offenses		Arrests	
TIBRS Group A Offenses	Reported	Cleared	Adult	Juvenile
Crimes Against Persons				
Murder	0	0	0	0
Negligent Manslaughter	0	0	0	0
Kidnaping/Abduction	0	0	0	0
Forcible Rape	0	0	0	0
Forcible Sodomy	0	0	0	0
Sexual Assault W/Object	0	0	0	0
Forcible Fondling	0	0	0	0
Incest	0	0	0	0
Statutory Rape	0	0	0	0
Aggravated Assault	0	0	0	0
Simple Assault	11	10	10	5
Intimidation	6	4	5	1
Stalking	0	0	0	0
Crimes Against Property				
Arson	1	1	0	1
Bribery	0	0	0	0
Burglary	5	0	0	0
Counterfeiting/Forgery	0	0	0	0
Destruction/Damage/Vandalism	3	1	0	3
Embezzlement	1	1	1	0
Extortion/Blackmail	0	0	0	0
Fraud - False Pretenses	1	1	0	1
Fraud - Credit Card/ATM	2	1	1	0
Fraud - Impersonation	0	0	0	0
Fraud - Welfare	0	0	0	0
Fraud - Wire	0	0	0	0
Motor Vehicle Theft	2	0	0	0
Robbery	0	0	0	0
Stolen Property Offenses	0	0	0	0
Theft - Pocket-picking	0	0	0	0
Theft - Purse Snatching	0	0	0	0
Theft - Shoplifting	1	0	0	0
Theft From Building	2	1	1	1
Theft From Coin Machine	1	1	0	0
Theft From Motor Vehicle	1	0	0	0
Theft of Motor Vehicle Parts	2	0	0	0
Theft - All Other Larceny	4	0	0	0
Crimes Against Society				
Drug/Narcotic Violations	9	9	9	0
Drug/Narcotic Equipment Violations	6	6	3	0
Gambling - Betting/Wagering	0	0	0	0
Gambling - Operating/Promoting	0	0	0	0
Gambling - Equipment Violations	0	0	0	0
Gambling - Sports Tampering	0	0	0	0
Pornography/Obscene Material	1	1	1	0
Prostitution	0	0	0	0
Prostitution Assisting/Promoting	0	0	0	0
Weapon Law Violations	5	5	4	1
Total Group A Offenses	64	42	35	13



Milan Police Department - 2008

2007 Population Estimate	7,858
Offense Overview	
Offense Total	828
Number Cleared	320
Percent Cleared	38.65 %
Group A Crimes per 100,000 population	10,537.0
Arrest Overview	
Total Arrests	967
Adult Arrests	908
Juvenile Arrests	59
Unknown Age	0
Arrests per 100,000 population	12,305.9
Average number offenses/incident	1.14

Domestic Violence Victims		
Offense	Reported	Cleared
Murder	0	0
Aggravated Assault	20	20
Simple Assault	54	45
Intimidation	4	2
Stalking	0	0
Forcible Rape	1	1
Forcible Sodomy	0	0
Sexual Assault W/Object	0	0
Forcible Fondling	0	0
Incest	0	0
Statutory Rape	0	0
Kidnaping/Abduction	2	2
Total	81	70

TIBRS Group B Arrests		
Offense	Adult	Juvenile
Bad Checks	246	0
Curfew/Vagrancy	0	3
Disorderly Conduct	6	4
DUI	36	1
Drunkenness	33	0
Family-Non Violent	2	0
Liquor Law Violations	18	7
Peeping Tom	0	0
Runaway	0	5
Trespass	14	0
All Other Offenses	333	11
Total Group B	688	31

	Offenses		Arrests	
TIBRS Group A Offenses	Reported	Cleared	Adult	Juvenile
Crimes Against Persons				
Murder	0	0	0	0
Negligent Manslaughter	0	0	0	0
Kidnaping/Abduction	4	4	1	0
Forcible Rape	4	3	3	0
Forcible Sodomy	0	0	0	0
Sexual Assault W/Object	0	0	0	0
Forcible Fondling	2	0	0	0
Incest	0	0	0	0
Statutory Rape	0	0	0	0
Aggravated Assault	44	34	30	3
Simple Assault	120	70	46	8
Intimidation	56	13	9	0
Stalking	1	1	1	0
Crimes Against Property				
Arson	1	0	0	0
Bribery	0	0	0	0
Burglary	86	10	7	1
Counterfeiting/Forgery	30	8	8	0
Destruction/Damage/Vandalism	98	15	7	1
Embezzlement	6	4	4	0
Extortion/Blackmail	0	0	0	0
Fraud - False Pretenses	34	10	1	0
Fraud - Credit Card/ATM	9	5	2	0
Fraud - Impersonation	3	3	3	0
Fraud - Welfare		0	0	0
Fraud - Wire	0	0	0	0
Motor Vehicle Theft	14	6	3	2
Robbery	2	1	1	0
Stolen Property Offenses	0	0	0	0
Theft - Pocket-picking	0	0	0	0
Theft - Purse Snatching	0	0	0	0
Theft - Shoplifting	23	14	11	2
Theft From Building	47	10	9	0
Theft From Coin Machine	0	0	0	0
Theft From Motor Vehicle	34	7	5	0
Theft of Motor Vehicle Parts	14	1	0	0
Theft - All Other Larceny	98	13	7	4
Crimes Against Society				
Drug/Narcotic Violations	55	49	50	6
Drug/Narcotic Equipment Violations	34	32	8	1
Gambling - Betting/Wagering	0	0	0	0
Gambling - Operating/Promoting		0	0	0
Gambling - Equipment Violations	0	0	0	0
Gambling - Sports Tampering	0	0	0	0
Pornography/Obscene Material	0	0	0	0
Prostitution	0	0	0	0
Prostitution Assisting/Promoting	0	0	0	0
Weapon Law Violations	9	7	4	0
Total Group A Offenses	828	320	220	28



Millersville Police Department - 2008

2007 Population Estimate	6,244
Offense Overview	
Offense Total	340
Number Cleared	157
Percent Cleared	46.18 %
Group A Crimes per 100,000 population	5,445.2
Arrest Overview	
Total Arrests	242
Adult Arrests	173
Juvenile Arrests	69
Unknown Age	0
Arrests per 100,000 population	3,875.7
Average number offenses/incident	1.15

Domestic Violence Victims		
Offense	Reported	Cleared
Murder	0	0
Aggravated Assault	3	2
Simple Assault	40	23
Intimidation	3	0
Stalking	0	0
Forcible Rape	0	0
Forcible Sodomy	0	0
Sexual Assault W/Object	0	0
Forcible Fondling	0	0
Incest	0	0
Statutory Rape	0	0
Kidnaping/Abduction	0	0
Total	46	25

TIBRS Group B Arrests		
Offense	Adult	Juvenile
Bad Checks	0	0
Curfew/Vagrancy	0	2
Disorderly Conduct	4	0
DUI	12	1
Drunkenness	6	0
Family-Non Violent	4	1
Liquor Law Violations	13	2
Peeping Tom	0	0
Runaway	0	6
Trespass	25	12
All Other Offenses	5	1
Total Group B	69	25

	Offenses		Arrests	
TIBRS Group A Offenses	Reported	Cleared	Adult	Juvenile
Crimes Against Persons				
Murder	0	0	0	0
Negligent Manslaughter	0	0	0	0
Kidnaping/Abduction	0	0	0	0
Forcible Rape	0	0	0	0
Forcible Sodomy	0	0	0	0
Sexual Assault W/Object	0	0	0	0
Forcible Fondling	0	0	0	0
Incest	0	0	0	0
Statutory Rape	0	0	0	0
Aggravated Assault	12	9	5	0
Simple Assault	61	38	19	1
Intimidation	6	2	1	0
Stalking	0	0	0	0
Crimes Against Property				
Arson	2	0	0	0
Bribery	0	0	0	0
Burglary	37	8	7	1
Counterfeiting/Forgery	1	1	2	0
Destruction/Damage/Vandalism	43	18	2	32
Embezzlement	2	10	1	0
Extortion/Blackmail	0		•	0
Fraud - False Pretenses	7	0	0	
Fraud - Faise Pretenses Fraud - Credit Card/ATM		1	1	0
	4	3	0	0
Fraud - Impersonation Fraud - Welfare	5	0	3 0	0
	0	_		0
Fraud - Wire	1	0	0	0
Motor Vehicle Theft	8	3	2	2
Robbery	3	0	0	0
Stolen Property Offenses	1	1	1	0
Theft - Pocket-picking	0	0	0	0
Theft - Purse Snatching	0	0	0	0
Theft - Shoplifting	2	2	1	1
Theft From Building	19	12	10	1
Theft From Coin Machine	1	1	0	4
Theft From Motor Vehicle	14	1	0	2
Theft of Motor Vehicle Parts	22	1	1	0
Theft - All Other Larceny	16	4	3	0
Crimes Against Society				
Drug/Narcotic Violations	50	31	39	0
Drug/Narcotic Equipment Violations	21	16	3	0
Gambling - Betting/Wagering	0	0	0	0
Gambling - Operating/Promoting	0	0	0	0
Gambling - Equipment Violations	0	0	0	0
Gambling - Sports Tampering	0	0	0	0
Pornography/Obscene Material	0	0	0	0
Prostitution	0	0	0	0
Prostitution Assisting/Promoting	0	0	0	0
Weapon Law Violations	2	2	3	0
Total Group A Offenses	340	157	104	44



Millington Police Department - 2008

2007 Population Estimate	10,298
Offense Overview	
Offense Total	1,745
Number Cleared	738
Percent Cleared	42.29 %
Group A Crimes per 100,000 population	16,945.0
Arrest Overview	
Total Arrests	1,644
Adult Arrests	1,487
Juvenile Arrests	157
Unknown Age	0
Arrests per 100,000 population	15,964.3
Average number offenses/incident	1.12
D 0.30.1	

Domestic Violence Victims		
Offense	Reported	Cleared
Murder	1	1
Aggravated Assault	26	22
Simple Assault	151	115
Intimidation	42	10
Stalking	4	3
Forcible Rape	1	1
Forcible Sodomy	0	0
Sexual Assault W/Object	0	0
Forcible Fondling	2	0
Incest	0	0
Statutory Rape	0	0
Kidnaping/Abduction	2	2
Total	229	154

TIBRS Group B Arrests		
Offense	Adult	Juvenile
Bad Checks	1	0
Curfew/Vagrancy	0	6
Disorderly Conduct	25	6
DUI	153	1
Drunkenness	159	9
Family-Non Violent	4	0
Liquor Law Violations	1	0
Peeping Tom	1	0
Runaway	0	2
Trespass	24	6
All Other Offenses	474	4
Total Group B	842	34

	Offenses		Arrests	
TIBRS Group A Offenses	Reported	Cleared	Adult	Juvenile
Crimes Against Persons				
Murder	1	1	1	0
Negligent Manslaughter	0	0	0	0
Kidnaping/Abduction	4	2	2	0
Forcible Rape	7	2	2	0
Forcible Sodomy	2	1	0	1
Sexual Assault W/Object	0	0	0	0
Forcible Fondling	7	0	0	0
Incest	0	0	0	0
Statutory Rape	1	0	0	0
Aggravated Assault	80	49	38	2
Simple Assault	244	155	127	25
Intimidation	100	22	14	0
Stalking	9	3	3	0
Crimes Against Property				
Arson	1	0	0	0
Bribery	0	0	0	0
Burglary	88	11	11	4
Counterfeiting/Forgery	85	47	52	0
Destruction/Damage/Vandalism	159	19	13	3
Embezzlement	14	4	5	0
Extortion/Blackmail	1	0	0	0
Fraud - False Pretenses	69	21	15	0
Fraud - Credit Card/ATM	17	3	2	1
Fraud - Impersonation	17	5	5	0
Fraud - Welfare	0	0	0	0
Fraud - Wire	2	0	0	0
Motor Vehicle Theft	35	2	1	3
Robbery	18	6	8	0
Stolen Property Offenses	12	9	7	0
Theft - Pocket-picking	3	0	1	2
Theft - Purse Snatching	0	0	0	0
Theft - Shoplifting	174	135	148	45
Theft From Building	68	10	140	0
Theft From Coin Machine	7	0	0	0
Theft From Motor Vehicle	72	0	0	0
Theft of Motor Vehicle Parts	41	1	1	0
Theft - All Other Larceny	105	8	12	0
Crimes Against Society	103	O	12	0
Drug/Narcotic Violations	233	159	141	35
Drug/Narcotic Equipment Violations	57	53	17	2
Gambling - Betting/Wagering		0	0	0
Gambling - Operating/Promoting	0	0	0	0
Gambling - Operating/Promoting Gambling - Equipment Violations	0	0	0	0
_ · · · ·		0	0	0
Gambling - Sports Tampering	0		_	
Pornography/Obscene Material Prostitution	0	0	0	0
Prostitution Assisting/Promoting Weapon Law Violations	1 10	0 10	9	0
	1,745	738	6 45	123
Total Group A Offenses	1,/45	738	645	123



Minor Hill Police Department - 2008

2007 Population Estimate	448
Offense Overview	
Offense Total	28
Number Cleared	17
Percent Cleared	60.71 %
Group A Crimes per 100,000 population	6,250.0
Arrest Overview	
Total Arrests	18
Adult Arrests	13
Juvenile Arrests	5
Unknown Age	0
Arrests per 100,000 population	4,017.9
Average number offenses/incident	1.00

Domestic Violence Victims		
Offense	Reported	Cleared
Murder	0	0
Aggravated Assault	2	2
Simple Assault	3	1
Intimidation	0	0
Stalking	0	0
Forcible Rape	0	0
Forcible Sodomy	0	0
Sexual Assault W/Object	0	0
Forcible Fondling	0	0
Incest	0	0
Statutory Rape	0	0
Kidnaping/Abduction	0	0
Total	5	3

TIBRS Group B Arrests		
Offense	Adult	Juvenile
Bad Checks	0	0
Curfew/Vagrancy	0	0
Disorderly Conduct	0	0
DUI	2	0
Drunkenness	0	0
Family-Non Violent	0	0
Liquor Law Violations	0	0
Peeping Tom	0	0
Runaway	0	0
Trespass	0	0
All Other Offenses	3	0
Total Group B	5	0

	Offenses		Arrests	
TIBRS Group A Offenses	Reported	Cleared	Adult	Juvenile
Crimes Against Persons				
Murder	0	0	0	0
Negligent Manslaughter	0	0	0	0
Kidnaping/Abduction	0	0	0	0
Forcible Rape	0	0	0	0
Forcible Sodomy	0	0	0	0
Sexual Assault W/Object	0	0	0	0
Forcible Fondling	0	0	0	0
Incest	0	0	0	0
Statutory Rape	0	0	0	0
Aggravated Assault	2	2	1	0
Simple Assault	5	2	2	0
Intimidation		0	0	0
Stalking	0	0	0	0
Crimes Against Property		O	O	0
Arson	0	0	0	0
			-	0
Bribery	0	0	0	0
Burglary	2	2	1	0
Counterfeiting/Forgery	2	2	1	1
Destruction/Damage/Vandalism	3	1	0	0
Embezzlement	0	0	0	0
Extortion/Blackmail	0	0	0	0
Fraud - False Pretenses	0	0	0	0
Fraud - Credit Card/ATM	0	0	0	0
Fraud - Impersonation	0	0	0	0
Fraud - Welfare	0	0	0	0
Fraud - Wire	0	0	0	0
Motor Vehicle Theft	1	1	1	0
Robbery	0	0	0	0
Stolen Property Offenses	0	0	0	0
Theft - Pocket-picking	0	0	0	0
Theft - Purse Snatching	0	0	0	0
Theft - Shoplifting	0	0	0	0
Theft From Building	0	0	0	0
Theft From Coin Machine	0	0	0	0
Theft From Motor Vehicle	1	0	0	0
Theft of Motor Vehicle Parts	1	1	1	0
Theft - All Other Larceny	8	4	1	2
Crimes Against Society				
Drug/Narcotic Violations	1	1	0	1
Drug/Narcotic Equipment Violations	1	1	0	1
Gambling - Betting/Wagering	0	0	0	0
Gambling - Operating/Promoting	0	0	0	0
Gambling - Equipment Violations	0	0	0	0
Gambling - Sports Tampering	0	0	0	0
Pornography/Obscene Material	0	0	0	0
Prostitution	0	0	0	0
Prostitution Assisting/Promoting	0	0	0	0
Weapon Law Violations	0	0	0	0
Total Group A Offenses	28	17	8	5
	_~	• •	·	ľ



Monteagle Police Department - 2008

2007 Population Estimate	1,206
Offense Overview	
Offense Total	45
Number Cleared	15
Percent Cleared	33.33 %
Group A Crimes per 100,000 population	3,731.3
Arrest Overview	
Total Arrests	30
Adult Arrests	30
Juvenile Arrests	0
Unknown Age	0
Arrests per 100,000 population	2,487.6
Average number offenses/incident	1.13

Domestic Violence Victims		
Offense	Reported	Cleared
Murder	0	0
Aggravated Assault	1	1
Simple Assault	3	2
Intimidation	0	0
Stalking	0	0
Forcible Rape	0	0
Forcible Sodomy	0	0
Sexual Assault W/Object	0	0
Forcible Fondling	0	0
Incest	0	0
Statutory Rape	1	1
Kidnaping/Abduction	0	0
Total	5	4

TIBRS Group B Arrests		
Offense	Adult	Juvenile
Bad Checks	0	0
Curfew/Vagrancy	0	0
Disorderly Conduct	1	0
DUI	9	0
Drunkenness	6	0
Family-Non Violent	0	0
Liquor Law Violations	0	0
Peeping Tom	0	0
Runaway	0	0
Trespass	0	0
All Other Offenses	0	О
Total Group B	16	0

	Offenses		Arrests	
TIBRS Group A Offenses	Reported	Cleared	Adult	Juvenile
Crimes Against Persons				
Murder	0	0	0	0
Negligent Manslaughter	0	0	0	0
Kidnaping/Abduction	0	0	0	o
Forcible Rape	0	0	0	o
Forcible Sodomy	0	0	0	o
Sexual Assault W/Object	0	0	0	O
Forcible Fondling	1	1	1	C
Incest	0	0	0	c
Statutory Rape	1	1	1	c
Aggravated Assault	6	2	2	C
Simple Assault	7	4	4	C
Intimidation	0	0	0	o
Stalking	0	0	0	o c
Crimes Against Property				
Arson	0	0	0	C
Bribery	0	0	0	0
Burglary	3	0	1	0
Counterfeiting/Forgery		0	0	
Destruction/Damage/Vandalism	4	0	0	
Embezzlement	0	0	0	
Extortion/Blackmail		0	0	
Fraud - False Pretenses		0	0	
Fraud - Credit Card/ATM		0	0	
Fraud - Impersonation		0	0	
Fraud - Welfare		0	0	
Fraud - Wire		0	0	
Motor Vehicle Theft	4	0	0	
Robbery	3	0	0	
Stolen Property Offenses		1	1	
Theft - Pocket-picking		0	0	
Theft - Purse Snatching		0	0	
Theft - Shoplifting		1	1	
Theft From Building	4	0	0	
Theft From Coin Machine	0	0	0	
Theft From Motor Vehicle	5	0	0	
Theft of Motor Vehicle Parts	0	0	0	
Theft - All Other Larceny		0	0	
Crimes Against Society	U	U	U	C
Drug/Narcotic Violations	1	1	1	C
ľ				
Drug/Narcotic Equipment Violations	0	0	0	
Gambling - Betting/Wagering			0	
Gambling - Operating/Promoting	0	0	0	0
Gambling - Equipment Violations	0	0	0	
Gambling - Sports Tampering	0	0	0	
Pornography/Obscene Material	0	0	0	
Prostitution	0	0	0	
Prostitution Assisting/Promoting	0	0	0	
Weapon Law Violations	4	4	2	C
Total Group A Offenses	45	15	14	C



No data for 02, 03 or 07/08. Please check Crime in Tennessee 2008 www.tncrimeonline.com for updated data.

Monterey Police Department - 2008

2007 Population Estimate	2,903
Offense Overview	
Offense Total	180
Number Cleared	20
Percent Cleared	11.11 %
Group A Crimes per 100,000 population	6,200.5
Arrest Overview	
Total Arrests	118
Adult Arrests	114
Juvenile Arrests	4
Unknown Age	0
Arrests per 100,000 population	4,064.8
Average number offenses/incident	1.03

Domestic Violence Victims		
Offense	Reported	Cleared
Murder	0	0
Aggravated Assault	1	0
Simple Assault	12	2
Intimidation	6	0
Stalking	0	0
Forcible Rape	0	0
Forcible Sodomy	0	0
Sexual Assault W/Object	0	0
Forcible Fondling	0	0
Incest	0	0
Statutory Rape	0	0
Kidnaping/Abduction	0	0
Total	19	2

TIBRS Group B Arrests		
Offense	Adult	Juvenile
Bad Checks	0	0
Curfew/Vagrancy	0	0
Disorderly Conduct	4	0
DUI	12	0
Drunkenness	19	0
Family-Non Violent	1	0
Liquor Law Violations	1	0
Peeping Tom	0	0
Runaway	0	1
Trespass	0	1
All Other Offenses	59	1
Total Group B	96	3

	Offer	nses	Arre	ests
TIBRS Group A Offenses	Reported	Cleared	Adult	Juvenile
Crimes Against Persons				
Murder	0	0	0	0
Negligent Manslaughter	0	0	0	0
Kidnaping/Abduction	0	0	0	0
Forcible Rape	1	0	0	0
Forcible Sodomy	0	0	0	0
Sexual Assault W/Object	0	0	0	0
Forcible Fondling	1	0	0	0
Incest	0	0	0	0
Statutory Rape	0	0	0	0
Aggravated Assault	2	0	0	0
Simple Assault	17	2	2	0
Intimidation	8	0	0	0
Stalking	0	0	0	0
Crimes Against Property				
Arson	0	0	0	0
Bribery	0	0	0	0
Burglary	3	1	1	0
Counterfeiting/Forgery	3	0	0	0
Destruction/Damage/Vandalism	33	2	1	1
Embezzlement	1	0	0	0
Extortion/Blackmail	0	0	0	0
Fraud - False Pretenses	3	0	0	0
Fraud - Credit Card/ATM	3	0	0	0
Fraud - Impersonation	7	2	2	0
Fraud - Welfare	0	0	0	0
Fraud - Wire		0	0	0
Motor Vehicle Theft	2	0	0	0
Robbery	0	0	0	0
Stolen Property Offenses		0	0	0
Theft - Pocket-picking		0	0	0
Theft - Purse Snatching		0	0	0
Theft - Shoplifting	5	0	0	0
Theft From Building	10	0	0	0
Theft From Coin Machine	0	0	0	0
Theft From Motor Vehicle	9	0	0	0
Theft of Motor Vehicle Parts	2	0	0	0
Theft - All Other Larceny	35	1	1	0
Crimes Against Society				J
Drug/Narcotic Violations	24	9	9	0
Drug/Narcotic Equipment Violations	6	2	1	0
Gambling - Betting/Wagering	0	0	0	0
Gambling - Detaing/Wagering Gambling - Operating/Promoting	0	0	0	0
Gambling - Equipment Violations	0	0	0	0
Gambling - Sports Tampering		0	0	0
Pornography/Obscene Material	0	0	0	
Prostitution	0	0	0	0
Prostitution Assisting/Promoting	0	0	0	0
Weapon Law Violations	3	1	1	0
	180	20	18	1
Total Group A Offenses	180	20	18	1



No data for 02/08. Please check www.tncrimeonline.com for updated data.

Morristown Police Department - 2008

2007 Population Estimate	27,432
Offense Overview	
Offense Total	4,734
Number Cleared	2,320
Percent Cleared	49.01 %
Group A Crimes per 100,000 population	17,257.2
Arrest Overview	
Total Arrests	2,422
Adult Arrests	2,244
Juvenile Arrests	178
Unknown Age	0
Arrests per 100,000 population	8,829.1
Average number offenses/incident	1.10

Domestic Violence Victims		
Offense	Reported	Cleared
Murder	0	0
Aggravated Assault	51	24
Simple Assault	322	135
Intimidation	8	3
Stalking	3	1
Forcible Rape	6	0
Forcible Sodomy	2	0
Sexual Assault W/Object	0	0
Forcible Fondling	6	3
Incest	0	0
Statutory Rape	5	3
Kidnaping/Abduction	1	1
Total	404	170

TIBRS Group B Arrests		
Offense	Adult	Juvenile
Bad Checks	0	0
Curfew/Vagrancy	0	0
Disorderly Conduct	43	31
DUI	283	1
Drunkenness	454	2
Family-Non Violent	0	0
Liquor Law Violations	51	10
Peeping Tom	0	0
Runaway	0	4
Trespass	30	3
All Other Offenses	37	3
Total Group B	898	54

	Offer	nses	Arrests	
TIBRS Group A Offenses	Reported	Cleared	Adult	Juvenile
Crimes Against Persons				
Murder	0	0	0	0
Negligent Manslaughter	0	0	0	0
Kidnaping/Abduction	3	2	0	0
Forcible Rape	20	5	1	0
Forcible Sodomy	3	0	0	0
Sexual Assault W/Object	0	0	0	0
Forcible Fondling	20	6	3	2
Incest	0	0	0	0
Statutory Rape	7	5	5	0
Aggravated Assault	166	96	63	7
Simple Assault	553	222	101	14
Intimidation	32	12	2	3
Stalking	11	3	3	0
Crimes Against Property		Ü	Ü	Ü
Arson	13	2	2	0
Bribery	0	0	0	0
Burglary	202	53	32	8
Counterfeiting/Forgery	261	122	51	1
1	411	103	18	11
Destruction/Damage/Vandalism Embezzlement	99	78	17	1
Extortion/Blackmail	0	0	0	0
Fraud - False Pretenses	353	193	29	
Fraud - Paise Freienses	186	157	29	0
	35	7	4	0
Fraud - Impersonation Fraud - Welfare	0	0	0	0
Fraud - Wire				0
Motor Vehicle Theft	0	0 58	0	0
Robbery	114 52	28	18	4
l '	52		30	2
Stolen Property Offenses		1	1	0
Theft - Pocket-picking	0	0	0	0
Theft - Purse Snatching	515	ŭ	ŭ	0
Theft - Shoplifting	515	433	446	38
Theft From Building	560	176	69	3
Theft From Coin Machine	17	1	3	0
Theft From Motor Vehicle	183	31	13	10
Theft of Motor Vehicle Parts	195	20	20	3
Theft - All Other Larceny	301	89	52	0
Crimes Against Society				
Drug/Narcotic Violations	318	316	310	11
Drug/Narcotic Equipment Violations	80	78	9	3
Gambling - Betting/Wagering	0	0	0	0
Gambling - Operating/Promoting	0	0	0	0
Gambling - Equipment Violations	0	0	0	0
Gambling - Sports Tampering	0	0	0	0
Pornography/Obscene Material	3	3	3	0
Prostitution	1	1	4	0
Prostitution Assisting/Promoting	0	0	0	0
Weapon Law Violations	19	19	13	3
Total Group A Offenses	4,734	2,320	1,346	124



Moscow Police Department - 2008

2007 Population Estimate	556
Offense Overview	
Offense Total	73
Number Cleared	34
Percent Cleared	46.58 %
Group A Crimes per 100,000 population	13,129.5
Arrest Overview	
Total Arrests	65
Adult Arrests	64
Juvenile Arrests	1
Unknown Age	0
Arrests per 100,000 population	11,690.6
Average number offenses/incident	1.24

Domestic Violence Victims		
Offense	Reported	Cleared
Murder	0	0
Aggravated Assault	1	1
Simple Assault	5	4
Intimidation	5	2
Stalking	0	0
Forcible Rape	0	0
Forcible Sodomy	0	0
Sexual Assault W/Object	0	0
Forcible Fondling	0	0
Incest	0	0
Statutory Rape	0	0
Kidnaping/Abduction	0	0
Total	11	7

TIBRS Group B Arrests		
Offense	Adult	Juvenile
Bad Checks	0	0
Curfew/Vagrancy	0	0
Disorderly Conduct	1	0
DUI	12	0
Drunkenness	4	0
Family-Non Violent	0	0
Liquor Law Violations	4	0
Peeping Tom	0	0
Runaway	0	0
Trespass	0	0
All Other Offenses	18	0
Total Group B	39	0

	Offenses		Arrests	
TIBRS Group A Offenses	Reported	Cleared	Adult	Juvenile
Crimes Against Persons				
Murder	0	0	0	(
Negligent Manslaughter	0	0	0	(
Kidnaping/Abduction	0	0	0	
Forcible Rape	0	0	0	
Forcible Sodomy	0	0	0	
Sexual Assault W/Object	0	0	0	
Forcible Fondling	0	0	0	
Incest		0	0	
Statutory Rape		0	0	
Aggravated Assault	3	3	2	
Simple Assault	7	4	4	
Intimidation	5	2	1	
Stalking		0	0	
Crimes Against Property	U	O	O	
	0	0	0	
Arson	0	0	0	
Bribery	0	0	0	'
Burglary	8	0	0	
Counterfeiting/Forgery	2	1	1	
Destruction/Damage/Vandalism	7	0	0	
Embezzlement	1	0	0	
Extortion/Blackmail	0	0	0	
Fraud - False Pretenses	3	0	0	
Fraud - Credit Card/ATM	0	0	0	
Fraud - Impersonation	2	1	0	
Fraud - Welfare	0	0	0	
Fraud - Wire	0	0	0	
Motor Vehicle Theft	2	0	0	
Robbery	0	0	0	
Stolen Property Offenses	0	0	0	
Theft - Pocket-picking	0	0	0	
Theft - Purse Snatching	0	0	0	
Theft - Shoplifting	4	3	3	
Theft From Building	2	0	0	
Theft From Coin Machine	0	0	0	
Theft From Motor Vehicle	3	0	0	
Theft of Motor Vehicle Parts	3	0	0	
Theft - All Other Larceny	2	1	2	
Crimes Against Society				
Drug/Narcotic Violations	9	9	9	
Drug/Narcotic Equipment Violations	6	6	0	
Gambling - Betting/Wagering	0	0	0	
Gambling - Operating/Promoting	0	0	0	
Gambling - Equipment Violations	0	0	0	
Gambling - Sports Tampering	0	0	0	
Pornography/Obscene Material	0	0	0	
Prostitution		0	0	
Prostitution Assisting/Promoting		0	0	
Weapon Law Violations	4	4	3	
Total Group A Offenses	73	34	25	



Mount Carmel Police Department - 2008

2007 Population Estimate	5,401
Offense Overview	
Offense Total	227
Number Cleared	130
Percent Cleared	57.27 %
Group A Crimes per 100,000 population	4,202.9
Arrest Overview	
Total Arrests	156
Adult Arrests	148
Juvenile Arrests	8
Unknown Age	0
Arrests per 100,000 population	2,888.4
Average number offenses/incident	1.18

Domestic Violence Victims		
Offense	Reported	Cleared
Murder	0	0
Aggravated Assault	3	3
Simple Assault	25	25
Intimidation	1	0
Stalking	0	0
Forcible Rape	0	0
Forcible Sodomy	0	0
Sexual Assault W/Object	0	0
Forcible Fondling	0	0
Incest	0	0
Statutory Rape	0	0
Kidnaping/Abduction	0	0
Total	29	28

TIBRS Group B Arrests		
Offense	Adult	Juvenile
Bad Checks	0	0
Curfew/Vagrancy	0	0
Disorderly Conduct	1	0
DUI	30	0
Drunkenness	11	0
Family-Non Violent	0	0
Liquor Law Violations	12	5
Peeping Tom	0	0
Runaway	0	0
Trespass	2	0
All Other Offenses	1	0
Total Group B	57	5

	Offer	nses	Arre	ests
TIBRS Group A Offenses	Reported	Cleared	Adult	Juvenile
Crimes Against Persons				
Murder	0	0	0	0
Negligent Manslaughter	0	0	0	0
Kidnaping/Abduction	0	0	0	0
Forcible Rape	0	0	0	0
Forcible Sodomy	0	0	0	0
Sexual Assault W/Object	0	0	0	0
Forcible Fondling	0	0	0	0
Incest	0	0	0	0
Statutory Rape	0	0	0	0
Aggravated Assault	7	5	4	0
Simple Assault	26	26	21	2
Intimidation	7	1	0	0
Stalking	0	0	0	0
Crimes Against Property				
Arson	0	0	0	0
Bribery	0	0	0	0
Burglary	8	2	1	0
Counterfeiting/Forgery	6	5	5	0
Destruction/Damage/Vandalism	27	3	2	0
Embezzlement	0	0	0	0
Extortion/Blackmail	0	0	0	0
Fraud - False Pretenses	8	4	0	0
Fraud - Credit Card/ATM	6	2	2	0
Fraud - Impersonation	4	4	3	0
Fraud - Welfare	0	0	0	0
Fraud - Wire	2	0	0	0
Motor Vehicle Theft	1	0	0	0
Robbery	0	0	0	0
Stolen Property Offenses	0	0	0	0
Theft - Pocket-picking	1	0	0	0
Theft - Purse Snatching		0	0	0
Theft - Shoplifting	1	0	0	0
Theft From Building	25	5	5	0
Theft From Coin Machine	0	0	0	0
Theft From Motor Vehicle	12	3	1	0
Theft of Motor Vehicle Parts	8	0	0	0
Theft - All Other Larceny	15	7	3	0
Crimes Against Society	.0	-		J
Drug/Narcotic Violations	36	36	34	1
Drug/Narcotic Equipment Violations	20	20	6	0
Gambling - Betting/Wagering	0	0	0	0
Gambling - Operating/Promoting	0	0	0	0
Gambling - Operating/Promoting Gambling - Equipment Violations	0	0	0	0
Gambling - Sports Tampering	0	0	0	0
Pornography/Obscene Material	0	0	0	0
Prostitution	0	0	0	0
Prostitution Assisting/Promoting	0	0	0	0
Weapon Law Violations	7	7	4	0
Total Group A Offenses	227	130	91	3
Total Group A Offenses	221	130	91	ı ³



Mount Juliet Police Department - 2008

1,337
652
3.77 %
,603.1
787
651
136
2
,886.8
1.16

Domestic Violence Victims		
Offense	Reported	Cleared
Murder	0	0
Aggravated Assault	18	17
Simple Assault	93	82
Intimidation	15	7
Stalking	1	0
Forcible Rape	1	1
Forcible Sodomy	0	0
Sexual Assault W/Object	5	2
Forcible Fondling	0	0
Incest	0	0
Statutory Rape	0	0
Kidnaping/Abduction	0	0
Total	133	109

TIBRS Group B Arrests		
Offense	Adult	Juvenile
Bad Checks	0	0
Curfew/Vagrancy	0	3
Disorderly Conduct	13	3
DUI	93	0
Drunkenness	51	3
Family-Non Violent	0	0
Liquor Law Violations	34	4
Peeping Tom	1	0
Runaway	0	2
Trespass	5	8
All Other Offenses	77	24
Total Group B	274	47

Reported Cleared Adult Juveni	
Murder 0 0 0 Negligent Manslaughter 0 0 1 Kidnaping/Abduction 1 1 2 Forcible Rape 2 1 0 Forcible Rape 2 1 0 Forcible Sodomy 1 0 0 Sexual Assault W/Object 8 2 2 Forcible Fondling 1 1 0 Incest 0 0 0 Statutory Rape 2 1 1 Aggravated Assault 50 40 17 Simple Assault 171 130 58 Intimidation 56 25 4 Stalking 3 2 1 Crimes Against Property 7 0 0 Arson 4 2 5 Bribery 1 1 1 Burglary 92 11 4 Counterfeiting/Forgery 7 0 <t< th=""><th></th></t<>	
Negligent Manslaughter 0 0 1 Kidnaping/Abduction 1 1 2 Forcible Rape 2 1 0 Forcible Sodomy 1 0 0 Sexual Assault W/Object 8 2 2 Forcible Fondling 1 1 0 Incest 0 0 0 Statutory Rape 2 1 1 Aggravated Assault 50 40 17 Simple Assault 171 130 58 Intimidation 56 25 4 Stalking 3 2 1 Crimes Against Property 7 0 0 Arson 4 2 5 Bribery 1 1 1 Burglary 92 11 4 Counterfeiting/Forgery 7 0 0 Destruction/Damage/Vandalism 142 32 10 Embezzlement 4	
Kidnaping/Abduction 1 1 2 Forcible Rape 2 1 0 Forcible Sodomy 1 0 0 Sexual Assault W/Object 8 2 2 Forcible Fondling 1 1 0 Incest 0 0 0 Statutory Rape 2 1 1 Aggravated Assault 50 40 17 Simple Assault 171 130 58 Intimidation 56 25 4 Stalking 3 2 1 Crimes Against Property Arson 4 2 5 Bribery 1 1 1 Burglary 92 11 4 Counterfeiting/Forgery 7 0 0 Destruction/Damage/Vandalism 142 32 10 Embezzlement 4 3 1 Extortion/Blackmail 0 0 0 Fraud - False Pretenses 25 6 7 Fraud - Impersonation </td <td></td>	
Forcible Rape	
Forcible Sodomy	
Sexual Assault W/Object 8 2 2 Forcible Fondling 1 1 0 Incest 0 0 0 Statutory Rape 2 1 1 Aggravated Assault 50 40 17 Simple Assault 171 130 58 Intimidation 56 25 4 Stalking 3 2 1 Crimes Against Property 7 0 0 Arson 4 2 5 Bribery 1 1 1 Bribery 1 1 1 Burglary 92 11 4 Counterfeiting/Forgery 7 0 0 Destruction/Damage/Vandalism 142 32 10 Embezzlement 4 3 1 Extortion/Blackmail 0 0 0 Fraud - False Pretenses 25 6 7 Fraud - Credit Card/ATM 29	0 0 0 3 8 0 0
Forcible Fondling	0 0 3 8 0 0
Incest	0 0 3 8 0 0
Statutory Rape 2 1 1 Aggravated Assault 50 40 17 Simple Assault 171 130 58 Intimidation 56 25 4 Stalking 3 2 1 Crimes Against Property 7 0 1 Arson 4 2 5 Bribery 1 1 1 Burglary 92 11 4 Counterfeiting/Forgery 7 0 0 Destruction/Damage/Vandalism 142 32 10 Embezzlement 4 3 1 Extortion/Blackmail 0 0 0 Fraud - False Pretenses 25 6 7 Fraud - Credit Card/ATM 29 3 0 Fraud - Impersonation 12 9 9 Fraud - Welfare 0 0 0 Fraud - Wire 0 0 0 Motor Vehicle Theft 25 9 2	0 3 8 0 0
Aggravated Assault 50 40 17 Simple Assault 171 130 58 Intimidation 56 25 4 Stalking 3 2 1 Crimes Against Property Arson 4 2 5 Bribery 1 1 1 Burglary 92 11 4 Counterfeiting/Forgery 7 0 0 Destruction/Damage/Vandalism 142 32 10 Embezzlement 4 3 1 Extortion/Blackmail 0 0 0 Fraud - False Pretenses 25 6 7 Fraud - Credit Card/ATM 29 3 0 Fraud - Impersonation 12 9 9 Fraud - Welfare 0 0 0 Fraud - Wire 0 0 0 Motor Vehicle Theft 25 9 2	3 8 0
Simple Assault 171 130 58 Intimidation 56 25 4 Stalking 3 2 1 Crimes Against Property Arson 4 2 5 Bribery 1 1 1 Burglary 92 11 4 Counterfeiting/Forgery 7 0 0 Destruction/Damage/Vandalism 142 32 10 Embezzlement 4 3 1 Extortion/Blackmail 0 0 0 Fraud - False Pretenses 25 6 7 Fraud - Credit Card/ATM 29 3 0 Fraud - Impersonation 12 9 9 Fraud - Welfare 0 0 0 Fraud - Wire 0 0 0 Motor Vehicle Theft 25 9 2	0
Intimidation	
Stalking 3 2 1 Crimes Against Property 4 2 5 Bribery 1 1 1 Burglary 92 11 4 Counterfeiting/Forgery 7 0 0 Destruction/Damage/Vandalism 142 32 10 Embezzlement 4 3 1 Extortion/Blackmail 0 0 0 Fraud - False Pretenses 25 6 7 Fraud - Credit Card/ATM 29 3 0 Fraud - Impersonation 12 9 9 Fraud - Welfare 0 0 0 Fraud - Wire 0 0 0 Motor Vehicle Theft 25 9 2	C
Crimes Against Property Arson 4 2 5 Bribery 1 1 1 Burglary 92 11 4 Counterfeiting/Forgery 7 0 0 Destruction/Damage/Vandalism 142 32 10 Embezzlement 4 3 1 Extortion/Blackmail 0 0 0 Fraud - False Pretenses 25 6 7 Fraud - Credit Card/ATM 29 3 0 Fraud - Impersonation 12 9 9 Fraud - Welfare 0 0 0 Fraud - Wire 0 0 0 Motor Vehicle Theft 25 9 2	C
Arson 4 2 5 Bribery 1 1 1 Burglary 92 11 4 Counterfeiting/Forgery 7 0 0 Destruction/Damage/Vandalism 142 32 10 Embezzlement 4 3 1 Extortion/Blackmail 0 0 0 Fraud - False Pretenses 25 6 7 Fraud - Credit Card/ATM 29 3 0 Fraud - Impersonation 12 9 9 Fraud - Welfare 0 0 0 Fraud - Wire 0 0 0 Motor Vehicle Theft 25 9 2	
Bribery 1 1 1 Burglary 92 11 4 Counterfeiting/Forgery 7 0 0 Destruction/Damage/Vandalism 142 32 10 Embezzlement 4 3 1 Extortion/Blackmail 0 0 0 Fraud - False Pretenses 25 6 7 Fraud - Credit Card/ATM 29 3 0 Fraud - Impersonation 12 9 9 Fraud - Welfare 0 0 0 Fraud - Wire 0 0 0 Motor Vehicle Theft 25 9 2	
Burglary 92 11 4 Counterfeiting/Forgery 7 0 0 Destruction/Damage/Vandalism 142 32 10 Embezzlement 4 3 1 Extortion/Blackmail 0 0 0 Fraud - False Pretenses 25 6 7 Fraud - Credit Card/ATM 29 3 0 Fraud - Impersonation 12 9 9 Fraud - Welfare 0 0 0 Fraud - Wire 0 0 0 Motor Vehicle Theft 25 9 2	
Counterfeiting/Forgery 7 0 0 Destruction/Damage/Vandalism 142 32 10 Embezzlement 4 3 1 Extortion/Blackmail 0 0 0 Fraud - False Pretenses 25 6 7 Fraud - Credit Card/ATM 29 3 0 Fraud - Impersonation 12 9 9 Fraud - Welfare 0 0 0 Fraud - Wire 0 0 0 Motor Vehicle Theft 25 9 2	C
Counterfeiting/Forgery 7 0 0 Destruction/Damage/Vandalism 142 32 10 Embezzlement 4 3 1 Extortion/Blackmail 0 0 0 Fraud - False Pretenses 25 6 7 Fraud - Credit Card/ATM 29 3 0 Fraud - Impersonation 12 9 9 Fraud - Welfare 0 0 0 Fraud - Wire 0 0 0 Motor Vehicle Theft 25 9 2	5
Destruction/Damage/Vandalism 142 32 10 Embezzlement 4 3 1 Extortion/Blackmail 0 0 0 Fraud - False Pretenses 25 6 7 Fraud - Credit Card/ATM 29 3 0 Fraud - Impersonation 12 9 9 Fraud - Welfare 0 0 0 Fraud - Wire 0 0 0 Motor Vehicle Theft 25 9 2	C
Embezzlement 4 3 1 Extortion/Blackmail 0 0 0 Fraud - False Pretenses 25 6 7 Fraud - Credit Card/ATM 29 3 0 Fraud - Impersonation 12 9 9 Fraud - Welfare 0 0 0 Fraud - Wire 0 0 0 Motor Vehicle Theft 25 9 2	ç
Extortion/Blackmail 0 0 0 Fraud - False Pretenses 25 6 7 Fraud - Credit Card/ATM 29 3 0 Fraud - Impersonation 12 9 9 Fraud - Welfare 0 0 0 Fraud - Wire 0 0 0 Motor Vehicle Theft 25 9 2	1
Fraud - Credit Card/ATM 29 3 0 Fraud - Impersonation 12 9 9 Fraud - Welfare 0 0 0 Fraud - Wire 0 0 0 Motor Vehicle Theft 25 9 2	C
Fraud - Impersonation 12 9 9 Fraud - Welfare 0 0 0 Fraud - Wire 0 0 0 Motor Vehicle Theft 25 9 2	C
Fraud - Welfare 0 0 0 Fraud - Wire 0 0 0 Motor Vehicle Theft 25 9 2	C
Fraud - Welfare 0 0 0 Fraud - Wire 0 0 0 Motor Vehicle Theft 25 9 2	C
Motor Vehicle Theft 25 9 2	C
1 1 1 1	C
Bohbon/	1
Robbery 5 0 0	C
Stolen Property Offenses 4 3 1	C
Theft - Pocket-picking 0 0 0	C
Theft - Purse Snatching 0 0 0	C
Theft - Shoplifting 112 76 50	31
Theft From Building 39 10 1	C
Theft From Coin Machine 1 0 0	C
Theft From Motor Vehicle 130 9 4	1
Theft of Motor Vehicle Parts 54 1 0	C
Theft - All Other Larceny 84 15 5	2
Crimes Against Society	
Drug/Narcotic Violations 168 160 143	24
Drug/Narcotic Equipment Violations 82 78 33	4
Gambling - Betting/Wagering 0 0	C
Gambling - Operating/Promoting 0 0 0	C
Gambling - Equipment Violations 0 0	C
Gambling - Sports Tampering 0 0	C
Pornography/Obscene Material 0 0	١.
Prostitution 0 0	
Prostitution Assisting/Promoting 0 0 0	C
Weapon Law Violations 22 21 15	C
Total Group A Offenses 1,337 652 377	C



Mount Pleasant Police Department - 2008

2007 Population Estimate	4,411
Offense Overview	
Offense Total	449
Number Cleared	70
Percent Cleared	15.59 %
Group A Crimes per 100,000 population	10,179.1
Arrest Overview	
Total Arrests	186
Adult Arrests	173
Juvenile Arrests	13
Unknown Age	0
Arrests per 100,000 population	4,216.7
Average number offenses/incident	1.06

Domestic Violence Victims		
Offense	Reported	Cleared
Murder	0	0
Aggravated Assault	5	3
Simple Assault	44	14
Intimidation	1	0
Stalking	0	0
Forcible Rape	0	0
Forcible Sodomy	0	0
Sexual Assault W/Object	0	0
Forcible Fondling	0	0
Incest	0	0
Statutory Rape	1	0
Kidnaping/Abduction	2	2
Total	53	19

TIBRS Group B Arrests		
Offense	Adult	Juvenile
Bad Checks	0	0
Curfew/Vagrancy	0	0
Disorderly Conduct	1	0
DUI	13	0
Drunkenness	9	0
Family-Non Violent	2	0
Liquor Law Violations	11	0
Peeping Tom	0	0
Runaway	0	4
Trespass	1	1
All Other Offenses	72	4
Total Group B	109	9

	Offer	nses	Arre	ests
TIBRS Group A Offenses	Reported	Cleared	Adult	Juvenile
Crimes Against Persons				
Murder	0	0	0	0
Negligent Manslaughter	0	0	0	0
Kidnaping/Abduction	3	2	1	0
Forcible Rape	0	0	0	0
Forcible Sodomy	1	0	0	0
Sexual Assault W/Object	0	0	0	0
Forcible Fondling		0	0	0
Incest	0	0	0	0
Statutory Rape	1	0	0	0
Aggravated Assault	14	7	4	0
Simple Assault	83	15	13	1
Intimidation	6	0	0	0
Stalking	0	0	0	0
Crimes Against Property	U	U	U	U
		0	0	0
Arson	1	0	0	0
Bribery	0	0	0	0
Burglary	21	2	2	0
Counterfeiting/Forgery	23	7	8	0
Destruction/Damage/Vandalism	89	3	3	0
Embezzlement	0	0	0	0
Extortion/Blackmail	0	0	0	0
Fraud - False Pretenses	6	4	3	0
Fraud - Credit Card/ATM	8	1	1	0
Fraud - Impersonation	1	0	0	0
Fraud - Welfare	0	0	0	0
Fraud - Wire	0	0	0	0
Motor Vehicle Theft	13	1	0	1
Robbery	0	0	0	0
Stolen Property Offenses	0	0	0	0
Theft - Pocket-picking	1	0	0	0
Theft - Purse Snatching	0	0	0	0
Theft - Shoplifting	17	5	5	0
Theft From Building	6	0	0	0
Theft From Coin Machine	0	0	0	0
Theft From Motor Vehicle	37	3	2	1
Theft of Motor Vehicle Parts	2	0	0	0
Theft - All Other Larceny	97	5	6	0
Crimes Against Society				
Drug/Narcotic Violations	15	13	14	1
Drug/Narcotic Equipment Violations	2	1	1	0
Gambling - Betting/Wagering	0	0	0	0
Gambling - Operating/Promoting	0	0	0	0
Gambling - Equipment Violations	0	0	0	0
Gambling - Sports Tampering	0	0	0	0
Pornography/Obscene Material	0	0	0	0
Prostitution	0	0	0	0
Prostitution Assisting/Promoting	0	0	0	0
Weapon Law Violations	1	1	1	0
Total Group A Offenses	449	70	64	4



Mountain City Police Department - 2008

2007 Population Estimate	2,408
Offense Overview	
Offense Total	135
Number Cleared	33
Percent Cleared	24.44 %
Group A Crimes per 100,000 population	5,606.3
Arrest Overview	
Total Arrests	110
Adult Arrests	107
Juvenile Arrests	3
Unknown Age	0
Arrests per 100,000 population	4,568.1
Average number offenses/incident	1.06

Domestic Violence Victims		
Offense	Reported	Cleared
Murder	0	0
Aggravated Assault	2	2
Simple Assault	2	2
Intimidation	0	0
Stalking	0	0
Forcible Rape	0	0
Forcible Sodomy	0	0
Sexual Assault W/Object	0	0
Forcible Fondling	1	0
Incest	0	0
Statutory Rape	0	0
Kidnaping/Abduction	1	1
Total	6	5

TIBRS Group B Arrests		
Offense	Adult	Juvenile
Bad Checks	0	0
Curfew/Vagrancy	0	0
Disorderly Conduct	1	0
DUI	15	0
Drunkenness	25	0
Family-Non Violent	0	0
Liquor Law Violations	0	0
Peeping Tom	0	0
Runaway	0	0
Trespass	6	0
All Other Offenses	33	0
Total Group B	80	0

	Offer	nses	Arre	ests
TIBRS Group A Offenses	Reported	Cleared	Adult	Juvenile
Crimes Against Persons				
Murder	0	0	0	0
Negligent Manslaughter	0	0	0	0
Kidnaping/Abduction	1	1	1	0
Forcible Rape	0	0	0	0
Forcible Sodomy	0	0	0	0
Sexual Assault W/Object	0	0	0	0
Forcible Fondling	1	0	0	0
Incest	0	0	0	0
Statutory Rape	2	0	0	0
Aggravated Assault	7	5	5	0
Simple Assault	6	3	2	0
Intimidation	1	0	0	0
Stalking	1	0	0	0
Crimes Against Property				
Arson	1	0	0	0
Bribery	0	0	0	0
Burglary	15	5	7	0
Counterfeiting/Forgery	5	0	0	0
Destruction/Damage/Vandalism	35	6	2	2
Embezzlement	2	1	1	0
Extortion/Blackmail	0	0	0	0
Fraud - False Pretenses	4	0	0	0
Fraud - Credit Card/ATM	0	0	0	0
Fraud - Impersonation	0	0	0	0
Fraud - Welfare	0	0	0	0
Fraud - Wire	0	0	0	0
Motor Vehicle Theft	2	2	1	0
Robbery	0	0	0	0
Stolen Property Offenses		0	0	0
Theft - Pocket-picking	0	0	0	0
Theft - Purse Snatching		0	0)
Theft - Shoplifting	11	6	6	0
Theft From Building	15	2	2	0
Theft From Coin Machine	0	0	0	0
Theft From Motor Vehicle	14	1	0	1
Theft of Motor Vehicle Parts	4	1	0	0
Theft - All Other Larceny	5	0	0	0
Crimes Against Society		0	O	O O
Drug/Narcotic Violations	2	0	0	0
Drug/Narcotic Equipment Violations	0	0		0
Gambling - Betting/Wagering	0	0	0	0
Gambling - Derating/Promoting	0	0	0	0
Gambling - Operating/Promoting Gambling - Equipment Violations	0	0	0	0
		0		0
Gambling - Sports Tampering	0		0	
Pornography/Obscene Material Prostitution	0	0	0	0
	0	0	0	0
Prostitution Assisting/Promoting	0	0	0	0
Weapon Law Violations	125	0	0 27	3
Total Group A Offenses	135	33	27	3



Munford Police Department - 2008

2007 Population Estimate	6,316
Offense Overview	
Offense Total	578
Number Cleared	227
Percent Cleared	39.27 %
Group A Crimes per 100,000 population	9,151.4
Arrest Overview	
Total Arrests	261
Adult Arrests	210
Juvenile Arrests	51
Unknown Age	0
Arrests per 100,000 population	4,132.4
Average number offenses/incident	1.14

Domestic Violence Victims		
Offense	Reported	Cleared
Murder	0	0
Aggravated Assault	2	2
Simple Assault	39	36
Intimidation	7	2
Stalking	0	0
Forcible Rape	0	0
Forcible Sodomy	0	0
Sexual Assault W/Object	0	0
Forcible Fondling	0	0
Incest	0	0
Statutory Rape	0	0
Kidnaping/Abduction	0	0
Total	48	40

TIBRS Group B Arrests		
Offense	Adult	Juvenile
Bad Checks	0	0
Curfew/Vagrancy	0	2
Disorderly Conduct	4	0
DUI	35	0
Drunkenness	10	0
Family-Non Violent	1	0
Liquor Law Violations	24	5
Peeping Tom	0	0
Runaway	0	1
Trespass	1	0
All Other Offenses	1	2
Total Group B	76	10

	Offenses Arrests			Offenses Arrests		ests
TIBRS Group A Offenses	Reported	Cleared	Adult	Juvenile		
Crimes Against Persons						
Murder	0	0	0	0		
Negligent Manslaughter	0	0	0	0		
Kidnaping/Abduction	1	0	0	0		
Forcible Rape	'	0	0	0		
Forcible Sodomy	0	0	0	0		
Sexual Assault W/Object	0	0	0	0		
Forcible Fondling	1	0	0	0		
Incest	0	0	0			
	0	0	0	0		
Statutory Rape	11	7	3	4		
Aggravated Assault	91	44				
Simple Assault Intimidation	32	3	37	4 1		
	2	0	2 0			
Stalking Crimes Against Property		U	U	0		
		0	0			
Arson	0	0	0	0		
Bribery	2	1	1	0		
Burglary	33	2	2	0		
Counterfeiting/Forgery	13	1	0	0		
Destruction/Damage/Vandalism	100	8	4	9		
Embezzlement	1	0	0	0		
Extortion/Blackmail	0	0	0	0		
Fraud - False Pretenses	6	4	3	1		
Fraud - Credit Card/ATM	2	0	0	0		
Fraud - Impersonation	7	2	2	0		
Fraud - Welfare	0	0	0	0		
Fraud - Wire	0	0	0	0		
Motor Vehicle Theft	12	2	2	1		
Robbery	1	0	0	0		
Stolen Property Offenses	2	1	0	1		
Theft - Pocket-picking	0	0	0	0		
Theft - Purse Snatching	0	0	0	0		
Theft - Shoplifting	6	4	2	2		
Theft From Building	14	2	2	0		
Theft From Coin Machine	1	0	0	0		
Theft From Motor Vehicle	17	0	0	0		
Theft of Motor Vehicle Parts	7	0	0	0		
Theft - All Other Larceny	74	10	11	1		
Crimes Against Society						
Drug/Narcotic Violations	64	62	44	16		
Drug/Narcotic Equipment Violations	66	63	10	0		
Gambling - Betting/Wagering	0	0	0	0		
Gambling - Operating/Promoting	0	0	0	0		
Gambling - Equipment Violations	0	0	0	0		
Gambling - Sports Tampering	0	0	0	0		
Pornography/Obscene Material	0	0	0	0		
Prostitution	0	0	0	0		
Prostitution Assisting/Promoting	0	0	0	0		
Weapon Law Violations	11	11	9	1		
Total Group A Offenses	578	227	134	41		



Murfreesboro Police Department - 2008

2007 Population Estimate	98,406
Offense Overview	
Offense Total	11,033
Number Cleared	2,197
Percent Cleared	19.91 %
Group A Crimes per 100,000 population	11,211.7
Arrest Overview	
Total Arrests	5,140
Adult Arrests	4,550
Juvenile Arrests	590
Unknown Age	0
Arrests per 100,000 population	5,223.3
Average number offenses/incident	1.18

Domestic Violence Victims		
Offense	Reported	Cleared
Murder	2	0
Aggravated Assault	182	83
Simple Assault	1,068	296
Intimidation	810	17
Stalking	13	0
Forcible Rape	5	0
Forcible Sodomy	0	0
Sexual Assault W/Object	10	0
Forcible Fondling	8	0
Incest	0	0
Statutory Rape	3	1
Kidnaping/Abduction	12	7
Total	2,113	404

TIBRS Group B Arrests		
Offense	Adult	Juvenile
Bad Checks	0	0
Curfew/Vagrancy	0	61
Disorderly Conduct	87	13
DUI	592	3
Drunkenness	416	5
Family-Non Violent	14	0
Liquor Law Violations	436	10
Peeping Tom	0	0
Runaway	0	35
Trespass	34	17
All Other Offenses	1,163	122
Total Group B	2,742	266

	Offenses		Arrests	
TIBRS Group A Offenses	Reported	Cleared	Adult	Juvenile
Crimes Against Persons				
Murder	6	3	4	0
Negligent Manslaughter	0	0	0	0
Kidnaping/Abduction	18	8	10	0
Forcible Rape	31	2	2	0
Forcible Sodomy	0	0	0	0
Sexual Assault W/Object	56	4	4	0
Forcible Fondling	20	1	1	0
Incest	0	0	0	0
Statutory Rape	17	8	4	0
Aggravated Assault	453	149	106	14
Simple Assault	1,562	362	308	37
Intimidation	951	22	11	1
Stalking	33	0	0	0
Crimes Against Property				
Arson	8	0	0	0
Bribery	0	0	0	0
Burglary	1,011	37	29	8
Counterfeiting/Forgery	184	14	11	2
Destruction/Damage/Vandalism	1,512	59	19	15
Embezzlement	44	11	8	0
Extortion/Blackmail	0	0	0	0
Fraud - False Pretenses	317	10	10	1
Fraud - Credit Card/ATM	141	2	1	0
Fraud - Impersonation	104	53	49	3
Fraud - Welfare	0	0	0	0
Fraud - Wire		0	0	0
Motor Vehicle Theft	191	10	8	1
Robbery	163	20	24	4
Stolen Property Offenses	0	0	2	0
Theft - Pocket-picking	4	0	0	0
Theft - Purse Snatching	5	0	0	0
Theft - Shoplifting	714	469	423	164
Theft From Building	241	11	7	0
Theft From Coin Machine	22	1	0	0
Theft From Motor Vehicle	943	22	18	10
Theft of Motor Vehicle Parts	360	7	5	0
Theft - All Other Larceny	1,022	24	19	5
Crimes Against Society	1,022		10	Ü
Drug/Narcotic Violations	552	545	583	48
Drug/Narcotic Equipment Violations	303	299	123	5
Gambling - Betting/Wagering	0	299	0	0
				0
Gambling - Operating/Promoting Gambling - Equipment Violations	0	0	0	0
Gambling - Sports Tampering	0	0	0	0
Pornography/Obscene Material Prostitution	0	0	0	0
	0	0	0	0
Prostitution Assisting/Promoting	0 45	0 44	0 19	0
Weapon Law Violations				6
Total Group A Offenses	11,033	2,197	1,808	324



Nashville Metro Police Department - 2008

2007 Population Estimate	590,807
Offense Overview	
Offense Total	87,549
Number Cleared	31,696
Percent Cleared	36.20 %
Group A Crimes per 100,000 population	14,818.5
Arrest Overview	
Total Arrests	36,636
Adult Arrests	33,239
Juvenile Arrests	3,397
Unknown Age	0
Arrests per 100,000 population	6,201.0
Average number offenses/incident	1.13

Domestic Violence Victims		
Offense	Reported	Cleared
Murder	6	5
Aggravated Assault	1,851	1,604
Simple Assault	8,183	7,389
Intimidation	1,749	1,566
Stalking	82	55
Forcible Rape	62	27
Forcible Sodomy	35	15
Sexual Assault W/Object	17	12
Forcible Fondling	61	27
Incest	0	0
Statutory Rape	33	13
Kidnaping/Abduction	69	59
Total	12,148	10,772

TIBRS Group B Arrests		
Offense	Adult	Juvenile
Bad Checks	5	0
Curfew/Vagrancy	47	389
Disorderly Conduct	1,245	361
DUI	4,071	18
Drunkenness	2,388	2
Family-Non Violent	1	0
Liquor Law Violations	217	15
Peeping Tom	0	0
Runaway	0	562
Trespass	1,643	98
All Other Offenses	7,218	275
Total Group B	16,835	1,720

	Offer	nses	Arrests	
TIBRS Group A Offenses	Reported	Cleared	Adult	Juvenile
Crimes Against Persons				
Murder	76	31	31	2
Negligent Manslaughter	2	1	0	1
Kidnaping/Abduction	153	87	70	2
Forcible Rape	308	69	29	11
Forcible Sodomy	109	28	8	2
Sexual Assault W/Object	45	18	6	4
Forcible Fondling	323	93	25	7
Incest	0	0	0	0
Statutory Rape	73	21	11	0
Aggravated Assault	5,679	3,223	1,515	148
Simple Assault	13,868	9,688	3,217	454
Intimidation	4,557	2,448	400	65
Stalking	171	79	21	0
Crimes Against Property				
Arson	117	21	10	2
Bribery	0	0	0	0
Burglary	6,234	568	327	60
Counterfeiting/Forgery	799	152	152	6
Destruction/Damage/Vandalism	9,712	1,662	247	63
Embezzlement	472	142	120	4
 Extortion/Blackmail	15	1	0	0
Fraud - False Pretenses	1,443	217	141	3
Fraud - Credit Card/ATM	650	9	2	0
Fraud - Impersonation	761	159	145	11
Fraud - Welfare	0	0	0	0
Fraud - Wire	42	0	0	0
Motor Vehicle Theft	2,221	173	81	19
Robbery	2,394	463	312	72
Stolen Property Offenses	32	6	5	0
Theft - Pocket-picking	84	13	2	4
Theft - Purse Snatching	112	17	2	0
Theft - Shoplifting	4,617	1,794	1,688	246
Theft From Building	4,293	365	81	9
Theft From Coin Machine	102	5	3	1
Theft From Motor Vehicle	5,279	197	113	22
Theft of Motor Vehicle Parts	4,451	82	48	4
Theft - All Other Larceny	5,160	795	255	25
Crimes Against Society				
Drug/Narcotic Violations	7,041	4,608	5,100	323
Drug/Narcotic Equipment Violations	4,081	2,994	1,338	16
Gambling - Betting/Wagering	16	11	24	1
Gambling - Operating/Promoting	17	9	8	0
Gambling - Equipment Violations	83	60	44	4
Gambling - Sports Tampering	0	0	0	0
Pornography/Obscene Material	29	6	1	0
Prostitution	889	555	486	0
Prostitution Assisting/Promoting	3	2	2	0
Weapon Law Violations	1,036	824	334	86
Total Group A Offenses	87,549	31,696	16,404	1,677
		2.,000	,	.,



New Hope Police Department - 2008

2007 Population Estimate	1,036
Offense Overview	
Offense Total	7
Number Cleared	1
Percent Cleared	14.29 %
Group A Crimes per 100,000 population	675.7
Arrest Overview	
Total Arrests	1
Adult Arrests	1
Juvenile Arrests	0
Unknown Age	0
Arrests per 100,000 population	96.5
Average number offenses/incident	1.00

Domestic Violence Victims		
Offense	Reported	Cleared
Murder	0	0
Aggravated Assault	1	1
Simple Assault	0	0
Intimidation	0	0
Stalking	0	0
Forcible Rape	0	0
Forcible Sodomy	0	0
Sexual Assault W/Object	0	0
Forcible Fondling	0	0
Incest	0	0
Statutory Rape	0	0
Kidnaping/Abduction	0	0
Total	1	1

TIBRS Group B Arrests		
Offense	Adult	Juvenile
Bad Checks	0	0
Curfew/Vagrancy	0	0
Disorderly Conduct	0	0
DUI	0	0
Drunkenness	0	0
Family-Non Violent	0	0
Liquor Law Violations	0	0
Peeping Tom	0	0
Runaway	0	0
Trespass	0	0
All Other Offenses	0	0
Total Group B	0	0

Crimes Against Persons		Offer	ises	Arre	ests
Murder 0 0 0 0 Negligent Manslaughter 0 0 0 0 Kidnaping/Abduction 0 0 0 0 Forcible Rape 0 0 0 0 Forcible Sodomy 0 0 0 0 Sexual Assault W/Object 0 0 0 0 Forcible Fondling 0 0 0 0 Incest 0 0 0 0 0 Statutory Rape 0 <	TIBRS Group A Offenses	Reported	Cleared	Adult	Juvenile
Negligent Manslaughter 0	Crimes Against Persons				
Kidnaping/Abduction	Murder	0	0	0	0
Forcible Rape Forcible Sodomy Forcible Sodomy Forcible Sodomy Forcible Sodomy Forcible Sodomy Forcible Fondling	Negligent Manslaughter	0	0	0	0
Forcible Sodomy Sexual Assault W/Object Forcible Fondling Forcible Forcible Forcible Fondling Forcible Forcible Forcible Fondling Forcible Forcible Forcible Forcible Forcible Forcible Forcible Fondling Forcible Forcible Forcible	Kidnaping/Abduction	0	0	0	0
Sexual Assault W/Object 0 0 0 Forcible Fondling 0 0 0 Incest 0 0 0 Statutory Rape 0 0 0 Aggravated Assault 1 1 1 Simple Assault 0 0 0 Intimidation 1 0 0 Stalking 0 0 0 Crimes Against Property 0 0 0 Arson 0 0 0 0 Bribery 0 0 0 0 Burglary 2 0 0 0 Counterfeiting/Forgery 0 0 0 0 Burglary 2 0 0 0 Counterfeiting/Forgery 0 0 0 0 Burglary 2 0 0 0 Embersuchion/Damage/Vandalism 1 0 0 0 Embezziement <td< td=""><td>Forcible Rape</td><td>0</td><td>0</td><td>0</td><td>0</td></td<>	Forcible Rape	0	0	0	0
Forcible Fondling	Forcible Sodomy	0	0	0	0
Statutory Rape	Sexual Assault W/Object	0	0	0	0
Statutory Rape 0	Forcible Fondling	0	0	0	0
Aggravated Assault 1 1 1 1 0 0 0 0 0 1 0 0 1 0 1 1 1 1 0	Incest	0	0	0	O
Simple Assault 0	Statutory Rape	0	0	0	o
Intimidation 1	Aggravated Assault	1	1	1	o
Stalking 0 0 0 Crimes Against Property 0 0 0 Arson 0 0 0 0 Bribery 0 0 0 0 Burglary 2 0 0 0 Counterfeiting/Forgery 0 0 0 0 Destruction/Damage/Vandalism 1 0 0 0 Embezzlement 0 0 0 0 Extortion/Baladina 0 0 0 0 Extortion/Baladina 0 0 0 0 Fraud - False Pretenses 0 0 0 0 Fraud - Credit Card/ATM 0 0 0 0 Fraud - Welfare 0 0 0 0 Fraud -	Simple Assault	0	0	0	o
Crimes Against Property Arson 0<	Intimidation	1	0	0	C
Arson 0 0 0 0 Bribery 0 0 0 0 Burglary 2 0 0 0 Counterfeiting/Forgery 0 0 0 0 Destruction/Damage/Vandalism 1 0 0 0 Embezzlement 0 0 0 0 Extortion/Blackmail 0 0 0 0 Fraud - False Pretenses 0 0 0 0 Fraud - False Pretenses 0 0 0 0 Fraud - Gredit Card/ATM 0 0 0 0 Fraud - Impersonation 0 0 0 0 Fraud - Welfare 0 0 0 0 Fraud - Welfare 0 0 0 0 Fraud - Welfare 0 0 0 0 Robbery 0 0 0 0 Stolen Property Offenses 0 0 0 <td>Stalking</td> <td>0</td> <td>0</td> <td>0</td> <td>C</td>	Stalking	0	0	0	C
Bribery Burglary Counterfeiting/Forgery Destruction/Damage/Vandalism I 0 0 0 0 0 0 0 0 0 0 0 0 0 0 0 0 0 0 0	Crimes Against Property				
Bribery Burglary Counterfeiting/Forgery Destruction/Damage/Vandalism I 0 0 0 0 0 0 0 0 0 0 0 0 0 0 0 0 0 0 0		0	0	0	C
Burglary	Bribery	0	0	0	0
Counterfeiting/Forgery 0 0 0 0 Destruction/Damage/Vandalism 1 0 0 0 Embezzlement 0 0 0 0 0 Extortion/Blackmail 0 0 0 0 0 0 Fraud - False Pretenses 0 <td>•</td> <td>2</td> <td>0</td> <td>0</td> <td>0</td>	•	2	0	0	0
Destruction/Damage/Vandalism	= :	0	0	0	0
Embezzlement 0 <t< td=""><td></td><td></td><td>0</td><td>0</td><td>0</td></t<>			0	0	0
Extortion/Blackmail	=				0
Fraud - False Pretenses 0 0 0 Fraud - Credit Card/ATM 0 0 0 Fraud - Impersonation 0 0 0 Fraud - Welfare 0 0 0 Fraud - Wire 0 0 0 Motor Vehicle Theft 0 0 0 Robbery 0 0 0 Stolen Property Offenses 0 0 0 Theft - Pocket-picking 0 0 0 Theft - Poscet-picking 0 0 0 Theft - Shoplifting 0 0 0 Theft - Shoplifting 0 0 0 Theft From Building 0 0 0 <td></td> <td></td> <td>_</td> <td></td> <td>0</td>			_		0
Fraud - Credit Card/ATM 0 0 0 Fraud - Impersonation 0 0 0 Fraud - Welfare 0 0 0 Fraud - Wire 0 0 0 Motor Vehicle Theft 0 0 0 Robbery 0 0 0 Stolen Property Offenses 0 0 0 Theft - Pocket-picking 0 0 0 Theft - Poscet-picking 0 0 0 Theft - Shoplifting 0 0 0 Theft From Building 0 0 0 <					0
Fraud - Impersonation 0 0 0 Fraud - Welfare 0 0 0 Fraud - Wire 0 0 0 Motor Vehicle Theft 0 0 0 Robbery 0 0 0 Stolen Property Offenses 0 0 0 Theft - Pocket-picking 0 0 0 Theft - Posses Snatching 0 0 0 Theft - Purse Snatching 0 0 0 Theft - Shoplifting 0 0 0 Theft - Snoplifting 0 0 0 Theft From Building 0 0 0 Theft From Goin Machine 0 0 0 Theft From Motor Vehicle 0 0 0 Theft of Motor Vehicle Parts 0 0 0 Theft - All Other Larceny 2 0 0 Crimes Against Society 0 0 0 Drug/Narcotic Violations 0 0 <td< td=""><td></td><td></td><td>_</td><td></td><td>0</td></td<>			_		0
Fraud - Welfare 0 0 0 0 Fraud - Wire 0 0 0 0 Motor Vehicle Theft 0 0 0 0 Robbery 0 0 0 0 Stolen Property Offenses 0 0 0 0 Theft - Pocket-picking 0 0 0 0 Theft - Shoplifting 0 0 0 0 Theft - Shoplifting 0 0 0 0 Theft From Building 0 0 0 0 Theft From Motor Vehicle <t< td=""><td>Fraud - Impersonation</td><td></td><td>0</td><td>0</td><td>0</td></t<>	Fraud - Impersonation		0	0	0
Fraud - Wire 0 0 0 Motor Vehicle Theft 0 0 0 Robbery 0 0 0 Stolen Property Offenses 0 0 0 Theft - Pocket-picking 0 0 0 Theft - Purse Snatching 0 0 0 Theft - Purse Snatching 0 0 0 Theft - Shoplifting 0 0 0 Theft - Shoplifting 0 0 0 Theft From Building 0 0 0 Theft From Motor Vehicle 0 0 0 Theft From Motor Vehicle Parts 0 0 0 Theft - All Other Larceny 2 0 0 Crimes Against Society 0 0 0 Drug/Narcotic Violations 0 0 0 Gambling - Betting/Wagering 0 0 0 Gambling - Equipment Violations 0 0 0 Gambling - Sports Tampering 0	I		_		0
Motor Vehicle Theft 0 0 0 Robbery 0 0 0 Stolen Property Offenses 0 0 0 Theft - Pocket-picking 0 0 0 Theft - Purse Snatching 0 0 0 Theft - Shoplifting 0 0 0 Theft From Building 0 0 0 Theft From Motor Vehicle 0 0 0 Theft From Motor Vehicle Parts 0 0 0 Theft - All Other Larceny 2 0 0 Crimes Against Society 0 0 0 Drug/Narcotic Violations 0 0 0 Gambling - Betting/Wagering 0 0 0 Gambling - Equipment Violations 0 0 0 Gambling - Sports Tampering 0 0 0 Pornography/Obscene Material 0 0 0 Prostitution 0 0 0 Weapon Law Violations 0 </td <td>Fraud - Wire</td> <td></td> <td>0</td> <td>0</td> <td>0</td>	Fraud - Wire		0	0	0
Robbery 0 0 0 Stolen Property Offenses 0 0 0 Theft - Pocket-picking 0 0 0 Theft - Purse Snatching 0 0 0 Theft - Purse Snatching 0 0 0 Theft - Shoplifting 0 0 0 Theft - Shoplifting 0 0 0 Theft From Building 0 0 0 Theft From Coin Machine 0 0 0 Theft From Motor Vehicle 0 0 0 Theft of Motor Vehicle Parts 0 0 0 Theft - All Other Larceny 2 0 0 Crimes Against Society 0 0 0 Drug/Narcotic Violations 0 0 0 Gambling - Betting/Wagering 0 0 0 Gambling - Operating/Promoting 0 0 0 Gambling - Equipment Violations 0 0 0 Gambling - Sports Tampering					0
Stolen Property Offenses 0 0 0 Theft - Pocket-picking 0 0 0 Theft - Purse Snatching 0 0 0 Theft - Purse Snatching 0 0 0 Theft - Shoplifting 0 0 0 Theft From Building 0 0 0 Theft From Coin Machine 0 0 0 Theft From Motor Vehicle 0 0 0 Theft of Motor Vehicle Parts 0 0 0 Theft - All Other Larceny 2 0 0 Crimes Against Society 0 0 0 Drug/Narcotic Violations 0 0 0 Gambling - Betting/Wagering 0 0 0 Gambling - Operating/Promoting 0 0 0 Gambling - Equipment Violations 0 0 0 Gambling - Sports Tampering 0 0 0 Pornography/Obscene Material 0 0 0 Prosti					0
Theft - Pocket-picking 0	'		_		0
Theft - Purse Snatching 0 0 0 0 Theft - Shoplifting 0 0 0 0 Theft From Building 0 0 0 0 Theft From Coin Machine 0 0 0 0 Theft From Motor Vehicle 0 0 0 0 Theft of Motor Vehicle Parts 0 0 0 0 Theft - All Other Larceny 2 0 0 0 Crimes Against Society 0 0 0 0 Drug/Narcotic Violations 0 0 0 0 Gambling - Betting/Wagering 0 0 0 0 Gambling - Operating/Promoting 0 0 0 0 Gambling - Equipment Violations 0 0 0 0 Gambling - Sports Tampering 0 0 0 0 Pornography/Obscene Material 0 0 0 0 Prostitution Assisting/Promoting 0 0 0 </td <td></td> <td></td> <td>_</td> <td></td> <td>0</td>			_		0
Theft - Shoplifting 0 0 0 0 Theft From Building 0 0 0 0 Theft From Coin Machine 0 0 0 0 Theft From Motor Vehicle 0 0 0 0 Theft of Motor Vehicle Parts 0 0 0 0 Theft - All Other Larceny 2 0 0 0 Crimes Against Society 0 0 0 0 Drug/Narcotic Violations 0 0 0 0 Gambling - Betting/Wagering 0 0 0 0 Gambling - Operating/Promoting 0 0 0 0 Gambling - Equipment Violations 0 0 0 0 Gambling - Sports Tampering 0 0 0 0 Pronography/Obscene Material 0 0 0 0 Prostitution 0 0 0 0 0 Weapon Law Violations 0 0 0	I	0			0
Theft From Building 0 0 0 0 Theft From Coin Machine 0 0 0 0 Theft From Motor Vehicle 0 0 0 0 Theft of Motor Vehicle Parts 0 0 0 0 Theft - All Other Larceny 2 0 0 0 Crimes Against Society 0 0 0 0 Drug/Narcotic Violations 0 0 0 0 Gambling - Betting/Wagering 0 0 0 0 Gambling - Operating/Promoting 0 0 0 0 Gambling - Equipment Violations 0 0 0 0 Gambling - Sports Tampering 0 0 0 0 Pornography/Obscene Material 0 0 0 0 Prostitution 0 0 0 0 Weapon Law Violations 0 0 0 0		0	0	0	
Theft From Coin Machine 0 0 0 Theft From Motor Vehicle 0 0 0 Theft of Motor Vehicle Parts 0 0 0 Theft - All Other Larceny 2 0 0 Crimes Against Society Drug/Narcotic Violations 0 0 0 Drug/Narcotic Equipment Violations 0 0 0 Gambling - Betting/Wagering 0 0 0 Gambling - Operating/Promoting 0 0 0 Gambling - Equipment Violations 0 0 0 Gambling - Sports Tampering 0 0 0 Pornography/Obscene Material 0 0 0 Prostitution 0 0 0 Weapon Law Violations 0 0 0	· •				0
Theft From Motor Vehicle 0 0 0 0 Theft of Motor Vehicle Parts 0 0 0 0 Theft - All Other Larceny 2 0 0 0 Crimes Against Society Drug/Narcotic Violations 0 0 0 0 Drug/Narcotic Equipment Violations 0 0 0 0 Gambling - Betting/Wagering 0 0 0 0 Gambling - Operating/Promoting 0 0 0 0 Gambling - Equipment Violations 0 0 0 0 Gambling - Sports Tampering 0 0 0 0 Pornography/Obscene Material 0 0 0 0 Prostitution 0 0 0 0 Weapon Law Violations 0 0 0 0					0
Theft of Motor Vehicle Parts 0 0 0 0 Theft - All Other Larceny 2 0 0 0 Crimes Against Society 0 0 0 0 Drug/Narcotic Violations 0 0 0 0 Drug/Narcotic Equipment Violations 0 0 0 0 Gambling - Betting/Wagering 0 0 0 0 Gambling - Operating/Promoting 0 0 0 0 Gambling - Equipment Violations 0 0 0 0 Gambling - Sports Tampering 0 0 0 0 Pornography/Obscene Material 0 0 0 0 Prostitution 0 0 0 0 0 Weapon Law Violations 0 0 0 0 0 0			_		
Theft - All Other Larceny 2 0 0 Crimes Against Society Drug/Narcotic Violations 0 0 0 Drug/Narcotic Equipment Violations 0 0 0 Gambling - Betting/Wagering 0 0 0 Gambling - Operating/Promoting 0 0 0 Gambling - Equipment Violations 0 0 0 Gambling - Sports Tampering 0 0 0 Pornography/Obscene Material 0 0 0 Prostitution 0 0 0 Prostitution Assisting/Promoting 0 0 0 Weapon Law Violations 0 0 0			_		0
Crimes Against Society 0 0 0 0 Drug/Narcotic Violations 0 0 0 0 Grug/Narcotic Equipment Violations 0 0 0 0 Gambling - Betting/Wagering 0 0 0 0 Gambling - Operating/Promoting 0 0 0 0 Gambling - Equipment Violations 0 0 0 0 Gambling - Sports Tampering 0 0 0 0 Pornography/Obscene Material 0 0 0 0 Prostitution 0 0 0 0 Prostitution Assisting/Promoting 0 0 0 0 Weapon Law Violations 0 0 0 0 0					0
Drug/Narcotic Violations 0 0 0 0 Drug/Narcotic Equipment Violations 0 0 0 0 Gambling - Betting/Wagering 0 0 0 0 Gambling - Operating/Promoting 0 0 0 0 Gambling - Equipment Violations 0 0 0 0 Gambling - Sports Tampering 0 0 0 0 Pornography/Obscene Material 0 0 0 0 Prostitution 0 0 0 0 Prostitution Assisting/Promoting 0 0 0 0 Weapon Law Violations 0 0 0 0	-				
Drug/Narcotic Equipment Violations 0 0 0 Gambling - Betting/Wagering 0 0 0 Gambling - Operating/Promoting 0 0 0 Gambling - Equipment Violations 0 0 0 Gambling - Sports Tampering 0 0 0 Pornography/Obscene Material 0 0 0 Prostitution 0 0 0 Prostitution Assisting/Promoting 0 0 0 Weapon Law Violations 0 0 0		0	0	0	C
Gambling - Betting/Wagering 0 0 0 0 Gambling - Operating/Promoting 0 0 0 0 Gambling - Equipment Violations 0 0 0 0 Gambling - Sports Tampering 0 0 0 0 Pornography/Obscene Material 0 0 0 0 Prostitution 0 0 0 0 Prostitution Assisting/Promoting 0 0 0 0 Weapon Law Violations 0 0 0 0	~		_		
Gambling - Operating/Promoting 0 0 0 0 Gambling - Equipment Violations 0 0 0 0 Gambling - Sports Tampering 0 0 0 0 Pornography/Obscene Material 0 0 0 0 Prostitution 0 0 0 0 Prostitution Assisting/Promoting 0 0 0 0 Weapon Law Violations 0 0 0 0			_		0
Gambling - Equipment Violations 0 0 0 0 Gambling - Sports Tampering 0 0 0 0 Pornography/Obscene Material 0 0 0 0 Prostitution 0 0 0 0 Prostitution Assisting/Promoting 0 0 0 0 Weapon Law Violations 0 0 0 0					
Gambling - Sports Tampering 0 0 0 0 Pornography/Obscene Material 0 0 0 0 Prostitution 0 0 0 0 Prostitution Assisting/Promoting 0 0 0 0 Weapon Law Violations 0 0 0 0			_		
Pornography/Obscene Material 0 0 0 0 Prostitution 0 0 0 0 Prostitution Assisting/Promoting 0 0 0 0 Weapon Law Violations 0 0 0 0	- · · ·				
Prostitution 0 0 0 0 Prostitution Assisting/Promoting 0 0 0 0 Weapon Law Violations 0 0 0 0					
Prostitution Assisting/Promoting 0 0 0 0 0 0 0 0 0 0 0 0 0 0 0 0 0 0 0	- : :				
Weapon Law Violations 0 0 0					
· · · · · · · · · · · · · · · · · · ·					
Toki Group A Olienses 71 11 11	Total Group A Offenses	7	1	1	0



Missing homicide report. Please check www.tncrimeonline.com for updated data.

New Johnsonville Police Department - 2008

2007 Population Estimate	1,957
Offense Overview	
Offense Total	90
Number Cleared	42
Percent Cleared	46.67 %
Group A Crimes per 100,000 population	4,598.9
Arrest Overview	
Total Arrests	56
Adult Arrests	53
Juvenile Arrests	3
Unknown Age	0
Arrests per 100,000 population	2,861.5
Average number offenses/incident	1.18

Domestic Violence Victims		
Offense	Reported	Cleared
Murder	0	0
Aggravated Assault	1	1
Simple Assault	8	7
Intimidation	0	0
Stalking	0	0
Forcible Rape	0	0
Forcible Sodomy	0	0
Sexual Assault W/Object	0	0
Forcible Fondling	0	0
Incest	0	0
Statutory Rape	0	0
Kidnaping/Abduction	0	0
Total	9	8

TIBRS Group B Arrests		
Offense	Adult	Juvenile
Bad Checks	0	0
Curfew/Vagrancy	0	0
Disorderly Conduct	4	0
DUI	8	0
Drunkenness	2	0
Family-Non Violent	0	0
Liquor Law Violations	2	0
Peeping Tom	0	0
Runaway	0	1
Trespass	0	1
All Other Offenses	8	0
Total Group B	24	2

	Offer	nses	Arre	ests
TIBRS Group A Offenses	Reported	Cleared	Adult	Juvenile
Crimes Against Persons				
Murder	0	0	0	0
Negligent Manslaughter	0	0	0	0
Kidnaping/Abduction	0	0	0	0
Forcible Rape	0	0	0	0
Forcible Sodomy	0	0	0	0
Sexual Assault W/Object	0	0	0	0
Forcible Fondling	0	0	0	0
Incest	0	0	0	O
Statutory Rape	0	0	0	o
Aggravated Assault	1	1	1	o
Simple Assault	8	7	7	o
Intimidation	1	1	1	C
Stalking	0	0	0	C
Crimes Against Property				
Arson	0	0	0	0
Bribery	0	0	0	0
Burglary	4	0	0	0
Counterfeiting/Forgery	0	0	0	0
Destruction/Damage/Vandalism	17	3	1	1
Embezzlement	0	0	0	0
Extortion/Blackmail	0	0	0	0
Fraud - False Pretenses	0	0	0	0
Fraud - Credit Card/ATM	0	0	0	0
Fraud - Impersonation	0	0	0	0
Fraud - Welfare	0	0	0	0
Fraud - Wire	1	1	1	0
Motor Vehicle Theft	0	0	0	0
Robbery		0	0	0
Stolen Property Offenses	0	0	0	0
Theft - Pocket-picking	0	0	0	0
Theft - Purse Snatching	0	0	0	0
Theft - Shoplifting		0	0	0
Theft From Building	2	0	0	0
Theft From Coin Machine	0	0	0	0
Theft From Motor Vehicle	4	0	0	
Theft of Motor Vehicle Parts	2	0	0	0
Theft - All Other Larceny	21	1	0	0
Crimes Against Society				
Drug/Narcotic Violations	15	15	14	C
Drug/Narcotic Equipment Violations	12	12	4	
Gambling - Betting/Wagering	0	0	0	
Gambling - Operating/Promoting		0	0	0
Gambling - Equipment Violations		0	0	
Gambling - Sports Tampering		0	0	
Pornography/Obscene Material		0	0	
Prostitution		0	0	
Prostitution Assisting/Promoting	0	0	0	
Weapon Law Violations		1	0	
Total Group A Offenses	90	42	29	1
Total Group A Offenses	90	42	29	



No data for 10-12/08. Please check

Crime in Tennessee 2008 www.tncrimeonline.com for updated data.

New Market Police Department - 2008

2007 Population Estimate	1,330
Offense Overview	
Offense Total	34
Number Cleared	30
Percent Cleared	88.24 %
Group A Crimes per 100,000 population	2,556.4
Arrest Overview	
Total Arrests	58
Adult Arrests	58
Juvenile Arrests	0
Unknown Age	0
Arrests per 100,000 population	4,360.9
Average number offenses/incident	1.31

Domestic Violence Victims		
Offense	Reported	Cleared
Murder	0	0
Aggravated Assault	0	0
Simple Assault	4	4
Intimidation	1	0
Stalking	0	0
Forcible Rape	0	0
Forcible Sodomy	0	0
Sexual Assault W/Object	0	0
Forcible Fondling	0	0
Incest	0	0
Statutory Rape	0	0
Kidnaping/Abduction	0	0
Total	5	4

TIBRS Group B Arrests		
Offense	Adult	Juvenile
Bad Checks	0	0
Curfew/Vagrancy	0	0
Disorderly Conduct	0	0
DUI	21	0
Drunkenness	4	0
Family-Non Violent	0	0
Liquor Law Violations	1	0
Peeping Tom	0	0
Runaway	0	0
Trespass	2	0
All Other Offenses	4	0
Total Group B	32	0

	Offenses		Arrests	
TIBRS Group A Offenses	Reported	Cleared	Adult	Juvenile
Crimes Against Persons				
Murder	0	0	0	0
Negligent Manslaughter	0	0	0	O
Kidnaping/Abduction	0	0	0	o
Forcible Rape	0	0	0	o
Forcible Sodomy	0	0	0	c
Sexual Assault W/Object	0	0	0	c
Forcible Fondling	0	0	0	c
Incest	0	0	0	c
Statutory Rape	0	0	0	c
Aggravated Assault	1	1	1	c
Simple Assault	4	4	4	c
Intimidation	1	0	0	c
Stalking	0	0	0	c
Crimes Against Property				
Arson	0	0	0	C
Bribery	0	0	0	
Burglary	1	1	1	0
Counterfeiting/Forgery	0	0	0	
Destruction/Damage/Vandalism	2	2	1	
Embezzlement	0	0	0	
Extortion/Blackmail		0	0	
Fraud - False Pretenses		0	0	
Fraud - Credit Card/ATM		0	0	
Fraud - Impersonation		0	0	
Fraud - Welfare		0	0	
Fraud - Wire		0	0	
Motor Vehicle Theft		0	0	
Robbery		0	0	
Stolen Property Offenses		0	0	
Theft - Pocket-picking		0	0	
Theft - Purse Snatching		0	0	
Theft - Shoplifting		0	0	
Theft From Building		0	0	
Theft From Coin Machine		0	0	
Theft From Motor Vehicle		0	0	
Theft of Motor Vehicle Parts		0		
Theft - All Other Larceny	2	2	0 2	
Crimes Against Society	2	۷	2	C
Drug/Narcotic Violations	13	12	13	C
~	1			
Drug/Narcotic Equipment Violations	7	7	3	
Gambling - Betting/Wagering	0	0	0	
Gambling - Operating/Promoting	0	0	0	
Gambling - Equipment Violations	0	0	0	
Gambling - Sports Tampering	0	0	0	
Pornography/Obscene Material	0	0	0	
Prostitution	0	0	0	
Prostitution Assisting/Promoting	0	0	0	
Weapon Law Violations	1	1	1	C
Total Group A Offenses	34	30	26	0



New Tazewell Police Department - 2008

2007 Population Estimate	2,874
Offense Overview	
Offense Total	258
Number Cleared	136
Percent Cleared	52.71 %
Group A Crimes per 100,000 population	8,977.0
Arrest Overview	
Total Arrests	185
Adult Arrests	176
Juvenile Arrests	9
Unknown Age	0
Arrests per 100,000 population	6,437.0
Average number offenses/incident	1.04

Domestic Violence Victims		
Offense	Reported	Cleared
Murder	0	0
Aggravated Assault	2	2
Simple Assault	18	16
Intimidation	0	0
Stalking	0	0
Forcible Rape	0	0
Forcible Sodomy	0	0
Sexual Assault W/Object	0	0
Forcible Fondling	0	0
Incest	0	0
Statutory Rape	0	0
Kidnaping/Abduction	0	0
Total	20	18

TIBRS Group B Arrests		
Offense	Adult	Juvenile
Bad Checks	1	0
Curfew/Vagrancy	0	0
Disorderly Conduct	6	0
DUI	11	0
Drunkenness	19	0
Family-Non Violent	0	0
Liquor Law Violations	0	0
Peeping Tom	0	0
Runaway	0	1
Trespass	4	0
All Other Offenses	5	0
Total Group B	46	1

	Offenses		Arrests	
TIBRS Group A Offenses	Reported	Cleared	Adult	Juvenile
Crimes Against Persons				
Murder	0	0	0	0
Negligent Manslaughter	0	0	0	0
Kidnaping/Abduction	0	0	0	0
Forcible Rape	0	0	0	0
Forcible Sodomy	0	0	0	0
Sexual Assault W/Object	0	0	0	0
Forcible Fondling	0	0	0	0
Incest	0	0	0	0
Statutory Rape	2	2	2	0
Aggravated Assault	9	7	6	2
Simple Assault	31	19	17	2
Intimidation	0	0	0	0
Stalking	0	0	0	0
Crimes Against Property		O	O O	O O
Arson	0	0	0	0
	0	0	0	0
Bribery			_	
Burglary	24	4	8	0
Counterfeiting/Forgery	5	4	4	0
Destruction/Damage/Vandalism	23	8	6	0
Embezzlement	3	0	0	0
Extortion/Blackmail	0	0	0	0
Fraud - False Pretenses	0	0	0	0
Fraud - Credit Card/ATM	2	1	1	0
Fraud - Impersonation	8	6	5	0
Fraud - Welfare	0	0	0	0
Fraud - Wire	0	0	0	0
Motor Vehicle Theft	3	1	1	0
Robbery	6	2	1	0
Stolen Property Offenses	0	0	0	0
Theft - Pocket-picking	0	0	0	0
Theft - Purse Snatching	0	0	0	0
Theft - Shoplifting	30	29	29	2
Theft From Building	20	7	8	1
Theft From Coin Machine	1	0	0	0
Theft From Motor Vehicle	12	3	1	0
Theft of Motor Vehicle Parts	5	0	0	0
Theft - All Other Larceny	36	5	5	0
Crimes Against Society				
Drug/Narcotic Violations	31	31	31	1
Drug/Narcotic Equipment Violations	4	4	3	0
Gambling - Betting/Wagering	0	0	0	0
Gambling - Operating/Promoting	0	0	0	0
Gambling - Equipment Violations	0	0	0	0
Gambling - Sports Tampering	0	0	0	0
Pornography/Obscene Material	0	0	0	0
Prostitution	0	0	0	0
Prostitution Assisting/Promoting	0	0	0	0
Weapon Law Violations	3	3	2	0
Total Group A Offenses	258	136	130	8



Newbern Police Department - 2008

2007 Population Estimate	3,124
Offense Overview	
Offense Total	371
Number Cleared	193
Percent Cleared	52.02 %
Group A Crimes per 100,000 population	11,875.8
Arrest Overview	
Total Arrests	407
Adult Arrests	323
Juvenile Arrests	84
Unknown Age	0
Arrests per 100,000 population	13,028.2
Average number offenses/incident	1.20

Domestic Violence Victims		
Offense	Reported	Cleared
Murder	0	0
Aggravated Assault	14	11
Simple Assault	36	31
Intimidation	6	3
Stalking	0	0
Forcible Rape	0	0
Forcible Sodomy	0	0
Sexual Assault W/Object	0	C
Forcible Fondling	0	0
Incest	0	0
Statutory Rape	0	0
Kidnaping/Abduction	0	0
Total	56	45

TIBRS Group B Arrests		
Offense	Adult	Juvenile
Bad Checks	73	1
Curfew/Vagrancy	0	1
Disorderly Conduct	15	16
DUI	21	0
Drunkenness	14	0
Family-Non Violent	0	0
Liquor Law Violations	3	2
Peeping Tom	0	0
Runaway	0	6
Trespass	2	3
All Other Offenses	96	8
Total Group B	224	37

	Offer	nses	Arre	ests
TIBRS Group A Offenses	Reported	Cleared	Adult	Juvenile
Crimes Against Persons				
Murder	1	1	2	1
Negligent Manslaughter	0	0	0	0
Kidnaping/Abduction	1	0	0	0
Forcible Rape	0	0	0	0
Forcible Sodomy	0	0	0	0
Sexual Assault W/Object	0	0	0	0
Forcible Fondling	1	0	0	0
Incest	0	0	0	0
Statutory Rape	0	0	0	0
Aggravated Assault	41	30	15	3
Simple Assault	76	63	34	14
Intimidation	15	6	6	0
Stalking	0	0	0	0
Crimes Against Property	0	U	U	0
	0	0	0	0
Arson	0	0	0	0
Bribery	0	0	0	0
Burglary	25	8	5	6
Counterfeiting/Forgery	8	6	3	0
Destruction/Damage/Vandalism	43	10	4	3
Embezzlement	10	8	4	0
Extortion/Blackmail	1	0	0	0
Fraud - False Pretenses	11	7	0	1
Fraud - Credit Card/ATM	0	0	0	0
Fraud - Impersonation	2	1	1	0
Fraud - Welfare	0	0	0	0
Fraud - Wire	0	0	0	0
Motor Vehicle Theft	9	1	0	0
Robbery	4	0	0	0
Stolen Property Offenses	1	1	1	0
Theft - Pocket-picking	1	0	0	0
Theft - Purse Snatching	0	0	0	0
Theft - Shoplifting	7	4	1	1
Theft From Building	13	5	3	2
Theft From Coin Machine	0	0	0	0
Theft From Motor Vehicle	15	1	1	0
Theft of Motor Vehicle Parts	7	0	0	0
Theft - All Other Larceny	43	6	5	0
Crimes Against Society				
Drug/Narcotic Violations	17	17	12	12
Drug/Narcotic Equipment Violations	11	11	1	1
Gambling - Betting/Wagering	0	0	0	0
Gambling - Operating/Promoting	0	0	0	0
Gambling - Equipment Violations	0	0	0	0
Gambling - Sports Tampering	0	0	0	0
Pornography/Obscene Material	1	1	1	0
Prostitution	0	0	0	0
Prostitution Assisting/Promoting	0	0	0	0
Weapon Law Violations	7	6	0	3
Total Group A Offenses	371	193	99	47



Newport Police Department - 2008

2007 Population Estimate	7,449
Offense Overview	
Offense Total	1,375
Number Cleared	316
Percent Cleared	22.98 %
Group A Crimes per 100,000 population	18,458.9
Arrest Overview	
Total Arrests	506
Adult Arrests	484
Juvenile Arrests	22
Unknown Age	0
Arrests per 100,000 population	6,792.9
Average number offenses/incident	1.05

Domestic Violence Victims		
Offense	Reported	Cleared
Murder	1	1
Aggravated Assault	14	6
Simple Assault	78	21
Intimidation	6	0
Stalking	6	1
Forcible Rape	4	2
Forcible Sodomy	0	0
Sexual Assault W/Object	0	0
Forcible Fondling	1	0
Incest	0	0
Statutory Rape	0	0
Kidnaping/Abduction	0	0
Total	110	31

TIBRS Group B Arrests		
Offense	Adult	Juvenile
Bad Checks	0	0
Curfew/Vagrancy	1	0
Disorderly Conduct	20	0
DUI	65	1
Drunkenness	66	0
Family-Non Violent	0	0
Liquor Law Violations	0	0
Peeping Tom	0	0
Runaway	0	0
Trespass	14	1
All Other Offenses	68	7
Total Group B	234	9

	Offenses		Arrests	
TIBRS Group A Offenses	Reported	Cleared	Adult	Juvenile
Crimes Against Persons				
Murder	3	3	2	0
Negligent Manslaughter	0	0	0	0
Kidnaping/Abduction	0	0	0	0
Forcible Rape	4	2	1	0
Forcible Sodomy	0	0	0	0
Sexual Assault W/Object	0	0	0	0
Forcible Fondling	2	0	1	0
Incest	0	0	0	0
Statutory Rape	0	0	0	0
Aggravated Assault	62	21	14	2
Simple Assault	204	45	23	0
Intimidation	35	0	0	0
Stalking	12	1	1	0
Crimes Against Property				
Arson	3	0	0	0
Bribery	0	0	0	0
Burglary	125	11	6	0
Counterfeiting/Forgery	31	5	5	0
Destruction/Damage/Vandalism	164	15	10	1
Embezzlement	13	4	0	0
Extortion/Blackmail	1	0	0	0
Fraud - False Pretenses	43	4	2	0
Fraud - Credit Card/ATM	14	1	1	0
Fraud - Impersonation	1	1	1	0
Fraud - Welfare	0	0	0	0
Fraud - Wire	0	0	0	0
Motor Vehicle Theft	52	2	1	0
Robbery	16	4	3	0
Stolen Property Offenses	0	0	0	0
Theft - Pocket-picking	9	0	0	0
Theft - Purse Snatching	4	0	0	0
Theft - Shoplifting	163	131	123	9
Theft From Building	35	3	2	0
Theft From Coin Machine	8	0	0	0
Theft From Motor Vehicle	94	2	1	0
Theft of Motor Vehicle Parts	58	2	2	0
Theft - All Other Larceny	170	10	13	0
Crimes Against Society				
Drug/Narcotic Violations	34	34	28	1
Drug/Narcotic Equipment Violations	10	10	6	0
Gambling - Betting/Wagering	0	0	0	0
Gambling - Operating/Promoting	0	0	0	0
Gambling - Equipment Violations	0	0	0	0
Gambling - Sports Tampering	0	0	0	0
Pornography/Obscene Material	0	0	0	0
Prostitution	1	1	1	0
Prostitution Assisting/Promoting	0	0	0	0
Weapon Law Violations	4	4	3	0
Total Group A Offenses	1,375	316	250	13



Niota Police Department - 2008

2007 Population Estimate	798
Offense Overview	
Offense Total	26
Number Cleared	18
Percent Cleared	69.23 %
Group A Crimes per 100,000 population	3,258.1
Arrest Overview	
Total Arrests	39
Adult Arrests	38
Juvenile Arrests	1
Unknown Age	0
Arrests per 100,000 population	4,887.2
Average number offenses/incident	1.08

Domestic Violence Victims		
Offense	Reported	Cleared
Murder	0	0
Aggravated Assault	0	0
Simple Assault	2	1
Intimidation	0	0
Stalking	0	0
Forcible Rape	0	0
Forcible Sodomy	0	0
Sexual Assault W/Object	0	0
Forcible Fondling	0	0
Incest	0	0
Statutory Rape	0	0
Kidnaping/Abduction	0	0
Total	2	1

TIBRS Group B Arrests		
Offense	Adult	Juvenile
Bad Checks	0	0
Curfew/Vagrancy	0	0
Disorderly Conduct	0	0
DUI	17	0
Drunkenness	2	1
Family-Non Violent	0	0
Liquor Law Violations	0	0
Peeping Tom	0	0
Runaway	0	0
Trespass	0	0
All Other Offenses	3	0
Total Group B	22	1

	Offenses		Arrests	
TIBRS Group A Offenses	Reported	Cleared	Adult	Juvenile
Crimes Against Persons				
Murder	0	0	0	0
Negligent Manslaughter	0	0	0	C
Kidnaping/Abduction	0	0	0	C
Forcible Rape	0	0	0	C
Forcible Sodomy	0	0	0	c
Sexual Assault W/Object	0	0	0	C
Forcible Fondling	0	0	0	c
Incest	0	0	0	c
Statutory Rape	0	0	0	c
Aggravated Assault	0	0	0	c
Simple Assault	3	1	1	c
Intimidation	2	0	0	c
Stalking	0	0	0	c
Crimes Against Property				
Arson	0	0	0	C
Bribery	0	0	0	
Burglary	0	0	0	
Counterfeiting/Forgery		0	0	
Destruction/Damage/Vandalism		0	0	
Embezzlement		0	0	
Extortion/Blackmail		0	0	
Fraud - False Pretenses		0	0	
Fraud - Credit Card/ATM		0	0	
Fraud - Impersonation		1	1	
Fraud - Welfare		0	0	
Fraud - Wire		0	0	
Motor Vehicle Theft		0	0	
Robbery		0	0	
Stolen Property Offenses		0	0	
Theft - Pocket-picking		0	0	
Theft - Purse Snatching		0	0	
Theft - Shoplifting		0	0	
Theft From Building	3	0	0	
Theft From Coin Machine	0	0	0	
Theft From Motor Vehicle		0	0	
Theft of Motor Vehicle Parts		0	0	
Theft - All Other Larceny		0	0	
Crimes Against Society	U	U	U	C
Drug/Narcotic Violations	11	11	10	C
ľ				
Drug/Narcotic Equipment Violations	5	5 0	4	
Gambling - Betting/Wagering			0	
Gambling - Operating/Promoting	0	0	0	
Gambling - Equipment Violations	0	0	0	
Gambling - Sports Tampering	0	0	0	
Pornography/Obscene Material	0	0	0	
Prostitution	0	0	0	C
Prostitution Assisting/Promoting	0	0	0	
Weapon Law Violations	0	0	0	C
Total Group A Offenses	26	18	16	0



Nolensville Police Department - 2008

2007 Population Estimate	2,632
Offense Overview	
Offense Total	98
Number Cleared	21
Percent Cleared	21.43 %
Group A Crimes per 100,000 population	3,723.4
Arrest Overview	
Total Arrests	42
Adult Arrests	36
Juvenile Arrests	6
Unknown Age	0
Arrests per 100,000 population	1,595.7
Average number offenses/incident	1.11

Domestic Violence Victims		
Offense	Reported	Cleared
Murder	0	0
Aggravated Assault	2	2
Simple Assault	6	4
Intimidation	1	1
Stalking	0	0
Forcible Rape	0	0
Forcible Sodomy	0	0
Sexual Assault W/Object	0	0
Forcible Fondling	0	0
Incest	0	0
Statutory Rape	0	0
Kidnaping/Abduction	0	0
Total	9	7

TIBRS Group B Arrests		
Offense	Adult	Juvenile
Bad Checks	0	0
Curfew/Vagrancy	0	2
Disorderly Conduct	0	0
DUI	7	1
Drunkenness	4	0
Family-Non Violent	1	0
Liquor Law Violations	2	0
Peeping Tom	0	0
Runaway	0	1
Trespass	0	0
All Other Offenses	4	1
Total Group B	18	5

	Offer	nses	Arrests	
TIBRS Group A Offenses	Reported	Cleared	Adult	Juvenile
Crimes Against Persons				
Murder	0	0	0	0
Negligent Manslaughter	0	0	0	0
Kidnaping/Abduction	3	0	0	0
Forcible Rape	0	0	0	0
Forcible Sodomy	0	0	0	0
Sexual Assault W/Object	0	0	0	0
Forcible Fondling	0	0	0	0
Incest	0	0	0	0
Statutory Rape	0	0	0	0
Aggravated Assault	7	3	3	0
Simple Assault	12	7	6	0
Intimidation	3	1	1	0
Stalking	0	0	0	0
Crimes Against Property				
Arson	0	0	0	0
Bribery	0	0	0	0
Burglary	6	0	0	0
Counterfeiting/Forgery		0	0	0
Destruction/Damage/Vandalism	31	6	6	0
Embezzlement	0	0	0	0
Extortion/Blackmail		0	0	0
Fraud - False Pretenses		0	0	0
Fraud - Credit Card/ATM		0	0	0
Fraud - Impersonation		0	0	0
Fraud - Welfare		0	0	0
Fraud - Wire		0	0	0
Motor Vehicle Theft		0	0	0
Robbery		0	0	0
Stolen Property Offenses		0	0	0
Theft - Pocket-picking		0	0	0
Theft - Purse Snatching		0	0	٥
Theft - Shoplifting		0	0	0
Theft From Building	11	1	0	0
Theft From Coin Machine	0	0	0	0
Theft From Motor Vehicle	12	0	0	0
Theft of Motor Vehicle Parts	0	0	0	0
Theft - All Other Larceny	10	0	0	0
Crimes Against Society	10	O	O	0
	1	1	2	0
Drug/Narcotic Violations	1	1	2	0
Drug/Narcotic Equipment Violations	2	2	0	1
Gambling - Betting/Wagering	0	0	0	0
Gambling - Operating/Promoting	0	0	0	0
Gambling - Equipment Violations	0	0	0	0
Gambling - Sports Tampering	0	0	0	0
Pornography/Obscene Material	0	0	0	0
Prostitution	0	0	0	0
Prostitution Assisting/Promoting	0	0	0	0
Weapon Law Violations	0	0	0	0
Total Group A Offenses	98	21	18	1



Norris Police Department - 2008

2007 Population Estimate	1,466
Offense Overview	
Offense Total	19
Number Cleared	6
Percent Cleared	31.58 %
Group A Crimes per 100,000 population	1,296.0
Arrest Overview	
Total Arrests	13
Adult Arrests	13
Juvenile Arrests	0
Unknown Age	0
Arrests per 100,000 population	886.8
Average number offenses/incident	1.00

Domestic Violence Victims		
Offense	Reported	Cleared
Murder	0	0
Aggravated Assault	0	0
Simple Assault	1	1
Intimidation	0	0
Stalking	0	0
Forcible Rape	0	0
Forcible Sodomy	0	0
Sexual Assault W/Object	0	0
Forcible Fondling	0	0
Incest	0	0
Statutory Rape	0	0
Kidnaping/Abduction	0	0
Total	1	1

TIBRS Group B Arrests		
Offense	Adult	Juvenile
Bad Checks	0	0
Curfew/Vagrancy	0	0
Disorderly Conduct	1	0
DUI	2	0
Drunkenness	0	0
Family-Non Violent	0	0
Liquor Law Violations	0	0
Peeping Tom	0	0
Runaway	0	0
Trespass	0	0
All Other Offenses	4	0
Total Group B	7	0

	Offenses		Arrests	
TIBRS Group A Offenses	Reported	Cleared	Adult	Juvenile
Crimes Against Persons				
Murder	0	0	0	0
Negligent Manslaughter	0	0	0	0
Kidnaping/Abduction	0	0	0	o
Forcible Rape	0	0	0	o
Forcible Sodomy	0	0	0	c
Sexual Assault W/Object	0	0	0	C
Forcible Fondling	0	0	0	c
Incest	0	0	0	c
Statutory Rape	0	0	0	c
Aggravated Assault	0	0	0	c
Simple Assault	2	1	1	c
Intimidation	1	0	0	c
Stalking	0	0	0	c
Crimes Against Property				
Arson	0	0	0	C
Bribery	0	0	0	c
Burglary	3	2	2	c
Counterfeiting/Forgery	0	0	0	c
Destruction/Damage/Vandalism	2	0	0	c
Embezzlement	0	0	0	c
 Extortion/Blackmail	0	0	0	c
 Fraud - False Pretenses	0	0	0	C
Fraud - Credit Card/ATM	0	0	0	o
Fraud - Impersonation	0	0	0	o c
Fraud - Welfare	0	0	0	c
Fraud - Wire	0	0	0	c
Motor Vehicle Theft	2	1	1	c
Robbery	0	0	0	c
Stolen Property Offenses	0	0	0	C
Theft - Pocket-picking	0	0	0	C
Theft - Purse Snatching	0	0	0	C
Theft - Shoplifting	0	0	0	C
Theft From Building	1	0	0	C
Theft From Coin Machine	0	0	0	C
Theft From Motor Vehicle	2	1	1	C
Theft of Motor Vehicle Parts	1	0	0	C
Theft - All Other Larceny	4	0	0	C
Crimes Against Society				
Drug/Narcotic Violations	0	0	0	C
Drug/Narcotic Equipment Violations	0	0	0	C
Gambling - Betting/Wagering	0	0	0	C
Gambling - Operating/Promoting	0	0	0	
Gambling - Equipment Violations	0	0	0	C
Gambling - Sports Tampering	0	0	0	
Pornography/Obscene Material	0	0	0	
Prostitution	0	0	0	
Prostitution Assisting/Promoting	0	0	0	
Weapon Law Violations		1	1	



Oak Ridge Police Department - 2008

2007 Population Estimate	27,514
Offense Overview	
Offense Total	3,128
Number Cleared	1,112
Percent Cleared	35.55 %
Group A Crimes per 100,000 population	11,368.8
Arrest Overview	
Total Arrests	1,314
Adult Arrests	1,205
Juvenile Arrests	109
Unknown Age	0
Arrests per 100,000 population	4,775.8
Average number offenses/incident	1.13

Domestic Violence Victims		
Offense	Reported	Cleared
Murder	0	0
Aggravated Assault	16	12
Simple Assault	203	146
Intimidation	15	10
Stalking	2	2
Forcible Rape	1	0
Forcible Sodomy	0	0
Sexual Assault W/Object	1	0
Forcible Fondling	0	0
Incest	0	0
Statutory Rape	0	0
Kidnaping/Abduction	1	0
Total	239	170

TIBRS Group B Arrests		
Offense	Adult	Juvenile
Bad Checks	0	0
Curfew/Vagrancy	0	0
Disorderly Conduct	23	5
DUI	110	1
Drunkenness	114	0
Family-Non Violent	3	0
Liquor Law Violations	3	1
Peeping Tom	0	0
Runaway	0	13
Trespass	22	2
All Other Offenses	59	3
Total Group B	334	25

	Offer	nses	Arre	ests
TIBRS Group A Offenses	Reported	Cleared	Adult	Juvenile
Crimes Against Persons				
Murder	0	0	0	0
Negligent Manslaughter	0	0	0	0
Kidnaping/Abduction	2	1	1	0
Forcible Rape	11	1	1	0
Forcible Sodomy	1	0	0	0
Sexual Assault W/Object	1	0	0	0
Forcible Fondling	4	0	0	0
Incest	0	0	0	0
Statutory Rape	1	1	0	0
Aggravated Assault	79	52	37	2
Simple Assault	327	199	155	13
Intimidation	55	31	10	2
Stalking	3	3	3	0
Crimes Against Property	9	9	3	0
Arson	9	1	0	1
		· ·	0	·
Bribery	0	0	0	0
Burglary	429	49	31	7
Counterfeiting/Forgery	116	39	33	0
Destruction/Damage/Vandalism	299	46	16	3
Embezzlement	32	20	16	1
Extortion/Blackmail	0	0	0	0
Fraud - False Pretenses	57	14	10	0
Fraud - Credit Card/ATM	133	32	17	0
Fraud - Impersonation	76	27	23	0
Fraud - Welfare	0	0	0	0
Fraud - Wire	2	0	0	0
Motor Vehicle Theft	86	20	14	1
Robbery	34	15	18	0
Stolen Property Offenses	42	39	34	1
Theft - Pocket-picking	4	1	0	0
Theft - Purse Snatching	0	0	0	0
Theft - Shoplifting	124	115	115	32
Theft From Building	338	80	63	7
Theft From Coin Machine	8	2	4	0
Theft From Motor Vehicle	238	16	11	2
Theft of Motor Vehicle Parts	105	2	3	0
Theft - All Other Larceny	200	16	24	0
Crimes Against Society				
Drug/Narcotic Violations	194	173	167	10
Drug/Narcotic Equipment Violations	89	89	47	0
Gambling - Betting/Wagering	0	0	0	0
Gambling - Operating/Promoting	0	0	0	0
Gambling - Equipment Violations	0	0	0	0
Gambling - Sports Tampering	0	0	0	0
Pornography/Obscene Material	0	0	0	0
Prostitution		0	0	0
Prostitution Assisting/Promoting		0	0	0
Weapon Law Violations	29	28	18	2
Total Group A Offenses	3,128	1,112	871	84
Total Group A Offenses	3,120	1,112	0/1	04



Oakland Police Department - 2008

2007 Population Estimate	4,170
Offense Overview	
Offense Total	121
Number Cleared	83
Percent Cleared	68.60 %
Group A Crimes per 100,000 population	2,901.7
Arrest Overview	
Total Arrests	106
Adult Arrests	84
Juvenile Arrests	22
Unknown Age	0
Arrests per 100,000 population	2,542.0
Average number offenses/incident	1.17

Domestic Violence Victims		
Offense	Reported	Cleared
Murder	0	0
Aggravated Assault	0	0
Simple Assault	15	14
Intimidation	1	1
Stalking	0	0
Forcible Rape	0	0
Forcible Sodomy	0	0
Sexual Assault W/Object	0	0
Forcible Fondling	0	0
Incest	0	0
Statutory Rape	0	0
Kidnaping/Abduction	0	0
Total	16	15

TIBRS Group B Arrests		
Offense	Adult	Juvenile
Bad Checks	0	0
Curfew/Vagrancy	0	0
Disorderly Conduct	1	1
DUI	23	0
Drunkenness	0	2
Family-Non Violent	0	0
Liquor Law Violations	4	1
Peeping Tom	0	0
Runaway	0	0
Trespass	0	0
All Other Offenses	0	0
Total Group B	28	4

	Offenses		Arrests	
TIBRS Group A Offenses	Reported	Cleared	Adult	Juvenile
Crimes Against Persons				
Murder	0	0	0	0
Negligent Manslaughter	0	0	0	0
Kidnaping/Abduction	0	0	0	0
Forcible Rape	0	0	0	0
Forcible Sodomy	0	0	0	0
Sexual Assault W/Object	0	0	0	0
Forcible Fondling	0	0	0	0
Incest	0	0	0	0
Statutory Rape	0	0	0	0
Aggravated Assault	4	4	2	1
Simple Assault	21	20	14	4
Intimidation	5	4	2	0
Stalking	0	0	0	0
Crimes Against Property	Ü	, and the second	, and the second	
Arson	0	0	0	0
Bribery	0	0	0	
Burglary	6	0	0	0
Counterfeiting/Forgery	3	2	1	1
Destruction/Damage/Vandalism	7	2	1	0
Embezzlement	1	1	1	
Extortion/Blackmail	0	0	0	
Fraud - False Pretenses	0	0	0	
Fraud - Credit Card/ATM	5	5	1	3
Fraud - Impersonation	1	1	0	0
Fraud - Welfare	0	0	0	
Fraud - Wire	1	1	1	
Motor Vehicle Theft	3		-	1
Robbery	1	0	0	0
Stolen Property Offenses	2	2	-	
Theft - Pocket-picking		0	0	
	0	0	0	0
Theft - Purse Snatching	0	5	_	1
Theft - Shoplifting	5		5	0
Theft From Building Theft From Coin Machine	2	0	0	0
Theft From Motor Vehicle	1	0	0	0
Theft of Motor Vehicle Parts	4	0	0	0
Theft - All Other Larceny	3 11	1	1	0
Crimes Against Society	1 1	I	ı	U
Drug/Narcotic Violations	18	18	18	4
		8		1
Drug/Narcotic Equipment Violations Gambling - Betting/Wagering	8	0	3	0
				l
Gambling - Operating/Promoting	1	0	0	0
Gambling - Equipment Violations			0	
Gambling - Sports Tampering	0	0	0	0
Pornography/Obscene Material	0	0	0	0
Prostitution	0	0	0	0
Prostitution Assisting/Promoting	0	0	0	0
Weapon Law Violations	7	7	2	4
Total Group A Offenses	121	83	56	18



Crime in Tennessee 2008 Low data 06 - 12/08. Please check www.tncrimeonline.com for updated data.

Obion Police Department - 2008

2007 Population Estimate	1,080
Offense Overview	
Offense Total	83
Number Cleared	57
Percent Cleared	68.67 %
Group A Crimes per 100,000 population	7,685.2
Arrest Overview	
Total Arrests	51
Adult Arrests	50
Juvenile Arrests	1
Unknown Age	0
Arrests per 100,000 population	4,722.2
Average number offenses/incident	1.00

Domestic Violence Victims		
Offense	Reported	Cleared
Murder	0	C
Aggravated Assault	0	C
Simple Assault	5	5
Intimidation	2	2
Stalking	0	C
Forcible Rape	0	C
Forcible Sodomy	0	C
Sexual Assault W/Object	0	O
Forcible Fondling	0	C
Incest	0	C
Statutory Rape	0	0
Kidnaping/Abduction	0	0
Total	7	7

TIBRS Group B Arrests		
Offense	Adult	Juvenile
Bad Checks	21	0
Curfew/Vagrancy	0	0
Disorderly Conduct	0	0
DUI	4	0
Drunkenness	6	0
Family-Non Violent	0	0
Liquor Law Violations	0	0
Peeping Tom	0	0
Runaway	0	1
Trespass	0	0
All Other Offenses	2	0
Total Group B	33	1

	Offenses		Arrests	
TIBRS Group A Offenses	Reported	Cleared	Adult	Juvenile
Crimes Against Persons				
Murder	0	0	0	0
Negligent Manslaughter	0	0	0	0
Kidnaping/Abduction	0	0	0	0
Forcible Rape	0	0	0	0
Forcible Sodomy	0	0	0	0
Sexual Assault W/Object	0	0	0	0
Forcible Fondling	0	0	0	0
Incest	0	0	0	0
Statutory Rape	0	0	0	0
Aggravated Assault	0	0	0	0
Simple Assault	9	9	6	0
Intimidation	8	7	2	0
Stalking	0	0	0	0
Crimes Against Property	Ü	Ü	Ü	,
Arson	1	0	0	0
Bribery	0	0	0	0
Burglary	0	0	0	
• •	-	_	-	0
Counterfeiting/Forgery	10	10	0	0
Destruction/Damage/Vandalism	6	1	0	0
Embezzlement	0	0	0	0
Extortion/Blackmail	0	0	0	0
Fraud - False Pretenses	8	8	1	0
Fraud - Credit Card/ATM	2	2	0	0
Fraud - Impersonation	2	1	0	0
Fraud - Welfare	0	0	0	0
Fraud - Wire	1	0	0	0
Motor Vehicle Theft	0	0	0	0
Robbery	0	0	0	0
Stolen Property Offenses	0	0	0	0
Theft - Pocket-picking	0	0	0	0
Theft - Purse Snatching	0	0	0	0
Theft - Shoplifting	0	0	0	0
Theft From Building	3	2	1	0
Theft From Coin Machine	0	0	0	0
Theft From Motor Vehicle	7	0	0	0
Theft of Motor Vehicle Parts	1	0	0	0
Theft - All Other Larceny	11	3	3	0
Crimes Against Society				
Drug/Narcotic Violations	14	14	4	0
Drug/Narcotic Equipment Violations	0	0	0	0
Gambling - Betting/Wagering	0	0	0	0
Gambling - Operating/Promoting	0	0	0	0
Gambling - Equipment Violations	0	0	0	0
Gambling - Sports Tampering	0	0	0	0
Pornography/Obscene Material	0	0	0	0
Prostitution	0	0	0	0
Prostitution Assisting/Promoting	0	0	0	0
Weapon Law Violations	0	0	0	0
Total Group A Offenses	83	57	17	0



Oliver Springs Police Department - 2008

2007 Population Estimate	3,312
Offense Overview	
Offense Total	280
Number Cleared	181
Percent Cleared	64.64 %
Group A Crimes per 100,000 population	8,454.1
Arrest Overview	
Total Arrests	536
Adult Arrests	531
Juvenile Arrests	5
Unknown Age	0
Arrests per 100,000 population	16,183.6
Average number offenses/incident	1.14

Domestic Violence Victims		
Offense	Reported	Cleared
Murder	0	0
Aggravated Assault	0	0
Simple Assault	14	14
Intimidation	1	1
Stalking	0	0
Forcible Rape	0	0
Forcible Sodomy	0	0
Sexual Assault W/Object	0	0
Forcible Fondling	1	1
Incest	0	0
Statutory Rape	0	0
Kidnaping/Abduction	0	0
Total	16	16

TIBRS Group B Arrests		
Offense	Adult	Juvenile
Bad Checks	8	0
Curfew/Vagrancy	0	0
Disorderly Conduct	12	0
DUI	33	0
Drunkenness	16	0
Family-Non Violent	0	0
Liquor Law Violations	2	0
Peeping Tom	0	0
Runaway	0	0
Trespass	6	0
All Other Offenses	282	0
Total Group B	359	0

	Offenses		Arrests	
TIBRS Group A Offenses	Reported	Cleared	Adult	Juvenile
Crimes Against Persons				
Murder	0	0	0	0
Negligent Manslaughter	0	0	0	0
Kidnaping/Abduction	0	0	0	0
Forcible Rape	0	0	0	0
Forcible Sodomy	0	0	0	0
Sexual Assault W/Object	0	0	0	0
Forcible Fondling	1	1	1	0
Incest	0	0	0	0
Statutory Rape	0	0	0	0
Aggravated Assault	3	3	3	0
Simple Assault	23	20	17	1
Intimidation	2	2	1	0
Stalking	0	0	0	0
Crimes Against Property				
Arson	0	0	0	0
Bribery	0	0	0	0
Burglary	21	4	6	0
Counterfeiting/Forgery	2	1	1	
Destruction/Damage/Vandalism	17	7	2	0
Embezzlement		0		
Extortion/Blackmail	0	0	0	0
Fraud - False Pretenses	0		_	
Fraud - Faise Pretenses Fraud - Credit Card/ATM	2	1	0	0
	2	3	0	0
Fraud - Impersonation Fraud - Welfare	0	0	0	0
Fraud - Wire			_	
Motor Vehicle Theft	0	0	0	0
	12	3	1	1
Robbery	0	0	0	0
Stolen Property Offenses	1	1	1	0
Theft - Pocket-picking	0	0	0	0
Theft - Purse Snatching	'	1	_	0
Theft - Shoplifting	16	15	11	0
Theft From Building	18	4	4	0
Theft From Coin Machine	0	0	0	0
Theft From Motor Vehicle	20	3	1	1
Theft of Motor Vehicle Parts	4	2	3	0
Theft - All Other Larceny	29	7	6	2
Crimes Against Society				
Drug/Narcotic Violations	81	81	86	0
Drug/Narcotic Equipment Violations	20	20	23	0
Gambling - Betting/Wagering	0	0	0	0
Gambling - Operating/Promoting	0	0	0	0
Gambling - Equipment Violations	0	0	0	0
Gambling - Sports Tampering	0	0	0	0
Pornography/Obscene Material	0	0	0	0
Prostitution	0	0	0	0
Prostitution Assisting/Promoting	0	0	0	0
Weapon Law Violations	2	2	1	0
Total Group A Offenses	280	181	172	5



Oneida Police Department - 2008

2007 Population Estimate	3,850
Offense Overview	
Offense Total	592
Number Cleared	328
Percent Cleared	55.41 %
Group A Crimes per 100,000 population	15,376.6
Arrest Overview	
Total Arrests	435
Adult Arrests	392
Juvenile Arrests	43
Unknown Age	0
Arrests per 100,000 population	11,298.7
Average number offenses/incident	1.22

Domestic Violence Victims		
Offense	Reported	Cleared
Murder	0	0
Aggravated Assault	4	3
Simple Assault	29	24
Intimidation	11	4
Stalking	2	0
Forcible Rape	0	0
Forcible Sodomy	0	0
Sexual Assault W/Object	0	0
Forcible Fondling	0	0
Incest	0	0
Statutory Rape	1	1
Kidnaping/Abduction	1	1
Total	48	33

TIBRS Group B Arrests		
Offense	Adult	Juvenile
Bad Checks	1	0
Curfew/Vagrancy	0	0
Disorderly Conduct	13	1
DUI	28	0
Drunkenness	31	1
Family-Non Violent	1	0
Liquor Law Violations	24	8
Peeping Tom	0	0
Runaway	0	2
Trespass	2	0
All Other Offenses	18	0
Total Group B	118	12

	Offenses		Arrests	
TIBRS Group A Offenses	Reported	Cleared	Adult	Juvenile
Crimes Against Persons				
Murder	0	0	0	0
Negligent Manslaughter	0	0	0	0
Kidnaping/Abduction	1	1	1	0
Forcible Rape	0	0	0	0
Forcible Sodomy	0	0	0	0
Sexual Assault W/Object	0	0	0	0
Forcible Fondling	0	0	0	0
Incest	0	0	0	0
Statutory Rape	3	3	3	0
Aggravated Assault	26	21	16	0
Simple Assault	79	59	36	8
Intimidation	50	16	15	0
Stalking	5	1	1	0
Crimes Against Property				
Arson	0	0	0	0
Bribery	0	0	0	0
Burglary	60	15	16	2
Counterfeiting/Forgery	14	9	7	0
Destruction/Damage/Vandalism	78	25	15	10
 Embezzlement	1	1	1	0
Extortion/Blackmail	0	0	0	0
Fraud - False Pretenses	12	8	3	0
Fraud - Credit Card/ATM	5	3	4	0
Fraud - Impersonation	2	2	1	0
Fraud - Welfare	0	0	0	0
Fraud - Wire	0	0	0	0
Motor Vehicle Theft	3	2	1	0
Robbery	1	0	0	0
Stolen Property Offenses	0	0	0	0
Theft - Pocket-picking	0	0	0	0
Theft - Purse Snatching	0	0	0	0
Theft - Shoplifting	59	56	63	6
Theft From Building	24	4	4	0
Theft From Coin Machine	6	2	0	0
Theft From Motor Vehicle	36	11	13	0
Theft of Motor Vehicle Parts	6	2	2	2
Theft - All Other Larceny	39	8	6	0
Crimes Against Society				
Drug/Narcotic Violations	47	46	48	1
Drug/Narcotic Equipment Violations	27	25	14	1
Gambling - Betting/Wagering	0	0	0	0
Gambling - Operating/Promoting	0	0	0	0
Gambling - Equipment Violations	0	0	0	0
Gambling - Sports Tampering	0	0	0	0
Pornography/Obscene Material	0	0	0	0
Prostitution	0	0	0	0
Prostitution Assisting/Promoting	0	0	0	0
Weapon Law Violations	8	8	4	1
Total Group A Offenses	592	328	274	31



Paris Police Department - 2008

2007 Population Estimate	9,920
Offense Overview	
Offense Total	1,126
Number Cleared	459
Percent Cleared	40.76 %
Group A Crimes per 100,000 population	11,350.8
Arrest Overview	
Total Arrests	656
Adult Arrests	572
Juvenile Arrests	84
Unknown Age	0
Arrests per 100,000 population	6,612.9
Average number offenses/incident	1.13

Domestic Violence Victims		
Offense	Reported	Cleared
Murder	0	0
Aggravated Assault	9	7
Simple Assault	86	59
Intimidation	7	3
Stalking	1	1
Forcible Rape	1	0
Forcible Sodomy	0	0
Sexual Assault W/Object	0	0
Forcible Fondling	0	0
Incest	0	0
Statutory Rape	0	0
Kidnaping/Abduction	0	0
Total	104	70

TIBRS Group B Arrests		
Offense	Adult	Juvenile
Bad Checks	0	0
Curfew/Vagrancy	0	10
Disorderly Conduct	8	0
DUI	49	1
Drunkenness	76	0
Family-Non Violent	0	0
Liquor Law Violations	19	13
Peeping Tom	0	0
Runaway	0	6
Trespass	17	2
All Other Offenses	29	2
Total Group B	198	34

	Offer	ises	Arre	ests
TIBRS Group A Offenses	Reported	Cleared	Adult	Juvenile
Crimes Against Persons				
Murder	0	0	0	0
Negligent Manslaughter	0	0	0	0
Kidnaping/Abduction	0	0	0	0
Forcible Rape	4	0	0	0
Forcible Sodomy	0	0	0	0
Sexual Assault W/Object	0	0	0	0
Forcible Fondling	7	2	2	0
Incest	0	0	0	0
Statutory Rape	2	1	1	0
Aggravated Assault	40	24	19	3
Simple Assault	127	70	59	4
Intimidation	26	4	4	0
Stalking	2	2	2	0
Crimes Against Property				
Arson	2	1	1	0
Bribery	0	0	0	0
Burglary	169	18	16	0
Counterfeiting/Forgery	17	6	3	0
Destruction/Damage/Vandalism	97	11	10	0
Embezzlement	13	9	9	0
Extortion/Blackmail	0	0	0	0
Fraud - False Pretenses	27	12	8	0
Fraud - Credit Card/ATM	5	0	0	0
Fraud - Impersonation	8	7	6	0
Fraud - Welfare	0	0	0	0
Fraud - Wire	0	0	0	0
Motor Vehicle Theft	13	6	4	2
Robbery	9	4	4	0
Stolen Property Offenses	2	1	1	0
Theft - Pocket-picking	1	0	0	0
Theft - Purse Snatching	0	0	0	0
Theft - Shoplifting	76	74	67	11
Theft From Building	99	6	4	0
Theft From Coin Machine	4	1	0	0
Theft From Motor Vehicle	60	3	1	0
Theft of Motor Vehicle Parts	23	2	1	0
Theft - All Other Larceny	102	6	6	0
Crimes Against Society				
Drug/Narcotic Violations	119	118	116	29
Drug/Narcotic Equipment Violations	59	59	24	0
Gambling - Betting/Wagering	0	0	0	0
Gambling - Operating/Promoting	0	0	0	0
Gambling - Equipment Violations	0	0	0	0
Gambling - Sports Tampering	0	0	0	0
Pornography/Obscene Material	o	0	0	0
Prostitution	0	0	0	0
Prostitution Assisting/Promoting	o	0	0	0
Weapon Law Violations	13	12	6	1
Total Group A Offenses	1,126	459	374	50



Parsons Police Department - 2008

2007 Population Estimate	2,363
Offense Overview	
Offense Total	76
Number Cleared	18
Percent Cleared	23.68 %
Group A Crimes per 100,000 population	3,216.3
Arrest Overview	
Total Arrests	44
Adult Arrests	41
Juvenile Arrests	3
Unknown Age	0
Arrests per 100,000 population	1,862.0
Average number offenses/incident	1.17

Domestic Violence Victims		
Offense	Reported	Cleared
Murder	0	0
Aggravated Assault	0	0
Simple Assault	5	1
Intimidation	1	0
Stalking	0	0
Forcible Rape	0	0
Forcible Sodomy	0	0
Sexual Assault W/Object	0	0
Forcible Fondling	0	0
Incest	0	0
Statutory Rape	0	0
Kidnaping/Abduction	0	0
Total	6	1

TIBRS Group B Arrests		
Offense	Adult	Juvenile
Bad Checks	0	0
Curfew/Vagrancy	0	0
Disorderly Conduct	2	1
DUI	10	0
Drunkenness	14	1
Family-Non Violent	0	0
Liquor Law Violations	0	0
Peeping Tom	0	0
Runaway	0	0
Trespass	1	0
All Other Offenses	2	0
Total Group B	29	2

	Offer	ıses	Arre	ests
TIBRS Group A Offenses	Reported	Cleared	Adult	Juvenile
Crimes Against Persons				
Murder	0	0	0	0
Negligent Manslaughter	0	0	0	0
Kidnaping/Abduction	0	0	0	0
Forcible Rape	0	0	0	0
Forcible Sodomy	0	0	0	0
Sexual Assault W/Object	0	0	0	0
Forcible Fondling	0	0	0	0
Incest	0	0	0	0
Statutory Rape	0	0	0	0
Aggravated Assault	4	1	1	0
Simple Assault	8	2	2	0
Intimidation	2	0	0	0
Stalking	0	0	0	0
Crimes Against Property				
Arson	0	0	0	0
Bribery	0	0	0	0
Burglary	8	1	0	1
Counterfeiting/Forgery	3	0	0	0
Destruction/Damage/Vandalism	12	5	2	0
Embezzlement	0	0	0	0
Extortion/Blackmail	0	0	0	0
Fraud - False Pretenses	3	0	0	0
Fraud - Credit Card/ATM	0	0	0	0
Fraud - Impersonation	0	0	0	0
Fraud - Welfare	0	0	0	0
Fraud - Wire	0	0	0	0
Motor Vehicle Theft	3	0	0	0
Robbery	0	0	0	0
Stolen Property Offenses	2	2	1	0
Theft - Pocket-picking	0	0	0	0
Theft - Purse Snatching	0	0	0	0
Theft - Shoplifting	3	1	1	0
Theft From Building	5	1	1	0
Theft From Coin Machine		0	0	0
Theft From Motor Vehicle	4	0	0	0
Theft of Motor Vehicle Parts	2	0	0	0
Theft - All Other Larceny	13	1	2	0
Crimes Against Society				
Drug/Narcotic Violations	2	2	2	0
Drug/Narcotic Equipment Violations	1	1	0	0
Gambling - Betting/Wagering		0	0	0
Gambling - Operating/Promoting		0	0	0
Gambling - Equipment Violations		0	0	0
Gambling - Sports Tampering		0	0	0
Pornography/Obscene Material		0	0	
Prostitution		0	0	0
Prostitution Assisting/Promoting		0	0	
Weapon Law Violations	1	1	0	0
Total Group A Offenses	76	18	12	1
Total Group A Offenses	10	10	12	'



Petersburg Police Department - 2008

2007 Population Estimate	596
Offense Overview	
Offense Total	27
Number Cleared	7
Percent Cleared	25.93 %
Group A Crimes per 100,000 population	4,530.2
Arrest Overview	
Total Arrests	35
Adult Arrests	32
Juvenile Arrests	3
Unknown Age	0
Arrests per 100,000 population	5,872.5
Average number offenses/incident	1.04

Domestic Violence Victims		
Offense	Reported	Cleared
Murder	0	0
Aggravated Assault	0	0
Simple Assault	3	1
Intimidation	1	0
Stalking	0	0
Forcible Rape	0	0
Forcible Sodomy	0	0
Sexual Assault W/Object	0	0
Forcible Fondling	0	0
Incest	0	0
Statutory Rape	0	0
Kidnaping/Abduction	0	0
Total	4	1

TIBRS Group B Arrests		
Offense	Adult	Juvenile
Bad Checks	0	0
Curfew/Vagrancy	0	0
Disorderly Conduct	3	0
DUI	7	0
Drunkenness	1	0
Family-Non Violent	1	0
Liquor Law Violations	0	0
Peeping Tom	0	0
Runaway	0	0
Trespass	0	0
All Other Offenses	13	1
Total Group B	25	1

	Offer	nses	Arre	ests
TIBRS Group A Offenses	Reported	Cleared	Adult	Juvenile
Crimes Against Persons				
Murder	0	0	0	0
Negligent Manslaughter	0	0	0	0
Kidnaping/Abduction	0	0	0	0
Forcible Rape	0	0	0	0
Forcible Sodomy	0	0	0	0
Sexual Assault W/Object	0	0	0	0
Forcible Fondling	o	0	0	0
Incest	0	0	0	0
Statutory Rape	o	0	0	0
Aggravated Assault	1	0	0	0
Simple Assault	6	1	1	0
Intimidation	3	0	0	0
Stalking	0	0	0	0
Crimes Against Property				
Arson	0	0	0	0
Bribery	0	0	0	0
Burglary	3	0	0	0
Counterfeiting/Forgery		0	0	0
Destruction/Damage/Vandalism	2	1	0	2
Embezzlement		0	0	0
Extortion/Blackmail	0	0	0	0
Fraud - False Pretenses		0	0	0
Fraud - Credit Card/ATM		0	0	0
Fraud - Impersonation		0	0	0
Fraud - Welfare	0	0	0	0
Fraud - Wire		0	0	0
Motor Vehicle Theft	2	0	0	0
Robbery		0	0	0
Stolen Property Offenses		0	0	0
Theft - Pocket-picking	0	0	0	0
Theft - Purse Snatching		0	0	0
Theft - Shoplifting	0	0	0	0
Theft From Building	4	1	1	0
Theft From Coin Machine	0	0	0	0
Theft From Motor Vehicle		0	0	0
Theft of Motor Vehicle Parts		0	0	0
Theft - All Other Larceny	3	1	2	0
Crimes Against Society			_	,
Drug/Narcotic Violations	3	3	3	0
Drug/Narcotic Equipment Violations		0	0	0
Gambling - Betting/Wagering		0	0	0
Gambling - Operating/Promoting	0	0	0	0
Gambling - Equipment Violations		0	0	0
Gambling - Sports Tampering		0	0	0
Pornography/Obscene Material	0	0	0	0
Prostitution	0	0	0	0
Prostitution Assisting/Promoting	0	0	0	0
Weapon Law Violations	0	0	0	0
Total Group A Offenses	27	7	7	2
Total Group A Offenses	21	,	/	4



Pigeon Forge Police Department - 2008

2007 Population Estimate	6,119
Offense Overview	
Offense Total	1,510
Number Cleared	435
Percent Cleared	28.81 %
Group A Crimes per 100,000 population	24,677.2
Arrest Overview	
Total Arrests	840
Adult Arrests	747
Juvenile Arrests	93
Unknown Age	0
Arrests per 100,000 population	13,727.7
Average number offenses/incident	1.10

Domestic Violence Victims		
Offense	Reported	Cleared
Murder	0	0
Aggravated Assault	16	15
Simple Assault	75	43
Intimidation	32	5
Stalking	3	0
Forcible Rape	3	0
Forcible Sodomy	0	0
Sexual Assault W/Object	0	0
Forcible Fondling	1	0
Incest	0	0
Statutory Rape	1	1
Kidnaping/Abduction	1	1
Total	132	65

TIBRS Group B Arrests		
Offense	Adult	Juvenile
Bad Checks	0	0
Curfew/Vagrancy	1	0
Disorderly Conduct	28	20
DUI	95	2
Drunkenness	131	0
Family-Non Violent	1	0
Liquor Law Violations	121	14
Peeping Tom	0	0
Runaway	0	7
Trespass	4	0
All Other Offenses	18	10
Total Group B	399	53

	Offenses		Arrests	
TIBRS Group A Offenses	Reported	Cleared	Adult	Juvenile
Crimes Against Persons				
Murder	0	0	0	0
Negligent Manslaughter	0	0	0	0
Kidnaping/Abduction	2	1	0	0
Forcible Rape	10	3	1	0
Forcible Sodomy	2	1	0	0
Sexual Assault W/Object	0	0	0	0
Forcible Fondling	5	2	2	0
Incest	0	0	0	0
Statutory Rape	5	1	1	0
Aggravated Assault	48	30	21	4
Simple Assault	132	52	45	6
Intimidation	78	7	5	1
Stalking	7	2	2	0
Crimes Against Property				
Arson	6	0	0	0
Bribery		0	0	0
Burglary	274	10	12	0
Counterfeiting/Forgery	37	14	11	0
Destruction/Damage/Vandalism	121	14	8	3
Embezzlement	34	10	10	0
Extortion/Blackmail	0	0	0	0
Fraud - False Pretenses	33	4	1	0
Fraud - Credit Card/ATM	25	2	1	0
Fraud - Impersonation	31	29	22	0
Fraud - Welfare	0	0	0	0
Fraud - Wire		0	0	0
Motor Vehicle Theft	50	2	4	0
Robbery	15	4	3	0
Stolen Property Offenses	0	0	0	0
Theft - Pocket-picking	0	0	0	0
Theft - Purse Snatching	0	0	0	0
Theft - Shoplifting	55	32	32	11
Theft From Building	100	7	32 7	2
Theft From Coin Machine	33	2	3	0
Theft From Motor Vehicle	88	8	3 11	0
Theft of Motor Vehicle Parts	21	0		0
Theft - All Other Larceny	100	6	0 5	0
Crimes Against Society	100	0	5	U
	444	440	444	4.4
Drug/Narcotic Violations	114	113	111	11
Drug/Narcotic Equipment Violations	61	59	20	1
Gambling - Betting/Wagering	0	0	0	0
Gambling - Operating/Promoting	0	0	0	0
Gambling - Equipment Violations	0	0	0	0
Gambling - Sports Tampering	0	0	0	0
Pornography/Obscene Material	2	2	2	0
Prostitution	0	0	0	0
Prostitution Assisting/Promoting	1	1	1	0
Weapon Law Violations	19	17	7	1
Total Group A Offenses	1,510	435	348	40



Pikeville Police Department - 2008

2007 Population Estimate	1,887
Offense Overview	
Offense Total	61
Number Cleared	34
Percent Cleared	55.74 %
Group A Crimes per 100,000 population	3,232.6
Arrest Overview	
Total Arrests	60
Adult Arrests	60
Juvenile Arrests	0
Unknown Age	0
Arrests per 100,000 population	3,179.7
Average number offenses/incident	1.07

Domestic Violence Victims		
Offense	Reported	Cleared
Murder	0	0
Aggravated Assault	2	2
Simple Assault	3	3
Intimidation	0	0
Stalking	0	0
Forcible Rape	0	0
Forcible Sodomy	0	0
Sexual Assault W/Object	0	0
Forcible Fondling	0	0
Incest	0	0
Statutory Rape	0	0
Kidnaping/Abduction	0	0
Total	5	5

TIBRS Group B Arrests		
Offense	Adult	Juvenile
Bad Checks	0	0
Curfew/Vagrancy	0	0
Disorderly Conduct	1	0
DUI	14	0
Drunkenness	13	0
Family-Non Violent	1	0
Liquor Law Violations	1	0
Peeping Tom	0	0
Runaway	0	0
Trespass	1	0
All Other Offenses	0	0
Total Group B	31	0

	Offer	ises	Arre	ests
TIBRS Group A Offenses	Reported	Cleared	Adult	Juvenile
Crimes Against Persons				
Murder	0	0	0	0
Negligent Manslaughter	0	0	0	0
Kidnaping/Abduction	0	0	0	0
Forcible Rape	0	0	0	0
Forcible Sodomy	0	0	0	0
Sexual Assault W/Object	0	0	0	0
Forcible Fondling	1	0	0	0
Incest	0	0	0	0
Statutory Rape	0	0	0	C
Aggravated Assault	4	2	2	0
Simple Assault	5	5	5	0
Intimidation	0	0	0	0
Stalking	0	0	0	0
Crimes Against Property				
Arson	0	0	0	0
Bribery	0	0	0	0
Burglary		0	0	0
Counterfeiting/Forgery		0	0	0
Destruction/Damage/Vandalism	9	1	1	0
Embezzlement	0	0	0	0
Extortion/Blackmail	0	0	0	
Fraud - False Pretenses	0	0	0	
Fraud - Credit Card/ATM	0	0	0	
Fraud - Impersonation	0	0	0	0
Fraud - Welfare	0	0	0	
Fraud - Wire		0	0	0
Motor Vehicle Theft	2	1	1	
Robbery	0	0	0	
l '		0	_	_
Stolen Property Offenses	0	_	0	0
Theft - Pocket-picking Theft - Purse Snatching	0	0	0	0
	'	1	1	Ĭ
Theft - Shoplifting	1			0
Theft From Building Theft From Coin Machine	9	0	0	0
Theft From Coin Machine Theft From Motor Vehicle	0	0	0	0
	9	5	1	0
Theft All Other Lerenny	0 2	0	0	0
Theft - All Other Larceny Crimes Against Society		ı	I	U
Drug/Narcotic Violations	12	12	13	0
"				_
Drug/Narcotic Equipment Violations	5	5 0	3	0
Gambling - Betting/Wagering		0	0	0
Gambling - Operating/Promoting	0		0	
Gambling - Equipment Violations	0	0	0	
Gambling - Sports Tampering	0	0	0	0
Pornography/Obscene Material	0	0	0	0
Prostitution	0	0	0	0
Prostitution Assisting/Promoting	0	0	0	0
Weapon Law Violations	1	1	1	0
Total Group A Offenses	61	34	29	C



No 01/08 data. Please check www.tncrimeonline.com for updated data.

Piperton Police Department - 2008

2007 Population Estimate	1,163
Offense Overview	
Offense Total	67
Number Cleared	28
Percent Cleared	41.79 %
Group A Crimes per 100,000 population	5,761.0
Arrest Overview	
Total Arrests	61
Adult Arrests	60
Juvenile Arrests	1
Unknown Age	0
Arrests per 100,000 population	5,245.1
Average number offenses/incident	1.10

Domestic Violence Victims		
Offense	Reported	Cleared
Murder	0	0
Aggravated Assault	0	0
Simple Assault	2	2
Intimidation	1	1
Stalking	0	0
Forcible Rape	0	0
Forcible Sodomy	0	0
Sexual Assault W/Object	0	0
Forcible Fondling	0	0
Incest	0	0
Statutory Rape	0	0
Kidnaping/Abduction	0	0
Total	3	3

TIBRS Group B Arrests		
Offense	Adult	Juvenile
Bad Checks	0	0
Curfew/Vagrancy	0	0
Disorderly Conduct	0	0
DUI	28	1
Drunkenness	0	0
Family-Non Violent	0	0
Liquor Law Violations	0	0
Peeping Tom	0	0
Runaway	0	0
Trespass	0	0
All Other Offenses	9	0
Total Group B	37	1

	Offenses		Arrests	
TIBRS Group A Offenses	Reported	Cleared	Adult	Juvenile
Crimes Against Persons				
Murder	0	0	0	0
Negligent Manslaughter	0	0	0	0
Kidnaping/Abduction	0	0	0	0
Forcible Rape	0	0	0	0
Forcible Sodomy	0	0	0	0
Sexual Assault W/Object	0	0	0	0
Forcible Fondling	0	0	0	0
Incest	0	0	0	0
Statutory Rape	0	0	0	0
Aggravated Assault	1	1	1	0
Simple Assault	2	2	2	0
Intimidation	1	1	1	0
Stalking	0	0	0	0
Crimes Against Property				
Arson	0	0	0	0
Bribery	0	0	0	0
Burglary	9	1	1	0
Counterfeiting/Forgery	1	1	1	0
Destruction/Damage/Vandalism	11	2	2	0
Embezzlement	0	0	0	0
Extortion/Blackmail		0	0	0
Fraud - False Pretenses		0	0	0
Fraud - Credit Card/ATM		0	0	0
Fraud - Impersonation		0	0	0
Fraud - Welfare	0	0	0	0
Fraud - Wire	0	0	0	0
Motor Vehicle Theft	4	0	0	0
Robbery	0	0	0	0
Stolen Property Offenses	2	1	1	0
Theft - Pocket-picking	0	0	0	0
Theft - Purse Snatching		0	0	0
Theft - Shoplifting	0	0	0	0
Theft From Building	3	0	0	0
Theft From Coin Machine		0	0	0
Theft From Motor Vehicle	9	0	0	0
Theft of Motor Vehicle Parts	2	0	0	0
Theft - All Other Larceny	3	0	0	0
Crimes Against Society				
Drug/Narcotic Violations	13	13	10	0
Drug/Narcotic Equipment Violations	5	5	3	
Gambling - Betting/Wagering	0	0	0	0
Gambling - Derating/Promoting		0	0	0
Gambling - Operating/Promoting Gambling - Equipment Violations		0	0	0
Gambling - Equipment Violations Gambling - Sports Tampering		0	0	0
	1	0		0
Pornography/Obscene Material Prostitution	0		0	
	0	0	0	0
Prostitution Assisting/Promoting	0	0	0	0
Weapon Law Violations			1	0
Total Group A Offenses	67	28	23	0



Pittman Center Police Department - 2008

2007 Population Estimate	643
Offense Overview	
Offense Total	24
Number Cleared	0
Percent Cleared	0.00 %
Group A Crimes per 100,000 population	3,732.5
Arrest Overview	
Total Arrests	0
Adult Arrests	0
Juvenile Arrests	0
Unknown Age	0
Arrests per 100,000 population	0.0
Average number offenses/incident	1.04

Domestic Violence Victims		
Offense	Reported	Cleared
Murder	0	0
Aggravated Assault	0	0
Simple Assault	0	0
Intimidation	0	0
Stalking	0	0
Forcible Rape	0	0
Forcible Sodomy	0	0
Sexual Assault W/Object	0	0
Forcible Fondling	0	0
Incest	0	0
Statutory Rape	0	0
Kidnaping/Abduction	0	0
Total	0	0

TIBRS Group B Arrests		
Offense	Adult	Juvenile
Bad Checks	0	0
Curfew/Vagrancy	0	0
Disorderly Conduct	0	0
DUI	0	0
Drunkenness	0	0
Family-Non Violent	0	0
Liquor Law Violations	0	0
Peeping Tom	0	0
Runaway	0	0
Trespass	0	0
All Other Offenses	0	0
Total Group B	0	0

	Offenses		Arrests	
TIBRS Group A Offenses	Reported	Cleared	Adult	Juvenile
Crimes Against Persons				
Murder	0	0	0	0
Negligent Manslaughter	0	0	0	0
Kidnaping/Abduction	0	0	0	0
Forcible Rape	0	0	0	0
Forcible Sodomy	0	0	0	O
Sexual Assault W/Object	0	0	0	O
Forcible Fondling	0	0	0	C
Incest	0	0	0	C
Statutory Rape	o	0	0	c
Aggravated Assault	0	0	0	O
Simple Assault	0	0	0	C
Intimidation	1	0	0	O
Stalking	0	0	0	C
Crimes Against Property				
Arson	0	0	0	C
Bribery	0	0	0	C
Burglary	16	0	0	C
Counterfeiting/Forgery	0	0	0	C
Destruction/Damage/Vandalism	1	0	0	c
Embezzlement C	0	0	0	c
Extortion/Blackmail	o	0	0	O
Fraud - False Pretenses	0	0	0	o
Fraud - Credit Card/ATM	0	0	0	C
Fraud - Impersonation	1	0	0	o
Fraud - Welfare	0	0	0	C
Fraud - Wire	0	0	0	C
Motor Vehicle Theft	0	0	0	C
Robbery	0	0	0	
Stolen Property Offenses	0	0	0	
Theft - Pocket-picking		0	0	0
Theft - Purse Snatching		0	0	0
Theft - Shoplifting	0	0	0	0
Theft From Building		0	0	
Theft From Coin Machine		0	0	0
Theft From Motor Vehicle		0	0	
Theft of Motor Vehicle Parts	0	0	0	0
Theft - All Other Larceny	4	0	0	0
Crimes Against Society	•	G	Ü	
Drug/Narcotic Violations	0	0	0	C
Drug/Narcotic Equipment Violations		0	0	
Gambling - Betting/Wagering		0	0	
Gambling - Operating/Promoting		0	0	
Gambling - Equipment Violations		0	0	
Gambling - Equipment Violations Gambling - Sports Tampering	0	0	0	
Pornography/Obscene Material	0	0	0	
Prostitution	0	0	0	(
Prostitution Assisting/Promoting	0	0	0	
Weapon Law Violations		0	0	0
•	24	0	0	0
Total Group A Offenses	24	U	U	۱ '



Plainview Police Department - 2008

2007 Population Estimate	2,046
Offense Overview	
Offense Total	0
Number Cleared	0
Percent Cleared	0.00 %
Group A Crimes per 100,000 population	0.0
Arrest Overview	
Total Arrests	0
Adult Arrests	0
Juvenile Arrests	0
Unknown Age	0
Arrests per 100,000 population	0.0
Average number offenses/incident	0.00

Domestic Violence Victims		
Offense	Reported	Cleared
Murder	0	0
Aggravated Assault	0	0
Simple Assault	0	0
Intimidation	0	0
Stalking	0	0
Forcible Rape	0	0
Forcible Sodomy	0	0
Sexual Assault W/Object	0	0
Forcible Fondling	0	0
Incest	0	0
Statutory Rape	0	0
Kidnaping/Abduction	0	0
Total	0	0

TIBRS Group B Arrests		
Offense	Adult	Juvenile
Bad Checks	0	0
Curfew/Vagrancy	0	0
Disorderly Conduct	0	0
DUI	0	0
Drunkenness	0	0
Family-Non Violent	0	0
Liquor Law Violations	0	0
Peeping Tom	0	0
Runaway	0	0
Trespass	0	0
All Other Offenses	0	0
Total Group B	0	0

	Offer	ises	Arre	ests
TIBRS Group A Offenses	Reported	Cleared	Adult	Juvenile
Crimes Against Persons				
Murder	0	0	0	0
Negligent Manslaughter	0	0	0	0
Kidnaping/Abduction	0	0	0	C
Forcible Rape	0	0	0	C
Forcible Sodomy	0	0	0	o
Sexual Assault W/Object	0	0	0	O
Forcible Fondling	0	0	0	c
Incest	0	0	0	c
Statutory Rape	0	0	0	c
Aggravated Assault	0	0	0	c
Simple Assault	0	0	0	c
Intimidation	0	0	0	c
Stalking	0	0	0	o
Crimes Against Property				
Arson	0	0	0	C
Bribery	0	0	0	0
Burglary	0	0	0	l c
Counterfeiting/Forgery	0	0	0	0
Destruction/Damage/Vandalism	0	0	0	
Embezzlement	0	0	0	
Extortion/Blackmail	0	0	0	0
Fraud - False Pretenses	0	0	0	0
Fraud - Credit Card/ATM	0	0	0	0
Fraud - Impersonation	0	0	0	0
Fraud - Welfare	0	0	0	o
Fraud - Wire	0	0	0	o c
Motor Vehicle Theft	0	0	0	0
Robbery	0	0	0	0
Stolen Property Offenses	0	0	0	0
Theft - Pocket-picking	0	0	0	C
Theft - Purse Snatching	0	0	0	0
Theft - Shoplifting	0	0	0	
Theft From Building	0	0	0	C
Theft From Coin Machine	0	0	0	0
Theft From Motor Vehicle	0	0	0	
Theft of Motor Vehicle Parts	0	0	0	
Theft - All Other Larceny	0	0	0	
Crimes Against Society				
Drug/Narcotic Violations	0	0	0	C
Drug/Narcotic Equipment Violations	0	0	0	
Gambling - Betting/Wagering	0	0	0	
Gambling - Operating/Promoting	0	0	0	
Gambling - Equipment Violations	0	0	0	
Gambling - Sports Tampering	0	0	0	
Pornography/Obscene Material	0	0	0	
Prostitution	0	0	0	
Prostitution Assisting/Promoting	0	0	0	
Weapon Law Violations	0	0	0	
Total Group A Offenses	0	0	0	0



Pleasant View Police Department - 2008

2007 Population Estimate	3,930
Offense Overview	
Offense Total	205
Number Cleared	108
Percent Cleared	52.68 %
Group A Crimes per 100,000 population	5,216.3
Arrest Overview	
Total Arrests	108
Adult Arrests	96
Juvenile Arrests	12
Unknown Age	0
Arrests per 100,000 population	2,748.1
Average number offenses/incident	1.00

Domestic Violence Victims		
Offense	Reported	Cleared
Murder	0	0
Aggravated Assault	0	0
Simple Assault	8	6
Intimidation	0	0
Stalking	0	0
Forcible Rape	0	0
Forcible Sodomy	0	0
Sexual Assault W/Object	0	0
Forcible Fondling	0	0
Incest	0	0
Statutory Rape	0	0
Kidnaping/Abduction	0	0
Total	8	6

TIBRS Group B Arrests		
Offense	Adult	Juvenile
Bad Checks	1	0
Curfew/Vagrancy	0	0
Disorderly Conduct	0	0
DUI	2	0
Drunkenness	0	0
Family-Non Violent	0	0
Liquor Law Violations	10	4
Peeping Tom	0	0
Runaway	0	0
Trespass	0	0
All Other Offenses	1	0
Total Group B	14	4

	Offer	nses	Arre	ests
TIBRS Group A Offenses	Reported	Cleared	Adult	Juvenile
Crimes Against Persons	110			
Murder	0	0	0	0
Negligent Manslaughter		0	0	0
Kidnaping/Abduction		0	0	0
Forcible Rape		0	0	0
Forcible Sodomy		0	0	0
Sexual Assault W/Object		0	0	0
Forcible Fondling		0	0	0
Incest		0	0	0
Statutory Rape	0	0	0	0
Aggravated Assault	0	0	0	0
Simple Assault	17	10	10	0
Intimidation	12	0	0	0
Stalking	0	0	0	0
Crimes Against Property				
Arson	0	0	0	0
Bribery	0	0	0	0
Burglary	32	12	12	5
Counterfeiting/Forgery	1	1	1	0
Destruction/Damage/Vandalism	21	5	5	0
Embezzlement	2	2	2	0
Extortion/Blackmail	0	0	0	0
Fraud - False Pretenses	5	4	4	0
Fraud - Credit Card/ATM	35	35	10	0
Fraud - Impersonation	0	0	0	0
Fraud - Welfare	0	0	0	0
Fraud - Wire	0	0	0	0
Motor Vehicle Theft	3	2	2	0
Robbery	1	0	0	0
Stolen Property Offenses	0	0	0	0
Theft - Pocket-picking	0	0	0	0
Theft - Purse Snatching	1	1	1	0
Theft - Shoplifting	9	8	7	1
Theft From Building	3	0	0	0
Theft From Coin Machine	0	0	0	0
Theft From Motor Vehicle	3	3	1	1
Theft of Motor Vehicle Parts	0	0	0	0
Theft - All Other Larceny	42	7	9	1
Crimes Against Society				
Drug/Narcotic Violations	15	15	16	0
Drug/Narcotic Equipment Violations	3	3	2	0
Gambling - Betting/Wagering	0	0	0	0
Gambling - Operating/Promoting	0	0	0	0
Gambling - Equipment Violations	0	0	0	0
Gambling - Sports Tampering		0	0	0
Pornography/Obscene Material		0	0	0
Prostitution		0	0	0
Prostitution Assisting/Promoting				
	0	0	0	0
Weapon Law Violations	0 205	0	0	0
Total Group A Offenses	205	108	82	8



Portland Police Department - 2008

2007 Population Estimate	10,986
Offense Overview	
Offense Total	1,166
Number Cleared	759
Percent Cleared	65.09 %
Group A Crimes per 100,000 population	10,613.5
Arrest Overview	
Total Arrests	841
Adult Arrests	750
Juvenile Arrests	91
Unknown Age	0
Arrests per 100,000 population	7,655.2
Average number offenses/incident	1.26

Domestic Violence Victims		
Offense	Reported	Cleared
Murder	1	1
Aggravated Assault	14	13
Simple Assault	138	130
Intimidation	5	5
Stalking	5	2
Forcible Rape	2	0
Forcible Sodomy	0	0
Sexual Assault W/Object	0	0
Forcible Fondling	0	0
Incest	0	0
Statutory Rape	3	1
Kidnaping/Abduction	1	1
Total	169	153

TIBRS Group B Arrests		
Offense	Adult	Juvenile
Bad Checks	0	0
Curfew/Vagrancy	0	10
Disorderly Conduct	30	4
DUI	102	0
Drunkenness	36	2
Family-Non Violent	12	0
Liquor Law Violations	23	3
Peeping Tom	0	0
Runaway	0	0
Trespass	4	1
All Other Offenses	61	11
Total Group B	268	31

	Offer	nses	Arre	ests
TIBRS Group A Offenses	Reported	Cleared	Adult	Juvenile
Crimes Against Persons				
Murder	1	1	1	C
Negligent Manslaughter	0	0	0	d
Kidnaping/Abduction	1	1	1	C
Forcible Rape	4	1	0	C
Forcible Sodomy	1	1	1	c
Sexual Assault W/Object	0	0	0	C
Forcible Fondling	5	1	0	1
Incest	0	0	0	C
Statutory Rape	4	2	2	c
Aggravated Assault	44	40	30	2
Simple Assault	233	216	139	10
Intimidation	11	10	7	c
Stalking	6	3	2	1
Crimes Against Property				
Arson	3	1	1	C
Bribery	0	0	0	
Burglary	109	18	11	5
Counterfeiting/Forgery	60	43	33	
Destruction/Damage/Vandalism	91	24	12	8
Embezzlement	5	2	1	
Extortion/Blackmail	0	0	0	
Fraud - False Pretenses	40	30	8	
Fraud - Credit Card/ATM	7	1	0	
Fraud - Impersonation	27	24	13	
Fraud - Welfare	0	0	0	0
Fraud - Wire	2	0	0	
Motor Vehicle Theft	22	11	6	1
Robbery	2	2	2	C
Stolen Property Offenses	3	3	2	C
Theft - Pocket-picking	2	0	0	C
Theft - Purse Snatching	0	0	0	
Theft - Shoplifting	20	18	18	2
Theft From Building	59	18	11	c
Theft From Coin Machine	0	0	0	C
Theft From Motor Vehicle	54	11	2	5
Theft of Motor Vehicle Parts	24	1	0	
Theft - All Other Larceny	53	7	4	4
Crimes Against Society				
Drug/Narcotic Violations	159	157	145	17
Drug/Narcotic Equipment Violations	93	91	21	2
Gambling - Betting/Wagering	0	0	0	
Gambling - Detailing/Wagering Gambling - Operating/Promoting	0	0	0	
Gambling - Operating/Promoting Gambling - Equipment Violations	0	0	0	
Gambling - Equipment Violations Gambling - Sports Tampering	0	0	0	
Pornography/Obscene Material	0	0	0	
Prostitution	0	0	0	
Prostitution Assisting/Promoting	0	0	0	
Weapon Law Violations	21	21	9	
W/Veapon Law Wiolations				



Powell's Crossroads Police Department - 2008

2007 Population Estimate	1,227
Offense Overview	
Offense Total	9
Number Cleared	7
Percent Cleared	77.78 %
Group A Crimes per 100,000 population	733.5
Arrest Overview	
Total Arrests	27
Adult Arrests	27
Juvenile Arrests	0
Unknown Age	0
Arrests per 100,000 population	2,200.5
Average number offenses/incident	1.00

Domestic Violence Victims		
Offense	Reported	Cleared
Murder	0	0
Aggravated Assault	0	0
Simple Assault	0	0
Intimidation	0	0
Stalking	0	0
Forcible Rape	0	0
Forcible Sodomy	0	0
Sexual Assault W/Object	0	0
Forcible Fondling	0	0
Incest	0	0
Statutory Rape	0	0
Kidnaping/Abduction	0	0
Total	0	0

TIBRS Group B Arrests		
Offense	Adult	Juvenile
Bad Checks	1	0
Curfew/Vagrancy	0	0
Disorderly Conduct	2	0
DUI	11	0
Drunkenness	4	0
Family-Non Violent	0	0
Liquor Law Violations	1	0
Peeping Tom	0	0
Runaway	0	0
Trespass	0	0
All Other Offenses	1	0
Total Group B	20	0

	Offer	ises	Arre	ests
TIBRS Group A Offenses	Reported	Cleared	Adult	Juvenile
Crimes Against Persons				
Murder	0	0	0	0
Negligent Manslaughter	0	0	0	0
Kidnaping/Abduction	0	0	0	o
Forcible Rape	0	0	0	o
Forcible Sodomy	0	0	0	o
Sexual Assault W/Object	0	0	0	C
Forcible Fondling	0	0	0	C
Incest	0	0	0	c
Statutory Rape	0	0	0	c
Aggravated Assault	0	0	0	c
Simple Assault	3	3	3	C
Intimidation	0	0	0	C
Stalking	0	0	0	o
Crimes Against Property				
Arson	0	0	0	C
Bribery	0	0	0	C
Burglary	2	1	1	C
Counterfeiting/Forgery	1	1	1	o
Destruction/Damage/Vandalism	0	0	0	o
Embezzlement	0	0	0	c
 Extortion/Blackmail	0	0	0	C
 Fraud - False Pretenses	0	0	0	C
Fraud - Credit Card/ATM	0	0	0	o
Fraud - Impersonation	0	0	0	o c
Fraud - Welfare	0	0	0	o
 Fraud - Wire	0	0	0	o c
Motor Vehicle Theft	1	1	1	0
Robbery	0	0	0	0
Stolen Property Offenses	1	1	1	0
Theft - Pocket-picking	0	0	0	0
Theft - Purse Snatching	0	0	0	0
Theft - Shoplifting	0	0	0	
Theft From Building	1	0	0	
Theft From Coin Machine	0	0	0	
Theft From Motor Vehicle	0	0	0	
Theft of Motor Vehicle Parts	0	0	0	
Theft - All Other Larceny	0	0	0	
Crimes Against Society				
Drug/Narcotic Violations	0	0	0	C
Drug/Narcotic Equipment Violations	0	0	0	
Gambling - Betting/Wagering	0	0	0	
Gambling - Operating/Promoting	0	0	0	
Gambling - Equipment Violations	0	0	0	
Gambling - Sports Tampering	0	0	0	
Pornography/Obscene Material	0	0	0	
Prostitution	0	0	0	
Prostitution Assisting/Promoting	0	0	0	
Weapon Law Violations	0	0	0	
		0		



Pulaski Police Department - 2008

2007 Population Estimate	7,813
Offense Overview	
Offense Total	1,316
Number Cleared	698
Percent Cleared	53.04 %
Group A Crimes per 100,000 population	16,843.7
Arrest Overview	
Total Arrests	868
Adult Arrests	665
Juvenile Arrests	203
Unknown Age	0
Arrests per 100,000 population	11,109.7
Average number offenses/incident	1.20

Domestic Violence Victims		
Offense	Reported	Cleared
Murder	0	0
Aggravated Assault	17	16
Simple Assault	161	107
Intimidation	11	5
Stalking	3	2
Forcible Rape	1	0
Forcible Sodomy	0	0
Sexual Assault W/Object	0	0
Forcible Fondling	2	0
Incest	0	0
Statutory Rape	0	0
Kidnaping/Abduction	1	1
Total	196	131

TIBRS Group B Arrests		
Offense	Adult	Juvenile
Bad Checks	0	0
Curfew/Vagrancy	0	0
Disorderly Conduct	25	41
DUI	45	0
Drunkenness	67	4
Family-Non Violent	1	0
Liquor Law Violations	2	5
Peeping Tom	0	0
Runaway	0	1
Trespass	22	2
All Other Offenses	55	3
Total Group B	217	56

Negligent Manslaughter 0 0 0 Kidnaping/Abduction 2 2 3 0 Forcible Rape 6 4 0 0 0 Forcible Rape 6 4 0 </th <th></th> <th colspan="2">Offenses</th> <th colspan="3">Arrests</th>		Offenses		Arrests		
Murder 1 1 4 0 Negligent Manslaughter 0 0 0 0 Kidnaping/Abduction 2 2 3 0 Forcible Rape 6 4 0 0 0 Forcible Sodomy 2 0 0 0 0 0 Sexual Assault W/Object 0 0 0 0 0 0 0 Forcible Fondling 11 4 0	TIBRS Group A Offenses	Reported	Cleared	Adult	Juvenile	
Negligent Manslaughter 0 0 0 Kidnaping/Abduction 2 2 3 0 Forcible Rape 6 4 0	Crimes Against Persons					
Kidnaping/Abduction	Murder	1	1	4	0	
Forcible Rape Forcible Sodomy Sexual Assault W/Object O Sexual Assault W/Object O Sexual Assault W/Object O O Sexual Assault W/Object O O O O O O O O O O O O O O O O O O O	Negligent Manslaughter	0	0	0	0	
Forcible Sodomy	Kidnaping/Abduction	2	2	3	0	
Sexual Assault W/Object 0	Forcible Rape	6	4	0	0	
Forcible Fondling	Forcible Sodomy	2	0	0	0	
Incest	Sexual Assault W/Object	0	0	0	0	
Incest	Forcible Fondling	11	4	0	2	
Aggravated Assault 41 39 21 2 Simple Assault 240 158 109 20 Intimidation 30 18 4 3 1 0 Stalking 4 3 1 0	_	0	0	0	0	
Simple Assault 240 158 109 20 Intimidation 30 18 4 0 Stalking 4 3 1 0 Crimes Against Property Arson 2 1 1 0 Bribery 0 0 0 0 Burglary 110 47 32 3 Counterfeiting/Forgery 52 30 18 6 Destruction/Damage/Vandalism 209 72 18 54 Embezzlement 2 2 1 0 0 Embezzlement 2 2 1 0 0 0 0 Destruction/Damage/Vandalism 209 72 18 54 0	Statutory Rape	1	0	0	0	
Simple Assault 240 158 109 20 Intimidation 30 18 4 0 Stalking 4 3 1 0 Crimes Against Property 0 0 0 0 Bribery 0 0 0 0 0 Burglary 110 47 32 3° Counterfeiting/Forgery 52 30 18 0 Destruction/Damage/Vandalism 209 72 18 54 Embezzlement 2 2 1 0 0 Extortion/Blackmail 1 0 0 0 0 0 0 Extortion/Blackmail 1 0 <	Aggravated Assault	41	39	21	2	
Intimidation 30 18 4 4 3 5 5 5 5 5 5 5 5 5	1	240	158	109	20	
Crimes Against Property Arson 2 1 1 0 Bribery 0 0 0 0 0 Burglary 110 47 32 33 Counterfeiting/Forgery 52 30 18 0 Destruction/Damage/Vandalism 209 72 18 54 Embezzlement 2 2 1 0 0 Embezzlement 2 2 1 0 0 0 0 Embezzlement 2 2 1 0	1 '	30	18	4	0	
Crimes Against Property Arson 2 1 1 0 Bribery 0 0 0 0 0 Burglary 110 47 32 33 Counterfeiting/Forgery 52 30 18 0 Destruction/Damage/Vandalism 209 72 18 54 Embezzlement 2 2 1 0 0 Embezzlement 2 2 1 0 0 0 0 Embezzlement 2 2 1 0	Stalking	4	3	1	0	
Arson 2 1 1 1 0 Bribery 0 <td< td=""><td>ŭ</td><td></td><td></td><td></td><td></td></td<>	ŭ					
Bribery 0 0 0 0 Burglary 110 47 32 3' Counterfeiting/Forgery 52 30 18 0' Destruction/Damage/Vandalism 209 72 18 5' Embezzlement 2 2 1 0' Extortion/Blackmail 1 0 0 0' Fraud - False Pretenses 59 33 7 0' Fraud - Gredit Card/ATM 3 1 2 0' Fraud - Unipersonation 7 4 3 0' Fraud - Welfare 0 0 0' 0' Fraud - Wire 0 0 0' 0' Motor Velfare 0 0 0' 0' Fraud - Wire 0 0 0' 0' Motor Velicle Theft 14 8 6 0' Fraud - Wire 0 0 0' 0' Stolen Property Offenses 0		2	1	1	0	
Burglary				0	0	
Counterfeiting/Forgery 52 30 18 0 Destruction/Damage/Vandalism 209 72 18 54 Embezzlement 2 2 1 0 Embezzlement 2 2 1 0 Extortion/Blackmail 1 0 0 0 Fraud - False Pretenses 59 33 7 0 Fraud - Grad -	1 '				31	
Destruction/Damage/Vandalism 209 72 18 54	_ · ·				0	
Embezzlement 2 2 1 0 Extortion/Blackmail 1 0 0 0 Fraud - False Pretenses 59 33 7 0 Fraud - Credit Card/ATM 3 1 2 0 Fraud - Impersonation 7 4 3 0 Fraud - Welfare 0 0 0 0 Fraud - Wire 0 0 0 0 Motor Vehicle Theft 14 8 6 0 Robbery 12 7 5 5 Stolen Property Offenses 0 0 1 0 Theft - Pocket-picking 1 0 0 0 Theft - Poscket-picking 1 0 0 0 Theft - Purse Snatching 0 0 0 0 Theft - Purse Snatching 0 0 0 0 Theft From Building 44 14 21 0 Theft From Coin Machine					54	
Extortion/Blackmail		1			0	
Fraud - False Pretenses 59 33 7 0 Fraud - Credit Card/ATM 3 1 2 0 Fraud - Impersonation 7 4 3 0 Fraud - Welfare 0 0 0 0 Fraud - Wire 0 0 0 0 Motor Vehicle Theft 14 8 6 0 Robbery 12 7 5 7 Stolen Property Offenses 0 0 1 0 Theft - Pocket-picking 1 0 0 0 Theft - Porse Snatching 0 0 0 0 Theft - Purse Snatching 0 0 0 0 Theft - Purse Snatching 0 0 0 0 Theft - Purse Snatching 0 0 0 0 0 Theft - Purse Snatching 4 1 0 0 0 0 0 Theft From Building 44 14 21<				•	0	
Fraud - Credit Card/ATM 3 1 2 0 Fraud - Impersonation 7 4 3 0 Fraud - Welfare 0 0 0 0 Fraud - Wire 0 0 0 0 Motor Vehicle Theft 14 8 6 0 Motor Vehicle Theft 14 8 6 0 Robbery 12 7 5 6 Stolen Property Offenses 0 0 1 0 Theft - Pocket-picking 1 0 0 0 0 Theft - Pocket-picking 1 0 </td <td></td> <td></td> <td>_</td> <td></td> <td>0</td>			_		0	
Fraud - Impersonation 7 4 3 0 Fraud - Welfare 0 0 0 0 Fraud - Wire 0 0 0 0 Motor Vehicle Theft 14 8 6 0 Robbery 12 7 5 5 Stolen Property Offenses 0 0 1 0 Theft - Pocket-picking 1 0 0 0 Theft - Porse Snatching 0 0 0 0 Theft - Shoplifting 56 46 41 26 Theft From Building 44 14 21 24 Theft From Motor Vehicle 42 6 2 2 Theft of Motor Vehicle Parts 28 0 0 0 Truer - All Other					0	
Fraud - Welfare 0 0 0 0 Fraud - Wire 0 0 0 0 Motor Vehicle Theft 14 8 6 0 Robbery 12 7 5 6 Stolen Property Offenses 0 0 1 0 Theft - Pocket-picking 1 0 0 0 Theft - Pocket-picking 1 0 0 0 Theft - Pocket-picking 1 0 0 0 0 Theft - Pocket-picking 0 </td <td></td> <td></td> <td></td> <td></td> <td>0</td>					0	
Fraud - Wire 0 0 0 Motor Vehicle Theft 14 8 6 Robbery 12 7 5 Stolen Property Offenses 0 0 1 Theft - Pocket-picking 1 0 0 Theft - Purse Snatching 0 0 0 Theft - Purse Snatching 0 0 0 Theft - Shoplifting 56 46 41 8 Theft From Building 44 14 21 6 2 Theft From Coin Machine 4 1 0 0 0 0 Theft From Motor Vehicle 42 6 2 <td>· ·</td> <td> </td> <td></td> <td></td> <td>0</td>	· ·				0	
Motor Vehicle Theft 14 8 6 0 Robbery 12 7 5 7 Stolen Property Offenses 0 0 1 0 0 Theft - Pocket-picking 1 0 0 0 0 0 0 Theft - Purse Snatching 0	Fraud - Wire		0	0	0	
Robbery 12 7 5 Stolen Property Offenses 0 0 1 Theft - Pocket-picking 1 0 0 Theft - Purse Snatching 0 0 0 Theft - Purse Snatching 0 0 0 Theft - Shoplifting 56 46 41 8 Theft From Building 44 14 21 6 Theft From Coin Machine 4 1 0 0 Theft From Motor Vehicle 42 6 2 2 Theft of Motor Vehicle Parts 28 0 0 0 Theft - All Other Larceny 151 42 34 12 Crimes Against Society Drug/Narcotic Violations 129 104 103 1 Drug/Narcotic Equipment Violations 38 38 6 2 Gambling - Betting/Wagering 0 0 0 0 Gambling - Equipment Violations 1 1 0 0 <td></td> <td>1</td> <td></td> <td>-</td> <td>0</td>		1		-	0	
Stolen Property Offenses 0 0 1 0 Theft - Pocket-picking 1 0 0 0 Theft - Purse Snatching 0 0 0 0 Theft - Purse Snatching 0 0 0 0 Theft - Shoplifting 56 46 41 8 Theft From Building 44 14 21 6 Theft From Coin Machine 4 1 0 0 Theft From Motor Vehicle 42 6 2 2 Theft of Motor Vehicle Parts 28 0 0 0 Theft - All Other Larceny 151 42 34 12 Crimes Against Society Drug/Narcotic Violations 129 104 103 1 Drug/Narcotic Equipment Violations 38 38 6 2 Gambling - Betting/Wagering 0 0 0 0 Gambling - Equipment Violations 1 1 0 0 Gam	Robberv	12			1	
Theft - Pocket-picking 1 0 0 0 Theft - Purse Snatching 0 0 0 0 Theft - Shoplifting 56 46 41 8 Theft From Building 44 14 21 6 Theft From Coin Machine 4 1 0 0 Theft From Motor Vehicle 42 6 2 2 Theft of Motor Vehicle Parts 28 0 0 0 Theft - All Other Larceny 151 42 34 12 Crimes Against Society Drug/Narcotic Violations 129 104 103 1 Drug/Narcotic Equipment Violations 38 38 6 2 Gambling - Betting/Wagering 0 0 0 0 Gambling - Coperating/Promoting 0 0 0 0 Gambling - Equipment Violations 1 1 0 0 Gambling - Sports Tampering 0 0 0 0		ł	0		0	
Theft - Purse Snatching 0 0 0 0 Theft - Shoplifting 56 46 41 8 Theft From Building 44 14 21 6 Theft From Coin Machine 4 1 0 0 Theft From Motor Vehicle 42 6 2 2 Theft of Motor Vehicle Parts 28 0 0 0 Theft - All Other Larceny 151 42 34 12 Crimes Against Society Drug/Narcotic Violations 129 104 103 1 Drug/Narcotic Equipment Violations 38 38 6 2 Gambling - Betting/Wagering 0 0 0 0 Gambling - Operating/Promoting 0 0 0 0 Gambling - Equipment Violations 1 1 0 0 Gambling - Sports Tampering 0 0 0 0 Pornography/Obscene Material 0 0 0 0		1	0	0	0	
Theft - Shoplifting 56 46 41 8 Theft From Building 44 14 21 6 Theft From Coin Machine 4 1 0 0 Theft From Motor Vehicle 42 6 2 2 Theft of Motor Vehicle Parts 28 0 0 0 Theft - All Other Larceny 151 42 34 12 Crimes Against Society Drug/Narcotic Violations 129 104 103 1 Drug/Narcotic Equipment Violations 38 38 6 2 Gambling - Betting/Wagering 0 0 0 0 Gambling - Operating/Promoting 0 0 0 0 Gambling - Equipment Violations 1 1 0 0 Gambling - Sports Tampering 0 0 0 0 Pornography/Obscene Material 0 0 0 0 Prostitution 0 0 0 0					0	
Theft From Building 44 14 21 6 Theft From Coin Machine 4 1 0 0 Theft From Motor Vehicle 42 6 2 2 Theft of Motor Vehicle Parts 28 0 0 0 Theft - All Other Larceny 151 42 34 12 Crimes Against Society Drug/Narcotic Violations 129 104 103 17 Drug/Narcotic Equipment Violations 38 38 6 2 Gambling - Betting/Wagering 0 0 0 0 Gambling - Operating/Promoting 0 0 0 0 Gambling - Equipment Violations 1 1 0 0 Gambling - Sports Tampering 0 0 0 0 Pornography/Obscene Material 0 0 0 0 Prostitution 0 0 0 0	_	56	46	41	8	
Theft From Coin Machine 4 1 0 0 Theft From Motor Vehicle 42 6 2 2 Theft of Motor Vehicle Parts 28 0 0 0 Theft - All Other Larceny 151 42 34 12 Crimes Against Society Drug/Narcotic Violations 129 104 103 12 Drug/Narcotic Equipment Violations 38 38 6 2 Gambling - Betting/Wagering 0 0 0 0 Gambling - Operating/Promoting 0 0 0 0 Gambling - Equipment Violations 1 1 0 0 Gambling - Sports Tampering 0 0 0 0 Pornography/Obscene Material 0 0 0 0 Prostitution 0 0 0 0	·				1	
Theft From Motor Vehicle 42 6 2 2 Theft of Motor Vehicle Parts 28 0 0 0 Theft - All Other Larceny 151 42 34 12 Crimes Against Society Drug/Narcotic Violations 129 104 103 1 Drug/Narcotic Equipment Violations 38 38 6 2 Gambling - Betting/Wagering 0 0 0 0 Gambling - Operating/Promoting 0 0 0 0 Gambling - Equipment Violations 1 1 0 0 Gambling - Sports Tampering 0 0 0 0 Pornography/Obscene Material 0 0 0 0 Prostitution 0 0 0 0	_	1			0	
Theft of Motor Vehicle Parts 28 0 0 0 Theft - All Other Larceny 151 42 34 12 Crimes Against Society Drug/Narcotic Violations 129 104 103 17 Drug/Narcotic Equipment Violations 38 38 6 2 Gambling - Betting/Wagering 0 0 0 0 Gambling - Operating/Promoting 0 0 0 0 Gambling - Equipment Violations 1 1 0 0 Gambling - Sports Tampering 0 0 0 0 Pornography/Obscene Material 0 0 0 0 Prostitution 0 0 0 0					2	
Theft - All Other Larceny 151 42 34 12 Crimes Against Society Drug/Narcotic Violations 129 104 103 17 Drug/Narcotic Equipment Violations 38 38 6 2 Gambling - Betting/Wagering 0 0 0 0 Gambling - Operating/Promoting 0 0 0 0 Gambling - Equipment Violations 1 1 0 0 Gambling - Sports Tampering 0 0 0 0 Pornography/Obscene Material 0 0 0 0 Prostitution 0 0 0 0					0	
Crimes Against Society 129 104 103 14 Drug/Narcotic Violations 38 38 6 2 Drug/Narcotic Equipment Violations 38 38 6 2 Gambling - Betting/Wagering 0 0 0 0 Gambling - Operating/Promoting 0 0 0 0 Gambling - Equipment Violations 1 1 0 0 Gambling - Sports Tampering 0 0 0 0 Pornography/Obscene Material 0 0 0 0 Prostitution 0 0 0 0					12	
Drug/Narcotic Violations 129 104 103 17 Drug/Narcotic Equipment Violations 38 38 6 2 Gambling - Betting/Wagering 0 0 0 0 Gambling - Operating/Promoting 0 0 0 0 Gambling - Equipment Violations 1 1 0 0 Gambling - Sports Tampering 0 0 0 0 Pornography/Obscene Material 0 0 0 0 Prostitution 0 0 0 0	·					
Drug/Narcotic Equipment Violations 38 38 6 2 Gambling - Betting/Wagering 0 0 0 0 Gambling - Operating/Promoting 0 0 0 0 Gambling - Equipment Violations 1 1 0 0 Gambling - Sports Tampering 0 0 0 0 Pornography/Obscene Material 0 0 0 0 Prostitution 0 0 0 0		129	104	103	11	
Gambling - Betting/Wagering 0 0 0 0 Gambling - Operating/Promoting 0 0 0 0 Gambling - Equipment Violations 1 1 0 0 Gambling - Sports Tampering 0 0 0 0 Pornography/Obscene Material 0 0 0 0 Prostitution 0 0 0 0	~	1			2	
Gambling - Operating/Promoting 0 0 0 0 Gambling - Equipment Violations 1 1 0 0 Gambling - Sports Tampering 0 0 0 0 Pornography/Obscene Material 0 0 0 0 Prostitution 0 0 0 0	_ · · ·	1			0	
Gambling - Equipment Violations 1 1 0 0 Gambling - Sports Tampering 0 0 0 0 Pornography/Obscene Material 0 0 0 0 Prostitution 0 0 0 0					0	
Gambling - Sports Tampering 0 0 0 0 Pornography/Obscene Material 0 0 0 0 Prostitution 0 0 0 0					0	
Pornography/Obscene Material 0 0 0 0 Prostitution 0 0 0 0					0	
Prostitution 0 0 0					0	
					0	
		1			0	
Weapon Law Violations 13 12 5					1	
					147	



Puryear Police Department - 2008

2007 Population Estimate	672
Offense Overview	
Offense Total	54
Number Cleared	43
Percent Cleared	79.63 %
Group A Crimes per 100,000 population	8,035.7
Arrest Overview	
Total Arrests	69
Adult Arrests	62
Juvenile Arrests	7
Unknown Age	0
Arrests per 100,000 population	10,267.9
Average number offenses/incident	1.35

Domestic Violence Victims		
Offense	Reported	Cleared
Murder	0	0
Aggravated Assault	0	0
Simple Assault	3	2
Intimidation	0	0
Stalking	0	0
Forcible Rape	0	0
Forcible Sodomy	0	0
Sexual Assault W/Object	0	0
Forcible Fondling	0	0
Incest	0	0
Statutory Rape	0	0
Kidnaping/Abduction	0	0
Total	3	2

TIBRS Group B Arrests		
Offense	Adult	Juvenile
Bad Checks	0	0
Curfew/Vagrancy	0	0
Disorderly Conduct	2	0
DUI	3	0
Drunkenness	2	0
Family-Non Violent	0	0
Liquor Law Violations	24	1
Peeping Tom	0	0
Runaway	0	0
Trespass	0	0
All Other Offenses	2	0
Total Group B	33	1

Crimes Against Persons		Offenses		Arrests	
Murder 0 0 0 Negligent Manslaughter 0 0 0 Kidnaping/Abduction 0 0 0 Forcible Rape 0 0 0 Forcible Rape 0 0 0 Forcible Fondling 0 0 0 Incest 0 0 0 Statutory Rape 0 0 0 Aggravated Assault 2 2 2 Simple Assault 6 4 4 Intimidation 1 0 0 Stalking 0 0 0 Crimes Against Property 0 0 0 Arson 0 0 0 Bribery 0 0 0 Burglary 4 1 3 Counterfeiting/Forgery 0 0 0 Destruction/Damage/Vandalism 0 0 0 Embezzlement 0 0 0	TIBRS Group A Offenses	Reported	Cleared	Adult	Juvenile
Negligent Manslaughter 0 0 0 Kidnaping/Abduction 0 0 0 Forcible Rape 0 0 0 Forcible Sodomy 0 0 0 Sexual Assault W/Object 0 0 0 Forcible Fondling 0 0 0 Incest 0 0 0 0 Statutory Rape 0 0 0 0 Aggravated Assault 2 2 2 2 Simple Assault 6 4 4 4 Intimidation 1 0 <td< th=""><th>Crimes Against Persons</th><th></th><th></th><th></th><th></th></td<>	Crimes Against Persons				
Kidnaping/Abduction 0	Murder	0	0	0	0
Forcible Rape Forcible Sodomy Forcible Sodomy Forcible Sodomy Forcible Sodomy Forcible Sodomy Forcible Fondling Forcible	Negligent Manslaughter	0	0	0	0
Forcible Sodomy Sexual Assault W/Object Forcible Fondling Incest O O Statutory Rape O Aggravated Assault 2 Z Simple Assault Intimidation Stalking O Crimes Against Property Arson Bribery Burglary Counterfeiting/Forgery Destruction/Damage/Vandalism Embezzlement O Extortion/Blackmail Fraud - Credit Card/ATM Fraud - Impersonation Fraud - Wifre Motor Vehicle Theft Robbery O Stolen Property Offenses Theft - Pocket-picking Theft - Porcket-picking Theft - Porm Building Theft - Porn Building Theft - Form Building Theft - Form Building Theft - Form Building Theft - Form Building Theft - Hor Building Theft - Hor Building Theft - All Other Larceny Crimes Against Sorter Cambing Tand - Baise Protent O Theft - Pocket-picking Theft - Porn Building Theft - Form Building Theft - Form Building Theft - Form Building Theft - Form Building Theft - Porder Capting Theft - Porn Building Theft - All Other Larceny Crimes Against Society Drug/Narcotic Equipment Violations Gambling - Betting/Wagering Gambling - Sports Tampering O O O O Froutitution Assisting/Promoting O O O O O O O O O O O O O	Kidnaping/Abduction	0	0	0	0
Sexual Assault W/Object 0 0 0 Forcible Fondling 0 0 0 Incest 0 0 0 Statutory Rape 0 0 0 Aggravated Assault 2 2 2 Simple Assault 6 4 4 Intimidation 1 0 0 Stalking 0 0 0 Orimes Against Property 0 0 0 Arson 0 0 0 0 Bribery 0 0 0 0 Burglary 4 1 3 0 0 0 Bribery 0	Forcible Rape	0	0	0	0
Forcible Fondling Incest O Incest O O Statutory Rape O O O O O Statutory Rape O O O O O O O O O O O O O O O O O O O	Forcible Sodomy	0	0	0	0
Forcible Fondling Incest O Incest O O Statutory Rape O O O O O Statutory Rape O O O O O O O O O O O O O O O O O O O	Sexual Assault W/Object	0	0	0	0
Incest	· ·	0	0	0	0
Aggravated Assault 2 2 2 Simple Assault 6 4 4 Intimidation 1 0 0 Stalking 0 0 0 Crimes Against Property 0 0 0 Arson 0 0 0 0 Bribery 0 0 0 0 Burglary 4 1 3 0 Counterfeiting/Forgery 0 0 0 0 Destruction/Damage/Vandalism 0 0 0 0 Embezzlement 0 0 0 0 0 Extortion/Blackmail 0 <	Ī	0	0	0	0
Aggravated Assault 2 2 2 Simple Assault 6 4 4 Intimidation 1 0 0 Stalking 0 0 0 Crimes Against Property 0 0 0 Arson 0 0 0 0 Bribery 0 0 0 0 Burglary 4 1 3 0 Counterfeiting/Forgery 0 0 0 0 Destruction/Damage/Vandalism 0 0 0 0 Embezzlement 0 0 0 0 0 Extortion/Blackmail 0 <	 Statutory Rape	0	0	0	0
Simple Assault 6 4 4 Intimidation 1 0 0 Stalking 0 0 0 Crimes Against Property 0 0 0 Arson 0 0 0 0 Burglary 0 0 0 0 Counterfeiting/Forgery 0 0 0 0 Destruction/Damage/Vandalism 0 0 0 0 Embezzlement 0 0 0 0 0 Embezzlement 0			2		0
Intimidation	""				0
Stalking 0 0 0 Crimes Against Property 0 0 0 Arson 0 0 0 0 Burglary 4 1 3 0 0 0 Burglary 4 1 3 0	'				0
Crimes Against Property Arson 0 0 0 Bribery 0 0 0 Burglary 4 1 3 Counterfeiting/Forgery 0 0 0 Destruction/Damage/Vandalism 0 0 0 Embezzlement 0 0 0 0 Extortion/Blackmail 0 0 0 0 Extortion/Blackmail 0 0 0 0 Fraud - False Pretenses 1 1 1 1 Fraud - False Pretenses 1<			_		0
Arson Bribery Burglary Counterfeiting/Forgery Destruction/Damage/Vandalism Embezzlement Extortion/Blackmail Fraud - False Pretenses I I I I I Fraud - Credit Card/ATM Fraud - Urie Fraud - Wire Motor Vehicle Theft Robbery Stolen Property Offenses Theft - Pocket-picking Theft - Shoplifting Theft From Building Theft From Motor Vehicle Theft of Motor Vehicle Parts Theft - All Other Larceny Crimes Against Society Drug/Narcotic Equipment Violations Gambling - Sports Tampering Ondown Propostitution Prostitution Prostitution Assisting/Promoting Ondown Ond	· ·	O	0	O	0
Bribery 0 0 0 Burglary 4 1 3 Counterfeiting/Forgery 0 0 0 Destruction/Damage/Vandalism 0 0 0 Embezzlement 0 0 0 Extortion/Blackmail 0 0 0 Fraud - False Pretenses 1 1 1 Fraud - False Pretenses 1 1 1 Fraud - Credit Card/ATM 0 0 0 Fraud - Impersonation 4 3 2 Fraud - Welfare 0 0 0 Fraud - Welfare 0 0 0 Fraud - Wire 0 0 0 Motor Velidare 0 0 0 Fraud - Wire 0 0 0 Motor Vehicle Theft 1 1 1 Robbery 0 0 0 Stolen Property Offenses 0 0 0 Theft - Pouse-picking		0	0	0	0
Burglary			_		
Counterfeiting/Forgery 0 0 0 Destruction/Damage/Vandalism 0 0 0 Embezzlement 0 0 0 Extortion/Blackmail 0 0 0 Fraud - False Pretenses 1 1 1 Fraud - Gredit Card/ATM 0 0 0 Fraud - Welfare 0 0 0 Theft - Porsetting 0 0 0 Theft - Porsetting <td> '</td> <td></td> <td></td> <td></td> <td>0</td>	'				0
Destruction/Damage/Vandalism 0 0 0 Embezzlement 0 0 0 Extortion/Blackmail 0 0 0 Fraud - False Pretenses 1 1 1 Fraud - Gredit Card/ATM 0 0 0 Fraud - Impersonation 4 3 2 Fraud - Welfare 0 0 0 Theft - Portaling - Pocket-picking 0 0 0 Theft		1	•		0
Embezzlement 0 0 0 Extortion/Blackmail 0 0 0 Fraud - False Pretenses 1 1 1 Fraud - Credit Card/ATM 0 0 0 Fraud - Univer 0 0 0 Fraud - Welfare 0 0 0 Fraud - Wire 0 0 0 Motor Vehicle Theft 1 1 1 Robbery 0 0 0 Stolen Property Offenses 0 0 0 Theft - Pocket-picking 0 0 0 Theft - Porse Snatching 0 0 0 Theft - Purse Snatching 1 1 0 Theft - Shoplifting 1 1 0 Theft - Purse Snatching 0 0 0 Theft From Building 4 2 2 Theft From Motor Vehicle 2 1 0 Theft From Motor Vehicle Parts 0 0 0			_		0
Extortion/Blackmail	Ī		_		0
Fraud - False Pretenses 1 1 1 Fraud - Credit Card/ATM 0 0 0 Fraud - Impersonation 4 3 2 Fraud - Welfare 0 0 0 Fraud - Wire 0 0 0 Motor Vehicle Theft 1 1 1 Robbery 0 0 0 Stolen Property Offenses 0 0 0 Theft - Pocket-picking 0 0 0 Theft - Pocket-picking 0 0 0 Theft - Purse Snatching 0 0 0 Theft - Purse Snatching 0 0 0 Theft - Shoplifting 1 1 0 Theft From Building 4 2 2 Theft From Coin Machine 0 0 0 Theft From Motor Vehicle 2 1 0 Theft Of Motor Vehicle Parts 0 0 0 Theft - All Other Larceny 2 1 <			_		0
Fraud - Credit Card/ATM 0 0 0 Fraud - Impersonation 4 3 2 Fraud - Welfare 0 0 0 Fraud - Wire 0 0 0 Fraud - Wire 0 0 0 Motor Vehicle Theft 1 1 1 Robbery 0 0 0 Stolen Property Offenses 0 0 0 Theft - Pocket-picking 0 0 0 Theft - Pocket-picking 0 0 0 Theft - Purse Snatching 0 0 0 Theft - Shoplifting 1 1 0 Theft - Shoplifting 1 1 0 Theft From Building 4 2 2 Theft From Motor Vehicle 2 1 0 Theft of Motor Vehicle Parts 0 0 0 Theft - All Other Larceny 2 1 1 Crimes Against Society Drug/Narcotic Equipment Violatio			_		0
Fraud - Impersonation 4 3 2 Fraud - Welfare 0 0 0 Fraud - Wire 0 0 0 Motor Vehicle Theft 1 1 1 Robbery 0 0 0 Stolen Property Offenses 0 0 0 Theft - Pocket-picking 0 0 0 Theft - Purse Snatching 0 0 0 Theft - Purse Snatching 0 0 0 Theft - Shoplifting 1 1 0 Theft - Shoplifting 1 1 0 Theft From Building 4 2 2 Theft From Motor Vehicle 2 1 0 Theft From Motor Vehicle Parts 0 0 0 Theft - All Other Larceny 2 1 1 Crimes Against Society Drug/Narcotic Violations 14 14 13 Drug/Narcotic Equipment Violations 11 11 0 G			-	•	0
Fraud - Welfare 0 0 0 Fraud - Wire 0 0 0 Motor Vehicle Theft 1 1 1 Robbery 0 0 0 Stolen Property Offenses 0 0 0 Theft - Pocket-picking 0 0 0 Theft - Shoplifing 1 1 0 Theft - Shoplifing 1 1 0 Theft From Building 2 1 0 Theft From Motor Vehicle 2 1 0 Theft of Motor Vehicle Parts 0 0 0 Theft - All Other Larceny 2 1 1			_		0
Fraud - Wire 0 0 0 Motor Vehicle Theft 1 1 1 1 Robbery 0 0 0 0 Stolen Property Offenses 0 0 0 0 Theft - Pocket-picking 0 0 0 0 Theft - Shoplifiting 1 1 0 0 Theft - Shoplifiting 1 0 0 0 Theft From Building 2 1 0 0 Theft From Motor Vehicle 2 1 0 0 Theft - All Other Larceny 2 1 1 1 Theft - All Other Larceny 2<	· '				2
Motor Vehicle Theft 1 1 1 Robbery 0 0 0 Stolen Property Offenses 0 0 0 Theft - Pocket-picking 0 0 0 Theft - Purse Snatching 0 0 0 Theft - Purse Snatching 1 1 0 Theft - Shoplifting 1 1 0 Theft From Building 4 2 2 Theft From Coin Machine 0 0 0 Theft From Motor Vehicle 2 1 0 Theft of Motor Vehicle Parts 0 0 0 Theft - All Other Larceny 2 1 1 Crimes Against Society Drug/Narcotic Violations 14 14 13 Drug/Narcotic Equipment Violations 11 11 0 Gambling - Betting/Wagering 0 0 0 Gambling - Equipment Violations 0 0 0 Gambling - Sports Tampering 0 0	Fraud - Welfare	0	0	0	0
Robbery 0 0 0 Stolen Property Offenses 0 0 0 Theft - Pocket-picking 0 0 0 Theft - Purse Snatching 0 0 0 Theft - Shoplifting 1 1 0 Theft From Building 4 2 2 Theft From Coin Machine 0 0 0 Theft From Motor Vehicle 2 1 0 Theft of Motor Vehicle Parts 0 0 0 Theft - All Other Larceny 2 1 1 Crimes Against Society Drug/Narcotic Violations 14 14 13 Drug/Narcotic Equipment Violations 11 11 0 Gambling - Betting/Wagering 0 0 0 Gambling - Coperating/Promoting 0 0 0 Gambling - Sports Tampering 0 0 0 Pornography/Obscene Material 0 0 0 Prostitution Assisting/Promoting 0 0		0	0	0	0
Stolen Property Offenses 0 0 0 Theft - Pocket-picking 0 0 0 Theft - Purse Snatching 0 0 0 Theft - Shoplifting 1 1 0 Theft From Building 4 2 2 Theft From Coin Machine 0 0 0 Theft From Motor Vehicle 2 1 0 Theft of Motor Vehicle Parts 0 0 0 Theft - All Other Larceny 2 1 1 Crimes Against Society 2 1 1 Drug/Narcotic Violations 14 14 13 Drug/Narcotic Equipment Violations 11 11 0 Gambling - Betting/Wagering 0 0 0 Gambling - Cperating/Promoting 0 0 0 Gambling - Sports Tampering 0 0 0 Pornography/Obscene Material 0 0 0 Prostitution Assisting/Promoting 0 0 0	Motor Vehicle Theft	1	1	1	0
Theft - Pocket-picking 0 0 0 Theft - Purse Snatching 0 0 0 Theft - Shoplifting 1 1 0 Theft From Building 4 2 2 Theft From Coin Machine 0 0 0 Theft From Motor Vehicle 2 1 0 Theft of Motor Vehicle Parts 0 0 0 Theft - All Other Larceny 2 1 1 Crimes Against Society 0 0 0 Drug/Narcotic Violations 14 14 13 Drug/Narcotic Equipment Violations 11 11 0 Gambling - Betting/Wagering 0 0 0 Gambling - Coperating/Promoting 0 0 0 Gambling - Sports Tampering 0 0 0 Pornography/Obscene Material 0 0 0 Prostitution 0 0 0 Prostitution Assisting/Promoting 0 0 0	Robbery	0	0	0	0
Theft - Purse Snatching 0 0 0 Theft - Shoplifting 1 1 0 Theft From Building 4 2 2 Theft From Coin Machine 0 0 0 Theft From Motor Vehicle 2 1 0 Theft of Motor Vehicle Parts 0 0 0 Theft - All Other Larceny 2 1 1 Crimes Against Society Drug/Narcotic Violations 14 14 13 Drug/Narcotic Equipment Violations 11 11 0 Gambling - Betting/Wagering 0 0 0 Gambling - Operating/Promoting 0 0 0 Gambling - Sports Tampering 0 0 0 Pornography/Obscene Material 0 0 0 Prostitution 0 0 0 Prostitution Assisting/Promoting 0 0 0		0	0	0	0
Theft - Shoplifting 1 1 0 1 1 0 1 1 0 1 1 0 1 1 0 1 1 0 1 1 0 1 1 1 0	Theft - Pocket-picking	0	0	0	0
Theft From Building 4 2 2 Theft From Coin Machine 0 0 0 Theft From Motor Vehicle 2 1 0 Theft of Motor Vehicle Parts 0 0 0 Theft - All Other Larceny 2 1 1 Crimes Against Society Drug/Narcotic Violations 14 14 13 Drug/Narcotic Equipment Violations 11 11 0 Gambling - Betting/Wagering 0 0 0 Gambling - Operating/Promoting 0 0 0 Gambling - Equipment Violations 0 0 0 Gambling - Sports Tampering 0 0 0 Pornography/Obscene Material 0 0 0 Prostitution 0 0 0 Prostitution Assisting/Promoting 0 0 0	Theft - Purse Snatching	0	0	0	0
Theft From Coin Machine 0 0 0 Theft From Motor Vehicle 2 1 0 Theft of Motor Vehicle Parts 0 0 0 Theft - All Other Larceny 2 1 1 Crimes Against Society Drug/Narcotic Violations 14 14 13 Drug/Narcotic Equipment Violations 11 11 0 Gambling - Betting/Wagering 0 0 0 Gambling - Operating/Promoting 0 0 0 Gambling - Sports Tampering 0 0 0 Pornography/Obscene Material 0 0 0 Prostitution 0 0 0 Prostitution Assisting/Promoting 0 0 0	Theft - Shoplifting	1	1	0	3
Theft From Motor Vehicle 2 1 0 Theft of Motor Vehicle Parts 0 0 0 Theft - All Other Larceny 2 1 1 Crimes Against Society Drug/Narcotic Violations 14 14 13 Drug/Narcotic Equipment Violations 11 11 0 Gambling - Betting/Wagering 0 0 0 Gambling - Operating/Promoting 0 0 0 Gambling - Equipment Violations 0 0 0 Gambling - Sports Tampering 0 0 0 Pornography/Obscene Material 0 0 0 Prostitution 0 0 0 Prostitution Assisting/Promoting 0 0 0	Theft From Building	4	2	2	0
Theft of Motor Vehicle Parts 0 0 0 Theft - All Other Larceny 2 1 1 Crimes Against Society Drug/Narcotic Violations 14 14 13 Drug/Narcotic Equipment Violations 11 11 0 Gambling - Betting/Wagering 0 0 0 Gambling - Operating/Promoting 0 0 0 Gambling - Equipment Violations 0 0 0 Gambling - Sports Tampering 0 0 0 Pornography/Obscene Material 0 0 0 Prostitution 0 0 0 Prostitution Assisting/Promoting 0 0 0	Theft From Coin Machine	0	0	0	0
Theft - All Other Larceny 2 1 1 Crimes Against Society Drug/Narcotic Violations 14 14 13 Drug/Narcotic Equipment Violations 11 11 0 Gambling - Betting/Wagering 0 0 0 Gambling - Operating/Promoting 0 0 0 Gambling - Equipment Violations 0 0 0 Gambling - Sports Tampering 0 0 0 Pornography/Obscene Material 0 0 0 Prostitution 0 0 0 Prostitution Assisting/Promoting 0 0 0	Theft From Motor Vehicle	2	1	0	1
Crimes Against Society 14 14 13 Drug/Narcotic Violations 14 14 13 Drug/Narcotic Equipment Violations 11 11 0 Gambling - Betting/Wagering 0 0 0 Gambling - Operating/Promoting 0 0 0 Gambling - Equipment Violations 0 0 0 Gambling - Sports Tampering 0 0 0 Pornography/Obscene Material 0 0 0 Prostitution 0 0 0 Prostitution Assisting/Promoting 0 0 0	Theft of Motor Vehicle Parts	0	0	0	0
Drug/Narcotic Violations 14 14 13 Drug/Narcotic Equipment Violations 11 11 0 Gambling - Betting/Wagering 0 0 0 Gambling - Operating/Promoting 0 0 0 Gambling - Equipment Violations 0 0 0 Gambling - Sports Tampering 0 0 0 Pornography/Obscene Material 0 0 0 Prostitution 0 0 0 Prostitution Assisting/Promoting 0 0 0	Theft - All Other Larceny	2	1	1	0
Drug/Narcotic Equipment Violations 11 11 0 Gambling - Betting/Wagering 0 0 0 Gambling - Operating/Promoting 0 0 0 Gambling - Equipment Violations 0 0 0 Gambling - Sports Tampering 0 0 0 Pornography/Obscene Material 0 0 0 Prostitution 0 0 0 Prostitution Assisting/Promoting 0 0 0	Crimes Against Society				
Gambling - Betting/Wagering 0 0 0 Gambling - Operating/Promoting 0 0 0 Gambling - Equipment Violations 0 0 0 Gambling - Sports Tampering 0 0 0 Pornography/Obscene Material 0 0 0 Prostitution 0 0 0 Prostitution Assisting/Promoting 0 0 0	Drug/Narcotic Violations	14	14	13	0
Gambling - Operating/Promoting 0 0 0 Gambling - Equipment Violations 0 0 0 Gambling - Sports Tampering 0 0 0 Pornography/Obscene Material 0 0 0 Prostitution 0 0 0 Prostitution Assisting/Promoting 0 0 0	Drug/Narcotic Equipment Violations	11	11	0	0
Gambling - Equipment Violations 0 0 0 Gambling - Sports Tampering 0 0 0 Pornography/Obscene Material 0 0 0 Prostitution 0 0 0 Prostitution Assisting/Promoting 0 0 0	Gambling - Betting/Wagering	0	0	0	0
Gambling - Sports Tampering 0 0 0 Pornography/Obscene Material 0 0 0 Prostitution 0 0 0 Prostitution Assisting/Promoting 0 0 0	Gambling - Operating/Promoting	0	0	0	0
Pornography/Obscene Material 0 0 0 Prostitution 0 0 0 Prostitution Assisting/Promoting 0 0 0	Gambling - Equipment Violations	0	0	0	0
Pornography/Obscene Material 0 0 0 Prostitution 0 0 0 Prostitution Assisting/Promoting 0 0 0	Gambling - Sports Tampering	0	0	0	0
Prostitution 0 0 0 0 Prostitution Assisting/Promoting 0 0 0		0	0	0	0
	I	0	0	0	0
	Prostitution Assisting/Promoting	0	0	0	0
, , , , , , , , , , , , , , , , , , , ,					0
Total Group A Offenses 54 43 29			-		6



No 06 or 12/08 data. Please check www.tncrimeonline.com for updated data.

Red Bank Police Department - 2008

2007 Population Estimate	11,604
Offense Overview	
Offense Total	1,239
Number Cleared	340
Percent Cleared	27.44 %
Group A Crimes per 100,000 population	10,677.4
Arrest Overview	
Total Arrests	430
Adult Arrests	404
Juvenile Arrests	26
Unknown Age	0
Arrests per 100,000 population	3,705.6
Average number offenses/incident	1.12

Domestic Violence Victims		
Offense	Reported	Cleared
Murder	0	0
Aggravated Assault	17	14
Simple Assault	148	73
Intimidation	15	4
Stalking	2	0
Forcible Rape	0	0
Forcible Sodomy	1	0
Sexual Assault W/Object	0	0
Forcible Fondling	5	0
Incest	0	0
Statutory Rape	0	0
Kidnaping/Abduction	0	0
Total	188	91

TIBRS Group B Arrests		
Offense	Adult	Juvenile
Bad Checks	1	0
Curfew/Vagrancy	0	1
Disorderly Conduct	5	1
DUI	38	0
Drunkenness	10	0
Family-Non Violent	0	0
Liquor Law Violations	3	2
Peeping Tom	0	0
Runaway	0	3
Trespass	7	0
All Other Offenses	117	0
Total Group B	181	7

	Offer	nses	Arre	ests
TIBRS Group A Offenses	Reported	Cleared	Adult	Juvenile
Crimes Against Persons				
Murder	0	0	0	0
Negligent Manslaughter	0	0	0	0
Kidnaping/Abduction	0	0	0	0
Forcible Rape	7	1	0	1
Forcible Sodomy	2	0	0	0
Sexual Assault W/Object	0	0	0	0
Forcible Fondling	13	0	0	0
Incest	0	0	0	0
Statutory Rape	1	0	0	0
Aggravated Assault	48	34	24	3
Simple Assault	243	87	56	5
Intimidation	68	11	4	0
Stalking	3	0	0	0
Crimes Against Property		Ü	Ü	Ü
Arson	0	0	0	0
Bribery	0	0	0	0
Burglary	137	16	8	2
Counterfeiting/Forgery	11	3	2	0
	168	26	11	0
Destruction/Damage/Vandalism Embezzlement		20 1	1	
Extortion/Blackmail	2	-	•	0
Fraud - False Pretenses	0 5	0	0	0
Fraud - Faise Pretenses Fraud - Credit Card/ATM	14	0	0	0
Fraud - Impersonation Fraud - Welfare	3	3	3 0	0
Fraud - Wire	4	0	0	0
Motor Vehicle Theft	34	_	_	
Robbery	9	11 3	11	0
			2	0
Stolen Property Offenses	3	3	•	0
Theft - Pocket-picking Theft - Purse Snatching	0	0	0	0
	'	13	2	1
Theft - Shoplifting	34		10	
Theft From Building Theft From Coin Machine	61	12	7	4
Theft From Motor Vehicle	93	0	0 7	0
		6		
Theft of Motor Vehicle Parts Theft - All Other Larceny	29	2 15	3	0
Crimes Against Society	146	15	11	0
	5 4	50	4.5	0
Drug/Narcotic Violations	54	50	45	3
Drug/Narcotic Equipment Violations	37	35	14	0
Gambling - Betting/Wagering	0	0	0	0
Gambling - Operating/Promoting	0	0	0	0
Gambling - Equipment Violations	0	0	0	0
Gambling - Sports Tampering	0	0	0	0
Pornography/Obscene Material	0	0	0	0
Prostitution	0	0	0	0
Prostitution Assisting/Promoting	0	0	0	0
Weapon Law Violations	7	7	1	0
Total Group A Offenses	1,239	340	223	19



Red Boiling Springs Police Department - 2008

2007 Population Estimate	1,056
Offense Overview	
Offense Total	66
Number Cleared	52
Percent Cleared	78.79 %
Group A Crimes per 100,000 population	6,250.0
Arrest Overview	
Total Arrests	119
Adult Arrests	115
Juvenile Arrests	4
Unknown Age	0
Arrests per 100,000 population	11,268.9
Average number offenses/incident	1.10

Domestic Violence Victims		
Offense	Reported	Cleared
Murder	0	0
Aggravated Assault	0	0
Simple Assault	8	8
Intimidation	5	4
Stalking	0	0
Forcible Rape	0	0
Forcible Sodomy	0	0
Sexual Assault W/Object	0	0
Forcible Fondling	0	0
Incest	0	0
Statutory Rape	0	0
Kidnaping/Abduction	0	0
Total	13	12

TIBRS Group B Arrests		
Offense	Adult	Juvenile
Bad Checks	0	0
Curfew/Vagrancy	0	0
Disorderly Conduct	4	0
DUI	35	1
Drunkenness	22	2
Family-Non Violent	0	0
Liquor Law Violations	4	1
Peeping Tom	0	0
Runaway	0	0
Trespass	0	0
All Other Offenses	6	0
Total Group B	71	4

	Offer	nses	Arre	ests
TIBRS Group A Offenses	Reported	Cleared	Adult	Juvenile
Crimes Against Persons				
Murder	0	0	0	0
Negligent Manslaughter	0	0	0	0
Kidnaping/Abduction	0	0	0	0
Forcible Rape	0	0	0	0
Forcible Sodomy	0	0	0	0
Sexual Assault W/Object	0	0	0	0
Forcible Fondling	0	0	0	0
Incest	0	0	0	0
Statutory Rape	0	0	0	0
Aggravated Assault	2	2	2	
Simple Assault	8	8	7	0
Intimidation	9	7	3	0
		0	0	0
Stalking Crimes Against Property	0	U	U	0
Arson	0	0	0	0
Bribery	0	0	0	0
Burglary	3	0	0	0
Counterfeiting/Forgery	0	0	0	0
Destruction/Damage/Vandalism	3	0	0	0
Embezzlement	0	0	0	0
Extortion/Blackmail	0	0	0	0
Fraud - False Pretenses	0	0	0	0
Fraud - Credit Card/ATM	0	0	0	0
Fraud - Impersonation	0	0	0	0
Fraud - Welfare	0	0	0	0
Fraud - Wire	0	0	0	0
Motor Vehicle Theft	1	1	1	0
Robbery	0	0	0	0
Stolen Property Offenses	0	0	0	0
Theft - Pocket-picking	0	0	0	0
Theft - Purse Snatching	0	0	0	0
Theft - Shoplifting	1	1	2	0
Theft From Building	3	0	0	0
Theft From Coin Machine	1	0	0	0
Theft From Motor Vehicle	2	1	0	0
Theft of Motor Vehicle Parts	2	1	0	0
Theft - All Other Larceny	0	0	0	0
Crimes Against Society				
Drug/Narcotic Violations	25	25	26	0
Drug/Narcotic Equipment Violations	4	4	2	0
Gambling - Betting/Wagering	0	0	0	0
Gambling - Operating/Promoting	0	0	0	0
Gambling - Equipment Violations	0	0	0	0
Gambling - Sports Tampering	0	0	0	0
Pornography/Obscene Material	0	0	0	
Prostitution	0	0	0	0
Prostitution Assisting/Promoting				
	0 2	0	0	0
Weapon Law Violations		2		0
Total Group A Offenses	66	52	44	0



Ridgely Police Department - 2008

2007 Population Estimate	1,545
Offense Overview	
Offense Total	83
Number Cleared	57
Percent Cleared	68.67 %
Group A Crimes per 100,000 population	5,372.2
Arrest Overview	
Total Arrests	64
Adult Arrests	60
Juvenile Arrests	4
Unknown Age	0
Arrests per 100,000 population	4,142.4
Average number offenses/incident	1.14

Domestic Violence Victims		
Offense	Reported	Cleared
Murder	0	0
Aggravated Assault	1	1
Simple Assault	11	10
Intimidation	0	0
Stalking	0	0
Forcible Rape	0	0
Forcible Sodomy	0	0
Sexual Assault W/Object	0	0
Forcible Fondling	0	0
Incest	0	0
Statutory Rape	0	0
Kidnaping/Abduction	0	0
Total	12	11

TIBRS Group B Arrests		
Offense	Adult	Juvenile
Bad Checks	0	0
Curfew/Vagrancy	0	0
Disorderly Conduct	2	0
DUI	2	0
Drunkenness	5	0
Family-Non Violent	0	0
Liquor Law Violations	0	0
Peeping Tom	0	0
Runaway	0	0
Trespass	0	0
All Other Offenses	5	1
Total Group B	14	1

	Offer	Offenses		Arrests	
TIBRS Group A Offenses	Reported	Cleared	Adult	Juvenile	
Crimes Against Persons					
Murder	1	1	1	(
Negligent Manslaughter	0	0	0		
Kidnaping/Abduction	0	0	0		
Forcible Rape	0	0	0		
Forcible Sodomy	0	0	0		
Sexual Assault W/Object	0	0	0		
Forcible Fondling	0	0	0		
Incest	0	0	0		
Statutory Rape	0	0	0		
Aggravated Assault	8	6	4		
Simple Assault	16	15	14		
Intimidation	0	0	0		
Stalking		0	0		
Crimes Against Property	0	U	Ü		
	0	0	0		
Arson	0	0	0		
Bribery	0	0	0		
Burglary	9	2	2		
Counterfeiting/Forgery	11	11	11		
Destruction/Damage/Vandalism	9	4	2		
Embezzlement	0	0	0		
Extortion/Blackmail	0	0	0		
Fraud - False Pretenses	1	1	0		
Fraud - Credit Card/ATM	0	0	0		
Fraud - Impersonation	0	0	0		
Fraud - Welfare	0	0	0		
Fraud - Wire	0	0	0		
Motor Vehicle Theft	0	0	0		
Robbery	0	0	0		
Stolen Property Offenses	0	0	0		
Theft - Pocket-picking	0	0	0		
Theft - Purse Snatching	0	0	0		
Theft - Shoplifting	6	6	6		
Theft From Building	4	2	0		
Theft From Coin Machine	1	0	0		
Theft From Motor Vehicle	1	0	0		
Theft of Motor Vehicle Parts	2	0	0		
Theft - All Other Larceny	5	1	1		
Crimes Against Society					
Drug/Narcotic Violations	4	3	3		
Drug/Narcotic Equipment Violations	2	2	1		
Gambling - Betting/Wagering	0	0	0		
Gambling - Operating/Promoting	0	0	0		
Gambling - Equipment Violations	0	0	0		
Gambling - Sports Tampering	0	0	0		
Pornography/Obscene Material	0	0	0		
Prostitution	0	0	0		
Prostitution Assisting/Promoting	0	0	0		
Weapon Law Violations	3	3	1		
Total Group A Offenses	83	57	46		



Low data for 08/08. Please check

Crime in Tennessee 2008 www.tncrimeonline.com for updated data.

Ridgetop Police Department - 2008

2007 Population Estimate	1,703
Offense Overview	
Offense Total	120
Number Cleared	69
Percent Cleared	57.50 %
Group A Crimes per 100,000 population	7,046.4
Arrest Overview	
Total Arrests	91
Adult Arrests	82
Juvenile Arrests	9
Unknown Age	0
Arrests per 100,000 population	5,343.5
Average number offenses/incident	1.17

Domestic Violence Victims		
Offense	Reported	Cleared
Murder	0	0
Aggravated Assault	2	2
Simple Assault	10	8
Intimidation	4	1
Stalking	1	0
Forcible Rape	0	0
Forcible Sodomy	0	0
Sexual Assault W/Object	0	0
Forcible Fondling	0	0
Incest	0	0
Statutory Rape	0	0
Kidnaping/Abduction	0	0
Total	17	11

TIBRS Group B Arrests		
Offense	Adult	Juvenile
Bad Checks	1	0
Curfew/Vagrancy	0	0
Disorderly Conduct	2	0
DUI	23	0
Drunkenness	8	0
Family-Non Violent	0	0
Liquor Law Violations	5	0
Peeping Tom	0	0
Runaway	0	0
Trespass	1	1
All Other Offenses	2	1
Total Group B	42	2

	Offenses		Arrests	
TIBRS Group A Offenses	Reported	Cleared	Adult	Juvenile
Crimes Against Persons				
Murder	0	0	0	0
Negligent Manslaughter	0	0	0	0
Kidnaping/Abduction	0	0	0	0
Forcible Rape	0	0	0	0
Forcible Sodomy	0	0	0	0
Sexual Assault W/Object	0	0	0	0
Forcible Fondling	2	2	1	0
Incest	0	0	0	0
Statutory Rape	0	0	0	0
Aggravated Assault	5	5	3	1
Simple Assault	13	10	8	1
Intimidation	10	2	2	
Stalking	1	0	0	0
Crimes Against Property	'	0	0	0
Arson	1	1	1	0
			0	0
Bribery	0	0	_	
Burglary	15	0	0	0
Counterfeiting/Forgery	13	11	2	4
Destruction/Damage/Vandalism	10	6	5	0
Embezzlement	0	0	0	0
Extortion/Blackmail	0	0	0	0
Fraud - False Pretenses	6	3	1	0
Fraud - Credit Card/ATM	1	0	0	0
Fraud - Impersonation	1	1	1	0
Fraud - Welfare	0	0	0	0
Fraud - Wire	0	0	0	0
Motor Vehicle Theft	0	0	0	0
Robbery	1	0	0	0
Stolen Property Offenses	0	0	0	0
Theft - Pocket-picking	0	0	0	0
Theft - Purse Snatching	0	0	0	0
Theft - Shoplifting	1	1	1	0
Theft From Building	3	3	0	0
Theft From Coin Machine	1	0	0	0
Theft From Motor Vehicle	4	0	0	0
Theft of Motor Vehicle Parts	0	0	0	0
Theft - All Other Larceny	7	0	0	0
Crimes Against Society				
Drug/Narcotic Violations	13	12	11	1
Drug/Narcotic Equipment Violations	10	10	3	0
Gambling - Betting/Wagering	0	0	0	0
Gambling - Operating/Promoting	0	0	0	0
Gambling - Equipment Violations	0	0	0	0
Gambling - Sports Tampering	0	0	0	0
Pornography/Obscene Material	0	0	0	0
Prostitution	0	0	0	0
Prostitution Assisting/Promoting	0	0	0	0
Weapon Law Violations	2	2	1	0
Total Group A Offenses	120	69	40	7



Ripley Police Department - 2008

2007 Population Estimate	7,678
Offense Overview	
Offense Total	1,402
Number Cleared	449
Percent Cleared	32.03 %
Group A Crimes per 100,000 population	18,260.0
Arrest Overview	
Total Arrests	590
Adult Arrests	484
Juvenile Arrests	106
Unknown Age	0
Arrests per 100,000 population	7,684.3
Average number offenses/incident	1.20

Domestic Violence Victims		
Offense	Reported	Cleared
Murder	1	1
Aggravated Assault	24	20
Simple Assault	115	70
Intimidation	21	5
Stalking	0	0
Forcible Rape	0	0
Forcible Sodomy	1	1
Sexual Assault W/Object	0	0
Forcible Fondling	1	0
Incest	0	0
Statutory Rape	0	0
Kidnaping/Abduction	1	1
Total	164	98

TIBRS Group B Arrests		
Offense	Adult	Juvenile
Bad Checks	0	0
Curfew/Vagrancy	0	7
Disorderly Conduct	30	20
DUI	16	0
Drunkenness	19	0
Family-Non Violent	0	0
Liquor Law Violations	8	0
Peeping Tom	0	0
Runaway	0	0
Trespass	10	1
All Other Offenses	77	4
Total Group B	160	32

	Offenses		Arrests	
TIBRS Group A Offenses	Reported	Cleared	Adult	Juvenile
Crimes Against Persons				
Murder	1	1	1	0
Negligent Manslaughter	0	0	0	0
Kidnaping/Abduction	1	1	0	0
Forcible Rape	2	0	0	0
Forcible Sodomy	2	1	0	0
Sexual Assault W/Object	1	0	0	0
Forcible Fondling	14	11	1	2
Incest	0	0	0	0
Statutory Rape	0	0	0	0
Aggravated Assault	103	60	47	8
Simple Assault	211	126	95	25
Intimidation	136	12	9	1
Stalking	1	0	0	0
Crimes Against Property		J	J	
Arson	1	0	0	0
Bribery	0	0	0	0
Burglary	166	17	15	0
Counterfeiting/Forgery	22	8	4	1
	231	44	21	3
Destruction/Damage/Vandalism Embezzlement		7		
Extortion/Blackmail	7		6	0
	0	0	0	0
Fraud - False Pretenses	42	11	5	0
Fraud - Credit Card/ATM	4	0	0	0
Fraud - Impersonation	13	8	6	0
Fraud - Welfare	0	0	0	0
Fraud - Wire	1	0	0	0
Motor Vehicle Theft	26	6	3	1
Robbery	4	2	2	1
Stolen Property Offenses	0	0	0	0
Theft - Pocket-picking	1	0	0	0
Theft - Purse Snatching	0	0	0	0
Theft - Shoplifting	63	49	37	24
Theft From Building	67	13	10	1
Theft From Coin Machine	0	0	0	0
Theft From Motor Vehicle	33	0	0	0
Theft of Motor Vehicle Parts	70	2	2	0
Theft - All Other Larceny	116	9	8	4
Crimes Against Society				
Drug/Narcotic Violations	34	34	28	2
Drug/Narcotic Equipment Violations	13	13	14	0
Gambling - Betting/Wagering	0	0	0	0
Gambling - Operating/Promoting	0	0	0	0
Gambling - Equipment Violations	0	0	0	0
Gambling - Sports Tampering	0	0	0	0
Pornography/Obscene Material	0	0	0	0
Prostitution	0	0	0	0
Prostitution Assisting/Promoting	0	0	0	0
Weapon Law Violations	16	14	10	1
Total Group A Offenses	1,402	449	324	74



Low data for 08 and 10/08. Please check www.tncrimeonline.com for updated data.

Rockwood Police Department - 2008

2007 Population Estimate	5,559
Offense Overview	
Offense Total	723
Number Cleared	101
Percent Cleared	13.97 %
Group A Crimes per 100,000 population	13,005.9
Arrest Overview	
Total Arrests	196
Adult Arrests	191
Juvenile Arrests	5
Unknown Age	0
Arrests per 100,000 population	3,525.8
Average number offenses/incident	1.00

Domestic Violence Victims		
Offense	Reported	Cleared
Murder	0	0
Aggravated Assault	1	1
Simple Assault	16	10
Intimidation	9	1
Stalking	0	0
Forcible Rape	0	0
Forcible Sodomy	0	0
Sexual Assault W/Object	0	0
Forcible Fondling	0	0
Incest	0	0
Statutory Rape	0	0
Kidnaping/Abduction	0	0
Total	26	12

TIBRS Group B Arrests		
Offense	Adult	Juvenile
Bad Checks	0	0
Curfew/Vagrancy	0	0
Disorderly Conduct	6	0
DUI	37	0
Drunkenness	3	0
Family-Non Violent	0	0
Liquor Law Violations	29	1
Peeping Tom	0	0
Runaway	0	0
Trespass	20	0
All Other Offenses	1	0
Total Group B	96	1

	Offer	nses	Arrests	
TIBRS Group A Offenses	Reported	Cleared	Adult	Juvenile
Crimes Against Persons				
Murder	0	0	0	0
Negligent Manslaughter	0	0	0	0
Kidnaping/Abduction		0	0	0
Forcible Rape	1	0	0	0
Forcible Sodomy	0	0	0	0
Sexual Assault W/Object		0	0	0
Forcible Fondling	4	2	2	0
Incest	0	0	0	0
Statutory Rape		0	0	0
Aggravated Assault	6	1	1	0
Simple Assault	67	18	18	0
Intimidation	111	3	4	0
Stalking	0	0	0	0
Crimes Against Property		O	0	0
Arson	0	0	0	0
Bribery		0	0	0
'				
Burglary	63	6	5	0
Counterfeiting/Forgery	10	0	0	0
Destruction/Damage/Vandalism	117	1	0	0
Embezzlement	0	0	0	0
Extortion/Blackmail	0	0	0	0
Fraud - False Pretenses	2	0	0	0
Fraud - Credit Card/ATM	17	0	0	0
Fraud - Impersonation	14	5	5	0
Fraud - Welfare	0	0	0	0
Fraud - Wire	2	0	0	0
Motor Vehicle Theft	19	5	5	0
Robbery	0	0	0	0
Stolen Property Offenses	0	0	0	0
Theft - Pocket-picking	1	0	0	0
Theft - Purse Snatching	2	0	0	0
Theft - Shoplifting	9	8	8	0
Theft From Building	33	5	5	0
Theft From Coin Machine	0	0	0	0
Theft From Motor Vehicle	39	0	0	0
Theft of Motor Vehicle Parts	6	0	0	0
Theft - All Other Larceny	172	19	18	0
Crimes Against Society				
Drug/Narcotic Violations	21	21	17	4
Drug/Narcotic Equipment Violations	7	7	7	0
Gambling - Betting/Wagering	0	0	0	0
Gambling - Operating/Promoting	0	0	0	0
Gambling - Equipment Violations	0	0	0	0
Gambling - Sports Tampering	0	0	0	0
Pornography/Obscene Material	0	0	0	0
Prostitution	0	0	0	0
Prostitution Assisting/Promoting	0	0	0	0
Weapon Law Violations	0	0	0	0
Total Group A Offenses	723	101	95	4



Rogersville Police Department - 2008

2007 Population Estimate	4,321
Offense Overview	
Offense Total	863
Number Cleared	338
Percent Cleared	39.17 %
Group A Crimes per 100,000 population	19,972.2
Arrest Overview	
Total Arrests	338
Adult Arrests	327
Juvenile Arrests	11
Unknown Age	0
Arrests per 100,000 population	7,822.3
Average number offenses/incident	1.21

Domestic Violence Victims		
Offense	Reported	Cleared
Murder	0	0
Aggravated Assault	1	1
Simple Assault	45	38
Intimidation	2	0
Stalking	0	0
Forcible Rape	0	0
Forcible Sodomy	0	0
Sexual Assault W/Object	0	0
Forcible Fondling	0	0
Incest	0	0
Statutory Rape	0	0
Kidnaping/Abduction	3	3
Total	51	42

TIBRS Group B Arrests		
Offense	Adult	Juvenile
Bad Checks	0	0
Curfew/Vagrancy	0	0
Disorderly Conduct	2	0
DUI	13	0
Drunkenness	45	0
Family-Non Violent	2	0
Liquor Law Violations	10	0
Peeping Tom	0	0
Runaway	0	0
Trespass	10	0
All Other Offenses	15	0
Total Group B	97	0

	Offenses		Arrests	
TIBRS Group A Offenses	Reported	Cleared	Adult	Juvenile
Crimes Against Persons				
Murder	1	1	2	0
Negligent Manslaughter	0	0	0	0
Kidnaping/Abduction	4	3	0	0
Forcible Rape	0	0	0	0
Forcible Sodomy	0	0	0	0
Sexual Assault W/Object	0	0	0	0
Forcible Fondling	0	0	0	0
Incest	0	0	0	0
Statutory Rape	0	0	0	0
Aggravated Assault	23	17	10	0
Simple Assault	100	65	51	5
Intimidation	25	8	5	0
Stalking	0	0	0	0
Crimes Against Property				
Arson	1	1	1	3
Bribery	0	0	0	0
Burglary	70	5	6	0
Counterfeiting/Forgery	71	27	13	0
Destruction/Damage/Vandalism	102	16	4	2
Embezzlement	11	6	6	0
Extortion/Blackmail	0	0	0	0
Fraud - False Pretenses	88	33	8	0
Fraud - Credit Card/ATM	40	11	4	0
Fraud - Impersonation	2	2	1	0
Fraud - Welfare	0	0	0	0
Fraud - Wire	6	0	0	0
Motor Vehicle Theft	13	3	3	0
Robbery	7	1	0	0
Stolen Property Offenses	9	5	1	0
Theft - Pocket-picking	0	0	0	0
Theft - Purse Snatching	0	0	0	0
Theft - Shoplifting	77	64	67	0
Theft From Building	56	12	10	0
Theft From Coin Machine	6	1	2	0
Theft From Motor Vehicle	31	4	1	1
Theft of Motor Vehicle Parts	21	0	0	0
Theft - All Other Larceny	58	13	13	0
Crimes Against Society				
Drug/Narcotic Violations	19	19	20	0
Drug/Narcotic Equipment Violations	20	20	2	0
Gambling - Betting/Wagering	0	0	0	0
Gambling - Operating/Promoting		0	0	0
Gambling - Equipment Violations		0	0	0
Gambling - Sports Tampering		0	0	0
Pornography/Obscene Material	0	0	0	0
Prostitution		0	0	0
Prostitution Assisting/Promoting	0	0	0	0
Weapon Law Violations	2	1	0	0
Total Group A Offenses	863	338	230	11
			_50	



Rossville Police Department - 2008

2007 Population Estimate	507
Offense Overview	
Offense Total	22
Number Cleared	5
Percent Cleared	22.73 %
Group A Crimes per 100,000 population	4,339.3
Arrest Overview	
Total Arrests	11
Adult Arrests	11
Juvenile Arrests	0
Unknown Age	0
Arrests per 100,000 population	2,169.6
Average number offenses/incident	1.00

Domestic Violence Victims		
Offense	Reported	Cleared
Murder	0	0
Aggravated Assault	0	0
Simple Assault	1	0
Intimidation	0	0
Stalking	1	0
Forcible Rape	0	0
Forcible Sodomy	0	0
Sexual Assault W/Object	0	0
Forcible Fondling	0	0
Incest	0	0
Statutory Rape	0	0
Kidnaping/Abduction	0	0
Total	2	0

TIBRS Group B Arrests		
Offense	Adult	Juvenile
Bad Checks	0	0
Curfew/Vagrancy	0	0
Disorderly Conduct	0	0
DUI	3	0
Drunkenness	1	0
Family-Non Violent	1	0
Liquor Law Violations	0	0
Peeping Tom	0	0
Runaway	0	0
Trespass	1	0
All Other Offenses	0	0
Total Group B	6	0

	Offenses		Arrests	
TIBRS Group A Offenses	Reported	Cleared	Adult	Juvenile
Crimes Against Persons				
Murder	0	0	0	0
Negligent Manslaughter	0	0	0	0
Kidnaping/Abduction	0	0	0	0
Forcible Rape	0	0	0	0
Forcible Sodomy	0	0	0	0
Sexual Assault W/Object	0	0	0	0
Forcible Fondling	0	0	0	0
Incest	0	0	0	0
Statutory Rape	0	0	0	0
Aggravated Assault	0	0	0	0
Simple Assault	4	1	1	0
Intimidation	0	0	0	0
Stalking	1	0	0	0
Crimes Against Property				
Arson	0	0	0	0
Bribery	0	0	0	0
Burglary	0	0	0	0
Counterfeiting/Forgery	0	0	0	0
Destruction/Damage/Vandalism	1	1	1	0
Embezzlement	0	0	0	0
Extortion/Blackmail	0	0	0	0
Fraud - False Pretenses	1	0	0	0
Fraud - Credit Card/ATM	0	0	0	0
Fraud - Impersonation	1	0	0	0
Fraud - Welfare	0	0	0	0
Fraud - Wire	0	0	0	0
Motor Vehicle Theft	1	0	0	0
Robbery	0	0	0	0
Stolen Property Offenses	0	0	0	0
Theft - Pocket-picking		0	0	0
Theft - Purse Snatching		0	0	0
Theft - Shoplifting		0	0	0
Theft From Building	4	0	0	0
Theft From Coin Machine	0	0	0	0
Theft From Motor Vehicle		0	0	0
Theft of Motor Vehicle Parts	2	0	0	0
Theft - All Other Larceny		0	0	0
Crimes Against Society	_	Ü	J	, and the second
Drug/Narcotic Violations	3	3	3	0
Drug/Narcotic Equipment Violations		0	0	0
Gambling - Betting/Wagering		0	0	0
Gambling - Detaing/Wagering Gambling - Operating/Promoting		0	0	0
Gambling - Equipment Violations		0	0	0
Gambling - Sports Tampering		0	0	0
Pornography/Obscene Material		0	0	0
Prostitution		0	0	0
		0	0	0
Prostitution Assisting/Promoting Weapon Law Violations		0	0	0
Total Group A Offenses	22	5	5	0
Total Group A Offenses	22	9	5	l o



Rutherford Police Department - 2008

2007 Population Estimate	1,246
Offense Overview	
Offense Total	47
Number Cleared	13
Percent Cleared	27.66 %
Group A Crimes per 100,000 population	3,772.1
Arrest Overview	
Total Arrests	12
Adult Arrests	12
Juvenile Arrests	0
Unknown Age	0
Arrests per 100,000 population	963.1
Average number offenses/incident	1.18

Domestic Violence Victims		
Offense	Reported	Cleared
Murder	0	0
Aggravated Assault	0	0
Simple Assault	6	2
Intimidation	1	0
Stalking	0	0
Forcible Rape	0	0
Forcible Sodomy	0	O
Sexual Assault W/Object	0	C
Forcible Fondling	0	C
Incest	0	C
Statutory Rape	0	0
Kidnaping/Abduction	0	C
Total	7	2

TIBRS Group B Arrests		
Offense	Adult	Juvenile
Bad Checks	0	0
Curfew/Vagrancy	0	0
Disorderly Conduct	0	0
DUI	1	0
Drunkenness	2	0
Family-Non Violent	0	0
Liquor Law Violations	0	0
Peeping Tom	0	0
Runaway	0	0
Trespass	1	0
All Other Offenses	0	0
Total Group B	4	0

	Offer	nses	Arre	ests
TIBRS Group A Offenses	Reported	Cleared	Adult	Juvenile
Crimes Against Persons				
Murder	0	0	0	0
Negligent Manslaughter	0	0	0	0
Kidnaping/Abduction	0	0	0	o
Forcible Rape	0	0	0	o
Forcible Sodomy	0	0	0	c
Sexual Assault W/Object	0	0	0	C
Forcible Fondling	0	0	0	c
Incest	0	0	0	c
Statutory Rape	0	0	0	c
Aggravated Assault	5	5	3	c
Simple Assault	12	5	3	c
Intimidation	2	1	1	c
Stalking	0	0	0	c
Crimes Against Property				
Arson	0	0	0	C
Bribery	0	0	0	o
Burglary	5	0	0	
Counterfeiting/Forgery	1	0	0	C
Destruction/Damage/Vandalism	4	0	0	
Embezzlement	0	0	0	
Extortion/Blackmail	0	0	0	
Fraud - False Pretenses	1	0	0	0
Fraud - Credit Card/ATM	1	0	0	0
Fraud - Impersonation	1	0	0	0
Fraud - Welfare	0	0	0	o
 Fraud - Wire	0	0	0	o c
Motor Vehicle Theft	0	0	0	C
Robbery	0	0	0	
Stolen Property Offenses	0	0	0	0
Theft - Pocket-picking	0	0	0	C
Theft - Purse Snatching	0	0	0	
Theft - Shoplifting	3	0	0	
Theft From Building	3	0	0	
Theft From Coin Machine	0	0	0	
Theft From Motor Vehicle	3	0	0	
Theft of Motor Vehicle Parts	1	0	0	0
Theft - All Other Larceny	3	0	0	
Crimes Against Society				
Drug/Narcotic Violations	1	1	1	C
Drug/Narcotic Equipment Violations	'	1	0	
Gambling - Betting/Wagering	0	0	0	
Gambling - Operating/Promoting	0	0	0	
Gambling - Equipment Violations	0	0	0	
Gambling - Sports Tampering	0	0	0	
Pornography/Obscene Material	0	0	0	
Prostitution	0	0	0	
Prostitution Assisting/Promoting	0	0	0	
Weapon Law Violations	0	0	0	
	. 0	U		



Rutledge Police Department - 2008

2007 Population Estimate	1,275
Offense Overview	
Offense Total	49
Number Cleared	8
Percent Cleared	16.33 %
Group A Crimes per 100,000 population	3,843.1
Arrest Overview	
Total Arrests	27
Adult Arrests	25
Juvenile Arrests	2
Unknown Age	0
Arrests per 100,000 population	2,117.6
Average number offenses/incident	1.00

Domestic Violence Victims		
Offense	Reported	Cleared
Murder	0	0
Aggravated Assault	0	0
Simple Assault	3	3
Intimidation	0	0
Stalking	0	0
Forcible Rape	0	0
Forcible Sodomy	0	0
Sexual Assault W/Object	0	0
Forcible Fondling	0	0
Incest	0	0
Statutory Rape	0	0
Kidnaping/Abduction	0	0
Total	3	3

TIBRS Group B Arrests		
Offense	Adult	Juvenile
Bad Checks	2	0
Curfew/Vagrancy	0	0
Disorderly Conduct	1	0
DUI	4	0
Drunkenness	2	0
Family-Non Violent	1	0
Liquor Law Violations	0	0
Peeping Tom	0	0
Runaway	0	0
Trespass	0	0
All Other Offenses	8	0
Total Group B	18	0

	Offer	nses	Arre	ests
TIBRS Group A Offenses	Reported	Cleared	Adult	Juvenile
Crimes Against Persons				
Murder	0	0	0	0
Negligent Manslaughter	0	0	0	0
Kidnaping/Abduction	0	0	0	C
Forcible Rape	0	0	0	C
Forcible Sodomy	0	0	0	o
Sexual Assault W/Object	0	0	0	C
Forcible Fondling	0	0	0	c
Incest	0	0	0	c
Statutory Rape	0	0	0	c
Aggravated Assault	1	0	0	c
Simple Assault	4	3	3	c
Intimidation	2	0	0	c
Stalking	0	0	0	C
Crimes Against Property				
Arson	1	0	0	C
Bribery	0	0	0	o
Burglary	9	1	0	2
Counterfeiting/Forgery	0	0	0	c
Destruction/Damage/Vandalism	8	0	0	
Embezzlement	0	0	0	C
Extortion/Blackmail	0	0	0	0
Fraud - False Pretenses	1	0	0	0
Fraud - Credit Card/ATM	0	0	0	0
Fraud - Impersonation	0	0	0	0
Fraud - Welfare	0	0	0	0
Fraud - Wire	0	0	0	o c
Motor Vehicle Theft	1	1	1	0
Robbery	0	0	0	0
Stolen Property Offenses	0	0	0	0
Theft - Pocket-picking	1	0	0	0
Theft - Purse Snatching	0	0	0	0
Theft - Shoplifting		0	0	
Theft From Building	9	0	0	C
Theft From Coin Machine	1	1	1	0
Theft From Motor Vehicle	4	0	0	
Theft of Motor Vehicle Parts	1	0	0	0
Theft - All Other Larceny	3	0	0	0
Crimes Against Society				
Drug/Narcotic Violations	2	2	2	C
Drug/Narcotic Equipment Violations	0	0	0	
Gambling - Betting/Wagering	0	0	0	
Gambling - Operating/Promoting	0	0	0	
Gambling - Equipment Violations	0	0	0	
Gambling - Sports Tampering	0	0	0	
Pornography/Obscene Material	0	0	0	
Prostitution	0	0	0	
Prostitution Assisting/Promoting	0	0	0	
Weapon Law Violations	0	0	0	
Capon Lan Violationio	ı Y	J	U	١



Samburg Police Department - 2008

2007 Population Estimate	252
Offense Overview	
Offense Total	5
Number Cleared	3
Percent Cleared	60.00 %
Group A Crimes per 100,000 population	1,984.1
Arrest Overview	
Total Arrests	1
Adult Arrests	1
Juvenile Arrests	0
Unknown Age	0
Arrests per 100,000 population	396.8
Average number offenses/incident	1.00

Domestic Violence Victims		
Offense	Reported	Cleared
Murder	0	0
Aggravated Assault	0	0
Simple Assault	0	0
Intimidation	0	0
Stalking	0	0
Forcible Rape	0	0
Forcible Sodomy	0	0
Sexual Assault W/Object	0	0
Forcible Fondling	0	0
Incest	0	0
Statutory Rape	0	0
Kidnaping/Abduction	0	0
Total	0	0

TIBRS Group B Arrests		
Offense	Adult	Juvenile
Bad Checks	0	0
Curfew/Vagrancy	0	0
Disorderly Conduct	0	0
DUI	0	0
Drunkenness	0	0
Family-Non Violent	0	0
Liquor Law Violations	0	0
Peeping Tom	0	0
Runaway	0	0
Trespass	0	0
All Other Offenses	0	0
Total Group B	0	0

	Offer	ıses	Arre	ests
TIBRS Group A Offenses	Reported	Cleared	Adult	Juvenile
Crimes Against Persons				
Murder	0	0	0	0
Negligent Manslaughter	0	0	0	0
Kidnaping/Abduction	0	0	0	0
Forcible Rape	0	0	0	0
Forcible Sodomy	0	0	0	0
Sexual Assault W/Object	0	0	0	0
Forcible Fondling	0	0	0	0
Incest	0	0	0	0
Statutory Rape	0	0	0	0
Aggravated Assault	1	1	0	0
Simple Assault	1	1	0	0
Intimidation	0	0	0	0
Stalking	0	0	0	0
Crimes Against Property				
Arson	0	0	0	0
Bribery	0	0	0	0
Burglary	0	0	0	0
Counterfeiting/Forgery	0	0	0	0
Destruction/Damage/Vandalism	1	0	0	0
 Embezzlement	0	0	0	0
Extortion/Blackmail	0	0	0	0
Fraud - False Pretenses	0	0	0	0
Fraud - Credit Card/ATM	0	0	0	0
Fraud - Impersonation	0	0	0	0
Fraud - Welfare	0	0	0	0
Fraud - Wire		0	0	0
Motor Vehicle Theft	1	1	1	0
Robbery	0	0	0	0
Stolen Property Offenses		0	0	0
Theft - Pocket-picking		0	0	0
Theft - Purse Snatching	0	0	0	0
Theft - Shoplifting		0	0	0
Theft From Building		0	0	0
Theft From Coin Machine		0	0	0
Theft From Motor Vehicle		0	0	0
Theft of Motor Vehicle Parts		0	0	0
Theft - All Other Larceny	1	0	0	0
Crimes Against Society		Ü	J	Ü
Drug/Narcotic Violations	0	0	0	0
Drug/Narcotic Equipment Violations		0	0	0
Gambling - Betting/Wagering		0	0	0
Gambling - Operating/Promoting		0	0	0
Gambling - Equipment Violations		0	0	0
Gambling - Sports Tampering		0	0	0
Pornography/Obscene Material		0	0	0
Prostitution		0	0	0
Prostitution Assisting/Promoting		0	0	0
Weapon Law Violations		0	0	0
Total Group A Offenses	5	3	1	0
Total Group A Offenses	5	3	1	



Savannah Police Department - 2008

2007 Population Estimate	7,262
Offense Overview	
Offense Total	1,468
Number Cleared	540
Percent Cleared	36.78 %
Group A Crimes per 100,000 population	20,214.8
Arrest Overview	
Total Arrests	846
Adult Arrests	691
Juvenile Arrests	155
Unknown Age	0
Arrests per 100,000 population	11,649.7
Average number offenses/incident	1.13

Domestic Violence Victims		
Offense	Reported	Cleared
Murder	0	0
Aggravated Assault	22	15
Simple Assault	92	56
Intimidation	12	3
Stalking	1	1
Forcible Rape	0	0
Forcible Sodomy	0	0
Sexual Assault W/Object	0	0
Forcible Fondling	1	0
Incest	0	0
Statutory Rape	0	0
Kidnaping/Abduction	0	0
Total	128	75

TIBRS Group B Arrests		
Offense	Adult	Juvenile
Bad Checks	0	0
Curfew/Vagrancy	0	1
Disorderly Conduct	12	1
DUI	77	0
Drunkenness	113	4
Family-Non Violent	0	0
Liquor Law Violations	6	7
Peeping Tom	0	0
Runaway	0	2
Trespass	5	0
All Other Offenses	26	73
Total Group B	239	88

	Offenses		Arrests	
TIBRS Group A Offenses	Reported	Cleared	Adult	Juvenile
Crimes Against Persons				
Murder	1	1	1	0
Negligent Manslaughter	0	0	0	0
Kidnaping/Abduction	1	0	0	0
Forcible Rape	7	4	2	0
Forcible Sodomy	1	1	0	0
Sexual Assault W/Object	1	0	0	0
Forcible Fondling	4	0	0	0
Incest	0	0	0	0
Statutory Rape	0	0	0	0
Aggravated Assault	70	36	24	1
Simple Assault	181	77	45	29
Intimidation	52	7	3	1
Stalking	2	1	1	0
Crimes Against Property				
Arson	5	2	2	0
Bribery	0	0	0	0
Burglary	137	26	35	5
Counterfeiting/Forgery	60	36	49	0
Destruction/Damage/Vandalism	208	28	11	4
Embezzlement	13	9	6	0
Extortion/Blackmail	0	0	0	0
Fraud - False Pretenses	62	36	8	0
Fraud - Credit Card/ATM	23	12	8	1
Fraud - Impersonation	4	4	3	0
Fraud - Welfare	0	0	0	0
Fraud - Wire	6	2	3	0
Motor Vehicle Theft	38	12	12	6
Robbery	11	4	3	1
Stolen Property Offenses	3	2	2	0
Theft - Pocket-picking	2	1	0	1
Theft - Purse Snatching	4	2	2	0
Theft - Shoplifting	114	93	109	4
Theft From Building	126	16	15	1
Theft From Coin Machine	7	1	2	0
Theft From Motor Vehicle	70	8	8	0
Theft of Motor Vehicle Parts	32	9	7	3
Theft - All Other Larceny	132	21	16	2
Crimes Against Society				
Drug/Narcotic Violations	62	60	58	8
Drug/Narcotic Equipment Violations	20	20	10	0
Gambling - Betting/Wagering	0	0	0	0
Gambling - Operating/Promoting	0	0	0	0
Gambling - Equipment Violations	0	0	0	0
Gambling - Sports Tampering	0	0	0	0
Pornography/Obscene Material	0	0	0	0
Prostitution	0	0	0	0
Prostitution Assisting/Promoting	0	0	0	0
Weapon Law Violations	9	9	7	0
Total Group A Offenses	1,468	540	452	67



Scotts Hill Police Department - 2008

2007 Population Estimate	910
Offense Overview	
Offense Total	34
Number Cleared	14
Percent Cleared	41.18 %
Group A Crimes per 100,000 population	3,736.3
Arrest Overview	
Total Arrests	17
Adult Arrests	17
Juvenile Arrests	0
Unknown Age	0
Arrests per 100,000 population	1,868.1
Average number offenses/incident	1.13

Domestic Violence Victims		
Offense	Reported	Cleared
Murder	0	0
Aggravated Assault	1	1
Simple Assault	0	0
Intimidation	0	0
Stalking	0	0
Forcible Rape	0	0
Forcible Sodomy	0	0
Sexual Assault W/Object	0	0
Forcible Fondling	0	0
Incest	0	0
Statutory Rape	0	0
Kidnaping/Abduction	0	0
Total	1	1

TIBRS Group B Arrests		
Offense	Adult	Juvenile
Bad Checks	0	0
Curfew/Vagrancy	0	0
Disorderly Conduct	1	0
DUI	1	0
Drunkenness	0	0
Family-Non Violent	0	0
Liquor Law Violations	0	0
Peeping Tom	0	0
Runaway	0	0
Trespass	0	0
All Other Offenses	1	0
Total Group B	3	0

	Offenses		Arrests	
TIBRS Group A Offenses	Reported	Cleared	Adult	Juvenile
Crimes Against Persons				
Murder	0	0	0	0
Negligent Manslaughter	0	0	0	0
Kidnaping/Abduction	o	0	0	0
Forcible Rape	0	0	0	0
Forcible Sodomy	0	0	0	0
Sexual Assault W/Object	0	0	0	0
Forcible Fondling	0	0	0	0
Incest	0	0	0	0
Statutory Rape	0	0	0	0
Aggravated Assault	7	5	4	0
Simple Assault	1	1	1	0
Intimidation	1	0	0	0
Stalking	0	0	0	0
Crimes Against Property				
Arson	0	0	0	0
Bribery	0	0	0	0
Burglary	4	1	2	0
Counterfeiting/Forgery	0	0	0	0
Destruction/Damage/Vandalism	4	2	1	0
Embezzlement	0	0	0	0
Extortion/Blackmail	0	0	0	0
Fraud - False Pretenses	0	0	0	0
Fraud - Credit Card/ATM	1	0	0	0
Fraud - Impersonation	0	0	0	0
Fraud - Welfare	0	0	0	0
Fraud - Wire	0	0	0	0
Motor Vehicle Theft	0	0	0	0
Robbery	0	0	0	0
Stolen Property Offenses	0	0	0	0
Theft - Pocket-picking	1	0	0	0
Theft - Purse Snatching	0	0	0	0
Theft - Shoplifting	0	0	0	0
Theft From Building	1	0	0	0
Theft From Coin Machine	0	0	0	0
Theft From Motor Vehicle	0	0	0	0
Theft of Motor Vehicle Parts	2	0	0	0
Theft - All Other Larceny	7	0	0	0
Crimes Against Society				
Drug/Narcotic Violations	2	2	3	0
Drug/Narcotic Equipment Violations	2	2	2	0
Gambling - Betting/Wagering	0	0	0	0
Gambling - Operating/Promoting	0	0	0	0
Gambling - Equipment Violations	0	0	0	0
Gambling - Sports Tampering	0	0	0	0
Pornography/Obscene Material	0	0	0	0
Prostitution	0	0	0	0
Prostitution Assisting/Promoting	0	0	0	0
Weapon Law Violations	1	1	1	0
Total Group A Offenses	34	14	14	0



Selmer Police Department - 2008

2007 Population Estimate	4,666
Offense Overview	
Offense Total	512
Number Cleared	196
Percent Cleared	38.28 %
Group A Crimes per 100,000 population	10,973.0
Arrest Overview	
Total Arrests	276
Adult Arrests	237
Juvenile Arrests	39
Unknown Age	0
Arrests per 100,000 population	5,915.1
Average number offenses/incident	1.08

Domestic Violence Victims		
Offense	Reported	Cleared
Murder	0	0
Aggravated Assault	13	10
Simple Assault	56	37
Intimidation	12	3
Stalking	0	0
Forcible Rape	1	0
Forcible Sodomy	0	0
Sexual Assault W/Object	0	0
Forcible Fondling	1	0
Incest	0	0
Statutory Rape	0	0
Kidnaping/Abduction	0	0
Total	83	50

TIBRS Group B Arrests		
Offense	Adult	Juvenile
Bad Checks	0	0
Curfew/Vagrancy	0	0
Disorderly Conduct	3	1
DUI	50	0
Drunkenness	11	0
Family-Non Violent	0	0
Liquor Law Violations	2	0
Peeping Tom	0	0
Runaway	0	1
Trespass	4	2
All Other Offenses	21	8
Total Group B	91	12

	Offenses		Arrests	
TIBRS Group A Offenses	Reported	Cleared	Adult	Juvenile
Crimes Against Persons				
Murder	0	0	0	0
Negligent Manslaughter	0	0	0	0
Kidnaping/Abduction	0	0	0	0
Forcible Rape	4	1	1	0
Forcible Sodomy	0	0	0	0
Sexual Assault W/Object	0	0	0	0
Forcible Fondling	2	1	1	0
Incest	0	0	0	0
Statutory Rape	0	0	0	0
Aggravated Assault	24	17	11	1
Simple Assault	88	49	39	2
Intimidation	33	4	4	0
Stalking	1	0	0	0
Crimes Against Property				
Arson	0	0	0	0
Bribery	0	0	0	0
Burglary	46	8	12	1
Counterfeiting/Forgery	7	0	0	0
Destruction/Damage/Vandalism	66	14	5	1
Embezzlement	3	1	1	0
Extortion/Blackmail	0	0	0	0
Fraud - False Pretenses	3	1	2	0
Fraud - Credit Card/ATM	4	1	0	0
Fraud - Impersonation	1	0	0	0
Fraud - Welfare	0	0	0	0
Fraud - Wire	0	0	0	0
Motor Vehicle Theft	8	2	1	1
Robbery	1	0	0	0
Stolen Property Offenses	1	0	0	0
Theft - Pocket-picking	0	0	0	0
Theft - Purse Snatching	0	0	0	0
Theft - Shoplifting	45	39	24	16
Theft From Building	37	9	6	1
Theft From Coin Machine	1	0	0	0
Theft From Motor Vehicle	15	4	2	0
Theft of Motor Vehicle Parts	12	0	0	0
Theft - All Other Larceny	66	3	2	1
Crimes Against Society				
Drug/Narcotic Violations	29	28	31	3
Drug/Narcotic Equipment Violations	13	12	3	0
Gambling - Betting/Wagering	0	0	0	0
Gambling - Operating/Promoting	0	0	0	0
Gambling - Equipment Violations	0	0	0	0
Gambling - Sports Tampering	0	0	0	0
Pornography/Obscene Material	0	0	0	0
Prostitution	0	0	0	0
Prostitution Assisting/Promoting	0	0	0	0
Weapon Law Violations	2	2	1	0
Total Group A Offenses	512	196	146	27



Sevierville Police Department - 2008

2007 Population Estimate	16,051
Offense Overview	
Offense Total	2,261
Number Cleared	999
Percent Cleared	44.18 %
Group A Crimes per 100,000 population	14,086.3
Arrest Overview	
Total Arrests	1,382
Adult Arrests	1,155
Juvenile Arrests	227
Unknown Age	0
Arrests per 100,000 population	8,610.1
Average number offenses/incident	1.10

Domestic Violence Victims		
Offense	Reported	Cleared
Murder	0	0
Aggravated Assault	25	22
Simple Assault	121	107
Intimidation	26	14
Stalking	2	2
Forcible Rape	3	3
Forcible Sodomy	2	0
Sexual Assault W/Object	0	0
Forcible Fondling	0	0
Incest	0	0
Statutory Rape	0	0
Kidnaping/Abduction	0	0
Total	179	148

TIBRS Group B Arrests		
Offense	Adult	Juvenile
Bad Checks	5	0
Curfew/Vagrancy	0	0
Disorderly Conduct	18	4
DUI	162	0
Drunkenness	89	2
Family-Non Violent	0	9
Liquor Law Violations	14	4
Peeping Tom	0	0
Runaway	0	8
Trespass	16	0
All Other Offenses	212	96
Total Group B	516	123

	Offenses		Arrests	
TIBRS Group A Offenses	Reported	Cleared	Adult	Juvenile
Crimes Against Persons				
Murder	1	1	1	0
Negligent Manslaughter	0	0	0	0
Kidnaping/Abduction	2	0	0	0
Forcible Rape	5	3	1	0
Forcible Sodomy	3	1	0	0
Sexual Assault W/Object	0	0	0	0
Forcible Fondling	11	5	3	0
Incest	0	0	0	0
Statutory Rape	3	2	2	0
Aggravated Assault	68	50	28	6
Simple Assault	234	179	81	14
Intimidation	116	55	13	1
Stalking	12	9	3	0
Crimes Against Property				
Arson	3	1	1	0
Bribery	0	0	0	0
Burglary	163	13	12	1
Counterfeiting/Forgery	64	32	19	4
Destruction/Damage/Vandalism	187	33	7	5
Embezzlement	34	12	8	0
Extortion/Blackmail	0	0	0	0
Fraud - False Pretenses	112	50	20	0
Fraud - Credit Card/ATM	49	12	6	0
Fraud - Impersonation	16	9	7	1
Fraud - Welfare	0	0	0	0
Fraud - Wire	0	0	0	0
Motor Vehicle Theft	67	7	4	4
Robbery	23	6	6	0
Stolen Property Offenses	7	7	13	1
Theft - Pocket-picking	0	0	0	0
Theft - Purse Snatching	1	0	0	0
Theft - Shoplifting	288	225	217	38
Theft From Building	149	28	14	1
Theft From Coin Machine	28	10	5	0
Theft From Motor Vehicle	143	14	9	0
Theft of Motor Vehicle Parts	68	7	3	1
Theft - All Other Larceny	198	26	17	1
Crimes Against Society				
Drug/Narcotic Violations	122	122	102	20
Drug/Narcotic Equipment Violations	67	64	27	3
Gambling - Betting/Wagering	0	0	0	0
Gambling - Operating/Promoting	0	0	0	0
Gambling - Equipment Violations	0	0	0	0
Gambling - Sports Tampering		0	0	0
Pornography/Obscene Material	2	1	1	0
Prostitution	0	0	0	0
Prostitution Assisting/Promoting		0	0	0
Weapon Law Violations	15	15	9	3
Total Group A Offenses	2,261	999	639	104
Total Group A Offerises	2,201	333	บอฮ	104



Sharon Police Department - 2008

2007 Population Estimate	913
Offense Overview	
Offense Total	95
Number Cleared	24
Percent Cleared	25.26 %
Group A Crimes per 100,000 population	10,405.3
Arrest Overview	
Total Arrests	36
Adult Arrests	33
Juvenile Arrests	3
Unknown Age	0
Arrests per 100,000 population	3,943.0
Average number offenses/incident	1.09

Domestic Violence Victims		
Offense	Reported	Cleared
Murder	0	0
Aggravated Assault	3	3
Simple Assault	7	7
Intimidation	14	2
Stalking	0	0
Forcible Rape	0	0
Forcible Sodomy	0	0
Sexual Assault W/Object	0	0
Forcible Fondling	0	0
Incest	0	0
Statutory Rape	0	0
Kidnaping/Abduction	0	0
Total	24	12

TIBRS Group B Arrests		
Offense	Adult	Juvenile
Bad Checks	0	0
Curfew/Vagrancy	0	0
Disorderly Conduct	2	1
DUI	4	0
Drunkenness	6	0
Family-Non Violent	1	0
Liquor Law Violations	0	0
Peeping Tom	0	0
Runaway	0	0
Trespass	1	0
All Other Offenses	1	0
Total Group B	15	1

	Offenses		Arrests	
TIBRS Group A Offenses	Reported	Cleared	Adult	Juvenile
Crimes Against Persons				
Murder	0	0	0	O
Negligent Manslaughter	0	0	0	C
Kidnaping/Abduction	0	0	0	C
Forcible Rape	0	0	0	C
Forcible Sodomy	0	0	0	c
Sexual Assault W/Object	0	0	0	C
Forcible Fondling	o	0	0	c
Incest	0	0	0	(
Statutory Rape	o	0	0	c
Aggravated Assault	4	3	1	(
Simple Assault	9	9	10	
Intimidation	21	2	1	
Stalking	1	0	0	
Crimes Against Property				
Arson	0	0	0	(
Bribery	0	0	0	
Burglary	5	1	1	
Counterfeiting/Forgery		0	0	
Destruction/Damage/Vandalism	18	3	0	2
Embezzlement	2	1	1	(
Extortion/Blackmail	0	0	0	
Fraud - False Pretenses	3	1	0	
Fraud - Credit Card/ATM		1	2	
Fraud - Impersonation		1	1	
Fraud - Welfare	0	0	0	
Fraud - Wire		0	0	
Motor Vehicle Theft		0	0	
Robbery		0	0	
Stolen Property Offenses		0	0	
Theft - Pocket-picking	0	0	0	
Theft - Purse Snatching		0	0	
Theft - Shoplifting		0	0	
Theft From Building	6	0	0	
Theft From Coin Machine	0	0	0	
Theft From Motor Vehicle	8	0	0	
Theft of Motor Vehicle Parts		0	0	
Theft - All Other Larceny	11	1	1	
Crimes Against Society	11			
Drug/Narcotic Violations	0	0	0	(
Drug/Narcotic Equipment Violations	1	0	0	
Gambling - Betting/Wagering	0	0	0	
Gambling - Operating/Promoting	0	0	0	
Gambling - Operating/Promoting Gambling - Equipment Violations	0	0	0	
	0	0	0	(
Gambling - Sports Tampering		0		
Pornography/Obscene Material Prostitution	0	0	0	(
Prostitution Assisting/Promoting Weapon Law Violations	0	0	0	
				2
Total Group A Offenses	95	24	18	



No data for 12/08. Please check Crime in Tennessee 2008 | www.tncrimeonline.com for updated data.

Shelbyville Police Department - 2008

2007 Population Estimate	19,477
Offense Overview	
Offense Total	1,702
Number Cleared	712
Percent Cleared	41.83 %
Group A Crimes per 100,000 population	8,738.5
Arrest Overview	
Total Arrests	1,132
Adult Arrests	1,066
Juvenile Arrests	66
Unknown Age	0
Arrests per 100,000 population	5,812.0
Average number offenses/incident	1.11

Domestic Violence Victims		
Offense	Reported	Cleared
Murder	0	0
Aggravated Assault	29	24
Simple Assault	234	202
Intimidation	19	11
Stalking	0	0
Forcible Rape	1	0
Forcible Sodomy	1	0
Sexual Assault W/Object	0	0
Forcible Fondling	9	7
Incest	0	0
Statutory Rape	2	2
Kidnaping/Abduction	0	0
Total	295	246

TIBRS Group B Arrests		
Offense	Adult	Juvenile
Bad Checks	9	0
Curfew/Vagrancy	0	1
Disorderly Conduct	15	1
DUI	196	2
Drunkenness	229	1
Family-Non Violent	3	0
Liquor Law Violations	29	4
Peeping Tom	0	0
Runaway	0	0
Trespass	8	2
All Other Offenses	42	3
Total Group B	531	14

	Offenses		Arrests	
TIBRS Group A Offenses	Reported	Cleared	Adult	Juvenile
Crimes Against Persons				
Murder	0	0	0	0
Negligent Manslaughter	0	0	0	0
Kidnaping/Abduction	0	0	0	0
Forcible Rape	9	1	1	0
Forcible Sodomy	2	0	0	0
Sexual Assault W/Object	0	0	0	0
Forcible Fondling	19	11	6	1
Incest	0	0	0	0
Statutory Rape	11	9	9	0
Aggravated Assault	82	57	38	2
Simple Assault	376	296	178	8
Intimidation	50	23	3	1
Stalking	0	0	0	0
Crimes Against Property				
Arson	1	0	0	0
Bribery	0	0	0	0
Burglary	170	15	22	4
Counterfeiting/Forgery	38	11	12	0
Destruction/Damage/Vandalism	252	39	12	14
Embezzlement	7	4	3	1
Extortion/Blackmail	0	0	0	0
Fraud - False Pretenses	22	7	7	0
Fraud - Credit Card/ATM	16	3	3	0
Fraud - Impersonation	20	5	5	0
Fraud - Welfare	0	0	0	0
Fraud - Wire	4	0	0	0
Motor Vehicle Theft	29	6	4	0
Robbery	18	7	13	5
Stolen Property Offenses	0	0	0	0
Theft - Pocket-picking	1	1	0	0
Theft - Purse Snatching	0	0	0	0
Theft - Shoplifting	49	27	25	4
Theft From Building	69	12	6	0
Theft From Coin Machine	2	1	0	1
Theft From Motor Vehicle	96	6	6	1
Theft of Motor Vehicle Parts	37	3	3	0
Theft - All Other Larceny	174	25	18	3
Crimes Against Society				
Drug/Narcotic Violations	92	91	100	6
Drug/Narcotic Equipment Violations	35	33	16	1
Gambling - Betting/Wagering	4	4	34	0
Gambling - Operating/Promoting	1	1	0	0
Gambling - Equipment Violations	'	1	0	0
Gambling - Sports Tampering	0	0	0	0
Pornography/Obscene Material	7	6	6	0
Prostitution	0	0	0	0
Prostitution Assisting/Promoting	0	0	0	0
Weapon Law Violations	8	7	5	0
Total Group A Offenses	1,702		535	52
Total-Group A Officials	1,702	112	333	52



Signal Mountain Police Department - 2008

2007 Population Estimate	7,126
Offense Overview	
Offense Total	252
Number Cleared	75
Percent Cleared	29.76 %
Group A Crimes per 100,000 population	3,536.3
Arrest Overview	
Total Arrests	132
Adult Arrests	106
Juvenile Arrests	26
Unknown Age	0
Arrests per 100,000 population	1,852.4
Average number offenses/incident	1.16

Domestic Violence Victims		
Offense	Reported	Cleared
Murder	0	0
Aggravated Assault	0	0
Simple Assault	16	9
Intimidation	20	5
Stalking	0	0
Forcible Rape	0	0
Forcible Sodomy	0	0
Sexual Assault W/Object	0	0
Forcible Fondling	1	0
Incest	0	0
Statutory Rape	0	0
Kidnaping/Abduction	0	0
Total	37	14

TIBRS Group B Arrests		
Offense	Adult	Juvenile
Bad Checks	5	0
Curfew/Vagrancy	0	0
Disorderly Conduct	0	0
DUI	13	3
Drunkenness	5	0
Family-Non Violent	0	0
Liquor Law Violations	18	4
Peeping Tom	0	0
Runaway	0	0
Trespass	0	0
All Other Offenses	18	8
Total Group B	59	15

	Offer	nses	Arre	ests
TIBRS Group A Offenses	Reported	Cleared	Adult	Juvenile
Crimes Against Persons				
Murder	0	0	0	0
Negligent Manslaughter	0	0	0	0
Kidnaping/Abduction	0	0	0	0
Forcible Rape	0	0	0	0
Forcible Sodomy	0	0	0	0
Sexual Assault W/Object	0	0	0	0
Forcible Fondling	2	0	0	0
Incest	0	0	0	0
Statutory Rape	0	0	0	0
Aggravated Assault	1	1	1	0
Simple Assault	25	12	7	2
Intimidation	43	5	3	1
Stalking	0	0	0	0
Crimes Against Property		Ü		, and the second
Arson	2	0	0	0
Bribery	0	0	0	0
Burglary	16	1	0	0
Counterfeiting/Forgery	0	0	0	0
Destruction/Damage/Vandalism	36	2	0	1
Embezzlement	1	1	0	0
Extortion/Blackmail	0	0	0	0
Fraud - False Pretenses	5	0	0	0
Fraud - Credit Card/ATM	2	0	0	0
Fraud - Impersonation	5	1	0	0
Fraud - Welfare		0	0	0
Fraud - Wire		0	0	0
Motor Vehicle Theft		0	0	0
Robbery	0	0	0	0
Stolen Property Offenses		0	0	0
Theft - Pocket-picking	0	0	0	0
Theft - Purse Snatching		0	0	0
Theft - Shoplifting	6	5	3	2
Theft From Building	19	2	2	0
Theft From Coin Machine	0	0	0	0
Theft From Motor Vehicle	16	1	1	0
Theft of Motor Vehicle Parts	2	0	0	0
Theft - All Other Larceny	15	0	0	0
Crimes Against Society	10	O	Ü	Ü
Drug/Narcotic Violations	32	28	25	5
Drug/Narcotic Equipment Violations	21	15	5	0
Gambling - Betting/Wagering	0	0	0	0
Gambling - Operating/Promoting	0	0	0	0
Gambling - Equipment Violations	0	0	0	0
Gambling - Sports Tampering		0	0	0
Pornography/Obscene Material		0	0	0
Prostitution	0	0	0	0
Prostitution Assisting/Promoting	0	0	0	0
Weapon Law Violations		1	0	0
Total Group A Offenses	252	75	47	11
- Charles of Cap A Officials	202	, ,	71	''



Smithville Police Department - 2008

2007 Population Estimate	4,305
Offense Overview	
Offense Total	667
Number Cleared	209
Percent Cleared	31.33 %
Group A Crimes per 100,000 population	15,493.6
Arrest Overview	
Total Arrests	322
Adult Arrests	287
Juvenile Arrests	35
Unknown Age	0
Arrests per 100,000 population	7,479.7
Average number offenses/incident	1.17

Domestic Violence Victims		
Offense	Reported	Cleared
Murder	0	0
Aggravated Assault	8	4
Simple Assault	35	13
Intimidation	5	4
Stalking	0	0
Forcible Rape	0	0
Forcible Sodomy	0	0
Sexual Assault W/Object	0	0
Forcible Fondling	0	0
Incest	0	0
Statutory Rape	0	0
Kidnaping/Abduction	1	0
Total	49	21

TIBRS Group B Arrests		
Offense	Adult	Juvenile
Bad Checks	0	0
Curfew/Vagrancy	2	9
Disorderly Conduct	6	1
DUI	54	1
Drunkenness	36	0
Family-Non Violent	2	0
Liquor Law Violations	18	8
Peeping Tom	0	0
Runaway	0	0
Trespass	6	0
All Other Offenses	15	2
Total Group B	139	21

	Offenses		Arrests	
TIBRS Group A Offenses	Reported	Cleared	Adult	Juvenile
Crimes Against Persons				
Murder	0	0	0	0
Negligent Manslaughter	0	0	0	0
Kidnaping/Abduction	2	0	0	0
Forcible Rape	4	1	0	0
Forcible Sodomy	0	0	0	0
Sexual Assault W/Object	0	0	0	0
Forcible Fondling	2	1	1	0
Incest	0	0	0	0
Statutory Rape	1	1	1	0
Aggravated Assault	23	11	11	0
Simple Assault	69	23	19	0
Intimidation	36	11	4	0
Stalking	1	0	0	0
Crimes Against Property				
Arson	0	0	0	0
Bribery	0	0	0	0
Burglary	48	4	2	0
Counterfeiting/Forgery	28	7	6	0
Destruction/Damage/Vandalism	76	14	3	3
Embezzlement	4	0	0	0
Extortion/Blackmail	0	0	0	0
Fraud - False Pretenses	20	5	0	0
Fraud - Credit Card/ATM	29	0	0	0
Fraud - Impersonation	13	12	1	2
Fraud - Welfare	0	0	0	0
Fraud - Wire	1	0	0	0
Motor Vehicle Theft	13	3	4	1
Robbery	10	4	4	0
Stolen Property Offenses	0	0	0	0
Theft - Pocket-picking	1	0	0	0
Theft - Purse Snatching	0	0	0	0
Theft - Shoplifting	36	22	19	3
Theft From Building	41	6	4	0
Theft From Coin Machine	0	0	0	0
Theft From Motor Vehicle	27	2	4	0
Theft of Motor Vehicle Parts	12	1	2	0
Theft - All Other Larceny	52	3	4	0
Crimes Against Society				
Drug/Narcotic Violations	75	53	47	5
Drug/Narcotic Equipment Violations	40	23	10	0
Gambling - Betting/Wagering	0	0	0	0
Gambling - Operating/Promoting	0	0	0	0
Gambling - Equipment Violations	0	0	0	
Gambling - Sports Tampering	0	0	0	0
	0		0	
Pornography/Obscene Material Prostitution	0	0	0	0
Prostitution Assisting/Promoting	0	0 2	0	0
Weapon Law Violations	3		2 148	0
Total Group A Offenses	667	209	148	14



Smyrna Police Department - 2008

2007 Population Estimate	36,582
Offense Overview	
Offense Total	1,905
Number Cleared	526
Percent Cleared	27.61 %
Group A Crimes per 100,000 population	5,207.5
Arrest Overview	
Total Arrests	3,266
Adult Arrests	3,130
Juvenile Arrests	136
Unknown Age	0
Arrests per 100,000 population	8,927.9
Average number offenses/incident	1.21

Domestic Violence Victims		
Offense	Reported	Cleared
Murder	0	0
Aggravated Assault	30	16
Simple Assault	184	93
Intimidation	10	1
Stalking	8	3
Forcible Rape	2	1
Forcible Sodomy	0	0
Sexual Assault W/Object	0	0
Forcible Fondling	3	1
Incest	0	0
Statutory Rape	0	0
Kidnaping/Abduction	3	2
Total	240	117

TIBRS Group B Arrests		
Offense	Adult	Juvenile
Bad Checks	65	0
Curfew/Vagrancy	0	1
Disorderly Conduct	31	0
DUI	283	2
Drunkenness	103	2
Family-Non Violent	0	14
Liquor Law Violations	37	12
Peeping Tom	0	0
Runaway	0	6
Trespass	16	1
All Other Offenses	2,308	68
Total Group B	2,843	106

	Offenses		Arrests	
TIBRS Group A Offenses	Reported	Cleared	Adult	Juvenile
Crimes Against Persons				
Murder	0	0	0	0
Negligent Manslaughter	0	0	0	0
Kidnaping/Abduction	6	2	0	0
Forcible Rape	8	1	0	0
Forcible Sodomy	0	0	0	0
Sexual Assault W/Object	0	0	0	0
Forcible Fondling	17	6	0	0
Incest	0	0	0	0
Statutory Rape	3	2	1	0
Aggravated Assault	85	44	15	2
Simple Assault	319	142	92	9
Intimidation	61	18	0	0
Stalking	20	10	2	0
Crimes Against Property				
Arson	6	1	0	0
Bribery	0	0	0	0
Burglary	248	16	1	5
Counterfeiting/Forgery	36	7	5	0
Destruction/Damage/Vandalism	222	, 26	3	1
Embezzlement	1	1	0	0
Extortion/Blackmail	0	0	0	0
Fraud - False Pretenses	10	1	0	0
Fraud - Credit Card/ATM	27	1	0	0
Fraud - Impersonation	25	14	11	0
Fraud - Welfare	1	0	0	0
Fraud - Wire	0	0	0	0
Motor Vehicle Theft	41	7	0	2
Robbery	18	0	0	0
1 '	7	1	0	0
Stolen Property Offenses		•		0
Theft - Pocket-picking Theft - Purse Snatching	0	0	0	0
	105	ŭ	ŭ	0
Theft - Shoplifting		58	49	4
Theft From Building	109	13	2	0
Theft From Coin Machine Theft From Motor Vehicle	100	0	0	0
	108	6	1	0
Theft of Motor Vehicle Parts	29 195	2 28	1 11	1 0
Theft - All Other Larceny Crimes Against Society	193	20	11	U
Drug/Narcotic Violations	131	81	76	2
Drug/Narcotic Equipment Violations	64	35	11	3
				0
Gambling - Betting/Wagering	0	0	0	
Gambling - Operating/Promoting	0	0	0	0
Gambling - Equipment Violations	0	0	0	0
Gambling - Sports Tampering	0	0	0	0
Pornography/Obscene Material	0	0	0	0
Prostitution	0	0	0	0
Prostitution Assisting/Promoting	0	0	0	0
Weapon Law Violations	3	3	6	3
Total Group A Offenses	1,905	526	287	30



Low data for 02 - 06/08. Please check www.tncrimeonline.com for updated data.

Sneedville Police Department - 2008

2007 Population Estimate	1,323
Offense Overview	
Offense Total	60
Number Cleared	6
Percent Cleared	10.00 %
Group A Crimes per 100,000 population	4,535.1
Arrest Overview	
Total Arrests	26
Adult Arrests	26
Juvenile Arrests	0
Unknown Age	0
Arrests per 100,000 population	1,965.2
Average number offenses/incident	1.02

Domestic Violence Victims		
Offense	Reported	Cleared
Murder	0	0
Aggravated Assault	1	1
Simple Assault	1	0
Intimidation	0	0
Stalking	0	0
Forcible Rape	0	0
Forcible Sodomy	0	0
Sexual Assault W/Object	0	0
Forcible Fondling	0	0
Incest	0	0
Statutory Rape	0	0
Kidnaping/Abduction	0	0
Total	2	1

TIBRS Group B Arrests		
Offense	Adult	Juvenile
Bad Checks	0	0
Curfew/Vagrancy	0	0
Disorderly Conduct	4	0
DUI	4	0
Drunkenness	9	0
Family-Non Violent	0	0
Liquor Law Violations	0	0
Peeping Tom	0	0
Runaway	0	0
Trespass	0	0
All Other Offenses	2	0
Total Group B	19	0

	Offenses		Arrests	
TIBRS Group A Offenses	Reported	Cleared	Adult	Juvenile
Crimes Against Persons				
Murder	0	0	0	0
Negligent Manslaughter	0	0	0	0
Kidnaping/Abduction	0	0	0	0
Forcible Rape	0	0	0	C
Forcible Sodomy	0	0	0	o
Sexual Assault W/Object	0	0	0	C
Forcible Fondling	0	0	0	o
Incest	0	0	0	c
Statutory Rape	0	0	0	c
Aggravated Assault	2	2	3	c
Simple Assault	1	0	0	C
Intimidation	0	0	0	C
Stalking	0	0	0	C
Crimes Against Property				
Arson	0	0	0	0
Bribery	0	0	0	0
Burglary	14	0	0	0
Counterfeiting/Forgery	0	0	0	0
Destruction/Damage/Vandalism	16	2	2	
Embezzlement	0	0	0	
Extortion/Blackmail		0	0	
Fraud - False Pretenses		0	0	
Fraud - Credit Card/ATM		0	0	
Fraud - Impersonation	0	0	0	
Fraud - Welfare		0	0	
Fraud - Wire		0	0	
Motor Vehicle Theft		0	0	
Robbery		0	0	
Stolen Property Offenses		0	0	
Theft - Pocket-picking		0	0	
Theft - Purse Snatching		0	0	
Theft - Shoplifting		0	0	
Theft From Building		0	0	
Theft From Coin Machine		0	0	
Theft From Motor Vehicle	5	0	0	
Theft of Motor Vehicle Parts	3	1	1	
Theft - All Other Larceny	14	1	1	
Crimes Against Society	1-7	'		
Drug/Narcotic Violations	0	0	0	C
Drug/Narcotic Equipment Violations		0	0	
Gambling - Betting/Wagering		0	0	
Gambling - Detaing/Wagering Gambling - Operating/Promoting		0	0	
Gambling - Operating/Promoting Gambling - Equipment Violations		0	0	
I		0	0	
Gambling - Sports Tampering	1			
Pornography/Obscene Material Prostitution	0	0	0	
	0	0	0	
Prostitution Assisting/Promoting	0 0	0	0	
Weapon Law Violations		6		0
Total Group A Offenses	60	6	7	۱ (



Soddy Daisy Police Department - 2008

2007 Population Estimate	12,307
Offense Overview	
Offense Total	1,031
Number Cleared	417
Percent Cleared	40.45 %
Group A Crimes per 100,000 population	8,377.3
Arrest Overview	
Total Arrests	619
Adult Arrests	540
Juvenile Arrests	79
Unknown Age	0
Arrests per 100,000 population	5,029.7
Average number offenses/incident	1.14

Domestic Violence Victims		
Offense	Reported	Cleared
Murder	0	0
Aggravated Assault	13	8
Simple Assault	64	46
Intimidation	22	4
Stalking	3	1
Forcible Rape	3	1
Forcible Sodomy	0	0
Sexual Assault W/Object	0	0
Forcible Fondling	2	1
Incest	0	0
Statutory Rape	0	0
Kidnaping/Abduction	0	0
Total	107	61

TIBRS Group B Arrests		
Offense	Adult	Juvenile
Bad Checks	1	0
Curfew/Vagrancy	0	0
Disorderly Conduct	25	10
DUI	49	0
Drunkenness	15	1
Family-Non Violent	0	0
Liquor Law Violations	13	4
Peeping Tom	0	0
Runaway	0	3
Trespass	5	0
All Other Offenses	148	4
Total Group B	256	22

	Offenses		Arrests	
TIBRS Group A Offenses	Reported	Cleared	Adult	Juvenile
Crimes Against Persons				
Murder	0	0	0	0
Negligent Manslaughter	0	0	0	0
Kidnaping/Abduction	1	1	1	0
Forcible Rape	7	1	1	0
Forcible Sodomy	0	0	0	0
Sexual Assault W/Object	0	0	0	0
Forcible Fondling	4	1	1	0
Incest	0	0	0	0
Statutory Rape	0	0	0	0
Aggravated Assault	57	42	20	10
Simple Assault	124	90	51	17
Intimidation	40	9	7	0
Stalking	4	1	1	0
Crimes Against Property				
Arson	1	0	0	0
Bribery	0	0	0	0
Burglary	118	15	13	3
Counterfeiting/Forgery	14	10	6	0
Destruction/Damage/Vandalism	131	24	9	5
Embezzlement	11	10	10	0
Extortion/Blackmail	0	0	0	
Fraud - False Pretenses	11	3	3	0
Fraud - Credit Card/ATM	13	4	3	
Fraud - Impersonation	7	2	1	0
Fraud - Welfare	0	0	0	
Fraud - Wire		0	0	0
Motor Vehicle Theft	33	7	6	3
Robbery	9	6	6	1
Stolen Property Offenses	2	2	1	0
Theft - Pocket-picking	0	0	0	
Theft - Purse Snatching		0	0	0
Theft - Shoplifting	70	52	52	1
Theft From Building	79	16	13	4
Theft From Coin Machine	2			0
Theft From Motor Vehicle	65	0 4	0 3	3
Theft of Motor Vehicle Parts	1	1	3 1	
	28	11		0
Theft - All Other Larceny	93	11	10	0
Crimes Against Society				
Drug/Narcotic Violations	69	67	53	8
Drug/Narcotic Equipment Violations	33	33	9	2
Gambling - Betting/Wagering	0	0	0	0
Gambling - Operating/Promoting	0	0	0	0
Gambling - Equipment Violations	0	0	0	0
Gambling - Sports Tampering	0	0	0	0
Pornography/Obscene Material	0	0	0	0
Prostitution	0	0	0	0
Prostitution Assisting/Promoting	0	0	0	0
Weapon Law Violations	5	5	3	0
Total Group A Offenses	1,031	417	284	57



Somerville Police Department - 2008

2,931
198
93
46.97 %
6,755.4
185
185
0
0
6,311.8
1.05

Domestic Violence Victims		
Offense	Reported	Cleared
Murder	0	0
Aggravated Assault	13	9
Simple Assault	8	5
Intimidation	2	0
Stalking	0	0
Forcible Rape	0	0
Forcible Sodomy	0	0
Sexual Assault W/Object	0	0
Forcible Fondling	0	0
Incest	0	0
Statutory Rape	0	0
Kidnaping/Abduction	0	0
Total	23	14

TIBRS Group B Arrests		
Offense	Adult	Juvenile
Bad Checks	1	0
Curfew/Vagrancy	0	0
Disorderly Conduct	3	0
DUI	40	0
Drunkenness	25	0
Family-Non Violent	1	0
Liquor Law Violations	3	0
Peeping Tom	0	0
Runaway	0	0
Trespass	5	0
All Other Offenses	7	0
Total Group B	85	0

	Offenses		Arrests	
TIBRS Group A Offenses	Reported	Cleared	Adult	Juvenile
Crimes Against Persons				
Murder	0	0	0	0
Negligent Manslaughter	0	0	0	0
Kidnaping/Abduction	0	0	0	0
Forcible Rape	0	0	0	0
Forcible Sodomy	0	0	0	0
Sexual Assault W/Object	0	0	0	0
Forcible Fondling	1	1	1	0
Incest	0	0	0	0
Statutory Rape	0	0	0	0
Aggravated Assault	21	14	12	0
Simple Assault	22	13	12	0
Intimidation	9	0	0	0
Stalking	0	0	0	0
Crimes Against Property		Ü	J	
Arson	0	0	0	0
Bribery	0	0	0	
· ·	8	1	1	0
Burglary		0	•	0
Counterfeiting/Forgery	5	0	0	
Destruction/Damage/Vandalism	6	_	0	0
Embezzlement	0	0	0	0
Extortion/Blackmail	0	0	0	0
Fraud - False Pretenses	0	0	0	0
Fraud - Credit Card/ATM	2	1	1	0
Fraud - Impersonation	2	2	2	0
Fraud - Welfare	0	0	0	0
Fraud - Wire	0	0	0	0
Motor Vehicle Theft	2	1	1	0
Robbery	3	3	3	0
Stolen Property Offenses	0	0	0	0
Theft - Pocket-picking	0	0	0	0
Theft - Purse Snatching	0	0	0	0
Theft - Shoplifting	19	9	8	0
Theft From Building	36	5	6	0
Theft From Coin Machine	0	0	0	0
Theft From Motor Vehicle	5	1	1	0
Theft of Motor Vehicle Parts	10	0	0	0
Theft - All Other Larceny	1	1	1	0
Crimes Against Society				
Drug/Narcotic Violations	33	29	39	0
Drug/Narcotic Equipment Violations	4	4	4	0
Gambling - Betting/Wagering	0	0	0	0
Gambling - Operating/Promoting	0	0	0	0
Gambling - Equipment Violations	0	0	0	0
Gambling - Sports Tampering	0	0	0	0
Pornography/Obscene Material	0	0	0	0
Prostitution	1	1	1	0
Prostitution Assisting/Promoting	0	0	0	0
Weapon Law Violations	8	7	7	0
Total Group A Offenses	198	93	100	0



South Carthage Police Department - 2008

2007 Population Estimate	1,314
Offense Overview	
Offense Total	71
Number Cleared	41
Percent Cleared	57.75 %
Group A Crimes per 100,000 population	5,403.3
Arrest Overview	
Total Arrests	235
Adult Arrests	232
Juvenile Arrests	3
Unknown Age	0
Arrests per 100,000 population	17,884.3
Average number offenses/incident	1.08

Domestic Violence Victims		
Offense	Reported	Cleared
Murder	0	0
Aggravated Assault	7	7
Simple Assault	7	6
Intimidation	0	0
Stalking	0	0
Forcible Rape	0	0
Forcible Sodomy	0	0
Sexual Assault W/Object	0	0
Forcible Fondling	0	0
Incest	0	0
Statutory Rape	0	0
Kidnaping/Abduction	0	0
Total	14	13

TIBRS Group B Arrests		
Offense	Adult	Juvenile
Bad Checks	162	0
Curfew/Vagrancy	0	0
Disorderly Conduct	2	0
DUI	9	0
Drunkenness	17	0
Family-Non Violent	0	0
Liquor Law Violations	0	0
Peeping Tom	0	0
Runaway	0	1
Trespass	0	0
All Other Offenses	1	0
Total Group B	191	1

	Offer	nses	Arre	ests
TIBRS Group A Offenses	Reported	Cleared	Adult	Juvenile
Crimes Against Persons				
Murder	0	0	0	0
Negligent Manslaughter	0	0	0	0
Kidnaping/Abduction	o	0	0	o
Forcible Rape	0	0	0	o
Forcible Sodomy	0	0	0	c
Sexual Assault W/Object	0	0	0	C
Forcible Fondling	0	0	0	c
Incest	0	0	0	c
Statutory Rape	0	0	0	c
Aggravated Assault	13	12	10	c
Simple Assault	10	9	11	c
Intimidation	0	0	0	c
Stalking	0	0	0	c
Crimes Against Property				
Arson	0	0	0	C
Bribery	0	0	0	c
Burglary	6	2	3	C
Counterfeiting/Forgery	1	1	1	c
Destruction/Damage/Vandalism	12	1	1	c
Embezzlement C	0	0	0	c
Extortion/Blackmail	0	0	0	c
Fraud - False Pretenses	1	1	0	C
Fraud - Credit Card/ATM	0	0	0	o
Fraud - Impersonation	0	0	0	o c
Fraud - Welfare	0	0	0	c
Fraud - Wire	0	0	0	c
Motor Vehicle Theft	4	3	3	C
Robbery	2	1	2	
Stolen Property Offenses	0	0	0	
Theft - Pocket-picking	0	0	0	C
Theft - Purse Snatching	0	0	0	
Theft - Shoplifting	7	7	5	2
Theft From Building	4	1	1	C
Theft From Coin Machine	2	0	0	
Theft From Motor Vehicle	2	0	0	
Theft of Motor Vehicle Parts	1	0	0	
Theft - All Other Larceny	4	1	1	
Crimes Against Society				
Drug/Narcotic Violations	2	2	3	C
Drug/Narcotic Equipment Violations	0	0	0	C
Gambling - Betting/Wagering	0	0	0	C
Gambling - Operating/Promoting	0	0	0	
Gambling - Equipment Violations	0	0	0	C
Gambling - Sports Tampering	0	0	0	
Pornography/Obscene Material	0	0	0	
Prostitution	0	0	0	
Prostitution Assisting/Promoting	0	0	0	
Weapon Law Violations	0	0	0	



South Fulton Police Department - 2008

2007 Population Estimate	2,415
Offense Overview	
Offense Total	145
Number Cleared	21
Percent Cleared	14.48 %
Group A Crimes per 100,000 population	6,004.1
Arrest Overview	
Total Arrests	44
Adult Arrests	38
Juvenile Arrests	6
Unknown Age	0
Arrests per 100,000 population	1,821.9
Average number offenses/incident	1.05

Domestic Violence Victims		
Offense	Reported	Cleared
Murder	0	0
Aggravated Assault	2	2
Simple Assault	13	8
Intimidation	0	0
Stalking	0	0
Forcible Rape	0	0
Forcible Sodomy	0	0
Sexual Assault W/Object	0	0
Forcible Fondling	0	0
Incest	0	0
Statutory Rape	0	0
Kidnaping/Abduction	0	0
Total	15	10

TIBRS Group B Arrests		
Offense	Adult	Juvenile
Bad Checks	0	0
Curfew/Vagrancy	0	0
Disorderly Conduct	3	0
DUI	5	0
Drunkenness	2	0
Family-Non Violent	0	0
Liquor Law Violations	0	1
Peeping Tom	0	0
Runaway	0	0
Trespass	2	0
All Other Offenses	5	1
Total Group B	17	2

	Offenses		Arrests	
TIBRS Group A Offenses	Reported	Cleared	Adult	Juvenile
Crimes Against Persons				
Murder	0	0	0	0
Negligent Manslaughter	0	0	0	0
Kidnaping/Abduction	0	0	0	0
Forcible Rape	0	0	0	0
Forcible Sodomy	0	0	0	0
Sexual Assault W/Object	0	0	0	0
Forcible Fondling	0	0	0	0
Incest	0	0	0	0
Statutory Rape	0	0	0	0
Aggravated Assault	4	2	2	0
Simple Assault	27	8	8	0
Intimidation	0	0	0	0
Stalking	0	0	0	0
Crimes Against Property				
Arson	0	0	0	0
Bribery	0	0	0	0
Burglary	29	4	5	0
Counterfeiting/Forgery	0	0	0	0
Destruction/Damage/Vandalism	37	0	0	0
Embezzlement	0	0	0	0
 Extortion/Blackmail	0	0	0	0
Fraud - False Pretenses	0	0	0	0
Fraud - Credit Card/ATM	0	0	0	0
Fraud - Impersonation	2	0	0	0
Fraud - Welfare	0	0	0	0
Fraud - Wire	0	0	0	0
Motor Vehicle Theft	6	1	1	0
Robbery	0	0	0	0
Stolen Property Offenses	1	1	0	3
Theft - Pocket-picking	0	0	0	0
Theft - Purse Snatching	0	0	0	0
Theft - Shoplifting	0	0	0	0
Theft From Building	6	1	2	0
Theft From Coin Machine	0	0	0	0
Theft From Motor Vehicle	12	1	0	1
Theft of Motor Vehicle Parts	3	0	0	0
Theft - All Other Larceny	15	0	0	0
Crimes Against Society				
Drug/Narcotic Violations	1	1	1	0
Drug/Narcotic Equipment Violations	0	0	0	0
Gambling - Betting/Wagering	0	0	0	0
Gambling - Operating/Promoting	0	0	0	0
Gambling - Equipment Violations	0	0	0	0
Gambling - Sports Tampering	0	0	0	0
Pornography/Obscene Material	0	0	0	0
Prostitution	0	0	0	0
Prostitution Assisting/Promoting	0	0	0	0
Weapon Law Violations	2	2	2	0
Total Group A Offenses	145	21	21	4
				•



South Pittsburg Police Department - 2008

2007 Population Estimate	3,144
Offense Overview	
Offense Total	244
Number Cleared	33
Percent Cleared	13.52 %
Group A Crimes per 100,000 population	7,760.8
Arrest Overview	
Total Arrests	75
Adult Arrests	72
Juvenile Arrests	3
Unknown Age	0
Arrests per 100,000 population	2,385.5
Average number offenses/incident	1.01

Domestic Violence Victims		
Offense	Reported	Cleared
Murder	0	0
Aggravated Assault	1	0
Simple Assault	12	6
Intimidation	4	1
Stalking	1	0
Forcible Rape	0	0
Forcible Sodomy	0	0
Sexual Assault W/Object	0	C
Forcible Fondling	1	0
Incest	0	0
Statutory Rape	0	0
Kidnaping/Abduction	0	C
Total	19	7

TIBRS Group B Arrests		
Offense	Adult	Juvenile
Bad Checks	0	0
Curfew/Vagrancy	0	0
Disorderly Conduct	5	0
DUI	8	0
Drunkenness	7	1
Family-Non Violent	1	0
Liquor Law Violations	0	0
Peeping Tom	0	0
Runaway	0	0
Trespass	11	0
All Other Offenses	9	0
Total Group B	41	1

	Offenses		Arrests	
TIBRS Group A Offenses	Reported	Cleared	Adult	Juvenile
Crimes Against Persons				
Murder	0	0	0	0
Negligent Manslaughter	0	0	0	0
Kidnaping/Abduction	0	0	0	0
Forcible Rape	0	0	0	0
Forcible Sodomy	0	0	0	0
Sexual Assault W/Object	0	0	0	0
Forcible Fondling	2	0	1	0
Incest	0	0	0	0
Statutory Rape	0	0	0	0
Aggravated Assault	3	0	0	0
Simple Assault	48	13	12	0
Intimidation	32	1	1	0
Stalking	4	1	0	0
Crimes Against Property				
Arson	1	0	0	0
Bribery	0	0	0	0
Burglary	20	1	1	0
Counterfeiting/Forgery	6	1	1	0
Destruction/Damage/Vandalism	37	2	1	2
Embezzlement	0	0	0	0
Extortion/Blackmail	0	0	0	0
Fraud - False Pretenses	6	1	1	0
Fraud - Credit Card/ATM	0	0	0	0
Fraud - Impersonation	2	0	0	0
Fraud - Welfare	0	0	0	0
Fraud - Wire	1	0	0	0
Motor Vehicle Theft	7	1	1	0
Robbery	1	0	0	0
Stolen Property Offenses	1	1	1	0
Theft - Pocket-picking	2	0	0	0
Theft - Purse Snatching	- 1	0	0	0
Theft - Shoplifting	8	4	4	0
Theft From Building	18	1	1	0
Theft From Coin Machine	0	0	0	0
Theft From Motor Vehicle	18	1	1	0
Theft of Motor Vehicle Parts		0	0	0
Theft - All Other Larceny	20	1	1	0
Crimes Against Society	20	•		Ü
Drug/Narcotic Violations	3	2	3	0
Drug/Narcotic Equipment Violations	2	2	3 1	0
Gambling - Betting/Wagering	0	0	0	0
Gambling - Derating/Promoting	0	0	0	0
Gambling - Operating/Promoting Gambling - Equipment Violations	0	0	0	0
Gambling - Equipment Violations Gambling - Sports Tampering	0	0	0	0
		0		0
Pornography/Obscene Material Prostitution	0	0	0	
	0		0	0
Prostitution Assisting/Promoting	0	0	0	0
Weapon Law Violations		0	0	0
Total Group A Offenses	244	33	31	2



Sparta Police Department - 2008

2007 Population Estimate	4,892
Offense Overview	
Offense Total	687
Number Cleared	135
Percent Cleared	19.65 %
Group A Crimes per 100,000 population	14,043.3
Arrest Overview	
Total Arrests	163
Adult Arrests	156
Juvenile Arrests	7
Unknown Age	0
Arrests per 100,000 population	3,332.0
Average number offenses/incident	1.06

Domestic Violence Victims		
Offense	Reported	Cleared
Murder	0	0
Aggravated Assault	1	1
Simple Assault	36	26
Intimidation	4	0
Stalking	0	0
Forcible Rape	0	0
Forcible Sodomy	0	0
Sexual Assault W/Object	0	0
Forcible Fondling	0	0
Incest	0	0
Statutory Rape	0	0
Kidnaping/Abduction	0	0
Total	41	27

TIBRS Group B Arrests		
Offense	Adult	Juvenile
Bad Checks	0	0
Curfew/Vagrancy	0	0
Disorderly Conduct	5	1
DUI	31	0
Drunkenness	26	0
Family-Non Violent	0	0
Liquor Law Violations	1	0
Peeping Tom	0	0
Runaway	0	0
Trespass	2	0
All Other Offenses	7	1
Total Group B	72	2

	Offenses		Arrests	
TIBRS Group A Offenses	Reported	Cleared	Adult	Juvenile
Crimes Against Persons				
Murder	0	0	0	0
Negligent Manslaughter	0	0	0	0
Kidnaping/Abduction	0	0	0	0
Forcible Rape	1	0	0	0
Forcible Sodomy	0	0	0	0
Sexual Assault W/Object	0	0	0	0
Forcible Fondling	0	0	0	0
Incest	0	0	0	0
Statutory Rape	0	0	0	0
Aggravated Assault	4	3	2	0
Simple Assault	89	44	28	3
Intimidation	22	6	3	0
Stalking	0	0	0	0
Crimes Against Property				
Arson	6	2	1	1
Bribery	0	0	0	0
Burglary	83	7	7	0
Counterfeiting/Forgery	12	1	0	0
Destruction/Damage/Vandalism	99	17	5	0
Embezzlement	4	0	0	0
Extortion/Blackmail	1	0	0	0
Fraud - False Pretenses	2	0	0	0
Fraud - Credit Card/ATM	6	0	0	0
Fraud - Impersonation	5	3	3	0
Fraud - Welfare	0	0	0	0
Fraud - Wire		0	0	0
Motor Vehicle Theft	17	1	0	0
Robbery	10	4	4	0
Stolen Property Offenses	0	0	0	0
Theft - Pocket-picking	5	0	0	0
Theft - Purse Snatching	0	0	0	0
Theft - Shoplifting	47	19	12	0
Theft From Building	71	4	0	0
Theft From Coin Machine	0	0	0	0
Theft From Motor Vehicle	43	0	0	0
Theft of Motor Vehicle Parts	39	5	4	0
Theft - All Other Larceny	103	3	3	0
Crimes Against Society	100	Ö	Ö	Ü
Drug/Narcotic Violations	10	10	9	1
ľ	5	4	1	0
Drug/Narcotic Equipment Violations				
Gambling - Betting/Wagering	0	0	0	0
Gambling - Operating/Promoting	0	0	0	0
Gambling - Equipment Violations		_		
Gambling - Sports Tampering	0	0	0	0
Pornography/Obscene Material	1	0	0	0
Prostitution	0	0	0	0
Prostitution Assisting/Promoting	0	0	0	0
Weapon Law Violations	2	2	2	0
Total Group A Offenses	687	135	84	5



Spencer Police Department - 2008

2007 Population Estimate	1,685
Offense Overview	
Offense Total	41
Number Cleared	9
Percent Cleared	21.95 %
Group A Crimes per 100,000 population	2,433.2
Arrest Overview	
Total Arrests	19
Adult Arrests	19
Juvenile Arrests	0
Unknown Age	0
Arrests per 100,000 population	1,127.6
Average number offenses/incident	1.00

Domestic Violence Victims		
Offense	Reported	Cleared
Murder	0	0
Aggravated Assault	0	0
Simple Assault	3	3
Intimidation	0	0
Stalking	0	0
Forcible Rape	0	0
Forcible Sodomy	0	0
Sexual Assault W/Object	0	0
Forcible Fondling	0	0
Incest	0	0
Statutory Rape	0	0
Kidnaping/Abduction	0	0
Total	3	3

TIBRS Group B Arrests		
Offense	Adult	Juvenile
Bad Checks	0	0
Curfew/Vagrancy	0	0
Disorderly Conduct	0	0
DUI	6	0
Drunkenness	3	0
Family-Non Violent	0	0
Liquor Law Violations	0	0
Peeping Tom	0	0
Runaway	0	0
Trespass	2	0
All Other Offenses	1	0
Total Group B	12	0

	Offenses		Arrests	
TIBRS Group A Offenses	Reported	Cleared	Adult	Juvenile
Crimes Against Persons				
Murder	0	0	0	0
Negligent Manslaughter	0	0	0	0
Kidnaping/Abduction	0	0	0	0
Forcible Rape	0	0	0	0
Forcible Sodomy	0	0	0	0
Sexual Assault W/Object	0	0	0	0
Forcible Fondling	0	0	0	0
Incest	0	0	0	C
Statutory Rape	1	0	0	C
Aggravated Assault	0	0	0	o
Simple Assault	4	4	4	o
Intimidation	0	0	0	o
Stalking	1	1	1	0
Crimes Against Property				
Arson	0	0	0	C
Bribery	0	0	0	
Burglary	3	0	0	0
Counterfeiting/Forgery	0	0	0	
Destruction/Damage/Vandalism	6	0	0	
Embezzlement	0	0	0	
Extortion/Blackmail	0	_	0	0
		0		_
Fraud - False Pretenses	0	0	0	0
Fraud - Credit Card/ATM	0	0	0	0
Fraud - Impersonation	0	0	0	0
Fraud - Welfare	0	0	0	0
Fraud - Wire	0	0	0	0
Motor Vehicle Theft	4	1	0	0
Robbery	0	0	0	0
Stolen Property Offenses	0	0	0	0
Theft - Pocket-picking	0	0	0	0
Theft - Purse Snatching	0	0	0	0
Theft - Shoplifting	0	0	0	0
Theft From Building	10	1	0	C
Theft From Coin Machine	0	0	0	C
Theft From Motor Vehicle	4	1	1	C
Theft of Motor Vehicle Parts	0	0	0	0
Theft - All Other Larceny	7	0	0	C
Crimes Against Society				
Drug/Narcotic Violations	1	1	1	0
Drug/Narcotic Equipment Violations	0	0	0	0
Gambling - Betting/Wagering	0	0	0	0
Gambling - Operating/Promoting	0	0	0	C
Gambling - Equipment Violations	0	0	0	O
Gambling - Sports Tampering	0	0	0	C
Pornography/Obscene Material	0	0	0	C
Prostitution	0	0	0	C
Prostitution Assisting/Promoting	0	0	0	o d
Weapon Law Violations	0	0	0	O
Total Group A Offenses	41	9	7	0



No data for 05/08. Please check www.tncrimeonline.com for updated data.

Spring City Police Department - 2008

2007 Population Estimate	2,002
Offense Overview	
Offense Total	121
Number Cleared	31
Percent Cleared	25.62 %
Group A Crimes per 100,000 population	6,044.0
Arrest Overview	
Total Arrests	76
Adult Arrests	70
Juvenile Arrests	6
Unknown Age	0
Arrests per 100,000 population	3,796.2
Average number offenses/incident	1.02

Domestic Violence Victims		
Offense	Reported	Cleared
Murder	0	0
Aggravated Assault	0	0
Simple Assault	8	3
Intimidation	1	0
Stalking	0	0
Forcible Rape	0	0
Forcible Sodomy	0	0
Sexual Assault W/Object	0	0
Forcible Fondling	0	0
Incest	0	0
Statutory Rape	0	0
Kidnaping/Abduction	0	0
Total	9	3

TIBRS Group B Arrests		
Offense	Adult	Juvenile
Bad Checks	0	0
Curfew/Vagrancy	0	3
Disorderly Conduct	3	0
DUI	19	0
Drunkenness	17	0
Family-Non Violent	0	0
Liquor Law Violations	0	0
Peeping Tom	0	0
Runaway	0	0
Trespass	1	0
All Other Offenses	1	0
Total Group B	41	3

	Offenses		Arrests	
TIBRS Group A Offenses	Reported	Cleared	Adult	Juvenile
Crimes Against Persons				
Murder	0	0	0	0
Negligent Manslaughter	0	0	0	0
Kidnaping/Abduction	o	0	0	0
Forcible Rape	0	0	0	0
Forcible Sodomy	0	0	0	0
Sexual Assault W/Object	0	0	0	0
Forcible Fondling	0	0	0	0
Incest	0	0	0	0
Statutory Rape	0	0	0	0
Aggravated Assault	1	1	1	0
Simple Assault	19	6	6	0
Intimidation	4	0	0	0
Stalking	0	0	0	0
Crimes Against Property				
Arson	1	0	0	0
Bribery	0	0	0	0
Burglary	6	1	5	0
Counterfeiting/Forgery		1	1	0
Destruction/Damage/Vandalism	29	3	0	3
Embezzlement	0	0	0	0
Extortion/Blackmail	0	0	0	0
Fraud - False Pretenses	2	1	1	0
Fraud - Credit Card/ATM	2	1	1	0
Fraud - Impersonation	_ 1	0	0	0
Fraud - Welfare	0	0	0	0
Fraud - Wire	0	0	0	0
Motor Vehicle Theft	5	3	4	0
Robbery	0	0	0	0
Stolen Property Offenses	0	0	0	0
Theft - Pocket-picking	0	0	0	0
Theft - Purse Snatching	0	0	0	0
Theft - Shoplifting	0	0	0	0
Theft From Building	16	4	1	0
Theft From Coin Machine	1	0	0	0
Theft From Motor Vehicle	7	0	0	0
Theft of Motor Vehicle Parts	0	0	0	0
Theft - All Other Larceny	22	6	5	0
Crimes Against Society		Ü	J	,
Drug/Narcotic Violations	4	4	4	0
Drug/Narcotic Equipment Violations	0	0	0	0
Gambling - Betting/Wagering	0	0	0	0
Gambling - Operating/Promoting	0	0	0	0
Gambling - Equipment Violations	0	0	0	0
Gambling - Sports Tampering	0	0	0	0
Pornography/Obscene Material	0	0	0	0
Prostitution	0	0	0	0
Prostitution Assisting/Promoting	0	0	0	0
Weapon Law Violations	0	0	0	0
Total Group A Offenses	121	31	29	3
Total Group A Offenses	141	31	29	ı ³



Spring Hill Police Department - 2008

2007 Population Estimate	23,852
Offense Overview	
Offense Total	970
Number Cleared	350
Percent Cleared	36.08 %
Group A Crimes per 100,000 population	4,066.7
Arrest Overview	
Total Arrests	466
Adult Arrests	357
Juvenile Arrests	109
Unknown Age	0
Arrests per 100,000 population	1,953.7
Average number offenses/incident	1.18

Domestic Violence Victims		
Offense	Reported	Cleared
Murder	0	0
Aggravated Assault	17	11
Simple Assault	127	66
Intimidation	17	3
Stalking	1	0
Forcible Rape	4	0
Forcible Sodomy	0	0
Sexual Assault W/Object	1	0
Forcible Fondling	7	3
Incest	2	0
Statutory Rape	0	0
Kidnaping/Abduction	3	1
Total	179	84

TIBRS Group B Arrests		
Offense	Adult	Juvenile
Bad Checks	14	0
Curfew/Vagrancy	0	2
Disorderly Conduct	1	1
DUI	52	0
Drunkenness	15	1
Family-Non Violent	0	0
Liquor Law Violations	21	3
Peeping Tom	0	0
Runaway	0	24
Trespass	1	0
All Other Offenses	24	13
Total Group B	128	44

	Offenses		Arrests	
TIBRS Group A Offenses	Reported	Cleared	Adult	Juvenile
Crimes Against Persons				
Murder	0	0	0	0
Negligent Manslaughter	0	0	0	0
Kidnaping/Abduction	6	3	1	3
Forcible Rape	6	1	0	1
Forcible Sodomy	1	1	0	1
Sexual Assault W/Object	4	3	0	0
Forcible Fondling	11	3	0	0
Incest	2	0	0	0
Statutory Rape	2	1	1	0
Aggravated Assault	38	19	11	4
Simple Assault	165	75	47	10
Intimidation	47	6	4	0
Stalking	3	0	0	0
Crimes Against Property				
Arson	1	0	0	0
Bribery	0	0	0	0
Burglary	40	6	6	0
Counterfeiting/Forgery	9	1	1	
Destruction/Damage/Vandalism	132	8	2	10
Embezzlement	4	3	2	0
Extortion/Blackmail	0	0	0	0
Fraud - False Pretenses		3	1	1
Fraud - Faise Pretenses Fraud - Credit Card/ATM	16	ა 1	•	_
	33	5	1	0
Fraud - Impersonation Fraud - Welfare	12	0	1	2
	0	_		
Fraud - Wire Motor Vehicle Theft	9	0	0	0
	9	3	2	1
Robbery	4	1	1	0
Stolen Property Offenses	1	1	0	0
Theft - Pocket-picking	1	0	0	0
Theft - Purse Snatching	0	0	0	0
Theft - Shoplifting	32	26	19	11
Theft From Building	28	4	5	0
Theft From Coin Machine	1 70	0	0	0
Theft From Motor Vehicle	78	2	2	0
Theft of Motor Vehicle Parts	10	0	0	0
Theft - All Other Larceny	91	7	3	10
Crimes Against Society	401	100	101	_
Drug/Narcotic Violations	104	103	104	9
Drug/Narcotic Equipment Violations	56	53	8	2
Gambling - Betting/Wagering	0	0	0	0
Gambling - Operating/Promoting	0	0	0	0
Gambling - Equipment Violations	0	0	0	0
Gambling - Sports Tampering	0	0	0	0
Pornography/Obscene Material	1	0	0	0
Prostitution	0	0	0	0
Prostitution Assisting/Promoting	0	0	0	0
Weapon Law Violations	13	11	7	0
Total Group A Offenses	970	350	229	65



Springfield Police Department - 2008

2007 Population Estimate	16,877
Offense Overview	
Offense Total	2,353
Number Cleared	1,183
Percent Cleared	50.28 %
Group A Crimes per 100,000 population	13,942.1
Arrest Overview	
Total Arrests	1,062
Adult Arrests	958
Juvenile Arrests	104
Unknown Age	0
Arrests per 100,000 population	6,292.6
Average number offenses/incident	1.17

Domestic Violence Victims		
Offense	Reported	Cleared
Murder	0	0
Aggravated Assault	42	27
Simple Assault	303	266
Intimidation	63	48
Stalking	13	7
Forcible Rape	8	3
Forcible Sodomy	0	0
Sexual Assault W/Object	0	0
Forcible Fondling	1	0
Incest	0	0
Statutory Rape	1	1
Kidnaping/Abduction	0	0
Total	431	352

TIBRS Group B Arrests		
Offense	Adult	Juvenile
Bad Checks	0	0
Curfew/Vagrancy	0	26
Disorderly Conduct	19	5
DUI	83	0
Drunkenness	117	0
Family-Non Violent	0	0
Liquor Law Violations	21	1
Peeping Tom	0	0
Runaway	0	0
Trespass	28	1
All Other Offenses	58	12
Total Group B	326	45

	Offenses		Arrests	
TIBRS Group A Offenses	Reported	Cleared	Adult	Juvenile
Crimes Against Persons				
Murder	1	1	1	0
Negligent Manslaughter	0	0	0	0
Kidnaping/Abduction	0	0	0	0
Forcible Rape	10	4	3	0
Forcible Sodomy	0	0	0	0
Sexual Assault W/Object	0	0	0	0
Forcible Fondling	10	1	0	0
Incest	0	0	0	0
Statutory Rape	2	2	1	0
Aggravated Assault	160	94	50	5
Simple Assault	443	357	133	9
Intimidation	139	98	2	0
Stalking	22	13	2	0
Crimes Against Property				
Arson	4	1	1	0
Bribery	0	0	0	0
Burglary	131	25	25	11
Counterfeiting/Forgery	39	18	13	0
Destruction/Damage/Vandalism	337	69	5	7
Embezzlement	0	0	0	0
Extortion/Blackmail	0	0	0	0
Fraud - False Pretenses	38	17	13	0
Fraud - Credit Card/ATM	13	4	2	0
Fraud - Impersonation	39	31	18	2
Fraud - Welfare	0	0	0	0
Fraud - Wire	3	2	2	0
Motor Vehicle Theft	43	8	5	0
Robbery	67	28	31	2
Stolen Property Offenses	0	0	0	0
Theft - Pocket-picking	0	0	0	0
Theft - Purse Snatching	6	1	0	0
Theft - Shoplifting	167	154	163	15
Theft From Building	80	26	24	0
Theft From Coin Machine	1	0	0	0
Theft From Motor Vehicle	100	7	2	0
Theft of Motor Vehicle Parts	77	7	4	0
Theft - All Other Larceny	235	60	15	3
Crimes Against Society				
Drug/Narcotic Violations	107	86	92	4
Drug/Narcotic Equipment Violations	46	39	15	0
Gambling - Betting/Wagering	0	0	0	0
Gambling - Operating/Promoting	0	0	0	0
Gambling - Equipment Violations	0	0	0	0
Gambling - Sports Tampering	0	0	0	0
Pornography/Obscene Material	0	0	0	0
Prostitution	1	1	0	0
Prostitution Assisting/Promoting	0	0	0	0
Weapon Law Violations	32	29	10	1
Total Group A Offenses	2,353	1,183	632	59



St. Joseph Police Department - 2008

2007 Population Estimate	845
Offense Overview	
Offense Total	52
Number Cleared	17
Percent Cleared	32.69 %
Group A Crimes per 100,000 population	6,153.8
Arrest Overview	
Total Arrests	28
Adult Arrests	28
Juvenile Arrests	0
Unknown Age	0
Arrests per 100,000 population	3,313.6
Average number offenses/incident	1.41

Domestic Violence Victims		
Offense	Reported	Cleared
Murder	0	0
Aggravated Assault	0	0
Simple Assault	5	5
Intimidation	1	0
Stalking	0	0
Forcible Rape	0	0
Forcible Sodomy	0	0
Sexual Assault W/Object	0	0
Forcible Fondling	0	0
Incest	0	0
Statutory Rape	0	0
Kidnaping/Abduction	0	0
Total	6	5

TIBRS Group B Arrests		
Offense	Adult	Juvenile
Bad Checks	0	0
Curfew/Vagrancy	0	0
Disorderly Conduct	0	0
DUI	4	0
Drunkenness	6	0
Family-Non Violent	0	0
Liquor Law Violations	1	0
Peeping Tom	0	0
Runaway	0	0
Trespass	0	0
All Other Offenses	0	0
Total Group B	11	0

	Offer	nses	Arre	ests
TIBRS Group A Offenses	Reported	Cleared	Adult	Juvenile
Crimes Against Persons				
Murder	0	0	0	0
Negligent Manslaughter	0	0	0	0
Kidnaping/Abduction	0	0	0	0
Forcible Rape	0	0	0	0
Forcible Sodomy	0	0	0	0
Sexual Assault W/Object	0	0	0	0
Forcible Fondling	0	0	0	0
Incest	0	0	0	0
Statutory Rape	0	0	0	0
Aggravated Assault	0	0	0	0
Simple Assault	9	5	5	0
Intimidation	1	0	0	0
Stalking	0	0	0	0
Crimes Against Property	U	U	U	U
	0	0	0	0
Arson	0	0	0	0
Bribery	0	0	0	0
Burglary	15	2	2	0
Counterfeiting/Forgery	1	0	0	0
Destruction/Damage/Vandalism	11	2	1	0
Embezzlement	0	0	0	0
Extortion/Blackmail	0	0	0	0
Fraud - False Pretenses	0	0	0	0
Fraud - Credit Card/ATM	0	0	0	0
Fraud - Impersonation	0	0	0	0
Fraud - Welfare	0	0	0	0
Fraud - Wire	0	0	0	0
Motor Vehicle Theft	1	0	0	0
Robbery	0	0	0	0
Stolen Property Offenses	0	0	0	0
Theft - Pocket-picking	0	0	0	0
Theft - Purse Snatching	0	0	0	0
Theft - Shoplifting	0	0	0	0
Theft From Building	2	1	3	0
Theft From Coin Machine	0	0	0	0
Theft From Motor Vehicle	1	0	0	0
Theft of Motor Vehicle Parts	0	0	0	0
Theft - All Other Larceny	5	1	1	0
Crimes Against Society				
Drug/Narcotic Violations	4	4	5	0
Drug/Narcotic Equipment Violations	2	2	0	0
Gambling - Betting/Wagering	0	0	0	0
Gambling - Operating/Promoting	0	0	0	0
Gambling - Equipment Violations	0	0	0	0
Gambling - Sports Tampering	0	0	0	0
Pornography/Obscene Material	0	0	0	0
Prostitution	0	0	0	0
Prostitution Assisting/Promoting	0	0	0	0
Weapon Law Violations	0	0	0	0
Total Group A Offenses	52	17	17	0



Surgoinsville Police Department - 2008

2007 Population Estimate	1,754
Offense Overview	
Offense Total	26
Number Cleared	9
Percent Cleared	34.62 %
Group A Crimes per 100,000 population	1,482.3
Arrest Overview	
Total Arrests	23
Adult Arrests	5
Juvenile Arrests	18
Unknown Age	0
Arrests per 100,000 population	1,311.3
Average number offenses/incident	1.04

Domestic Violence Victims		
Offense	Reported	Cleared
Murder	0	0
Aggravated Assault	0	0
Simple Assault	1	1
Intimidation	0	0
Stalking	0	0
Forcible Rape	0	0
Forcible Sodomy	0	0
Sexual Assault W/Object	0	0
Forcible Fondling	0	0
Incest	0	0
Statutory Rape	0	0
Kidnaping/Abduction	0	0
Total	1	1

TIBRS Group B Arrests		
Offense	Adult	Juvenile
Bad Checks	0	0
Curfew/Vagrancy	0	0
Disorderly Conduct	0	0
DUI	1	0
Drunkenness	0	0
Family-Non Violent	0	0
Liquor Law Violations	0	0
Peeping Tom	0	0
Runaway	0	0
Trespass	1	0
All Other Offenses	2	0
Total Group B	4	0

	Offer	ises	Arre	ests
TIBRS Group A Offenses	Reported	Cleared	Adult	Juvenile
Crimes Against Persons				
Murder	0	0	0	0
Negligent Manslaughter	0	0	0	0
Kidnaping/Abduction	0	0	0	0
Forcible Rape	0	0	0	0
Forcible Sodomy	0	0	0	0
Sexual Assault W/Object	0	0	0	0
Forcible Fondling	0	0	0	0
Incest	0	0	0	C
Statutory Rape	0	0	0	o
Aggravated Assault	0	0	0	o c
Simple Assault	2	2	1	O.
Intimidation	0	0	0	0
Stalking	0	0	0	0
Crimes Against Property	Ü	J	J	
Arson	0	0	0	C
Bribery	0	0	0	
Burglary	2	0	0	2
= :		0	-	
Counterfeiting/Forgery	0	_	0	
Destruction/Damage/Vandalism	3	0	0	0
Embezzlement	0	0	0	0
Extortion/Blackmail	0	0	0	0
Fraud - False Pretenses	0	0	0	0
Fraud - Credit Card/ATM	0	0	0	0
Fraud - Impersonation	0	0	0	0
Fraud - Welfare	0	0	0	0
Fraud - Wire	0	0	0	C
Motor Vehicle Theft	0	0	0	C
Robbery	0	0	0	C
Stolen Property Offenses	0	0	0	C
Theft - Pocket-picking	0	0	0	0
Theft - Purse Snatching	0	0	0	C
Theft - Shoplifting	0	0	0	0
Theft From Building	4	0	0	O
Theft From Coin Machine	0	0	0	O
Theft From Motor Vehicle	7	5	0	10
Theft of Motor Vehicle Parts	2	2	0	6
Theft - All Other Larceny	6	0	0	0
Crimes Against Society				
Drug/Narcotic Violations	0	0	0	C
Drug/Narcotic Equipment Violations	0	0	0	C
Gambling - Betting/Wagering	0	0	0	0
Gambling - Operating/Promoting	0	0	0	o
Gambling - Equipment Violations	0	0	0	C
Gambling - Sports Tampering	0	0	0	C
Pornography/Obscene Material	0	0	0	C
Prostitution	0	0	0	C
Prostitution Assisting/Promoting	0	0	0	o
		0		
Weapon Law Violations	0	U	0	0



No data for 09, 11, 12/08. Please check www.tncrimeonline.com for updated data.

Sweetwater Police Department - 2008

2007 Population Estimate	6,528
Offense Overview	
Offense Total	744
Number Cleared	266
Percent Cleared	35.75 %
Group A Crimes per 100,000 population	11,397.1
Arrest Overview	
Total Arrests	375
Adult Arrests	320
Juvenile Arrests	55
Unknown Age	0
Arrests per 100,000 population	5,744.5
Average number offenses/incident	1.16

Domestic Violence Victims		
Offense	Reported	Cleared
Murder	0	0
Aggravated Assault	17	12
Simple Assault	75	43
Intimidation	13	0
Stalking	0	0
Forcible Rape	0	0
Forcible Sodomy	0	0
Sexual Assault W/Object	0	0
Forcible Fondling	0	0
Incest	0	0
Statutory Rape	0	0
Kidnaping/Abduction	0	0
Total	105	55

TIBRS Group B Arrests		
Offense	Adult	Juvenile
Bad Checks	1	0
Curfew/Vagrancy	0	1
Disorderly Conduct	3	4
DUI	57	0
Drunkenness	49	0
Family-Non Violent	3	0
Liquor Law Violations	0	0
Peeping Tom	0	0
Runaway	0	2
Trespass	5	1
All Other Offenses	12	6
Total Group B	130	14

	Offenses		Arrests	
TIBRS Group A Offenses	Reported	Cleared	Adult	Juvenile
Crimes Against Persons				
Murder	0	0	0	0
Negligent Manslaughter	0	0	0	0
Kidnaping/Abduction	0	0	0	0
Forcible Rape	0	0	0	0
Forcible Sodomy	0	0	0	0
Sexual Assault W/Object	0	0	0	0
Forcible Fondling	10	9	4	3
Incest	0	0	0	0
Statutory Rape	1	1	1	0
Aggravated Assault	52	40	21	4
Simple Assault	124	59	44	9
Intimidation	49	3	1	2
Stalking	2	0	0	0
Crimes Against Property				
Arson	2	0	0	0
Bribery	0	0	0	0
Burglary	66	13	11	5
Counterfeiting/Forgery	16	9	6	0
Destruction/Damage/Vandalism	79	9	3	4
Embezzlement	7	5	5	0
Extortion/Blackmail	0	0	0	0
Fraud - False Pretenses	21	11	4	0
Fraud - Credit Card/ATM	13	2	2	0
Fraud - Impersonation	3	2	2	0
Fraud - Welfare	0	0	0	0
Fraud - Wire	0	0	0	0
Motor Vehicle Theft	11	2	3	0
Robbery	4	2	2	0
1 '	0	0	0	0
Stolen Property Offenses Theft - Pocket-picking	0		0	
Theft - Purse Snatching	0	0	0	0
		1		
Theft - Shoplifting	20		0	0
Theft From Building	63	9	6	0
Theft From Coin Machine	4	0	0	0
Theft From Motor Vehicle	48	19	21	7
Theft of Motor Vehicle Parts	11	2	0	1
Theft - All Other Larceny	72	6	5	1
Crimes Against Society				
Drug/Narcotic Violations	47	44	41	5
Drug/Narcotic Equipment Violations	13	12	6	0
Gambling - Betting/Wagering	0	0	0	0
Gambling - Operating/Promoting	0	0	0	0
Gambling - Equipment Violations	0	0	0	0
Gambling - Sports Tampering	0	0	0	0
Pornography/Obscene Material	0	0	0	0
Prostitution	0	0	0	0
Prostitution Assisting/Promoting	0	0	0	0
Weapon Law Violations	6	6	2	0
Total Group A Offenses	744	266	190	41



Tazewell Police Department - 2008

2007 Population Estimate	2,145
Offense Overview	
Offense Total	446
Number Cleared	264
Percent Cleared	59.19 %
Group A Crimes per 100,000 population	20,792.5
Arrest Overview	
Total Arrests	357
Adult Arrests	350
Juvenile Arrests	7
Unknown Age	0
Arrests per 100,000 population	16,643.4
Average number offenses/incident	1.14

Domestic Violence Victims		
Offense	Reported	Cleared
Murder	0	0
Aggravated Assault	4	4
Simple Assault	18	18
Intimidation	1	1
Stalking	0	0
Forcible Rape	0	0
Forcible Sodomy	0	0
Sexual Assault W/Object	0	0
Forcible Fondling	0	0
Incest	0	0
Statutory Rape	0	0
Kidnaping/Abduction	0	0
Total	23	23

TIBRS Group B Arrests		
Offense	Adult	Juvenile
Bad Checks	1	0
Curfew/Vagrancy	0	0
Disorderly Conduct	4	0
DUI	51	0
Drunkenness	36	0
Family-Non Violent	1	0
Liquor Law Violations	8	3
Peeping Tom	0	0
Runaway	0	0
Trespass	5	0
All Other Offenses	30	3
Total Group B	136	6

	Offenses		Arrests	
TIBRS Group A Offenses	Reported	Cleared	Adult	Juvenile
Crimes Against Persons				
Murder	0	0	0	0
Negligent Manslaughter	0	0	0	0
Kidnaping/Abduction	0	0	0	0
Forcible Rape	0	0	0	0
Forcible Sodomy	1	0	0	0
Sexual Assault W/Object	0	0	0	0
Forcible Fondling	0	0	0	0
Incest	0	0	0	0
Statutory Rape	0	0	0	0
Aggravated Assault	8	6	6	0
Simple Assault	27	22	21	0
Intimidation	34	2	2	0
Stalking	1	0	0	0
Crimes Against Property				
Arson	0	0	0	0
Bribery	0	0	0	0
Burglary	46	6	7	0
Counterfeiting/Forgery	10	7	6	0
Destruction/Damage/Vandalism	34	5	3	0
Embezzlement	0	0	0	0
Extortion/Blackmail	0	0	0	0
Fraud - False Pretenses	7	4	2	0
Fraud - Credit Card/ATM	2	2	1	0
Fraud - Impersonation	2	1	0	0
Fraud - Welfare	0	0	0	0
Fraud - Wire	0	0	0	0
Motor Vehicle Theft	4	1	2	0
Robbery	4	2	3	0
Stolen Property Offenses	0	0	0	0
Theft - Pocket-picking	0	0	0	0
Theft - Purse Snatching	1	0	0	0
Theft - Shoplifting	3	2	2	0
Theft From Building	15	4	5	0
Theft From Coin Machine	0	0	0	0
Theft From Motor Vehicle	13	1	1	0
Theft of Motor Vehicle Parts	12	1	2	0
Theft - All Other Larceny	24	2	2	0
Crimes Against Society				
Drug/Narcotic Violations	124	123	121	0
Drug/Narcotic Equipment Violations	58	57	19	
Gambling - Betting/Wagering	0	0	0	
Gambling - Operating/Promoting	0	0	0	0
Gambling - Equipment Violations	0	0	0	0
Gambling - Sports Tampering		0	0	0
Pornography/Obscene Material		0	0	0
Prostitution		0	0	0
Prostitution Assisting/Promoting		0	0	0
Weapon Law Violations	16	16	9	0
Total Group A Offenses	446	264	214	1
Total Group A Offenses	1 440	204	214	' '



Tellico Plains Police Department - 2008

2007 Population Estimate	951
Offense Overview	
Offense Total	146
Number Cleared	46
Percent Cleared	31.51 %
Group A Crimes per 100,000 population	15,352.3
Arrest Overview	
Total Arrests	55
Adult Arrests	55
Juvenile Arrests	0
Unknown Age	0
Arrests per 100,000 population	5,783.4
Average number offenses/incident	1.11

Domestic Violence Victims		
Offense	Reported	Cleared
Murder	0	0
Aggravated Assault	6	5
Simple Assault	8	3
Intimidation	11	1
Stalking	0	0
Forcible Rape	0	0
Forcible Sodomy	0	0
Sexual Assault W/Object	0	0
Forcible Fondling	0	0
Incest	0	0
Statutory Rape	0	0
Kidnaping/Abduction	0	0
Total	25	9

TIBRS Group B Arrests		
Offense	Adult	Juvenile
Bad Checks	0	0
Curfew/Vagrancy	0	0
Disorderly Conduct	1	0
DUI	13	0
Drunkenness	4	0
Family-Non Violent	0	0
Liquor Law Violations	1	0
Peeping Tom	0	0
Runaway	0	0
Trespass	0	0
All Other Offenses	3	0
Total Group B	22	0

	Offenses		Arrests	
TIBRS Group A Offenses	Reported	Cleared	Adult	Juvenile
Crimes Against Persons				
Murder	0	0	0	0
Negligent Manslaughter	0	0	0	0
Kidnaping/Abduction	1	1	0	0
Forcible Rape	0	0	0	0
Forcible Sodomy	0	0	0	0
Sexual Assault W/Object	0	0	0	0
Forcible Fondling	3	0	0	0
Incest	0	0	0	0
Statutory Rape	1	1	1	0
Aggravated Assault	12	6	5	0
Simple Assault	18	7	2	0
Intimidation	27	1	1	0
Stalking	0	0	0	0
Crimes Against Property				
Arson	0	0	0	0
Bribery	0	0	0	0
Burglary	10	3	2	0
Counterfeiting/Forgery	4	3	2	0
Destruction/Damage/Vandalism	18	1	0	0
Embezzlement	0	0	0	0
Extortion/Blackmail	0	0	0	0
Fraud - False Pretenses		1	1	0
Fraud - Credit Card/ATM	3	0	0	0
Fraud - Impersonation	2	2	1	0
Fraud - Welfare	0	0	0	0
Fraud - Wire	3	3	3	0
Motor Vehicle Theft	0	0	0	0
Robbery	0	0	0	0
Stolen Property Offenses	0	0	0	0
Theft - Pocket-picking	0	0	0	0
Theft - Purse Snatching		0	0	0
Theft - Shoplifting	0	0	0	0
Theft From Building	9	2	2	0
Theft From Coin Machine	0	0	0	0
Theft From Motor Vehicle	12	0	0	0
Theft of Motor Vehicle Parts	2	0	0	0
Theft - All Other Larceny	7	4	4	0
Crimes Against Society	,	4	4	Ü
	0	7	6	0
Drug/Narcotic Violations	9	7	6	0
Drug/Narcotic Equipment Violations	3	3	2	0
Gambling - Betting/Wagering	0	0	0	0
Gambling - Operating/Promoting	0	0	0	0
Gambling - Equipment Violations	0	0	0	0
Gambling - Sports Tampering	0	0	0	0
Pornography/Obscene Material	0	0	0	0
Prostitution	0	0	0	0
Prostitution Assisting/Promoting	0	0	0	0
Weapon Law Violations	1	1	1	0
Total Group A Offenses	146	46	33	0



Tiptonville Police Department - 2008

2007 Population Estimate	4,039
Offense Overview	
Offense Total	113
Number Cleared	54
Percent Cleared	47.79 %
Group A Crimes per 100,000 population	2,797.7
Arrest Overview	
Total Arrests	98
Adult Arrests	97
Juvenile Arrests	1
Unknown Age	0
Arrests per 100,000 population	2,426.3
Average number offenses/incident	1.01

Domestic Violence Victims		
Offense	Reported	Cleared
Murder	0	0
Aggravated Assault	6	6
Simple Assault	4	4
Intimidation	0	0
Stalking	0	0
Forcible Rape	0	0
Forcible Sodomy	0	0
Sexual Assault W/Object	0	0
Forcible Fondling	0	0
Incest	0	0
Statutory Rape	0	0
Kidnaping/Abduction	0	0
Total	10	10

TIBRS Group B Arrests		
Offense	Adult	Juvenile
Bad Checks	0	0
Curfew/Vagrancy	0	0
Disorderly Conduct	3	0
DUI	15	0
Drunkenness	6	0
Family-Non Violent	0	0
Liquor Law Violations	1	0
Peeping Tom	0	0
Runaway	0	0
Trespass	9	0
All Other Offenses	9	1
Total Group B	43	1

	Offenses		Arrests	
TIBRS Group A Offenses	Reported	Cleared	Adult	Juvenile
Crimes Against Persons				
Murder	0	0	0	0
Negligent Manslaughter	0	0	0	0
Kidnaping/Abduction	0	0	0	0
Forcible Rape	0	0	0	0
Forcible Sodomy	0	0	0	0
Sexual Assault W/Object	0	0	0	0
Forcible Fondling	1	0	0	0
Incest	0	0	0	0
Statutory Rape	0	0	0	0
Aggravated Assault	9	8	8	0
Simple Assault	7	5	5	0
Intimidation	3	1	1	0
Stalking	0	0	0	0
Crimes Against Property				
Arson	0	0	0	0
Bribery	0	0	0	0
Burglary	4	0	0	0
Counterfeiting/Forgery	4	2	2	0
Destruction/Damage/Vandalism	11	2	2	0
Embezzlement	0	0	0	0
Extortion/Blackmail	0	0	0	0
Fraud - False Pretenses	3	1	1	0
Fraud - Credit Card/ATM	1	0	0	0
Fraud - Impersonation	1	0	0	0
Fraud - Welfare	0	0	0	0
Fraud - Wire	0	0	0	0
Motor Vehicle Theft	3	3	4	0
Robbery		0	0	0
Stolen Property Offenses	0	0	0	0
Theft - Pocket-picking		0	0	0
Theft - Purse Snatching	0	0	0	0
Theft - Shoplifting	5	5	5	0
Theft From Building	13	1	1	0
Theft From Coin Machine	1	0	0	0
Theft From Motor Vehicle	2	0	0	0
Theft of Motor Vehicle Parts	3	0	0	0
Theft - All Other Larceny	16	1	1	0
Crimes Against Society				
Drug/Narcotic Violations	16	16	16	0
Drug/Narcotic Equipment Violations	8	8	7	0
Gambling - Betting/Wagering		0	0	0
Gambling - Operating/Promoting		0	0	0
Gambling - Equipment Violations		0	0	0
Gambling - Sports Tampering		0	0	0
Pornography/Obscene Material		0	0	0
Prostitution		0	0	0
Prostitution Assisting/Promoting	0	0	0	
Weapon Law Violations		1	1	
Total Group A Offenses	113	54	54	0
Total Group A Offenses	113	54	54	



No data for 11-12/08. Please check Crime in Tennessee 2008 | www.tncrimeonline.com for updated data.

Toone Police Department - 2008

2007 Population Estimate	351
Offense Overview	
Offense Total	12
Number Cleared	1
Percent Cleared	8.33 %
Group A Crimes per 100,000 population	3,418.8
Arrest Overview	
Total Arrests	1
Adult Arrests	1
Juvenile Arrests	0
Unknown Age	0
Arrests per 100,000 population	284.9
Average number offenses/incident	1.00

Domestic Violence Victims		
Offense	Reported	Cleared
Murder	0	0
Aggravated Assault	0	0
Simple Assault	1	0
Intimidation	0	0
Stalking	0	0
Forcible Rape	0	0
Forcible Sodomy	0	0
Sexual Assault W/Object	0	0
Forcible Fondling	0	0
Incest	0	0
Statutory Rape	0	0
Kidnaping/Abduction	0	0
Total	1	0

TIBRS Group B Arrests		
Offense	Adult	Juvenile
Bad Checks	0	0
Curfew/Vagrancy	0	0
Disorderly Conduct	0	0
DUI	0	0
Drunkenness	0	0
Family-Non Violent	0	0
Liquor Law Violations	0	0
Peeping Tom	0	0
Runaway	0	0
Trespass	0	0
All Other Offenses	0	0
Total Group B	0	0

	Offenses		Arrests	
TIBRS Group A Offenses	Reported	Cleared	Adult	Juvenile
Crimes Against Persons				
Murder	0	0	0	(
Negligent Manslaughter	0	0	0	(
Kidnaping/Abduction	0	0	0	(
Forcible Rape	0	0	0	(
Forcible Sodomy	0	0	0	(
Sexual Assault W/Object	0	0	0	(
Forcible Fondling	0	0	0	
Incest	0	0	0	
Statutory Rape	0	0	0	
Aggravated Assault	0	0	0	
Simple Assault	1	0	0	
Intimidation	0	0	0	
Stalking	0	0	0	
Crimes Against Property				
Arson	0	0	0	
Bribery	0	0	0	
Burglary		0	0	
Counterfeiting/Forgery	0	0	0	
Destruction/Damage/Vandalism	5	1	1	
Embezzlement	0	0	0	
Extortion/Blackmail		0	0	
Fraud - False Pretenses	0	0	0	
Fraud - Paise Freterises Fraud - Credit Card/ATM		0	0	
Fraud - Impersonation		0	0	
Fraud - Impersonation Fraud - Welfare	0	0	0	
Fraud - Wellare Fraud - Wire	0	0	0	
Motor Vehicle Theft		_		
Robbery	0	0	0	
•	0	_	_	
Stolen Property Offenses That: Backet picking	0	0	0	
Theft - Pocket-picking Theft - Purse Snatching	0	0	0	
		ŭ	0	
Theft - Shoplifting	0	0	0	
Theft From Building Theft From Coin Machine	3	0	0	
Their From Coin Machine Theft From Motor Vehicle	0	0	0	
Theft of Motor Vehicle Parts	0	0	0	
	0	0	0	
Theft - All Other Larceny Crimes Against Society	I	U	0	
		0	0	
Drug/Narcotic Violations	0	0	0	
Drug/Narcotic Equipment Violations	0	0	0	
Gambling - Betting/Wagering	0	0	0	
Gambling - Operating/Promoting	0	0	0	
Gambling - Equipment Violations	0	0	0	
Gambling - Sports Tampering	0	0	0	
Pornography/Obscene Material	0	0	0	
Prostitution	0	0	0	
Prostitution Assisting/Promoting	0	0	0	
Weapon Law Violations	0	0	0	
Total Group A Offenses	12	1	1	



No data for 01-04/08. Please check Crime in Tennessee 2008 | www.tncrimeonline.com for updated data.

Townsend Police Department - 2008

2007 Population Estimate	261
Offense Overview	
Offense Total	15
Number Cleared	4
Percent Cleared	26.67 %
Group A Crimes per 100,000 population	5,747.1
Arrest Overview	
Total Arrests	9
Adult Arrests	9
Juvenile Arrests	0
Unknown Age	0
Arrests per 100,000 population	3,448.3
Average number offenses/incident	1.00

Domestic Violence Victims		
Offense	Reported	Cleared
Murder	0	0
Aggravated Assault	1	0
Simple Assault	1	0
Intimidation	0	0
Stalking	0	0
Forcible Rape	0	0
Forcible Sodomy	0	0
Sexual Assault W/Object	0	0
Forcible Fondling	0	0
Incest	0	0
Statutory Rape	0	0
Kidnaping/Abduction	0	0
Total	2	0

TIBRS Group B Arrests		
Offense	Adult	Juvenile
Bad Checks	1	0
Curfew/Vagrancy	0	0
Disorderly Conduct	0	0
DUI	1	0
Drunkenness	1	0
Family-Non Violent	0	0
Liquor Law Violations	0	0
Peeping Tom	0	0
Runaway	0	0
Trespass	0	0
All Other Offenses	2	0
Total Group B	5	0

	Offenses		Arrests	
TIBRS Group A Offenses	Reported	Cleared	Adult	Juvenile
Crimes Against Persons				
Murder	0	0	0	0
Negligent Manslaughter	0	0	0	0
Kidnaping/Abduction	0	0	0	0
Forcible Rape	0	0	0	0
Forcible Sodomy	o	0	0	0
Sexual Assault W/Object	0	0	0	0
Forcible Fondling	o	0	0	0
Incest	0	0	0	0
Statutory Rape	o	0	0	0
Aggravated Assault	1	0	0	0
Simple Assault	3	1	1	0
Intimidation	0	0	0	0
Stalking	0	0	0	0
Crimes Against Property				
Arson	0	0	0	0
Bribery	0	0	0	0
Burglary	3	0	0	0
Counterfeiting/Forgery	0	0	0	0
Destruction/Damage/Vandalism	0	0	0	0
Embezzlement	1	0	0	0
Extortion/Blackmail	0	0	0	0
Fraud - False Pretenses	0	0	0	0
Fraud - Credit Card/ATM	0	0	0	0
Fraud - Impersonation	0	0	0	0
Fraud - Welfare	0	0	0	0
Fraud - Wire	0	0	0	0
Motor Vehicle Theft	0	0	0	0
Robbery	0	0	0	0
Stolen Property Offenses	0	0	0	0
Theft - Pocket-picking	0	0	0	0
Theft - Purse Snatching	0	0	0	0
Theft - Shoplifting		0	0	0
Theft From Building	1	0	0	0
Theft From Coin Machine	0	0	0	0
Theft From Motor Vehicle		0	0	0
Theft of Motor Vehicle Parts	0	0	0	0
Theft - All Other Larceny	4	1	1	0
Crimes Against Society				
Drug/Narcotic Violations	1	1	1	0
Drug/Narcotic Equipment Violations	1	1	1	0
Gambling - Betting/Wagering	0	0	0	0
Gambling - Operating/Promoting		0	0	0
Gambling - Equipment Violations		0	0	0
Gambling - Sports Tampering		0	0	0
Pornography/Obscene Material		0	0	
Prostitution	0	0	0	0
Prostitution Assisting/Promoting		0	0	
Weapon Law Violations		0	0	0
Total Group A Offenses	15	4	4	0
Total Group A Officiacs	13	*	-	ı "



Tracy City Police Department - 2008

2007 Population Estimate	1,658
Offense Overview	
Offense Total	82
Number Cleared	18
Percent Cleared	21.95 %
Group A Crimes per 100,000 population	4,945.7
Arrest Overview	
Total Arrests	41
Adult Arrests	41
Juvenile Arrests	0
Unknown Age	0
Arrests per 100,000 population	2,472.9
Average number offenses/incident	1.00

Domestic Violence Victims		
Offense	Reported	Cleared
Murder	0	0
Aggravated Assault	6	3
Simple Assault	4	2
Intimidation	1	0
Stalking	0	0
Forcible Rape	0	0
Forcible Sodomy	0	0
Sexual Assault W/Object	0	0
Forcible Fondling	0	0
Incest	0	0
Statutory Rape	0	0
Kidnaping/Abduction	0	0
Total	11	5

TIBRS Group B Arrests		
Offense	Adult	Juvenile
Bad Checks	0	0
Curfew/Vagrancy	0	0
Disorderly Conduct	6	0
DUI	11	0
Drunkenness	8	0
Family-Non Violent	0	0
Liquor Law Violations	0	0
Peeping Tom	0	0
Runaway	0	0
Trespass	0	0
All Other Offenses	0	0
Total Group B	25	0

	Offenses		Arrests	
TIBRS Group A Offenses	Reported	Cleared	Adult	Juvenile
Crimes Against Persons				
Murder	0	0	0	0
Negligent Manslaughter	0	0	0	0
Kidnaping/Abduction	0	0	0	0
Forcible Rape	0	0	0	0
Forcible Sodomy	0	0	0	0
Sexual Assault W/Object	0	0	0	0
Forcible Fondling	0	0	0	0
Incest	0	0	0	0
Statutory Rape	0	0	0	0
Aggravated Assault	11	4	4	
Simple Assault	8	2	2	0
Intimidation	8	1	1	0
	0	0	0	0
Stalking Crimes Against Property	U	U	Ü	0
	4	0	0	
Arson	1	0	0	0
Bribery	0	0	0	0
Burglary	9	0	0	0
Counterfeiting/Forgery	0	0	0	0
Destruction/Damage/Vandalism	19	1	0	0
Embezzlement	0	0	0	0
Extortion/Blackmail	0	0	0	0
Fraud - False Pretenses	0	0	0	0
Fraud - Credit Card/ATM	0	0	0	0
Fraud - Impersonation	0	0	0	0
Fraud - Welfare	0	0	0	0
Fraud - Wire	0	0	0	0
Motor Vehicle Theft	4	3	3	0
Robbery	0	0	0	0
Stolen Property Offenses	0	0	0	0
Theft - Pocket-picking	0	0	0	0
Theft - Purse Snatching	0	0	0	0
Theft - Shoplifting	3	2	1	0
Theft From Building	0	0	0	0
Theft From Coin Machine	1	0	0	0
Theft From Motor Vehicle	6	0	0	0
Theft of Motor Vehicle Parts	3	0	0	0
Theft - All Other Larceny	4	1	1	0
Crimes Against Society				
Drug/Narcotic Violations	2	1	1	0
Drug/Narcotic Equipment Violations	3	3	3	0
Gambling - Betting/Wagering	0	0	0	0
Gambling - Operating/Promoting	0	0	0	0
Gambling - Equipment Violations	0	0	0	0
Gambling - Sports Tampering	0	0	0	0
Pornography/Obscene Material	0	0	0	0
Prostitution	0	0	0	0
Prostitution Assisting/Promoting	0	0	0	0
Weapon Law Violations	0	0	0	0
Total Group A Offenses	82	18	16	0



Trenton Police Department - 2008

2007 Population Estimate	4,500
Offense Overview	
Offense Total	507
Number Cleared	137
Percent Cleared	27.02 %
Group A Crimes per 100,000 population	11,266.7
Arrest Overview	
Total Arrests	442
Adult Arrests	421
Juvenile Arrests	21
Unknown Age	0
Arrests per 100,000 population	9,822.2
Average number offenses/incident	1.03

Domestic Violence Victims		
Offense	Reported	Cleared
Murder	0	0
Aggravated Assault	4	4
Simple Assault	23	21
Intimidation	0	0
Stalking	0	0
Forcible Rape	0	0
Forcible Sodomy	0	0
Sexual Assault W/Object	0	0
Forcible Fondling	0	0
Incest	1	1
Statutory Rape	0	0
Kidnaping/Abduction	0	0
Total	28	26

TIBRS Group B Arrests		
Offense	Adult	Juvenile
Bad Checks	150	0
Curfew/Vagrancy	1	0
Disorderly Conduct	11	1
DUI	19	0
Drunkenness	25	1
Family-Non Violent	0	0
Liquor Law Violations	1	3
Peeping Tom	0	0
Runaway	0	2
Trespass	10	1
All Other Offenses	85	0
Total Group B	302	8

TIBRS Group A Offenses Reported Cleared Adult June 1 Crimes Against Persons 0 0 0 Murder 0 0 0 Negligent Manslaughter 0 0 0 Kidnaping/Abduction 1 0 0 Forcible Rape 0 0 0 Forcible Sodomy 0 0 0	Juvenile 0 0 0
Crimes Against Persons 0 0 0 Murder 0 0 0 Negligent Manslaughter 0 0 0 Kidnaping/Abduction 1 0 0 Forcible Rape 0 0 0	0
Murder 0 0 0 Negligent Manslaughter 0 0 0 Kidnaping/Abduction 1 0 0 Forcible Rape 0 0 0	0
Negligent Manslaughter 0 0 0 Kidnaping/Abduction 1 0 0 Forcible Rape 0 0 0	0
Kidnaping/Abduction 1 0 0 Forcible Rape 0 0 0	0
Forcible Rape 0 0 0	
	V
	0
Sexual Assault W/Object 0 0 0	0
Forcible Fondling 0 0 0	0
Incest 1 1 0	0
	1
	_
	0
Simple Assault	2
	0
Stalking 1 0 0	0
Crimes Against Property	
Arson 2 1 1 1	0
Bribery	0
Burglary 45 10 8	2
Counterfeiting/Forgery 17 8 9	0
Destruction/Damage/Vandalism 51 3 3	0
Embezzlement 4 1 1	0
Extortion/Blackmail 0 0 0	0
Fraud - False Pretenses 4 0 0	0
Fraud - Credit Card/ATM 5 3 2	0
Fraud - Impersonation 5 1 1	0
Fraud - Welfare 0 0 0	0
Fraud - Wire 0 0 0	0
Motor Vehicle Theft 7 0 0	0
Robbery 3 1 1	0
Stolen Property Offenses 0 0 0	0
Theft - Pocket-picking 1 0 0	0
Theft - Purse Snatching 1 0 0	0
Theft - Shoplifting 30 20 18	2
Theft From Building 14 3 1	2
Theft From Coin Machine 0 0 0	0
Theft From Motor Vehicle 13 0 0	0
Theft of Motor Vehicle Parts 5 0 0	0
Theft - All Other Larceny 71 9 4	3
Crimes Against Society	
Drug/Narcotic Violations 19 18 19	0
Drug/Narcotic Equipment Violations 7 7 4	1
Gambling - Betting/Wagering 0 0 0	0
Gambling - Operating/Promoting 0 0 0	0
Gambling - Equipment Violations 0 0 0	0
Gambling - Sports Tampering 0 0 0	0
Pornography/Obscene Material 0 0 0	0
Prostitution 0 0 0	0
Prostitution Assisting/Promoting 0 0 0	0
Weapon Law Violations 2 2 2	0
Total Group A Offenses 507 137 119	13



Trezevant Police Department - 2008

2007 Population Estimate	888
Offense Overview	
Offense Total	64
Number Cleared	47
Percent Cleared	73.44 %
Group A Crimes per 100,000 population	7,207.2
Arrest Overview	
Total Arrests	55
Adult Arrests	50
Juvenile Arrests	5
Unknown Age	0
Arrests per 100,000 population	6,193.7
Average number offenses/incident	1.28

Domestic Violence Victims		
Offense	Reported	Cleared
Murder	0	0
Aggravated Assault	4	4
Simple Assault	3	3
Intimidation	0	0
Stalking	0	0
Forcible Rape	0	0
Forcible Sodomy	0	0
Sexual Assault W/Object	0	0
Forcible Fondling	0	0
Incest	0	0
Statutory Rape	0	0
Kidnaping/Abduction	0	0
Total	7	7

TIBRS Group B Arrests		
Offense	Adult	Juvenile
Bad Checks	0	0
Curfew/Vagrancy	0	0
Disorderly Conduct	1	0
DUI	4	0
Drunkenness	2	1
Family-Non Violent	0	0
Liquor Law Violations	0	0
Peeping Tom	0	0
Runaway	0	0
Trespass	0	0
All Other Offenses	3	0
Total Group B	10	1

	Offenses		Arrests	
TIBRS Group A Offenses	Reported	Cleared	Adult	Juvenile
Crimes Against Persons				
Murder	0	0	0	0
Negligent Manslaughter	0	0	0	0
Kidnaping/Abduction	0	0	0	0
Forcible Rape	0	0	0	0
Forcible Sodomy	0	0	0	0
Sexual Assault W/Object	0	0	0	0
Forcible Fondling	0	0	0	0
Incest	0	0	0	0
Statutory Rape	o	0	0	0
Aggravated Assault	7	6	7	0
Simple Assault	6	6	6	0
Intimidation	3	2	4	0
Stalking	0	0	0	0
Crimes Against Property				
Arson	1	1	1	0
Bribery	0	0	0	0
Burglary	6	3	1	0
Counterfeiting/Forgery	1	1	1	0
Destruction/Damage/Vandalism	7	5	1	0
Embezzlement	0	0	0	0
Extortion/Blackmail	0	0	0	0
Fraud - False Pretenses	0	0	0	0
Fraud - Credit Card/ATM	1	0	0	0
Fraud - Impersonation	0	0	0	0
Fraud - Welfare	0	0	0	0
Fraud - Wire	0	0	0	0
Motor Vehicle Theft	0	0	0	0
Robbery	1	1	1	0
Stolen Property Offenses	0	0	0	0
Theft - Pocket-picking	0	0	0	0
Theft - Purse Snatching	0	0	0	0
Theft - Shoplifting		0	0	0
Theft From Building	12	9	10	0
Theft From Coin Machine	0	0	0	0
Theft From Motor Vehicle	2	0	0	0
Theft of Motor Vehicle Parts	0	0	0	0
Theft - All Other Larceny	6	3	2	1
Crimes Against Society				
Drug/Narcotic Violations	5	4	3	3
Drug/Narcotic Equipment Violations	5	5	3	0
Gambling - Betting/Wagering		0	0	0
Gambling - Operating/Promoting		0	0	0
Gambling - Equipment Violations		0	0	0
Gambling - Sports Tampering		0	0	0
Pornography/Obscene Material		0	0	
Prostitution	0	0	0	0
Prostitution Assisting/Promoting		0	0	
Weapon Law Violations		1	0	0
Total Group A Offenses	64	47	40	4
Total Group A Offenses	64	47	40	4



Trimble Police Department - 2008

2007 Population Estimate	721
Offense Overview	
Offense Total	27
Number Cleared	16
Percent Cleared	59.26 %
Group A Crimes per 100,000 population	3,744.8
Arrest Overview	
Total Arrests	27
Adult Arrests	23
Juvenile Arrests	4
Unknown Age	0
Arrests per 100,000 population	3,744.8
Average number offenses/incident	1.08

Domestic Violence Victims		
Offense	Reported	Cleared
Murder	0	0
Aggravated Assault	0	0
Simple Assault	3	3
Intimidation	3	0
Stalking	1	0
Forcible Rape	0	0
Forcible Sodomy	0	0
Sexual Assault W/Object	0	0
Forcible Fondling	0	0
Incest	0	0
Statutory Rape	0	0
Kidnaping/Abduction	0	0
Total	7	3

TIBRS Group B Arrests		
Offense	Adult	Juvenile
Bad Checks	0	0
Curfew/Vagrancy	0	0
Disorderly Conduct	1	0
DUI	0	0
Drunkenness	0	0
Family-Non Violent	0	0
Liquor Law Violations	0	0
Peeping Tom	0	0
Runaway	0	1
Trespass	2	0
All Other Offenses	4	0
Total Group B	7	1

	Offenses		Arrests	
TIBRS Group A Offenses	Reported	Cleared	Adult	Juvenile
Crimes Against Persons				
Murder	0	0	0	(
Negligent Manslaughter	0	0	0	(
Kidnaping/Abduction	0	0	0	(
Forcible Rape	0	0	0	(
Forcible Sodomy	0	0	0	(
Sexual Assault W/Object	0	0	0	(
Forcible Fondling	0	0	0	(
Incest	0	0	0	(
Statutory Rape	0	0	0	(
Aggravated Assault	2	2	2	(
Simple Assault	7	5	6	(
Intimidation	5	1	1	
Stalking	1	0	0	
Crimes Against Property				
Arson	1	1	1	(
Bribery	0	0	0	
Burglary	2	2	4	
Counterfeiting/Forgery	0	0	0	
Destruction/Damage/Vandalism	5	3	1	:
Embezzlement	0	0	0	
Extortion/Blackmail	0	0	0	
Fraud - False Pretenses	0	0	0	
Fraud - Credit Card/ATM	0	0	0	
Fraud - Impersonation	0	0	0	
Fraud - Welfare	0	0	0	
Fraud - Wire	0	0	0	
Motor Vehicle Theft		0	0	
Robbery	0	0	0	
Stolen Property Offenses	0	0	0	
Theft - Pocket-picking	0	0	0	
Theft - Purse Snatching	0	0	0	
Theft - Shoplifting	0	0	0	
Theft From Building	0	0	0	
Theft From Coin Machine	0	0	0	
Theft From Motor Vehicle		0	0	
Theft of Motor Vehicle Parts	0	0	0	
Theft - All Other Larceny	2	2	1	
Crimes Against Society				
Drug/Narcotic Violations	0	0	0	
Drug/Narcotic Equipment Violations	0	0	0	
Gambling - Betting/Wagering	0	0	0	
Gambling - Operating/Promoting	0	0	0	
Gambling - Equipment Violations	0	0	0	
Gambling - Sports Tampering	0	0	0	
Pornography/Obscene Material	0	0	0	
Prostitution	0	0	0	
Prostitution Assisting/Promoting	0	0	0	
Weapon Law Violations	0	0	0	
		J	U	Ì



No data for 08 or 12/08. Please check Crime in Tennessee 2008 www.tncrimeonline.com for updated data.

Troy Police Department - 2008

2007 Population Estimate	1,220
Offense Overview	
Offense Total	121
Number Cleared	83
Percent Cleared	68.60 %
Group A Crimes per 100,000 population	9,918.0
Arrest Overview	
Total Arrests	83
Adult Arrests	80
Juvenile Arrests	3
Unknown Age	0
Arrests per 100,000 population	6,803.3
Average number offenses/incident	1.32

Domestic Violence Victims		
Offense	Reported	Cleared
Murder	0	0
Aggravated Assault	1	1
Simple Assault	6	6
Intimidation	0	0
Stalking	0	0
Forcible Rape	0	0
Forcible Sodomy	0	0
Sexual Assault W/Object	0	0
Forcible Fondling	1	1
Incest	0	0
Statutory Rape	0	0
Kidnaping/Abduction	0	0
Total	8	8

TIBRS Group B Arrests		
Offense	Adult	Juvenile
Bad Checks	26	0
Curfew/Vagrancy	0	0
Disorderly Conduct	0	0
DUI	5	0
Drunkenness	3	0
Family-Non Violent	0	1
Liquor Law Violations	0	0
Peeping Tom	0	0
Runaway	0	0
Trespass	0	0
All Other Offenses	0	0
Total Group B	34	1

	Offenses		Arrests	
TIBRS Group A Offenses	Reported	Cleared	Adult	Juvenile
Crimes Against Persons				
Murder	0	0	0	0
Negligent Manslaughter	0	0	0	O
Kidnaping/Abduction	0	0	0	o
Forcible Rape	0	0	0	o
Forcible Sodomy	0	0	0	o
Sexual Assault W/Object	0	0	0	C
Forcible Fondling	1	1	0	1
Incest	0	0	0	c
Statutory Rape	0	0	0	c
Aggravated Assault	4	4	3	c
Simple Assault	8	8	7	c
Intimidation	4	0	0	c
Stalking	1	1	1	c
Crimes Against Property				
Arson	0	0	0	C
Bribery	0	0	0	c
Burglary	3	2	2	C
Counterfeiting/Forgery	28	28	28	c
Destruction/Damage/Vandalism	18	1	0	c
Embezzlement Control of the control	0	0	0	c
Extortion/Blackmail	0	0	0	c
Fraud - False Pretenses	30	29	1	o
Fraud - Credit Card/ATM	0	0	0	C
Fraud - Impersonation	0	0	0	C
Fraud - Welfare	0	0	0	C
Fraud - Wire	0	0	0	c
Motor Vehicle Theft	0	0	0	c
Robbery	0	0	0	c
Stolen Property Offenses	0	0	0	c
Theft - Pocket-picking	0	0	0	c
Theft - Purse Snatching	0	0	0	c
Theft - Shoplifting	1	1	1	c
Theft From Building	3	1	0	C
Theft From Coin Machine	0	0	0	c
Theft From Motor Vehicle	4	0	0	c
Theft of Motor Vehicle Parts	3	0	0	c
Theft - All Other Larceny	7	1	1	c
Crimes Against Society				
Drug/Narcotic Violations	5	5	1	1
Drug/Narcotic Equipment Violations	1	1	1	c
Gambling - Betting/Wagering	0	0	0	c
Gambling - Operating/Promoting	0	0	0	c
Gambling - Equipment Violations	0	0	0	c
Gambling - Sports Tampering	0	0	0	c
Pornography/Obscene Material	0	0	0	C
Prostitution	0	0	0	C
Prostitution Assisting/Promoting	0	0	0	c
Weapon Law Violations	0	0	0	c
Total Group A Offenses	121	83	46	2



Tullahoma Police Department - 2008

2007 Population Estimate	18,697
Offense Overview	
Offense Total	2,024
Number Cleared	1,180
Percent Cleared	58.30 %
Group A Crimes per 100,000 population	10,825.3
Arrest Overview	
Total Arrests	1,120
Adult Arrests	1,000
Juvenile Arrests	120
Unknown Age	0
Arrests per 100,000 population	5,990.3
Average number offenses/incident	1.08
Demostic Violence	

Domestic Violence Victims		
Offense	Reported	Cleared
Murder	0	0
Aggravated Assault	39	37
Simple Assault	231	217
Intimidation	41	37
Stalking	3	2
Forcible Rape	2	1
Forcible Sodomy	0	0
Sexual Assault W/Object	0	0
Forcible Fondling	0	0
Incest	0	0
Statutory Rape	0	0
Kidnaping/Abduction	0	0
Total	316	294

TIBRS Group B Arrests		
Offense	Adult	Juvenile
Bad Checks	11	0
Curfew/Vagrancy	0	0
Disorderly Conduct	26	3
DUI	101	8
Drunkenness	77	0
Family-Non Violent	5	0
Liquor Law Violations	45	6
Peeping Tom	0	0
Runaway	0	0
Trespass	22	0
All Other Offenses	86	9
Total Group B	373	26

	Offenses		Arrests	
TIBRS Group A Offenses	Reported	Cleared	Adult	Juvenile
Crimes Against Persons				
Murder	0	0	0	0
Negligent Manslaughter	0	0	0	0
Kidnaping/Abduction	1	1	1	0
Forcible Rape	5	3	1	0
Forcible Sodomy	0	0	0	0
Sexual Assault W/Object	0	0	0	0
Forcible Fondling	3	2	1	0
Incest	0	0	0	0
Statutory Rape	1	1	1	0
Aggravated Assault	87	69	36	3
Simple Assault	381	342	151	13
Intimidation	139	109	24	4
Stalking	4	3	1	0
Crimes Against Property				
Arson	0	0	0	0
Bribery	0	0	0	0
Burglary	178	28	15	4
Counterfeiting/Forgery	19	12	9	0
Destruction/Damage/Vandalism	252	64	12	10
Embezzlement	6	4	3	0
Extortion/Blackmail	2	1	0	0
Fraud - False Pretenses	36	17	12	0
Fraud - Credit Card/ATM	9	5	5	1
Fraud - Impersonation	7	2	2	0
Fraud - Welfare	0	0	0	0
Fraud - Wire	0	0	0	0
Motor Vehicle Theft	57	24	9	2
Robbery	18	10	6	0
Stolen Property Offenses	1	1	1	0
Theft - Pocket-picking	1	0	0	0
Theft - Purse Snatching	2	2	0	0
Theft - Shoplifting	177	164	154	28
Theft From Building	77	33	14	2
Theft From Coin Machine	2	1	1	0
Theft From Motor Vehicle	109	30	8	0
Theft of Motor Vehicle Parts	90	22	8	0
Theft - All Other Larceny	191	62	23	3
Crimes Against Society				
Drug/Narcotic Violations	102	101	92	20
Drug/Narcotic Equipment Violations	45	45	24	3
Gambling - Betting/Wagering	11	11	8	0
Gambling - Operating/Promoting	0	0	0	0
Gambling - Equipment Violations		0	0	0
Gambling - Sports Tampering		0	0	0
Pornography/Obscene Material		0	0	0
Prostitution		1	1	0
Prostitution Assisting/Promoting	0	0	0	0
Weapon Law Violations	10	10	4	1
Total Group A Offenses	2,024	1,180	627	94
rotal Oroup A Onchoco	2,024	1,100	021	"



Tusculum Police Department - 2008

2007 Population Estimate	2,262
Offense Overview	
Offense Total	71
Number Cleared	29
Percent Cleared	40.85 %
Group A Crimes per 100,000 population	3,138.8
Arrest Overview	
Total Arrests	74
Adult Arrests	69
Juvenile Arrests	5
Unknown Age	0
Arrests per 100,000 population	3,271.4
Average number offenses/incident	1.03

Domestic Violence Victims		
Offense	Reported	Cleared
Murder	0	0
Aggravated Assault	1	0
Simple Assault	3	2
Intimidation	1	0
Stalking	0	0
Forcible Rape	0	0
Forcible Sodomy	0	0
Sexual Assault W/Object	0	0
Forcible Fondling	0	0
Incest	0	0
Statutory Rape	0	0
Kidnaping/Abduction	0	0
Total	5	2

TIBRS Group B Arrests		
Offense	Adult	Juvenile
Bad Checks	0	0
Curfew/Vagrancy	0	0
Disorderly Conduct	2	0
DUI	25	0
Drunkenness	9	0
Family-Non Violent	0	0
Liquor Law Violations	2	0
Peeping Tom	0	0
Runaway	0	1
Trespass	1	0
All Other Offenses	6	0
Total Group B	45	1

	Offenses		Arrests	
TIBRS Group A Offenses	Reported	Cleared	Adult	Juvenile
Crimes Against Persons				
Murder	0	0	0	(
Negligent Manslaughter	0	0	0	(
Kidnaping/Abduction	0	0	0	(
Forcible Rape	0	0	0	(
Forcible Sodomy	0	0	0	(
Sexual Assault W/Object	0	0	0	
Forcible Fondling	0	0	0	
Incest	0	0	0	
Statutory Rape	0	0	0	
Aggravated Assault	2	0	0	
Simple Assault	7	4	3	
Intimidation	2	0	0	
Stalking	0	0	0	
Crimes Against Property		0	O	
Arson	0	0	0	
Bribery		0		
•	0	_	0	
Burglary	7	2	2	
Counterfeiting/Forgery	0	0	0	
Destruction/Damage/Vandalism	7	1	1	
Embezzlement	0	0	0	
Extortion/Blackmail	0	0	0	
Fraud - False Pretenses	0	0	0	
Fraud - Credit Card/ATM	0	0	0	
Fraud - Impersonation	0	0	0	
Fraud - Welfare	0	0	0	
Fraud - Wire	0	0	0	
Motor Vehicle Theft	0	0	0	
Robbery	2	0	0	
Stolen Property Offenses	0	0	0	
Theft - Pocket-picking	0	0	0	
Theft - Purse Snatching	0	0	0	
Theft - Shoplifting	0	0	0	
Theft From Building	18	1	1	
Theft From Coin Machine	0	0	0	
Theft From Motor Vehicle	3	0	0	
Theft of Motor Vehicle Parts	0	0	0	
Theft - All Other Larceny	2	0	0	
Crimes Against Society				
Drug/Narcotic Violations	16	16	13	
Drug/Narcotic Equipment Violations	4	4	4	
Gambling - Betting/Wagering	0	0	0	
Gambling - Operating/Promoting	0	0	0	
Gambling - Equipment Violations	0	0	0	
Gambling - Sports Tampering	0	0	0	
Pornography/Obscene Material	0	0	0	
Prostitution	0	0	0	
Prostitution Assisting/Promoting	0	0	0	
Weapon Law Violations		1	0	
Total Group A Offenses	71	29	24	



Union City Police Department - 2008

2007 Population Estimate	10,643
Offense Overview	
Offense Total	1,471
Number Cleared	804
Percent Cleared	54.66 %
Group A Crimes per 100,000 population	13,821.3
Arrest Overview	
Total Arrests	1,046
Adult Arrests	938
Juvenile Arrests	108
Unknown Age	0
Arrests per 100,000 population	9,828.1
Average number offenses/incident	1.10

Domestic Violence Victims		
Offense	Reported	Cleared
Murder	0	0
Aggravated Assault	23	22
Simple Assault	99	95
Intimidation	13	13
Stalking	1	1
Forcible Rape	6	5
Forcible Sodomy	1	1
Sexual Assault W/Object	0	0
Forcible Fondling	0	0
Incest	0	0
Statutory Rape	1	1
Kidnaping/Abduction	0	0
Total	144	138

TIBRS Group B Arrests		
Offense	Adult	Juvenile
Bad Checks	1	0
Curfew/Vagrancy	0	7
Disorderly Conduct	12	9
DUI	55	0
Drunkenness	179	1
Family-Non Violent	0	0
Liquor Law Violations	65	6
Peeping Tom	0	0
Runaway	0	9
Trespass	42	0
All Other Offenses	142	12
Total Group B	496	44

	Offenses		Arrests	
TIBRS Group A Offenses	Reported	Cleared	Adult	Juvenile
Crimes Against Persons				
Murder	0	0	0	0
Negligent Manslaughter	0	0	0	0
Kidnaping/Abduction	1	0	0	0
Forcible Rape	8	7	5	0
Forcible Sodomy	2	2	1	0
Sexual Assault W/Object	0	0	0	0
Forcible Fondling	5	5	1	0
Incest	0	0	0	0
Statutory Rape	1	1	1	0
Aggravated Assault	66	53	27	7
Simple Assault	184	165	88	11
Intimidation	60	57	9	0
Stalking	2	2	1	0
Crimes Against Property				
Arson	0	0	0	0
Bribery	0	0	0	0
Burglary	107	27	21	1
Counterfeiting/Forgery	76	45	39	0
Destruction/Damage/Vandalism	145	31	6	4
Embezzlement	17	13	8	1
Extortion/Blackmail	0	0	0	0
Fraud - False Pretenses	86	56	17	0
Fraud - Credit Card/ATM	16	11	4	1
Fraud - Impersonation	6	6	5	1
Fraud - Welfare	0	0	0	0
Fraud - Wire	2	0	0	0
Motor Vehicle Theft	12	7	3	0
Robbery	10	2	2	0
Stolen Property Offenses	2	2	1	0
Theft - Pocket-picking	0	0	0	0
Theft - Purse Snatching	0	0	0	0
Theft - Shoplifting	98	86	64	28
Theft From Building	76	38	13	1
Theft From Coin Machine	5	0	0	0
Theft From Motor Vehicle	43	6	3	0
Theft of Motor Vehicle Parts	59	7	1	0
Theft - All Other Larceny	224	27	12	0
Crimes Against Society				
Drug/Narcotic Violations	94	87	82	7
Drug/Narcotic Equipment Violations	49	47	18	1
Gambling - Betting/Wagering	0	0	0	0
Gambling - Operating/Promoting	0	0	0	0
Gambling - Equipment Violations	0	0	0	0
Gambling - Sports Tampering		0	0	0
Pornography/Obscene Material	2	2	1	0
Prostitution	0	0	0	0
Prostitution Assisting/Promoting		0	0	0
Weapon Law Violations	13	12	9	1
Total Group A Offenses	1,471	804	442	64
Total Oroup A Orichaea	',='	004	772	V-F



Vonore City Police Department - 2008

2007 Population Estimate	1,474
Offense Overview	
Offense Total	272
Number Cleared	84
Percent Cleared	30.88 %
Group A Crimes per 100,000 population	18,453.2
Arrest Overview	
Total Arrests	113
Adult Arrests	110
Juvenile Arrests	3
Unknown Age	0
Arrests per 100,000 population	7,666.2
Average number offenses/incident	1.13

Domestic Violence Victims		
Offense	Reported	Cleared
Murder	0	0
Aggravated Assault	12	6
Simple Assault	17	9
Intimidation	16	0
Stalking	0	0
Forcible Rape	0	0
Forcible Sodomy	0	0
Sexual Assault W/Object	0	0
Forcible Fondling	0	0
Incest	0	0
Statutory Rape	0	0
Kidnaping/Abduction	0	0
Total	45	15

TIBRS Group B Arrests		
Offense	Adult	Juvenile
Bad Checks	12	0
Curfew/Vagrancy	0	0
Disorderly Conduct	0	0
DUI	10	0
Drunkenness	6	0
Family-Non Violent	0	0
Liquor Law Violations	1	0
Peeping Tom	0	0
Runaway	0	0
Trespass	0	0
All Other Offenses	2	0
Total Group B	31	0

	Offenses		Arrests	
TIBRS Group A Offenses	Reported	Cleared	Adult	Juvenile
Crimes Against Persons				
Murder	0	0	0	0
Negligent Manslaughter	0	0	0	0
Kidnaping/Abduction	0	0	0	0
Forcible Rape	1	1	0	0
Forcible Sodomy	2	1	2	0
Sexual Assault W/Object	0	0	0	0
Forcible Fondling	2	0	0	0
Incest	0	0	0	0
Statutory Rape	1	1	1	0
Aggravated Assault	13	6	6	0
Simple Assault	23	9	8	0
Intimidation	37	1	0	2
Stalking	0	0	0	0
Crimes Against Property				
Arson	0	0	0	0
Bribery	0	0	0	0
Burglary	18	3	2	0
Counterfeiting/Forgery	7	3	4	0
Destruction/Damage/Vandalism	16	0	0	0
Embezzlement	0	0	0	0
Extortion/Blackmail	0	0	0	0
Fraud - False Pretenses	8	2	0	0
Fraud - Credit Card/ATM	2	0	0	0
Fraud - Impersonation	0	0	0	0
Fraud - Welfare	0	0	0	0
Fraud - Wire	0	0	0	0
Motor Vehicle Theft	3	1	1	0
Robbery	1	1	2	0
Stolen Property Offenses	1	1	3	0
Theft - Pocket-picking	0	0	0	0
Theft - Purse Snatching	0	0	0	0
Theft - Shoplifting	13	7	6	0
Theft From Building	23	2	1	0
Theft From Coin Machine	0	0	0	0
Theft From Motor Vehicle	8	1	0	0
Theft of Motor Vehicle Parts	9	1	3	0
Theft - All Other Larceny	28	2	3	0
Crimes Against Society				
Drug/Narcotic Violations	44	30	35	1
Drug/Narcotic Equipment Violations	9	8	2	0
Gambling - Betting/Wagering	0	0	0	0
Gambling - Operating/Promoting	0	0	0	0
Gambling - Equipment Violations	0	0	0	0
Gambling - Sports Tampering	0	0	0	0
Pornography/Obscene Material	0	0	0	0
Prostitution	0	0	0	0
Prostitution Assisting/Promoting	0	0	0	0
Weapon Law Violations	3	3	0	0
Total Group A Offenses	272	84	79	3



Wartburg Police Department - 2008

2007 Population Estimate	916
Offense Overview	
Offense Total	48
Number Cleared	30
Percent Cleared	62.50 %
Group A Crimes per 100,000 population	5,240.2
Arrest Overview	
Total Arrests	43
Adult Arrests	43
Juvenile Arrests	0
Unknown Age	0
Arrests per 100,000 population	4,694.3
Average number offenses/incident	1.00

Domestic Violence Victims		
Offense	Reported	Cleared
Murder	0	C
Aggravated Assault	1	C
Simple Assault	2	2
Intimidation	0	0
Stalking	0	0
Forcible Rape	0	0
Forcible Sodomy	0	O
Sexual Assault W/Object	0	C
Forcible Fondling	0	C
Incest	0	C
Statutory Rape	0	C
Kidnaping/Abduction	0	C
Total	3	2

TIBRS Group B Arrests		
Offense	Adult	Juvenile
Bad Checks	0	0
Curfew/Vagrancy	0	0
Disorderly Conduct	0	0
DUI	4	0
Drunkenness	1	0
Family-Non Violent	0	0
Liquor Law Violations	1	0
Peeping Tom	0	0
Runaway	0	0
Trespass	0	0
All Other Offenses	10	0
Total Group B	16	0

	Offenses		Arrests	
TIBRS Group A Offenses	Reported	Cleared	Adult	Juvenile
Crimes Against Persons				
Murder	0	0	0	0
Negligent Manslaughter	0	0	0	C
Kidnaping/Abduction	0	0	0	C
Forcible Rape	0	0	0	C
Forcible Sodomy	0	0	0	o
Sexual Assault W/Object	0	0	0	C
Forcible Fondling	0	0	0	c
Incest	0	0	0	c
Statutory Rape	0	0	0	c
Aggravated Assault	2	1	1	c
Simple Assault	7	6	4	c
Intimidation	0	0	0	c
Stalking	0	0	0	O
Crimes Against Property				
Arson	0	0	0	C
Bribery	0	0	0	o
Burglary	3	2	1	l c
Counterfeiting/Forgery	0	0	0	0
Destruction/Damage/Vandalism	8	2	2	0
Embezzlement	0	0	0	0
Extortion/Blackmail	0	0	0	0
Fraud - False Pretenses	3	0	0	0
Fraud - Credit Card/ATM	0	0	0	0
Fraud - Impersonation	0	0	0	0
Fraud - Welfare	0	0	0	C
Fraud - Wire	0	0	0	o c
Motor Vehicle Theft	0	0	0	0
Robbery	0	0	0	0
Stolen Property Offenses	0	0	0	0
Theft - Pocket-picking	0	0	0	C
Theft - Purse Snatching	0	0	0	0
Theft - Shoplifting	2	1	1	
Theft From Building	0	0	0	C
Theft From Coin Machine	1	0	0	0
Theft From Motor Vehicle	0	0	0	
Theft of Motor Vehicle Parts	0	0	0	0
Theft - All Other Larceny	2	0	0	
Crimes Against Society				
Drug/Narcotic Violations	18	16	16	C
Drug/Narcotic Equipment Violations	2	2	2	
Gambling - Betting/Wagering	0	0	0	
Gambling - Operating/Promoting	0	0	0	
Gambling - Equipment Violations	0	0	0	
Gambling - Sports Tampering	0	0	0	
Pornography/Obscene Material	0	0	0	
Prostitution	0	0	0	
Prostitution Assisting/Promoting	0	0	0	
Weapon Law Violations	0	0	0	
Total Group A Offenses	48	30	27	



Wartrace Police Department - 2008

2007 Population Estimate	577
Offense Overview	
Offense Total	3
Number Cleared	0
Percent Cleared	0.00 %
Group A Crimes per 100,000 population	519.9
Arrest Overview	
Total Arrests	0
Adult Arrests	0
Juvenile Arrests	0
Unknown Age	0
Arrests per 100,000 population	0.0
Average number offenses/incident	1.00

Domestic Violence Victims		
Offense	Reported	Cleared
Murder	0	0
Aggravated Assault	0	0
Simple Assault	0	0
Intimidation	0	0
Stalking	0	0
Forcible Rape	0	0
Forcible Sodomy	0	0
Sexual Assault W/Object	0	0
Forcible Fondling	0	0
Incest	0	0
Statutory Rape	0	0
Kidnaping/Abduction	0	0
Total	0	0

TIBRS Group B Arrests		
Offense	Adult	Juvenile
Bad Checks	0	0
Curfew/Vagrancy	0	0
Disorderly Conduct	0	0
DUI	0	0
Drunkenness	0	0
Family-Non Violent	0	0
Liquor Law Violations	0	0
Peeping Tom	0	0
Runaway	0	0
Trespass	0	0
All Other Offenses	0	0
Total Group B	0	0

	Offenses		Arrests	
TIBRS Group A Offenses	Reported	Cleared	Adult	Juvenile
Crimes Against Persons				
Murder	0	0	0	0
Negligent Manslaughter	0	0	0	0
Kidnaping/Abduction	0	0	0	C
Forcible Rape	0	0	0	C
Forcible Sodomy	0	0	0	o
Sexual Assault W/Object	0	0	0	C
Forcible Fondling	o	0	0	c
Incest	0	0	0	c
Statutory Rape	o	0	0	c
Aggravated Assault	0	0	0	c
Simple Assault	0	0	0	c
Intimidation	o	0	0	c
Stalking	0	0	0	o c
Crimes Against Property				
Arson	0	0	0	C
Bribery	0	0	0	0
Burglary	2	0	0	0
Counterfeiting/Forgery	0	0	0	
Destruction/Damage/Vandalism		0	0	
Embezzlement		0	0	
Extortion/Blackmail		0	0	
Fraud - False Pretenses		0	0	
Fraud - Credit Card/ATM		0	0	
Fraud - Impersonation		0	0	
Fraud - Welfare		0	0	
Fraud - Wire		0	0	
Motor Vehicle Theft		0	0	
Robbery		0	0	
Stolen Property Offenses	0	0	0	
Theft - Pocket-picking		0	0	
Theft - Purse Snatching		0	0	
Theft - Shoplifting		0	0	
Theft From Building	0	0	0	
Theft From Coin Machine		0	0	
Theft From Motor Vehicle		0	0	
Theft of Motor Vehicle Parts	0	0	0	
Theft - All Other Larceny		0	0	
Crimes Against Society	U	U	U	C
Drug/Narcotic Violations	0	0	0	
ľ	0	0	0	
Drug/Narcotic Equipment Violations	0	0	0	
Gambling - Betting/Wagering			0	
Gambling - Operating/Promoting	0	0	0	
Gambling - Equipment Violations	0	0	0	0
Gambling - Sports Tampering	0	0	0	
Pornography/Obscene Material	0	0	0	
Prostitution	0	0	0	
Prostitution Assisting/Promoting	0	0	0	
Weapon Law Violations	0	0	0	C
Total Group A Offenses	3	0	0	C



Watertown Police Department - 2008

2007 Population Estimate	1,405
Offense Overview	
Offense Total	76
Number Cleared	15
Percent Cleared	19.74 %
Group A Crimes per 100,000 population	5,409.3
Arrest Overview	
Total Arrests	101
Adult Arrests	84
Juvenile Arrests	17
Unknown Age	0
Arrests per 100,000 population	7,188.6
Average number offenses/incident	1.07

Domestic Violence Victims		
Offense	Reported	Cleared
Murder	0	0
Aggravated Assault	4	0
Simple Assault	1	1
Intimidation	6	1
Stalking	0	0
Forcible Rape	0	0
Forcible Sodomy	0	0
Sexual Assault W/Object	0	0
Forcible Fondling	0	0
Incest	0	0
Statutory Rape	0	0
Kidnaping/Abduction	0	0
Total	11	2

TIBRS Group B Arrests		
Offense	Adult	Juvenile
Bad Checks	0	0
Curfew/Vagrancy	0	0
Disorderly Conduct	4	4
DUI	7	0
Drunkenness	14	1
Family-Non Violent	0	0
Liquor Law Violations	0	0
Peeping Tom	0	0
Runaway	0	0
Trespass	3	0
All Other Offenses	48	2
Total Group B	76	7

TIBRS Group A Offenses			Arrests	
	Reported	Cleared	Adult	Juvenile
Crimes Against Persons				
Murder	0	0	0	0
Negligent Manslaughter	0	0	0	0
Kidnaping/Abduction	0	0	0	0
Forcible Rape	1	1	1	0
Forcible Sodomy	0	0	0	0
Sexual Assault W/Object	0	0	0	0
Forcible Fondling	1	1	0	0
Incest	0	0	0	0
Statutory Rape	0	0	0	0
Aggravated Assault	6	1	1	0
Simple Assault	3	1	0	1
Intimidation	17	3	1	0
Stalking	0	0	0	0
Crimes Against Property	0	O	O	0
Arson	1	1	0	2
		· ·	0	3
Bribery	0	0	0	0
Burglary	6	3	1	5
Counterfeiting/Forgery	1	0	0	0
Destruction/Damage/Vandalism	11	0	0	0
Embezzlement	0	0	0	0
Extortion/Blackmail	0	0	0	0
Fraud - False Pretenses	2	0	0	0
Fraud - Credit Card/ATM	0	0	0	0
Fraud - Impersonation	0	0	0	0
Fraud - Welfare	0	0	0	0
Fraud - Wire	0	0	0	0
Motor Vehicle Theft	3	0	0	0
Robbery	1	0	0	0
Stolen Property Offenses	0	0	0	0
Theft - Pocket-picking	0	0	0	0
Theft - Purse Snatching	0	0	0	0
Theft - Shoplifting	0	0	0	0
Theft From Building	7	1	1	1
Theft From Coin Machine	0	0	0	0
Theft From Motor Vehicle	6	1	1	0
Theft of Motor Vehicle Parts	1	0	0	0
Theft - All Other Larceny	7	0	0	0
Crimes Against Society				
Drug/Narcotic Violations	2	2	2	0
Drug/Narcotic Equipment Violations	0	0	0	0
Gambling - Betting/Wagering	0	0	0	0
Gambling - Operating/Promoting	0	0	0	0
Gambling - Equipment Violations	0	0	0	0
Gambling - Sports Tampering	0	0	0	0
Pornography/Obscene Material	0	0	0	0
Prostitution	0	0	0	0
Prostitution Assisting/Promoting	0	0	0	0
Weapon Law Violations	0	0	0	0
	76	15	8	10



Low data for 10-12/08. Please check www.tncrimeonline.com for updated data.

Waverly Police Department - 2008

2007 Population Estimate	4,157
Offense Overview	
Offense Total	294
Number Cleared	210
Percent Cleared	71.43 %
Group A Crimes per 100,000 population	7,072.4
Arrest Overview	
Total Arrests	298
Adult Arrests	253
Juvenile Arrests	45
Unknown Age	0
Arrests per 100,000 population	7,168.6
Average number offenses/incident	1.16

Domestic Violence Victims		
Offense	Reported	Cleared
Murder	0	0
Aggravated Assault	1	1
Simple Assault	37	37
Intimidation	3	2
Stalking	0	0
Forcible Rape	0	0
Forcible Sodomy	0	0
Sexual Assault W/Object	0	0
Forcible Fondling	0	0
Incest	0	0
Statutory Rape	0	0
Kidnaping/Abduction	0	0
Total	41	40

TIBRS Group B Arrests		
Offense	Adult	Juvenile
Bad Checks	0	0
Curfew/Vagrancy	0	0
Disorderly Conduct	3	4
DUI	22	0
Drunkenness	14	0
Family-Non Violent	0	0
Liquor Law Violations	21	9
Peeping Tom	0	0
Runaway	0	0
Trespass	1	0
All Other Offenses	33	2
Total Group B	94	15

	Offer	nses	Arrests	
TIBRS Group A Offenses	Reported	Cleared	Adult	Juvenile
Crimes Against Persons				
Murder	0	0	0	0
Negligent Manslaughter	0	0	0	0
Kidnaping/Abduction	0	0	0	0
Forcible Rape	0	0	0	0
Forcible Sodomy	0	0	0	0
Sexual Assault W/Object	0	0	0	0
Forcible Fondling	0	0	0	0
Incest	0	0	0	0
Statutory Rape	0	0	0	0
Aggravated Assault	4	4	3	0
Simple Assault	49	49	43	3
Intimidation	3	2	2	0
Stalking	1	1	1	0
Crimes Against Property				
Arson	0	0	0	0
Bribery	0	0	0	0
Burglary	13	3	0	2
Counterfeiting/Forgery	8	4	5	0
Destruction/Damage/Vandalism	37	8	5	4
Embezzlement	1	1	0	0
Extortion/Blackmail	0	0	0	0
Fraud - False Pretenses	2	1	0	0
Fraud - Credit Card/ATM	2	1	0	0
Fraud - Impersonation	_ 1	1	0	0
Fraud - Welfare	0	0	0	0
Fraud - Wire	0	0	0	0
Motor Vehicle Theft	7	3	4	0
Robbery	0	0	0	0
Stolen Property Offenses	0	0	0	0
Theft - Pocket-picking	0	0	0	0
Theft - Purse Snatching	1	0	0	0
Theft - Shoplifting	29	27	25	2
Theft From Building	7	1	1	0
Theft From Coin Machine	4	3	0	3
Theft From Motor Vehicle	8	0	0	0
Theft of Motor Vehicle Parts	6	0	0	0
Theft - All Other Larceny	14	4	2	1
Crimes Against Society				
Drug/Narcotic Violations	52	52	48	11
Drug/Narcotic Equipment Violations	37	37	16	2
Gambling - Betting/Wagering	0	0	0	0
Gambling - Operating/Promoting	0	0	0	0
Gambling - Equipment Violations	0	0	0	0
Gambling - Sports Tampering	0	0	0	0
Pornography/Obscene Material	0	0	0	0
Prostitution	0	0	0	0
Prostitution Assisting/Promoting	0	0	0	0
Weapon Law Violations	8	8	4	2
Total Group A Offenses	294	210	159	30
- Tollonoso		2.0		



Waynesboro Police Department - 2008

2007 Population Estimate	2,126
Offense Overview	
Offense Total	158
Number Cleared	118
Percent Cleared	74.68 %
Group A Crimes per 100,000 population	7,431.8
Arrest Overview	
Total Arrests	184
Adult Arrests	156
Juvenile Arrests	28
Unknown Age	0
Arrests per 100,000 population	8,654.8
Average number offenses/incident	1.19

Domestic Violence Victims		
Offense	Reported	Cleared
Murder	0	0
Aggravated Assault	5	5
Simple Assault	22	22
Intimidation	2	2
Stalking	0	0
Forcible Rape	0	0
Forcible Sodomy	0	0
Sexual Assault W/Object	0	0
Forcible Fondling	0	0
Incest	0	0
Statutory Rape	0	0
Kidnaping/Abduction	0	0
Total	29	29

TIBRS Group B Arrests		
Offense	Adult	Juvenile
Bad Checks	1	0
Curfew/Vagrancy	0	3
Disorderly Conduct	12	0
DUI	14	0
Drunkenness	12	0
Family-Non Violent	1	0
Liquor Law Violations	14	5
Peeping Tom	0	0
Runaway	0	3
Trespass	2	0
All Other Offenses	12	1
Total Group B	68	12

	Offenses			Arrests	
TIBRS Group A Offenses	Reported	Cleared	Adult	Juvenile	
Crimes Against Persons					
Murder	0	0	0	0	
Negligent Manslaughter	0	0	0	0	
Kidnaping/Abduction	0	0	0	0	
Forcible Rape	0	0	0	0	
Forcible Sodomy	0	0	0	0	
Sexual Assault W/Object	1	1	0	1	
Forcible Fondling	1	1	1	0	
Incest	0	0	0	0	
Statutory Rape	0	0	0	0	
Aggravated Assault	10	9	7	0	
Simple Assault	31	31	23	3	
Intimidation	5	5	4	0	
Stalking	0	0	0	0	
Crimes Against Property	O O	0	O	0	
Arson	0	0	0	0	
		_	0	0 0	
Bribery	0	0	0		
Burglary	7	2	1	0	
Counterfeiting/Forgery	5	3	2	0	
Destruction/Damage/Vandalism	27	12	4	3	
Embezzlement	0	0	0	0	
Extortion/Blackmail	0	0	0	0	
Fraud - False Pretenses	5	3	0	0	
Fraud - Credit Card/ATM	1	1	2	0	
Fraud - Impersonation	1	1	0	0	
Fraud - Welfare	0	0	0	0	
Fraud - Wire	1	0	0	0	
Motor Vehicle Theft	5	4	4	2	
Robbery	0	0	0	0	
Stolen Property Offenses	0	0	0	0	
Theft - Pocket-picking	0	0	0	0	
Theft - Purse Snatching	0	0	0	0	
Theft - Shoplifting	6	6	6	0	
Theft From Building	7	5	3	2	
Theft From Coin Machine	0	0	0	0	
Theft From Motor Vehicle	6	2	2	0	
Theft of Motor Vehicle Parts	3	1	1	0	
Theft - All Other Larceny	4	1	1	0	
Crimes Against Society					
Drug/Narcotic Violations	22	21	24	4	
Drug/Narcotic Equipment Violations	5	4	0	0	
Gambling - Betting/Wagering	0	0	0	0	
Gambling - Operating/Promoting	0	0	0	0	
Gambling - Equipment Violations	0	0	0	0	
Gambling - Sports Tampering	0	0	0	0	
Pornography/Obscene Material	0	0	0	0	
Prostitution	0	0	0	0	
Prostitution Assisting/Promoting	0	0	0	0	
Weapon Law Violations	5	5	3	1	
Total Group A Offenses	158	118		16	



Westmoreland Police Department - 2008

2007 Population Estimate	2,179
Offense Overview	
Offense Total	190
Number Cleared	109
Percent Cleared	57.37 %
Group A Crimes per 100,000 population	8,719.6
Arrest Overview	
Total Arrests	167
Adult Arrests	157
Juvenile Arrests	10
Unknown Age	0
Arrests per 100,000 population	7,664.1
Average number offenses/incident	1.07

Domestic Violence Victims		
Offense	Reported	Cleared
Murder	0	0
Aggravated Assault	4	3
Simple Assault	11	8
Intimidation	4	3
Stalking	0	0
Forcible Rape	0	0
Forcible Sodomy	0	0
Sexual Assault W/Object	0	0
Forcible Fondling	0	0
Incest	0	0
Statutory Rape	0	0
Kidnaping/Abduction	0	0
Total	19	14

TIBRS Group B Arrests		
Offense	Adult	Juvenile
Bad Checks	0	0
Curfew/Vagrancy	0	1
Disorderly Conduct	2	1
DUI	27	0
Drunkenness	13	0
Family-Non Violent	0	0
Liquor Law Violations	17	2
Peeping Tom	0	0
Runaway	0	0
Trespass	0	0
All Other Offenses	16	0
Total Group B	75	4

	Offenses		Arrests	
TIBRS Group A Offenses	Reported	Cleared	Adult	Juvenile
Crimes Against Persons				
Murder	0	0	0	0
Negligent Manslaughter	0	0	0	0
Kidnaping/Abduction	0	0	0	0
Forcible Rape	0	0	0	0
Forcible Sodomy	1	0	0	0
Sexual Assault W/Object	0	0	0	0
Forcible Fondling	0	0	0	0
Incest	0	0	0	0
Statutory Rape	6	5	5	0
Aggravated Assault	13	10	8	1
Simple Assault	17	11	11	0
Intimidation	7	3	3	0
Stalking	3	1	1	0
Crimes Against Property	o o	'		Ü
Arson	1	1	0	1
		-		·
Bribery	0	0	0	0
Burglary	16	•	1	0
Counterfeiting/Forgery	22	19	3	0
Destruction/Damage/Vandalism	11	0	0	0
Embezzlement	0	0	0	0
Extortion/Blackmail	0	0	0	0
Fraud - False Pretenses	4	0	0	0
Fraud - Credit Card/ATM	3	0	0	0
Fraud - Impersonation	3	3	2	0
Fraud - Welfare	0	0	0	0
Fraud - Wire	0	0	0	0
Motor Vehicle Theft	1	0	0	0
Robbery	0	0	0	0
Stolen Property Offenses	0	0	0	0
Theft - Pocket-picking	0	0	0	0
Theft - Purse Snatching	0	0	0	0
Theft - Shoplifting	6	3	4	0
Theft From Building	3	1	2	0
Theft From Coin Machine	0	0	0	0
Theft From Motor Vehicle	5	1	1	0
Theft of Motor Vehicle Parts	6	0	0	0
Theft - All Other Larceny	5	1	2	0
Crimes Against Society				
Drug/Narcotic Violations	37	32	30	2
Drug/Narcotic Equipment Violations	20	17	9	2
Gambling - Betting/Wagering	0	0	0	0
Gambling - Operating/Promoting	0	0	0	0
Gambling - Equipment Violations	0	0	0	0
Gambling - Sports Tampering	0	0	0	0
Pornography/Obscene Material	0	0	0	0
Prostitution	0	0	0	0
Prostitution Assisting/Promoting	0	0	0	0
Weapon Law Violations	0	0	0	0
Total Group A Offenses	190	109	82	6



White Bluff Police Department - 2008

2007 Population Estimate	2,483
Offense Overview	
Offense Total	83
Number Cleared	26
Percent Cleared	31.33 %
Group A Crimes per 100,000 population	3,342.7
Arrest Overview	
Total Arrests	29
Adult Arrests	27
Juvenile Arrests	2
Unknown Age	0
Arrests per 100,000 population	1,167.9
Average number offenses/incident	1.01

Domestic Violence Victims		
Offense	Reported	Cleared
Murder	0	0
Aggravated Assault	1	1
Simple Assault	8	7
Intimidation	0	0
Stalking	1	0
Forcible Rape	0	0
Forcible Sodomy	0	0
Sexual Assault W/Object	0	0
Forcible Fondling	0	0
Incest	0	0
Statutory Rape	2	1
Kidnaping/Abduction	0	0
Total	12	9

TIBRS Group B Arrests		
Offense	Adult	Juvenile
Bad Checks	0	0
Curfew/Vagrancy	0	0
Disorderly Conduct	0	1
DUI	1	0
Drunkenness	0	0
Family-Non Violent	1	0
Liquor Law Violations	0	0
Peeping Tom	0	0
Runaway	0	0
Trespass	0	0
All Other Offenses	6	1
Total Group B	8	2

	Offenses		Arrests	
TIBRS Group A Offenses	Reported	Cleared	Adult	Juvenile
Crimes Against Persons				
Murder	0	0	0	0
Negligent Manslaughter	0	0	0	0
Kidnaping/Abduction	0	0	0	0
Forcible Rape	1	0	0	0
Forcible Sodomy	0	0	0	0
Sexual Assault W/Object	0	0	0	0
Forcible Fondling	0	0	0	0
Incest	0	0	0	0
Statutory Rape	2	1	1	0
Aggravated Assault	1	1	2	0
Simple Assault	9	8	7	0
Intimidation	4	2	1	0
Stalking	1	0	0	0
Crimes Against Property				
Arson	0	0	0	0
Bribery	0	0	0	0
Burglary	13	3	1	0
Counterfeiting/Forgery	1	0	0	0
Destruction/Damage/Vandalism	14	3	3	0
Embezzlement	0	0	0	0
Extortion/Blackmail	0	0	0	0
Fraud - False Pretenses	4	0	0	0
Fraud - Credit Card/ATM	2	0	0	0
Fraud - Impersonation	_ 1	0	0	0
Fraud - Welfare	0	0	0	0
Fraud - Wire	0	0	0	0
Motor Vehicle Theft	4	1	0	0
Robbery	0	0	0	0
Stolen Property Offenses		1	0	0
Theft - Pocket-picking	0	0	0	0
Theft - Purse Snatching		0	0	0
Theft - Shoplifting	2	1	1	0
Theft From Building	2	1	0	0
Theft From Coin Machine		0	0	0
Theft From Motor Vehicle	4	0	0	0
Theft of Motor Vehicle Parts		0	0	0
Theft - All Other Larceny	15	4	3	0
Crimes Against Society	.0			
Drug/Narcotic Violations	0	0	0	0
Drug/Narcotic Equipment Violations	0	0	0	0
Gambling - Betting/Wagering	0	0	0	0
Gambling - Operating/Promoting	0	0	0	0
Gambling - Operating/Promoting Gambling - Equipment Violations	0	0	0	0
Gambling - Sports Tampering	0	0	0	0
Pornography/Obscene Material	0	0	0	0
Prostitution	0	0	0	0
		_		
Prostitution Assisting/Promoting Weapon Law Violations	0	0	0	0
		26	0	0
Total Group A Offenses	83	26	19	۱ ۷



White House Police Department - 2008

2007 Population Estimate	9,657
Offense Overview	
Offense Total	691
Number Cleared	250
Percent Cleared	36.18 %
Group A Crimes per 100,000 population	7,155.4
Arrest Overview	
Total Arrests	353
Adult Arrests	289
Juvenile Arrests	64
Unknown Age	0
Arrests per 100,000 population	3,655.4
Average number offenses/incident	1.35

Domestic Violence Victims		
Offense	Reported	Cleared
Murder	1	1
Aggravated Assault	6	3
Simple Assault	51	27
Intimidation	17	4
Stalking	0	0
Forcible Rape	1	0
Forcible Sodomy	1	0
Sexual Assault W/Object	0	0
Forcible Fondling	0	0
Incest	0	0
Statutory Rape	0	0
Kidnaping/Abduction	0	0
Total	77	35

TIBRS Group B Arrests		
Offense	Adult	Juvenile
Bad Checks	0	0
Curfew/Vagrancy	0	0
Disorderly Conduct	4	3
DUI	61	0
Drunkenness	17	0
Family-Non Violent	1	0
Liquor Law Violations	26	11
Peeping Tom	0	0
Runaway	0	8
Trespass	2	1
All Other Offenses	9	16
Total Group B	120	39

	Offenses		Arrests	
TIBRS Group A Offenses	Reported	Cleared	Adult	Juvenile
Crimes Against Persons				
Murder	1	1	0	0
Negligent Manslaughter	0	0	0	0
Kidnaping/Abduction	0	0	0	0
Forcible Rape	3	0	0	0
Forcible Sodomy	1	0	0	0
Sexual Assault W/Object	0	0	0	0
Forcible Fondling	1	0	0	0
Incest	0	0	0	0
Statutory Rape	1	1	1	0
Aggravated Assault	22	9	6	0
Simple Assault	74	30	27	1
Intimidation	50	8	4	0
Stalking	5	0	0	0
Crimes Against Property				
Arson	0	0	0	0
Bribery	0	0	0	0
Burglary	30	3	1	4
Counterfeiting/Forgery	9	1	0	0
Destruction/Damage/Vandalism	83	7	1	3
Embezzlement	4	2	2	0
Extortion/Blackmail	0	0	0	0
Fraud - False Pretenses	21	2	1	0
Fraud - Credit Card/ATM	22	1	0	0
Fraud - Impersonation	29	2	2	0
Fraud - Welfare	0	0	0	0
Fraud - Wire	4	0	0	0
Motor Vehicle Theft	5	2	1	0
Robbery	0	0	0	0
Stolen Property Offenses	1	1	1	0
Theft - Pocket-picking	1	0	0	0
Theft - Purse Snatching	0	0	0	0
Theft - Shoplifting	31	18	17	5
Theft From Building	44	9	10	0
Theft From Coin Machine	3	0	0	0
Theft From Motor Vehicle	17	1	1	0
Theft of Motor Vehicle Parts	11	0	0	0
Theft - All Other Larceny	27	1	1	0
Crimes Against Society				
Drug/Narcotic Violations	99	78	80	11
Drug/Narcotic Equipment Violations	88	69	13	1
Gambling - Betting/Wagering	0	0	0	0
Gambling - Detaing/Wagering Gambling - Operating/Promoting	0	0	0	0
Gambling - Equipment Violations	0	0	0	0
Gambling - Sports Tampering	0	0	0	0
Pornography/Obscene Material	1	1	0	0
Prostitution	0	0	0	0
Prostitution Assisting/Promoting	0	0	0	0
Weapon Law Violations	3	3	0	0
Total Group A Offenses	691	250	169	25
Total Group A Offenses	091	250	109	23



White Pine Police Department - 2008

2007 Population Estimate	2,090
Offense Overview	
Offense Total	300
Number Cleared	103
Percent Cleared	34.33 %
Group A Crimes per 100,000 population	14,354.1
Arrest Overview	
Total Arrests	127
Adult Arrests	106
Juvenile Arrests	21
Unknown Age	0
Arrests per 100,000 population	6,076.6
Average number offenses/incident	1.13

Domestic Violence Victims		
Offense	Reported	Cleared
Murder	0	0
Aggravated Assault	3	3
Simple Assault	18	7
Intimidation	3	0
Stalking	0	0
Forcible Rape	0	0
Forcible Sodomy	0	0
Sexual Assault W/Object	0	0
Forcible Fondling	0	0
Incest	0	0
Statutory Rape	0	0
Kidnaping/Abduction	0	0
Total	24	10

TIBRS Group B Arrests		
Offense	Adult	Juvenile
Bad Checks	0	0
Curfew/Vagrancy	0	0
Disorderly Conduct	4	0
DUI	6	0
Drunkenness	14	2
Family-Non Violent	2	0
Liquor Law Violations	0	0
Peeping Tom	0	0
Runaway	0	0
Trespass	0	0
All Other Offenses	2	0
Total Group B	28	2

	Offenses		Arrests	
TIBRS Group A Offenses	Reported	Cleared	Adult	Juvenile
Crimes Against Persons				
Murder	0	0	0	0
Negligent Manslaughter	0	0	0	0
Kidnaping/Abduction	0	0	0	0
Forcible Rape	2	1	1	0
Forcible Sodomy	0	0	0	0
Sexual Assault W/Object	0	0	0	0
Forcible Fondling	1	0	0	0
Incest	0	0	0	0
Statutory Rape	0	0	0	0
Aggravated Assault	14	8	4	1
Simple Assault	33	7	9	0
Intimidation	10	0	0	0
Stalking	1	0	0	0
Crimes Against Property	'	O	Ü	O O
Arson	2	1	1	0
	0			
Bribery		0	0	0
Burglary	14	7	6	6
Counterfeiting/Forgery	26	7	5	0
Destruction/Damage/Vandalism	23	7	1	6
Embezzlement	3	1	0	0
Extortion/Blackmail	0	0	0	0
Fraud - False Pretenses	18	5	4	0
Fraud - Credit Card/ATM	7	4	4	0
Fraud - Impersonation	2	2	2	0
Fraud - Welfare	0	0	0	0
Fraud - Wire	1	0	0	0
Motor Vehicle Theft	14	3	1	4
Robbery	1	1	1	0
Stolen Property Offenses	0	0	0	0
Theft - Pocket-picking	0	0	0	0
Theft - Purse Snatching	0	0	0	0
Theft - Shoplifting	22	14	12	1
Theft From Building	30	5	4	0
Theft From Coin Machine	1	0	0	0
Theft From Motor Vehicle	10	1	1	0
Theft of Motor Vehicle Parts	1	0	0	0
Theft - All Other Larceny	36	2	5	0
Crimes Against Society				
Drug/Narcotic Violations	13	13	13	0
Drug/Narcotic Equipment Violations	11	11	3	0
Gambling - Betting/Wagering	0	0	0	0
Gambling - Operating/Promoting	0	0	0	0
Gambling - Equipment Violations	0	0	0	0
Gambling - Sports Tampering	0	0	0	0
Pornography/Obscene Material	2	1	1	0
Prostitution	0	0	0	0
Prostitution Assisting/Promoting	0	0	0	0
Weapon Law Violations	2	2	0	1
Total Group A Offenses	300	103	78	19



Whiteville Police Department - 2008

2007 Population Estimate	4,468
Offense Overview	
Offense Total	175
Number Cleared	78
Percent Cleared	44.57 %
Group A Crimes per 100,000 population	3,916.7
Arrest Overview	
Total Arrests	98
Adult Arrests	84
Juvenile Arrests	14
Unknown Age	0
Arrests per 100,000 population	2,193.4
Average number offenses/incident	1.04

Domestic Violence Victims		
Offense	Reported	Cleared
Murder	0	0
Aggravated Assault	2	2
Simple Assault	4	4
Intimidation	0	0
Stalking	0	0
Forcible Rape	0	0
Forcible Sodomy	0	0
Sexual Assault W/Object	0	0
Forcible Fondling	0	0
Incest	0	0
Statutory Rape	0	0
Kidnaping/Abduction	0	0
Total	6	6

TIBRS Group B Arrests		
Offense	Adult	Juvenile
Bad Checks	0	0
Curfew/Vagrancy	0	0
Disorderly Conduct	1	1
DUI	11	0
Drunkenness	1	0
Family-Non Violent	0	0
Liquor Law Violations	3	0
Peeping Tom	0	0
Runaway	0	0
Trespass	2	0
All Other Offenses	4	0
Total Group B	22	1

	Offenses		Arrests	
TIBRS Group A Offenses	Reported	Cleared	Adult	Juvenile
Crimes Against Persons				
Murder	0	0	0	0
Negligent Manslaughter	0	0	0	0
Kidnaping/Abduction	0	0	0	0
Forcible Rape	0	0	0	0
Forcible Sodomy	0	0	0	0
Sexual Assault W/Object	0	0	0	0
Forcible Fondling	0	0	0	0
Incest	0	0	0	0
Statutory Rape	0	0	0	0
Aggravated Assault	3	2	2	0
Simple Assault	16	14	9	5
Intimidation	3	1	0	0
Stalking	0	0	0	0
Crimes Against Property				
Arson	0	0	0	0
Bribery	0	0	0	0
Burglary	16	2	2	0
Counterfeiting/Forgery	4	4	6	0
Destruction/Damage/Vandalism	19	2	0	1
Embezzlement	3	3	1	0
Extortion/Blackmail	0	0	0	0
Fraud - False Pretenses	2	1	1	0
Fraud - Credit Card/ATM	1	1	0	0
Fraud - Impersonation	6	2	1	0
Fraud - Welfare	0	0	0	0
Fraud - Wire	0	0	0	0
Motor Vehicle Theft	8	1	1	0
Robbery	1	0	0	0
Stolen Property Offenses	0	0	0	0
Theft - Pocket-picking	0	0	0	0
Theft - Purse Snatching	0	0	0	0
Theft - Shoplifting	5	3	1	2
Theft From Building	7	1	1	0
Theft From Coin Machine	6	0	0	0
Theft From Motor Vehicle	11	0	0	0
Theft of Motor Vehicle Parts	3	1	1	0
Theft - All Other Larceny	24	4	2	0
Crimes Against Society				
Drug/Narcotic Violations	34	33	34	5
Drug/Narcotic Equipment Violations	3	3	0	0
Gambling - Betting/Wagering	0	0	0	0
Gambling - Operating/Promoting	0	0	0	0
Gambling - Equipment Violations		0	0	0
Gambling - Sports Tampering		0	0	0
Pornography/Obscene Material	0	0	0	0
Prostitution	0	0	0	0
Prostitution Assisting/Promoting	0	0	0	
Weapon Law Violations	0	0	0	0
Total Group A Offenses	175	78	62	13
rotal Oroup A Onchoco	1, 3	, 0	52	'3



Whitwell Police Department - 2008

2007 Population Estimate	1,602
Offense Overview	
Offense Total	228
Number Cleared	118
Percent Cleared	51.75 %
Group A Crimes per 100,000 population	14,232.2
Arrest Overview	
Total Arrests	159
Adult Arrests	147
Juvenile Arrests	12
Unknown Age	0
Arrests per 100,000 population	9,925.1
Average number offenses/incident	1.17

Domestic Violence Victims		
Offense	Reported	Cleared
Murder	1	1
Aggravated Assault	3	2
Simple Assault	18	16
Intimidation	2	0
Stalking	0	0
Forcible Rape	0	0
Forcible Sodomy	0	0
Sexual Assault W/Object	0	0
Forcible Fondling	0	0
Incest	0	0
Statutory Rape	0	0
Kidnaping/Abduction	0	0
Total	24	19

TIBRS Group B Arrests		
Offense	Adult	Juvenile
Bad Checks	11	0
Curfew/Vagrancy	0	0
Disorderly Conduct	18	3
DUI	19	0
Drunkenness	20	1
Family-Non Violent	0	1
Liquor Law Violations	7	1
Peeping Tom	0	0
Runaway	0	0
Trespass	1	0
All Other Offenses	22	1
Total Group B	98	7

TIBRS Group A Offenses	Donostod			Arrests	
	Reported	Cleared	Adult	Juvenile	
Crimes Against Persons					
Murder	1	1	0	0	
Negligent Manslaughter	0	0	0	0	
Kidnaping/Abduction	0	0	0	0	
Forcible Rape	0	0	0	0	
Forcible Sodomy	0	0	0	0	
Sexual Assault W/Object	0	0	0	0	
Forcible Fondling	0	0	0	0	
Incest	0	0	0	0	
Statutory Rape	0	0	0	0	
Aggravated Assault	4	3	2	0	
Simple Assault	34	26	13	1	
Intimidation	13	2	2	0	
Stalking	0	0	0	0	
Crimes Against Property					
Arson	3	0	0	0	
Bribery	0	0	0	0	
Burglary	20	3	2	0	
Counterfeiting/Forgery	5	5	2	0	
Destruction/Damage/Vandalism	34	8	3	1	
Embezzlement	1	1	0	0	
Extortion/Blackmail	0	0	0	0	
Fraud - False Pretenses	6	4	0	0	
Fraud - Credit Card/ATM	3	1	0	0	
Fraud - Impersonation	0	0	0	0	
Fraud - Welfare	0	0	0	0	
Fraud - Wire	0	0	0	0	
Motor Vehicle Theft	6	0	0	0	
Robbery	0	0	0	0	
Stolen Property Offenses	0	0	0	0	
Theft - Pocket-picking	0	0	0	0	
Theft - Purse Snatching	0	0	0	0	
Theft - Shoplifting	13	10	7	0	
Theft From Building	6	2	1	0	
Theft From Coin Machine	0	0	0	0	
Theft From Motor Vehicle	9	1	0	0	
Theft of Motor Vehicle Parts	1	1	1	0	
Theft - All Other Larceny	27	8	4	1	
Crimes Against Society					
Drug/Narcotic Violations	28	28	8	2	
Drug/Narcotic Equipment Violations	12	12	4	0	
Gambling - Betting/Wagering	0	0	0	0	
Gambling - Operating/Promoting	0	0	0	0	
Gambling - Equipment Violations	0	0	0	0	
Gambling - Sports Tampering	0	0	0	0	
Pornography/Obscene Material	0	0	0	0	
Prostitution	0	0	0	0	
Prostitution Assisting/Promoting	0	0	0	0	
Weapon Law Violations	2	2	0	0	
Total Group A Offenses	228	118	49	5	



Winchester Police Department - 2008

2007 Population Estimate	7,837
Offense Overview	
Offense Total	1,091
Number Cleared	415
Percent Cleared	38.04 %
Group A Crimes per 100,000 population	13,921.1
Arrest Overview	
Total Arrests	715
Adult Arrests	672
Juvenile Arrests	43
Unknown Age	0
Arrests per 100,000 population	9,123.4
Average number offenses/incident	1.15

Domestic Violence Victims		
Offense	Reported	Cleared
Murder	0	0
Aggravated Assault	24	21
Simple Assault	107	84
Intimidation	22	4
Stalking	5	0
Forcible Rape	0	0
Forcible Sodomy	0	0
Sexual Assault W/Object	0	0
Forcible Fondling	0	0
Incest	0	0
Statutory Rape	0	0
Kidnaping/Abduction	0	0
Total	158	109

TIBRS Group B Arrests		
Offense	Adult	Juvenile
Bad Checks	1	0
Curfew/Vagrancy	1	0
Disorderly Conduct	33	1
DUI	104	1
Drunkenness	122	1
Family-Non Violent	1	0
Liquor Law Violations	36	7
Peeping Tom	0	0
Runaway	0	2
Trespass	14	1
All Other Offenses	58	2
Total Group B	370	15

	Offenses		Arrests	
TIBRS Group A Offenses	Reported	Cleared	Adult	Juvenile
Crimes Against Persons				
Murder	0	0	0	0
Negligent Manslaughter	0	0	0	0
Kidnaping/Abduction	1	1	0	0
Forcible Rape	4	3	2	1
Forcible Sodomy	0	0	0	0
Sexual Assault W/Object	0	0	0	0
Forcible Fondling	8	2	1	0
Incest	0	0	0	0
Statutory Rape	1	1	1	0
Aggravated Assault	59	42	26	2
Simple Assault	196	133	106	5
Intimidation	62	8	5	0
Stalking	12	0	0	0
Crimes Against Property				
Arson	5	1	1	0
Bribery	0	0	0	0
Burglary	93	9	4	1
Counterfeiting/Forgery	24	5	6	0
Destruction/Damage/Vandalism	148	25	10	1
 Embezzlement	10	2	1	0
Extortion/Blackmail	0	0	0	0
Fraud - False Pretenses	30	8	6	0
Fraud - Credit Card/ATM	5	1	3	0
Fraud - Impersonation	12	11	6	0
Fraud - Welfare	0	0	0	0
Fraud - Wire	2	0	0	0
Motor Vehicle Theft	19	3	2	0
Robbery	3	1	0	0
Stolen Property Offenses	3	2	1	1
Theft - Pocket-picking	0	0	0	0
Theft - Purse Snatching	0	0	0	0
Theft - Shoplifting	59	45	37	10
Theft From Building	57	10	3	1
Theft From Coin Machine	6	1	1	0
Theft From Motor Vehicle	78	2	1	0
Theft of Motor Vehicle Parts	21	2	2	0
Theft - All Other Larceny	81	8	3	2
Crimes Against Society				
Drug/Narcotic Violations	63	61	66	2
Drug/Narcotic Equipment Violations	18	18	3	0
Gambling - Betting/Wagering	0	0	0	0
Gambling - Operating/Promoting	0	0	0	0
Gambling - Equipment Violations		0	0	0
Gambling - Sports Tampering		0	0	0
Pornography/Obscene Material		0	0	0
Prostitution		0	0	0
Prostitution Assisting/Promoting		0	0	0
Weapon Law Violations	10	10	5	2
Total Group A Offenses	1,091	415	302	28
Total Group A Offenses	1,091	413	302	l ²⁰



Winfield Police Department - 2008

2007 Population Estimate	990
Offense Overview	
Offense Total	191
Number Cleared	59
Percent Cleared	30.89 %
Group A Crimes per 100,000 population	19,292.9
Arrest Overview	
Total Arrests	82
Adult Arrests	78
Juvenile Arrests	4
Unknown Age	0
Arrests per 100,000 population	8,282.8
Average number offenses/incident	1.23

Domestic Violence Victims		
Offense	Reported	Cleared
Murder	0	0
Aggravated Assault	2	0
Simple Assault	7	5
Intimidation	3	0
Stalking	0	0
Forcible Rape	0	0
Forcible Sodomy	0	0
Sexual Assault W/Object	0	0
Forcible Fondling	0	0
Incest	0	0
Statutory Rape	0	0
Kidnaping/Abduction	1	1
Total	13	6

TIBRS Group B Arrests		
Offense	Adult	Juvenile
Bad Checks	1	0
Curfew/Vagrancy	0	0
Disorderly Conduct	2	0
DUI	5	0
Drunkenness	10	0
Family-Non Violent	0	0
Liquor Law Violations	1	0
Peeping Tom	0	0
Runaway	0	0
Trespass	2	0
All Other Offenses	11	0
Total Group B	32	0

	Offer	nses	Arrests	
TIBRS Group A Offenses	Reported	Cleared	Adult	Juvenile
Crimes Against Persons				
Murder	0	0	0	0
Negligent Manslaughter	0	0	0	0
Kidnaping/Abduction	1	1	0	0
Forcible Rape	1	0	0	0
Forcible Sodomy	0	0	0	0
Sexual Assault W/Object	0	0	0	0
Forcible Fondling	0	0	0	0
Incest	0	0	0	0
Statutory Rape	0	0	0	0
Aggravated Assault	10	3	2	0
Simple Assault	16	8	6	1
Intimidation	18	0	0	0
Stalking	0	0	0	0
Crimes Against Property				
Arson	1	1	1	0
Bribery	0	0	0	0
Burglary	27	2	4	0
Counterfeiting/Forgery	2	2	4	0
Destruction/Damage/Vandalism	36	5	2	1
Embezzlement	0	0	0	0
Extortion/Blackmail	0	0	0	0
Fraud - False Pretenses	5	3	1	0
Fraud - Credit Card/ATM	4	2	3	0
Fraud - Impersonation	1	1	0	0
Fraud - Welfare	0	0	0	0
Fraud - Wire	0	0	0	0
Motor Vehicle Theft	1	0	0	0
Robbery	0	0	0	0
Stolen Property Offenses	0	0	0	0
Theft - Pocket-picking	0	0	0	0
Theft - Purse Snatching	0	0	0	0
Theft - Shoplifting	1	0	0	0
Theft From Building	2	0	0	0
Theft From Coin Machine	0	0	0	0
Theft From Motor Vehicle	11	2	0	0
Theft of Motor Vehicle Parts	4	2	2	0
Theft - All Other Larceny	27	4	6	2
Crimes Against Society				
Drug/Narcotic Violations	13	13	13	0
Drug/Narcotic Equipment Violations	9	9	1	0
Gambling - Betting/Wagering	0	0	0	0
Gambling - Operating/Promoting	0	0	0	0
Gambling - Equipment Violations	0	0	0	0
Gambling - Sports Tampering	0	0	0	0
Pornography/Obscene Material	0	0	0	0
Prostitution	0	0	0	0
Prostitution Assisting/Promoting	0	0	0	0
Weapon Law Violations	1	1	1	0
Total Group A Offenses	191	59	46	4



Woodbury Police Department - 2008

2007 Population Estimate	2,542
Offense Overview	
Offense Total	208
Number Cleared	131
Percent Cleared	62.98 %
Group A Crimes per 100,000 population	8,182.5
Arrest Overview	
Total Arrests	259
Adult Arrests	177
Juvenile Arrests	82
Unknown Age	0
Arrests per 100,000 population	10,188.8
Average number offenses/incident	1.19

Domestic Violence Victims		
Offense	Reported	Cleared
Murder	0	0
Aggravated Assault	0	0
Simple Assault	9	7
Intimidation	0	0
Stalking	0	0
Forcible Rape	1	0
Forcible Sodomy	0	0
Sexual Assault W/Object	0	0
Forcible Fondling	0	0
Incest	0	0
Statutory Rape	0	0
Kidnaping/Abduction	0	0
Total	10	7

TIBRS Group B Arrests		
Offense	Adult	Juvenile
Bad Checks	0	0
Curfew/Vagrancy	0	19
Disorderly Conduct	1	5
DUI	47	4
Drunkenness	12	0
Family-Non Violent	0	0
Liquor Law Violations	14	7
Peeping Tom	0	0
Runaway	0	0
Trespass	3	2
All Other Offenses	5	21
Total Group B	82	58

	Offer	nses	Arre	ests
TIBRS Group A Offenses	Reported	Cleared	Adult	Juvenile
Crimes Against Persons				
Murder	0	0	0	0
Negligent Manslaughter	0	0	0	0
Kidnaping/Abduction	0	0	0	0
Forcible Rape	1	0	0	0
Forcible Sodomy	0	0	0	0
Sexual Assault W/Object	0	0	0	0
Forcible Fondling	0	0	0	0
Incest	0	0	0	0
Statutory Rape	0	0	0	0
Aggravated Assault	2	2	1	1
Simple Assault	19	16	8	6
Intimidation	3	3	4	1
Stalking		0	0	0
Crimes Against Property		G	Ü	Ü
Arson	1	0	0	0
Bribery	0	0	0	
'	14	1	1	
Burglary		-	·	0
Counterfeiting/Forgery	2	2	2	0
Destruction/Damage/Vandalism	32	3	2	2
Embezzlement	1	1	1	0
Extortion/Blackmail	0	0	0	0
Fraud - False Pretenses	0	0	0	0
Fraud - Credit Card/ATM	0	0	0	0
Fraud - Impersonation	0	0	0	0
Fraud - Welfare	0	0	0	0
Fraud - Wire	0	0	0	0
Motor Vehicle Theft	7	1	2	0
Robbery	1	1	1	0
Stolen Property Offenses	1	1	1	0
Theft - Pocket-picking	0	0	0	0
Theft - Purse Snatching	0	0	0	0
Theft - Shoplifting	4	3	2	1
Theft From Building	9	3	0	3
Theft From Coin Machine	0	0	0	0
Theft From Motor Vehicle	5	0	0	0
Theft of Motor Vehicle Parts	6	1	1	0
Theft - All Other Larceny	11	4	5	0
Crimes Against Society				
Drug/Narcotic Violations	55	55	60	7
Drug/Narcotic Equipment Violations	27	27	1	2
Gambling - Betting/Wagering	0	0	0	0
Gambling - Operating/Promoting	0	0	0	0
Gambling - Equipment Violations	0	0	0	0
Gambling - Sports Tampering	0	0	0	0
Pornography/Obscene Material	0	0	0	0
Prostitution	0	0	0	0
Prostitution Assisting/Promoting	0	0	0	0
Weapon Law Violations	7	7	3	1
Total Group A Offenses	208	131	95	24



OTHER POLICE DEPARTMENTS



Chattanooga Housing Authority - 2008

2007 Population Estimate	N/A
Offense Overview	
Offense Total	135
Number Cleared	134
Percent Cleared	99.26 %
Group A Crimes per 100,000 population	N/A
Arrest Overview	
Total Arrests	349
Adult Arrests	341
Juvenile Arrests	8
Unknown Age	0
Arrests per 100,000 population	N/A
Average number offenses/incident	1.18

Domestic Violence Victims		
Offense	Reported	Cleared
Murder	0	0
Aggravated Assault	0	0
Simple Assault	1	1
Intimidation	0	0
Stalking	0	0
Forcible Rape	0	0
Forcible Sodomy	0	0
Sexual Assault W/Object	0	0
Forcible Fondling	0	0
Incest	0	0
Statutory Rape	0	0
Kidnaping/Abduction	0	0
Total	1	1

TIBRS Group B Arrests		
Offense	Adult	Juvenile
Bad Checks	0	0
Curfew/Vagrancy	0	0
Disorderly Conduct	7	1
DUI	8	0
Drunkenness	5	0
Family-Non Violent	3	0
Liquor Law Violations	1	0
Peeping Tom	0	0
Runaway	0	0
Trespass	106	0
All Other Offenses	109	0
Total Group B	239	1

	Offer	nses	Arre	ests
TIBRS Group A Offenses	Reported	Cleared	Adult	Juvenile
Crimes Against Persons				
Murder	0	0	0	0
Negligent Manslaughter	0	0	0	0
Kidnaping/Abduction	0	0	0	0
Forcible Rape	0	0	0	0
Forcible Sodomy	0	0	0	0
Sexual Assault W/Object	0	0	0	0
Forcible Fondling	0	0	0	0
Incest	0	0	0	0
Statutory Rape	0	0	0	0
Aggravated Assault	0	0	0	0
Simple Assault	10	10	11	0
Intimidation	0	0	0	0
Stalking	0	0	0	0
Crimes Against Property				
Arson	0	0	0	0
Bribery	0	0	0	0
Burglary	6	6	3	0
Counterfeiting/Forgery	0	0	0	
Destruction/Damage/Vandalism	7	7	4	0
Embezzlement	0	0		
Extortion/Blackmail	0	0	0	0
Fraud - False Pretenses		2	_	
Fraud - Faise Pretenses Fraud - Credit Card/ATM	2	0	0	0
	0	4	0	0
Fraud - Impersonation Fraud - Welfare	4	0	4	0
Fraud - Wire		_	_	
Motor Vehicle Theft	0	0	0	0
	1	1	1	0
Robbery	0	0	0	0
Stolen Property Offenses	1	1	0	0
Theft - Pocket-picking	0	0	0	0
Theft - Purse Snatching	0	0	0	0
Theft - Shoplifting	0	0	0	0
Theft From Building	1	1	0	0
Theft From Coin Machine	0	0	0	0
Theft From Motor Vehicle	0	0	0	0
Theft of Motor Vehicle Parts	0	0	0	0
Theft - All Other Larceny	4	4	2	0
Crimes Against Society			0.0	
Drug/Narcotic Violations	77	77	66	4
Drug/Narcotic Equipment Violations	15	15	8	1
Gambling - Betting/Wagering	0	0	0	0
Gambling - Operating/Promoting	0	0	0	0
Gambling - Equipment Violations	0	0	0	0
Gambling - Sports Tampering	0	0	0	0
Pornography/Obscene Material	0	0	0	0
Prostitution	0	0	0	0
Prostitution Assisting/Promoting	0	0	0	0
Weapon Law Violations	7	6	3	2
Total Group A Offenses	135	134	102	7



Chattanooga Metro Airport Public Safety Department - 2008

2007 Population Estimate	N/A
Offense Overview	
Offense Total	13
Number Cleared	7
Percent Cleared	53.85 %
Group A Crimes per 100,000 population	N/A
Arrest Overview	
Total Arrests	11
Adult Arrests	11
Juvenile Arrests	0
Unknown Age	0
Arrests per 100,000 population	N/A
Average number offenses/incident	1.08

Domestic Violence Victims		
Offense	Reported	Cleared
Murder	0	0
Aggravated Assault	0	0
Simple Assault	0	0
Intimidation	0	0
Stalking	0	0
Forcible Rape	0	0
Forcible Sodomy	0	0
Sexual Assault W/Object	0	0
Forcible Fondling	0	0
Incest	0	0
Statutory Rape	0	0
Kidnaping/Abduction	0	0
Total	0	0

TIBRS Group B Arrests		
Offense	Adult	Juvenile
Bad Checks	0	0
Curfew/Vagrancy	0	0
Disorderly Conduct	1	0
DUI	0	0
Drunkenness	1	0
Family-Non Violent	0	0
Liquor Law Violations	0	0
Peeping Tom	0	0
Runaway	0	0
Trespass	1	0
All Other Offenses	0	0
Total Group B	3	0

	Offenses		Arrests	
TIBRS Group A Offenses	Reported	Cleared	Adult	Juvenile
Crimes Against Persons				
Murder	0	0	0	0
Negligent Manslaughter	0	0	0	0
Kidnaping/Abduction	0	0	0	0
Forcible Rape	0	0	0	0
Forcible Sodomy	0	0	0	0
Sexual Assault W/Object	0	0	0	0
Forcible Fondling	0	0	0	0
Incest	0	0	0	0
Statutory Rape	0	0	0	0
Aggravated Assault	0	0	0	0
Simple Assault	2	0	0	0
Intimidation	0	0	0	0
Stalking	0	0	0	0
Crimes Against Property				
Arson	0	0	0	0
Bribery	0	0	0	0
Burglary	0	0	0	0
Counterfeiting/Forgery	0	0	0	0
Destruction/Damage/Vandalism	1	0	0	0
Embezzlement	0	0	0	0
Extortion/Blackmail	0	0	0	0
Fraud - False Pretenses	0	0	0	0
Fraud - Credit Card/ATM	0	0	0	0
Fraud - Impersonation	0	0	0	0
Fraud - Welfare	0	0	0	0
Fraud - Wire	0	0	0	0
Motor Vehicle Theft	0	0	0	0
Robbery	0	0	0	0
Stolen Property Offenses	0	0	0	0
Theft - Pocket-picking	0	0	0	0
Theft - Purse Snatching	0	0	0	0
Theft - Shoplifting	0	0	0	0
Theft From Building	1	1	2	0
Theft From Coin Machine	0	0	0	0
Theft From Motor Vehicle		0	0	0
Theft of Motor Vehicle Parts	2	0	0	0
Theft - All Other Larceny	1	0	0	0
Crimes Against Society				
Drug/Narcotic Violations	1	1	1	0
Drug/Narcotic Equipment Violations	0	0	0	0
Gambling - Betting/Wagering	0	0	0	0
Gambling - Operating/Promoting	0	0	0	0
Gambling - Equipment Violations		0	0	0
Gambling - Sports Tampering		0	0	0
Pornography/Obscene Material	0	0	0	0
Prostitution	0	0	0	0
Prostitution Assisting/Promoting	0	0	0	0
Weapon Law Violations	5	5	5	0
Total Group A Offenses	13	7	8	0
Total Group A Offenses	13	,	0	ı ^u



City of Dickson Park Ranger Office - 2008

2007 Population Estimate	N/A
Offense Overview	
Offense Total	3
Number Cleared	0
Percent Cleared	0.00 %
Group A Crimes per 100,000 population	N/A
Arrest Overview	
Total Arrests	2
Adult Arrests	2
Juvenile Arrests	0
Unknown Age	0
Arrests per 100,000 population	N/A
Average number offenses/incident	1.50

Domestic Violence Victims		
Offense	Reported	Cleared
Murder	0	0
Aggravated Assault	0	0
Simple Assault	0	0
Intimidation	0	0
Stalking	0	0
Forcible Rape	0	0
Forcible Sodomy	0	0
Sexual Assault W/Object	0	0
Forcible Fondling	0	0
Incest	0	0
Statutory Rape	0	0
Kidnaping/Abduction	0	0
Total	0	0

TIBRS Group B Arrests		
Offense	Adult	Juvenile
Bad Checks	0	0
Curfew/Vagrancy	0	0
Disorderly Conduct	0	0
DUI	0	0
Drunkenness	0	0
Family-Non Violent	0	0
Liquor Law Violations	0	0
Peeping Tom	0	0
Runaway	0	0
Trespass	0	0
All Other Offenses	2	0
Total Group B	2	0

	Offenses		Arrests	
TIBRS Group A Offenses	Reported	Cleared	Adult	Juvenile
Crimes Against Persons				
Murder	0	0	0	0
Negligent Manslaughter	0	0	0	0
Kidnaping/Abduction	0	0	0	0
Forcible Rape	0	0	0	0
Forcible Sodomy	0	0	0	0
Sexual Assault W/Object	0	0	0	0
Forcible Fondling	0	0	0	0
Incest	0	0	0	0
Statutory Rape	0	0	0	0
Aggravated Assault	0	0	0	0
Simple Assault	2	0	0	0
Intimidation	0	0	0	0
Stalking		0	0	0
Crimes Against Property				
Arson	0	0	0	0
Bribery		0	0	0
Burglary		0	0	0
Counterfeiting/Forgery		0	0	
Destruction/Damage/Vandalism		0	0	0
Embezzlement		0		
Extortion/Blackmail	0	_	0	0
Fraud - False Pretenses		0		
Fraud - Faise Pretenses Fraud - Credit Card/ATM	0	0	0	0
	0	0	0	0
Fraud - Impersonation Fraud - Welfare	0 0	0	0	0 0
		_		
Fraud - Wire	0	0	0	0
Motor Vehicle Theft	0	0	0	0
Robbery	0	0	0	0
Stolen Property Offenses	0	0	0	0
Theft - Pocket-picking	0	0	0	0
Theft - Purse Snatching	0	0	0	0
Theft - Shoplifting	0	0	0	0
Theft From Building	0	0	0	0
Theft From Coin Machine	0	0	0	0
Theft From Motor Vehicle	0	0	0	0
Theft of Motor Vehicle Parts	0	0	0	0
Theft - All Other Larceny	0	0	0	0
Crimes Against Society		0	0	
Drug/Narcotic Violations	0	0	0	0
Drug/Narcotic Equipment Violations	0	0	0	0
Gambling - Betting/Wagering	0	0	0	0
Gambling - Operating/Promoting	0	0	0	0
Gambling - Equipment Violations	0	0	0	0
Gambling - Sports Tampering	0	0	0	0
Pornography/Obscene Material	0	0	0	0
Prostitution	0	0	0	0
Prostitution Assisting/Promoting	0	0	0	0
Weapon Law Violations	0	0	0	0
Total Group A Offenses	3	0	0	0



Knoxville Metro Airport Authority - 2008

2007 Population Estimate	N/A
Offense Overview	
Offense Total	36
Number Cleared	6
Percent Cleared	16.67 %
Group A Crimes per 100,000 population	N/A
Arrest Overview	
Total Arrests	8
Adult Arrests	8
Juvenile Arrests	0
Unknown Age	0
Arrests per 100,000 population	N/A
Average number offenses/incident	1.00

Domestic Violence Victims		
Offense	Reported	Cleared
Murder	0	0
Aggravated Assault	0	0
Simple Assault	0	0
Intimidation	0	0
Stalking	0	0
Forcible Rape	0	0
Forcible Sodomy	0	0
Sexual Assault W/Object	0	0
Forcible Fondling	0	0
Incest	0	0
Statutory Rape	0	0
Kidnaping/Abduction	0	0
Total	0	0

TIBRS Group B Arrests		
Offense	Adult	Juvenile
Bad Checks	0	0
Curfew/Vagrancy	0	0
Disorderly Conduct	1	0
DUI	0	0
Drunkenness	2	0
Family-Non Violent	0	0
Liquor Law Violations	1	0
Peeping Tom	0	0
Runaway	0	0
Trespass	0	0
All Other Offenses	0	0
Total Group B	4	0

	Offer	nses	Arre	ests
TIBRS Group A Offenses	Reported	Cleared	Adult	Juvenile
Crimes Against Persons				
Murder	0	0	0	0
Negligent Manslaughter	0	0	0	0
Kidnaping/Abduction	0	0	0	0
Forcible Rape	0	0	0	0
Forcible Sodomy	0	0	0	0
Sexual Assault W/Object	0	0	0	0
Forcible Fondling	1	0	0	0
Incest	0	0	0	0
Statutory Rape	0	0	0	0
Aggravated Assault	0	0	0	0
Simple Assault	1	1	0	0
Intimidation	'	0	0	0
Stalking	0	0	0	0
Crimes Against Property	U	U	U	U
	0	0	0	0
Arson	0	0	0	0
Bribery	0	0	0	0
Burglary	0	0	0	0
Counterfeiting/Forgery	0	0	0	0
Destruction/Damage/Vandalism	3	0	0	0
Embezzlement	0	0	0	0
Extortion/Blackmail	0	0	0	0
Fraud - False Pretenses	5	0	0	0
Fraud - Credit Card/ATM	0	0	0	0
Fraud - Impersonation	0	0	0	0
Fraud - Welfare	0	0	0	0
Fraud - Wire	0	0	0	0
Motor Vehicle Theft	0	0	0	0
Robbery	0	0	0	0
Stolen Property Offenses	0	0	0	0
Theft - Pocket-picking	0	0	0	0
Theft - Purse Snatching	0	0	0	0
Theft - Shoplifting	0	0	0	0
Theft From Building	7	1	0	0
Theft From Coin Machine	0	0	0	0
Theft From Motor Vehicle	2	0	0	0
Theft of Motor Vehicle Parts	1	0	0	0
Theft - All Other Larceny	8	0	0	0
Crimes Against Society				
Drug/Narcotic Violations	1	0	0	0
Drug/Narcotic Equipment Violations	0	0	0	0
Gambling - Betting/Wagering	0	0	0	0
Gambling - Operating/Promoting	0	0	0	0
Gambling - Equipment Violations	0	0	0	0
Gambling - Sports Tampering	0	0	0	0
Pornography/Obscene Material	0	0	0	0
Prostitution	0	0	0	0
Prostitution Assisting/Promoting	0	0	0	0
Weapon Law Violations	6	4	4	0
Total Group A Offenses	36	6	4	0



Memphis International Airport Police - 2008

2007 Population Estimate	N/A
Offense Overview	
Offense Total	301
Number Cleared	30
Percent Cleared	9.97 %
Group A Crimes per 100,000 population	N/A
Arrest Overview	
Total Arrests	55
Adult Arrests	55
Juvenile Arrests	0
Unknown Age	0
Arrests per 100,000 population	N/A
Average number offenses/incident	1.02

Domestic Violence Victims		
Offense	Reported	Cleared
Murder	0	0
Aggravated Assault	1	0
Simple Assault	6	3
Intimidation	0	0
Stalking	3	0
Forcible Rape	0	0
Forcible Sodomy	0	0
Sexual Assault W/Object	0	0
Forcible Fondling	0	0
Incest	0	0
Statutory Rape	0	0
Kidnaping/Abduction	0	0
Total	10	3

TIBRS Group B Arrests		
Offense	Adult	Juvenile
Bad Checks	0	0
Curfew/Vagrancy	0	0
Disorderly Conduct	2	0
DUI	4	0
Drunkenness	19	0
Family-Non Violent	0	0
Liquor Law Violations	0	0
Peeping Tom	0	0
Runaway	0	0
Trespass	1	0
All Other Offenses	1	0
Total Group B	27	0

	Offenses		Arrests	
TIBRS Group A Offenses	Reported	Cleared	Adult	Juvenile
Crimes Against Persons				
Murder	0	0	0	0
Negligent Manslaughter	0	0	0	0
Kidnaping/Abduction	0	0	0	0
Forcible Rape	0	0	0	0
Forcible Sodomy	0	0	0	0
Sexual Assault W/Object	0	0	0	0
Forcible Fondling	0	0	0	0
Incest	0	0	0	0
Statutory Rape	0	0	0	0
Aggravated Assault	3	2	1	0
Simple Assault	17	4	5	0
Intimidation	9	0	0	0
Stalking	3	0	0	0
Crimes Against Property		O	Ü	Ü
Arson	0	0	0	0
		_	0	0
Bribery	0	0	_	
Burglary	0	0	0	0
Counterfeiting/Forgery	2	0	0	0
Destruction/Damage/Vandalism	29	1	1	0
Embezzlement	4	1	1	0
Extortion/Blackmail	0	0	0	0
Fraud - False Pretenses	3	0	0	0
Fraud - Credit Card/ATM	2	0	0	0
Fraud - Impersonation	1	0	0	0
Fraud - Welfare	0	0	0	0
Fraud - Wire	0	0	0	0
Motor Vehicle Theft	3	0	0	0
Robbery	1	0	0	0
Stolen Property Offenses	1	0	0	0
Theft - Pocket-picking	0	0	0	0
Theft - Purse Snatching	0	0	0	0
Theft - Shoplifting	0	0	0	0
Theft From Building	86	13	11	0
Theft From Coin Machine	0	0	0	0
Theft From Motor Vehicle	29	0	0	0
Theft of Motor Vehicle Parts	15	0	0	0
Theft - All Other Larceny	75	1	1	0
Crimes Against Society				
Drug/Narcotic Violations	6	0	0	0
Drug/Narcotic Equipment Violations	2	0	0	0
Gambling - Betting/Wagering	0	0	0	0
Gambling - Operating/Promoting	0	0	0	0
Gambling - Equipment Violations	0	0	0	0
Gambling - Sports Tampering	0	0	0	0
Pornography/Obscene Material	0	0	0	0
Prostitution	0	0	0	0
Prostitution Assisting/Promoting	0	0	0	0
Weapon Law Violations	10	8	8	0
Total Group A Offenses	301	30	28	0



Metro Park Rangers Office - 2008

2007 Population Estimate	N/A
Offense Overview	
Offense Total	257
Number Cleared	53
Percent Cleared	20.62 %
Group A Crimes per 100,000 population	N/A
Arrest Overview	
Total Arrests	257
Adult Arrests	237
Juvenile Arrests	20
Unknown Age	0
Arrests per 100,000 population	N/A
Average number offenses/incident	1.10

Domestic Violence Victims		
Offense	Reported	Cleared
Murder	0	0
Aggravated Assault	0	0
Simple Assault	6	2
Intimidation	0	0
Stalking	0	0
Forcible Rape	0	0
Forcible Sodomy	0	0
Sexual Assault W/Object	0	0
Forcible Fondling	0	0
Incest	0	0
Statutory Rape	0	0
Kidnaping/Abduction	0	0
Total	6	2

TIBRS Group B Arrests		
Offense	Adult	Juvenile
Bad Checks	0	0
Curfew/Vagrancy	1	0
Disorderly Conduct	26	8
DUI	16	0
Drunkenness	32	0
Family-Non Violent	0	0
Liquor Law Violations	3	0
Peeping Tom	0	0
Runaway	0	0
Trespass	6	1
All Other Offenses	116	6
Total Group B	200	15

	Offenses		Arrests	
TIBRS Group A Offenses	Reported	Cleared	Adult	Juvenile
Crimes Against Persons				
Murder	0	0	0	0
Negligent Manslaughter	0	0	0	0
Kidnaping/Abduction	0	0	0	C
Forcible Rape	0	0	0	C
Forcible Sodomy	0	0	0	o
Sexual Assault W/Object	0	0	0	C
Forcible Fondling	0	0	0	c
Incest	0	0	0	c
Statutory Rape	0	0	0	c
Aggravated Assault	5	2	0	1
Simple Assault	26	3	2	c
Intimidation	5	0	0	c
Stalking	0	0	0	o c
Crimes Against Property				
Arson	6	0	0	C
Bribery	0	0	0	0
Burglary	6	0	0	0
Counterfeiting/Forgery		0	0	
Destruction/Damage/Vandalism	47	1	1	
Embezzlement	0	0	0	
Extortion/Blackmail		0	0	
Fraud - False Pretenses		0	0	
Fraud - Credit Card/ATM		0	0	
Fraud - Impersonation		1	1	
Fraud - Welfare		0	0	
Fraud - Wire		0	0	
Motor Vehicle Theft	5	0	0	
Robbery	3	2	2	
Stolen Property Offenses	0	0	0	
Theft - Pocket-picking		0	0	
Theft - Purse Snatching		0	0	
Theft - Shoplifting		0	0	
Theft From Building	'	0	0	
Theft From Coin Machine	0	0	0	
Theft From Motor Vehicle	57	0	0	
Theft of Motor Vehicle Parts	7	0		
Theft - All Other Larceny	14	1	0	
Crimes Against Society	14	ı	ı	C
Drug/Narcotic Violations	41	26	24	
~	17	∠6 11		3
Drug/Narcotic Equipment Violations	0	0	3 0	1
Gambling - Betting/Wagering				
Gambling - Operating/Promoting	0	0	0	
Gambling - Equipment Violations	0	0	0	
Gambling - Sports Tampering	0	0	0	
Pornography/Obscene Material	0	0	0	C
Prostitution	2	1	1	
Prostitution Assisting/Promoting	0	0	0	
Weapon Law Violations	7	5	2	C
Total Group A Offenses	257	53	37	5



Nashville Metro Airport Police Department - 2008

2007 Population Estimate	N/A
Offense Overview	
Offense Total	62
Number Cleared	53
Percent Cleared	85.48 %
Group A Crimes per 100,000 population	N/A
Arrest Overview	
Total Arrests	70
Adult Arrests	70
Juvenile Arrests	0
Unknown Age	0
Arrests per 100,000 population	N/A
Average number offenses/incident	1.05

Domestic Violence Victims		
Offense	Reported	Cleared
Murder	0	0
Aggravated Assault	0	0
Simple Assault	1	1
Intimidation	0	0
Stalking	0	0
Forcible Rape	0	0
Forcible Sodomy	0	0
Sexual Assault W/Object	0	0
Forcible Fondling	0	0
Incest	0	0
Statutory Rape	0	0
Kidnaping/Abduction	0	0
Total	1	1

TIBRS Group B Arrests		
Offense	Adult	Juvenile
Bad Checks	0	0
Curfew/Vagrancy	0	0
Disorderly Conduct	6	0
DUI	6	0
Drunkenness	7	0
Family-Non Violent	0	0
Liquor Law Violations	0	0
Peeping Tom	0	0
Runaway	0	0
Trespass	1	0
All Other Offenses	0	0
Total Group B	20	0

	Offenses		Arrests	
TIBRS Group A Offenses	Reported	Cleared	Adult	Juvenile
Crimes Against Persons				
Murder	0	0	0	0
Negligent Manslaughter	0	0	0	o
Kidnaping/Abduction	0	0	0	o
Forcible Rape	0	0	0	C
Forcible Sodomy	0	0	0	o
Sexual Assault W/Object	0	0	0	C
Forcible Fondling	0	0	0	c
Incest	0	0	0	c
Statutory Rape	0	0	0	c
Aggravated Assault	1	1	1	c
Simple Assault	3	2	2	c
Intimidation	0	0	0	c
Stalking	0	0	0	C
Crimes Against Property				
Arson	0	0	0	C
Bribery	0	0	0	c
Burglary	0	0	0	C
Counterfeiting/Forgery	0	0	0	c
Destruction/Damage/Vandalism	0	0	0	c
Embezzlement	0	0	0	c
Extortion/Blackmail	0	0	0	c
Fraud - False Pretenses	0	0	0	c
Fraud - Credit Card/ATM	0	0	0	C
Fraud - Impersonation	1	1	1	C
Fraud - Welfare	0	0	0	c
Fraud - Wire	0	0	0	c
Motor Vehicle Theft	2	0	0	c
Robbery	0	0	0	C
Stolen Property Offenses	0	0	0	C
Theft - Pocket-picking	0	0	0	C
Theft - Purse Snatching	0	0	0	C
Theft - Shoplifting	2	2	2	0
Theft From Building	3	1	1	C
Theft From Coin Machine	0	0	0	
Theft From Motor Vehicle	0	0	0	
Theft of Motor Vehicle Parts	0	0	0	C
Theft - All Other Larceny	0	0	0	
Crimes Against Society				
Drug/Narcotic Violations	14	12	11	C
Drug/Narcotic Equipment Violations	7	5	4	C
Gambling - Betting/Wagering	0	0	0	C
Gambling - Operating/Promoting	0	0	0	C
Gambling - Equipment Violations	0	0	0	C
Gambling - Sports Tampering	0	0	0	
Pornography/Obscene Material	0	0	0	
Prostitution	0	0	0	
Prostitution Assisting/Promoting	0	0	0	
Weapon Law Violations	29	29	28	
Total Group A Offenses	62	53	50	



Smyrna/Rutherford Co. Airport Authority - 2008

2007 Population Estimate	N/A
Offense Overview	
Offense Total	3
Number Cleared	1
Percent Cleared	33.33 %
Group A Crimes per 100,000 population	N/A
Arrest Overview	
Total Arrests	1
Adult Arrests	1
Juvenile Arrests	0
Unknown Age	0
Arrests per 100,000 population	N/A
Average number offenses/incident	1.00

Domestic Violence Victims		
Offense	Reported	Cleared
Murder	0	0
Aggravated Assault	0	0
Simple Assault	0	0
Intimidation	0	0
Stalking	0	0
Forcible Rape	0	0
Forcible Sodomy	0	0
Sexual Assault W/Object	0	0
Forcible Fondling	0	0
Incest	0	0
Statutory Rape	0	0
Kidnaping/Abduction	0	0
Total	0	0

TIBRS Group B Arrests		
Offense	Adult	Juvenile
Bad Checks	0	0
Curfew/Vagrancy	0	0
Disorderly Conduct	0	0
DUI	0	0
Drunkenness	0	0
Family-Non Violent	0	0
Liquor Law Violations	0	0
Peeping Tom	0	0
Runaway	0	0
Trespass	0	0
All Other Offenses	0	0
Total Group B	0	0

	Offer	nses	Arrests		
TIBRS Group A Offenses	Reported	Cleared	Adult	Juvenile	
Crimes Against Persons					
Murder	0	0	0	0	
Negligent Manslaughter	0	0	0	0	
Kidnaping/Abduction	0	0	0	0	
Forcible Rape	0	0	0	0	
Forcible Sodomy	0	0	0	0	
Sexual Assault W/Object	0	0	0	0	
Forcible Fondling	0	0	0	0	
Incest	0	0	0	0	
Statutory Rape	0	0	0	0	
Aggravated Assault	0	0	0	0	
Simple Assault	1	0	0	0	
Intimidation	0	0	0	0	
Stalking	0	0	0	0	
Crimes Against Property					
Arson	0	0	0	0	
Bribery	0	0	0	0	
Burglary	0	0	0	0	
Counterfeiting/Forgery	0	0	0	0	
Destruction/Damage/Vandalism	0	0	0	0	
Embezzlement Control of the control	0	0	0	0	
Extortion/Blackmail	0	0	0	0	
Fraud - False Pretenses	0	0	0	0	
Fraud - Credit Card/ATM	0	0	0	0	
Fraud - Impersonation	0	0	0	0	
Fraud - Welfare	0	0	0	0	
Fraud - Wire	0	0	0	0	
Motor Vehicle Theft	0	0	0	0	
Robbery	0	0	0	0	
Stolen Property Offenses	0	0	0	0	
Theft - Pocket-picking	0	0	0	0	
Theft - Purse Snatching	0	0	0	0	
Theft - Shoplifting	0	0	0	0	
Theft From Building	0	0	0	0	
Theft From Coin Machine	0	0	0	0	
Theft From Motor Vehicle	0	0	0	0	
Theft of Motor Vehicle Parts	1	1	1	0	
Theft - All Other Larceny	1	0	0	0	
Crimes Against Society					
Drug/Narcotic Violations	0	0	0	0	
Drug/Narcotic Equipment Violations	0	0	0	0	
Gambling - Betting/Wagering	0	0	0	0	
Gambling - Operating/Promoting	0	0	0	0	
Gambling - Equipment Violations	0	0	0	0	
Gambling - Sports Tampering	0	0	0	0	
Pornography/Obscene Material	0	0	0	0	
Prostitution	0	0	0	0	
Prostitution Assisting/Promoting	0	0	0	О	
Weapon Law Violations	0	0	0	0	
Total Group A Offenses	3	1	1	0	



Tri-Cities Airport Public Safety Department - 2008

2007 Population Estimate	N/A
Offense Overview	
Offense Total	8
Number Cleared	1
Percent Cleared	12.50 %
Group A Crimes per 100,000 population	N/A
Arrest Overview	
Total Arrests	0
Adult Arrests	0
Juvenile Arrests	0
Unknown Age	0
Arrests per 100,000 population	N/A
Average number offenses/incident	1.00

Domestic Violence Victims		
Offense	Reported	Cleared
Murder	0	0
Aggravated Assault	0	0
Simple Assault	0	0
Intimidation	0	0
Stalking	0	0
Forcible Rape	0	0
Forcible Sodomy	0	0
Sexual Assault W/Object	0	0
Forcible Fondling	0	0
Incest	0	0
Statutory Rape	0	0
Kidnaping/Abduction	0	0
Total	0	0

TIBRS Group B Arrests		
Offense	Adult	Juvenile
Bad Checks	0	0
Curfew/Vagrancy	0	0
Disorderly Conduct	0	0
DUI	0	0
Drunkenness	0	0
Family-Non Violent	0	0
Liquor Law Violations	0	0
Peeping Tom	0	0
Runaway	0	0
Trespass	0	0
All Other Offenses	0	0
Total Group B	0	0

	Offenses		Arrests	
TIBRS Group A Offenses	Reported	Cleared	Adult	Juvenile
Crimes Against Persons				
Murder	0	0	0	0
Negligent Manslaughter	0	0	0	0
Kidnaping/Abduction	0	0	0	C
Forcible Rape	0	0	0	C
Forcible Sodomy	0	0	0	o
Sexual Assault W/Object	0	0	0	C
Forcible Fondling	0	0	0	c
Incest	0	0	0	c
Statutory Rape	0	0	0	c
Aggravated Assault	0	0	0	c
Simple Assault	0	0	0	c
Intimidation	0	0	0	c
Stalking	0	0	0	o
Crimes Against Property				
Arson	0	0	0	C
Bribery	0	0	0	0
Burglary	2	0	0	l c
Counterfeiting/Forgery	0	0	0	0
Destruction/Damage/Vandalism	0	0	0	
Embezzlement	0	0	0	
Extortion/Blackmail	0	0	0	0
Fraud - False Pretenses	0	0	0	0
Fraud - Credit Card/ATM	0	0	0	0
Fraud - Impersonation	0	0	0	0
Fraud - Welfare	0	0	0	o
Fraud - Wire	0	0	0	o c
Motor Vehicle Theft	0	0	0	0
Robbery	0	0	0	0
Stolen Property Offenses	0	0	0	0
Theft - Pocket-picking	0	0	0	0
Theft - Purse Snatching	0	0	0	0
Theft - Shoplifting	0	0	0	
Theft From Building	2	0	0	C
Theft From Coin Machine	0	0	0	
Theft From Motor Vehicle	0	0	0	
Theft of Motor Vehicle Parts	0	0	0	
Theft - All Other Larceny	0	0	0	0
Crimes Against Society				
Drug/Narcotic Violations	0	0	0	C
Drug/Narcotic Equipment Violations	1	0	0	
Gambling - Betting/Wagering	0	0	0	
Gambling - Operating/Promoting	0	0	0	
Gambling - Equipment Violations	0	0	0	
Gambling - Sports Tampering	0	0	0	
Pornography/Obscene Material	0	0	0	
Prostitution	0	0	0	
Prostitution Assisting/Promoting	0	0	0	
Weapon Law Violations	3	1	0	
Total Group A Offenses	8	1	0	0



COLLEGES AND UNIVERSITIES



Austin Peay State University - 2008

2007 Population Estimate	9,207	
Offense Overview		
Offense Total	231	
Number Cleared	59	
Percent Cleared	25.54 %	
Group A Crimes per 100,000 population	2,509.0	
Arrest Overview		
Total Arrests	128	
Adult Arrests	118	
Juvenile Arrests	10	
Unknown Age	0	
Arrests per 100,000 population	1,390.2	
Average number offenses/incident	1.13	

Domestic Violence Victims		
Offense	Reported	Cleared
Murder	0	0
Aggravated Assault	0	0
Simple Assault	3	3
Intimidation	0	0
Stalking	2	1
Forcible Rape	0	0
Forcible Sodomy	0	0
Sexual Assault W/Object	0	0
Forcible Fondling	0	0
Incest	0	0
Statutory Rape	0	0
Kidnaping/Abduction	0	0
Total	5	4

TIBRS Group B Arrests			
Offense	Adult	Juvenile	
Bad Checks	0	0	
Curfew/Vagrancy	0	0	
Disorderly Conduct	3	0	
DUI	23	0	
Drunkenness	21	0	
Family-Non Violent	2	0	
Liquor Law Violations	22	2	
Peeping Tom	0	0	
Runaway	0	0	
Trespass	2	0	
All Other Offenses	11	0	
Total Group B	84	2	

	Offer	Offenses Arres		
TIBRS Group A Offenses	Reported	Cleared	Adult	Juvenile
Crimes Against Persons				
Murder	0	0	0	0
Negligent Manslaughter	0	0	0	0
Kidnaping/Abduction	0	0	0	0
Forcible Rape	1	0	0	0
Forcible Sodomy	1	0	0	0
Sexual Assault W/Object	0	0	0	0
Forcible Fondling	2	2	2	0
Incest	0	0	0	0
Statutory Rape	0	0	0	0
Aggravated Assault	9	6	5	0
Simple Assault	10	9	6	1
Intimidation	5	3	0	0
Stalking	2	1	1	0
Crimes Against Property				
Arson	1	0	0	0
Bribery	0	0	0	0
Burglary	27	0	0	0
Counterfeiting/Forgery	0	0	0	0
Destruction/Damage/Vandalism	36	6	2	6
Embezzlement	0	0	0	0
Extortion/Blackmail		0	0	0
Fraud - False Pretenses		0	0	0
Fraud - Credit Card/ATM	0	0	0	0
Fraud - Impersonation		1	1	0
Fraud - Welfare	0	0	0	0
Fraud - Wire		0	0	0
Motor Vehicle Theft		0	0	0
Robbery		1	1	0
Stolen Property Offenses	0	0	0	0
Theft - Pocket-picking		0	0	0
Theft - Purse Snatching		0	0	0
Theft - Shoplifting		0	0	0
Theft From Building	70	7	5	0
Theft From Coin Machine	0	0	0	0
Theft From Motor Vehicle	21	1	1	0
Theft of Motor Vehicle Parts	11	0	0	0
Theft - All Other Larceny	11	1	0	1
Crimes Against Society				
Drug/Narcotic Violations	9	9	9	0
Drug/Narcotic Equipment Violations	6	6	0	0
Gambling - Betting/Wagering		0	0	0
Gambling - Operating/Promoting		0	0	0
Gambling - Equipment Violations		0	0	0
Gambling - Sports Tampering		0	0	0
Pornography/Obscene Material		1	1	0
Prostitution		0	0	0
Prostitution Assisting/Promoting		0	0	0
Weapon Law Violations	5	5	0	0
Total Group A Offenses	231	59	34	8
Total Group A Offenses	231	JS	34	ı °



Christian Brothers University - 2008

2007 Population Estimate	1,757
Offense Overview	
Offense Total	74
Number Cleared	16
Percent Cleared	21.62 %
Group A Crimes per 100,000 population	4,211.7
Arrest Overview	
Total Arrests	43
Adult Arrests	43
Juvenile Arrests	0
Unknown Age	0
Arrests per 100,000 population	2,447.4
Average number offenses/incident	1.04

Domestic Violence Victims		
Offense	Reported	Cleared
Murder	0	0
Aggravated Assault	0	0
Simple Assault	1	1
Intimidation	0	0
Stalking	0	0
Forcible Rape	0	0
Forcible Sodomy	0	0
Sexual Assault W/Object	0	0
Forcible Fondling	0	0
Incest	0	0
Statutory Rape	0	0
Kidnaping/Abduction	0	0
Total	1	1

TIBRS Group B Arrests		
Offense	Adult	Juvenile
Bad Checks	0	0
Curfew/Vagrancy	0	0
Disorderly Conduct	6	0
DUI	0	0
Drunkenness	0	0
Family-Non Violent	0	0
Liquor Law Violations	11	0
Peeping Tom	0	0
Runaway	0	0
Trespass	5	0
All Other Offenses	1	0
Total Group B	23	0

	Offer	nses	Arre	ests
TIBRS Group A Offenses	Reported	Cleared	Adult	Juvenile
Crimes Against Persons				
Murder	0	0	0	0
Negligent Manslaughter	0	0	0	0
Kidnaping/Abduction	0	0	0	0
Forcible Rape	0	0	0	0
Forcible Sodomy	0	0	0	0
Sexual Assault W/Object	0	0	0	0
Forcible Fondling		0	0	0
Incest	0	0	0	0
Statutory Rape	0	0	0	0
Aggravated Assault	1	0	0	0
Simple Assault	5	2	1	0
Intimidation	3	0	0	0
Stalking		0	0	0
Crimes Against Property		Ü	J	, and the second
Arson	0	0	0	0
Bribery	0	0	0	0
Burglary	3	0	0	0
Counterfeiting/Forgery	0	0	0	0
Destruction/Damage/Vandalism	30	5	6	0
Embezzlement	0	0	0	0
Extortion/Blackmail	0	0	0	0
Fraud - False Pretenses		0	0	0
Fraud - Credit Card/ATM	0	0	0	0
Fraud - Impersonation		1	1	0
Fraud - Welfare	0	0	0	0
Fraud - Wire		0	0	0
Motor Vehicle Theft		1	3	0
Robbery	'	0	0	0
Stolen Property Offenses	0	0	0	0
Theft - Pocket-picking	0	0	0	0
Theft - Purse Snatching		0	0	0
Theft - Shoplifting	0	0	0	0
Theft From Building	4	0	0	0
Theft From Coin Machine	0	0	0	
Theft From Motor Vehicle	2	0	0	0
Theft of Motor Vehicle Parts	2	0	0	0
Theft - All Other Larceny	14	2	2	0
Crimes Against Society	14	۷	2	U
	5	4	7	0
Drug/Narcotic Violations	5	4	7	0
Drug/Narcotic Equipment Violations	1 1	1	0	0
Gambling - Betting/Wagering	0	0	0	0
Gambling - Operating/Promoting	0	0	0	0
Gambling - Equipment Violations	0	0	0	0
Gambling - Sports Tampering	0	0	0	0
Pornography/Obscene Material	0	0	0	0
Prostitution	0	0	0	0
Prostitution Assisting/Promoting	0	0	0	0
Weapon Law Violations	0	0	0	0
Total Group A Offenses	74	16	20	0



East Tennessee State University - 2008

2007 Population Estimate	14,670
Offense Overview	
Offense Total	283
Number Cleared	58
Percent Cleared	20.49 %
Group A Crimes per 100,000 population	1,929.1
Arrest Overview	
Total Arrests	165
Adult Arrests	160
Juvenile Arrests	5
Unknown Age	0
Arrests per 100,000 population	1,124.7
Average number offenses/incident	1.11

Domestic Violence Victims		
Offense	Reported	Cleared
Murder	0	0
Aggravated Assault	0	0
Simple Assault	6	5
Intimidation	4	1
Stalking	0	0
Forcible Rape	0	0
Forcible Sodomy	0	0
Sexual Assault W/Object	0	0
Forcible Fondling	0	0
Incest	0	0
Statutory Rape	0	0
Kidnaping/Abduction	0	0
Total	10	6

TIBRS Group B Arrests		
Offense	Adult	Juvenile
Bad Checks	0	0
Curfew/Vagrancy	0	0
Disorderly Conduct	4	0
DUI	8	1
Drunkenness	25	0
Family-Non Violent	0	0
Liquor Law Violations	56	2
Peeping Tom	0	0
Runaway	0	0
Trespass	3	0
All Other Offenses	19	0
Total Group B	115	3

	Offenses		Arrests	
TIBRS Group A Offenses	Reported	Cleared	Adult	Juvenile
Crimes Against Persons				
Murder	0	0	0	0
Negligent Manslaughter	0	0	0	0
Kidnaping/Abduction	0	0	0	0
Forcible Rape	1	0	0	0
Forcible Sodomy	0	0	0	0
Sexual Assault W/Object	0	0	0	0
Forcible Fondling	0	0	0	0
Incest	0	0	0	0
Statutory Rape	0	0	0	0
Aggravated Assault	1	0	0	0
Simple Assault	12	9	5	0
Intimidation	23	12	4	0
Stalking	0	0	0	0
Crimes Against Property				
Arson	0	0	0	0
Bribery	0	0	0	0
Burglary	19	1	1	0
Counterfeiting/Forgery	1	1	1	0
Destruction/Damage/Vandalism	75	7	3	0
Embezzlement	0	0	0	0
Extortion/Blackmail	0	0	0	0
Fraud - False Pretenses	2	0	0	0
Fraud - Credit Card/ATM	5	0	0	0
Fraud - Impersonation	1	1	1	0
Fraud - Welfare	0	0	0	0
Fraud - Wire	0	0	0	0
Motor Vehicle Theft	6	1	1	0
Robbery	2	1	1	0
Stolen Property Offenses	0	0	0	0
Theft - Pocket-picking	0	0	0	0
Theft - Purse Snatching	0	0	0	0
Theft - Shoplifting	1	1	1	0
Theft From Building	70	12	13	2
Theft From Coin Machine	5	0	0	0
Theft From Motor Vehicle	22	0	0	0
Theft of Motor Vehicle Parts	10	0	0	0
Theft - All Other Larceny	13	0	0	0
Crimes Against Society				
Drug/Narcotic Violations	6	5	8	0
Drug/Narcotic Equipment Violations	6	6	5	0
Gambling - Betting/Wagering		0	0	0
Gambling - Operating/Promoting		0	0	0
Gambling - Equipment Violations		0	0	0
Gambling - Sports Tampering		0	0	0
Pornography/Obscene Material	1	0	0	0
Prostitution		0	0	0
Prostitution Assisting/Promoting		_		
Weapon Law Violations	0	0	0	0
	283	58	45	2
Total Group A Offenses	283	58	45	2



Middle Tennessee State University - 2008

2007 Population Estimate	21,473
Offense Overview	
Offense Total	539
Number Cleared	121
Percent Cleared	22.45 %
Group A Crimes per 100,000 population	2,510.1
Arrest Overview	
Total Arrests	261
Adult Arrests	259
Juvenile Arrests	2
Unknown Age	0
Arrests per 100,000 population	1,215.5
Average number offenses/incident	1.04

Domestic Violence Victims		
Offense	Reported	Cleared
Murder	0	0
Aggravated Assault	1	1
Simple Assault	5	4
Intimidation	2	1
Stalking	0	0
Forcible Rape	1	1
Forcible Sodomy	0	0
Sexual Assault W/Object	0	0
Forcible Fondling	0	0
Incest	0	0
Statutory Rape	0	0
Kidnaping/Abduction	0	0
Total	9	7

TIBRS Group B Arrests		
Offense	Adult	Juvenile
Bad Checks	0	0
Curfew/Vagrancy	0	0
Disorderly Conduct	10	0
DUI	30	0
Drunkenness	13	0
Family-Non Violent	0	0
Liquor Law Violations	83	0
Peeping Tom	0	0
Runaway	0	0
Trespass	15	0
All Other Offenses	9	1
Total Group B	160	1

	Offenses		Arrests	
TIBRS Group A Offenses	Reported	Cleared	Adult	Juvenile
Crimes Against Persons				
Murder	0	0	0	0
Negligent Manslaughter	0	0	0	o
Kidnaping/Abduction	0	0	0	o
Forcible Rape	1	1	1	o
Forcible Sodomy	0	0	0	o
Sexual Assault W/Object	0	0	0	C
Forcible Fondling	0	0	0	c
Incest	0	0	0	c
Statutory Rape	0	0	0	c
Aggravated Assault	9	7	3	c
Simple Assault	20	12	7	c
Intimidation	23	5	3	c
Stalking	0	0	0	c
Crimes Against Property				
Arson	2	2	0	C
Bribery	0	0	0	c
Burglary	57	4	4	C
Counterfeiting/Forgery	2	0	0	c
Destruction/Damage/Vandalism	84	11	10	c
Embezzlement	1	1	1	c
Extortion/Blackmail	0	0	0	c
Fraud - False Pretenses	0	0	0	c
Fraud - Credit Card/ATM	5	1	0	C
Fraud - Impersonation	1	0	0	C
Fraud - Welfare	0	0	0	c
Fraud - Wire	0	0	0	c
Motor Vehicle Theft	5	0	0	c
Robbery	5	3	3	c
Stolen Property Offenses	0	0	0	c
Theft - Pocket-picking	2	0	0	c
Theft - Purse Snatching	0	0	0	c
Theft - Shoplifting	1	0	0	c
Theft From Building	114	7	7	c
Theft From Coin Machine	2	0	0	c
Theft From Motor Vehicle	39	8	6	c
Theft of Motor Vehicle Parts	27	3	2	c
Theft - All Other Larceny	84	4	3	c
Crimes Against Society				
Drug/Narcotic Violations	29	28	30	1
Drug/Narcotic Equipment Violations	20	19	15	c
Gambling - Betting/Wagering	0	0	0	c
Gambling - Operating/Promoting	0	0	0	(
Gambling - Equipment Violations	0	0	0	C
Gambling - Sports Tampering	0	0	0	(
Pornography/Obscene Material	0	0	0	(
Prostitution	0	0	0	(
Prostitution Assisting/Promoting	0	0	0	c
Weapon Law Violations	6	5	4	
Total Group A Offenses	539	121	99	1



Northeast State Technical Community College - 2008

2007 Population Estimate	3,789
Offense Overview	
Offense Total	11
Number Cleared	1
Percent Cleared	9.09 %
Group A Crimes per 100,000 population	290.3
Arrest Overview	
Total Arrests	0
Adult Arrests	0
Juvenile Arrests	0
Unknown Age	0
Arrests per 100,000 population	0.0
Average number offenses/incident	1.00

Domestic Violence Victims		
Offense	Reported	Cleared
Murder	0	0
Aggravated Assault	0	0
Simple Assault	0	0
Intimidation	0	0
Stalking	0	0
Forcible Rape	0	0
Forcible Sodomy	0	0
Sexual Assault W/Object	0	0
Forcible Fondling	0	0
Incest	0	0
Statutory Rape	0	0
Kidnaping/Abduction	0	0
Total	0	0

TIBRS Group B Arrests		
Offense	Adult	Juvenile
Bad Checks	0	0
Curfew/Vagrancy	0	0
Disorderly Conduct	0	0
DUI	0	0
Drunkenness	0	0
Family-Non Violent	0	0
Liquor Law Violations	0	0
Peeping Tom	0	0
Runaway	0	0
Trespass	0	0
All Other Offenses	0	0
Total Group B	0	0

	Offenses		Arrests	
TIBRS Group A Offenses	Reported	Cleared	Adult	Juvenile
Crimes Against Persons				
Murder	0	0	0	(
Negligent Manslaughter	0	0	0	(
Kidnaping/Abduction	0	0	0	(
Forcible Rape	0	0	0	(
Forcible Sodomy	0	0	0	(
Sexual Assault W/Object	0	0	0	(
Forcible Fondling	0	0	0	
Incest	0	0	0	
Statutory Rape	0	0	0	
Aggravated Assault	0	0	0	
Simple Assault	0	0	0	
Intimidation	0	0	0	
Stalking	0	0	0	
Crimes Against Property				
Arson	0	0	0	
Bribery	0	0	0	
Burglary	0	0	0	
Counterfeiting/Forgery		0	0	
Destruction/Damage/Vandalism	2	0	0	
Embezzlement	0	0	0	
Embezziement Extortion/Blackmail		0	0	
			_	
Fraud - False Pretenses Fraud - Credit Card/ATM	0	0	0	
	0	0	0	
Fraud - Impersonation Fraud - Welfare		0	0	
	0	_	_	
Fraud - Wire Motor Vehicle Theft	0	0	0	
	0	0	0	
Robbery	0	0	0	
Stolen Property Offenses	0	0	0	
Theft - Pocket-picking	0	0	0	
Theft - Purse Snatching	0	0	0	
Theft - Shoplifting	0	0	0	
Theft From Building	4	0	0	'
Theft From Coin Machine	1	0	0	
Theft From Motor Vehicle	2	0	0	
Theft of Motor Vehicle Parts	0	0	0	
Theft - All Other Larceny	0	0	0	
Crimes Against Society		4		
Drug/Narcotic Violations	1	1	0	
Drug/Narcotic Equipment Violations	0	0	0	
Gambling - Betting/Wagering	0	0	0	
Gambling - Operating/Promoting	0	0	0	
Gambling - Equipment Violations	0	0	0	
Gambling - Sports Tampering	0	0	0	
Pornography/Obscene Material	0	0	0	
Prostitution	0	0	0	
Prostitution Assisting/Promoting	0	0	0	
Weapon Law Violations	0	0	0	
Total Group A Offenses	11	1	0	



Southwest Tennessee Community College - 2008

2007 Population Estimate	8,067
Offense Overview	
Offense Total	50
Number Cleared	2
Percent Cleared	4.00 %
Group A Crimes per 100,000 population	619.8
Arrest Overview	
Total Arrests	5
Adult Arrests	4
Juvenile Arrests	1
Unknown Age	0
Arrests per 100,000 population	62.0
Average number offenses/incident	1.04

Domestic Violence Victims		
Offense	Reported	Cleared
Murder	0	0
Aggravated Assault	0	0
Simple Assault	1	1
Intimidation	0	0
Stalking	0	0
Forcible Rape	0	0
Forcible Sodomy	0	0
Sexual Assault W/Object	0	0
Forcible Fondling	0	0
Incest	0	0
Statutory Rape	0	0
Kidnaping/Abduction	0	0
Total	1	1

TIBRS Group B Arrests		
Offense	Adult	Juvenile
Bad Checks	0	0
Curfew/Vagrancy	0	0
Disorderly Conduct	3	0
DUI	0	0
Drunkenness	0	0
Family-Non Violent	0	0
Liquor Law Violations	0	0
Peeping Tom	0	0
Runaway	0	0
Trespass	0	0
All Other Offenses	0	0
Total Group B	3	0

	Offer	nses	Arre	ests
TIBRS Group A Offenses	Reported	Cleared	Adult	Juvenile
Crimes Against Persons				
Murder	0	0	0	(
Negligent Manslaughter	0	0	0	(
Kidnaping/Abduction	0	0	0	(
Forcible Rape	0	0	0	(
Forcible Sodomy	0	0	0	(
Sexual Assault W/Object	0	0	0	
Forcible Fondling	0	0	0	
Incest	0	0	0	
Statutory Rape	0	0	0	
Aggravated Assault	0	0	0	
Simple Assault	2	1	1	
Intimidation	0	0	0	
Stalking	0	0	0	
Crimes Against Property				
Arson	0	0	0	
Bribery	0	0	0	
Burglary	2	0	0	
Counterfeiting/Forgery	0	0	0	
Destruction/Damage/Vandalism	7	0	0	
Embezzlement	0	0	0	
Extortion/Blackmail	0	0	0	
Fraud - False Pretenses	0	0	0	
Fraud - Credit Card/ATM	0	0	0	
Fraud - Impersonation	0	0	0	
Fraud - Welfare	0	0	0	
Fraud - Wire	0	0	0	
Motor Vehicle Theft	1	0	0	
Robbery	1	0	0	
Stolen Property Offenses	0	0	0	
Theft - Pocket-picking	0	0	0	
Theft - Purse Snatching	0	0	0	
Theft - Shoplifting	0	0	0	
Theft From Building	17	0	0	
Theft From Coin Machine	0	0	0	
Theft From Motor Vehicle	7	0	0	
Theft of Motor Vehicle Parts	10	0	0	
Theft - All Other Larceny	2	0	0	
Crimes Against Society				
Drug/Narcotic Violations	1	1	0	
Drug/Narcotic Equipment Violations	0	0	0	
Gambling - Betting/Wagering	0	0	0	
Gambling - Operating/Promoting	0	0	0	
Gambling - Equipment Violations	0	0	0	
Gambling - Sports Tampering	0	0	0	
Pornography/Obscene Material	0	0	0	
Prostitution	0	0	0	
Prostitution Assisting/Promoting	0	0	0	
Weapon Law Violations	0	0	0	
Total Group A Offenses	50	2	1	



Tennessee State University - 2008

2007 Population Estimate	9,701
Offense Overview	
Offense Total	240
Number Cleared	37
Percent Cleared	15.42 %
Group A Crimes per 100,000 population	2,474.0
Arrest Overview	
Total Arrests	10
Adult Arrests	9
Juvenile Arrests	1
Unknown Age	0
Arrests per 100,000 population	103.1
Average number offenses/incident	1.00

Domestic Violence Victims		
Offense	Reported	Cleared
Murder	0	0
Aggravated Assault	0	0
Simple Assault	0	0
Intimidation	0	0
Stalking	0	0
Forcible Rape	0	0
Forcible Sodomy	0	0
Sexual Assault W/Object	0	0
Forcible Fondling	0	0
Incest	0	0
Statutory Rape	0	0
Kidnaping/Abduction	0	0
Total	0	0

TIBRS Group B Arrests		
Offense	Adult	Juvenile
Bad Checks	0	0
Curfew/Vagrancy	0	0
Disorderly Conduct	0	0
DUI	0	0
Drunkenness	1	0
Family-Non Violent	0	0
Liquor Law Violations	0	0
Peeping Tom	0	0
Runaway	0	0
Trespass	0	0
All Other Offenses	1	0
Total Group B	2	0

	Offer	nses	Arre	ests
TIBRS Group A Offenses	Reported	Cleared	Adult	Juvenile
Crimes Against Persons				
Murder	0	0	0	0
Negligent Manslaughter	0	0	0	0
Kidnaping/Abduction	0	0	0	0
Forcible Rape	1	0	0	0
Forcible Sodomy	0	0	0	0
Sexual Assault W/Object	0	0	0	0
Forcible Fondling	o	0	0	0
Incest	0	0	0	0
Statutory Rape	o	0	0	0
Aggravated Assault	4	0	0	0
Simple Assault	8	2	2	0
Intimidation	9	0	0	0
Stalking	0	0	0	0
Crimes Against Property				
Arson	0	0	0	0
Bribery	0	0	0	0
Burglary	0	0	0	0
Counterfeiting/Forgery	1	0	0	0
Destruction/Damage/Vandalism	25	0	0	0
Embezzlement	0	0	0	0
Extortion/Blackmail	0	0	0	0
Fraud - False Pretenses	1	0	0	0
Fraud - Credit Card/ATM	0	0	0	0
Fraud - Impersonation	0	0	0	0
Fraud - Welfare	0	0	0	0
Fraud - Wire	0	0	0	0
Motor Vehicle Theft	2	0	0	0
Robbery	3	0	0	0
Stolen Property Offenses	1	0	0	0
Theft - Pocket-picking	0	0	0	0
Theft - Purse Snatching	0	0	0	0
Theft - Shoplifting		0	0	0
Theft From Building	24	9	1	0
Theft From Coin Machine	0	0	0	0
Theft From Motor Vehicle	30	19	0	0
Theft of Motor Vehicle Parts	4	2	0	0
Theft - All Other Larceny	116	0	0	0
Crimes Against Society				
Drug/Narcotic Violations	10	5	4	1
Drug/Narcotic Equipment Violations	0	0	0	0
Gambling - Betting/Wagering		0	0	0
Gambling - Operating/Promoting		0	0	0
Gambling - Equipment Violations		0	0	0
Gambling - Sports Tampering		0	0	0
Pornography/Obscene Material		0	0	
Prostitution	0	0	0	0
Prostitution Assisting/Promoting		0	0	
Weapon Law Violations		0	0	0
Total Group A Offenses	240	37	7	1
Total Group A Offenses	240	31	,	'



Tennessee Technological University - 2008

2007 Population Estimate	10,875
Offense Overview	
Offense Total	178
Number Cleared	31
Percent Cleared	17.42 %
Group A Crimes per 100,000 population	1,636.8
Arrest Overview	
Total Arrests	55
Adult Arrests	55
Juvenile Arrests	0
Unknown Age	0
Arrests per 100,000 population	505.7
Average number offenses/incident	1.04

Domestic Violence Victims		
Offense	Reported	Cleared
Murder	0	0
Aggravated Assault	0	0
Simple Assault	4	2
Intimidation	1	0
Stalking	0	0
Forcible Rape	0	0
Forcible Sodomy	0	0
Sexual Assault W/Object	0	0
Forcible Fondling	0	0
Incest	0	0
Statutory Rape	0	0
Kidnaping/Abduction	0	0
Total	5	2

TIBRS Group B Arrests		
Offense	Adult	Juvenile
Bad Checks	1	0
Curfew/Vagrancy	0	0
Disorderly Conduct	9	0
DUI	0	0
Drunkenness	4	0
Family-Non Violent	1	0
Liquor Law Violations	8	0
Peeping Tom	0	0
Runaway	0	0
Trespass	1	0
All Other Offenses	3	0
Total Group B	27	0

	Offer	ıses	Arre	ests
TIBRS Group A Offenses	Reported	Cleared	Adult	Juvenile
Crimes Against Persons				
Murder	0	0	0	0
Negligent Manslaughter	0	0	0	C
Kidnaping/Abduction	0	0	0	C
Forcible Rape	1	1	0	C
Forcible Sodomy	0	0	0	o
Sexual Assault W/Object	0	0	0	C
Forcible Fondling	0	0	0	c
Incest	0	0	0	c
Statutory Rape	0	0	0	c
Aggravated Assault	5	4	4	c
Simple Assault	13	5	4	c
Intimidation	9	4	4	c
Stalking	0	0	0	c
Crimes Against Property				
Arson	2	0	0	C
Bribery	0	0	0	
Burglary	16	0	1	
Counterfeiting/Forgery	1	0	0	
Destruction/Damage/Vandalism	36	3	2	
Embezzlement		0	0	
Extortion/Blackmail		0	0	
Fraud - False Pretenses	2	0	0	
Fraud - Credit Card/ATM	0	0	0	
Fraud - Impersonation		0	0	
Fraud - Welfare		0	0	
Fraud - Wire		0	0	
Motor Vehicle Theft		0	0	
Robbery		0	0	
Stolen Property Offenses	3	1	1	
Theft - Pocket-picking	0	0	0	
Theft - Purse Snatching		0	0	
Theft - Shoplifting		0	0	
Theft From Building	36	1	1	
Theft From Coin Machine	0	0	0	
Theft From Motor Vehicle	22	2	1	
Theft of Motor Vehicle Parts	3	0	0	
Theft - All Other Larceny	18	0	0	
Crimes Against Society	10	U	U	C
Drug/Narcotic Violations	6	5	0	
ľ	6	5 4	8	
Drug/Narcotic Equipment Violations			0	
Gambling - Betting/Wagering	0	0	0	
Gambling - Operating/Promoting	0	0	0	
Gambling - Equipment Violations	0	0	0	
Gambling - Sports Tampering	0	0	0	
Pornography/Obscene Material	0	0	0	
Prostitution	0	0	0	
Prostitution Assisting/Promoting	0	0	0	
Weapon Law Violations	1	1	2	(
Total Group A Offenses	178	31	28	(



University of Memphis - 2008

2007 Population Estimate	21,693
Offense Overview	
Offense Total	330
Number Cleared	63
Percent Cleared	19.09 %
Group A Crimes per 100,000 population	1,521.2
Arrest Overview	
Total Arrests	78
Adult Arrests	71
Juvenile Arrests	7
Unknown Age	0
Arrests per 100,000 population	359.6
Average number offenses/incident	1.05

Domestic Violence Victims		
Offense	Reported	Cleared
Murder	0	0
Aggravated Assault	1	1
Simple Assault	21	16
Intimidation	5	0
Stalking	0	0
Forcible Rape	0	0
Forcible Sodomy	0	O
Sexual Assault W/Object	0	C
Forcible Fondling	0	C
Incest	0	0
Statutory Rape	0	o c
Kidnaping/Abduction	0	C
Total	27	17

TIBRS Group B Arrests		
Offense	Adult	Juvenile
Bad Checks	0	0
Curfew/Vagrancy	0	0
Disorderly Conduct	1	0
DUI	2	0
Drunkenness	2	0
Family-Non Violent	0	0
Liquor Law Violations	8	0
Peeping Tom	0	0
Runaway	0	0
Trespass	14	1
All Other Offenses	3	0
Total Group B	30	1

	Offenses		Arrests	
TIBRS Group A Offenses	Reported	Cleared	Adult	Juvenile
Crimes Against Persons				
Murder	0	0	0	0
Negligent Manslaughter	0	0	0	0
Kidnaping/Abduction	1	1	2	0
Forcible Rape	0	0	0	0
Forcible Sodomy	0	0	0	0
Sexual Assault W/Object	0	0	0	0
Forcible Fondling	0	0	0	0
Incest	0	0	0	0
Statutory Rape	0	0	0	0
Aggravated Assault	1	1	1	0
Simple Assault	36	26	18	1
Intimidation	28	3	2	0
Stalking	0	0	0	0
Crimes Against Property				
Arson	0	0	0	0
Bribery	0	0	0	0
Burglary	38	7	1	0
Counterfeiting/Forgery	3	0	0	0
Destruction/Damage/Vandalism	78	2	0	3
Embezzlement	0	0	0	0
Extortion/Blackmail	0	0	0	0
Fraud - False Pretenses	3	1	0	0
Fraud - Credit Card/ATM	4	0	0	0
Fraud - Impersonation	1	0	0	0
Fraud - Welfare	0	0	0	0
Fraud - Wire	0	0	0	0
Motor Vehicle Theft	6	0	0	0
Robbery	2	1	0	0
Stolen Property Offenses	0	0	0	0
Theft - Pocket-picking	0	0	0	0
Theft - Purse Snatching	0	0	0	0
Theft - Shoplifting	4	2	2	1
Theft From Building	57	5	2	0
Theft From Coin Machine	4	1	1	0
Theft From Motor Vehicle	15	1	0	0
Theft of Motor Vehicle Parts	20	1	3	0
Theft - All Other Larceny	17	0	0	1
Crimes Against Society				
Drug/Narcotic Violations	8	7	7	0
Drug/Narcotic Equipment Violations	2	2	1	0
Gambling - Betting/Wagering	0	0	0	0
Gambling - Operating/Promoting	0	0	0	0
Gambling - Equipment Violations	0	0	0	0
Gambling - Sports Tampering	0	0	0	0
Pornography/Obscene Material	0	0	0	0
Prostitution	0	0	0	0
Prostitution Assisting/Promoting	0	0	0	0
Weapon Law Violations	2	2	1	0
Total Group A Offenses	330	63	41	6
Total Group A Offenses	330	93	#1	•



University of Tennessee at Chattanooga - 2008

2007 Population Estimate	8,545
Offense Overview	
Offense Total	378
Number Cleared	129
Percent Cleared	34.13 %
Group A Crimes per 100,000 population	4,423.6
Arrest Overview	
Total Arrests	394
Adult Arrests	389
Juvenile Arrests	5
Unknown Age	0
Arrests per 100,000 population	4,610.9
Average number offenses/incident	1.13

Domestic Violence Victims		
Offense	Reported	Cleared
Murder	0	0
Aggravated Assault	0	0
Simple Assault	2	2
Intimidation	0	0
Stalking	0	0
Forcible Rape	0	0
Forcible Sodomy	0	0
Sexual Assault W/Object	0	0
Forcible Fondling	0	0
Incest	0	0
Statutory Rape	0	0
Kidnaping/Abduction	0	0
Total	2	2

TIBRS Group B Arrests		
Offense	Adult	Juvenile
Bad Checks	0	0
Curfew/Vagrancy	0	0
Disorderly Conduct	20	0
DUI	12	0
Drunkenness	31	0
Family-Non Violent	0	0
Liquor Law Violations	168	1
Peeping Tom	0	0
Runaway	0	0
Trespass	26	0
All Other Offenses	9	1
Total Group B	266	2

	Offer	nses	Arre	ests
TIBRS Group A Offenses	Reported	Cleared	Adult	Juvenile
Crimes Against Persons				
Murder	0	0	0	0
Negligent Manslaughter	0	0	0	0
Kidnaping/Abduction	0	0	0	0
Forcible Rape	0	0	0	0
Forcible Sodomy	0	0	0	0
Sexual Assault W/Object	0	0	0	0
Forcible Fondling	0	0	0	0
Incest	0	0	0	0
Statutory Rape	0	0	0	0
Aggravated Assault	1	0	0	0
Simple Assault	15	11	10	0
Intimidation	6	0	0	0
Stalking	1	0	0	0
Crimes Against Property	<u>'</u>			
Arson	0	0	0	0
Bribery	0	0	0	0
Burglary	43	7	8	
• •	1	1	1	0
Counterfeiting/Forgery		4		0
Destruction/Damage/Vandalism	73		3	0
Embezzlement	0	0	0	0
Extortion/Blackmail	0	0	0	0
Fraud - False Pretenses	0	0	3	0
Fraud - Credit Card/ATM	2	1	2	0
Fraud - Impersonation	3	3	2	0
Fraud - Welfare	0	0	0	0
Fraud - Wire	0	0	0	0
Motor Vehicle Theft	3	0	0	0
Robbery	0	0	0	0
Stolen Property Offenses	0	0	0	0
Theft - Pocket-picking	0	0	0	0
Theft - Purse Snatching	0	0	0	0
Theft - Shoplifting	1	0	0	0
Theft From Building	49	4	4	0
Theft From Coin Machine	2	1	0	0
Theft From Motor Vehicle	43	1	1	0
Theft of Motor Vehicle Parts	14	0	0	0
Theft - All Other Larceny	31	8	6	0
Crimes Against Society				
Drug/Narcotic Violations	56	55	70	1
Drug/Narcotic Equipment Violations	28	28	11	1
Gambling - Betting/Wagering	0	0	0	0
Gambling - Operating/Promoting	0	0	0	0
Gambling - Equipment Violations	0	0	0	0
Gambling - Sports Tampering	0	0	0	0
Pornography/Obscene Material	0	0	0	0
Prostitution	0	0	0	0
Prostitution Assisting/Promoting	0	0	0	0
Weapon Law Violations	6	5	2	1
Total Group A Offenses	378	129	123	3



University of Tennessee at Knoxville - 2008

2007 Population Estimate	32,171
Offense Overview	
Offense Total	423
Number Cleared	38
Percent Cleared	8.98 %
Group A Crimes per 100,000 population	1,314.8
Arrest Overview	
Total Arrests	399
Adult Arrests	397
Juvenile Arrests	2
Unknown Age	0
Arrests per 100,000 population	1,240.2
Average number offenses/incident	1.01

Domestic Violence Victims		
Offense	Reported	Cleared
Murder	0	0
Aggravated Assault	0	0
Simple Assault	0	0
Intimidation	0	0
Stalking	0	0
Forcible Rape	0	0
Forcible Sodomy	0	0
Sexual Assault W/Object	0	0
Forcible Fondling	0	0
Incest	0	0
Statutory Rape	0	0
Kidnaping/Abduction	0	0
Total	0	0

TIBRS Group B Arrests		
Offense	Adult	Juvenile
Bad Checks	0	0
Curfew/Vagrancy	0	0
Disorderly Conduct	0	0
DUI	61	0
Drunkenness	133	0
Family-Non Violent	1	0
Liquor Law Violations	144	0
Peeping Tom	0	0
Runaway	0	0
Trespass	15	0
All Other Offenses	0	0
Total Group B	354	0

	Offer	nses	Arre	ests
TIBRS Group A Offenses	Reported	Cleared	Adult	Juvenile
Crimes Against Persons				
Murder	0	0	0	0
Negligent Manslaughter	0	0	0	0
Kidnaping/Abduction	0	0	0	0
Forcible Rape	1	0	0	0
Forcible Sodomy	0	0	0	0
Sexual Assault W/Object	0	0	0	0
Forcible Fondling	0	0	0	0
Incest	0	0	0	0
Statutory Rape	0	0	0	0
Aggravated Assault	0	0	0	0
Simple Assault	12	5	2	0
Intimidation	2	0	0	0
Stalking	0	0	0	0
Crimes Against Property				
Arson	2	0	0	0
Bribery	0	0	0	0
Burglary	5	1	3	0
Counterfeiting/Forgery	0	0	0	0
Destruction/Damage/Vandalism	79	3	3	0
 Embezzlement	0	0	0	0
Extortion/Blackmail	0	0	0	0
Fraud - False Pretenses	0	0	0	0
Fraud - Credit Card/ATM	0	0	0	0
Fraud - Impersonation	0	0	0	0
Fraud - Welfare	0	0	0	0
Fraud - Wire	0	0	0	0
Motor Vehicle Theft	5	0	0	0
Robbery	2	1	1	0
Stolen Property Offenses	0	0	0	0
Theft - Pocket-picking	1	0	0	0
Theft - Purse Snatching	0	0	0	0
Theft - Shoplifting	5	0	0	0
Theft From Building	45	0	0	0
Theft From Coin Machine	0	0	0	0
Theft From Motor Vehicle	60	2	2	1
Theft of Motor Vehicle Parts	2	0	0	0
Theft - All Other Larceny	147	2	4	0
Crimes Against Society				
Drug/Narcotic Violations	43	18	22	1
Drug/Narcotic Equipment Violations	12	6	6	0
Gambling - Betting/Wagering	0	0	0	0
Gambling - Operating/Promoting	0	0	0	0
Gambling - Equipment Violations	0	0	0	0
Gambling - Sports Tampering		0	0	0
Pornography/Obscene Material	0	0	0	0
Prostitution	0	0	0	0
Prostitution Assisting/Promoting	0	0	0	0
Weapon Law Violations	0	0	0	0
Total Group A Offenses	423	38	43	2
Total Group A Offenses	423	38	43	2



University of Tennessee at Martin - 2008

7,105
141
53
37.59 %
1,984.5
98
91
7
0
1,379.3
1.06

Domestic Violence Victims		
Offense	Reported	Cleared
Murder	0	0
Aggravated Assault	0	0
Simple Assault	5	5
Intimidation	2	2
Stalking	0	0
Forcible Rape	0	0
Forcible Sodomy	0	0
Sexual Assault W/Object	0	0
Forcible Fondling	0	0
Incest	0	0
Statutory Rape	0	0
Kidnaping/Abduction	0	0
Total	7	7

TIBRS Group B Arrests		
Offense	Adult	Juvenile
Bad Checks	0	0
Curfew/Vagrancy	0	0
Disorderly Conduct	5	0
DUI	9	0
Drunkenness	3	0
Family-Non Violent	0	0
Liquor Law Violations	32	5
Peeping Tom	0	0
Runaway	0	0
Trespass	1	0
All Other Offenses	1	0
Total Group B	51	5

	Offer	nses	Arre	ests
TIBRS Group A Offenses	Reported	Cleared	Adult	Juvenile
Crimes Against Persons				
Murder	0	0	0	(
Negligent Manslaughter	0	0	0	(
Kidnaping/Abduction	0	0	0	(
Forcible Rape	0	0	0	(
Forcible Sodomy	0	0	0	(
Sexual Assault W/Object	0	0	0	(
Forcible Fondling	0	0	0	
Incest	0	0	0	
Statutory Rape	0	0	0	
Aggravated Assault	1	1	1	
Simple Assault	12	12	3	
Intimidation	4	4	2	
Stalking	1	1	1	
Crimes Against Property				
Arson	0	0	0	
Bribery	0	0	0	
Burglary	8	2	1	
Counterfeiting/Forgery	2	2	0	
Destruction/Damage/Vandalism	20	5	2	
Embezzlement	0	0	0	
Extortion/Blackmail		0	0	
Fraud - False Pretenses		0	0	
Fraud - Paise Freterises Fraud - Credit Card/ATM	1	1	0	
Fraud - Impersonation	0	0	0	
Fraud - Melfare		0	0	
Fraud - Wellare Fraud - Wire	0	0	0	
Motor Vehicle Theft		_		
Robbery	0	0	0	
•		_		
Stolen Property Offenses	0	0	0	
Theft - Pocket-picking	0	0	0	
Theft - Purse Snatching		ŭ	0	
Theft - Shoplifting	0	0	0	
Theft From Building	37	11	10	
Theft From Coin Machine	2	1	4	
Theft From Motor Vehicle	15	0	0	
Theft of Motor Vehicle Parts	11	0	0	
Theft - All Other Larceny Crimes Against Society	17	3	2	
	5	E	10	
Drug/Narcotic Violations	5	5	12	
Drug/Narcotic Equipment Violations	5	5	2	
Gambling - Betting/Wagering	0	0	0	
Gambling - Operating/Promoting	0	0	0	
Gambling - Equipment Violations	0	0	0	
Gambling - Sports Tampering	0	0	0	
Pornography/Obscene Material	0	0	0	
Prostitution	0	0	0	
Prostitution Assisting/Promoting	0	0	0	
Weapon Law Violations	0	0	0	
Total Group A Offenses	141	53	40	



University of Tennessee at Memphis - 2008

2007 Population Estimate	4,809
Offense Overview	
Offense Total	125
Number Cleared	8
Percent Cleared	6.40 %
Group A Crimes per 100,000 population	2,599.3
Arrest Overview	
Total Arrests	21
Adult Arrests	20
Juvenile Arrests	1
Unknown Age	0
Arrests per 100,000 population	436.7
Average number offenses/incident	1.05

Domestic Violence Victims		
Offense	Reported	Cleared
Murder	0	0
Aggravated Assault	0	0
Simple Assault	0	0
Intimidation	1	0
Stalking	0	0
Forcible Rape	0	0
Forcible Sodomy	0	0
Sexual Assault W/Object	0	0
Forcible Fondling	0	0
Incest	0	0
Statutory Rape	0	0
Kidnaping/Abduction	0	0
Total	1	0

TIBRS Group B Arrests		
Offense	Adult	Juvenile
Bad Checks	0	0
Curfew/Vagrancy	0	0
Disorderly Conduct	1	0
DUI	0	0
Drunkenness	2	0
Family-Non Violent	0	0
Liquor Law Violations	0	0
Peeping Tom	0	0
Runaway	0	0
Trespass	9	0
All Other Offenses	1	0
Total Group B	13	0

	Offenses		Arrests	
TIBRS Group A Offenses	Reported	Cleared	Adult	Juvenile
Crimes Against Persons				
Murder	0	0	0	0
Negligent Manslaughter	0	0	0	0
Kidnaping/Abduction	0	0	0	0
Forcible Rape	0	0	0	0
Forcible Sodomy	0	0	0	0
Sexual Assault W/Object	0	0	0	0
Forcible Fondling	0	0	0	0
Incest	0	0	0	0
Statutory Rape	0	0	0	0
Aggravated Assault	3	2	1	0
Simple Assault	4	2	2	0
Intimidation	5	0	0	0
Stalking	0	0	0	0
Crimes Against Property				
Arson	0	0	0	0
Bribery	0	0	0	0
Burglary	7	0	0	0
Counterfeiting/Forgery	2	0	0	0
Destruction/Damage/Vandalism	7	1	1	0
Embezzlement	0	0	0	0
Extortion/Blackmail	0	0	0	0
Fraud - False Pretenses	1	0	0	0
Fraud - Credit Card/ATM	1	0	0	0
Fraud - Impersonation	0	0	0	0
Fraud - Welfare	0	0	0	0
Fraud - Wire	0	0	0	0
Motor Vehicle Theft	2	0	0	0
Robbery	2	1	1	1
Stolen Property Offenses	0	0	0	0
Theft - Pocket-picking	0	0	0	0
Theft - Purse Snatching		0	0	0
Theft - Shoplifting	1	1	1	0
Theft From Building	44	0	0	0
Theft From Coin Machine	1	0	0	0
Theft From Motor Vehicle	19	0	0	0
Theft of Motor Vehicle Parts	23	1	1	0
Theft - All Other Larceny	2	0	0	0
Crimes Against Society				
Drug/Narcotic Violations	0	0	0	0
Drug/Narcotic Equipment Violations		0	0	0
Gambling - Betting/Wagering	0	0	0	0
Gambling - Operating/Promoting	0	0	0	0
Gambling - Equipment Violations		0	0	0
Gambling - Sports Tampering		0	0	0
Pornography/Obscene Material	0	0	0	0
Prostitution		0	0	0
Prostitution Assisting/Promoting	0	0	0	0
Weapon Law Violations	0	0	0	0
Total Group A Offenses	125	8	7	1
- Juli Ordup A Offchiscs	123	•	'	



University of the South - 2008

2007 Population Estimate	2,227
Offense Overview	
Offense Total	199
Number Cleared	94
Percent Cleared	47.24 %
Group A Crimes per 100,000 population	8,935.8
Arrest Overview	
Total Arrests	242
Adult Arrests	238
Juvenile Arrests	4
Unknown Age	0
Arrests per 100,000 population	10,866.6
Average number offenses/incident	1.20

Domestic Violence Victims		
Offense	Reported	Cleared
Murder	0	0
Aggravated Assault	0	0
Simple Assault	0	0
Intimidation	0	0
Stalking	0	0
Forcible Rape	0	0
Forcible Sodomy	0	0
Sexual Assault W/Object	0	0
Forcible Fondling	0	0
Incest	0	0
Statutory Rape	0	0
Kidnaping/Abduction	0	0
Total	0	0

TIBRS Group B Arrests		
Offense	Adult	Juvenile
Bad Checks	0	0
Curfew/Vagrancy	0	0
Disorderly Conduct	20	1
DUI	5	1
Drunkenness	1	0
Family-Non Violent	0	0
Liquor Law Violations	114	1
Peeping Tom	0	0
Runaway	0	0
Trespass	8	0
All Other Offenses	15	1
Total Group B	163	4

	Offenses Arre			Arrests	
TIBRS Group A Offenses	Reported	Cleared	Adult	Juvenile	
Crimes Against Persons					
Murder	0	0	0	0	
Negligent Manslaughter	0	0	0	0	
Kidnaping/Abduction	0	0	0	0	
Forcible Rape	0	0	0	0	
Forcible Sodomy	0	0	0	0	
Sexual Assault W/Object	0	0	0	0	
Forcible Fondling	0	0	0	0	
Incest	0	0	0	0	
Statutory Rape	0	0	0	0	
Aggravated Assault	0	0	0	0	
Simple Assault	3	1	1	0	
Intimidation	0	0	0	0	
Stalking	0	0	0	0	
Crimes Against Property					
Arson	0	0	0	0	
Bribery	0	0	0	0	
Burglary	23	1	1	0	
Counterfeiting/Forgery	0	0	0	0	
Destruction/Damage/Vandalism	26	6	8	0	
Embezzlement	0	0	0	0	
Extortion/Blackmail	0	0	0	0	
Fraud - False Pretenses	0	0	0	0	
Fraud - Credit Card/ATM		0	0	0	
Fraud - Impersonation	0	0	0	0	
Fraud - Welfare		0	0	0	
Fraud - Wire		0	0	0	
Motor Vehicle Theft		0	0	0	
Robbery	0	0	0	0	
Stolen Property Offenses		0	0	0	
Theft - Pocket-picking	0	0	0	0	
Theft - Purse Snatching		0	0	0	
Theft - Shoplifting		0	0	0	
Theft From Building	36	6	2	0	
Theft From Coin Machine	0	0	0	0	
Theft From Motor Vehicle	6	2	2	0	
Theft of Motor Vehicle Parts		0	0	0	
Theft - All Other Larceny	18	0	0	0	
Crimes Against Society	10	O	O	O	
	40	27	10	0	
Drug/Narcotic Violations	40	37	19	0	
Drug/Narcotic Equipment Violations	41	38		0	
Gambling - Betting/Wagering	0	0	0	0	
Gambling - Operating/Promoting	0	0	0	0	
Gambling - Equipment Violations	0	0	0	0	
Gambling - Sports Tampering	0	0	0	0	
Pornography/Obscene Material	0	0	0	0	
Prostitution	0	0	0	0	
Prostitution Assisting/Promoting	0	0	0	0	
Weapon Law Violations	3	3	3	0	
Total Group A Offenses	199	94	75	0	



Vanderbilt University - 2008

383
305
%
7.8
646
33
13
0
7.3
.10

Domestic Violence Victims		
Offense	Reported	Cleared
Murder	0	0
Aggravated Assault	1	1
Simple Assault	17	14
Intimidation	6	4
Stalking	1	1
Forcible Rape	0	0
Forcible Sodomy	0	0
Sexual Assault W/Object	0	0
Forcible Fondling	0	0
Incest	0	0
Statutory Rape	0	0
Kidnaping/Abduction	0	0
Total	25	20

TIBRS Group B Arrests		
Offense	Adult	Juvenile
Bad Checks	1	0
Curfew/Vagrancy	0	0
Disorderly Conduct	19	1
DUI	81	0
Drunkenness	116	1
Family-Non Violent	0	0
Liquor Law Violations	178	5
Peeping Tom	0	0
Runaway	0	0
Trespass	66	1
All Other Offenses	6	0
Total Group B	467	8

	Offenses		Arrests	
TIBRS Group A Offenses	Reported	Cleared	Adult	Juvenile
Crimes Against Persons				
Murder	0	0	0	0
Negligent Manslaughter	0	0	0	0
Kidnaping/Abduction	0	0	0	0
Forcible Rape	1	0	0	0
Forcible Sodomy	0	0	0	0
Sexual Assault W/Object	1	1	0	0
Forcible Fondling	2	0	0	0
Incest	0	0	0	0
Statutory Rape	0	0	0	0
Aggravated Assault	11	10	3	0
Simple Assault	90	66	9	1
Intimidation	37	13	1	0
Stalking	3	3	0	0
Crimes Against Property				
Arson	0	0	0	0
Bribery	0	0	0	0
Burglary	30	8	7	1
Counterfeiting/Forgery	11	5	4	0
Destruction/Damage/Vandalism	74	11	3	0
Embezzlement	5	2	0	0
Extortion/Blackmail	1	0	0	0
Fraud - False Pretenses	4	2	0	0
Fraud - Credit Card/ATM	3	1	1	0
Fraud - Impersonation	10	9	8	0
Fraud - Welfare	0	0	0	0
Fraud - Wire	1	1	1	0
Motor Vehicle Theft	6	2	1	0
Robbery	2	1	2	0
Stolen Property Offenses	5	3	2	0
Theft - Pocket-picking	1	0	0	0
Theft - Purse Snatching	2	0	0	1
Theft - Shoplifting	5	2	1	0
Theft From Building	247	21	8	0
Theft From Coin Machine	5	1	2	0
Theft From Motor Vehicle	90	8	6	0
Theft of Motor Vehicle Parts	24	0	0	0
Theft - All Other Larceny	62	6	5	0
Crimes Against Society	02	O	o o	U U
Drug/Narcotic Violations	93	80	81	3
Drug/Narcotic Equipment Violations	48	41	17	0
Gambling - Betting/Wagering	0	0		0
			0	
Gambling - Operating/Promoting Gambling - Equipment Violations	0	0	0	
- · · ·		0		
Gambling - Sports Tampering	0		0	0
Pornography/Obscene Material Prostitution	0	0	0	0
	0	0	0	0
Prostitution Assisting/Promoting	0	0	0	0
Weapon Law Violations	9	8	4	0
Total Group A Offenses	883	305	166	5



Volunteer State Community College - 2008

2007 Population Estimate	7,754
Offense Overview	
Offense Total	25
Number Cleared	1
Percent Cleared	4.00 %
Group A Crimes per 100,000 population	322.4
Arrest Overview	
Total Arrests	2
Adult Arrests	2
Juvenile Arrests	0
Unknown Age	0
Arrests per 100,000 population	25.8
Average number offenses/incident	1.04

Domestic Violence Victims		
Offense	Reported	Cleared
Murder	0	0
Aggravated Assault	0	0
Simple Assault	0	0
Intimidation	0	0
Stalking	0	0
Forcible Rape	0	0
Forcible Sodomy	0	0
Sexual Assault W/Object	0	0
Forcible Fondling	0	0
Incest	0	0
Statutory Rape	0	0
Kidnaping/Abduction	0	0
Total	0	0

TIBRS Group B Arrests		
Offense	Adult	Juvenile
Bad Checks	0	0
Curfew/Vagrancy	0	0
Disorderly Conduct	1	0
DUI	0	0
Drunkenness	0	0
Family-Non Violent	0	0
Liquor Law Violations	0	0
Peeping Tom	0	0
Runaway	0	0
Trespass	0	0
All Other Offenses	0	0
Total Group B	1	0

	Offenses		Arrests	
TIBRS Group A Offenses	Reported	Cleared	Adult	Juvenile
Crimes Against Persons				
Murder	0	0	0	(
Negligent Manslaughter	0	0	0	(
Kidnaping/Abduction	0	0	0	(
Forcible Rape	0	0	0	(
Forcible Sodomy	0	0	0	(
Sexual Assault W/Object	0	0	0	(
Forcible Fondling	0	0	0	
Incest	0	0	0	
Statutory Rape	0	0	0	
Aggravated Assault		0	0	
Simple Assault		0	0	
Intimidation	0	0	0	
Stalking		0	0	
Crimes Against Property	· ·	O	Ü	
Arson	0	0	0	
Bribery	1			
•	0	0	0	
Burglary	0	0	0	'
Counterfeiting/Forgery	0	0	0	
Destruction/Damage/Vandalism	13	1	1	
Embezzlement	0	0	0	
Extortion/Blackmail	0	0	0	
Fraud - False Pretenses	0	0	0	
Fraud - Credit Card/ATM	0	0	0	
Fraud - Impersonation	0	0	0	
Fraud - Welfare	0	0	0	
Fraud - Wire	0	0	0	
Motor Vehicle Theft	0	0	0	
Robbery	0	0	0	
Stolen Property Offenses	0	0	0	
Theft - Pocket-picking	0	0	0	
Theft - Purse Snatching	0	0	0	
Theft - Shoplifting	0	0	0	
Theft From Building	9	0	0	
Theft From Coin Machine	0	0	0	
Theft From Motor Vehicle	1	0	0	
Theft of Motor Vehicle Parts	0	0	0	
Theft - All Other Larceny	1	0	0	
Crimes Against Society				
Drug/Narcotic Violations	0	0	0	
Drug/Narcotic Equipment Violations	0	0	0	
Gambling - Betting/Wagering	0	0	0	
Gambling - Operating/Promoting	0	0	0	
Gambling - Equipment Violations	0	0	0	
Gambling - Sports Tampering	0	0	0	
Pornography/Obscene Material	0	0	0	
Prostitution	0	0	0	
Prostitution Assisting/Promoting	0	0	0	
Weapon Law Violations	0	0	0	
Total Group A Offenses	25	1	1	



Walters State Community College - 2008

2007 Population Estimate	5,305
Offense Overview	
Offense Total	19
Number Cleared	3
Percent Cleared	15.79 %
Group A Crimes per 100,000 population	358.2
Arrest Overview	
Total Arrests	3
Adult Arrests	3
Juvenile Arrests	0
Unknown Age	0
Arrests per 100,000 population	56.6
Average number offenses/incident	1.00

Domestic Violence Victims		
Offense	Reported	Cleared
Murder	0	0
Aggravated Assault	0	0
Simple Assault	0	0
Intimidation	0	0
Stalking	1	0
Forcible Rape	0	0
Forcible Sodomy	0	0
Sexual Assault W/Object	0	0
Forcible Fondling	0	0
Incest	0	0
Statutory Rape	0	0
Kidnaping/Abduction	0	0
Total	1	0

TIBRS Group B Arrests		
Offense	Adult	Juvenile
Bad Checks	0	0
Curfew/Vagrancy	0	0
Disorderly Conduct	0	0
DUI	0	0
Drunkenness	0	0
Family-Non Violent	0	0
Liquor Law Violations	0	0
Peeping Tom	0	0
Runaway	0	0
Trespass	0	0
All Other Offenses	0	0
Total Group B	0	0

	Offenses		Arrests	
TIBRS Group A Offenses	Reported	Cleared	Adult	Juvenile
Crimes Against Persons				
Murder	0	0	0	0
Negligent Manslaughter	0	0	0	0
Kidnaping/Abduction	0	0	0	0
Forcible Rape	0	0	0	0
Forcible Sodomy	0	0	0	0
Sexual Assault W/Object	0	0	0	0
Forcible Fondling	0	0	0	0
Incest	0	0	0	0
Statutory Rape	0	0	0	0
Aggravated Assault	0	0	0	0
Simple Assault	0	0	0	0
Intimidation	2	0	0	0
Stalking	1	0	0	0
Crimes Against Property				
Arson	0	0	0	0
Bribery	0	0	0	
Burglary		0	0	0
Counterfeiting/Forgery	0	0	0	0
Destruction/Damage/Vandalism	1	0	0	0
Embezzlement	'	1	1	
Extortion/Blackmail		-	0	0
Fraud - False Pretenses	0	0		
Fraud - Faise Pretenses Fraud - Credit Card/ATM	0	0	0	0
	0	_	0	0
Fraud - Impersonation Fraud - Welfare	0	0	0	0 0
	0	_	0	_
Fraud - Wire	0	0	0	0
Motor Vehicle Theft	0	0	0	0
Robbery	0	0	0	0
Stolen Property Offenses	0	0	0	0
Theft - Pocket-picking	0	0	0	0
Theft - Purse Snatching	0	0	0	0
Theft - Shoplifting	0	0	0	0
Theft From Building	8	1	1	0
Theft From Coin Machine	0	0	0	0
Theft From Motor Vehicle	1	0	0	0
Theft of Motor Vehicle Parts	1	0	0	0
Theft - All Other Larceny	0	0	0	0
Crimes Against Society				
Drug/Narcotic Violations	1	0	0	0
Drug/Narcotic Equipment Violations	0	0	0	0
Gambling - Betting/Wagering	0	0	0	0
Gambling - Operating/Promoting	0	0	0	0
Gambling - Equipment Violations	0	0	0	0
Gambling - Sports Tampering	0	0	0	0
Pornography/Obscene Material	3	1	1	0
Prostitution	0	0	0	0
Prostitution Assisting/Promoting	0	0	0	0
Weapon Law Violations	0	0	0	0
Total Group A Offenses	19	3	3	0



TASK FORCES



2007 Population Estimate	N/A
Offense Overview	
Offense Total	125
Number Cleared	125
Percent Cleared	100.00 %
Group A Crimes per 100,000 population	N/A
Arrest Overview	
Total Arrests	117
Adult Arrests	114
Juvenile Arrests	3
Unknown Age	0
Arrests per 100,000 population	N/A
Average number offenses/incident	1.34

Domestic Violence Victims		
Offense	Reported	Cleared
Murder	0	0
Aggravated Assault	0	0
Simple Assault	0	0
Intimidation	0	0
Stalking	0	0
Forcible Rape	0	0
Forcible Sodomy	0	0
Sexual Assault W/Object	0	0
Forcible Fondling	0	0
Incest	0	0
Statutory Rape	0	0
Kidnaping/Abduction	0	0
Total	0	0

TIBRS Group B Arrests		
Offense	Adult	Juvenile
Bad Checks	0	0
Curfew/Vagrancy	0	0
Disorderly Conduct	0	0
DUI	0	0
Drunkenness	0	0
Family-Non Violent	2	0
Liquor Law Violations	0	0
Peeping Tom	0	0
Runaway	0	0
Trespass	0	0
All Other Offenses	0	0
Total Group B	2	0

	Offenses Arrests				Offenses		ests
TIBRS Group A Offenses	Reported	Cleared	Adult	Juvenile			
Crimes Against Persons							
Murder	0	0	0	0			
Negligent Manslaughter		0	0	0			
Kidnaping/Abduction		0	0	0			
Forcible Rape		0	0	0			
Forcible Sodomy		0	0	0			
Sexual Assault W/Object		0	0	0			
Forcible Fondling		0	0	0			
Incest		0	0				
		0	0	0			
Statutory Rape			0	0			
Aggravated Assault		0	_	0			
Simple Assault Intimidation	0	0	0	0			
	0	0	0	0			
Stalking	0	0	0	0			
Crimes Against Property							
Arson	0	0	0	0			
Bribery	0	0	0	0			
Burglary	0	0	0	0			
Counterfeiting/Forgery	0	0	0	0			
Destruction/Damage/Vandalism	0	0	0	0			
Embezzlement	0	0	0	0			
Extortion/Blackmail	0	0	0	0			
Fraud - False Pretenses	0	0	0	0			
Fraud - Credit Card/ATM	0	0	0	0			
Fraud - Impersonation	4	4	2	1			
Fraud - Welfare	0	0	0	0			
Fraud - Wire	0	0	0	0			
Motor Vehicle Theft	0	0	0	0			
Robbery	0	0	0	0			
Stolen Property Offenses	1	1	0	0			
Theft - Pocket-picking	0	0	0	0			
Theft - Purse Snatching	0	0	0	0			
Theft - Shoplifting	0	0	0	0			
Theft From Building	0	0	0	0			
Theft From Coin Machine	0	0	0	0			
Theft From Motor Vehicle	0	0	0	0			
Theft of Motor Vehicle Parts	0	0	0	0			
Theft - All Other Larceny	0	0	0	0			
Crimes Against Society							
Drug/Narcotic Violations	88	88	103	2			
Drug/Narcotic Equipment Violations	28	28	5	0			
Gambling - Betting/Wagering	0	0	0	0			
Gambling - Operating/Promoting	0	0	0	0			
Gambling - Equipment Violations	0	0	0	0			
Gambling - Sports Tampering	0	0	0	0			
Pornography/Obscene Material	0	0	0	0			
Prostitution	0	0	0	0			
Prostitution Assisting/Promoting	0	0	0	0			
Weapon Law Violations	4	4	2	0			
Total Group A Offenses	125	125	112	3			



2007 Population Estimate	N/A
Offense Overview	
Offense Total	66
Number Cleared	32
Percent Cleared	48.48 %
Group A Crimes per 100,000 population	N/A
Arrest Overview	
Total Arrests	33
Adult Arrests	33
Juvenile Arrests	0
Unknown Age	0
Arrests per 100,000 population	N/A
Average number offenses/incident	1.25

Domestic Violence Victims		
Offense	Reported	Cleared
Murder	0	0
Aggravated Assault	0	0
Simple Assault	0	0
Intimidation	0	0
Stalking	0	0
Forcible Rape	0	0
Forcible Sodomy	0	0
Sexual Assault W/Object	0	0
Forcible Fondling	0	0
Incest	0	0
Statutory Rape	0	0
Kidnaping/Abduction	0	0
Total	0	0

TIBRS Group B Arrests		
Offense	Adult	Juvenile
Bad Checks	0	0
Curfew/Vagrancy	0	0
Disorderly Conduct	0	0
DUI	0	0
Drunkenness	0	0
Family-Non Violent	0	0
Liquor Law Violations	0	0
Peeping Tom	0	0
Runaway	0	0
Trespass	1	0
All Other Offenses	2	0
Total Group B	3	0

Crimes Against Persons		Offer	nses	Arre	Arrests	
Murder 0 0 0 Negligent Manslaughter 0 0 0 Kidnaping/Abduction 0 0 0 Forcible Rape 0 0 0 Forcible Rape 0 0 0 Forcible Fondling 0 0 0 Incest 0 0 0 Statutory Rape 0 0 0 Aggravated Assault 0 0 0 Simple Assault 0 0 0 Intimidation 0 0 0 Stalking 0 0 0 Stalking 0 0 0 Stalking 0 0 0 Crimes Against Property Arson 0 0 0 Stall Property Crimes Against Property Crimes Against Property Crimes Against Property Crimes Against Against Against Society	TIBRS Group A Offenses	Reported	Cleared	Adult	Juvenile	
Negligent Manslaughter	Crimes Against Persons					
Kidnaping/Abduction 0 0 0 Forcible Rape 0 0 0 Forcible Sodomy 0 0 0 Sexual Assault W/Object 0 0 0 Forcible Fondling 0 0 0 Incest 0 0 0 Statutory Rape 0 0 0 Aggravated Assault 0 0 0 Simple Assault 0 0 0 Intimidation 0 0 0 Stalking 0 0 0 Intimidation 0 0 0 Stalking 0 0 0 Ostalking 0 0 0 Arson 0 0 0 Burglary 0 0 0 Counterfeiting/Forgery 0 0 0 Destruction/Damage/Vandalism 0 0 0 Extortion/Elackmail 0 0 0 <td>Murder</td> <td>0</td> <td>0</td> <td>0</td> <td>0</td>	Murder	0	0	0	0	
Kidnaping/Abduction 0 0 0 Forcible Rape 0 0 0 Forcible Sodomy 0 0 0 Sexual Assault W/Object 0 0 0 Forcible Fondling 0 0 0 Incest 0 0 0 Statutory Rape 0 0 0 Aggravated Assault 0 0 0 Simple Assault 0 0 0 Intimidation 0 0 0 Stalking 0 0 0 Intimidation 0 0 0 Stalking 0 0 0 Ostalking 0 0 0 Arson 0 0 0 Burglary 0 0 0 Counterfeiting/Forgery 0 0 0 Destruction/Damage/Vandalism 0 0 0 Extortion/Elackmail 0 0 0 <td>Negligent Manslaughter</td> <td>0</td> <td>0</td> <td>0</td> <td>0</td>	Negligent Manslaughter	0	0	0	0	
Forcible Rape Forcible Sodomy Forcible Sodomy Forcible Sodomy Forcible Sodomy Forcible Sodomy Forcible Fondling Forcible				0	0	
Forcible Sodomy	· -		0	0	0	
Sexual Assault W/Object 0 0 0 Forcible Fondling 0 0 0 Incest 0 0 0 Statutory Rape 0 0 0 Aggravated Assault 0 0 0 Intimidation 0 0 0 Simple Assault 0 0 0 Intimidation 0 0 0 Stalking 0 0 0 Orimes Against Property 0 0 0 Arson 0 0 0 Bribery 0 0 0 Burglary 0 0 0 Counterfeiting/Forgery 0 0 0 Destruction/Damage/Vandalism 0 0 0 Emberglary 0 0 0 0 Extortion/Blackmail 0 0 0 0 Extortion/Blackmail 0 0 0 0 Fraud - C			_		0	
Forcible Fondling	•				0	
Incest	· ·		_		0	
Statutory Rape 0 0 0 Aggravated Assault 0 0 0 Simple Assault 0 0 0 Intimidation 0 0 0 Stalking 0 0 0 Crimes Against Property Arson 0 0 0 Bribery 0 0 0 Burglary 0 0 0 Counterfeiting/Forgery 0 0 0 Destruction/Damage/Vandalism 0 0 0 Embezzlement 0 0 0 0 Extortion/Blackmail 0 0 0 0 Embezzlement 0 0 0 0 Extortion/Blackmail 0 0 0 0 Extortion/Blackmail 0 0 0 0 0 Eraud - Credit Card/ATM 0 0 0 0 0 0 0 0 0 <t< td=""><td> </td><td></td><td></td><td></td><td>0</td></t<>					0	
Aggravated Assault 0 0 0 Simple Assault 0 0 0 Intimidation 0 0 0 Stalking 0 0 0 Crimes Against Property 0 0 0 Arson 0 0 0 0 Bribery 0 0 0 0 Burglary 0 0 0 0 Counterfeiting/Forgery 0 0 0 0 Destruction/Damage/Vandalism 0 0 0 0 Embezzlement 0 0 0 0 0 Extortion/Blackmail 0 <					0	
Simple Assault 0 0 0 Intimidation 0 0 0 Stalking 0 0 0 Crimes Against Property 0 0 0 Arson 0 0 0 Burglary 0 0 0 Counterfeiting/Forgery 0 0 0 Burglary 0 0 0 Counterfeiting/Forgery 0 0 0 Destruction/Damage/Vandalism 0 0 0 Embezzlement 0 0 0 Extortion/Blackmail 0 0 0 Embezzlement 0 0 0 Extortion/Blackmail 0 0 0 Embezzlement 0 0 0 Extortion/Blackmail 0 0 0 Fraud - False Pretenses 0 0 0 Fraud - False Pretenses 0 0 0 Fraud - Welfare 0			_			
Intimidation			_			
Stalking	l '				0	
Crimes Against Property Arson 0 0 0 Bribery 0 0 0 Burglary 0 0 0 Counterfeiting/Forgery 0 0 0 Destruction/Damage/Vandalism 0 0 0 Embezzlement 0 0 0 0 Extortion/Blackmail 0 0 0 0 Fraud - False Pretenses 0 0 0 0 Fraud - False Pretenses 0 0 0 0 Fraud - Credit Card/ATM 0 0 0 0 Fraud - Impersonation 0 0 0 0 Fraud - Welfare 0 0 0 0 <			_		0	
Arson 0 0 0 Bribery 0 0 0 Burglary 0 0 0 Counterfeiting/Forgery 0 0 0 Destruction/Damage/Vandalism 0 0 0 Embezzlement 0 0 0 Extortion/Blackmail 0 0 0 Fraud - False Pretenses 0 0 0 Fraud - Great Card/ATM 0 0 0 Fraud - Impersonation 0 0 0 Fraud - Welfare 0 0 0 Fraud - Welfare 0 0 0 0 Fraud - Welfare 0 0 0 0 Fraud - Welfare 0 0 0		0	U	Ü	U	
Bribery 0 0 0 Burglary 0 0 0 Counterfeiting/Forgery 0 0 0 Destruction/Damage/Vandalism 0 0 0 Embezzlement 0 0 0 Extortion/Blackmail 0 0 0 Fraud - False Pretenses 0 0 0 Fraud - False Pretenses 0 0 0 Fraud - Gredit Card/ATM 0 0 0 Fraud - User Impersonation 0 0 0 Fraud - Welfare 0 0 0 Fraud - Welfare 0 0 0 Fraud - Wire 0 0 0 Motor Velidare 0 0 0 Fraud - Wire 0 0 0 Robbery 0 0 0 Stolen Property Offenses 0 0 0 Theft - Pocket-picking 0 0 0 Theft - Porsalching			0	0		
Burglary			_		0	
Counterfeiting/Forgery 0 0 0 Destruction/Damage/Vandalism 0 0 0 Embezzlement 0 0 0 Extortion/Blackmail 0 0 0 Fraud - False Pretenses 0 0 0 Fraud - Gredit Card/ATM 0 0 0 Fraud - Welfare 0 0 0 Stolen Property Offenses 0 0 0 Theft - Pocket-picking 0 0 0 Theft -	'				0	
Destruction/Damage/Vandalism			_	-	0	
Embezzlement 0 0 0 Extortion/Blackmail 0 0 0 Fraud - False Pretenses 0 0 0 Fraud - Credit Card/ATM 0 0 0 Fraud - Univered Card - Welfare 0 0 0 Fraud - Welfare 0 0 0 Fraud - Wire 0 0 0 Motor Vehicle Theft 0 0 0 Robbery 0 0 0 Stolen Property Offenses 0 0 0 Theft - Pocket-picking 0 0 0 Theft - Porse Snatching 0 0 0 Theft - Purse Snatching 0 0 0 Theft - Shoplifting 0 0 0 Theft - Shoplifting 0 0 0 Theft From Building 0 0 0 Theft From Motor Vehicle 0 0 0 Theft of Motor Vehicle Parts 0 0 0			_		0	
Extortion/Blackmail	Ī				0	
Fraud - False Pretenses 0 0 0 Fraud - Credit Card/ATM 0 0 0 Fraud - Impersonation 0 0 0 Fraud - Welfare 0 0 0 Fraud - Wire 0 0 0 Motor Vehicle Theft 0 0 0 Robbery 0 0 0 Stolen Property Offenses 0 0 0 Theft - Pocket-picking 0 0 0 Theft - Pocket-picking 0 0 0 Theft - Purse Snatching 0 0 0 Theft - Shoplifting 0 0 0 Theft - Shoplifting 0 0 0 Theft From Building 0 0 0 Theft From Coin Machine 0 0 0 Theft From Motor Vehicle 0 0 0 Theft of Motor Vehicle Parts 0 0 0 Theft - All Other Larceny 0 0 0			_		0	
Fraud - Credit Card/ATM 0 0 0 Fraud - Impersonation 0 0 0 Fraud - Welfare 0 0 0 Fraud - Wire 0 0 0 Motor Vehicle Theft 0 0 0 Robbery 0 0 0 Stolen Property Offenses 0 0 0 Theft - Pocket-picking 0 0 0 Theft - Pocket-picking 0 0 0 Theft - Purse Snatching 0 0 0 Theft - Purse Snatching 0 0 0 Theft - Shoplifting 0 0 0 Theft - Shoplifting 0 0 0 Theft From Building 0 0 0 Theft From Motor Vehicle 0 0 0 Theft of Motor Vehicle Parts 0 0 0 Theft - All Other Larceny 0 0 0 Trug/Narcotic Equipment Violations 17 14		0	_	0	0	
Fraud - Impersonation 0 0 0 Fraud - Welfare 0 0 0 Fraud - Wire 0 0 0 Motor Vehicle Theft 0 0 0 Robbery 0 0 0 Stolen Property Offenses 0 0 0 Theft - Pocket-picking 0 0 0 Theft - Purse Snatching 0 0 0 Theft - Purse Snatching 0 0 0 Theft - Shoplifting 0 0 0 Theft - Shoplifting 0 0 0 Theft From Building 0 0 0 Theft From Motor Vehicle 0 0 0 Theft From Motor Vehicle Parts 0 0 0 Theft - All Other Larceny 0 0 0 Truey/Narcotic Violations 48 17 27 Drug/Narcotic Equipment Violations 17 14 3 Gambling - Betting/Wagering 0	Fraud - False Pretenses	0	0	0	0	
Fraud - Welfare 0 0 0 Fraud - Wire 0 0 0 Motor Vehicle Theft 0 0 0 Robbery 0 0 0 Stolen Property Offenses 0 0 0 Theft - Pocket-picking 0 0 0 Theft - Shoplifing 0 0 0 Theft - Shoplifing 0 0 0 Theft From Building 0 0 0 Theft From Motor Vehicle 0 0 0 Theft of Motor Vehicle Parts 0 0 0 Theft - All Other Larceny 0 0 0		0	0	0	0	
Fraud - Wire 0 0 0 Motor Vehicle Theft 0 0 0 Robbery 0 0 0 Stolen Property Offenses 0 0 0 Theft - Pocket-picking 0 0 0 Theft - Pocket-picking 0 0 0 Theft - Purse Snatching 0 0 0 Theft - Shoplifting 0 0 0 Theft - Shoplifting 0 0 0 Theft From Building 0 0 0 Theft From Coin Machine 0 0 0 Theft From Motor Vehicle 0 0 0 Theft of Motor Vehicle Parts 0 0 0 Theft - All Other Larceny 0 0 0 Truey/Narcotic Violations 48 17 27 Drug/Narcotic Equipment Violations 17 14 3 Gambling - Betting/Wagering 0 0 0 Gambling - Equipment Violations <td< td=""><td></td><td>0</td><td>0</td><td>0</td><td>0</td></td<>		0	0	0	0	
Motor Vehicle Theft 0 0 0 Robbery 0 0 0 Stolen Property Offenses 0 0 0 Theft - Pocket-picking 0 0 0 Theft - Purse Snatching 0 0 0 Theft - Purse Snatching 0 0 0 Theft - Shoplifting 0 0 0 Theft From Building 0 0 0 Theft From Motor Vehicle 0 0 0 Theft of Motor Vehicle Parts 0 0 0 Theft - All Other Larceny 0 0 0 Theft - All Other Larceny 0 0 0 Drug/Narcotic Violations 48 17 27 Drug/Narcotic Equipment Violations 17 14 3 Gambling - Betting/Wagering 0 0 0 Gambling - Equipment Violations 0 0 0 Gambling - Sports Tampering 0 0 0 Pornography/Obscene	Fraud - Welfare	0	0	0	0	
Robbery 0 0 0 Stolen Property Offenses 0 0 0 Theft - Pocket-picking 0 0 0 Theft - Purse Snatching 0 0 0 Theft - Purse Snatching 0 0 0 Theft - Shoplifting 0 0 0 Theft From Building 0 0 0 Theft From Coin Machine 0 0 0 Theft From Motor Vehicle 0 0 0 Theft of Motor Vehicle Parts 0 0 0 Theft - All Other Larceny 0 0 0 Theft - All Other Larceny 0 0 0 Crimes Against Society 0 0 0 Drug/Narcotic Violations 48 17 27 Drug/Narcotic Equipment Violations 17 14 3 Gambling - Betting/Wagering 0 0 0 Gambling - Equipment Violations 0 0 0 Gambling - Sports Ta	Fraud - Wire	0	0	0	0	
Stolen Property Offenses 0 0 0 Theft - Pocket-picking 0 0 0 Theft - Purse Snatching 0 0 0 Theft - Shoplifting 0 0 0 Theft From Building 0 0 0 Theft From Coin Machine 0 0 0 Theft From Motor Vehicle 0 0 0 Theft of Motor Vehicle Parts 0 0 0 Theft - All Other Larceny 0 0 0 Crimes Against Society 0 0 0 Drug/Narcotic Violations 48 17 27 Drug/Narcotic Equipment Violations 17 14 3 Gambling - Betting/Wagering 0 0 0 Gambling - Cperating/Promoting 0 0 0 Gambling - Sports Tampering 0 0 0 Pornography/Obscene Material 0 0 0 Prostitution Assisting/Promoting 0 0 0	Motor Vehicle Theft	0	0	0	0	
Theft - Pocket-picking 0 0 0 Theft - Purse Snatching 0 0 0 Theft - Shoplifting 0 0 0 Theft From Building 0 0 0 Theft From Coin Machine 0 0 0 Theft From Motor Vehicle 0 0 0 Theft of Motor Vehicle Parts 0 0 0 Theft - All Other Larceny 0 0 0 Trimes Against Society 0 0 0 Drug/Narcotic Violations 48 17 27 Drug/Narcotic Equipment Violations 17 14 3 Gambling - Betting/Wagering 0 0 0 Gambling - Equipment Violations 0 0 0 Gambling - Sports Tampering 0 0 0 Pornography/Obscene Material 0 0 0 Prostitution 0 0 0 Prostitution Assisting/Promoting 0 0 0	Robbery	0	0	0	0	
Theft - Purse Snatching 0 0 0 Theft - Shoplifting 0 0 0 Theft From Building 0 0 0 Theft From Coin Machine 0 0 0 Theft From Motor Vehicle 0 0 0 Theft of Motor Vehicle Parts 0 0 0 Theft - All Other Larceny 0 0 0 Crimes Against Society 0 0 0 Drug/Narcotic Violations 48 17 27 Drug/Narcotic Equipment Violations 17 14 3 Gambling - Betting/Wagering 0 0 0 Gambling - Operating/Promoting 0 0 0 Gambling - Sports Tampering 0 0 0 Pornography/Obscene Material 0 0 0 Prostitution 0 0 0 Prostitution Assisting/Promoting 0 0 0	Stolen Property Offenses	0	0	0	0	
Theft - Shoplifting 0 0 0 Theft From Building 0 0 0 Theft From Coin Machine 0 0 0 Theft From Motor Vehicle 0 0 0 Theft of Motor Vehicle Parts 0 0 0 Theft - All Other Larceny 0 0 0 Crimes Against Society 0 0 0 Drug/Narcotic Violations 48 17 27 Drug/Narcotic Equipment Violations 17 14 3 Gambling - Betting/Wagering 0 0 0 Gambling - Operating/Promoting 0 0 0 Gambling - Equipment Violations 0 0 0 Gambling - Sports Tampering 0 0 0 Pornography/Obscene Material 0 0 0 Prostitution 0 0 0 Prostitution Assisting/Promoting 0 0 0	Theft - Pocket-picking	0	0	0	0	
Theft From Building Theft From Coin Machine Theft From Motor Vehicle Theft of Motor Vehicle Parts Theft - All Other Larceny Drug/Narcotic Violations Thug/Narcotic Equipment Violations Thegraphy/Obscene Material Prostitution Prostitution Assisting/Promoting 0 0 0 0 0 0 0 0 0 0 0 0 0 0 0 0 0 0	Theft - Purse Snatching	0	0	0	0	
Theft From Coin Machine 0 0 0 Theft From Motor Vehicle 0 0 0 Theft of Motor Vehicle Parts 0 0 0 Theft - All Other Larceny 0 0 0 Crimes Against Society Drug/Narcotic Violations 48 17 27 Drug/Narcotic Equipment Violations 17 14 3 Gambling - Betting/Wagering 0 0 0 Gambling - Operating/Promoting 0 0 0 Gambling - Equipment Violations 0 0 0 Gambling - Sports Tampering 0 0 0 Pornography/Obscene Material 0 0 0 Prostitution 0 0 0	Theft - Shoplifting	0	0	0	0	
Theft From Motor Vehicle 0 0 0 Theft of Motor Vehicle Parts 0 0 0 Theft - All Other Larceny 0 0 0 Crimes Against Society Drug/Narcotic Violations 48 17 27 Drug/Narcotic Equipment Violations 17 14 3 Gambling - Betting/Wagering 0 0 0 Gambling - Operating/Promoting 0 0 0 Gambling - Equipment Violations 0 0 0 Gambling - Sports Tampering 0 0 0 Pornography/Obscene Material 0 0 0 Prostitution 0 0 0 Prostitution Assisting/Promoting 0 0 0	Theft From Building	0	0	0	0	
Theft of Motor Vehicle Parts 0 0 0 Theft - All Other Larceny 0 0 0 Crimes Against Society 0 0 0 Drug/Narcotic Violations 48 17 27 Drug/Narcotic Equipment Violations 17 14 3 Gambling - Betting/Wagering 0 0 0 Gambling - Operating/Promoting 0 0 0 Gambling - Equipment Violations 0 0 0 Gambling - Sports Tampering 0 0 0 Pornography/Obscene Material 0 0 0 Prostitution 0 0 0 Prostitution Assisting/Promoting 0 0 0	Theft From Coin Machine	0	0	0	0	
Theft - All Other Larceny 0 0 0 Crimes Against Society 27 Drug/Narcotic Violations 48 17 27 Drug/Narcotic Equipment Violations 17 14 3 Gambling - Betting/Wagering 0 0 0 Gambling - Operating/Promoting 0 0 0 Gambling - Equipment Violations 0 0 0 Gambling - Sports Tampering 0 0 0 Pornography/Obscene Material 0 0 0 Prostitution 0 0 0 Prostitution Assisting/Promoting 0 0 0	Theft From Motor Vehicle	0	0	0	0	
Crimes Against Society 48 17 27 Drug/Narcotic Violations 48 17 27 Drug/Narcotic Equipment Violations 17 14 3 Gambling - Betting/Wagering 0 0 0 Gambling - Operating/Promoting 0 0 0 Gambling - Equipment Violations 0 0 0 Gambling - Sports Tampering 0 0 0 Pornography/Obscene Material 0 0 0 Prostitution 0 0 0 Prostitution Assisting/Promoting 0 0 0	Theft of Motor Vehicle Parts	0	0	0	0	
Drug/Narcotic Violations 48 17 27 Drug/Narcotic Equipment Violations 17 14 3 Gambling - Betting/Wagering 0 0 0 Gambling - Operating/Promoting 0 0 0 Gambling - Equipment Violations 0 0 0 Gambling - Sports Tampering 0 0 0 Pornography/Obscene Material 0 0 0 Prostitution 0 0 0 Prostitution Assisting/Promoting 0 0 0	Theft - All Other Larceny	0	0	0	0	
Drug/Narcotic Equipment Violations 17 14 3 Gambling - Betting/Wagering 0 0 0 Gambling - Operating/Promoting 0 0 0 Gambling - Equipment Violations 0 0 0 Gambling - Sports Tampering 0 0 0 Pornography/Obscene Material 0 0 0 Prostitution 0 0 0 Prostitution Assisting/Promoting 0 0 0	Crimes Against Society					
Gambling - Betting/Wagering 0 0 0 Gambling - Operating/Promoting 0 0 0 Gambling - Equipment Violations 0 0 0 Gambling - Sports Tampering 0 0 0 Pornography/Obscene Material 0 0 0 Prostitution 0 0 0 Prostitution Assisting/Promoting 0 0 0	Drug/Narcotic Violations	48	17	27	0	
Gambling - Operating/Promoting 0 0 0 Gambling - Equipment Violations 0 0 0 Gambling - Sports Tampering 0 0 0 Pornography/Obscene Material 0 0 0 Prostitution 0 0 0 Prostitution Assisting/Promoting 0 0 0	Drug/Narcotic Equipment Violations	17	14	3	0	
Gambling - Operating/Promoting 0 0 0 Gambling - Equipment Violations 0 0 0 Gambling - Sports Tampering 0 0 0 Pornography/Obscene Material 0 0 0 Prostitution 0 0 0 Prostitution Assisting/Promoting 0 0 0		0	0		0	
Gambling - Equipment Violations 0 0 0 Gambling - Sports Tampering 0 0 0 Pornography/Obscene Material 0 0 0 Prostitution 0 0 0 Prostitution Assisting/Promoting 0 0 0		0	0	0	0	
Gambling - Sports Tampering 0 0 0 Pornography/Obscene Material 0 0 0 Prostitution 0 0 0 Prostitution Assisting/Promoting 0 0 0		0	0	0	0	
Pornography/Obscene Material 0 0 0 Prostitution 0 0 0 Prostitution Assisting/Promoting 0 0 0		0	0	0	0	
Prostitution 0 0 0 0 Prostitution Assisting/Promoting 0 0 0					0	
Prostitution Assisting/Promoting 0 0 0			_		0	
					0	
INVERDULLE AN VIOLATIONS I II II II III	Weapon Law Violations		1	0	0	
			•		0	



2007 Population Estimate	N/A
Offense Overview	
Offense Total	86
Number Cleared	23
Percent Cleared	26.74 %
Group A Crimes per 100,000 population	N/A
Arrest Overview	
Total Arrests	23
Adult Arrests	23
Juvenile Arrests	0
Unknown Age	0
Arrests per 100,000 population	N/A
Average number offenses/incident	1.05

Domestic Violence Victims		
Offense	Reported	Cleared
Murder	0	0
Aggravated Assault	0	0
Simple Assault	0	0
Intimidation	0	0
Stalking	0	0
Forcible Rape	0	0
Forcible Sodomy	0	0
Sexual Assault W/Object	0	0
Forcible Fondling	0	0
Incest	0	0
Statutory Rape	0	0
Kidnaping/Abduction	0	0
Total	0	0

TIBRS Group B Arrests		
Offense	Adult	Juvenile
Bad Checks	0	0
Curfew/Vagrancy	0	0
Disorderly Conduct	0	0
DUI	0	0
Drunkenness	0	0
Family-Non Violent	0	0
Liquor Law Violations	0	0
Peeping Tom	0	0
Runaway	0	0
Trespass	0	0
All Other Offenses	0	0
Total Group B	0	0

	Offer	nses	Arre	ests
TIBRS Group A Offenses	Reported	Cleared	Adult	Juvenile
Crimes Against Persons				
Murder	0	0	0	0
Negligent Manslaughter	0	0	0	0
Kidnaping/Abduction	0	0	0	0
Forcible Rape	0	0	0	0
Forcible Sodomy	0	0	0	0
Sexual Assault W/Object	0	0	0	0
Forcible Fondling	0	0	0	0
Incest	0	0	0	0
Statutory Rape	0	0	0	0
Aggravated Assault	0	0	0	0
Simple Assault	0	0	0	0
Intimidation	0	0	0	0
Stalking		0	0	0
Crimes Against Property		Ü	J	, and the second
Arson	0	0	0	0
Bribery	0	0	0	0
Burglary	0	0	0	0
Counterfeiting/Forgery		0	0	0
Destruction/Damage/Vandalism	0	0	0	0
Embezzlement		0	0	0
Extortion/Blackmail	0	0	0	0
Fraud - False Pretenses	0	0	0	0
Fraud - Credit Card/ATM	0	0	0	0
Fraud - Impersonation	0	0	0	0
Fraud - Welfare	0	0	0	0
Fraud - Wire		0	0	0
Motor Vehicle Theft		0	0	0
Robbery	0	0	0	0
Stolen Property Offenses	0	0	0	0
Theft - Pocket-picking	0	0	0	0
Theft - Purse Snatching		0	0	0
Theft - Shoplifting	0	0	0	0
Theft From Building	0	0	0	0
Theft From Coin Machine	0	0	0	
Theft From Motor Vehicle	0	0	0	0
Theft of Motor Vehicle Parts	0	0	0	0
Theft - All Other Larceny	0	0	0	0
Crimes Against Society	U	U	U	0
Drug/Narcotic Violations	82	19	23	0
•		4		
Drug/Narcotic Equipment Violations	4	0	0	0
Gambling - Betting/Wagering	0		0	
Gambling - Operating/Promoting	0	0	0	0
Gambling - Equipment Violations	0	0	0	0
Gambling - Sports Tampering	0	0	0	0
Pornography/Obscene Material	0	0	0	0
Prostitution	0	0	0	0
Prostitution Assisting/Promoting	0	0	0	0
Weapon Law Violations	0	0	0	0
Total Group A Offenses	86	23	23	0



2007 Population Estimate	N/A
Offense Overview	
Offense Total	116
Number Cleared	4
Percent Cleared	3.45 %
Group A Crimes per 100,000 population	N/A
Arrest Overview	
Total Arrests	3
Adult Arrests	3
Juvenile Arrests	0
Unknown Age	0
Arrests per 100,000 population	N/A
Average number offenses/incident	1.00

Domestic Violence Victims		
Offense	Reported	Cleared
Murder	0	0
Aggravated Assault	0	0
Simple Assault	0	0
Intimidation	0	0
Stalking	0	0
Forcible Rape	0	0
Forcible Sodomy	0	0
Sexual Assault W/Object	0	0
Forcible Fondling	0	0
Incest	0	0
Statutory Rape	0	0
Kidnaping/Abduction	0	0
Total	0	0

TIBRS Group B Arrests		
Offense	Adult	Juvenile
Bad Checks	0	0
Curfew/Vagrancy	0	0
Disorderly Conduct	0	0
DUI	0	0
Drunkenness	0	0
Family-Non Violent	0	0
Liquor Law Violations	0	0
Peeping Tom	0	0
Runaway	0	0
Trespass	0	0
All Other Offenses	0	0
Total Group B	0	0

	Offer	nses	Arre	ests
TIBRS Group A Offenses	Reported	Cleared	Adult	Juvenile
Crimes Against Persons				
Murder	0	0	0	0
Negligent Manslaughter	0	0	0	0
Kidnaping/Abduction	0	0	0	0
Forcible Rape	0	0	0	0
Forcible Sodomy	0	0	0	0
Sexual Assault W/Object	0	0	0	0
Forcible Fondling	0	0	0	0
Incest		0	0	0
Statutory Rape	0	0	0	0
Aggravated Assault		0	0	0
Simple Assault		0	0	0
Intimidation	0	0	0	0
Stalking		0	0	0
Crimes Against Property	, and the second	G	Ü	Ü
Arson	0	0	0	0
Bribery		0	0	0
Burglary		0	0	0
Counterfeiting/Forgery		0	0	0
Destruction/Damage/Vandalism	0	0	0	0
Embezzlement		0	0	0
Extortion/Blackmail		0	0	0
Fraud - False Pretenses		1	1	0
Fraud - Credit Card/ATM	0	0	0	0
Fraud - Impersonation		0	0	0
Fraud - Welfare		0	0	0
Fraud - Wire		0	0	0
Motor Vehicle Theft		0	0	0
Robbery	0	0	0	0
Stolen Property Offenses	0	0	0	0
Theft - Pocket-picking		0	0	0
Theft - Purse Snatching		0	0	0
Theft - Shoplifting		0	0	0
Theft From Building		0	0	0
Theft From Coin Machine	0	0	0	0
Theft From Motor Vehicle	0	0	0	0
Theft of Motor Vehicle Parts		0	0	0
	0	0	0	0
Theft - All Other Larceny Crimes Against Society	U	U	Ü	U
Crimes Against Society	444	0	0	0
Drug/Narcotic Violations	114	3	2	0
Drug/Narcotic Equipment Violations	0	0	0	0
Gambling - Betting/Wagering	0	0	0	0
Gambling - Operating/Promoting	0	0	0	0
Gambling - Equipment Violations	0	0	0	0
Gambling - Sports Tampering	0	0	0	0
Pornography/Obscene Material	0	0	0	0
Prostitution	0	0	0	0
Prostitution Assisting/Promoting	0	0	0	0
Weapon Law Violations	0	0	0	0
Total Group A Offenses	116	4	3	0



2007 Population Estimate	N/A
Offense Overview	
Offense Total	634
Number Cleared	291
Percent Cleared	45.90 %
Group A Crimes per 100,000 population	N/A
Arrest Overview	
Total Arrests	205
Adult Arrests	203
Juvenile Arrests	2
Unknown Age	0
Arrests per 100,000 population	N/A
Average number offenses/incident	1.55

Domestic Violence Victims		
Offense	Reported	Cleared
Murder	0	0
Aggravated Assault	0	0
Simple Assault	0	0
Intimidation	0	0
Stalking	0	0
Forcible Rape	0	0
Forcible Sodomy	0	0
Sexual Assault W/Object	0	0
Forcible Fondling	0	0
Incest	0	0
Statutory Rape	0	0
Kidnaping/Abduction	0	0
Total	0	0

TIBRS Group B Arrests		
Offense	Adult	Juvenile
Bad Checks	0	0
Curfew/Vagrancy	0	0
Disorderly Conduct	0	0
DUI	0	0
Drunkenness	0	0
Family-Non Violent	0	0
Liquor Law Violations	0	0
Peeping Tom	0	0
Runaway	0	0
Trespass	0	0
All Other Offenses	0	0
Total Group B	0	0

	Offer	nses	Arre	ests
TIBRS Group A Offenses	Reported	Cleared	Adult	Juvenile
Crimes Against Persons				
Murder	0	0	0	0
Negligent Manslaughter	0	0	0	0
Kidnaping/Abduction	0	0	0	0
Forcible Rape	0	0	0	0
Forcible Sodomy	0	0	0	0
Sexual Assault W/Object	0	0	0	0
Forcible Fondling	0	0	0	0
Incest	0	0	0	0
Statutory Rape	0	0	0	0
Aggravated Assault	0	0	0	0
Simple Assault	0	0	0	0
Intimidation	0	0	0	0
Stalking	0	0	0	0
Crimes Against Property				
Arson	0	0	0	0
Bribery	0	0	0	0
Burglary	0	0	0	0
Counterfeiting/Forgery	35	7	0	0
Destruction/Damage/Vandalism	0	0	0	0
Embezzlement	o	0	0	0
Extortion/Blackmail	0	0	0	0
Fraud - False Pretenses	88	24	16	0
Fraud - Credit Card/ATM	0	0	0	0
Fraud - Impersonation	53	21	5	0
Fraud - Welfare	5	1	0	0
Fraud - Wire	0	0	0	0
Motor Vehicle Theft	0	0	0	0
Robbery	0	0	0	0
Stolen Property Offenses	1	1	0	0
Theft - Pocket-picking	0	0	0	0
Theft - Purse Snatching	0	0	0	0
Theft - Shoplifting	0	0	0	0
Theft From Building	0	0	0	0
Theft From Coin Machine		0	0	0
Theft From Motor Vehicle		0	0	0
Theft of Motor Vehicle Parts		0	0	0
Theft - All Other Larceny		1	0	0
Crimes Against Society				
Drug/Narcotic Violations	273	125	112	1
Drug/Narcotic Equipment Violations	172	106	69	1
Gambling - Betting/Wagering	0	0	09	0
Gambling - Operating/Promoting	0	0	0	0
Gambling - Equipment Violations		0	0	0
Gambling - Sports Tampering	0	0	0	0
Pornography/Obscene Material	0	0	0	0
Prostitution	0	0	0	0
Prostitution Assisting/Promoting	0	0	_	
Weapon Law Violations	6	5	0	0
Total Group A Offenses	634	291	203	2
Total Group A Offenses	034	291	203	2



2007 Population Estimate	N/A
Offense Overview	
Offense Total	0
Number Cleared	0
Percent Cleared	0.00 %
Group A Crimes per 100,000 population	N/A
Arrest Overview	
Total Arrests	0
Adult Arrests	0
Juvenile Arrests	0
Unknown Age	0
Arrests per 100,000 population	N/A
Average number offenses/incident	0.00

Domestic Violence Victims		
Offense	Reported	Cleared
Murder	0	0
Aggravated Assault	0	C
Simple Assault	0	C
Intimidation	0	0
Stalking	0	0
Forcible Rape	0	0
Forcible Sodomy	0	O
Sexual Assault W/Object	0	C
Forcible Fondling	0	C
Incest	0	C
Statutory Rape	0	o c
Kidnaping/Abduction	0	C
Total	0	0

TIBRS Group B Arrests		
Offense	Adult	Juvenile
Bad Checks	0	0
Curfew/Vagrancy	0	0
Disorderly Conduct	0	0
DUI	0	0
Drunkenness	0	0
Family-Non Violent	0	0
Liquor Law Violations	0	0
Peeping Tom	0	0
Runaway	0	0
Trespass	0	0
All Other Offenses	0	0
Total Group B	0	0

	Offer	Offenses		Offenses		Arrests	
TIBRS Group A Offenses	Reported	Cleared	Adult	Juvenile			
Crimes Against Persons							
Murder	0	0	0	(
Negligent Manslaughter	0	0	0	(
Kidnaping/Abduction	0	0	0	(
Forcible Rape	0	0	0				
Forcible Sodomy	0	0	0				
Sexual Assault W/Object	0	0	0				
Forcible Fondling	0	0	0	,			
Incest		0	0				
Statutory Rape		0	0				
Aggravated Assault		0	0				
Simple Assault		0	0				
Intimidation		0	0				
Stalking		0	0				
Crimes Against Property	0	U	U				
	0	0	0				
Arson	0	0	0				
Bribery	0	0	0				
Burglary	0	0	0				
Counterfeiting/Forgery	0	0	0				
Destruction/Damage/Vandalism	0	0	0				
Embezzlement	0	0	0				
Extortion/Blackmail	0	0	0				
Fraud - False Pretenses	0	0	0				
Fraud - Credit Card/ATM	0	0	0				
Fraud - Impersonation	0	0	0				
Fraud - Welfare	0	0	0				
Fraud - Wire	0	0	0				
Motor Vehicle Theft	0	0	0				
Robbery	0	0	0				
Stolen Property Offenses	0	0	0				
Theft - Pocket-picking	0	0	0				
Theft - Purse Snatching	0	0	0				
Theft - Shoplifting	0	0	0				
Theft From Building	0	0	0				
Theft From Coin Machine	0	0	0				
Theft From Motor Vehicle	0	0	0				
Theft of Motor Vehicle Parts	0	0	0				
Theft - All Other Larceny	0	0	0				
Crimes Against Society							
Drug/Narcotic Violations	0	0	0				
Drug/Narcotic Equipment Violations	0	0	0				
Gambling - Betting/Wagering	0	0	0				
Gambling - Operating/Promoting	0	0	0				
Gambling - Equipment Violations	0	0	0				
Gambling - Sports Tampering	0	0	0				
Pornography/Obscene Material		0	0				
Prostitution		0	0				
Prostitution Assisting/Promoting		0	0				
Weapon Law Violations		0	0				
Total Group A Offenses	0	0	0				



2007 Population Estimate	N/A
Offense Overview	
Offense Total	21
Number Cleared	17
Percent Cleared	80.95 %
Group A Crimes per 100,000 population	N/A
Arrest Overview	
Total Arrests	19
Adult Arrests	19
Juvenile Arrests	0
Unknown Age	0
Arrests per 100,000 population	N/A
Average number offenses/incident	1.00

Domestic Violence Victims		
Offense	Reported	Cleared
Murder	0	0
Aggravated Assault	0	0
Simple Assault	0	0
Intimidation	0	0
Stalking	0	0
Forcible Rape	0	0
Forcible Sodomy	0	0
Sexual Assault W/Object	0	0
Forcible Fondling	0	0
Incest	0	0
Statutory Rape	0	0
Kidnaping/Abduction	0	0
Total	0	0

TIBRS Group B Arrests		
Offense	Adult	Juvenile
Bad Checks	0	0
Curfew/Vagrancy	0	0
Disorderly Conduct	0	0
DUI	0	0
Drunkenness	0	0
Family-Non Violent	0	0
Liquor Law Violations	0	0
Peeping Tom	0	0
Runaway	0	0
Trespass	0	0
All Other Offenses	0	0
Total Group B	0	0

	Offenses		Arrests	
TIBRS Group A Offenses	Reported	Cleared	Adult	Juvenile
Crimes Against Persons				
Murder	0	0	0	0
Negligent Manslaughter	0	0	0	0
Kidnaping/Abduction	0	0	0	0
Forcible Rape	0	0	0	0
Forcible Sodomy	0	0	0	0
Sexual Assault W/Object	0	0	0	0
Forcible Fondling	0	0	0	0
Incest	0	0	0	0
Statutory Rape	0	0	0	0
Aggravated Assault	0	0	0	0
Simple Assault	0	0	0	0
Intimidation	0	0	0	0
Stalking	0	0	0	0
Crimes Against Property				
Arson	0	0	0	0
Bribery	0	0	0	0
Burglary	0	0	0	0
Counterfeiting/Forgery	0	0	0	0
Destruction/Damage/Vandalism	0	0	0	0
Embezzlement		0	0	0
Extortion/Blackmail	0	0	0	0
Fraud - False Pretenses		0	0	0
Fraud - Credit Card/ATM		0	0	0
Fraud - Impersonation		0	0	0
Fraud - Welfare	0	0	0	0
Fraud - Wire	0	0	0	0
Motor Vehicle Theft	0	0	0	0
Robbery		0	0	0
Stolen Property Offenses	0	0	0	0
Theft - Pocket-picking	0	0	0	0
Theft - Purse Snatching		0	0	0
Theft - Shoplifting	0	0	0	0
Theft From Building		0	0	0
Theft From Coin Machine		0	0	0
Theft From Motor Vehicle		0	0	0
Theft of Motor Vehicle Parts		0	0	0
Theft - All Other Larceny		0	0	0
Crimes Against Society		Ü	, and the second	
Drug/Narcotic Violations	18	17	19	0
Drug/Narcotic Equipment Violations	3	0	0	0
Gambling - Betting/Wagering	0	0	0	0
Gambling - Operating/Promoting	0	0	0	0
Gambling - Operating/Promoting Gambling - Equipment Violations	0	0	0	0
Gambling - Sports Tampering	0	0	0	0
Pornography/Obscene Material	0	0	0	0
Prostitution	0	0	0	0
Prostitution Assisting/Promoting	0	0	0	0
Weapon Law Violations	0	0	0	0
Total Group A Offenses	21	17	19	0



2007 Population Estimate	N/A
Offense Overview	
Offense Total	126
Number Cleared	105
Percent Cleared	83.33 %
Group A Crimes per 100,000 population	N/A
Arrest Overview	
Total Arrests	116
Adult Arrests	116
Juvenile Arrests	0
Unknown Age	0
Arrests per 100,000 population	N/A
Average number offenses/incident	1.03

Domestic Violence Victims		
Offense	Reported	Cleared
Murder	0	0
Aggravated Assault	0	0
Simple Assault	0	0
Intimidation	0	0
Stalking	0	0
Forcible Rape	0	0
Forcible Sodomy	0	0
Sexual Assault W/Object	0	0
Forcible Fondling	0	0
Incest	0	0
Statutory Rape	0	0
Kidnaping/Abduction	0	0
Total	0	0

TIBRS Group B Arrests		
Offense	Adult	Juvenile
Bad Checks	0	0
Curfew/Vagrancy	0	0
Disorderly Conduct	0	0
DUI	0	0
Drunkenness	0	0
Family-Non Violent	0	0
Liquor Law Violations	0	0
Peeping Tom	0	0
Runaway	0	0
Trespass	0	0
All Other Offenses	0	0
Total Group B	0	0

	Offer	nses	Arre	ests
TIBRS Group A Offenses	Reported	Cleared	Adult	Juvenile
Crimes Against Persons				
Murder	0	0	0	0
Negligent Manslaughter	0	0	0	0
Kidnaping/Abduction	0	0	0	0
Forcible Rape	0	0	0	0
Forcible Sodomy	0	0	0	0
Sexual Assault W/Object	0	0	0	0
Forcible Fondling	0	0	0	0
Incest	0	0	0	0
Statutory Rape	0	0	0	0
Aggravated Assault	0	0	0	0
Simple Assault	0	0	0	0
Intimidation	0	0	0	0
Stalking	0	0	0	0
Crimes Against Property		Ü	J	, and the second
Arson	0	0	0	0
Bribery	0	0	0	0
Burglary	0	0	0	0
Counterfeiting/Forgery	3	2	0	0
Destruction/Damage/Vandalism	0	0	0	0
Embezzlement	0	0	0	0
Extortion/Blackmail	0	0	0	0
Fraud - False Pretenses	4	3	4	0
Fraud - Credit Card/ATM	0	0	0	0
Fraud - Impersonation	0	0	0	0
Fraud - Welfare	0	0	0	0
Fraud - Wire	0	0	0	0
Motor Vehicle Theft	0	0	0	0
Robbery	0	0	0	0
Stolen Property Offenses	0	0	0	0
Theft - Pocket-picking	0	0	0	0
Theft - Purse Snatching	0	0	0	0
Theft - Shoplifting	0	0	0	0
Theft From Building	1	0	0	0
Theft From Coin Machine	0	0	0	0
Theft From Motor Vehicle	0	0	0	0
Theft of Motor Vehicle Parts	0	0	0	0
Theft - All Other Larceny	0	0	0	0
Crimes Against Society		Ü	J	Ü
Drug/Narcotic Violations	113	95	108	0
Drug/Narcotic Equipment Violations	4	4	3	0
Gambling - Betting/Wagering	0	0	0	0
Gambling - Operating/Promoting	0	0	0	0
Gambling - Equipment Violations	0	0	0	0
Gambling - Sports Tampering	0	0	0	0
Pornography/Obscene Material	0	0	0	0
Prostitution	0	0	0	0
Prostitution Assisting/Promoting	0	0	0	0
Weapon Law Violations	1	1	1	0
Total Group A Offenses	126	105	116	



2007 Population Estimate	N/A
Offense Overview	
Offense Total	7
Number Cleared	0
Percent Cleared	0.00 %
Group A Crimes per 100,000 population	N/A
Arrest Overview	
Total Arrests	1
Adult Arrests	1
Juvenile Arrests	0
Unknown Age	0
Arrests per 100,000 population	N/A
Average number offenses/incident	1.17

Domestic Violence Victims		
Offense	Reported	Cleared
Murder	0	0
Aggravated Assault	0	0
Simple Assault	0	0
Intimidation	0	0
Stalking	0	0
Forcible Rape	0	0
Forcible Sodomy	0	0
Sexual Assault W/Object	0	0
Forcible Fondling	0	0
Incest	0	0
Statutory Rape	0	0
Kidnaping/Abduction	0	0
Total	0	0

TIBRS Group B Arrests		
Offense	Adult	Juvenile
Bad Checks	0	0
Curfew/Vagrancy	0	0
Disorderly Conduct	0	0
DUI	0	0
Drunkenness	0	0
Family-Non Violent	0	0
Liquor Law Violations	0	0
Peeping Tom	0	0
Runaway	0	0
Trespass	0	0
All Other Offenses	1	0
Total Group B	1	0

	Offer	nses	Arre	ests
TIBRS Group A Offenses	Reported	Cleared	Adult	Juvenile
Crimes Against Persons				
Murder	0	0	0	0
Negligent Manslaughter	0	0	0	0
Kidnaping/Abduction	0	0	0	C
Forcible Rape	0	0	0	C
Forcible Sodomy	0	0	0	o
Sexual Assault W/Object	0	0	0	C
Forcible Fondling	0	0	0	c
Incest	0	0	0	c
Statutory Rape	0	0	0	c
Aggravated Assault	0	0	0	c
Simple Assault	0	0	0	C
Intimidation	0	0	0	C
Stalking	0	0	0	o
Crimes Against Property				
Arson	0	0	0	C
Bribery	0	0	0	C
Burglary	0	0	0	C
Counterfeiting/Forgery	1	0	0	d
Destruction/Damage/Vandalism	0	0	0	o
Embezzlement	0	0	0	C
Extortion/Blackmail	0	0	0	C
Fraud - False Pretenses	0	0	0	O.
Fraud - Credit Card/ATM	0	0	0	C
Fraud - Impersonation	0	0	0	o c
Fraud - Welfare	0	0	0	c
Fraud - Wire	0	0	0	o c
Motor Vehicle Theft	0	0	0	C
Robbery	0	0	0	
Stolen Property Offenses	0	0	0	
Theft - Pocket-picking	0	0	0	0
Theft - Purse Snatching	0	0	0	0
Theft - Shoplifting	0	0	0	
Theft From Building	0	0	0	
Theft From Coin Machine	0	0	0	
Theft From Motor Vehicle	0	0	0	
Theft of Motor Vehicle Parts	0	0	0	
Theft - All Other Larceny	0	0	0	
Crimes Against Society				
Drug/Narcotic Violations	5	0	0	C
Drug/Narcotic Equipment Violations	1	0	0	C
Gambling - Betting/Wagering	0	0	0	
Gambling - Operating/Promoting	0	0	0	
Gambling - Equipment Violations	0	0	0	
Gambling - Sports Tampering	0	0	0	
Pornography/Obscene Material	0	0	0	
Prostitution	0	0	0	
Prostitution Assisting/Promoting	0	0	0	
Weapon Law Violations	0	0	0	
	7	0	0	



2007 Population Estimate	N/A
Offense Overview	
Offense Total	30
Number Cleared	26
Percent Cleared	86.67 %
Group A Crimes per 100,000 population	N/A
Arrest Overview	
Total Arrests	0
Adult Arrests	0
Juvenile Arrests	0
Unknown Age	0
Arrests per 100,000 population	N/A
Average number offenses/incident	1.11

Domestic Violence Victims		
Offense	Reported	Cleared
Murder	0	0
Aggravated Assault	0	0
Simple Assault	0	0
Intimidation	0	0
Stalking	0	0
Forcible Rape	0	0
Forcible Sodomy	0	0
Sexual Assault W/Object	0	0
Forcible Fondling	0	0
Incest	0	0
Statutory Rape	0	0
Kidnaping/Abduction	0	0
Total	0	0

TIBRS Group B Arrests		
Offense	Adult	Juvenile
Bad Checks	0	0
Curfew/Vagrancy	0	0
Disorderly Conduct	0	0
DUI	0	0
Drunkenness	0	0
Family-Non Violent	0	0
Liquor Law Violations	0	0
Peeping Tom	0	0
Runaway	0	0
Trespass	0	0
All Other Offenses	0	0
Total Group B	0	0

	Offer	ises	Arre	ests
TIBRS Group A Offenses	Reported	Cleared	Adult	Juvenile
Crimes Against Persons				
Murder	0	0	0	0
Negligent Manslaughter	0	0	0	0
Kidnaping/Abduction	0	0	0	0
Forcible Rape	0	0	0	0
Forcible Sodomy	0	0	0	0
Sexual Assault W/Object	0	0	0	0
Forcible Fondling	0	0	0	0
Incest	0	0	0	0
Statutory Rape	0	0	0	0
Aggravated Assault	0	0	0	
			_	
Simple Assault Intimidation	0	0	0	0
	0	0	0	0
Stalking Crimes Against Branerty	0	0	0	0
Crimes Against Property			-	_
Arson	0	0	0	0
Bribery	0	0	0	0
Burglary	0	0	0	0
Counterfeiting/Forgery	0	0	0	0
Destruction/Damage/Vandalism	0	0	0	0
Embezzlement	0	0	0	0
Extortion/Blackmail	0	0	0	0
Fraud - False Pretenses	0	0	0	0
Fraud - Credit Card/ATM	0	0	0	0
Fraud - Impersonation	0	0	0	0
Fraud - Welfare	0	0	0	0
Fraud - Wire	0	0	0	0
Motor Vehicle Theft	0	0	0	0
Robbery	0	0	0	0
Stolen Property Offenses	0	0	0	0
Theft - Pocket-picking	0	0	0	0
Theft - Purse Snatching	0	0	0	0
Theft - Shoplifting	0	0	0	0
Theft From Building	0	0	0	0
Theft From Coin Machine	0	0	0	0
Theft From Motor Vehicle	0	0	0	0
Theft of Motor Vehicle Parts	0	0	0	0
Theft - All Other Larceny	0	0	0	0
Crimes Against Society				
Drug/Narcotic Violations	27	25	0	0
Drug/Narcotic Equipment Violations	2	0	0	0
Gambling - Betting/Wagering	0	0	0	0
Gambling - Operating/Promoting	0	0	0	0
Gambling - Equipment Violations	0	0	0	0
Gambling - Sports Tampering	0	0	0	0
Pornography/Obscene Material	0	0	0	0
Prostitution	0	0	0	0
Prostitution Assisting/Promoting	0	0	0	0
Weapon Law Violations	1	1	0	0
Total Group A Offenses	30	26	0	0
Total Group A Offenses	30	20	U	ı



2007 Population Estimate	N/A
Offense Overview	
Offense Total	34
Number Cleared	34
Percent Cleared	100.00 %
Group A Crimes per 100,000 population	N/A
Arrest Overview	
Total Arrests	44
Adult Arrests	42
Juvenile Arrests	2
Unknown Age	0
Arrests per 100,000 population	N/A
Average number offenses/incident	1.03

Domestic Violence Victims		
Offense	Reported	Cleared
Murder	0	0
Aggravated Assault	0	0
Simple Assault	0	0
Intimidation	0	0
Stalking	0	0
Forcible Rape	0	0
Forcible Sodomy	0	0
Sexual Assault W/Object	0	0
Forcible Fondling	0	0
Incest	0	0
Statutory Rape	0	0
Kidnaping/Abduction	0	0
Total	0	0

TIBRS Group B Arrests		
Offense	Adult	Juvenile
Bad Checks	0	0
Curfew/Vagrancy	0	0
Disorderly Conduct	0	0
DUI	1	0
Drunkenness	0	0
Family-Non Violent	0	0
Liquor Law Violations	0	0
Peeping Tom	0	0
Runaway	0	0
Trespass	0	0
All Other Offenses	0	0
Total Group B	1	0

	Offenses		Arrests	
TIBRS Group A Offenses	Reported	Cleared	Adult	Juvenile
Crimes Against Persons				
Murder	0	0	0	0
Negligent Manslaughter	0	0	0	0
Kidnaping/Abduction	0	0	0	0
Forcible Rape	0	0	0	0
Forcible Sodomy	0	0	0	0
Sexual Assault W/Object	0	0	0	0
Forcible Fondling	0	0	0	0
Incest	0	0	0	0
Statutory Rape	0	0	0	0
Aggravated Assault	1	1	1	0
Simple Assault	0	0	0	0
Intimidation	0	0	0	0
Stalking	0	0	0	0
Crimes Against Property				
Arson	0	0	0	0
Bribery	0	0	0	0
Burglary	0	0	0	0
Counterfeiting/Forgery	l 1	1	1	0
Destruction/Damage/Vandalism	0	0	0	0
Embezzlement	0	0	0	0
Extortion/Blackmail	0	0	0	0
Fraud - False Pretenses	0	0	0	0
Fraud - Credit Card/ATM	0	0	0	0
Fraud - Impersonation	0	0	0	0
Fraud - Welfare	0	0	0	0
Fraud - Wire	0	0	0	0
Motor Vehicle Theft	0	0	0	0
Robbery	1	1	2	0
Stolen Property Offenses	1	1	1	0
Theft - Pocket-picking	0	0	0	0
Theft - Purse Snatching	0	0	0	0
Theft - Shoplifting	0	0	0	0
Theft From Building		0	0	0
Theft From Coin Machine	0	0	0	0
Theft From Motor Vehicle	0	0	0	0
Theft of Motor Vehicle Parts		0	0	0
Theft - All Other Larceny		0	0	0
Crimes Against Society		O	Ü	Ü
Drug/Narcotic Violations	28	28	34	2
Drug/Narcotic Equipment Violations	1	1	2	0
Gambling - Betting/Wagering	0	0	0	0
Gambling - Derating/Promoting	0	0	0	0
Gambling - Operating/Promoting Gambling - Equipment Violations	0	0	0	0
Gambling - Equipment Violations Gambling - Sports Tampering	0	0	0	0
		0		0
Pornography/Obscene Material	0		0	0
Prostitution Assisting/Promoting	0	0	0	
Prostitution Assisting/Promoting Weapon Law Violations	0	0	0	0
			0	0
Total Group A Offenses	34	34	41	2



2007 Population Estimate	N/A
Offense Overview	
Offense Total	194
Number Cleared	113
Percent Cleared	58.25 %
Group A Crimes per 100,000 population	N/A
Arrest Overview	
Total Arrests	53
Adult Arrests	53
Juvenile Arrests	0
Unknown Age	0
Arrests per 100,000 population	N/A
Average number offenses/incident	1.07

Domestic Violence Victims		
Offense	Reported	Cleared
Murder	0	0
Aggravated Assault	0	0
Simple Assault	0	0
Intimidation	0	0
Stalking	0	0
Forcible Rape	0	0
Forcible Sodomy	0	0
Sexual Assault W/Object	0	0
Forcible Fondling	0	0
Incest	0	0
Statutory Rape	0	0
Kidnaping/Abduction	0	0
Total	0	0

TIBRS Group B Arrests		
Offense	Adult	Juvenile
Bad Checks	0	0
Curfew/Vagrancy	0	0
Disorderly Conduct	0	0
DUI	0	0
Drunkenness	0	0
Family-Non Violent	0	0
Liquor Law Violations	0	0
Peeping Tom	0	0
Runaway	0	0
Trespass	0	0
All Other Offenses	0	0
Total Group B	0	0

	Offenses		Arrests	
TIBRS Group A Offenses	Reported	Cleared	Adult	Juvenile
Crimes Against Persons				
Murder	0	0	0	0
Negligent Manslaughter	0	0	0	0
Kidnaping/Abduction	o	0	0	0
Forcible Rape	0	0	0	0
Forcible Sodomy	0	0	0	0
Sexual Assault W/Object	0	0	0	0
Forcible Fondling	0	0	0	0
Incest	0	0	0	0
Statutory Rape	0	0	0	0
Aggravated Assault	0	0	0	0
Simple Assault	1	1	1	0
Intimidation	0	0	0	0
Stalking	0	0	0	0
Crimes Against Property				
Arson	0	0	0	0
Bribery	0	0	0	0
Burglary		0	0	0
Counterfeiting/Forgery	0	0	0	
Destruction/Damage/Vandalism	0	0	0	0
Embezzlement		0		
Extortion/Blackmail	0		0	0
Fraud - False Pretenses		0 2	0	
Fraud - Faise Pretenses Fraud - Credit Card/ATM	3	0	2	0
	0	_	0	0
Fraud - Impersonation Fraud - Welfare	0	0	0	0
	0	_	0	0
Fraud - Wire Motor Vehicle Theft	0	0	0	0
	0	0	0	0
Robbery	0	0	0	0
Stolen Property Offenses	0	0	0	0
Theft - Pocket-picking	0	0	0	0
Theft - Purse Snatching	0	0	0	0
Theft - Shoplifting	0	0	0	0
Theft From Building	0	0	0	0
Theft From Coin Machine	0	0	0	0
Theft From Motor Vehicle	0	0	0	0
Theft of Motor Vehicle Parts	0	0	0	0
Theft - All Other Larceny	0	0	0	0
Crimes Against Society				
Drug/Narcotic Violations	176	102	49	0
Drug/Narcotic Equipment Violations	12	6	1	0
Gambling - Betting/Wagering	0	0	0	0
Gambling - Operating/Promoting	0	0	0	0
Gambling - Equipment Violations	0	0	0	0
Gambling - Sports Tampering	0	0	0	0
Pornography/Obscene Material	0	0	0	0
Prostitution	0	0	0	0
Prostitution Assisting/Promoting	0	0	0	0
Weapon Law Violations	2	2	0	0
Total Group A Offenses	194	113	53	0



2007 Population Estimate	N/A
Offense Overview	
Offense Total	271
Number Cleared	169
Percent Cleared	62.36 %
Group A Crimes per 100,000 population	N/A
Arrest Overview	
Total Arrests	164
Adult Arrests	161
Juvenile Arrests	3
Unknown Age	0
Arrests per 100,000 population	N/A
Average number offenses/incident	1.06

Domestic Violence Victims		
Offense	Reported	Cleared
Murder	0	0
Aggravated Assault	0	0
Simple Assault	0	0
Intimidation	0	0
Stalking	0	0
Forcible Rape	0	0
Forcible Sodomy	0	0
Sexual Assault W/Object	0	0
Forcible Fondling	0	0
Incest	0	0
Statutory Rape	0	0
Kidnaping/Abduction	0	0
Total	0	0

TIBRS Group B Arrests		
Offense	Adult	Juvenile
Bad Checks	0	0
Curfew/Vagrancy	0	0
Disorderly Conduct	0	0
DUI	0	0
Drunkenness	0	0
Family-Non Violent	0	0
Liquor Law Violations	0	0
Peeping Tom	0	0
Runaway	0	0
Trespass	0	0
All Other Offenses	0	0
Total Group B	0	0

	Offenses		Arrests	
TIBRS Group A Offenses	Reported	Cleared	Adult	Juvenile
Crimes Against Persons				
Murder	0	0	0	0
Negligent Manslaughter	0	0	0	0
Kidnaping/Abduction	0	0	0	0
Forcible Rape	0	0	0	0
Forcible Sodomy	0	0	0	0
Sexual Assault W/Object	0	0	0	0
Forcible Fondling	0	0	0	0
Incest	0	0	0	0
Statutory Rape	0	0	0	0
Aggravated Assault	0	0	0	0
Simple Assault	0	0	0	0
Intimidation	0	0	0	0
Stalking	0	0	0	0
Crimes Against Property				
Arson	0	0	0	0
Bribery	0	0	0	0
Burglary	0	0	0	0
Counterfeiting/Forgery	0	0	0	0
Destruction/Damage/Vandalism	0	0	0	0
Embezzlement	0	0	0	0
Extortion/Blackmail	0	0	0	0
Fraud - False Pretenses	0	0	0	0
Fraud - Credit Card/ATM	0	0	0	0
Fraud - Impersonation	0	0	0	0
Fraud - Welfare	0	0	0	0
Fraud - Wire	0	0	0	0
Motor Vehicle Theft	0	0	0	0
Robbery	0	0	0	0
Stolen Property Offenses	0	0	0	0
Theft - Pocket-picking	0	0	0	0
Theft - Purse Snatching	0	0	0	0
Theft - Shoplifting		0	0	0
Theft From Building	0	0	0	0
Theft From Coin Machine	0	0	0	0
Theft From Motor Vehicle		0	0	0
Theft of Motor Vehicle Parts	0	0	0	0
Theft - All Other Larceny		0	0	0
Crimes Against Society				
Drug/Narcotic Violations	251	158	159	3
Drug/Narcotic Equipment Violations	16	9	1	0
Gambling - Betting/Wagering	0	0	0	0
Gambling - Operating/Promoting		0	0	0
Gambling - Equipment Violations		0	0	0
Gambling - Sports Tampering		0	0	0
Pornography/Obscene Material		0	0	
Prostitution		0	0	0
Prostitution Assisting/Promoting		0	0	
Weapon Law Violations	4	2	1	0
Total Group A Offenses	271	169	161	3
Total Group A Offenses	211	109	101	_ 3



2007 Population Estimate	N/A
Offense Overview	
Offense Total	187
Number Cleared	187
Percent Cleared	100.00 %
Group A Crimes per 100,000 population	N/A
Arrest Overview	
Total Arrests	200
Adult Arrests	193
Juvenile Arrests	7
Unknown Age	0
Arrests per 100,000 population	N/A
Average number offenses/incident	1.22

Domestic Violence Victims		
Offense	Reported	Cleared
Murder	0	0
Aggravated Assault	0	0
Simple Assault	0	0
Intimidation	0	0
Stalking	0	0
Forcible Rape	0	0
Forcible Sodomy	0	0
Sexual Assault W/Object	0	0
Forcible Fondling	0	0
Incest	0	0
Statutory Rape	0	0
Kidnaping/Abduction	0	0
Total	0	0

TIBRS Group B Arrests		
Offense	Adult	Juvenile
Bad Checks	0	0
Curfew/Vagrancy	0	0
Disorderly Conduct	0	0
DUI	0	0
Drunkenness	0	0
Family-Non Violent	0	0
Liquor Law Violations	0	0
Peeping Tom	0	0
Runaway	0	0
Trespass	0	0
All Other Offenses	2	0
Total Group B	2	0

	Offenses		Arrests	
TIBRS Group A Offenses	Reported	Cleared	Adult	Juvenile
Crimes Against Persons				
Murder	0	0	0	0
Negligent Manslaughter	0	0	0	0
Kidnaping/Abduction	o	0	0	0
Forcible Rape	0	0	0	0
Forcible Sodomy	0	0	0	0
Sexual Assault W/Object	0	0	0	0
Forcible Fondling	0	0	0	0
Incest	0	0	0	0
Statutory Rape	0	0	0	0
Aggravated Assault	0	0	0	0
Simple Assault	0	0	0	0
Intimidation	0	0	0	0
Stalking	0	0	0	0
Crimes Against Property				
Arson	0	0	0	0
Bribery	0	0	0	0
Burglary		0	0	0
Counterfeiting/Forgery	0	0	0	
Destruction/Damage/Vandalism	0	0	0	0
Embezzlement		0		
Extortion/Blackmail	0	0	0	0
Fraud - False Pretenses			_	
Fraud - Faise Pretenses Fraud - Credit Card/ATM	0	0	0	0
	0	_	0	0
Fraud - Impersonation Fraud - Welfare	0	0	0	0
	0	_	0	0
Fraud - Wire Motor Vehicle Theft	0	0	0	0
	1	1	0	0
Robbery	0	0	0	0
Stolen Property Offenses	0	0	0	0
Theft - Pocket-picking	0	0	0	0
Theft - Purse Snatching	0	0	0	0
Theft - Shoplifting	0	0	0	0
Theft From Building	0	0	0	0
Theft From Coin Machine	0	0	0	0
Theft From Motor Vehicle	0	0	0	0
Theft of Motor Vehicle Parts	0	0	0	0
Theft - All Other Larceny	0	0	0	0
Crimes Against Society			100	
Drug/Narcotic Violations	145	145	183	6
Drug/Narcotic Equipment Violations	33	33	5	1
Gambling - Betting/Wagering	0	0	0	0
Gambling - Operating/Promoting	0	0	0	0
Gambling - Equipment Violations	0	0	0	0
Gambling - Sports Tampering	0	0	0	0
Pornography/Obscene Material	0	0	0	0
Prostitution	0	0	0	0
Prostitution Assisting/Promoting	0	0	0	0
Weapon Law Violations	8	8	3	0
Total Group A Offenses	187	187	191	7



2007 Population Estimate	N/A
Offense Overview	
Offense Total	377
Number Cleared	168
Percent Cleared	44.56 %
Group A Crimes per 100,000 population	N/A
Arrest Overview	
Total Arrests	95
Adult Arrests	91
Juvenile Arrests	4
Unknown Age	0
Arrests per 100,000 population	N/A
Average number offenses/incident	1.35

Domestic Violence Victims		
Offense	Reported	Cleared
Murder	0	0
Aggravated Assault	0	0
Simple Assault	0	0
Intimidation	0	0
Stalking	0	0
Forcible Rape	0	0
Forcible Sodomy	0	0
Sexual Assault W/Object	0	0
Forcible Fondling	0	0
Incest	0	0
Statutory Rape	0	0
Kidnaping/Abduction	0	0
Total	0	0

TIBRS Group B Arrests		
Offense	Adult	Juvenile
Bad Checks	0	0
Curfew/Vagrancy	0	0
Disorderly Conduct	0	0
DUI	0	0
Drunkenness	0	1
Family-Non Violent	0	0
Liquor Law Violations	0	0
Peeping Tom	0	0
Runaway	0	0
Trespass	0	0
All Other Offenses	0	0
Total Group B	0	1

	Offer	nses	Arre	ests
TIBRS Group A Offenses	Reported	Cleared	Adult	Juvenile
Crimes Against Persons				
Murder	0	0	0	0
Negligent Manslaughter	0	0	0	0
Kidnaping/Abduction	0	0	0	0
Forcible Rape	0	0	0	0
Forcible Sodomy	0	0	0	0
Sexual Assault W/Object	0	0	0	0
Forcible Fondling	0	0	0	0
Incest	0	0	0	0
Statutory Rape	0	0	0	0
Aggravated Assault	0	0	0	0
Simple Assault	0	0	0	0
Intimidation		0	0	0
Stalking	0	0	0	0
Crimes Against Property				
Arson	0	0	0	0
Bribery		0	0	0
Burglary	0	0	0	0
Counterfeiting/Forgery	48	17	4	0
Destruction/Damage/Vandalism	0	0	0	0
Embezzlement		0	0	0
Extortion/Blackmail		0	0	0
Fraud - False Pretenses	78	27	4	0
Fraud - Credit Card/ATM	0	0	0	0
Fraud - Impersonation	11	6	1	0
Fraud - Welfare	0	0	0	0
Fraud - Wire		0	0	0
Motor Vehicle Theft		0	0	0
Robbery		0	0	0
Stolen Property Offenses		0	0	0
Theft - Pocket-picking		0	0	0
Theft - Purse Snatching		0	0	٥
Theft - Shoplifting		0	0	0
Theft From Building		0	0	0
Theft From Coin Machine		0	0	0
Theft From Motor Vehicle		0	0	0
Theft of Motor Vehicle Parts	0	0	0	0
Theft - All Other Larceny		0	0	0
Crimes Against Society	0	O	O	0
Drug/Narcotic Violations	175	77	74	3
"		41		
Drug/Narcotic Equipment Violations	64		8	0
Gambling - Betting/Wagering	0	0	0	0
Gambling - Operating/Promoting	0	0	0	0
Gambling - Equipment Violations	0	0	0	0
Gambling - Sports Tampering	0	0	0	0
Pornography/Obscene Material	0	0	0	0
Prostitution	0	0	0	0
Prostitution Assisting/Promoting	0	0	0	0
Weapon Law Violations	1	0	0	0
Total Group A Offenses	377	168	91	3



2007 Population Estimate	N/A
Offense Overview	
Offense Total	149
Number Cleared	64
Percent Cleared	42.95 %
Group A Crimes per 100,000 population	N/A
Arrest Overview	
Total Arrests	53
Adult Arrests	53
Juvenile Arrests	0
Unknown Age	0
Arrests per 100,000 population	N/A
Average number offenses/incident	1.38

Domestic Violence Victims		
Offense	Reported	Cleared
Murder	0	0
Aggravated Assault	0	0
Simple Assault	0	0
Intimidation	0	0
Stalking	0	0
Forcible Rape	0	0
Forcible Sodomy	0	0
Sexual Assault W/Object	0	0
Forcible Fondling	0	0
Incest	0	0
Statutory Rape	0	0
Kidnaping/Abduction	0	0
Total	0	0

TIBRS Group B Arrests		
Offense	Adult	Juvenile
Bad Checks	0	0
Curfew/Vagrancy	0	0
Disorderly Conduct	0	0
DUI	0	0
Drunkenness	0	0
Family-Non Violent	0	0
Liquor Law Violations	0	0
Peeping Tom	0	0
Runaway	0	0
Trespass	0	0
All Other Offenses	0	0
Total Group B	0	0

	Offenses		Arrests	
TIBRS Group A Offenses	Reported	Cleared	Adult	Juvenile
Crimes Against Persons				
Murder	0	0	0	0
Negligent Manslaughter	0	0	0	0
Kidnaping/Abduction	0	0	0	0
Forcible Rape	0	0	0	0
Forcible Sodomy	0	0	0	o
Sexual Assault W/Object	0	0	0	C
Forcible Fondling	0	0	0	o
Incest	0	0	0	c
Statutory Rape	0	0	0	c
Aggravated Assault	0	0	0	C
Simple Assault	0	0	0	C
Intimidation	0	0	0	C
Stalking	0	0	0	O
Crimes Against Property				
Arson	0	0	0	C
Bribery	0	0	0	C
Burglary	0	0	0	C
Counterfeiting/Forgery	18	8	3	c
Destruction/Damage/Vandalism	0	0	0	c
Embezzlement	0	0	0	c
Extortion/Blackmail	0	0	0	o
Fraud - False Pretenses	18	8	5	C
Fraud - Credit Card/ATM	0	0	0	C
Fraud - Impersonation	0	0	0	C
Fraud - Welfare	0	0	0	o
Fraud - Wire	0	0	0	c
Motor Vehicle Theft	0	0	0	o
Robbery	0	0	0	C
Stolen Property Offenses	0	0	0	C
Theft - Pocket-picking	0	0	0	0
Theft - Purse Snatching	0	0	0	0
Theft - Shoplifting		0	0	0
Theft From Building	0	0	0	C
Theft From Coin Machine	0	0	0	0
Theft From Motor Vehicle		0	0	
Theft of Motor Vehicle Parts		0	0	
Theft - All Other Larceny		0	0	
Crimes Against Society				
Drug/Narcotic Violations	88	35	40	C
Drug/Narcotic Equipment Violations	23	11	3	
Gambling - Betting/Wagering	0	0	0	
Gambling - Operating/Promoting		0	0	
Gambling - Equipment Violations		0	0	
Gambling - Sports Tampering		0	0	
Pornography/Obscene Material		0	0	
Prostitution		0	0	
Prostitution Assisting/Promoting		0	0	
Weapon Law Violations	2	2	2	
Total Group A Offenses	149	64	53	



2007 Population Estimate	N/A
Offense Overview	
Offense Total	43
Number Cleared	23
Percent Cleared	53.49 %
Group A Crimes per 100,000 population	N/A
Arrest Overview	
Total Arrests	101
Adult Arrests	98
Juvenile Arrests	3
Unknown Age	0
Arrests per 100,000 population	N/A
Average number offenses/incident	1.23

Domestic Violence Victims		
Offense	Reported	Cleared
Murder	0	0
Aggravated Assault	0	0
Simple Assault	0	0
Intimidation	0	0
Stalking	0	0
Forcible Rape	0	0
Forcible Sodomy	0	0
Sexual Assault W/Object	0	0
Forcible Fondling	0	0
Incest	0	0
Statutory Rape	0	0
Kidnaping/Abduction	0	0
Total	0	0

TIBRS Group B Arrests		
Offense	Adult	Juvenile
Bad Checks	0	0
Curfew/Vagrancy	0	0
Disorderly Conduct	0	0
DUI	0	0
Drunkenness	0	0
Family-Non Violent	0	0
Liquor Law Violations	0	0
Peeping Tom	0	0
Runaway	0	0
Trespass	0	0
All Other Offenses	0	0
Total Group B	0	0

	Offer	nses	Arre	ests
TIBRS Group A Offenses	Reported	Cleared	Adult	Juvenile
Crimes Against Persons				
Murder	0	0	0	(
Negligent Manslaughter	0	0	0	(
Kidnaping/Abduction	0	0	0	(
Forcible Rape	0	0	0	
Forcible Sodomy	0	0	0	
Sexual Assault W/Object	0	0	0	
Forcible Fondling	0	0	0	
Incest	0	0	0	
Statutory Rape	0	0	0	
Aggravated Assault	0	0	0	
Simple Assault	0	0	0	
Intimidation	0	0	0	
Stalking		0	0	
Crimes Against Property				
Arson	0	0	0	
Bribery		0	0	
Burglary		0	0	
Counterfeiting/Forgery		0	0	
Destruction/Damage/Vandalism		0	0	
Embezzlement	0	0	0	
Extortion/Blackmail	0	0	0	
Fraud - False Pretenses		0		
Fraud - Faise Pretenses Fraud - Credit Card/ATM	0	0	0	
	0	0		
Fraud - Impersonation Fraud - Welfare	0	0	0	
		_		
Fraud - Wire Motor Vehicle Theft	0	0	0	
	0	0	0	
Robbery	0	0	0	
Stolen Property Offenses	0	0	0	
Theft - Pocket-picking	0	0	0	
Theft - Purse Snatching		0	0	
Theft - Shoplifting	0	0	0	
Theft From Building	0	0	0	
Theft From Coin Machine	0	0	0	
Theft From Motor Vehicle	0	0	0	
Theft of Motor Vehicle Parts	0	0	0	
Theft - All Other Larceny Crimes Against Society	0	0	0	
	25	4.0	05	
Drug/Narcotic Violations	35	16	95	
Drug/Narcotic Equipment Violations	8	7	3	
Gambling - Betting/Wagering	0	0	0	
Gambling - Operating/Promoting	0	0	0	
Gambling - Equipment Violations	0	0	0	
Gambling - Sports Tampering	0	0	0	
Pornography/Obscene Material	0	0	0	
Prostitution	0	0	0	
Prostitution Assisting/Promoting	0	0	0	
Weapon Law Violations	0	0	0	
Total Group A Offenses	43	23	98	



2007 Population Estimate	N/A
Offense Overview	
Offense Total	320
Number Cleared	53
Percent Cleared	16.56 %
Group A Crimes per 100,000 population	N/A
Arrest Overview	
Total Arrests	34
Adult Arrests	34
Juvenile Arrests	0
Unknown Age	0
Arrests per 100,000 population	N/A
Average number offenses/incident	1.01

Domestic Violence Victims		
Offense	Reported	Cleared
Murder	0	0
Aggravated Assault	0	0
Simple Assault	0	0
Intimidation	0	0
Stalking	0	0
Forcible Rape	0	0
Forcible Sodomy	0	0
Sexual Assault W/Object	0	0
Forcible Fondling	0	0
Incest	0	0
Statutory Rape	0	0
Kidnaping/Abduction	0	0
Total	0	0

TIBRS Group B Arrests		
Offense	Adult	Juvenile
Bad Checks	0	0
Curfew/Vagrancy	0	0
Disorderly Conduct	0	0
DUI	0	0
Drunkenness	0	0
Family-Non Violent	0	0
Liquor Law Violations	0	0
Peeping Tom	0	0
Runaway	0	0
Trespass	0	0
All Other Offenses	0	0
Total Group B	0	0

	Offer	nses	Arre	ests
TIBRS Group A Offenses	Reported	Cleared	Adult	Juvenile
Crimes Against Persons	·			
Murder	0	0	0	0
Negligent Manslaughter		0	0	0
Kidnaping/Abduction		0	0	0
Forcible Rape		0	0	0
Forcible Sodomy	0	0	0	0
Sexual Assault W/Object	0	0	0	0
Forcible Fondling	0	0	0	0
Incest	0	0	0	0
Statutory Rape	0	0	0	0
Aggravated Assault		0	0	0
Simple Assault		0	0	0
Intimidation		0	0	0
Stalking		0	0	0
Crimes Against Property		O	0	O
Arson	0	0	0	0
Bribery		0	0	0
'				
Burglary	0	0	0	0
Counterfeiting/Forgery	0	0	0	0
Destruction/Damage/Vandalism	0	0	0	0
Embezzlement	0	0	0	0
Extortion/Blackmail	0	0	0	0
Fraud - False Pretenses	0	0	0	0
Fraud - Credit Card/ATM	0	0	0	0
Fraud - Impersonation	0	0	0	0
Fraud - Welfare	0	0	0	0
Fraud - Wire	0	0	0	0
Motor Vehicle Theft	0	0	0	0
Robbery	0	0	0	0
Stolen Property Offenses	0	0	0	0
Theft - Pocket-picking	0	0	0	0
Theft - Purse Snatching	0	0	0	0
Theft - Shoplifting	0	0	0	0
Theft From Building	0	0	0	0
Theft From Coin Machine	0	0	0	0
Theft From Motor Vehicle	0	0	0	0
Theft of Motor Vehicle Parts	0	0	0	0
Theft - All Other Larceny	1	0	0	0
Crimes Against Society				
Drug/Narcotic Violations	314	51	33	0
Drug/Narcotic Equipment Violations	3	1	1	0
Gambling - Betting/Wagering	0	0	0	0
Gambling - Operating/Promoting	0	0	0	0
Gambling - Equipment Violations	0	0	0	0
Gambling - Sports Tampering	0	0	0	0
Pornography/Obscene Material	0	0	0	0
Prostitution	0	0	0	0
Prostitution Assisting/Promoting	0	0	0	0
Weapon Law Violations	2	1	0	0
Total Group A Offenses	320	53	34	0



2007 Population Estimate	N/A
Offense Overview	
Offense Total	71
Number Cleared	63
Percent Cleared	88.73 %
Group A Crimes per 100,000 population	N/A
Arrest Overview	
Total Arrests	66
Adult Arrests	66
Juvenile Arrests	0
Unknown Age	0
Arrests per 100,000 population	N/A
Average number offenses/incident	1.42

Domestic Violence Victims		
Offense	Reported	Cleared
Murder	0	0
Aggravated Assault	0	0
Simple Assault	0	0
Intimidation	0	0
Stalking	0	0
Forcible Rape	0	0
Forcible Sodomy	0	0
Sexual Assault W/Object	0	0
Forcible Fondling	0	0
Incest	0	0
Statutory Rape	0	0
Kidnaping/Abduction	0	0
Total	0	0

TIBRS Group B Arrests		
Offense	Adult	Juvenile
Bad Checks	0	0
Curfew/Vagrancy	0	0
Disorderly Conduct	0	0
DUI	0	0
Drunkenness	0	0
Family-Non Violent	0	0
Liquor Law Violations	0	0
Peeping Tom	0	0
Runaway	0	0
Trespass	0	0
All Other Offenses	0	0
Total Group B	0	0

	Offer	nses	Arre	ests
TIBRS Group A Offenses	Reported	Cleared	Adult	Juvenile
Crimes Against Persons				
Murder	0	0	0	0
Negligent Manslaughter	0	0	0	C
Kidnaping/Abduction	0	0	0	C
Forcible Rape	0	0	0	C
Forcible Sodomy	0	0	0	c
Sexual Assault W/Object	0	0	0	c
Forcible Fondling	0	0	0	c
Incest	0	0	0	c
Statutory Rape	0	0	0	c
Aggravated Assault	1	1	0	c
Simple Assault	0	0	0	c
Intimidation	0	0	0	c
Stalking	0	0	0	c
Crimes Against Property				
Arson	0	0	0	C
Bribery		0	0	
Burglary		0	0	
Counterfeiting/Forgery		0	0	
Destruction/Damage/Vandalism		0	0	
Embezzlement		0	0	
Extortion/Blackmail		0	0	
Fraud - False Pretenses		0	0	
Fraud - Credit Card/ATM		0	0	
Fraud - Impersonation		0	0	
Fraud - Welfare		0	0	
Fraud - Wire		0	0	
Motor Vehicle Theft		0	0	
Robbery		0	0	
Stolen Property Offenses		0	0	
Theft - Pocket-picking		0	0	
Theft - Purse Snatching		0	0	
Theft - Shoplifting		0	0	
Theft From Building		0	0	
Theft From Coin Machine		0	0	
Theft From Motor Vehicle		0	0	
Theft of Motor Vehicle Parts		0	0	
Theft - All Other Larceny		0	0	
Crimes Against Society	U	U	U	C
Drug/Narcotic Violations	47	40	63	C
ľ		_		
Drug/Narcotic Equipment Violations	17	17	2	
Gambling - Betting/Wagering	0	0	0	
Gambling - Operating/Promoting	0	0	0	
Gambling - Equipment Violations	0	0	0	
Gambling - Sports Tampering	0	0	0	
Pornography/Obscene Material	0	0	0	
Prostitution	0	0	0	C
Prostitution Assisting/Promoting	0	0	0	
Weapon Law Violations	6	5	1	C
Total Group A Offenses	71	63	66	0



25th Judicial Drug Task Force - 2008

2007 Population Estimate	N/A
Offense Overview	
Offense Total	541
Number Cleared	525
Percent Cleared	97.04 %
Group A Crimes per 100,000 population	N/A
Arrest Overview	
Total Arrests	577
Adult Arrests	574
Juvenile Arrests	3
Unknown Age	0
Arrests per 100,000 population	N/A
Average number offenses/incident	1.09

Domestic Violence Victims		
Offense	Reported	Cleared
Murder	0	0
Aggravated Assault	0	0
Simple Assault	0	0
Intimidation	0	0
Stalking	0	0
Forcible Rape	0	0
Forcible Sodomy	0	0
Sexual Assault W/Object	0	0
Forcible Fondling	0	0
Incest	0	0
Statutory Rape	0	0
Kidnaping/Abduction	0	0
Total	0	0

TIBRS Group B Arrests		
Offense	Adult	Juvenile
Bad Checks	0	0
Curfew/Vagrancy	0	0
Disorderly Conduct	0	0
DUI	7	0
Drunkenness	1	0
Family-Non Violent	0	0
Liquor Law Violations	8	0
Peeping Tom	0	0
Runaway	0	0
Trespass	0	0
All Other Offenses	5	0
Total Group B	21	0

	Offenses		Arrests	
TIBRS Group A Offenses	Reported	Cleared	Adult	Juvenile
Crimes Against Persons				
Murder	0	0	0	0
Negligent Manslaughter	0	0	0	0
Kidnaping/Abduction	0	0	0	0
Forcible Rape	0	0	0	0
Forcible Sodomy	0	0	0	0
Sexual Assault W/Object	0	0	0	0
Forcible Fondling	0	0	0	0
Incest	0	0	0	0
Statutory Rape	0	0	0	0
Aggravated Assault	0	0	0	0
Simple Assault	1	1	1	0
Intimidation	1	0	0	0
Stalking	0	0	0	0
Crimes Against Property				
Arson	0	0	0	0
Bribery	0	0	0	0
Burglary		0	0	0
Counterfeiting/Forgery		0	0	0
Destruction/Damage/Vandalism	2	2	1	0
Embezzlement	0	0	0	0
Extortion/Blackmail	0	0	0	0
Fraud - False Pretenses	2	2	1	1
Fraud - Credit Card/ATM	0	0	0	0
Fraud - Impersonation		0	0	0
Fraud - Welfare		0	0	0
Fraud - Wire		0	0	0
Motor Vehicle Theft	0	0	0	0
Robbery		0	0	0
Stolen Property Offenses	2	2	1	0
Theft - Pocket-picking	0	0	0	0
Theft - Purse Snatching	١	0	0	0
Theft - Shoplifting	0	0	0	0
Theft From Building		0	0	0
Theft From Coin Machine	0	0	0	0
Theft From Motor Vehicle		0	0	0
Theft of Motor Vehicle Parts	0	0	0	0
Theft - All Other Larceny	4	3	4	0
Crimes Against Society	-	Ö	_	O O
Drug/Narcotic Violations	412	401	455	2
~	99	98	455 81	
Drug/Narcotic Equipment Violations				0
Gambling - Betting/Wagering	0	0	0	0
Gambling - Operating/Promoting	0	0	0	0
Gambling - Equipment Violations	0	0	0	0
Gambling - Sports Tampering	0	0	0	0
Pornography/Obscene Material	0	0	0	0
Prostitution	6	6	4	0
Prostitution Assisting/Promoting	1	1	1	0
Weapon Law Violations	11	9	552	0
Total Group A Offenses	541	525	553	3



27th Judicial Drug Task Force - 2008

2007 Population Estimate	N/A
Offense Overview	
Offense Total	16
Number Cleared	13
Percent Cleared	81.25 %
Group A Crimes per 100,000 population	N/A
Arrest Overview	
Total Arrests	18
Adult Arrests	18
Juvenile Arrests	0
Unknown Age	0
Arrests per 100,000 population	N/A
Average number offenses/incident	1.33

Domestic Violence Victims		
Offense	Reported	Cleared
Murder	0	0
Aggravated Assault	0	0
Simple Assault	0	0
Intimidation	0	0
Stalking	0	0
Forcible Rape	0	0
Forcible Sodomy	0	0
Sexual Assault W/Object	0	0
Forcible Fondling	0	0
Incest	0	0
Statutory Rape	0	0
Kidnaping/Abduction	0	0
Total	0	0

TIBRS Group B Arrests		
Offense	Adult	Juvenile
Bad Checks	0	0
Curfew/Vagrancy	0	0
Disorderly Conduct	0	0
DUI	0	0
Drunkenness	0	0
Family-Non Violent	0	0
Liquor Law Violations	0	0
Peeping Tom	0	0
Runaway	0	0
Trespass	2	0
All Other Offenses	3	0
Total Group B	5	0

	Offenses		Arrests	
TIBRS Group A Offenses	Reported	Cleared	Adult	Juvenile
Crimes Against Persons				
Murder	0	0	0	0
Negligent Manslaughter	0	0	0	0
Kidnaping/Abduction	0	0	0	0
Forcible Rape	0	0	0	0
Forcible Sodomy	0	0	0	0
Sexual Assault W/Object	0	0	0	0
Forcible Fondling	0	0	0	0
Incest	0	0	0	0
Statutory Rape	0	0	0	0
Aggravated Assault	0	0	0	0
Simple Assault	0	0	0	0
Intimidation	0	0	0	0
Stalking	0	0	0	0
Crimes Against Property				
Arson	0	0	0	0
Bribery	0	0	0	0
Burglary	0	0	0	0
Counterfeiting/Forgery		0	0	0
Destruction/Damage/Vandalism	0	0	0	0
Embezzlement		0	0	0
Extortion/Blackmail	0	0	0	0
Fraud - False Pretenses		0	0	0
Fraud - Credit Card/ATM	0	0	0	0
Fraud - Impersonation		0	0	0
Fraud - Welfare	0	0	0	0
Fraud - Wire	0	0	0	0
Motor Vehicle Theft	0	0	0	0
Robbery	0	0	0	0
Stolen Property Offenses	0	0	0	0
Theft - Pocket-picking	0	0	0	0
Theft - Purse Snatching		0	0	0
Theft - Shoplifting	0	0	0	0
Theft From Building		0	0	0
Theft From Coin Machine		0	0	0
Theft From Motor Vehicle		0	0	0
Theft of Motor Vehicle Parts		0	0	0
Theft - All Other Larceny		0	0	0
Crimes Against Society				
Drug/Narcotic Violations	10	9	11	0
Drug/Narcotic Equipment Violations	5	3	1	0
Gambling - Betting/Wagering	0	0	0	0
Gambling - Operating/Promoting	0	0	0	0
Gambling - Equipment Violations	0	0	0	0
Gambling - Sports Tampering		0	0	0
Pornography/Obscene Material	0	0	0	0
Prostitution	0	0	0	0
		_		
Prostitution Assisting/Promoting Weapon Law Violations	0	0	0	0
	16	13	13	0
Total Group A Offenses	16	13	13	۱ ۷



31st Judicial Drug Task Force - 2008

2007 Population Estimate	N/A
Offense Overview	
Offense Total	1
Number Cleared	1
Percent Cleared	100.00 %
Group A Crimes per 100,000 population	N/A
Arrest Overview	
Total Arrests	4
Adult Arrests	4
Juvenile Arrests	0
Unknown Age	0
Arrests per 100,000 population	N/A
Average number offenses/incident	1.00

Domestic Violence Victims		
Offense	Reported	Cleared
Murder	0	0
Aggravated Assault	0	0
Simple Assault	0	0
Intimidation	0	0
Stalking	0	0
Forcible Rape	0	0
Forcible Sodomy	0	0
Sexual Assault W/Object	0	0
Forcible Fondling	0	0
Incest	0	0
Statutory Rape	0	0
Kidnaping/Abduction	0	0
Total	0	0

TIBRS Group B Arrests		
Offense	Adult	Juvenile
Bad Checks	0	0
Curfew/Vagrancy	0	0
Disorderly Conduct	0	0
DUI	0	0
Drunkenness	0	0
Family-Non Violent	0	0
Liquor Law Violations	0	0
Peeping Tom	0	0
Runaway	0	0
Trespass	0	0
All Other Offenses	3	0
Total Group B	3	0

	Offer	nses	Arre	ests
TIBRS Group A Offenses	Reported	Cleared	Adult	Juvenile
Crimes Against Persons				
Murder	0	0	0	0
Negligent Manslaughter	0	0	0	0
Kidnaping/Abduction	0	0	0	0
Forcible Rape	0	0	0	0
Forcible Sodomy	0	0	0	0
Sexual Assault W/Object	0	0	0	0
Forcible Fondling	0	0	0	0
Incest	0	0	0	0
Statutory Rape	0	0	0	0
Aggravated Assault	0	0	0	0
Simple Assault	0	0	0	0
Intimidation	0	0	0	0
Stalking		0	0	0
Crimes Against Property		Ü	J	, and the second
Arson	0	0	0	0
Bribery	0	0	0	0
Burglary		0	0	0
Counterfeiting/Forgery		0	0	0
Destruction/Damage/Vandalism		0	0	0
Embezzlement		0	0	0
Extortion/Blackmail		1	1	0
Fraud - False Pretenses	0	0	0	0
Fraud - Credit Card/ATM		0	0	0
Fraud - Impersonation		0	0	0
Fraud - Welfare		0	0	0
Fraud - Wire		0	0	0
Motor Vehicle Theft		0	0	0
Robbery		0	0	0
Stolen Property Offenses	0	0	0	0
Theft - Pocket-picking		0	0	0
Theft - Purse Snatching		0	0	0
Theft - Shoplifting		0	0	0
Theft From Building	0	0	0	0
Theft From Coin Machine	0	0		
Theft From Motor Vehicle	0	0	0	0
Theft of Motor Vehicle Parts		0	0	0
Theft - All Other Larceny	0	0	0	0
Crimes Against Society	U	U	U	U
	0	0	0	0
Drug/Narcotic Violations	0	0	0	0
Drug/Narcotic Equipment Violations	0	0	0	0
Gambling - Betting/Wagering	0		0	
Gambling - Operating/Promoting	0	0	0	0
Gambling - Equipment Violations	0	0	0	0
Gambling - Sports Tampering	0	0	0	0
Pornography/Obscene Material	0	0	0	0
Prostitution	0	0	0	0
Prostitution Assisting/Promoting	0	0	0	0
Weapon Law Violations	0	0	0	0
Total Group A Offenses	1	1	1	0



West Tennessee Violent Crimes Task Force - 2008

2007 Population Estimate	N/A
Offense Overview	
Offense Total	129
Number Cleared	129
Percent Cleared	100.00 %
Group A Crimes per 100,000 population	N/A
Arrest Overview	
Total Arrests	142
Adult Arrests	138
Juvenile Arrests	4
Unknown Age	0
Arrests per 100,000 population	N/A
Average number offenses/incident	1.33

Domestic Violence Victims		
Offense	Reported	Cleared
Murder	0	0
Aggravated Assault	0	0
Simple Assault	0	0
Intimidation	0	0
Stalking	0	0
Forcible Rape	0	0
Forcible Sodomy	0	0
Sexual Assault W/Object	0	0
Forcible Fondling	0	0
Incest	0	0
Statutory Rape	0	0
Kidnaping/Abduction	0	0
Total	0	0

TIBRS Group B Arrests		
Offense	Adult	Juvenile
Bad Checks	0	0
Curfew/Vagrancy	0	0
Disorderly Conduct	0	0
DUI	0	0
Drunkenness	0	0
Family-Non Violent	0	0
Liquor Law Violations	0	0
Peeping Tom	0	0
Runaway	0	1
Trespass	0	0
All Other Offenses	3	0
Total Group B	3	1

	Offenses		Arrests	
TIBRS Group A Offenses	Reported	Cleared	Adult	Juvenile
Crimes Against Persons				
Murder	0	0	0	0
Negligent Manslaughter	0	0	0	0
Kidnaping/Abduction	0	0	0	0
Forcible Rape	0	0	0	0
Forcible Sodomy	0	0	0	0
Sexual Assault W/Object	0	0	0	0
Forcible Fondling	0	0	0	0
Incest	0	0	0	0
Statutory Rape	0	0	0	0
Aggravated Assault	1	1	0	0
Simple Assault	0	0	0	0
Intimidation	0	0	0	0
Stalking	0	0	0	0
Crimes Against Property				
Arson	0	0	0	0
Bribery	0	0	0	0
Burglary	0	0	0	0
Counterfeiting/Forgery		0	0	0
Destruction/Damage/Vandalism	0	0	0	0
Embezzlement		0	0	0
Extortion/Blackmail	0	0	0	0
Fraud - False Pretenses	2	2	1	0
Fraud - Credit Card/ATM	0	0	0	0
Fraud - Impersonation	1	1	0	0
Fraud - Welfare	0	0	0	0
Fraud - Wire		0	0	0
Motor Vehicle Theft			_	0
Robbery	0	0	0	0
1 '		_	_	
Stolen Property Offenses	0	0	0	0
Theft - Pocket-picking Theft - Purse Snatching	0	0	0	0
_		ŭ	ŭ	0
Theft - Shoplifting	0	0	0	0
Theft From Building Theft From Coin Machine	0	0	0	0
Theft From Motor Vehicle	0	0	0	0
	0	0	0	0
Theft All Other Lerenny	0	0	0	0
Theft - All Other Larceny Crimes Against Society	0	U	0	0
	0.7	0.7	400	2
Drug/Narcotic Violations	87	87	120	3
Drug/Narcotic Equipment Violations	33	33	13	0
Gambling - Betting/Wagering	0	0	0	0
Gambling - Operating/Promoting	0	0	0	0
Gambling - Equipment Violations	0	0	0	0
Gambling - Sports Tampering	0	0	0	0
Pornography/Obscene Material	0	0	0	0
Prostitution	0	0	0	0
Prostitution Assisting/Promoting	0	0	0	0
Weapon Law Violations	5	5	1	0
Total Group A Offenses	129	129	135	3



STATE AGENCIES

2008



Note: The great majority of state level law enforcement agencies are not first responders to crime incidents but provide investigative, technical, or forensic support to other agencies including sheriff's departments, municipal police departments, and drug task forces.

The agencies that utilize the investigative, technical, or forensic support provided by these state level law enforcement agencies most often are first responders, and therefore it is their responsibility to submit crime statistics to the TIBRS program and the numbers will be included in their data. Reports are not submitted by state level agencies in these cases in order to avoid duplicate reporting and the resulting inflated statistics and inaccurate data.

Tennessee Alcoholic Beverage Commission - 2008

2007 Population Estimate	N/A
Offense Overview	
Offense Total	42
Number Cleared	20
Percent Cleared	47.62 %
Group A Crimes per 100,000 population	N/A
Arrest Overview	
Total Arrests	177
Adult Arrests	174
Juvenile Arrests	3
Unknown Age	0
Arrests per 100,000 population	N/A
Average number offenses/incident	1.00

Domestic Violence Victims		
Offense	Reported	Cleared
Murder	0	0
Aggravated Assault	0	0
Simple Assault	0	0
Intimidation	0	0
Stalking	0	0
Forcible Rape	0	0
Forcible Sodomy	0	0
Sexual Assault W/Object	0	0
Forcible Fondling	0	0
Incest	0	0
Statutory Rape	0	0
Kidnaping/Abduction	0	0
Total	0	0

TIBRS Group B Arrests		
Offense	Adult	Juvenile
Bad Checks	0	0
Curfew/Vagrancy	0	0
Disorderly Conduct	0	0
DUI	0	0
Drunkenness	1	0
Family-Non Violent	0	0
Liquor Law Violations	149	2
Peeping Tom	0	0
Runaway	0	0
Trespass	0	0
All Other Offenses	1	0
Total Group B	151	2

	Offenses		Arrests	
TIBRS Group A Offenses	Reported	Cleared	Adult	Juvenile
Crimes Against Persons				
Murder	0	0	0	0
Negligent Manslaughter	0	0	0	0
Kidnaping/Abduction	0	0	0	0
Forcible Rape	0	0	0	0
Forcible Sodomy	0	0	0	0
Sexual Assault W/Object	0	0	0	0
Forcible Fondling	0	0	0	0
Incest	0	0	0	0
Statutory Rape	0	0	0	0
Aggravated Assault	0	0	0	0
Simple Assault	0	0	0	0
Intimidation	0	0	0	0
Stalking	0	0	0	0
Crimes Against Property				
Arson	0	0	0	0
Bribery	0	0	0	0
Burglary	0	0	0	0
Counterfeiting/Forgery	3	2	2	0
Destruction/Damage/Vandalism	0	0	0	0
Embezzlement		0	0	0
Extortion/Blackmail		0	0	0
Fraud - False Pretenses		0	0	0
Fraud - Credit Card/ATM		0	0	0
Fraud - Impersonation	2	0	0	0
Fraud - Welfare	0	0	0	0
Fraud - Wire	0	0	0	0
Motor Vehicle Theft		0	0	0
Robbery		0	0	0
Stolen Property Offenses		0	0	0
Theft - Pocket-picking		0	0	0
Theft - Purse Snatching		0	0	0
Theft - Shoplifting		0	0	0
Theft From Building		0	0	0
Theft From Coin Machine		0	0	0
Theft From Motor Vehicle		0	0	0
Theft of Motor Vehicle Parts		0	0	0
Theft - All Other Larceny		0	0	0
Crimes Against Society	Ü	G	Ü	Ü
Drug/Narcotic Violations	36	17	20	1
Drug/Narcotic Equipment Violations	1	1	1	0
Gambling - Betting/Wagering	0	0	0	0
Gambling - Detting/Wagering Gambling - Operating/Promoting		0	0	0
Gambling - Equipment Violations		0	0	0
Gambling - Sports Tampering		0	0	0
Pornography/Obscene Material		0	0	0
Prostitution		0	0	0
Prostitution Assisting/Promoting		0	0	0
Weapon Law Violations		0	0	0
Total Group A Offenses	42	2 0	23	1
Total Group A Offenses	42	∠0	23	1



Tennessee Bureau of Investigation - 2008

2007 Population Estimate	N/A
Offense Overview	
Offense Total	85
Number Cleared	47
Percent Cleared	55.29 %
Group A Crimes per 100,000 population	N/A
Arrest Overview	
Total Arrests	50
Adult Arrests	50
Juvenile Arrests	0
Unknown Age	0
Arrests per 100,000 population	N/A
Average number offenses/incident	1.05

Domestic Violence Victims		
Offense	Reported	Cleared
Murder	0	0
Aggravated Assault	0	0
Simple Assault	1	1
Intimidation	0	0
Stalking	0	0
Forcible Rape	0	0
Forcible Sodomy	0	0
Sexual Assault W/Object	0	0
Forcible Fondling	1	0
Incest	0	0
Statutory Rape	0	0
Kidnaping/Abduction	0	0
Total	2	1

TIBRS Group B Arrests		
Offense	Adult	Juvenile
Bad Checks	0	0
Curfew/Vagrancy	0	0
Disorderly Conduct	0	0
DUI	0	0
Drunkenness	0	0
Family-Non Violent	0	0
Liquor Law Violations	0	0
Peeping Tom	0	0
Runaway	0	0
Trespass	0	0
All Other Offenses	5	0
Total Group B	5	0

	Offer	Offenses		Offenses		ests
TIBRS Group A Offenses	Reported	Cleared	Adult	Juvenile		
Crimes Against Persons						
Murder	0	0	0	C		
Negligent Manslaughter	0	0	0	C		
Kidnaping/Abduction	0	0	0	(
Forcible Rape	0	0	1	(
Forcible Sodomy	0	0	0	(
Sexual Assault W/Object	1	0	0	(
Forcible Fondling	1	0	0	(
Incest	0	0	0	(
Statutory Rape	9	9	8	(
Aggravated Assault	0	0	0	(
Simple Assault	1	1	1	(
Intimidation	2	1	2	(
Stalking	0	0	0	(
Crimes Against Property						
Arson	1	0	0	(
Bribery	1	1	1	(
Burglary	0	0	0			
Counterfeiting/Forgery	0	0	0			
Destruction/Damage/Vandalism	0	0	0			
Embezzlement	2	2	2			
Extortion/Blackmail	0	0	0			
Fraud - False Pretenses	6	6	5			
Fraud - Credit Card/ATM	0	0	0			
Fraud - Impersonation		0	0			
Fraud - Welfare		0	0			
Fraud - Wire	0	0	0			
Motor Vehicle Theft	0	0	0			
Robbery		0	0			
Stolen Property Offenses		0	0			
Theft - Pocket-picking		0	0			
Theft - Purse Snatching	0	0	0			
Theft - Shoplifting	0	0	0			
Theft From Building		1	1			
Theft From Coin Machine	0	0	0			
Theft From Motor Vehicle		0	0			
Theft of Motor Vehicle Parts		0	0			
Theft - All Other Larceny		0	0			
Crimes Against Society						
Drug/Narcotic Violations	56	23	23			
Drug/Narcotic Equipment Violations		1	0			
Gambling - Betting/Wagering		0	0			
Gambling - Detailing/Wagering Gambling - Operating/Promoting		0	0			
Gambling - Operating/Fromotting Gambling - Equipment Violations		0	0			
Gambling - Equipment Violations Gambling - Sports Tampering		0	0			
Pornography/Obscene Material		0	0			
Pornography/Obscene Material Prostitution		0	0			
Prostitution Assisting/Promoting		0	0			
	0 2	2	1			
Weapon Law Violations Total Group A Offenses	85	47	45	(



Tennessee Department of Correction - 2008

2007 Population Estimate	N/A
Offense Overview	
Offense Total	12
Number Cleared	11
Percent Cleared	91.67 %
Group A Crimes per 100,000 population	N/A
Arrest Overview	
Total Arrests	18
Adult Arrests	18
Juvenile Arrests	0
Unknown Age	0
Arrests per 100,000 population	N/A
Average number offenses/incident	1.00

Domestic Violence Victims		
Offense	Reported	Cleared
Murder	0	0
Aggravated Assault	0	0
Simple Assault	0	0
Intimidation	0	0
Stalking	0	0
Forcible Rape	0	0
Forcible Sodomy	0	0
Sexual Assault W/Object	0	0
Forcible Fondling	0	0
Incest	0	0
Statutory Rape	0	0
Kidnaping/Abduction	0	0
Total	0	0

TIBRS Group B Arrests		
Offense	Adult	Juvenile
Bad Checks	0	0
Curfew/Vagrancy	0	0
Disorderly Conduct	0	0
DUI	0	0
Drunkenness	0	0
Family-Non Violent	0	0
Liquor Law Violations	0	0
Peeping Tom	0	0
Runaway	0	0
Trespass	0	0
All Other Offenses	3	0
Total Group B	3	0

	Offenses		Arrests	
TIBRS Group A Offenses	Reported	Cleared	Adult	Juvenile
Crimes Against Persons				
Murder	0	0	0	0
Negligent Manslaughter	0	0	0	0
Kidnaping/Abduction	0	0	0	0
Forcible Rape	0	0	0	0
Forcible Sodomy	0	0	0	0
Sexual Assault W/Object	0	0	0	0
Forcible Fondling	0	0	0	0
Incest	0	0	0	0
Statutory Rape	0	0	0	0
Aggravated Assault	4	4	9	0
Simple Assault	1	1	0	0
Intimidation	'	1	1	0
Stalking	0	0	0	0
Crimes Against Property	U	U	U	0
	0	0	0	0
Arson	0	0	0	0
Bribery	0	0	0	0
Burglary	0	0	0	0
Counterfeiting/Forgery	0	0	0	0
Destruction/Damage/Vandalism	0	0	0	0
Embezzlement	0	0	0	0
Extortion/Blackmail	0	0	0	0
Fraud - False Pretenses	0	0	0	0
Fraud - Credit Card/ATM	0	0	0	0
Fraud - Impersonation	0	0	0	0
Fraud - Welfare	0	0	0	0
Fraud - Wire	0	0	0	0
Motor Vehicle Theft	0	0	0	0
Robbery	0	0	0	0
Stolen Property Offenses	0	0	0	0
Theft - Pocket-picking	0	0	0	0
Theft - Purse Snatching	0	0	0	0
Theft - Shoplifting	0	0	0	0
Theft From Building	0	0	0	0
Theft From Coin Machine	0	0	0	0
Theft From Motor Vehicle	0	0	0	0
Theft of Motor Vehicle Parts	0	0	0	0
Theft - All Other Larceny	0	0	0	0
Crimes Against Society				
Drug/Narcotic Violations	6	5	5	0
Drug/Narcotic Equipment Violations	0	0	0	0
Gambling - Betting/Wagering	0	0	0	0
Gambling - Operating/Promoting	0	0	0	0
Gambling - Equipment Violations	0	0	0	0
Gambling - Sports Tampering	0	0	0	0
Pornography/Obscene Material	0	0	0	0
Prostitution	0	0	0	0
Prostitution Assisting/Promoting	0	0	0	0
Weapon Law Violations	0	0	0	0
Total Group A Offenses	12	11	15	0



Tennessee Department of Revenue - 2008

2007 Population Estimate	N/A
Offense Overview	
Offense Total	24
Number Cleared	22
Percent Cleared	91.67 %
Group A Crimes per 100,000 population	N/A
Arrest Overview	
Total Arrests	23
Adult Arrests	23
Juvenile Arrests	0
Unknown Age	0
Arrests per 100,000 population	N/A
Average number offenses/incident	1.14

Domestic Violence Victims		
Offense	Reported	Cleared
Murder	0	0
Aggravated Assault	0	0
Simple Assault	0	0
Intimidation	0	0
Stalking	0	0
Forcible Rape	0	0
Forcible Sodomy	0	0
Sexual Assault W/Object	0	0
Forcible Fondling	0	0
Incest	0	0
Statutory Rape	0	0
Kidnaping/Abduction	0	0
Total	0	0

TIBRS Group B Arrests		
Offense	Adult	Juvenile
Bad Checks	0	0
Curfew/Vagrancy	0	0
Disorderly Conduct	0	0
DUI	0	0
Drunkenness	0	0
Family-Non Violent	0	0
Liquor Law Violations	0	0
Peeping Tom	0	0
Runaway	0	0
Trespass	0	0
All Other Offenses	0	0
Total Group B	0	0

	Offenses		Offenses		Arrests	
TIBRS Group A Offenses	Reported	Cleared	Adult	Juvenile		
Crimes Against Persons						
Murder	0	0	0	0		
Negligent Manslaughter	0	0	0	0		
Kidnaping/Abduction	o	0	0	o		
Forcible Rape	0	0	0	o		
Forcible Sodomy	0	0	0	c		
Sexual Assault W/Object	0	0	0	C		
Forcible Fondling	0	0	0	c		
Incest	0	0	0	c		
Statutory Rape	0	0	0	c		
Aggravated Assault	0	0	0	c		
Simple Assault	0	0	0	c		
Intimidation	0	0	0	c		
Stalking	0	0	0	c		
Crimes Against Property						
Arson	0	0	0	C		
Bribery	1	1	2	C		
Burglary	0	0	0			
Counterfeiting/Forgery	1	1	0	C		
Destruction/Damage/Vandalism	0	0	0			
Embezzlement	1	1	1			
Extortion/Blackmail	0	0	0			
Fraud - False Pretenses	20	18	20	0		
Fraud - Credit Card/ATM	0	0	0	0		
Fraud - Impersonation	0	0	0	0		
Fraud - Welfare	0	0	0	C		
Fraud - Wire	0	0	0	C		
Motor Vehicle Theft	0	0	0	C		
Robbery	0	0	0			
Stolen Property Offenses	0	0	0	C		
Theft - Pocket-picking	0	0	0	C		
Theft - Purse Snatching	0	0	0			
Theft - Shoplifting	0	0	0			
Theft From Building	0	0	0	C		
Theft From Coin Machine	0	0	0			
Theft From Motor Vehicle	0	0	0			
Theft of Motor Vehicle Parts	0	0	0			
Theft - All Other Larceny	1	1	0	0		
Crimes Against Society						
Drug/Narcotic Violations	0	0	0	C		
Drug/Narcotic Equipment Violations	0	0	0			
Gambling - Betting/Wagering	0	0	0			
Gambling - Operating/Promoting	0	0	0			
Gambling - Equipment Violations	0	0	0			
Gambling - Sports Tampering	0	0	0			
Pornography/Obscene Material	0	0	0			
Prostitution	0	0	0			
Prostitution Assisting/Promoting	0	0	0			
Weapon Law Violations	0	0	0			
Troapon Law Violations		22	23	0		



Tennessee Department of Safety - 2008

2007 Population Estimate	N/A
Offense Overview	
Offense Total	1,048
Number Cleared	825
Percent Cleared	78.72 %
Group A Crimes per 100,000 population	N/A
Arrest Overview	
Total Arrests	4,076
Adult Arrests	4,041
Juvenile Arrests	35
Unknown Age	0
Arrests per 100,000 population	N/A
Average number offenses/incident	1.25

Domestic Violence Victims		
Offense	Reported	Cleared
Murder	0	0
Aggravated Assault	0	0
Simple Assault	0	0
Intimidation	0	0
Stalking	0	0
Forcible Rape	0	0
Forcible Sodomy	0	0
Sexual Assault W/Object	0	0
Forcible Fondling	0	0
Incest	0	0
Statutory Rape	0	0
Kidnaping/Abduction	0	0
Total	0	0

TIBRS Group B Arrests		
Offense	Adult	Juvenile
Bad Checks	0	0
Curfew/Vagrancy	0	0
Disorderly Conduct	8	0
DUI	3,026	24
Drunkenness	187	2
Family-Non Violent	0	0
Liquor Law Violations	87	3
Peeping Tom	0	0
Runaway	0	0
Trespass	0	0
All Other Offenses	64	0
Total Group B	3,372	29

	Offenses		Arrests	
TIBRS Group A Offenses	Reported	Cleared	Adult	Juvenile
Crimes Against Persons				
Murder	0	0	0	0
Negligent Manslaughter	0	0	0	0
Kidnaping/Abduction	0	0	0	0
Forcible Rape	0	0	0	0
Forcible Sodomy	0	0	0	0
Sexual Assault W/Object	0	0	0	0
Forcible Fondling	0	0	0	0
Incest	0	0	0	0
Statutory Rape	0	0	0	0
Aggravated Assault	6	4	4	0
Simple Assault	1	1	1	0
Intimidation	0	0	0	0
Stalking	0	0	0	0
Crimes Against Property				
Arson	0	0	0	0
Bribery	0	0	0	0
Burglary		0	0	0
Counterfeiting/Forgery	0	0	0	0
Destruction/Damage/Vandalism	0	0	0	
Embezzlement		0		1
Extortion/Blackmail	0	0	0	0
Fraud - False Pretenses			_	1
Fraud - Faise Pretenses Fraud - Credit Card/ATM	0	0	0	0
	0	44	0	0
Fraud - Impersonation Fraud - Welfare	55 0	0	46 0	0
Fraud - Wire				
	0	0	0	0
Motor Vehicle Theft	21	14	14	0
Robbery	1	0	0	0
Stolen Property Offenses	0	0	0	0
Theft - Pocket-picking	0	0	0	0
Theft - Purse Snatching	'	1	1	0
Theft - Shoplifting	0	0	0	
Theft From Building	0	0	0	0
Theft From Coin Machine	0	0	0	0
Theft From Motor Vehicle	0	0	0	0
Theft of Motor Vehicle Parts	0	0	0	0
Theft - All Other Larceny	0	0	0	0
Crimes Against Society				_
Drug/Narcotic Violations	615	481	491	3
Drug/Narcotic Equipment Violations	248	209	62	!
Gambling - Betting/Wagering	0	0	0	0
Gambling - Operating/Promoting	0	0	0	0
Gambling - Equipment Violations	0	0	0	0
Gambling - Sports Tampering	0	0	0	0
Pornography/Obscene Material	0	0	0	0
Prostitution	0	0	0	0
Prostitution Assisting/Promoting	0	0	0	0
Weapon Law Violations	100	71	50	1
Total Group A Offenses	1,048	825	669	6



Tennessee Office of Inspector General - 2008

2007 Population Estimate	N/A
Offense Overview	
Offense Total	100
Number Cleared	99
Percent Cleared	99.00 %
Group A Crimes per 100,000 population	N/A
Arrest Overview	
Total Arrests	73
Adult Arrests	73
Juvenile Arrests	0
Unknown Age	0
Arrests per 100,000 population	N/A
Average number offenses/incident	1.33

Domestic Violence Victims		
Offense	Reported	Cleared
Murder	0	0
Aggravated Assault	0	0
Simple Assault	0	0
Intimidation	0	0
Stalking	0	0
Forcible Rape	0	0
Forcible Sodomy	0	0
Sexual Assault W/Object	0	0
Forcible Fondling	0	0
Incest	0	0
Statutory Rape	0	0
Kidnaping/Abduction	0	0
Total	0	0

TIBRS Group B Arrests		
Offense	Adult	Juvenile
Bad Checks	0	0
Curfew/Vagrancy	0	0
Disorderly Conduct	0	0
DUI	0	0
Drunkenness	0	0
Family-Non Violent	0	0
Liquor Law Violations	0	0
Peeping Tom	0	0
Runaway	0	0
Trespass	0	0
All Other Offenses	0	0
Total Group B	0	0

Crimes Against Persons Murder 0 0 0 Negligent Manslaughter 0 0 0 Kidnaping/Abduction 0 0 0 Forcible Rape 0 0 0 0 Forcible Sodomy 0 0 0 0 0 Sexual Assault W/Object 0		Offenses		Arrests	
Murder 0 0 0 Negligent Manslaughter 0 0 0 Kidnaping/Abduction 0 0 0 Forcible Rape 0 0 0 Forcible Sodomy 0 0 0 Sexual Assault W/Object 0 0 0 Forcible Fondling 0 0 0 Incest 0 0 0 0 Statutory Rape 0 0 0 0 Aggravated Assault 0 0 0 0 Simple Assault 0 0 0 0 Simple Assault 0 0 0 0 Intimidation 0 0 0 0 Statking 0 0 0 0 Crimes Against Property 0 0 0 Arson 0 0 0 0 Bribery 0 0 0 0 Burglary	TIBRS Group A Offenses	Reported	Cleared	Adult	Juvenile
Negligent Manslaughter 0 0 0 Kidnaping/Abduction 0 0 0 Forcible Rape 0 0 0 Forcible Sodomy 0 0 0 Sexual Assault W/Object 0 0 0 Forcible Fondling 0 0 0 Incest 0 0 0 0 Statutory Rape 0 0 0 0 Aggravated Assault 0 0 0 0 Simple Assault 0 0 0 0 Intimidation 0 0 0 0 Stalking 0 0 0 0 Stalking 0 0 0 0 Arson 0 0 0 0 Bribery 0 0 0 0 Burglary 0 0 0 0 Counterfeiting/Forgery 8 8 4 0 <t< th=""><th>Crimes Against Persons</th><th></th><th></th><th></th><th></th></t<>	Crimes Against Persons				
Kidnaping/Abduction 0	Murder	0	0	0	0
Forcible Rape Forcible Sodomy Forcible Fondling Forcible Assault Forcible Assau	Negligent Manslaughter	0	0	0	0
Forcible Sodomy	Kidnaping/Abduction	0	0	0	0
Sexual Assault W/Object 0 0 0 Forcible Fondling 0 0 0 Incest 0 0 0 Statutory Rape 0 0 0 Aggravated Assault 0 0 0 Simple Assault 0 0 0 Intimidation 0 0 0 Stalking 0 0 0 Crimes Against Property 0 0 0 Arson 0 0 0 0 Bribery 0 0 0 0 Burglary 0 0 0 0 Counterfeiting/Forgery 8 8 4 0 Destruction/Damage/Vandalism 0 0 0 0 Embezzlement 0 0 0 0 Extortion/Blackmail 0 0 0 0 Fraud - Credit Card/ATM 0 0 0 0 Fraud - Welfar	Forcible Rape	0	0	0	0
Forcible Fondling	Forcible Sodomy	0	0	0	0
Statutory Rape	Sexual Assault W/Object	0	0	0	0
Statutory Rape 0	Forcible Fondling	0	0	0	0
Aggravated Assault	Incest	0	0	0	0
Simple Assault 0	Statutory Rape	o	0	0	0
Intimidation	Aggravated Assault	0	0	0	0
Stalking 0 0 0 Crimes Against Property 0 0 0 Arson 0 0 0 0 Bribery 0 0 0 0 Burglary 0 0 0 0 Counterfeiting/Forgery 8 8 4 0 Destruction/Damage/Vandalism 0 0 0 0 Embezzlement 0 0 0 0 0 Extortion/Blackmail 0	Simple Assault	0	0	0	0
Crimes Against Property Arson 0 0 0 0 Bribery 0 0 0 0 Burglary 0 0 0 0 Counterfeiting/Forgery 8 8 4 0 Destruction/Damage/Vandalism 0 0 0 0 Embezzlement 0 0 0 0 0 Extortion/Blackmail 0	Intimidation	0	0	0	0
Arson 0 0 0 0 Bribery 0 0 0 0 Burglary 0 0 0 0 Counterfeiting/Forgery 8 8 4 0 Destruction/Damage/Vandalism 0 0 0 0 Embezzlement 0 0 0 0 0 Extortion/Blackmail 0	Stalking	0	0	0	0
Arson 0 0 0 0 Bribery 0 0 0 0 Burglary 0 0 0 0 Counterfeiting/Forgery 8 8 4 0 Destruction/Damage/Vandalism 0 0 0 0 Embezzlement 0 0 0 0 0 Extortion/Blackmail 0	Crimes Against Property				
Bribery		0	0	0	0
Burglary	Bribery	0	0	0	0
Counterfeiting/Forgery 8 4 Destruction/Damage/Vandalism 0 0 Embezzlement 0 0 Extortion/Blackmail 0 0 Fraud - False Pretenses 10 10 Fraud - False Pretenses 10 10 Fraud - Credit Card/ATM 0 0 Fraud - Impersonation 2 2 Fraud - Welfare 73 72 Fraud - Wire 0 0 Motor Vehicle Theft 0 0 Robbery 0 0 Stolen Property Offenses 0 0 Theft - Pocket-picking 0 0 Theft - Pocket-picking 0 0 Theft - Porse Snatching 0 0 Theft - Purse Snatching 0 0 Theft - Porse Snatching 0 0 Theft - Porse Snatching 0 0 Theft - Porse Snatching 0 0 Theft - Shoplifting 0 0 Theft From Build	'	0	0	0	0
Destruction/Damage/Vandalism 0 0 0 Embezzlement 0 0 0 Extortion/Blackmail 0 0 0 Fraud - False Pretenses 10 10 2 Fraud - Credit Card/ATM 0 0 0 Fraud - Impersonation 2 2 2 Fraud - Welfare 73 72 62 Fraud - Welfare 73 72 62 Fraud - Welfare 0 0 0 Fraud - Welfare 73 72 62 Fraud - Welfare 0 0 0 Motor Velidre 0 0 0 Motor Vehicle Prets 0 0 0 College Property Offenses 0 0 0 Theft - Pocket-picking 0 0 0 Theft - Pocket-picking 0 0 0 Theft - Postaching 0 0 0 Theft - Shoplifting 0 0 0			_	-	0
Embezzlement Extortion/Blackmail O Extortion/Blackmail O O O O O O O O O O O O O O O O O O O				0	0
Extortion/Blackmail 0 0 0 0 0 Fraud - False Pretenses 10 10 10 2 6 6 6 3 0 0 0 0 0 0 0 0 0 0 0 0 0 0 0 0	Ī				0
Fraud - False Pretenses 10 10 2 Fraud - Credit Card/ATM 0 0 0 Fraud - Impersonation 2 2 2 Fraud - Welfare 73 72 62 Fraud - Wire 0 0 0 Motor Vehicle Theft 0 0 0 Robbery 0 0 0 Stolen Property Offenses 0 0 0 Theft - Pocket-picking 0 0 0 Theft - Poscet-picking 0 0 0 Theft - Purse Snatching 0 0 0 Theft - Poscet-picking 0 0 0 Theft - Shoplifting 0 0 0 Theft - Shoplifting 0 0 0 Theft From Building 0 0 0			_		0
Fraud - Credit Card/ATM 0 0 0 Fraud - Impersonation 2 2 2 Fraud - Welfare 73 72 62 Fraud - Wire 0 0 0 Motor Vehicle Theft 0 0 0 Robbery 0 0 0 Stolen Property Offenses 0 0 0 Theft - Pocket-picking 0 0 0 Theft - Poscket-picking 0 0 0 Theft - Poscket-picking 0 0 0 Theft - Poscket-picking 0 0 0 Theft - Purse Snatching 0 0 0 Theft - Poscket-picking 0 0 0 Theft - Purse Snatching 0 0 0 Theft - Poscket-picking 0 0 0 Theft From Building 0 0 0 Theft From Motor Vehicle 0 0 0 Theft From Motor Vehicle Parts 0 0			_		0
Fraud - Impersonation 2 2 2 Fraud - Welfare 73 72 62 Fraud - Wire 0 0 0 Motor Vehicle Theft 0 0 0 Robbery 0 0 0 Stolen Property Offenses 0 0 0 Theft - Pocket-picking 0 0 0 Theft - Pocket-picking 0 0 0 Theft - Purse Snatching 0 0 0 Theft - Shoplifting 0 0 0 Theft - Shoplifting 0 0 0 Theft From Building 0 0 0 Theft From Motor Vehicle 0 0 0 Theft From Motor Vehicle Parts 0 0 0 Theft of Motor Vehicle Parts 0 0 0 Theft - All Other Larceny 1 1 0 Crimes Against Society Drug/Narcotic Violations 0 0 0 Gambling -			_		0
Fraud - Welfare 73 72 62 Fraud - Wire 0 0 0 Motor Vehicle Theft 0 0 0 Robbery 0 0 0 Stolen Property Offenses 0 0 0 Theft - Pocket-picking 0 0 0 Theft - Pocket-picking 0 0 0 Theft - Purse Snatching 0 0 0 Theft - Shoplifting 0 0 0 Theft - Shoplifting 0 0 0 Theft From Building 0 0 0 Theft From Motor Vehicle 0 0 0 Theft From Motor Vehicle Parts 0 0 0 Theft of Motor Vehicle Parts 0 0 0 Theft - All Other Larceny 1 1 0 Crimes Against Society 0 0 0 Drug/Narcotic Violations 6 6 3 0 Gambling - Betting/Wagering 0 <td></td> <td></td> <td>_</td> <td></td> <td>0</td>			_		0
Fraud - Wire 0 0 0 Motor Vehicle Theft 0 0 0 Robbery 0 0 0 Stolen Property Offenses 0 0 0 Theft - Pocket-picking 0 0 0 Theft - Purse Snatching 0 0 0 Theft - Purse Snatching 0 0 0 Theft - Shoplifting 0 0 0 Theft - Shoplifting 0 0 0 Theft From Building 0 0 0 Theft From Coin Machine 0 0 0 Theft From Motor Vehicle 0 0 0 Theft of Motor Vehicle Parts 0 0 0 Theft - All Other Larceny 1 1 0 Trug/Narcotic Violations 6 6 3 Drug/Narcotic Equipment Violations 0 0 0 Gambling - Betting/Wagering 0 0 0 Gambling - Equipment Violations 0 <td></td> <td>73</td> <td>72</td> <td>62</td> <td>0</td>		73	72	62	0
Motor Vehicle Theft 0 0 0 Robbery 0 0 0 Stolen Property Offenses 0 0 0 Theft - Pocket-picking 0 0 0 Theft - Purse Snatching 0 0 0 Theft - Purse Snatching 0 0 0 Theft - Purse Snatching 0 0 0 Theft - Shoplifting 0 0 0 Theft - Shoplifting 0 0 0 0 Theft From Building 0	Fraud - Wire	0	0	0	0
Robbery 0 0 0 Stolen Property Offenses 0 0 0 Theft - Pocket-picking 0 0 0 Theft - Purse Snatching 0 0 0 Theft - Purse Snatching 0 0 0 Theft - Shoplifting 0 0 0 Theft - Shoplifting 0 0 0 Theft From Building 0 0 0 Theft From Coin Machine 0 0 0 Theft From Motor Vehicle 0 0 0 Theft of Motor Vehicle Parts 0 0 0 Theft - All Other Larceny 1 1 0 Crimes Against Society 0 0 0 Drug/Narcotic Violations 6 6 3 0 Gambling - Betting/Wagering 0 0 0 Gambling - Operating/Promoting 0 0 0 Gambling - Sports Tampering 0 0 0 Prostitution	Motor Vehicle Theft		0		0
Stolen Property Offenses 0 0 0 Theft - Pocket-picking 0 0 0 Theft - Purse Snatching 0 0 0 Theft - Shoplifting 0 0 0 Theft From Building 0 0 0 Theft From Coin Machine 0 0 0 Theft From Motor Vehicle 0 0 0 Theft of Motor Vehicle Parts 0 0 0 Theft - All Other Larceny 1 1 0 Crimes Against Society 0 0 0 Drug/Narcotic Violations 6 6 3 0 Gambling - Betting/Wagering 0 0 0 0 Gambling - Operating/Promoting 0 0 0 0 Gambling - Sports Tampering 0 0 0 0 Pornography/Obscene Material 0 0 0 0 Prostitution Assisting/Promoting 0 0 0 0 Weapon L					0
Theft - Pocket-picking 0	'		_		0
Theft - Purse Snatching 0 0 0 0 Theft - Shoplifting 0 0 0 0 Theft From Building 0 0 0 0 Theft From Coin Machine 0 0 0 0 Theft From Motor Vehicle 0 0 0 0 Theft of Motor Vehicle Parts 0 0 0 0 Theft - All Other Larceny 1 1 0 0 Crimes Against Society 0 0 0 0 Drug/Narcotic Violations 6 6 3 0 Orug/Narcotic Equipment Violations 0 0 0 0 Gambling - Betting/Wagering 0 0 0 0 Gambling - Operating/Promoting 0 0 0 0 Gambling - Sports Tampering 0 0 0 0 Pornography/Obscene Material 0 0 0 0 Prostitution Assisting/Promoting 0 0			0		0
Theft - Shoplifting 0 0 0 0 Theft From Building 0 0 0 0 Theft From Coin Machine 0 0 0 0 Theft From Motor Vehicle 0 0 0 0 Theft of Motor Vehicle Parts 0 0 0 0 Theft - All Other Larceny 1 1 0 0 Crimes Against Society 0 0 0 0 Drug/Narcotic Violations 6 6 3 0 0 Gambling - Betting/Wagering 0 0 0 0 0 0 Gambling - Operating/Promoting 0 0 0 0 0 0 Gambling - Sports Tampering 0 0 0 0 0 0 Pornography/Obscene Material 0 0 0 0 0 0 Prostitution Assisting/Promoting 0 0 0 0 0 0 Weapon Law Violat		0			0
Theft From Building 0 0 0 0 Theft From Coin Machine 0 0 0 0 Theft From Motor Vehicle 0 0 0 0 Theft of Motor Vehicle Parts 0 0 0 0 Theft - All Other Larceny 1 1 0 0 Crimes Against Society 0 0 0 0 Drug/Narcotic Violations 6 6 3 0 0 Gambling - Betting/Wagering 0 0 0 0 0 0 0 Gambling - Operating/Promoting 0 <td></td> <td></td> <td>0</td> <td>0</td> <td>0</td>			0	0	0
Theft From Coin Machine 0 0 0 Theft From Motor Vehicle 0 0 0 Theft of Motor Vehicle Parts 0 0 0 Theft - All Other Larceny 1 1 0 Crimes Against Society Drug/Narcotic Violations 6 6 3 0 Drug/Narcotic Equipment Violations 0 0 0 0 Gambling - Betting/Wagering 0 0 0 0 Gambling - Operating/Promoting 0 0 0 0 Gambling - Equipment Violations 0 0 0 0 Gambling - Sports Tampering 0 0 0 0 Pornography/Obscene Material 0 0 0 0 Prostitution 0 0 0 0 Weapon Law Violations 0 0 0 0					0
Theft From Motor Vehicle 0 0 0 Theft of Motor Vehicle Parts 0 0 0 Theft - All Other Larceny 1 1 0 Crimes Against Society Drug/Narcotic Violations 6 6 3 0 Drug/Narcotic Equipment Violations 0 0 0 0 Gambling - Betting/Wagering 0 0 0 0 Gambling - Operating/Promoting 0 0 0 0 Gambling - Equipment Violations 0 0 0 0 Gambling - Sports Tampering 0 0 0 0 Pornography/Obscene Material 0 0 0 0 Prostitution 0 0 0 0 Weapon Law Violations 0 0 0 0	_				0
Theft of Motor Vehicle Parts 0 0 0 Theft - All Other Larceny 1 1 0 Crimes Against Society 0 0 0 Drug/Narcotic Violations 6 6 3 0 Drug/Narcotic Equipment Violations 0 0 0 0 Gambling - Betting/Wagering 0 0 0 0 Gambling - Operating/Promoting 0 0 0 0 Gambling - Equipment Violations 0 0 0 0 Gambling - Sports Tampering 0 0 0 0 Pornography/Obscene Material 0 0 0 0 Prostitution 0 0 0 0 Weapon Law Violations 0 0 0 0					0
Theft - All Other Larceny 1 1 0 Crimes Against Society 0 0 0 Drug/Narcotic Violations 6 6 3 0 Drug/Narcotic Equipment Violations 0 0 0 0 Gambling - Betting/Wagering 0 0 0 0 Gambling - Operating/Promoting 0 0 0 0 Gambling - Equipment Violations 0 0 0 0 Gambling - Sports Tampering 0 0 0 0 Pornography/Obscene Material 0 0 0 0 Prostitution 0 0 0 0 Weapon Law Violations 0 0 0 0			_		0
Crimes Against Society 6 6 3 6 Drug/Narcotic Violations 0 0 0 0 Gambling - Betting/Wagering 0 0 0 0 Gambling - Operating/Promoting 0 0 0 0 Gambling - Equipment Violations 0 0 0 0 Gambling - Sports Tampering 0 0 0 0 Pornography/Obscene Material 0 0 0 0 Prostitution 0 0 0 0 Prostitution Assisting/Promoting 0 0 0 0 Weapon Law Violations 0 0 0 0 0					0
Drug/Narcotic Violations 6 6 3 6 Drug/Narcotic Equipment Violations 0 0 0 0 Gambling - Betting/Wagering 0 0 0 0 Gambling - Operating/Promoting 0 0 0 0 Gambling - Equipment Violations 0 0 0 0 Gambling - Sports Tampering 0 0 0 0 Pornography/Obscene Material 0 0 0 0 Prostitution 0 0 0 0 Prostitution Assisting/Promoting 0 0 0 0 Weapon Law Violations 0 0 0 0 0	-				
Drug/Narcotic Equipment Violations 0 0 0 Gambling - Betting/Wagering 0 0 0 Gambling - Operating/Promoting 0 0 0 Gambling - Equipment Violations 0 0 0 Gambling - Sports Tampering 0 0 0 Pornography/Obscene Material 0 0 0 Prostitution 0 0 0 Prostitution Assisting/Promoting 0 0 0 Weapon Law Violations 0 0 0		6	6	3	0
Gambling - Betting/Wagering 0 0 0 0 Gambling - Operating/Promoting 0 0 0 0 Gambling - Equipment Violations 0 0 0 0 Gambling - Sports Tampering 0 0 0 0 Pornography/Obscene Material 0 0 0 0 Prostitution 0 0 0 0 Prostitution Assisting/Promoting 0 0 0 0 Weapon Law Violations 0 0 0 0	"				0
Gambling - Operating/Promoting 0 0 0 0 Gambling - Equipment Violations 0 0 0 0 Gambling - Sports Tampering 0 0 0 0 Pornography/Obscene Material 0 0 0 0 Prostitution 0 0 0 0 Prostitution Assisting/Promoting 0 0 0 0 Weapon Law Violations 0 0 0 0	· ·		_		0
Gambling - Equipment Violations 0 0 0 Gambling - Sports Tampering 0 0 0 Pornography/Obscene Material 0 0 0 Prostitution 0 0 0 Prostitution Assisting/Promoting 0 0 0 Weapon Law Violations 0 0 0					0
Gambling - Sports Tampering 0 0 0 0 Pornography/Obscene Material 0 0 0 0 Prostitution 0 0 0 0 Prostitution Assisting/Promoting 0 0 0 0 Weapon Law Violations 0 0 0 0			_		0
Pornography/Obscene Material 0 0 0 0 Prostitution 0 0 0 0 Prostitution Assisting/Promoting 0 0 0 0 Weapon Law Violations 0 0 0 0	I				0
Prostitution 0 0 0 0 Prostitution Assisting/Promoting 0 0 0 0 Weapon Law Violations 0 0 0 0					
Prostitution Assisting/Promoting 0 0 0 0 Weapon Law Violations 0 0 0					0
Weapon Law Violations 0 0 0					
					0
Total Group A Offenses 100 99 73			_		0



Tennessee State Fire Marshall - 2008

2007 Population Estimate	N/A
Offense Overview	
Offense Total	53
Number Cleared	14
Percent Cleared	26.42 %
Group A Crimes per 100,000 population	N/A
Arrest Overview	
Total Arrests	15
Adult Arrests	15
Juvenile Arrests	0
Unknown Age	0
Arrests per 100,000 population	N/A
Average number offenses/incident	1.00

Domestic Violence Victims		
Offense	Reported	Cleared
Murder	0	0
Aggravated Assault	0	0
Simple Assault	0	0
Intimidation	0	0
Stalking	0	0
Forcible Rape	0	0
Forcible Sodomy	0	0
Sexual Assault W/Object	0	0
Forcible Fondling	0	0
Incest	0	0
Statutory Rape	0	0
Kidnaping/Abduction	0	0
Total	0	0

TIBRS Group B Arrests		
Offense	Adult	Juvenile
Bad Checks	0	0
Curfew/Vagrancy	0	0
Disorderly Conduct	0	0
DUI	0	0
Drunkenness	0	0
Family-Non Violent	0	0
Liquor Law Violations	0	0
Peeping Tom	0	0
Runaway	0	0
Trespass	0	0
All Other Offenses	0	0
Total Group B	0	0

	Offer	nses	Arre	ests
TIBRS Group A Offenses	Reported	Cleared	Adult	Juvenile
Crimes Against Persons				
Murder	0	0	0	0
Negligent Manslaughter	0	0	0	0
Kidnaping/Abduction	0	0	0	0
Forcible Rape	0	0	0	0
Forcible Sodomy	0	0	0	0
Sexual Assault W/Object	0	0	0	0
Forcible Fondling	0	0	0	0
Incest	0	0	0	0
Statutory Rape	0	0	0	0
Aggravated Assault	0	0	0	0
Simple Assault	0	0	0	0
Intimidation	0	0	0	0
Stalking		0	0	0
Crimes Against Property		Ü	J	, and the second
Arson	53	14	15	0
Bribery	0	0	0	0
Burglary		0	0	0
Counterfeiting/Forgery	0	0	0	0
Destruction/Damage/Vandalism	0	0	0	0
Embezzlement	0	0	0	0
Extortion/Blackmail	0	0	0	0
Fraud - False Pretenses	0	0	0	0
Fraud - Paise Freienses	0	0	0	0
Fraud - Impersonation		0	0	0
Fraud - Welfare	0	0	0	0
Fraud - Wire	0	0	0	0
Motor Vehicle Theft		0	0	
Robbery	0	0	_	0
'	0	_	0	0
Stolen Property Offenses	0	0	0	0
Theft - Pocket-picking Theft - Purse Snatching	0	0	0	0
		0	0	0
Theft - Shoplifting	0	0	0	
Theft From Building Theft From Coin Machine	0	0	0	0
	0	0	0	0
Theft From Motor Vehicle	0	0	0	0
Theft of Motor Vehicle Parts Theft - All Other Larceny	0	0	0	0
,	0	0	0	0
Crimes Against Society	0	0	0	0
Drug/Narcotic Violations	0	0	0	0
Drug/Narcotic Equipment Violations	0	0	0	0
Gambling - Betting/Wagering	0	0	0	0
Gambling - Operating/Promoting	0	0	0	0
Gambling - Equipment Violations	0	0	0	0
Gambling - Sports Tampering	0	0	0	0
Pornography/Obscene Material	0	0	0	0
Prostitution	0	0	0	0
Prostitution Assisting/Promoting	0	0	0	0
Weapon Law Violations	0	0	0	0
Total Group A Offenses	53	14	15	0



TWRA-Crossville - 2008

2007 Population Estimate	N/A
Offense Overview	
Offense Total	35
Number Cleared	32
Percent Cleared	91.43 %
Group A Crimes per 100,000 population	N/A
Arrest Overview	
Total Arrests	97
Adult Arrests	96
Juvenile Arrests	1
Unknown Age	0
Arrests per 100,000 population	N/A
Average number offenses/incident	1.52

Domestic Violence Victims		
Offense	Reported	Cleared
Murder	0	0
Aggravated Assault	0	0
Simple Assault	0	0
Intimidation	0	0
Stalking	0	0
Forcible Rape	0	0
Forcible Sodomy	0	0
Sexual Assault W/Object	0	0
Forcible Fondling	0	0
Incest	0	0
Statutory Rape	0	0
Kidnaping/Abduction	0	0
Total	0	0

TIBRS Group B Arrests		
Offense	Adult	Juvenile
Bad Checks	0	0
Curfew/Vagrancy	0	0
Disorderly Conduct	0	0
DUI	24	0
Drunkenness	1	0
Family-Non Violent	0	0
Liquor Law Violations	0	0
Peeping Tom	0	0
Runaway	0	0
Trespass	0	0
All Other Offenses	50	1
Total Group B	75	1

	Offer	nses	Arre	ests
TIBRS Group A Offenses	Reported	Cleared	Adult	Juvenile
Crimes Against Persons				
Murder	0	0	0	0
Negligent Manslaughter	0	0	0	0
Kidnaping/Abduction	0	0	0	0
Forcible Rape	0	0	0	0
Forcible Sodomy	0	0	0	0
Sexual Assault W/Object	0	0	0	0
Forcible Fondling	0	0	0	0
Incest	0	0	0	0
Statutory Rape	0	0	0	0
Aggravated Assault	0	0	0	0
Simple Assault	0	0	0	0
Intimidation	0	0	0	0
Stalking	0	0	0	0
Crimes Against Property				
Arson	0	0	0	0
Bribery	0	0	0	0
Burglary	0	0	0	0
Counterfeiting/Forgery	0	0	0	0
Destruction/Damage/Vandalism	0	0	0	0
 Embezzlement	0	0	0	0
Extortion/Blackmail	0	0	0	0
Fraud - False Pretenses	0	0	0	0
Fraud - Credit Card/ATM	0	0	0	0
Fraud - Impersonation	0	0	0	0
Fraud - Welfare	0	0	0	0
Fraud - Wire	0	0	0	0
Motor Vehicle Theft	0	0	0	0
Robbery	0	0	0	0
Stolen Property Offenses	0	0	0	0
Theft - Pocket-picking	0	0	0	0
Theft - Purse Snatching	0	0	0	0
Theft - Shoplifting	0	0	0	0
Theft From Building	0	0	0	0
Theft From Coin Machine	0	0	0	0
Theft From Motor Vehicle	0	0	0	0
Theft of Motor Vehicle Parts	0	0	0	0
Theft - All Other Larceny	0	0	0	0
Crimes Against Society				
Drug/Narcotic Violations	22	20	19	0
Drug/Narcotic Equipment Violations	10	9	0	0
Gambling - Betting/Wagering	0	0	0	0
Gambling - Operating/Promoting		0	0	0
Gambling - Equipment Violations		0	0	0
Gambling - Sports Tampering		0	0	0
Pornography/Obscene Material		0	0	0
Prostitution		0	0	0
Prostitution Assisting/Promoting		0	0	0
Weapon Law Violations	3	3	2	0
Total Group A Offenses	35	32	21	0



TWRA-Jackson - 2008

2007 Population Estimate	N/A
Offense Overview	
Offense Total	2
Number Cleared	2
Percent Cleared	100.00 %
Group A Crimes per 100,000 population	N/A
Arrest Overview	
Total Arrests	30
Adult Arrests	29
Juvenile Arrests	1
Unknown Age	0
Arrests per 100,000 population	N/A
Average number offenses/incident	1.00

Domestic Violence Victims		
Offense	Reported	Cleared
Murder	0	0
Aggravated Assault	0	0
Simple Assault	0	0
Intimidation	0	0
Stalking	0	0
Forcible Rape	0	0
Forcible Sodomy	0	0
Sexual Assault W/Object	0	0
Forcible Fondling	0	0
Incest	0	0
Statutory Rape	0	0
Kidnaping/Abduction	0	0
Total	0	0

TIBRS Group B Arrests		
Offense	Adult	Juvenile
Bad Checks	0	0
Curfew/Vagrancy	0	0
Disorderly Conduct	0	0
DUI	12	0
Drunkenness	2	0
Family-Non Violent	0	0
Liquor Law Violations	4	0
Peeping Tom	0	0
Runaway	0	0
Trespass	0	0
All Other Offenses	9	1
Total Group B	27	1

	Offer	nses	Arrests	
TIBRS Group A Offenses	Reported	Cleared	Adult	Juvenile
Crimes Against Persons				
Murder	0	0	0	0
Negligent Manslaughter	0	0	0	0
Kidnaping/Abduction	0	0	0	0
Forcible Rape	0	0	0	0
Forcible Sodomy	0	0	0	0
Sexual Assault W/Object	0	0	0	0
Forcible Fondling	0	0	0	0
Incest		0	0	0
Statutory Rape		0	0	0
Aggravated Assault	0	0	0	0
Simple Assault		1	1	0
Intimidation	0	0	0	0
Stalking		0	0	0
Crimes Against Property	, and the second	G	Ü	Ü
Arson	0	0	0	0
Bribery		0	0	0
Burglary		0	0	0
Counterfeiting/Forgery		0	0	0
Destruction/Damage/Vandalism	0	0	0	0
Embezzlement		0	0	0
Extortion/Blackmail		0	0	0
Fraud - False Pretenses	0	0	0	0
Fraud - Credit Card/ATM		0	0	0
Fraud - Impersonation		0	0	0
Fraud - Welfare		0	0	0
Fraud - Wire		0	0	0
Motor Vehicle Theft		0	0	0
Robbery		0	0	0
Stolen Property Offenses	0	0	0	0
Theft - Pocket-picking		0	0	0
Theft - Purse Snatching		0	0	0
Theft - Shoplifting		0	0	0
Theft From Building		0	0	0
Theft From Coin Machine	0	0	0	0
Theft From Motor Vehicle	0	0	0	0
Theft of Motor Vehicle Parts		0	0	0
Theft - All Other Larceny	0	0	0	0
Crimes Against Society	U	U	U	U
	0	0	0	0
Drug/Narcotic Violations	0	0	0	0
Drug/Narcotic Equipment Violations	1	1	1	0
Gambling - Betting/Wagering	0	0	0	0
Gambling - Operating/Promoting	0	0	0	0
Gambling - Equipment Violations	0	0	0	0
Gambling - Sports Tampering	0	0	0	0
Pornography/Obscene Material	0	0	0	0
Prostitution	0	0	0	0
Prostitution Assisting/Promoting	0	0	0	0
Weapon Law Violations	0	0	0	0
Total Group A Offenses	2	2	2	0



TWRA-Morristown - 2008

2007 Population Estimate	N/A
Offense Overview	
Offense Total	108
Number Cleared	108
Percent Cleared	100.00 %
Group A Crimes per 100,000 population	N/A
Arrest Overview	
Total Arrests	239
Adult Arrests	229
Juvenile Arrests	10
Unknown Age	0
Arrests per 100,000 population	N/A
Average number offenses/incident	1.54

Domestic Violence Victims		
Offense	Reported	Cleared
Murder	0	0
Aggravated Assault	0	0
Simple Assault	0	0
Intimidation	0	0
Stalking	0	0
Forcible Rape	0	0
Forcible Sodomy	0	0
Sexual Assault W/Object	0	0
Forcible Fondling	0	0
Incest	0	0
Statutory Rape	0	0
Kidnaping/Abduction	0	0
Total	0	0

TIBRS Group B Arrests		
Offense	Adult	Juvenile
Bad Checks	0	0
Curfew/Vagrancy	0	0
Disorderly Conduct	0	0
DUI	15	0
Drunkenness	9	0
Family-Non Violent	0	0
Liquor Law Violations	14	1
Peeping Tom	0	0
Runaway	0	0
Trespass	0	0
All Other Offenses	130	1
Total Group B	168	2

Offenses Arrest				ests
TIBRS Group A Offenses	Reported	Cleared	Adult	Juvenile
Crimes Against Persons	·			
Murder	0	0	0	0
Negligent Manslaughter	0	0	0	0
Kidnaping/Abduction		0	0	0
Forcible Rape		0	0	0
Forcible Sodomy	0	0	0	0
Sexual Assault W/Object	0	0	0	0
Forcible Fondling	0	0	0	0
Incest	0	0	0	0
Statutory Rape	0	0	0	0
Aggravated Assault	2	2	1	1
Simple Assault	0	0	0	0
Intimidation		1	1	0
Stalking	0	0	0	0
Crimes Against Property		O	0	O
	0	0	0	0
Arson Bribery	0	0	0	0
'	0	0	0	0
Burglary	0	0	0	0
Counterfeiting/Forgery	0	0	0	0
Destruction/Damage/Vandalism	0	0	0	0
Embezzlement	0	0	0	0
Extortion/Blackmail	0	0	0	0
Fraud - False Pretenses	0	0	0	0
Fraud - Credit Card/ATM	0	0	0	0
Fraud - Impersonation	3	3	2	0
Fraud - Welfare	0	0	0	0
Fraud - Wire	0	0	0	0
Motor Vehicle Theft	0	0	0	0
Robbery	0	0	0	0
Stolen Property Offenses	1	1	0	0
Theft - Pocket-picking	0	0	0	0
Theft - Purse Snatching	0	0	0	0
Theft - Shoplifting	0	0	0	0
Theft From Building	0	0	0	0
Theft From Coin Machine	0	0	0	0
Theft From Motor Vehicle	0	0	0	0
Theft of Motor Vehicle Parts	0	0	0	0
Theft - All Other Larceny	1	1	1	0
Crimes Against Society				
Drug/Narcotic Violations	60	60	52	7
Drug/Narcotic Equipment Violations	38	38	2	0
Gambling - Betting/Wagering	0	0	0	0
Gambling - Operating/Promoting	0	0	0	0
Gambling - Equipment Violations	0	0	0	0
Gambling - Sports Tampering	0	0	0	0
Pornography/Obscene Material	0	0	0	0
Prostitution	0	0	0	0
Prostitution Assisting/Promoting	0	0	0	0
Weapon Law Violations	2	2	2	0
Total Group A Offenses	108	108	61	8



TWRA-Nashville - 2008

2007 Population Estimate	N/A
Offense Overview	
Offense Total	45
Number Cleared	40
Percent Cleared	88.89 %
Group A Crimes per 100,000 population	N/A
Arrest Overview	
Total Arrests	126
Adult Arrests	120
Juvenile Arrests	6
Unknown Age	0
Arrests per 100,000 population	N/A
Average number offenses/incident	1.45

Domestic Violence Victims		
Offense	Reported	Cleared
Murder	0	0
Aggravated Assault	0	0
Simple Assault	0	0
Intimidation	0	0
Stalking	0	0
Forcible Rape	0	0
Forcible Sodomy	0	0
Sexual Assault W/Object	0	0
Forcible Fondling	0	0
Incest	0	0
Statutory Rape	0	0
Kidnaping/Abduction	0	0
Total	0	0

TIBRS Group B Arrests		
Offense	Adult	Juvenile
Bad Checks	0	0
Curfew/Vagrancy	0	0
Disorderly Conduct	0	0
DUI	32	0
Drunkenness	1	0
Family-Non Violent	0	0
Liquor Law Violations	3	0
Peeping Tom	0	0
Runaway	0	0
Trespass	0	0
All Other Offenses	54	5
Total Group B	90	5

	Offer	Offenses		Arrests	
TIBRS Group A Offenses	Reported	Cleared	Adult	Juvenile	
Crimes Against Persons					
Murder	0	0	0	(
Negligent Manslaughter	0	0	0	(
Kidnaping/Abduction	0	0	0	(
Forcible Rape	0	0	0		
Forcible Sodomy	0	0	0		
Sexual Assault W/Object	0	0	0		
Forcible Fondling	0	0	0	,	
Incest		0	0		
Statutory Rape	0	0	0		
Aggravated Assault	0	0	0		
Simple Assault	2	2	1		
Intimidation	0	0	0		
Stalking		0	0		
Crimes Against Property					
Arson	0	0	0		
Bribery	0	0	0		
Burglary	0	0	0		
Counterfeiting/Forgery	0	0	0		
Destruction/Damage/Vandalism	0	0	0		
Embezzlement	0	0	0		
Extortion/Blackmail	0	0	0		
Fraud - False Pretenses	0	0	0		
Fraud - Credit Card/ATM	0	0	0		
Fraud - Impersonation	6	6	6		
Fraud - Welfare	0	0	0		
Fraud - Wire	0	0	0		
Motor Vehicle Theft	0	0	0		
Robbery	0	0	0		
Stolen Property Offenses	0	0	0		
Theft - Pocket-picking	0	0	0		
Theft - Purse Snatching	0	0	0		
Theft - Shoplifting	0	0	0		
Theft From Building	0	0	0		
Theft From Coin Machine	0	0	0		
Theft From Motor Vehicle	0	0	0		
Theft of Motor Vehicle Parts	0	0	0		
Theft - All Other Larceny	0	0	0		
Crimes Against Society					
Drug/Narcotic Violations	22	20	21		
Drug/Narcotic Equipment Violations	15	12	2		
Gambling - Betting/Wagering	0	0	0		
Gambling - Operating/Promoting	0	0	0		
Gambling - Equipment Violations	0	0	0		
Gambling - Sports Tampering	0	0	0		
Pornography/Obscene Material	0	0	0		
Prostitution	0	0	0		
Prostitution Assisting/Promoting	0	0	0		
Weapon Law Violations	0	0	0		
Total Group A Offenses	45	40	30		



STATE PARKS



Bicentennial Capitol Mall State Park - 2008

2007 Population Estimate	N/A
Offense Overview	
Offense Total	6
Number Cleared	1
Percent Cleared	16.67 %
Group A Crimes per 100,000 population	N/A
Arrest Overview	
Total Arrests	18
Adult Arrests	18
Juvenile Arrests	0
Unknown Age	0
Arrests per 100,000 population	N/A
Average number offenses/incident	1.00

Domestic Violence Victims		
Offense	Reported	Cleared
Murder	0	0
Aggravated Assault	0	C
Simple Assault	0	C
Intimidation	0	0
Stalking	0	0
Forcible Rape	0	0
Forcible Sodomy	0	O
Sexual Assault W/Object	0	C
Forcible Fondling	0	C
Incest	0	C
Statutory Rape	0	o c
Kidnaping/Abduction	0	C
Total	0	0

TIBRS Group B Arrests		
Offense	Adult	Juvenile
Bad Checks	0	0
Curfew/Vagrancy	0	0
Disorderly Conduct	3	0
DUI	0	0
Drunkenness	10	0
Family-Non Violent	0	0
Liquor Law Violations	0	0
Peeping Tom	0	0
Runaway	0	0
Trespass	2	0
All Other Offenses	2	0
Total Group B	17	0

	Offenses		Arrests	
TIBRS Group A Offenses	Reported	Cleared	Adult	Juvenile
Crimes Against Persons				
Murder	0	0	0	0
Negligent Manslaughter	0	0	0	0
Kidnaping/Abduction	0	0	0	0
Forcible Rape	0	0	0	0
Forcible Sodomy	0	0	0	0
Sexual Assault W/Object	0	0	0	0
Forcible Fondling	0	0	0	0
Incest	0	0	0	0
Statutory Rape	0	0	0	0
Aggravated Assault	0	0	0	0
Simple Assault	1	1	1	0
Intimidation	0	0	0	0
Stalking		0	0	0
Crimes Against Property	, and the second	Ü	Ü	Ü
Arson	0	0	0	0
Bribery	0	0	0	0
Burglary		0	0	0
Counterfeiting/Forgery		0	0	0
Destruction/Damage/Vandalism	0	0	0	0
Embezzlement		0	0	0
Extortion/Blackmail	0	0	0	0
Fraud - False Pretenses	0	0	0	0
Fraud - Credit Card/ATM	0	0	0	0
Fraud - Impersonation		0	0	0
Fraud - Welfare	0	0	0	0
Fraud - Wire	0	0	0	0
Motor Vehicle Theft		0	-	
Robbery		0	0	0
	0	_		0
Stolen Property Offenses	0	0	0	0
Theft - Pocket-picking	0	0	0	0
Theft - Purse Snatching	0	0	0	0
Theft - Shoplifting	0	0	0	0
Theft From Building	0	0	0	0
Theft From Coin Machine	0	0	0	0
Theft From Motor Vehicle	2	0	0	0
Theft of Motor Vehicle Parts	0	0	0	0
Theft - All Other Larceny	2	0	0	0
Crimes Against Society		0	0	
Drug/Narcotic Violations	0	0	0	0
Drug/Narcotic Equipment Violations	0	0	0	0
Gambling - Betting/Wagering	0	0	0	0
Gambling - Operating/Promoting	0	0	0	0
Gambling - Equipment Violations	0	0	0	0
Gambling - Sports Tampering	0	0	0	0
Pornography/Obscene Material	0	0	0	0
Prostitution	0	0	0	0
Prostitution Assisting/Promoting	0	0	0	0
Weapon Law Violations	0	0	0	0
Total Group A Offenses	6	1	1	0



Big Hill Pond State Park - 2008

2007 Population Estimate	N/A
Offense Overview	
Offense Total	0
Number Cleared	0
Percent Cleared	0.00 %
Group A Crimes per 100,000 population	N/A
Arrest Overview	
Total Arrests	0
Adult Arrests	0
Juvenile Arrests	0
Unknown Age	0
Arrests per 100,000 population	N/A
Average number offenses/incident	0.00

Domestic Violence Victims		
Offense	Reported	Cleared
Murder	0	0
Aggravated Assault	0	0
Simple Assault	0	0
Intimidation	0	0
Stalking	0	0
Forcible Rape	0	0
Forcible Sodomy	0	0
Sexual Assault W/Object	0	0
Forcible Fondling	0	0
Incest	0	0
Statutory Rape	0	0
Kidnaping/Abduction	0	0
Total	0	0

TIBRS Group B Arrests		
Offense	Adult	Juvenile
Bad Checks	0	0
Curfew/Vagrancy	0	0
Disorderly Conduct	0	0
DUI	0	0
Drunkenness	0	0
Family-Non Violent	0	0
Liquor Law Violations	0	0
Peeping Tom	0	0
Runaway	0	0
Trespass	0	0
All Other Offenses	0	0
Total Group B	0	0

	Offer	Arrests		
TIBRS Group A Offenses	Reported	Cleared	Adult	Juvenile
Crimes Against Persons				
Murder	0	0	0	0
Negligent Manslaughter	0	0	0	0
Kidnaping/Abduction	0	0	0	0
Forcible Rape	0	0	0	0
Forcible Sodomy	0	0	0	0
Sexual Assault W/Object	0	0	0	0
Forcible Fondling	0	0	0	0
Incest	0	0	0	0
Statutory Rape	0	0	0	0
Aggravated Assault	0	0	0	0
Simple Assault	0	0	0	0
Intimidation	0	0	0	0
Stalking	0	0	0	0
Crimes Against Property				
Arson	0	0	0	0
Bribery	0	0	0	0
Burglary	0	0	0	0
Counterfeiting/Forgery	0	0	0	0
Destruction/Damage/Vandalism	0	0	0	0
Embezzlement	0	0	0	0
Extortion/Blackmail	0	0	0	0
Fraud - False Pretenses	0	0	0	0
Fraud - Credit Card/ATM	0	0	0	0
Fraud - Impersonation	0	0	0	0
Fraud - Welfare	0	0	0	0
Fraud - Wire	0	0	0	0
Motor Vehicle Theft	0	0	0	0
Robbery	0	0	0	0
Stolen Property Offenses	0	0	0	0
Theft - Pocket-picking	0	0	0	0
Theft - Purse Snatching	0	0	0	0
Theft - Shoplifting	0	0	0	0
Theft From Building	0	0	0	0
Theft From Coin Machine	0	0	0	0
Theft From Motor Vehicle		0	0	0
Theft of Motor Vehicle Parts	0	0	0	0
Theft - All Other Larceny	0	0	0	0
Crimes Against Society				
Drug/Narcotic Violations	0	0	0	0
Drug/Narcotic Equipment Violations		0	0	0
Gambling - Betting/Wagering	0	0	0	0
Gambling - Operating/Promoting	0	0	0	0
Gambling - Equipment Violations		0	0	0
Gambling - Sports Tampering		0	0	0
Pornography/Obscene Material	0	0	0	0
Prostitution	0	0	0	0
Prostitution Assisting/Promoting	0	0	0	
Weapon Law Violations	0	0	0	0
Total Group A Offenses	0	0	0	0
Total Group A Offenses	ľ	U	U	۱ ۷



Big Ridge State Park - 2008

2007 Population Estimate	N/A
Offense Overview	
Offense Total	3
Number Cleared	1
Percent Cleared	33.33 %
Group A Crimes per 100,000 population	N/A
Arrest Overview	
Total Arrests	2
Adult Arrests	2
Juvenile Arrests	0
Unknown Age	0
Arrests per 100,000 population	N/A
Average number offenses/incident	1.00

Domestic Violence Victims		
Offense	Reported	Cleared
Murder	0	0
Aggravated Assault	0	0
Simple Assault	0	0
Intimidation	0	0
Stalking	0	0
Forcible Rape	0	0
Forcible Sodomy	0	0
Sexual Assault W/Object	0	0
Forcible Fondling	0	0
Incest	0	0
Statutory Rape	0	0
Kidnaping/Abduction	0	0
Total	0	0

TIBRS Group B Arrests		
Offense	Adult	Juvenile
Bad Checks	0	0
Curfew/Vagrancy	0	0
Disorderly Conduct	0	0
DUI	0	0
Drunkenness	1	0
Family-Non Violent	0	0
Liquor Law Violations	0	0
Peeping Tom	0	0
Runaway	0	0
Trespass	0	0
All Other Offenses	0	0
Total Group B	1	0

	Offenses		Arrests		
TIBRS Group A Offenses	Reported	Cleared	Adult	Juvenile	
Crimes Against Persons					
Murder	0	0	0	0	
Negligent Manslaughter	0	0	0	0	
Kidnaping/Abduction	0	0	0	0	
Forcible Rape	0	0	0	0	
Forcible Sodomy	0	0	0	0	
Sexual Assault W/Object	0	0	0	0	
Forcible Fondling	0	0	0	0	
Incest	0	0	0	0	
Statutory Rape	0	0	0	0	
Aggravated Assault	0	0	0	0	
Simple Assault	0	0	0	0	
Intimidation	0	0	0		
Stalking	0	0	0		
Crimes Against Property		Ü			
Arson	0	0	0	C	
Bribery	0	0	0		
Burglary	0	0	0		
Counterfeiting/Forgery	0	0	0		
Destruction/Damage/Vandalism	0	0	0		
Embezzlement	0	0	0		
Extortion/Blackmail	0	0	0		
Fraud - False Pretenses	0	0	0		
Fraud - Credit Card/ATM	0	0	0		
Fraud - Impersonation	0	0	0		
Fraud - Welfare	0	0	0		
Fraud - Wire	0	0	0		
Motor Vehicle Theft	0	0	0		
Robbery	0	0	0		
Stolen Property Offenses	0	0	0		
Theft - Pocket-picking	0	0	0		
Theft - Purse Snatching	0	0	0		
Theft - Shoplifting	0	0	0		
Theft From Building	0	0	0		
Theft From Coin Machine		0	0		
Theft From Motor Vehicle	0	0	0		
Theft of Motor Vehicle Parts	0	0	0		
Theft - All Other Larceny	0	0	0		
Crimes Against Society		O	O		
Drug/Narcotic Violations	1	0	0	C	
Drug/Narcotic Equipment Violations	'	1	1		
Gambling - Betting/Wagering	0	0	0		
Gambling - Betting/Wagering Gambling - Operating/Promoting	0	0	0		
Gambling - Operating/Promoting Gambling - Equipment Violations	0	0	0		
Gambling - Equipment violations Gambling - Sports Tampering	0	0	0		
Pornography/Obscene Material		0			
Prostitution	0	0	0		
	0		0		
Prostitution Assisting/Promoting	0	0	0	C	
Weapon Law Violations	0		0		



Bledsoe Creek State Park - 2008

2007 Population Estimate	N/A
Offense Overview	
Offense Total	1
Number Cleared	0
Percent Cleared	0.00 %
Group A Crimes per 100,000 population	N/A
Arrest Overview	
Total Arrests	0
Adult Arrests	0
Juvenile Arrests	0
Unknown Age	0
Arrests per 100,000 population	N/A
Average number offenses/incident	1.00

Domestic Violence Victims		
Offense	Reported	Cleared
Murder	0	0
Aggravated Assault	0	0
Simple Assault	0	0
Intimidation	0	0
Stalking	0	0
Forcible Rape	0	0
Forcible Sodomy	0	0
Sexual Assault W/Object	0	0
Forcible Fondling	0	0
Incest	0	0
Statutory Rape	0	0
Kidnaping/Abduction	0	0
Total	0	0

TIBRS Group B Arrests		
Offense	Adult	Juvenile
Bad Checks	0	0
Curfew/Vagrancy	0	0
Disorderly Conduct	0	0
DUI	0	0
Drunkenness	0	0
Family-Non Violent	0	0
Liquor Law Violations	0	0
Peeping Tom	0	0
Runaway	0	0
Trespass	0	0
All Other Offenses	0	0
Total Group B	0	0

	Offenses		Arrests	
TIBRS Group A Offenses	Reported	Cleared	Adult	Juvenile
Crimes Against Persons				
Murder	0	0	0	0
Negligent Manslaughter	0	0	0	0
Kidnaping/Abduction	0	0	0	0
Forcible Rape	0	0	0	0
Forcible Sodomy	0	0	0	0
Sexual Assault W/Object	0	0	0	0
Forcible Fondling	0	0	0	0
Incest	0	0	0	0
Statutory Rape	0	0	0	0
Aggravated Assault	0	0	0	0
Simple Assault	0	0	0	0
Intimidation	0	0	0	0
Stalking	0	0	0	0
Crimes Against Property				
Arson	0	0	0	0
Bribery	0	0	0	0
Burglary	0	0	0	0
Counterfeiting/Forgery	0	0	0	0
Destruction/Damage/Vandalism	1	0	0	0
Embezzlement	0	0	0	0
Extortion/Blackmail		0	0	0
Fraud - False Pretenses		0	0	0
Fraud - Credit Card/ATM		0	0	0
Fraud - Impersonation		0	0	0
Fraud - Welfare	0	0	0	0
Fraud - Wire		0	0	0
Motor Vehicle Theft		0	0	0
Robbery		0	0	0
Stolen Property Offenses		0	0	0
Theft - Pocket-picking		0	0	0
Theft - Purse Snatching		0	0	0
Theft - Shoplifting		0	0	0
Theft From Building		0	0	0
Theft From Coin Machine		0	0	0
Theft From Motor Vehicle		0	0	0
Theft of Motor Vehicle Parts		0	0	0
Theft - All Other Larceny		0	0	0
Crimes Against Society	ű	O O	Ü	Ü
Drug/Narcotic Violations	0	0	0	0
Drug/Narcotic Equipment Violations		0	0	0
Gambling - Betting/Wagering		0	0	0
Gambling - Derating/Promoting		0	0	0
Gambling - Operating/Promoting Gambling - Equipment Violations		0	0	0
Gambling - Equipment Violations Gambling - Sports Tampering		0	0	0
	1	0		0
Pornography/Obscene Material Prostitution	0		0	
	0	0	0	0
Prostitution Assisting/Promoting	0	0	0	0
Weapon Law Violations	0	0	0	0
Total Group A Offenses	1	0	0	0



Booker T. Washington State Park - 2008

2007 Population Estimate	N/A
Offense Overview	
Offense Total	1
Number Cleared	0
Percent Cleared	0.00 %
Group A Crimes per 100,000 population	N/A
Arrest Overview	
Total Arrests	0
Adult Arrests	0
Juvenile Arrests	0
Unknown Age	0
Arrests per 100,000 population	N/A
Average number offenses/incident	1.00

Domestic Violence Victims		
Offense	Reported	Cleared
Murder	0	0
Aggravated Assault	0	0
Simple Assault	0	0
Intimidation	0	0
Stalking	0	0
Forcible Rape	0	0
Forcible Sodomy	0	0
Sexual Assault W/Object	0	0
Forcible Fondling	0	0
Incest	0	0
Statutory Rape	0	0
Kidnaping/Abduction	0	0
Total	0	0

TIBRS Group B Arrests		
Offense	Adult	Juvenile
Bad Checks	0	0
Curfew/Vagrancy	0	0
Disorderly Conduct	0	0
DUI	0	0
Drunkenness	0	0
Family-Non Violent	0	0
Liquor Law Violations	0	0
Peeping Tom	0	0
Runaway	0	0
Trespass	0	0
All Other Offenses	0	0
Total Group B	0	0

	Offenses		Arrests	
TIBRS Group A Offenses	Reported	Cleared	Adult	Juvenile
Crimes Against Persons				
Murder	0	0	0	0
Negligent Manslaughter	0	0	0	0
Kidnaping/Abduction	0	0	0	0
Forcible Rape	0	0	0	0
Forcible Sodomy	0	0	0	0
Sexual Assault W/Object	0	0	0	0
Forcible Fondling	0	0	0	0
Incest	0	0	0	0
Statutory Rape	0	0	0	0
Aggravated Assault	0	0	0	0
Simple Assault	0	0	0	0
Intimidation	0	0	0	0
Stalking	0	0	0	0
Crimes Against Property				
Arson	0	0	0	0
Bribery	0	0	0	0
Burglary	0	0	0	0
Counterfeiting/Forgery	0	0	0	0
Destruction/Damage/Vandalism	1	0	0	0
Embezzlement	0	0	0	0
Extortion/Blackmail	0	0	0	0
Fraud - False Pretenses	0	0	0	0
Fraud - Credit Card/ATM	0	0	0	0
Fraud - Impersonation	0	0	0	0
Fraud - Welfare	0	0	0	0
Fraud - Wire	0	0	0	0
Motor Vehicle Theft	0	0	0	0
Robbery	0	0	0	0
Stolen Property Offenses	0	0	0	0
Theft - Pocket-picking	0	0	0	0
Theft - Purse Snatching	0	0	0	0
Theft - Shoplifting	0	0	0	0
Theft From Building	0	0	0	0
Theft From Coin Machine	0	0	0	0
Theft From Motor Vehicle	0	0	0	0
Theft of Motor Vehicle Parts	0	0	0	0
Theft - All Other Larceny	0	0	0	0
Crimes Against Society				
Drug/Narcotic Violations	0	0	0	0
Drug/Narcotic Equipment Violations	0	0	0	0
Gambling - Betting/Wagering	0	0	0	0
Gambling - Operating/Promoting	0	0	0	0
Gambling - Equipment Violations	0	0	0	0
Gambling - Sports Tampering	0	0	0	0
Pornography/Obscene Material	0	0	0	0
Prostitution	0	0	0	0
Prostitution Assisting/Promoting	0	0	0	0
Weapon Law Violations	0	0	0	0
Total Group A Offenses	1	0	0	0



Burgess Falls Natural Area - 2008

2007 Population Estimate	N/A
Offense Overview	
Offense Total	1
Number Cleared	0
Percent Cleared	0.00 %
Group A Crimes per 100,000 population	N/A
Arrest Overview	
Total Arrests	1
Adult Arrests	1
Juvenile Arrests	0
Unknown Age	0
Arrests per 100,000 population	N/A
Average number offenses/incident	1.00

Domestic Violence Victims		
Offense	Reported	Cleared
Murder	0	0
Aggravated Assault	0	0
Simple Assault	0	0
Intimidation	0	0
Stalking	0	0
Forcible Rape	0	0
Forcible Sodomy	0	0
Sexual Assault W/Object	0	0
Forcible Fondling	0	0
Incest	0	0
Statutory Rape	0	0
Kidnaping/Abduction	0	0
Total	0	0

TIBRS Group B Arrests		
Offense	Adult	Juvenile
Bad Checks	0	0
Curfew/Vagrancy	0	0
Disorderly Conduct	0	0
DUI	1	0
Drunkenness	0	0
Family-Non Violent	0	0
Liquor Law Violations	0	0
Peeping Tom	0	0
Runaway	0	0
Trespass	0	0
All Other Offenses	0	0
Total Group B	1	0

	Offenses		Arrests	
TIBRS Group A Offenses	Reported	Cleared	Adult	Juvenile
Crimes Against Persons				
Murder	0	0	0	(
Negligent Manslaughter	0	0	0	(
Kidnaping/Abduction	0	0	0	(
Forcible Rape	0	0	0	(
Forcible Sodomy	0	0	0	(
Sexual Assault W/Object	0	0	0	(
Forcible Fondling	0	0	0	
Incest	0	0	0	
Statutory Rape	0	0	0	
Aggravated Assault	0	0	0	
Simple Assault	0	0	0	
Intimidation	0	0	0	
Stalking	0	0	0	
Crimes Against Property				
Arson	0	0	0	
Bribery	0	0	0	
Burglary	0	0	0	
Counterfeiting/Forgery		0	0	
Destruction/Damage/Vandalism		0	0	
Embezzlement		0	0	
Extortion/Blackmail	0 0	0	0	
			_	
Fraud - False Pretenses Fraud - Credit Card/ATM	0	0	0	
	0		0	
Fraud - Impersonation Fraud - Welfare	0	0	0	
	0	_	_	
Fraud - Wire Motor Vehicle Theft	0	0	0	
	0	0	0	
Robbery	0	0	0	
Stolen Property Offenses	0	0	0	
Theft - Pocket-picking	0	0	0	
Theft - Purse Snatching	0	0	0	
Theft - Shoplifting	0	0	0	
Theft From Building	0	0	0	'
Theft From Coin Machine	0	0	0	
Theft From Motor Vehicle	1	0	0	
Theft of Motor Vehicle Parts	0	0	0	
Theft - All Other Larceny	0	0	0	
Crimes Against Society		0		
Drug/Narcotic Violations	0	0	0	
Drug/Narcotic Equipment Violations	0	0	0	
Gambling - Betting/Wagering	0	0	0	
Gambling - Operating/Promoting	0	0	0	
Gambling - Equipment Violations	0	0	0	
Gambling - Sports Tampering	0	0	0	
Pornography/Obscene Material	0	0	0	
Prostitution	0	0	0	
Prostitution Assisting/Promoting	0	0	0	
Weapon Law Violations	0	0	0	
Total Group A Offenses	1	0	0	



Cedars of Lebanon State Park - 2008

2007 Population Estimate	N/A
Offense Overview	
Offense Total	1
Number Cleared	0
Percent Cleared	0.00 %
Group A Crimes per 100,000 population	N/A
Arrest Overview	
Total Arrests	1
Adult Arrests	1
Juvenile Arrests	0
Unknown Age	0
Arrests per 100,000 population	N/A
Average number offenses/incident	1.00

Domestic Violence Victims		
Offense	Reported	Cleared
Murder	0	0
Aggravated Assault	0	0
Simple Assault	0	0
Intimidation	0	0
Stalking	0	0
Forcible Rape	0	0
Forcible Sodomy	0	0
Sexual Assault W/Object	0	0
Forcible Fondling	0	0
Incest	0	0
Statutory Rape	0	0
Kidnaping/Abduction	0	0
Total	0	0

TIBRS Group B Arrests		
Offense	Adult	Juvenile
Bad Checks	0	0
Curfew/Vagrancy	0	0
Disorderly Conduct	0	0
DUI	0	0
Drunkenness	0	0
Family-Non Violent	0	0
Liquor Law Violations	0	0
Peeping Tom	0	0
Runaway	0	0
Trespass	1	0
All Other Offenses	0	0
Total Group B	1	0

	Offenses		Arrests	
TIBRS Group A Offenses	Reported	Cleared	Adult	Juvenile
Crimes Against Persons				
Murder	0	0	0	0
Negligent Manslaughter	0	0	0	0
Kidnaping/Abduction	0	0	0	0
Forcible Rape	0	0	0	0
Forcible Sodomy	0	0	0	0
Sexual Assault W/Object	0	0	0	0
Forcible Fondling	0	0	0	0
Incest	0	0	0	0
Statutory Rape	0	0	0	0
Aggravated Assault	0	0	0	0
Simple Assault	0	0	0	0
Intimidation	0	0	0	0
Stalking	0	0	0	0
Crimes Against Property				
Arson	0	0	0	0
Bribery	0	0	0	0
Burglary	0	0	0	0
Counterfeiting/Forgery	0	0	0	0
Destruction/Damage/Vandalism	0	0	0	0
Embezzlement	0	0	0	0
Extortion/Blackmail	0	0	0	0
Fraud - False Pretenses	0	0	0	0
Fraud - Credit Card/ATM	0	0	0	0
Fraud - Impersonation	0	0	0	0
Fraud - Welfare	0	0	0	0
Fraud - Wire	0	0	0	0
Motor Vehicle Theft	0	0	0	0
Robbery	0	0	0	0
Stolen Property Offenses	0	0	0	0
Theft - Pocket-picking	0	0	0	0
Theft - Purse Snatching	0	0	0	0
Theft - Shoplifting	0	0	0	0
Theft From Building	0	0	0	0
Theft From Coin Machine	1	0	0	0
Theft From Motor Vehicle	0	0	0	0
Theft of Motor Vehicle Parts	0	0	0	0
Theft - All Other Larceny	0	0	0	0
Crimes Against Society				
Drug/Narcotic Violations	0	0	0	0
Drug/Narcotic Equipment Violations	0	0	0	0
Gambling - Betting/Wagering	0	0	0	0
Gambling - Operating/Promoting	0	0	0	0
Gambling - Equipment Violations	0	0	0	0
Gambling - Sports Tampering	0	0	0	0
Pornography/Obscene Material	0	0	0	0
Prostitution	0	0	0	0
Prostitution Assisting/Promoting	0	0	0	0
Weapon Law Violations	0	0	0	0
Total Group A Offenses	1	0	0	0



Chickasaw State Park - 2008

2007 Population Estimate	N/A
Offense Overview	
Offense Total	0
Number Cleared	0
Percent Cleared	0.00 %
Group A Crimes per 100,000 population	N/A
Arrest Overview	
Total Arrests	0
Adult Arrests	0
Juvenile Arrests	0
Unknown Age	0
Arrests per 100,000 population	N/A
Average number offenses/incident	0.00

Domestic Violence Victims		
Offense	Reported	Cleared
Murder	0	0
Aggravated Assault	0	0
Simple Assault	0	0
Intimidation	0	0
Stalking	0	0
Forcible Rape	0	0
Forcible Sodomy	0	0
Sexual Assault W/Object	0	0
Forcible Fondling	0	0
Incest	0	0
Statutory Rape	0	0
Kidnaping/Abduction	0	0
Total	0	0

TIBRS Group B Arrests		
Offense	Adult	Juvenile
Bad Checks	0	0
Curfew/Vagrancy	0	0
Disorderly Conduct	0	0
DUI	0	0
Drunkenness	0	0
Family-Non Violent	0	0
Liquor Law Violations	0	0
Peeping Tom	0	0
Runaway	0	0
Trespass	0	0
All Other Offenses	0	0
Total Group B	0	0

	Offenses		Offenses		Arrests	
TIBRS Group A Offenses	Reported	Cleared	Adult	Juvenile		
Crimes Against Persons						
Murder	0	0	0	(
Negligent Manslaughter	0	0	0	(
Kidnaping/Abduction	0	0	0	(
Forcible Rape	0	0	0	(
Forcible Sodomy	0	0	0	(
Sexual Assault W/Object	0	0	0			
Forcible Fondling	0	0	0			
Incest	0	0	0			
Statutory Rape	0	0	0			
Aggravated Assault	0	0	0			
Simple Assault	0	0	0			
Intimidation	0	0	0			
Stalking	0	0	0			
Crimes Against Property						
Arson	0	0	0			
Bribery	0	0	0			
Burglary	0	0	0			
Counterfeiting/Forgery	0	0	0			
Destruction/Damage/Vandalism	0	0	0			
Embezzlement	0	0	0			
Extortion/Blackmail	0	0	0			
Fraud - False Pretenses	0	0	0			
Fraud - Credit Card/ATM	0	0	0			
Fraud - Impersonation	0	0	0			
Fraud - Welfare	0	0	0			
Fraud - Wellale	0	0	0			
Motor Vehicle Theft	0	0	0			
Robbery	0	0	0			
Stolen Property Offenses	0	0	0			
Theft - Pocket-picking	0	0	0			
Theft - Purse Snatching	0	0	0			
Theft - Shoplifting	0	0	0			
Theft From Building	0	0	0			
Theft From Coin Machine		0	0			
Theft From Motor Vehicle	0	0	0			
Theft of Motor Vehicle Parts	0	0	0			
Theft - All Other Larceny	0	0	0			
·	U	U	U			
Crimes Against Society	0	0	0			
Drug/Narcotic Violations	0	0	0			
Drug/Narcotic Equipment Violations	0	0	0			
Gambling - Betting/Wagering	0	0	0			
Gambling - Operating/Promoting	0	0	0			
Gambling - Equipment Violations	0	0	0			
Gambling - Sports Tampering	0	0	0			
Pornography/Obscene Material	0	0	0			
Prostitution	0	0	0			
Prostitution Assisting/Promoting Weapon Law Violations	0	0	0			
	l 0	0	0			



Cove Lake State Park - 2008

2007 Population Estimate	N/A
Offense Overview	
Offense Total	0
Number Cleared	0
Percent Cleared	0.00 %
Group A Crimes per 100,000 population	N/A
Arrest Overview	
Total Arrests	0
Adult Arrests	0
Juvenile Arrests	0
Unknown Age	0
Arrests per 100,000 population	N/A
Average number offenses/incident	0.00

Domestic Violence Victims		
Offense	Reported	Cleared
Murder	0	0
Aggravated Assault	0	0
Simple Assault	0	0
Intimidation	0	0
Stalking	0	0
Forcible Rape	0	0
Forcible Sodomy	0	0
Sexual Assault W/Object	0	0
Forcible Fondling	0	0
Incest	0	0
Statutory Rape	0	0
Kidnaping/Abduction	0	0
Total	0	0

TIBRS Group B Arrests		
Offense	Adult	Juvenile
Bad Checks	0	0
Curfew/Vagrancy	0	0
Disorderly Conduct	0	0
DUI	0	0
Drunkenness	0	0
Family-Non Violent	0	0
Liquor Law Violations	0	0
Peeping Tom	0	0
Runaway	0	0
Trespass	0	0
All Other Offenses	0	0
Total Group B	0	0

	Offer	nses	Arre	ests
TIBRS Group A Offenses	Reported	Cleared	Adult	Juvenile
Crimes Against Persons				
Murder	0	0	0	0
Negligent Manslaughter	0	0	0	0
Kidnaping/Abduction	0	0	0	0
Forcible Rape	0	0	0	0
Forcible Sodomy	0	0	0	0
Sexual Assault W/Object	0	0	0	0
Forcible Fondling	0	0	0	0
Incest		0	0	0
Statutory Rape	0	0	0	0
Aggravated Assault		0	0	0
Simple Assault		0	0	0
Intimidation		0	0	0
Stalking		0	0	0
Crimes Against Property		O	Ü	O O
Arson	0	0	0	0
Bribery		0	0	0
Burglary	0	0	0	0
Counterfeiting/Forgery		0	_	_
	0	_	0	0
Destruction/Damage/Vandalism Embezzlement	0	0	0	0
Extortion/Blackmail	0 0	0	0	0
		_	_	_
Fraud - False Pretenses Fraud - Credit Card/ATM	0	0	0	0
	0	0	0	0
Fraud - Impersonation Fraud - Welfare	0	0	0	0
Fraud - Wire	0	0	0	0
Motor Vehicle Theft			_	_
	0	0	0	0
Robbery Stolen Bronerty Offenses	0	0	0	0
Stolen Property Offenses	0	_	0	0
Theft - Pocket-picking	0	0	0	0
Theft - Purse Snatching		0	0	0
Theft - Shoplifting	0	0		0
Theft From Building Theft From Coin Machine	0	0	0	0
Theft From Motor Vehicle	0	0	0	0
Theft of Motor Vehicle Parts			0	0
	0	0	0	0
Theft - All Other Larceny Crimes Against Society	0	U	Ü	U
	0	0	0	0
Drug/Narcotic Violations	0	0	0	0
Drug/Narcotic Equipment Violations	0	0	0	0
Gambling - Betting/Wagering	0	0	0	0
Gambling - Operating/Promoting	0	0	0	0
Gambling - Equipment Violations	0	0	0	0
Gambling - Sports Tampering	0	0	0	0
Pornography/Obscene Material	0	0	0	0
Prostitution	0	0	0	0
Prostitution Assisting/Promoting	0	0	0	0
Weapon Law Violations	0	0	0	0
Total Group A Offenses	0	0	0	0



Cumberland Mountain State Park - 2008

2007 Population Estimate	N/A
Offense Overview	
Offense Total	0
Number Cleared	0
Percent Cleared	0.00 %
Group A Crimes per 100,000 population	N/A
Arrest Overview	
Total Arrests	0
Adult Arrests	0
Juvenile Arrests	0
Unknown Age	0
Arrests per 100,000 population	N/A
Average number offenses/incident	0.00

Domestic Violence Victims		
Offense	Reported	Cleared
Murder	0	0
Aggravated Assault	0	0
Simple Assault	0	0
Intimidation	0	0
Stalking	0	0
Forcible Rape	0	0
Forcible Sodomy	0	0
Sexual Assault W/Object	0	0
Forcible Fondling	0	0
Incest	0	0
Statutory Rape	0	0
Kidnaping/Abduction	0	0
Total	0	0

TIBRS Group B Arrests		
Offense	Adult	Juvenile
Bad Checks	0	0
Curfew/Vagrancy	0	0
Disorderly Conduct	0	0
DUI	0	0
Drunkenness	0	0
Family-Non Violent	0	0
Liquor Law Violations	0	0
Peeping Tom	0	0
Runaway	0	0
Trespass	0	0
All Other Offenses	0	0
Total Group B	0	0

	Offenses		Arrests	
TIBRS Group A Offenses	Reported	Cleared	Adult	Juvenile
Crimes Against Persons				
Murder	0	0	0	0
Negligent Manslaughter	0	0	0	0
Kidnaping/Abduction	0	0	0	C
Forcible Rape	0	0	0	C
Forcible Sodomy	0	0	0	o
Sexual Assault W/Object	0	0	0	O
Forcible Fondling	0	0	0	c
Incest	0	0	0	c
Statutory Rape	0	0	0	c
Aggravated Assault	0	0	0	c
Simple Assault	0	0	0	c
Intimidation	0	0	0	c
Stalking	0	0	0	o
Crimes Against Property				
Arson	0	0	0	C
Bribery	0	0	0	0
Burglary	0	0	0	l c
Counterfeiting/Forgery	0	0	0	0
Destruction/Damage/Vandalism	0	0	0	
Embezzlement	0	0	0	
Extortion/Blackmail	0	0	0	0
Fraud - False Pretenses	0	0	0	0
Fraud - Credit Card/ATM	0	0	0	0
Fraud - Impersonation	0	0	0	0
Fraud - Welfare	0	0	0	o
Fraud - Wire	0	0	0	o c
Motor Vehicle Theft	0	0	0	0
Robbery	0	0	0	0
Stolen Property Offenses	0	0	0	0
Theft - Pocket-picking	0	0	0	C
Theft - Purse Snatching	0	0	0	0
Theft - Shoplifting	0	0	0	
Theft From Building	0	0	0	C
Theft From Coin Machine	0	0	0	0
Theft From Motor Vehicle	0	0	0	
Theft of Motor Vehicle Parts	0	0	0	
Theft - All Other Larceny	0	0	0	
Crimes Against Society				
Drug/Narcotic Violations	0	0	0	C
Drug/Narcotic Equipment Violations	0	0	0	
Gambling - Betting/Wagering	0	0	0	
Gambling - Operating/Promoting	0	0	0	
Gambling - Equipment Violations	0	0	0	
Gambling - Sports Tampering	0	0	0	
Pornography/Obscene Material	0	0	0	
Prostitution	0	0	0	
Prostitution Assisting/Promoting	0	0	0	
Weapon Law Violations	0	0	0	
Total Group A Offenses	0	0	0	0



Cumberland Trail State Park - 2008

2007 Population Estimate	N/A
Offense Overview	
Offense Total	3
Number Cleared	0
Percent Cleared	0.00 %
Group A Crimes per 100,000 population	N/A
Arrest Overview	
Total Arrests	1
Adult Arrests	1
Juvenile Arrests	0
Unknown Age	0
Arrests per 100,000 population	N/A
Average number offenses/incident	1.00

Domestic Violence Victims		
Offense	Reported	Cleared
Murder	0	0
Aggravated Assault	0	0
Simple Assault	0	0
Intimidation	0	0
Stalking	0	0
Forcible Rape	0	0
Forcible Sodomy	0	0
Sexual Assault W/Object	0	0
Forcible Fondling	0	0
Incest	0	0
Statutory Rape	0	0
Kidnaping/Abduction	0	0
Total	0	0

TIBRS Group B Arrests		
Offense	Adult	Juvenile
Bad Checks	0	0
Curfew/Vagrancy	0	0
Disorderly Conduct	0	0
DUI	0	0
Drunkenness	0	0
Family-Non Violent	0	0
Liquor Law Violations	1	0
Peeping Tom	0	0
Runaway	0	0
Trespass	0	0
All Other Offenses	0	0
Total Group B	1	0

	Offenses		Arrests	
TIBRS Group A Offenses	Reported	Cleared	Adult	Juvenile
Crimes Against Persons				
Murder	0	0	0	0
Negligent Manslaughter	0	0	0	0
Kidnaping/Abduction	0	0	0	0
Forcible Rape	0	0	0	0
Forcible Sodomy	0	0	0	0
Sexual Assault W/Object	0	0	0	0
Forcible Fondling	0	0	0	0
Incest	0	0	0	0
Statutory Rape	0	0	0	0
Aggravated Assault	0	0	0	0
Simple Assault	0	0	0	0
Intimidation	0	0	0	0
Stalking	0	0	0	0
Crimes Against Property				
Arson	0	0	0	0
Bribery	0	0	0	0
Burglary	0	0	0	0
Counterfeiting/Forgery	0	0	0	0
Destruction/Damage/Vandalism	1	0	0	0
Embezzlement	0	0	0	0
Extortion/Blackmail	0	0	0	0
Fraud - False Pretenses	0	0	0	0
Fraud - Credit Card/ATM	0	0	0	0
Fraud - Impersonation	0	0	0	0
Fraud - Welfare	0	0	0	0
Fraud - Wire	0	0	0	0
Motor Vehicle Theft	0	0	0	0
Robbery	0	0	0	0
Stolen Property Offenses	0	0	0	0
Theft - Pocket-picking	0	0	0	0
Theft - Purse Snatching	0	0	0	0
Theft - Shoplifting	0	0	0	0
Theft From Building	0	0	0	0
Theft From Coin Machine	0	0	0	0
Theft From Motor Vehicle	0	0	0	0
Theft of Motor Vehicle Parts	0	0	0	0
Theft - All Other Larceny	0	0	0	0
Crimes Against Society				
Drug/Narcotic Violations	2	0	0	0
Drug/Narcotic Equipment Violations	0	0	0	0
Gambling - Betting/Wagering	0	0	0	0
Gambling - Operating/Promoting	0	0	0	0
Gambling - Equipment Violations		0	0	0
Gambling - Sports Tampering		0	0	0
Pornography/Obscene Material	0	0	0	0
Prostitution	0	0	0	0
Prostitution Assisting/Promoting	0	0	0	
Weapon Law Violations	0	0	0	
Total Group A Offenses	3	0	0	0
Total Group A Offenses	ı s	•	U	۱ ۷



David Crockett State Park - 2008

2007 Population Estimate	N/A
Offense Overview	
Offense Total	0
Number Cleared	0
Percent Cleared	0.00 %
Group A Crimes per 100,000 population	N/A
Arrest Overview	
Total Arrests	0
Adult Arrests	0
Juvenile Arrests	0
Unknown Age	0
Arrests per 100,000 population	N/A
Average number offenses/incident	0.00

Domestic Violence Victims		
Offense	Reported	Cleared
Murder	0	0
Aggravated Assault	0	0
Simple Assault	0	0
Intimidation	0	0
Stalking	0	0
Forcible Rape	0	0
Forcible Sodomy	0	0
Sexual Assault W/Object	0	0
Forcible Fondling	0	0
Incest	0	0
Statutory Rape	0	0
Kidnaping/Abduction	0	0
Total	0	0

TIBRS Group B Arrests		
Offense	Adult	Juvenile
Bad Checks	0	0
Curfew/Vagrancy	0	0
Disorderly Conduct	0	0
DUI	0	0
Drunkenness	0	0
Family-Non Violent	0	0
Liquor Law Violations	0	0
Peeping Tom	0	0
Runaway	0	0
Trespass	0	0
All Other Offenses	0	0
Total Group B	0	0

	Offenses		Arrests	
TIBRS Group A Offenses	Reported	Cleared	Adult	Juvenile
Crimes Against Persons				
Murder	0	0	0	0
Negligent Manslaughter	0	0	0	0
Kidnaping/Abduction	0	0	0	C
Forcible Rape	0	0	0	C
Forcible Sodomy	0	0	0	o
Sexual Assault W/Object	0	0	0	O
Forcible Fondling	0	0	0	c
Incest	0	0	0	c
Statutory Rape	0	0	0	c
Aggravated Assault	0	0	0	c
Simple Assault	0	0	0	c
Intimidation	0	0	0	c
Stalking	0	0	0	o
Crimes Against Property				
Arson	0	0	0	C
Bribery	0	0	0	0
Burglary	0	0	0	l c
Counterfeiting/Forgery	0	0	0	0
Destruction/Damage/Vandalism	0	0	0	
Embezzlement	0	0	0	
Extortion/Blackmail	0	0	0	0
Fraud - False Pretenses	0	0	0	0
Fraud - Credit Card/ATM	0	0	0	0
Fraud - Impersonation	0	0	0	0
Fraud - Welfare	0	0	0	o
Fraud - Wire	0	0	0	o c
Motor Vehicle Theft	0	0	0	0
Robbery	0	0	0	0
Stolen Property Offenses	0	0	0	0
Theft - Pocket-picking	0	0	0	C
Theft - Purse Snatching	0	0	0	0
Theft - Shoplifting	0	0	0	
Theft From Building	0	0	0	C
Theft From Coin Machine	0	0	0	0
Theft From Motor Vehicle	0	0	0	
Theft of Motor Vehicle Parts	0	0	0	
Theft - All Other Larceny	0	0	0	
Crimes Against Society				
Drug/Narcotic Violations	0	0	0	C
Drug/Narcotic Equipment Violations	0	0	0	
Gambling - Betting/Wagering	0	0	0	
Gambling - Operating/Promoting	0	0	0	
Gambling - Equipment Violations	0	0	0	
Gambling - Sports Tampering	0	0	0	
Pornography/Obscene Material	0	0	0	
Prostitution	0	0	0	
Prostitution Assisting/Promoting	0	0	0	
Weapon Law Violations	0	0	0	
Total Group A Offenses	0	0	0	0



Davy Crockett Birthplace State Park - 2008

2007 Population Estimate	N/A
Offense Overview	
Offense Total	2
Number Cleared	0
Percent Cleared	0.00 %
Group A Crimes per 100,000 population	N/A
Arrest Overview	
Total Arrests	4
Adult Arrests	4
Juvenile Arrests	0
Unknown Age	0
Arrests per 100,000 population	N/A
Average number offenses/incident	1.00

Domestic Violence Victims		
Offense	Reported	Cleared
Murder	0	0
Aggravated Assault	0	0
Simple Assault	0	0
Intimidation	0	0
Stalking	0	0
Forcible Rape	0	0
Forcible Sodomy	0	0
Sexual Assault W/Object	0	0
Forcible Fondling	0	0
Incest	0	0
Statutory Rape	0	0
Kidnaping/Abduction	0	0
Total	0	0

TIBRS Group B Arrests		
Offense	Adult	Juvenile
Bad Checks	0	0
Curfew/Vagrancy	0	0
Disorderly Conduct	0	0
DUI	0	0
Drunkenness	2	0
Family-Non Violent	0	0
Liquor Law Violations	1	0
Peeping Tom	0	0
Runaway	0	0
Trespass	0	0
All Other Offenses	1	0
Total Group B	4	0

	Offenses		Arrests	
TIBRS Group A Offenses	Reported	Cleared	Adult	Juvenile
Crimes Against Persons				
Murder	0	0	0	0
Negligent Manslaughter	0	0	0	0
Kidnaping/Abduction	0	0	0	0
Forcible Rape	0	0	0	0
Forcible Sodomy	0	0	0	0
Sexual Assault W/Object	0	0	0	0
Forcible Fondling	0	0	0	0
Incest	0	0	0	0
Statutory Rape	0	0	0	0
Aggravated Assault	0	0	0	0
Simple Assault	0	0	0	0
Intimidation	0	0	0	0
Stalking	0	0	0	0
Crimes Against Property				
Arson	0	0	0	0
Bribery	0	0	0	0
Burglary	0	0	0	0
Counterfeiting/Forgery	0	0	0	0
Destruction/Damage/Vandalism	0	0	0	0
Embezzlement	0	0	0	0
Extortion/Blackmail	0	0	0	0
Fraud - False Pretenses	0	0	0	0
Fraud - Credit Card/ATM	0	0	0	0
Fraud - Impersonation	0	0	0	0
Fraud - Welfare	0	0	0	0
Fraud - Wire	0	0	0	0
Motor Vehicle Theft	0	0	0	0
Robbery	0	0	0	0
Stolen Property Offenses	0	0	0	0
Theft - Pocket-picking	0	0	0	0
Theft - Purse Snatching	0	0	0	0
Theft - Shoplifting	0	0	0	0
Theft From Building	0	0	0	0
Theft From Coin Machine	0	0	0	0
Theft From Motor Vehicle	1	0	0	0
Theft of Motor Vehicle Parts	0	0	0	0
Theft - All Other Larceny	1	0	0	0
Crimes Against Society				
Drug/Narcotic Violations	0	0	0	0
Drug/Narcotic Equipment Violations	0	0	0	0
Gambling - Betting/Wagering	0	0	0	0
Gambling - Operating/Promoting	0	0	0	0
Gambling - Equipment Violations	0	0	0	0
Gambling - Sports Tampering	0	0	0	0
Pornography/Obscene Material	0	0	0	0
Prostitution	0	0	0	0
Prostitution Assisting/Promoting	0	0	0	0
Weapon Law Violations	0	0	0	0
Total Group A Offenses	2	0	0	0



Dunbar Cave Natural Area - 2008

2007 Population Estimate	N/A
Offense Overview	
Offense Total	0
Number Cleared	0
Percent Cleared	0.00 %
Group A Crimes per 100,000 population	N/A
Arrest Overview	
Total Arrests	0
Adult Arrests	0
Juvenile Arrests	0
Unknown Age	0
Arrests per 100,000 population	N/A
Average number offenses/incident	0.00

Domestic Violence Victims		
Offense	Reported	Cleared
Murder	0	0
Aggravated Assault	0	0
Simple Assault	0	0
Intimidation	0	0
Stalking	0	0
Forcible Rape	0	0
Forcible Sodomy	0	0
Sexual Assault W/Object	0	0
Forcible Fondling	0	0
Incest	0	0
Statutory Rape	0	0
Kidnaping/Abduction	0	0
Total	0	0

TIBRS Group B Arrests		
Offense	Adult	Juvenile
Bad Checks	0	0
Curfew/Vagrancy	0	0
Disorderly Conduct	0	0
DUI	0	0
Drunkenness	0	0
Family-Non Violent	0	0
Liquor Law Violations	0	0
Peeping Tom	0	0
Runaway	0	0
Trespass	0	0
All Other Offenses	0	0
Total Group B	0	0

	Offenses		Arrests	
TIBRS Group A Offenses	Reported	Cleared	Adult	Juvenile
Crimes Against Persons				
Murder	0	0	0	0
Negligent Manslaughter	0	0	0	0
Kidnaping/Abduction	0	0	0	C
Forcible Rape	0	0	0	C
Forcible Sodomy	0	0	0	o
Sexual Assault W/Object	0	0	0	O
Forcible Fondling	0	0	0	c
Incest	0	0	0	c
Statutory Rape	0	0	0	c
Aggravated Assault	0	0	0	c
Simple Assault	0	0	0	c
Intimidation	0	0	0	c
Stalking	0	0	0	o
Crimes Against Property				
Arson	0	0	0	C
Bribery	0	0	0	0
Burglary	0	0	0	l c
Counterfeiting/Forgery	0	0	0	0
Destruction/Damage/Vandalism	0	0	0	
Embezzlement	0	0	0	
Extortion/Blackmail	0	0	0	0
Fraud - False Pretenses	0	0	0	0
Fraud - Credit Card/ATM	0	0	0	0
Fraud - Impersonation	0	0	0	0
Fraud - Welfare	0	0	0	o
Fraud - Wire	0	0	0	o c
Motor Vehicle Theft	0	0	0	0
Robbery	0	0	0	0
Stolen Property Offenses	0	0	0	0
Theft - Pocket-picking	0	0	0	O
Theft - Purse Snatching	0	0	0	0
Theft - Shoplifting	0	0	0	
Theft From Building	0	0	0	C
Theft From Coin Machine	0	0	0	0
Theft From Motor Vehicle	0	0	0	
Theft of Motor Vehicle Parts	0	0	0	
Theft - All Other Larceny	0	0	0	
Crimes Against Society				
Drug/Narcotic Violations	0	0	0	C
Drug/Narcotic Equipment Violations	0	0	0	
Gambling - Betting/Wagering	0	0	0	
Gambling - Operating/Promoting	0	0	0	
Gambling - Equipment Violations	0	0	0	
Gambling - Sports Tampering	0	0	0	
Pornography/Obscene Material	0	0	0	
Prostitution	0	0	0	
Prostitution Assisting/Promoting	0	0	0	
Weapon Law Violations	0	0	0	
Total Group A Offenses	0	0	0	0



Edgar Evins State Park - 2008

2007 Population Estimate	N/A
Offense Overview	
Offense Total	8
Number Cleared	0
Percent Cleared	0.00 %
Group A Crimes per 100,000 population	N/A
Arrest Overview	
Total Arrests	1
Adult Arrests	1
Juvenile Arrests	0
Unknown Age	0
Arrests per 100,000 population	N/A
Average number offenses/incident	1.00

Domestic Violence Victims		
Offense	Reported	Cleared
Murder	0	0
Aggravated Assault	0	C
Simple Assault	0	C
Intimidation	0	0
Stalking	0	0
Forcible Rape	0	0
Forcible Sodomy	0	O
Sexual Assault W/Object	0	C
Forcible Fondling	0	C
Incest	0	C
Statutory Rape	0	o c
Kidnaping/Abduction	0	C
Total	0	0

TIBRS Group B Arrests		
Offense	Adult	Juvenile
Bad Checks	0	0
Curfew/Vagrancy	0	0
Disorderly Conduct	0	0
DUI	0	0
Drunkenness	1	0
Family-Non Violent	0	0
Liquor Law Violations	0	0
Peeping Tom	0	0
Runaway	0	0
Trespass	0	0
All Other Offenses	0	0
Total Group B	1	0

	Offenses		Arrests	
TIBRS Group A Offenses	Reported	Cleared	Adult	Juvenile
Crimes Against Persons				
Murder	0	0	0	0
Negligent Manslaughter	0	0	0	0
Kidnaping/Abduction	0	0	0	0
Forcible Rape	0	0	0	0
Forcible Sodomy	0	0	0	0
Sexual Assault W/Object	0	0	0	0
Forcible Fondling	0	0	0	0
Incest	0	0	0	0
Statutory Rape	0	0	0	0
Aggravated Assault	0	0	0	0
Simple Assault	0	0	0	0
Intimidation	0	0	0	0
Stalking	0	0	0	0
Crimes Against Property				
Arson	0	0	0	0
Bribery	0	0	0	0
Burglary		0	0	0
Counterfeiting/Forgery		0	0	0
Destruction/Damage/Vandalism		0	0	0
Embezzlement		0	0	0
Extortion/Blackmail		0	0	0
Fraud - False Pretenses		0	0	0
Fraud - Credit Card/ATM		0	0	0
Fraud - Impersonation		0	0	0
Fraud - Welfare		0	0	0
Fraud - Wire		0	0	0
Motor Vehicle Theft		0	0	0
Robbery		0	0	0
Stolen Property Offenses		0	0	0
Theft - Pocket-picking		0	0	0
Theft - Purse Snatching		0	0	0
Theft - Shoplifting		0	0	0
Theft From Building		0	0	0
Theft From Coin Machine		0	0	0
Theft From Motor Vehicle	6	0	0	0
Theft of Motor Vehicle Parts		0	0	0
Theft - All Other Larceny		0	0	0
Crimes Against Society	'	O	o o	O O
Drug/Narcotic Violations	0	0	0	0
Drug/Narcotic Equipment Violations		0	0	0
Gambling - Betting/Wagering		0	0	0
Gambling - Dering/Wagering Gambling - Operating/Promoting		0	0	0
Gambling - Operating/Promoting Gambling - Equipment Violations		0	0	0
Gambling - Equipment Violations Gambling - Sports Tampering		0	0	0
	1			
Pornography/Obscene Material Prostitution	0	0	0	0
	0	0	0	0
Prostitution Assisting/Promoting	0 0	0	0	0
Weapon Law Violations				0 0
Total Group A Offenses	8	0	0	l "



Fall Creek Falls State Park - 2008

2007 Population Estimate	N/A
Offense Overview	
Offense Total	2
Number Cleared	1
Percent Cleared	50.00 %
Group A Crimes per 100,000 population	N/A
Arrest Overview	
Total Arrests	2
Adult Arrests	2
Juvenile Arrests	0
Unknown Age	0
Arrests per 100,000 population	N/A
Average number offenses/incident	1.00

Domestic Violence Victims		
Offense	Reported	Cleared
Murder	0	0
Aggravated Assault	0	0
Simple Assault	0	0
Intimidation	0	0
Stalking	0	0
Forcible Rape	0	0
Forcible Sodomy	0	0
Sexual Assault W/Object	0	0
Forcible Fondling	0	0
Incest	0	0
Statutory Rape	0	0
Kidnaping/Abduction	0	0
Total	0	0

TIBRS Group B Arrests		
Offense	Adult	Juvenile
Bad Checks	0	0
Curfew/Vagrancy	0	0
Disorderly Conduct	0	0
DUI	0	0
Drunkenness	1	0
Family-Non Violent	0	0
Liquor Law Violations	0	0
Peeping Tom	0	0
Runaway	0	0
Trespass	0	0
All Other Offenses	0	0
Total Group B	1	0

	Offer	nses	Arre	ests
TIBRS Group A Offenses	Reported	Cleared	Adult	Juvenile
Crimes Against Persons				
Murder	0	0	0	0
Negligent Manslaughter	0	0	0	0
Kidnaping/Abduction	0	0	0	0
Forcible Rape	0	0	0	0
Forcible Sodomy	0	0	0	0
Sexual Assault W/Object	0	0	0	0
Forcible Fondling	0	0	0	0
Incest	0	0	0	0
Statutory Rape	0	0	0	0
Aggravated Assault	0	0	0	0
Simple Assault	1	1	1	0
Intimidation	0	0	0	0
Stalking	0	0	0	0
Crimes Against Property				
Arson	0	0	0	0
Bribery	0	0	0	0
Burglary	0	0	0	0
Counterfeiting/Forgery	0	0	0	0
Destruction/Damage/Vandalism	0	0	0	0
Embezzlement	0	0	0	0
Extortion/Blackmail	0	0	0	0
Fraud - False Pretenses	0	0	0	0
Fraud - Credit Card/ATM	0	0	0	0
Fraud - Impersonation		0	0	0
Fraud - Welfare	0	0	0	0
Fraud - Wire	0	0	0	0
Motor Vehicle Theft	0	0	0	0
Robbery		0	0	0
Stolen Property Offenses		0	0	0
Theft - Pocket-picking	0	0	0	0
Theft - Purse Snatching	0	0	0	0
Theft - Shoplifting		0	0	0
Theft From Building		0	0	0
Theft From Coin Machine		0	0	0
Theft From Motor Vehicle		0	0	0
Theft of Motor Vehicle Parts		0	0	0
Theft - All Other Larceny		0	0	0
Crimes Against Society	O	0	O	0
Drug/Narcotic Violations	0	0	0	0
"	0	0	0	0
Drug/Narcotic Equipment Violations	0	0	0	0
Gambling - Betting/Wagering	0	0	0	0
Gambling - Operating/Promoting	0	0	0	0
Gambling - Equipment Violations	0	0	0	0
Gambling - Sports Tampering	0	0	0	0
Pornography/Obscene Material	0	0	0	0
Prostitution	0	0	0	0
Prostitution Assisting/Promoting	0	0	0	0
Weapon Law Violations	0	0	0	0
Total Group A Offenses	2	1	1	0



Fort Loudon State Historic Park - 2008

2007 Population Estimate	N/A
Offense Overview	
Offense Total	0
Number Cleared	0
Percent Cleared	0.00 %
Group A Crimes per 100,000 population	N/A
Arrest Overview	
Total Arrests	0
Adult Arrests	0
Juvenile Arrests	0
Unknown Age	0
Arrests per 100,000 population	N/A
Average number offenses/incident	0.00

Domestic Violence Victims		
Offense	Reported	Cleared
Murder	0	0
Aggravated Assault	0	0
Simple Assault	0	0
Intimidation	0	0
Stalking	0	0
Forcible Rape	0	0
Forcible Sodomy	0	0
Sexual Assault W/Object	0	0
Forcible Fondling	0	0
Incest	0	0
Statutory Rape	0	0
Kidnaping/Abduction	0	0
Total	0	0

TIBRS Group B Arrests		
Offense	Adult	Juvenile
Bad Checks	0	0
Curfew/Vagrancy	0	0
Disorderly Conduct	0	0
DUI	0	0
Drunkenness	0	0
Family-Non Violent	0	0
Liquor Law Violations	0	0
Peeping Tom	0	0
Runaway	0	0
Trespass	0	0
All Other Offenses	0	0
Total Group B	0	0

	Offer	ises	Arre	ests
TIBRS Group A Offenses	Reported	Cleared	Adult	Juvenile
Crimes Against Persons				
Murder	0	0	0	(
Negligent Manslaughter	0	0	0	(
Kidnaping/Abduction	0	0	0	(
Forcible Rape	0	0	0	(
Forcible Sodomy	0	0	0	(
Sexual Assault W/Object	0	0	0	
Forcible Fondling	0	0	0	
Incest	0	0	0	
Statutory Rape	0	0	0	
Aggravated Assault	0	0	0	
Simple Assault	0	0	0	
Intimidation	0	0	0	
Stalking	0	0	0	
Crimes Against Property				
Arson	0	0	0	
Bribery	0	0	0	
Burglary	0	0	0	
Counterfeiting/Forgery	0	0	0	
Destruction/Damage/Vandalism	0	0	0	
Embezzlement	0	0	0	
Extortion/Blackmail	0	0	0	
Fraud - False Pretenses	0	0	0	
Fraud - Credit Card/ATM	0	0	0	
Fraud - Impersonation	0	0	0	
Fraud - Welfare	0	0	0	
Fraud - Wellale	0	0	0	
Motor Vehicle Theft	0	0	0	
Robbery	0	0	0	
Stolen Property Offenses	0	0	0	
Theft - Pocket-picking	0	0	0	
Theft - Purse Snatching	0	0	0	
Theft - Shoplifting	0	0	0	
Theft From Building	0	0	0	
Theft From Coin Machine		0	0	
Theft From Motor Vehicle	0	0	0	
Theft of Motor Vehicle Parts	0	0	0	
Theft - All Other Larceny	0	0	0	
·	U	U	U	
Crimes Against Society	0	0	0	
Drug/Narcotic Violations	0	0	0	
Drug/Narcotic Equipment Violations	0	0	0	
Gambling - Betting/Wagering	0	0	0	
Gambling - Operating/Promoting	0	0	0	
Gambling - Equipment Violations	0	0	0	
Gambling - Sports Tampering	0	0	0	
Pornography/Obscene Material	0	0	0	
Prostitution	0	0	0	
Prostitution Assisting/Promoting Weapon Law Violations	0	0	0	
	0	0	0	



Fort Pillow State Historic Park - 2008

2007 Population Estimate	N/A
Offense Overview	
Offense Total	1
Number Cleared	0
Percent Cleared	0.00 %
Group A Crimes per 100,000 population	N/A
Arrest Overview	
Total Arrests	0
Adult Arrests	0
Juvenile Arrests	0
Unknown Age	0
Arrests per 100,000 population	N/A
Average number offenses/incident	1.00

Domestic Violence Victims		
Offense	Reported	Cleared
Murder	0	0
Aggravated Assault	0	0
Simple Assault	0	0
Intimidation	0	0
Stalking	0	0
Forcible Rape	0	0
Forcible Sodomy	0	0
Sexual Assault W/Object	0	0
Forcible Fondling	0	0
Incest	0	0
Statutory Rape	0	0
Kidnaping/Abduction	0	0
Total	0	0

TIBRS Group B Arrests		
Offense	Adult	Juvenile
Bad Checks	0	0
Curfew/Vagrancy	0	0
Disorderly Conduct	0	0
DUI	0	0
Drunkenness	0	0
Family-Non Violent	0	0
Liquor Law Violations	0	0
Peeping Tom	0	0
Runaway	0	0
Trespass	0	0
All Other Offenses	0	0
Total Group B	0	0

	Offer	nses	Arre	ests
TIBRS Group A Offenses	Reported	Cleared	Adult	Juvenile
Crimes Against Persons				
Murder	0	0	0	0
Negligent Manslaughter	0	0	0	0
Kidnaping/Abduction	0	0	0	C
Forcible Rape	0	0	0	C
Forcible Sodomy	0	0	0	o
Sexual Assault W/Object	0	0	0	O
Forcible Fondling	0	0	0	c
Incest	0	0	0	c
Statutory Rape	0	0	0	c
Aggravated Assault	0	0	0	c
Simple Assault	0	0	0	C
Intimidation	0	0	0	c
Stalking	0	0	0	o c
Crimes Against Property				
Arson	0	0	0	C
Bribery	0	0	0	
Burglary		0	0	0
Counterfeiting/Forgery		0	0	
Destruction/Damage/Vandalism	1	0	0	
Embezzlement	0	0	0	
Extortion/Blackmail		0	0	
Fraud - False Pretenses		0	0	
Fraud - Credit Card/ATM		0	0	
Fraud - Impersonation		0	0	
Fraud - Welfare		0	0	
Fraud - Wire		0	0	
Motor Vehicle Theft		0	0	
Robbery		0	0	
Stolen Property Offenses		0	0	
Theft - Pocket-picking		0	0	
Theft - Purse Snatching		0	0	
Theft - Shoplifting		0	0	
Theft From Building		0	0	
Theft From Coin Machine		0	0	
Theft From Motor Vehicle		0	0	
Theft of Motor Vehicle Parts		0	0	
Theft - All Other Larceny		0	0	
Crimes Against Society	U	U	U	C
Drug/Narcotic Violations	0	0	0	
ľ	0	_	0	
Drug/Narcotic Equipment Violations	0	0	0	
Gambling - Betting/Wagering	0	0	0	
Gambling - Operating/Promoting	0	0	0	
Gambling - Equipment Violations	0	0	0	
Gambling - Sports Tampering	0	0	0	
Pornography/Obscene Material	0	0	0	
Prostitution	0	0	0	
Prostitution Assisting/Promoting	0	0	0	
Weapon Law Violations	0	0	0	C
Total Group A Offenses	1	0	0	C



Frozen Head Natural Area - 2008

2007 Population Estimate	N/A
Offense Overview	
Offense Total	0
Number Cleared	0
Percent Cleared	0.00 %
Group A Crimes per 100,000 population	N/A
Arrest Overview	
Total Arrests	0
Adult Arrests	0
Juvenile Arrests	0
Unknown Age	0
Arrests per 100,000 population	N/A
Average number offenses/incident	0.00

Domestic Violence Victims			
Offense	Reported	Cleared	
Murder	0	0	
Aggravated Assault	0	0	
Simple Assault	0	0	
Intimidation	0	0	
Stalking	0	0	
Forcible Rape	0	0	
Forcible Sodomy	0	0	
Sexual Assault W/Object	0	0	
Forcible Fondling	0	0	
Incest	0	0	
Statutory Rape	0	0	
Kidnaping/Abduction	0	0	
Total	0	0	

TIBRS Group B Arrests		
Offense	Adult	Juvenile
Bad Checks	0	0
Curfew/Vagrancy	0	0
Disorderly Conduct	0	0
DUI	0	0
Drunkenness	0	0
Family-Non Violent	0	0
Liquor Law Violations	0	0
Peeping Tom	0	0
Runaway	0	0
Trespass	0	0
All Other Offenses	0	0
Total Group B	0	0

	Offenses		Arrests	
TIBRS Group A Offenses	Reported	Cleared	Adult	Juvenile
Crimes Against Persons				
Murder	0	0	0	(
Negligent Manslaughter	0	0	0	(
Kidnaping/Abduction	0	0	0	(
Forcible Rape	0	0	0	(
Forcible Sodomy	0	0	0	(
Sexual Assault W/Object	0	0	0	(
Forcible Fondling	0	0	0	
Incest	0	0	0	
Statutory Rape	0	0	0	
Aggravated Assault	0	0	0	
Simple Assault	0	0	0	
Intimidation	0	0	0	
Stalking	0	0	0	
Crimes Against Property				
Arson	0	0	0	
Bribery	0	0	0	
Burglary	0	0	0	
Counterfeiting/Forgery	0	0	0	
Destruction/Damage/Vandalism	0	0	0	
Embezzlement		0	0	
Embezziement Extortion/Blackmail	0	0	0	
			_	
Fraud - False Pretenses	0	0	0	
Fraud - Credit Card/ATM	0	0	0	
Fraud - Impersonation	0	0	0	
Fraud - Welfare	0	0	0	
Fraud - Wire	0	0	0	'
Motor Vehicle Theft	0	0	0	
Robbery	0	0	0	
Stolen Property Offenses	0	0	0	
Theft - Pocket-picking	0	0	0	
Theft - Purse Snatching	0	0	0	
Theft - Shoplifting	0	0	0	'
Theft From Building	0	0	0	
Theft From Coin Machine	0	0	0	
Theft From Motor Vehicle	0	0	0	
Theft of Motor Vehicle Parts	0	0	0	
Theft - All Other Larceny	0	0	0	
Crimes Against Society				
Drug/Narcotic Violations	0	0	0	
Drug/Narcotic Equipment Violations	0	0	0	
Gambling - Betting/Wagering	0	0	0	
Gambling - Operating/Promoting	0	0	0	
Gambling - Equipment Violations	0	0	0	
Gambling - Sports Tampering	0	0	0	
Pornography/Obscene Material	0	0	0	
Prostitution	0	0	0	
Prostitution Assisting/Promoting	0	0	0	
Weapon Law Violations	0	0	0	
Total Group A Offenses	0	0	0	



Harpeth Scenic River & Narrows Historic Area - 2008

2007 Population Estimate	N/A
Offense Overview	
Offense Total	4
Number Cleared	0
Percent Cleared	0.00 %
Group A Crimes per 100,000 population	N/A
Arrest Overview	
Total Arrests	2
Adult Arrests	2
Juvenile Arrests	0
Unknown Age	0
Arrests per 100,000 population	N/A
Average number offenses/incident	1.00

Domestic Violence Victims		
Offense	Reported	Cleared
Murder	0	0
Aggravated Assault	0	0
Simple Assault	0	0
Intimidation	0	0
Stalking	0	0
Forcible Rape	0	0
Forcible Sodomy	0	0
Sexual Assault W/Object	0	0
Forcible Fondling	0	0
Incest	0	0
Statutory Rape	0	0
Kidnaping/Abduction	0	0
Total	0	0

TIBRS Group B Arrests		
Offense	Adult	Juvenile
Bad Checks	0	0
Curfew/Vagrancy	0	0
Disorderly Conduct	0	0
DUI	0	0
Drunkenness	0	0
Family-Non Violent	0	0
Liquor Law Violations	0	0
Peeping Tom	0	0
Runaway	0	0
Trespass	0	0
All Other Offenses	2	0
Total Group B	2	0

	Offer	nses	Arre	ests
TIBRS Group A Offenses	Reported	Cleared	Adult	Juvenile
Crimes Against Persons				
Murder	0	0	0	0
Negligent Manslaughter	0	0	0	0
Kidnaping/Abduction	0	0	0	0
Forcible Rape	0	0	0	0
Forcible Sodomy	0	0	0	0
Sexual Assault W/Object	0	0	0	0
Forcible Fondling	0	0	0	0
Incest	0	0	0	0
Statutory Rape	0	0	0	0
Aggravated Assault	0	0	0	0
Simple Assault	0	0	0	0
Intimidation	0	0	0	0
Stalking	0	0	0	0
Crimes Against Property	U	U	U	U
		0	•	^
Arson	0	0	0	0
Bribery	0	0	0	0
Burglary	1	0	0	0
Counterfeiting/Forgery	0	0	0	0
Destruction/Damage/Vandalism	3	0	0	0
Embezzlement	0	0	0	0
Extortion/Blackmail	0	0	0	0
Fraud - False Pretenses	0	0	0	0
Fraud - Credit Card/ATM	0	0	0	0
Fraud - Impersonation	0	0	0	0
Fraud - Welfare	0	0	0	0
Fraud - Wire	0	0	0	0
Motor Vehicle Theft	0	0	0	0
Robbery	0	0	0	0
Stolen Property Offenses	0	0	0	0
Theft - Pocket-picking	0	0	0	0
Theft - Purse Snatching	0	0	0	0
Theft - Shoplifting	0	0	0	0
Theft From Building	0	0	0	0
Theft From Coin Machine	0	0	0	0
Theft From Motor Vehicle	0	0	0	0
Theft of Motor Vehicle Parts	0	0	0	0
Theft - All Other Larceny	0	0	0	0
Crimes Against Society				
Drug/Narcotic Violations	0	0	0	0
Drug/Narcotic Equipment Violations	0	0	0	0
Gambling - Betting/Wagering	0	0	0	0
Gambling - Operating/Promoting	0	0	0	0
Gambling - Equipment Violations	0	0	0	0
Gambling - Sports Tampering	0	0	0	0
Pornography/Obscene Material	0	0	0	0
Prostitution	0	0	0	0
Prostitution Assisting/Promoting	0	0	0	0
Weapon Law Violations	0	0	0	0
Total Group A Offenses	4	0	0	0



Harrison Bay State Park - 2008

2007 Population Estimate	N/A
Offense Overview	
Offense Total	14
Number Cleared	8
Percent Cleared	57.14 %
Group A Crimes per 100,000 population	N/A
Arrest Overview	
Total Arrests	14
Adult Arrests	9
Juvenile Arrests	5
Unknown Age	0
Arrests per 100,000 population	N/A
Average number offenses/incident	1.27

Domestic Violence Victims		
Offense	Reported	Cleared
Murder	0	0
Aggravated Assault	0	0
Simple Assault	0	0
Intimidation	0	0
Stalking	0	0
Forcible Rape	0	0
Forcible Sodomy	0	0
Sexual Assault W/Object	0	0
Forcible Fondling	0	0
Incest	0	0
Statutory Rape	0	0
Kidnaping/Abduction	0	0
Total	0	0

TIBRS Group B Arrests		
Offense	Adult	Juvenile
Bad Checks	0	0
Curfew/Vagrancy	0	0
Disorderly Conduct	0	3
DUI	0	0
Drunkenness	1	0
Family-Non Violent	0	0
Liquor Law Violations	1	0
Peeping Tom	0	0
Runaway	0	0
Trespass	0	0
All Other Offenses	2	0
Total Group B	4	3

	Offer	nses	Arre	ests
TIBRS Group A Offenses	Reported	Cleared	Adult	Juvenile
Crimes Against Persons				
Murder	0	0	0	(
Negligent Manslaughter	0	0	0	(
Kidnaping/Abduction	0	0	0	
Forcible Rape	0	0	0	
Forcible Sodomy		0	0	
Sexual Assault W/Object		0	0	
Forcible Fondling		0	0	
Incest		0	0	
Statutory Rape		0	0	
Aggravated Assault		1	0	
Simple Assault	'	1	0	
Intimidation		0	0	
		0	0	
Stalking Crimes Against Property	U	U	U	
		0	0	
Arson	0	0	0	
Bribery	0	0	0	
Burglary	0	0	0	
Counterfeiting/Forgery	0	0	0	
Destruction/Damage/Vandalism	2	0	0	
Embezzlement	0	0	0	
Extortion/Blackmail	0	0	0	
Fraud - False Pretenses	0	0	0	
Fraud - Credit Card/ATM	0	0	0	
Fraud - Impersonation	0	0	0	
Fraud - Welfare	0	0	0	
Fraud - Wire	0	0	0	
Motor Vehicle Theft	0	0	0	
Robbery	0	0	0	
Stolen Property Offenses	2	2	1	
Theft - Pocket-picking	0	0	0	
Theft - Purse Snatching	0	0	0	
Theft - Shoplifting	0	0	0	
Theft From Building	0	0	0	
Theft From Coin Machine	0	0	0	
Theft From Motor Vehicle	4	0	0	
Theft of Motor Vehicle Parts	0	0	0	
Theft - All Other Larceny	0	0	0	
Crimes Against Society				
Drug/Narcotic Violations	1	1	2	
Drug/Narcotic Equipment Violations	2	2	1	
Gambling - Betting/Wagering	0	0	0	
Gambling - Operating/Promoting	0	0	0	
Gambling - Equipment Violations	0	0	0	
Gambling - Sports Tampering	0	0	0	
Pornography/Obscene Material		0	0	
Prostitution		0	0	
Prostitution Assisting/Promoting		0	0	
Weapon Law Violations		1	1	
Total Group A Offenses	14	8		



Henry Horton State Park - 2008

2007 Population Estimate	N/A
Offense Overview	
Offense Total	11
Number Cleared	6
Percent Cleared	54.55 %
Group A Crimes per 100,000 population	N/A
Arrest Overview	
Total Arrests	11
Adult Arrests	11
Juvenile Arrests	0
Unknown Age	0
Arrests per 100,000 population	N/A
Average number offenses/incident	1.22

Domestic Violence Victims		
Offense	Reported	Cleared
Murder	0	0
Aggravated Assault	0	0
Simple Assault	0	0
Intimidation	0	0
Stalking	0	0
Forcible Rape	0	0
Forcible Sodomy	0	0
Sexual Assault W/Object	0	0
Forcible Fondling	0	0
Incest	0	0
Statutory Rape	0	0
Kidnaping/Abduction	0	0
Total	0	0

TIBRS Group B Arrests		
Offense	Adult	Juvenile
Bad Checks	0	0
Curfew/Vagrancy	0	0
Disorderly Conduct	0	0
DUI	1	0
Drunkenness	1	0
Family-Non Violent	0	0
Liquor Law Violations	0	0
Peeping Tom	0	0
Runaway	0	0
Trespass	0	0
All Other Offenses	3	0
Total Group B	5	0

	Offer	nses	Arre	ests
TIBRS Group A Offenses	Reported	Cleared	Adult	Juvenile
Crimes Against Persons				
Murder	0	0	0	0
Negligent Manslaughter	0	0	0	0
Kidnaping/Abduction	0	0	0	0
Forcible Rape	0	0	0	0
Forcible Sodomy	0	0	0	0
Sexual Assault W/Object	0	0	0	0
Forcible Fondling	o	0	0	0
Incest	0	0	0	0
Statutory Rape	o	0	0	0
Aggravated Assault	0	0	0	0
Simple Assault	0	0	0	0
Intimidation	0	0	0	0
Stalking	0	0	0	0
Crimes Against Property				
Arson	0	0	0	0
Bribery	0	0	0	0
Burglary	0	0	0	0
Counterfeiting/Forgery		0	0	0
Destruction/Damage/Vandalism		1	2	0
Embezzlement	0	0	0	0
Extortion/Blackmail	0	0	0	0
Fraud - False Pretenses		0	0	0
Fraud - Credit Card/ATM		0	0	0
Fraud - Impersonation		0	0	0
Fraud - Welfare		0	0	0
Fraud - Wire		0	0	0
Motor Vehicle Theft		0	0	0
Robbery		0	0	0
Stolen Property Offenses		0	0	0
Theft - Pocket-picking		0	0	0
Theft - Purse Snatching		0	0	0
Theft - Shoplifting		0	0	0
Theft From Building		0	0	0
Theft From Coin Machine		0	0	0
Theft From Motor Vehicle		0	0	0
Theft of Motor Vehicle Parts		0	0	0
Theft - All Other Larceny	3	0	0	0
Crimes Against Society	Ü	O	Ü	Ü
Drug/Narcotic Violations	5	4	4	0
ľ	2	1		_
Drug/Narcotic Equipment Violations Gambling - Betting/Wagering	0	0	0	0
		0		
Gambling - Operating/Promoting Gambling - Equipment Violations	0	0	0	0
	0	0	0	
Gambling - Sports Tampering				0
Pornography/Obscene Material Prostitution	0	0	0	0
	0	0	0	0
Prostitution Assisting/Promoting	0 0	0	0	0
Weapon Law Violations	11	6		0
Total Group A Offenses	11	6	6	۰ ا



Hiwassee and Ocoee State Scenic Rivers - 2008

2007 Population Estimate	N/A
Offense Overview	
Offense Total	4
Number Cleared	3
Percent Cleared	75.00 %
Group A Crimes per 100,000 population	N/A
Arrest Overview	
Total Arrests	6
Adult Arrests	6
Juvenile Arrests	0
Unknown Age	0
Arrests per 100,000 population	N/A
Average number offenses/incident	1.33

Domestic Violence Victims		
Offense	Reported	Cleared
Murder	0	0
Aggravated Assault	0	0
Simple Assault	0	0
Intimidation	0	0
Stalking	0	0
Forcible Rape	0	0
Forcible Sodomy	0	0
Sexual Assault W/Object	0	0
Forcible Fondling	0	0
Incest	0	0
Statutory Rape	0	0
Kidnaping/Abduction	0	0
Total	0	0

TIBRS Group B Arrests		
Offense	Adult	Juvenile
Bad Checks	0	0
Curfew/Vagrancy	0	0
Disorderly Conduct	0	0
DUI	1	0
Drunkenness	0	0
Family-Non Violent	0	0
Liquor Law Violations	3	0
Peeping Tom	0	0
Runaway	0	0
Trespass	0	0
All Other Offenses	0	0
Total Group B	4	0

	Offenses		Arrests	
TIBRS Group A Offenses	Reported	Cleared	Adult	Juvenile
Crimes Against Persons				
Murder	0	0	0	0
Negligent Manslaughter	0	0	0	0
Kidnaping/Abduction	0	0	0	0
Forcible Rape	0	0	0	0
Forcible Sodomy	0	0	0	0
Sexual Assault W/Object	0	0	0	0
Forcible Fondling	0	0	0	0
Incest	0	0	0	0
Statutory Rape	0	0	0	0
Aggravated Assault	0	0	0	0
Simple Assault	0	0	0	0
Intimidation		0	0	0
Stalking		0	0	0
Crimes Against Property		O	Ü	O O
Arson	0	0	0	0
		0	0	0
Bribery		_		
Burglary	0	0	0	0
Counterfeiting/Forgery	0	0	0	0
Destruction/Damage/Vandalism	1	0	0	0
Embezzlement	0	0	0	0
Extortion/Blackmail	0	0	0	0
Fraud - False Pretenses	0	0	0	0
Fraud - Credit Card/ATM	0	0	0	0
Fraud - Impersonation	0	0	0	0
Fraud - Welfare	0	0	0	0
Fraud - Wire	0	0	0	0
Motor Vehicle Theft	0	0	0	0
Robbery	0	0	0	0
Stolen Property Offenses	0	0	0	0
Theft - Pocket-picking	0	0	0	0
Theft - Purse Snatching	0	0	0	0
Theft - Shoplifting	0	0	0	0
Theft From Building	0	0	0	0
Theft From Coin Machine	0	0	0	0
Theft From Motor Vehicle	0	0	0	0
Theft of Motor Vehicle Parts	0	0	0	0
Theft - All Other Larceny	0	0	0	0
Crimes Against Society				
Drug/Narcotic Violations	2	2	2	0
Drug/Narcotic Equipment Violations	1	1	0	0
Gambling - Betting/Wagering	0	0	0	0
Gambling - Operating/Promoting	0	0	0	0
Gambling - Equipment Violations	0	0	0	0
Gambling - Sports Tampering	0	0	0	0
Pornography/Obscene Material	0	0	0	0
Prostitution	0	0	0	0
Prostitution Assisting/Promoting	0	0	0	0
Weapon Law Violations	0	0	0	0
Total Group A Offenses	4	3	2	0



Indian Mountain State Park - 2008

2007 Population Estimate	N/A
Offense Overview	
Offense Total	0
Number Cleared	0
Percent Cleared	0.00 %
Group A Crimes per 100,000 population	N/A
Arrest Overview	
Total Arrests	0
Adult Arrests	0
Juvenile Arrests	0
Unknown Age	0
Arrests per 100,000 population	N/A
Average number offenses/incident	0.00

Domestic Violence Victims		
Offense	Reported	Cleared
Murder	0	0
Aggravated Assault	0	0
Simple Assault	0	0
Intimidation	0	0
Stalking	0	0
Forcible Rape	0	0
Forcible Sodomy	0	0
Sexual Assault W/Object	0	0
Forcible Fondling	0	0
Incest	0	0
Statutory Rape	0	0
Kidnaping/Abduction	0	0
Total	0	0

TIBRS Group B Arrests		
Offense	Adult	Juvenile
Bad Checks	0	0
Curfew/Vagrancy	0	0
Disorderly Conduct	0	0
DUI	0	0
Drunkenness	0	0
Family-Non Violent	0	0
Liquor Law Violations	0	0
Peeping Tom	0	0
Runaway	0	0
Trespass	0	0
All Other Offenses	0	0
Total Group B	0	0

	Offenses		Arrests	
TIBRS Group A Offenses	Reported	Cleared	Adult	Juvenile
Crimes Against Persons				
Murder	0	0	0	0
Negligent Manslaughter	0	0	0	0
Kidnaping/Abduction	0	0	0	C
Forcible Rape	0	0	0	C
Forcible Sodomy	0	0	0	o
Sexual Assault W/Object	0	0	0	C
Forcible Fondling	0	0	0	c
Incest	0	0	0	c
Statutory Rape	0	0	0	c
Aggravated Assault	0	0	0	c
Simple Assault	0	0	0	c
Intimidation	0	0	0	c
Stalking	0	0	0	o
Crimes Against Property				
Arson	0	0	0	C
Bribery	0	0	0	0
Burglary	0	0	0	l c
Counterfeiting/Forgery	0	0	0	0
Destruction/Damage/Vandalism	0	0	0	
Embezzlement	0	0	0	
Extortion/Blackmail	0	0	0	0
Fraud - False Pretenses	0	0	0	0
Fraud - Credit Card/ATM	0	0	0	0
Fraud - Impersonation	0	0	0	0
Fraud - Welfare	0	0	0	o
Fraud - Wire	0	0	0	o c
Motor Vehicle Theft	0	0	0	0
Robbery	0	0	0	0
Stolen Property Offenses	0	0	0	0
Theft - Pocket-picking	0	0	0	C
Theft - Purse Snatching	0	0	0	0
Theft - Shoplifting	0	0	0	
Theft From Building	0	0	0	C
Theft From Coin Machine	0	0	0	0
Theft From Motor Vehicle	0	0	0	
Theft of Motor Vehicle Parts	0	0	0	
Theft - All Other Larceny	0	0	0	
Crimes Against Society				
Drug/Narcotic Violations	0	0	0	C
Drug/Narcotic Equipment Violations	0	0	0	
Gambling - Betting/Wagering	0	0	0	
Gambling - Operating/Promoting	0	0	0	
Gambling - Equipment Violations	0	0	0	
Gambling - Sports Tampering	0	0	0	
Pornography/Obscene Material	0	0	0	
Prostitution	0	0	0	
Prostitution Assisting/Promoting	0	0	0	
Weapon Law Violations	0	0	0	
Total Group A Offenses	0	0	0	0



Johnsonville State Park - 2008

2007 Population Estimate	N/A
Offense Overview	
Offense Total	0
Number Cleared	0
Percent Cleared	0.00 %
Group A Crimes per 100,000 population	N/A
Arrest Overview	
Total Arrests	0
Adult Arrests	0
Juvenile Arrests	0
Unknown Age	0
Arrests per 100,000 population	N/A
Average number offenses/incident	0.00

Domestic Violence Victims		
Offense	Reported	Cleared
Murder	0	0
Aggravated Assault	0	0
Simple Assault	0	0
Intimidation	0	0
Stalking	0	0
Forcible Rape	0	0
Forcible Sodomy	0	0
Sexual Assault W/Object	0	0
Forcible Fondling	0	0
Incest	0	0
Statutory Rape	0	0
Kidnaping/Abduction	0	0
Total	0	0

TIBRS Group B Arrests		
Offense	Adult	Juvenile
Bad Checks	0	0
Curfew/Vagrancy	0	0
Disorderly Conduct	0	0
DUI	0	0
Drunkenness	0	0
Family-Non Violent	0	0
Liquor Law Violations	0	0
Peeping Tom	0	0
Runaway	0	0
Trespass	0	0
All Other Offenses	0	0
Total Group B	0	0

	Offer	nses	Arre	ests
TIBRS Group A Offenses	Reported	Cleared	Adult	Juvenile
Crimes Against Persons				
Murder	0	0	0	0
Negligent Manslaughter	0	0	0	0
Kidnaping/Abduction	0	0	0	0
Forcible Rape	0	0	0	0
Forcible Sodomy	0	0	0	0
Sexual Assault W/Object	0	0	0	0
Forcible Fondling	0	0	0	0
Incest	0	0	0	0
Statutory Rape	0	0	0	0
Aggravated Assault	0	0	0	0
Simple Assault	0	0	0	0
Intimidation	0	0	0	0
Stalking		0	0	0
Crimes Against Property		Ü	J	, and the second
Arson	0	0	0	0
Bribery	0	0	0	0
Burglary		0	0	0
Counterfeiting/Forgery	0	0	0	0
Destruction/Damage/Vandalism	0	0	0	0
Embezzlement	0	0	0	0
Extortion/Blackmail	0	0	0	0
Fraud - False Pretenses		_	_	_
Fraud - Faise Pretenses Fraud - Credit Card/ATM	0	0	0	0
	0	_	0	0
Fraud - Impersonation Fraud - Welfare	0	0	0	0
Fraud - Wire	0		0	0
	0	0	0	0
Motor Vehicle Theft	0	0	0	0
Robbery	0	0	0	0
Stolen Property Offenses	0	0	0	0
Theft - Pocket-picking	0	0	0	0
Theft - Purse Snatching	0	0	0	0
Theft - Shoplifting	0	0	0	0
Theft From Building	0	0	0	0
Theft From Coin Machine	0	0	0	0
Theft From Motor Vehicle	0	0	0	0
Theft of Motor Vehicle Parts	0	0	0	0
Theft - All Other Larceny	0	0	0	0
Crimes Against Society				
Drug/Narcotic Violations	0	0	0	0
Drug/Narcotic Equipment Violations	0	0	0	0
Gambling - Betting/Wagering	0	0	0	0
Gambling - Operating/Promoting	0	0	0	0
Gambling - Equipment Violations	0	0	0	0
Gambling - Sports Tampering	0	0	0	0
Pornography/Obscene Material	0	0	0	0
Prostitution	0	0	0	0
Prostitution Assisting/Promoting	0	0	0	0
Weapon Law Violations	0	0	0	0
Total Group A Offenses	0	0	0	0



Long Hunter State Park - 2008

2007 Population Estimate	N/A
Offense Overview	
Offense Total	0
Number Cleared	0
Percent Cleared	0.00 %
Group A Crimes per 100,000 population	N/A
Arrest Overview	
Total Arrests	0
Adult Arrests	0
Juvenile Arrests	0
Unknown Age	0
Arrests per 100,000 population	N/A
Average number offenses/incident	0.00

Domestic Violence Victims		
Offense	Reported	Cleared
Murder	0	0
Aggravated Assault	0	0
Simple Assault	0	0
Intimidation	0	0
Stalking	0	0
Forcible Rape	0	0
Forcible Sodomy	0	0
Sexual Assault W/Object	0	0
Forcible Fondling	0	0
Incest	0	0
Statutory Rape	0	0
Kidnaping/Abduction	0	0
Total	0	0

TIBRS Group B Arrests		
Offense	Adult	Juvenile
Bad Checks	0	0
Curfew/Vagrancy	0	0
Disorderly Conduct	0	0
DUI	0	0
Drunkenness	0	0
Family-Non Violent	0	0
Liquor Law Violations	0	0
Peeping Tom	0	0
Runaway	0	0
Trespass	0	0
All Other Offenses	0	0
Total Group B	0	0

	Offenses		Offenses		Arrests	
TIBRS Group A Offenses	Reported	Cleared	Adult	Juvenile		
Crimes Against Persons						
Murder	0	0	0	(
Negligent Manslaughter	0	0	0	(
Kidnaping/Abduction	0	0	0	(
Forcible Rape	0	0	0	(
Forcible Sodomy	0	0	0	(
Sexual Assault W/Object	0	0	0			
Forcible Fondling	0	0	0			
Incest	0	0	0			
Statutory Rape	0	0	0			
Aggravated Assault	0	0	0			
Simple Assault	0	0	0			
Intimidation	0	0	0			
Stalking	0	0	0			
Crimes Against Property						
Arson	0	0	0			
Bribery	0	0	0			
Burglary	0	0	0			
Counterfeiting/Forgery	0	0	0			
Destruction/Damage/Vandalism	0	0	0			
Embezzlement	0	0	0			
Extortion/Blackmail	0	0	0			
Fraud - False Pretenses	0	0	0			
Fraud - Credit Card/ATM	0	0	0			
Fraud - Impersonation	0	0	0			
Fraud - Welfare	0	0	0			
Fraud - Wellale	0	0	0			
Motor Vehicle Theft	0	0	0			
Robbery	0	0	0			
Stolen Property Offenses	0	0	0			
Theft - Pocket-picking	0	0	0			
Theft - Purse Snatching	0	0	0			
Theft - Shoplifting	0	0	0			
Theft From Building	0	0	0			
Theft From Coin Machine		0	0			
Theft From Motor Vehicle	0	0	0			
Theft of Motor Vehicle Parts	0	0	0			
Theft - All Other Larceny	0	0	0			
·	U	U	U			
Crimes Against Society	0	0	0			
Drug/Narcotic Violations	0	0	0			
Drug/Narcotic Equipment Violations	0	0	0			
Gambling - Betting/Wagering	0	0	0			
Gambling - Operating/Promoting	0	0	0			
Gambling - Equipment Violations	0	0	0			
Gambling - Sports Tampering	0	0	0			
Pornography/Obscene Material	0	0	0			
Prostitution	0	0	0			
Prostitution Assisting/Promoting Weapon Law Violations	0	0	0			
	0	0	0			



Meeman- Shelby Forest State Park - 2008

2007 Population Estimate	N/A
Offense Overview	
Offense Total	4
Number Cleared	1
Percent Cleared	25.00 %
Group A Crimes per 100,000 population	N/A
Arrest Overview	
Total Arrests	2
Adult Arrests	2
Juvenile Arrests	0
Unknown Age	0
Arrests per 100,000 population	N/A
Average number offenses/incident	1.00

Domestic Violence Victims		
Offense	Reported	Cleared
Murder	0	0
Aggravated Assault	0	0
Simple Assault	0	0
Intimidation	0	0
Stalking	0	0
Forcible Rape	0	0
Forcible Sodomy	0	0
Sexual Assault W/Object	0	0
Forcible Fondling	0	0
Incest	0	0
Statutory Rape	0	0
Kidnaping/Abduction	0	0
Total	0	0

TIBRS Group B Arrests		
Offense	Adult	Juvenile
Bad Checks	0	0
Curfew/Vagrancy	0	0
Disorderly Conduct	0	0
DUI	0	0
Drunkenness	0	0
Family-Non Violent	0	0
Liquor Law Violations	1	0
Peeping Tom	0	0
Runaway	0	0
Trespass	0	0
All Other Offenses	0	0
Total Group B	1	0

	Offenses		Arrests	
TIBRS Group A Offenses	Reported	Cleared	Adult	Juvenile
Crimes Against Persons				
Murder	0	0	0	0
Negligent Manslaughter	0	0	0	0
Kidnaping/Abduction	0	0	0	0
Forcible Rape	0	0	0	0
Forcible Sodomy	0	0	0	0
Sexual Assault W/Object	0	0	0	0
Forcible Fondling	0	0	0	0
Incest	0	0	0	0
Statutory Rape	0	0	0	0
Aggravated Assault	0	0	0	0
Simple Assault	0	0	0	0
Intimidation	0	0	0	0
Stalking		0	0	0
Crimes Against Property		G	Ü	Ü
Arson	0	0	0	0
Bribery	0	0	0	0
Burglary		0	0	0
	0	0	0	0
Counterfeiting/Forgery Destruction/Damage/Vandalism	2	0	0	0
Destruction/Damage/Vandalism Embezzlement		0		
Extortion/Blackmail	0	_	0	0
	0	0	0	0
Fraud - False Pretenses	0	0	0	0
Fraud - Credit Card/ATM	0	0	0	0
Fraud - Impersonation	0	0	0	0
Fraud - Welfare	0	0	0	0
Fraud - Wire	0	0	0	0
Motor Vehicle Theft	0	0	0	0
Robbery	0	0	0	0
Stolen Property Offenses	0	0	0	0
Theft - Pocket-picking	0	0	0	0
Theft - Purse Snatching	0	0	0	0
Theft - Shoplifting	0	0	0	0
Theft From Building	0	0	0	0
Theft From Coin Machine	0	0	0	0
Theft From Motor Vehicle	1	0	0	0
Theft of Motor Vehicle Parts	0	0	0	0
Theft - All Other Larceny	0	0	0	0
Crimes Against Society				
Drug/Narcotic Violations	1	1	1	0
Drug/Narcotic Equipment Violations	0	0	0	0
Gambling - Betting/Wagering	0	0	0	0
Gambling - Operating/Promoting	0	0	0	0
Gambling - Equipment Violations	0	0	0	0
Gambling - Sports Tampering	0	0	0	0
Pornography/Obscene Material	0	0	0	0
Prostitution	0	0	0	0
Prostitution Assisting/Promoting	0	0	0	0
Weapon Law Violations	0	0	0	0
Total Group A Offenses	4	1	1	0



Montgomery Bell State Park - 2008

2007 Population Estimate	N/A
Offense Overview	
Offense Total	2
Number Cleared	0
Percent Cleared	0.00 %
Group A Crimes per 100,000 population	N/A
Arrest Overview	
Total Arrests	0
Adult Arrests	0
Juvenile Arrests	0
Unknown Age	0
Arrests per 100,000 population	N/A
Average number offenses/incident	1.00

Domestic Violence Victims		
Offense	Reported	Cleared
Murder	0	0
Aggravated Assault	0	0
Simple Assault	0	0
Intimidation	0	0
Stalking	0	0
Forcible Rape	0	0
Forcible Sodomy	0	0
Sexual Assault W/Object	0	0
Forcible Fondling	0	0
Incest	0	0
Statutory Rape	0	0
Kidnaping/Abduction	0	0
Total	0	0

TIBRS Group B Arrests		
Offense	Adult	Juvenile
Bad Checks	0	0
Curfew/Vagrancy	0	0
Disorderly Conduct	0	0
DUI	0	0
Drunkenness	0	0
Family-Non Violent	0	0
Liquor Law Violations	0	0
Peeping Tom	0	0
Runaway	0	0
Trespass	0	0
All Other Offenses	0	0
Total Group B	0	0

	Offenses		Arrests	
TIBRS Group A Offenses	Reported	Cleared	Adult	Juvenile
Crimes Against Persons				
Murder	0	0	0	0
Negligent Manslaughter	0	0	0	0
Kidnaping/Abduction	0	0	0	0
Forcible Rape	0	0	0	0
Forcible Sodomy	0	0	0	O
Sexual Assault W/Object	0	0	0	O
Forcible Fondling	0	0	0	O
Incest	0	0	0	C
Statutory Rape	0	0	0	c
Aggravated Assault	0	0	0	O
Simple Assault	0	0	0	C
Intimidation	0	0	0	C
Stalking	0	0	0	O
Crimes Against Property				
Arson	0	0	0	0
Bribery	0	0	0	C
Burglary	0	0	0	C
Counterfeiting/Forgery	0	0	0	c
Destruction/Damage/Vandalism	0	0	0	c
Embezzlement C	0	0	0	c
Extortion/Blackmail	0	0	0	c
Fraud - False Pretenses	0	0	0	o
Fraud - Credit Card/ATM	0	0	0	C
Fraud - Impersonation	0	0	0	o
Fraud - Welfare	0	0	0	C
Fraud - Wire	0	0	0	C
Motor Vehicle Theft	0	0	0	C
Robbery	0	0	0	
Stolen Property Offenses	0	0	0	
Theft - Pocket-picking		0	0	0
Theft - Purse Snatching		0	0	0
Theft - Shoplifting		0	0	0
Theft From Building		0	0	
Theft From Coin Machine		0	0	0
Theft From Motor Vehicle	'1	0	0	
Theft of Motor Vehicle Parts	0	0	0	0
Theft - All Other Larceny		0	0	0
Crimes Against Society	o de la companya de	G	Ü	
Drug/Narcotic Violations	0	0	0	C
Drug/Narcotic Equipment Violations		0	0	
Gambling - Betting/Wagering		0	0	
Gambling - Operating/Promoting		0	0	
Gambling - Equipment Violations		0	0	
Gambling - Equipment Violations Gambling - Sports Tampering		0	0	
Pornography/Obscene Material		0	0	
Prostitution	0	0	0	(
Prostitution Assisting/Promoting		0	0	
Weapon Law Violations	0	0	0	
•	2			0
Total Group A Offenses	2	0	0	· ·



Mousetail Landing State Park - 2008

2007 Population Estimate	N/A
Offense Overview	
Offense Total	5
Number Cleared	1
Percent Cleared	20.00 %
Group A Crimes per 100,000 population	N/A
Arrest Overview	
Total Arrests	3
Adult Arrests	3
Juvenile Arrests	0
Unknown Age	0
Arrests per 100,000 population	N/A
Average number offenses/incident	1.00

Domestic Violence Victims		
Offense	Reported	Cleared
Murder	0	C
Aggravated Assault	0	C
Simple Assault	0	C
Intimidation	0	C
Stalking	0	O
Forcible Rape	0	C
Forcible Sodomy	0	O
Sexual Assault W/Object	0	C
Forcible Fondling	0	C
Incest	0	C
Statutory Rape	0	o c
Kidnaping/Abduction	0	C
Total	0	0

TIBRS Group B Arrests		
Offense	Adult	Juvenile
Bad Checks	0	0
Curfew/Vagrancy	0	0
Disorderly Conduct	0	0
DUI	0	0
Drunkenness	0	0
Family-Non Violent	0	0
Liquor Law Violations	1	0
Peeping Tom	0	0
Runaway	0	0
Trespass	0	0
All Other Offenses	0	0
Total Group B	1	0

	Offenses		Arrests	
TIBRS Group A Offenses	Reported	Cleared	Adult	Juvenile
Crimes Against Persons				
Murder	0	0	0	0
Negligent Manslaughter	0	0	0	0
Kidnaping/Abduction	0	0	0	C
Forcible Rape	0	0	0	C
Forcible Sodomy	0	0	0	o
Sexual Assault W/Object	0	0	0	C
Forcible Fondling	0	0	0	o
Incest	0	0	0	c
Statutory Rape	0	0	0	c
Aggravated Assault	0	0	0	c
Simple Assault	1	0	0	C
Intimidation	0	0	0	C
Stalking	0	0	0	C
Crimes Against Property				
Arson	0	0	0	C
Bribery	0	0	0	0
Burglary	2	0	0	0
Counterfeiting/Forgery		0	0	
Destruction/Damage/Vandalism		0	0	
Embezzlement		0	0	
Extortion/Blackmail		0	0	
Fraud - False Pretenses		0	0	
Fraud - Credit Card/ATM		0	0	
Fraud - Impersonation		0	0	
Fraud - Welfare		0	0	
Fraud - Wire		0	0	
Motor Vehicle Theft		0	0	
Robbery		0	0	
Stolen Property Offenses		0	0	
Theft - Pocket-picking		0	0	
Theft - Purse Snatching		0	0	
Theft - Shoplifting		0	0	
Theft From Building		0	0	
Theft From Coin Machine		0	0	
Theft From Motor Vehicle		0	0	
Theft of Motor Vehicle Parts		0	0	
Theft - All Other Larceny		0	0	
Crimes Against Society	U	U	U	C
Drug/Narcotic Violations	2	1	2	C
ľ	1			
Drug/Narcotic Equipment Violations	0	0	0	
Gambling - Betting/Wagering	0	0	0	
Gambling - Operating/Promoting	0	0	0	0
Gambling - Equipment Violations	0	0	0	0
Gambling - Sports Tampering	0	0	0	
Pornography/Obscene Material	0	0	0	
Prostitution	0	0	0	
Prostitution Assisting/Promoting	0	0	0	
Weapon Law Violations	0	0	0	C
Total Group A Offenses	5	1	2	C



Natchez Trace State Park - 2008

2007 Population Estimate	N/A
Offense Overview	
Offense Total	1
Number Cleared	0
Percent Cleared	0.00 %
Group A Crimes per 100,000 population	N/A
Arrest Overview	
Total Arrests	1
Adult Arrests	1
Juvenile Arrests	0
Unknown Age	0
Arrests per 100,000 population	N/A
Average number offenses/incident	1.00

Domestic Violence Victims		
Offense	Reported	Cleared
Murder	0	0
Aggravated Assault	0	0
Simple Assault	0	0
Intimidation	0	0
Stalking	0	0
Forcible Rape	0	0
Forcible Sodomy	0	0
Sexual Assault W/Object	0	0
Forcible Fondling	0	0
Incest	0	0
Statutory Rape	0	0
Kidnaping/Abduction	0	0
Total	0	0

TIBRS Group B Arrests		
Offense	Adult	Juvenile
Bad Checks	0	0
Curfew/Vagrancy	0	0
Disorderly Conduct	0	0
DUI	1	0
Drunkenness	0	0
Family-Non Violent	0	0
Liquor Law Violations	0	0
Peeping Tom	0	0
Runaway	0	0
Trespass	0	0
All Other Offenses	0	0
Total Group B	1	0

	Offenses		Arrests	
TIBRS Group A Offenses	Reported	Cleared	Adult	Juvenile
Crimes Against Persons				
Murder	0	0	0	0
Negligent Manslaughter	0	0	0	0
Kidnaping/Abduction	0	0	0	0
Forcible Rape	0	0	0	0
Forcible Sodomy	0	0	0	0
Sexual Assault W/Object	0	0	0	0
Forcible Fondling	0	0	0	0
Incest	0	0	0	0
Statutory Rape	0	0	0	0
Aggravated Assault	0	0	0	0
Simple Assault	0	0	0	0
Intimidation	0	0	0	0
Stalking	0	0	0	0
Crimes Against Property				
Arson	0	0	0	0
Bribery	0	0	0	0
Burglary	0	0	0	0
Counterfeiting/Forgery	0	0	0	0
Destruction/Damage/Vandalism	0	0	0	0
Embezzlement	0	0	0	0
Extortion/Blackmail	0	0	0	0
Fraud - False Pretenses	0	0	0	0
Fraud - Credit Card/ATM	0	0	0	0
Fraud - Impersonation	0	0	0	0
Fraud - Welfare	0	0	0	0
Fraud - Wire	0	0	0	0
Motor Vehicle Theft	0	0	0	0
Robbery	0	0	0	0
Stolen Property Offenses	0	0	0	0
Theft - Pocket-picking	0	0	0	0
Theft - Purse Snatching	0	0	0	0
Theft - Shoplifting	0	0	0	0
Theft From Building	1	0	0	0
Theft From Coin Machine	0	0	0	0
Theft From Motor Vehicle		0	0	0
Theft of Motor Vehicle Parts	0	0	0	0
Theft - All Other Larceny	0	0	0	0
Crimes Against Society				
Drug/Narcotic Violations	0	0	0	0
Drug/Narcotic Equipment Violations		0	0	0
Gambling - Betting/Wagering	0	0	0	0
Gambling - Operating/Promoting	0	0	0	0
Gambling - Equipment Violations	0	0	0	0
Gambling - Sports Tampering		0	0	0
Pornography/Obscene Material	0	0	0	0
Prostitution	0	0	0	0
Prostitution Assisting/Promoting	0	0	0	
Weapon Law Violations	0	0	0	0
Total Group A Offenses	1	0	0	0
Total Group A Offenses	1	U	U	۱ ۷



Nathan Bedford Forrest State Park - 2008

2007 Population Estimate	N/A
Offense Overview	
Offense Total	1
Number Cleared	0
Percent Cleared	0.00 %
Group A Crimes per 100,000 population	N/A
Arrest Overview	
Total Arrests	0
Adult Arrests	0
Juvenile Arrests	0
Unknown Age	0
Arrests per 100,000 population	N/A
Average number offenses/incident	1.00

Domestic Violence Victims		
Offense	Reported	Cleared
Murder	0	0
Aggravated Assault	0	0
Simple Assault	0	0
Intimidation	0	0
Stalking	0	0
Forcible Rape	0	0
Forcible Sodomy	0	0
Sexual Assault W/Object	0	0
Forcible Fondling	0	0
Incest	0	0
Statutory Rape	0	0
Kidnaping/Abduction	0	0
Total	0	0

TIBRS Group B Arrests		
Offense	Adult	Juvenile
Bad Checks	0	0
Curfew/Vagrancy	0	0
Disorderly Conduct	0	0
DUI	0	0
Drunkenness	0	0
Family-Non Violent	0	0
Liquor Law Violations	0	0
Peeping Tom	0	0
Runaway	0	0
Trespass	0	0
All Other Offenses	0	0
Total Group B	0	0

	Offenses		Arrests	
TIBRS Group A Offenses	Reported	Cleared	Adult	Juvenile
Crimes Against Persons				
Murder	0	0	0	0
Negligent Manslaughter	0	0	0	0
Kidnaping/Abduction	0	0	0	0
Forcible Rape	0	0	0	0
Forcible Sodomy	0	0	0	0
Sexual Assault W/Object	0	0	0	0
Forcible Fondling	0	0	0	0
Incest	0	0	0	0
Statutory Rape	0	0	0	0
Aggravated Assault	0	0	0	0
Simple Assault	0	0	0	0
Intimidation	0	0	0	0
Stalking	0	0	0	0
Crimes Against Property				
Arson	0	0	0	0
Bribery	0	0	0	0
Burglary	0	0	0	0
Counterfeiting/Forgery	0	0	0	0
Destruction/Damage/Vandalism	0	0	0	0
Embezzlement	0	0	0	0
Extortion/Blackmail	0	0	0	0
Fraud - False Pretenses	0	0	0	0
Fraud - Credit Card/ATM	0	0	0	0
Fraud - Impersonation	0	0	0	0
Fraud - Welfare	0	0	0	0
Fraud - Wire	0	0	0	0
Motor Vehicle Theft	0	0	0	0
Robbery	0	0	0	0
Stolen Property Offenses	o	0	0	0
Theft - Pocket-picking	0	0	0	0
Theft - Purse Snatching	0	0	0	0
Theft - Shoplifting	0	0	0	0
Theft From Building	0	0	0	0
Theft From Coin Machine	0	0	0	0
Theft From Motor Vehicle	1	0	0	0
Theft of Motor Vehicle Parts	O	0	0	0
Theft - All Other Larceny	0	0	0	0
Crimes Against Society				
Drug/Narcotic Violations	0	0	0	0
Drug/Narcotic Equipment Violations	0	0	0	0
Gambling - Betting/Wagering	0	0	0	0
Gambling - Operating/Promoting	0	0	0	0
Gambling - Equipment Violations	0	0	0	0
Gambling - Sports Tampering	0	0	0	0
Pornography/Obscene Material		0	0	0
Prostitution		0	0	0
Prostitution Assisting/Promoting		0	0	0
Weapon Law Violations		0	0	0
Total Group A Offenses	1	0	0	0



Norris Dam State Park - 2008

2007 Population Estimate	N/A
Offense Overview	
Offense Total	6
Number Cleared	1
Percent Cleared	16.67 %
Group A Crimes per 100,000 population	N/A
Arrest Overview	
Total Arrests	1
Adult Arrests	0
Juvenile Arrests	1
Unknown Age	0
Arrests per 100,000 population	N/A
Average number offenses/incident	1.20

Domestic Violence Victims		
Offense	Reported	Cleared
Murder	0	0
Aggravated Assault	0	0
Simple Assault	0	0
Intimidation	0	0
Stalking	0	0
Forcible Rape	0	0
Forcible Sodomy	0	0
Sexual Assault W/Object	0	0
Forcible Fondling	0	0
Incest	0	0
Statutory Rape	0	0
Kidnaping/Abduction	0	0
Total	0	0

TIBRS Group B Arrests		
Offense	Adult	Juvenile
Bad Checks	0	0
Curfew/Vagrancy	0	0
Disorderly Conduct	0	0
DUI	0	0
Drunkenness	0	0
Family-Non Violent	0	0
Liquor Law Violations	0	0
Peeping Tom	0	0
Runaway	0	0
Trespass	0	0
All Other Offenses	0	0
Total Group B	0	0

	Offenses		Arrests	
TIBRS Group A Offenses	Reported	Cleared	Adult	Juvenile
Crimes Against Persons				
Murder	0	0	0	0
Negligent Manslaughter	0	0	0	0
Kidnaping/Abduction	0	0	0	0
Forcible Rape	0	0	0	0
Forcible Sodomy	0	0	0	0
Sexual Assault W/Object	0	0	0	0
Forcible Fondling	0	0	0	0
Incest	0	0	0	0
Statutory Rape	0	0	0	0
Aggravated Assault	1	1	0	1
Simple Assault	0	0	0	0
Intimidation		0	0	0
Stalking		0	0	0
Crimes Against Property		0	0	0
Arson	0	0	0	0
		_	0	0
Bribery	0	0	_	
Burglary	1	0	0	0
Counterfeiting/Forgery	0	0	0	0
Destruction/Damage/Vandalism	2	0	0	0
Embezzlement	0	0	0	0
Extortion/Blackmail	0	0	0	0
Fraud - False Pretenses	0	0	0	0
Fraud - Credit Card/ATM	0	0	0	0
Fraud - Impersonation	0	0	0	0
Fraud - Welfare	0	0	0	0
Fraud - Wire	0	0	0	0
Motor Vehicle Theft	0	0	0	0
Robbery	0	0	0	0
Stolen Property Offenses	0	0	0	0
Theft - Pocket-picking	0	0	0	0
Theft - Purse Snatching	0	0	0	0
Theft - Shoplifting	2	0	0	0
Theft From Building	0	0	0	0
Theft From Coin Machine	0	0	0	0
Theft From Motor Vehicle	0	0	0	0
Theft of Motor Vehicle Parts	0	0	0	0
Theft - All Other Larceny	0	0	0	0
Crimes Against Society				
Drug/Narcotic Violations	0	0	0	0
Drug/Narcotic Equipment Violations	0	0	0	0
Gambling - Betting/Wagering	0	0	0	0
Gambling - Operating/Promoting	0	0	0	0
Gambling - Equipment Violations	0	0	0	0
Gambling - Sports Tampering	0	0	0	0
Pornography/Obscene Material	0	0	0	0
Prostitution	0	0	0	0
Prostitution Assisting/Promoting	0	0	0	0
Weapon Law Violations	0	0	0	0
Total Group A Offenses	6	1	0	1



Old Stone Fort State Archeological Park - 2008

2007 Population Estimate	N/A
Offense Overview	
Offense Total	5
Number Cleared	0
Percent Cleared	0.00 %
Group A Crimes per 100,000 population	N/A
Arrest Overview	
Total Arrests	1
Adult Arrests	1
Juvenile Arrests	0
Unknown Age	0
Arrests per 100,000 population	N/A
Average number offenses/incident	1.00

Domestic Violence Victims		
Offense	Reported	Cleared
Murder	0	0
Aggravated Assault	0	0
Simple Assault	0	0
Intimidation	0	0
Stalking	0	0
Forcible Rape	0	0
Forcible Sodomy	0	0
Sexual Assault W/Object	0	0
Forcible Fondling	0	0
Incest	0	0
Statutory Rape	0	0
Kidnaping/Abduction	0	0
Total	0	0

TIBRS Group B Arrests		
Offense	Adult	Juvenile
Bad Checks	0	0
Curfew/Vagrancy	0	0
Disorderly Conduct	0	0
DUI	0	0
Drunkenness	1	0
Family-Non Violent	0	0
Liquor Law Violations	0	0
Peeping Tom	0	0
Runaway	0	0
Trespass	0	0
All Other Offenses	0	0
Total Group B	1	0

	Offenses		Arrests	
TIBRS Group A Offenses	Reported	Cleared	Adult	Juvenile
Crimes Against Persons				
Murder	0	0	0	0
Negligent Manslaughter	0	0	0	0
Kidnaping/Abduction	0	0	0	0
Forcible Rape	0	0	0	0
Forcible Sodomy	0	0	0	0
Sexual Assault W/Object	0	0	0	0
Forcible Fondling	0	0	0	0
Incest	0	0	0	0
Statutory Rape	0	0	0	0
Aggravated Assault	0	0	0	0
Simple Assault	0	0	0	0
Intimidation	0	0	0	0
Stalking	0	0	0	0
Crimes Against Property				
Arson	0	0	0	0
Bribery	0	0	0	0
Burglary	0	0	0	0
Counterfeiting/Forgery	0	0	0	0
Destruction/Damage/Vandalism	0	0	0	0
Embezzlement	0	0	0	0
Extortion/Blackmail	0	0	0	0
Fraud - False Pretenses	0	0	0	0
Fraud - Credit Card/ATM	0	0	0	0
Fraud - Impersonation	0	0	0	0
Fraud - Welfare	0	0	0	0
Fraud - Wire	0	0	0	0
Motor Vehicle Theft	0	0	0	0
Robbery	0	0	0	0
Stolen Property Offenses	0	0	0	0
Theft - Pocket-picking	0	0	0	0
Theft - Purse Snatching	0	0	0	0
Theft - Shoplifting	0	0	0	0
Theft From Building	0	0	0	0
Theft From Coin Machine	0	0	0	0
Theft From Motor Vehicle	5	0	0	0
Theft of Motor Vehicle Parts	0	0	0	0
Theft - All Other Larceny	0	0	0	0
Crimes Against Society				
Drug/Narcotic Violations	0	0	0	0
Drug/Narcotic Equipment Violations	0	0	0	0
Gambling - Betting/Wagering		0	0	0
Gambling - Operating/Promoting	0	0	0	0
Gambling - Equipment Violations	0	0	0	0
Gambling - Sports Tampering	0	0	0	0
Pornography/Obscene Material	0	0	0	0
Prostitution	0	0	0	0
Prostitution Assisting/Promoting	0	0	0	
Weapon Law Violations	0	0	0	0
Total Group A Offenses	5	0	0	0
Total Group A Offenses	3	U	U	۱ ۷



Panther Creek State Park - 2008

2007 Population Estimate	N/A
Offense Overview	
Offense Total	5
Number Cleared	0
Percent Cleared	0.00 %
Group A Crimes per 100,000 population	N/A
Arrest Overview	
Total Arrests	0
Adult Arrests	0
Juvenile Arrests	0
Unknown Age	0
Arrests per 100,000 population	N/A
Average number offenses/incident	1.00

Domestic Violence Victims		
Offense	Reported	Cleared
Murder	0	0
Aggravated Assault	0	0
Simple Assault	0	0
Intimidation	0	0
Stalking	0	0
Forcible Rape	0	0
Forcible Sodomy	0	0
Sexual Assault W/Object	0	0
Forcible Fondling	0	0
Incest	0	0
Statutory Rape	0	0
Kidnaping/Abduction	0	0
Total	0	0

TIBRS Group B Arrests		
Offense	Adult	Juvenile
Bad Checks	0	0
Curfew/Vagrancy	0	0
Disorderly Conduct	0	0
DUI	0	0
Drunkenness	0	0
Family-Non Violent	0	0
Liquor Law Violations	0	0
Peeping Tom	0	0
Runaway	0	0
Trespass	0	0
All Other Offenses	0	0
Total Group B	0	0

	Offenses		Arrests	
TIBRS Group A Offenses	Reported	Cleared	Adult	Juvenile
Crimes Against Persons				
Murder	0	0	0	(
Negligent Manslaughter	0	0	0	(
Kidnaping/Abduction	0	0	0	(
Forcible Rape	0	0	0	(
Forcible Sodomy	0	0	0	(
Sexual Assault W/Object	0	0	0	(
Forcible Fondling	1	0	0	
Incest	0	0	0	
Statutory Rape	0	0	0	
Aggravated Assault	0	0	0	
Simple Assault	0	0	0	
Intimidation	0	0	0	
Stalking	0	0	0	
Crimes Against Property				
Arson	0	0	0	
Bribery	0	0	0	
Burglary	0	0	0	
Counterfeiting/Forgery		0	0	
Destruction/Damage/Vandalism	3	0	0	
Embezzlement		0	0	
Embezziement Extortion/Blackmail	0 0	0	0	
			_	
Fraud - False Pretenses Fraud - Credit Card/ATM	0	0	0	
	0	0	0	
Fraud - Impersonation Fraud - Welfare	0 0	0	0	
		_	_	
Fraud - Wire Motor Vehicle Theft	0	0	0	
	0	0	0	
Robbery	0	0	0	
Stolen Property Offenses	0	0	0	
Theft - Pocket-picking	0	0	0	
Theft - Purse Snatching	0	0	0	
Theft - Shoplifting	0	0	0	
Theft From Building	0	0	0	'
Theft From Coin Machine	1	0	0	
Theft From Motor Vehicle	0	0	0	
Theft of Motor Vehicle Parts	0	0	0	
Theft - All Other Larceny	0	0	0	
Crimes Against Society				
Drug/Narcotic Violations	0	0	0	
Drug/Narcotic Equipment Violations	0	0	0	
Gambling - Betting/Wagering	0	0	0	
Gambling - Operating/Promoting	0	0	0	
Gambling - Equipment Violations	0	0	0	
Gambling - Sports Tampering	0	0	0	
Pornography/Obscene Material	0	0	0	
Prostitution	0	0	0	
Prostitution Assisting/Promoting	0	0	0	
Weapon Law Violations	0	0	0	
Total Group A Offenses	5	0	0	



Paris Landing State Park - 2008

2007 Population Estimate	N/A
Offense Overview	
Offense Total	0
Number Cleared	0
Percent Cleared	0.00 %
Group A Crimes per 100,000 population	N/A
Arrest Overview	
Total Arrests	0
Adult Arrests	0
Juvenile Arrests	0
Unknown Age	0
Arrests per 100,000 population	N/A
Average number offenses/incident	0.00

Domestic Violence Victims		
Offense	Reported	Cleared
Murder	0	0
Aggravated Assault	0	C
Simple Assault	0	C
Intimidation	0	0
Stalking	0	0
Forcible Rape	0	0
Forcible Sodomy	0	O
Sexual Assault W/Object	0	C
Forcible Fondling	0	C
Incest	0	C
Statutory Rape	0	o c
Kidnaping/Abduction	0	C
Total	0	0

TIBRS Group B Arrests		
Offense	Adult	Juvenile
Bad Checks	0	0
Curfew/Vagrancy	0	0
Disorderly Conduct	0	0
DUI	0	0
Drunkenness	0	0
Family-Non Violent	0	0
Liquor Law Violations	0	0
Peeping Tom	0	0
Runaway	0	0
Trespass	0	0
All Other Offenses	0	0
Total Group B	0	0

	Offenses		Arrests	
TIBRS Group A Offenses	Reported	Cleared	Adult	Juvenile
Crimes Against Persons				
Murder	0	0	0	0
Negligent Manslaughter	0	0	0	0
Kidnaping/Abduction	0	0	0	C
Forcible Rape	0	0	0	C
Forcible Sodomy	0	0	0	o
Sexual Assault W/Object	0	0	0	C
Forcible Fondling	0	0	0	c
Incest	0	0	0	c
Statutory Rape	0	0	0	c
Aggravated Assault	0	0	0	c
Simple Assault	0	0	0	c
Intimidation	0	0	0	c
Stalking	0	0	0	o
Crimes Against Property				
Arson	0	0	0	C
Bribery	0	0	0	0
Burglary	0	0	0	l c
Counterfeiting/Forgery	0	0	0	0
Destruction/Damage/Vandalism	0	0	0	
Embezzlement	0	0	0	
Extortion/Blackmail	0	0	0	0
Fraud - False Pretenses	0	0	0	0
Fraud - Credit Card/ATM	0	0	0	0
Fraud - Impersonation	0	0	0	0
Fraud - Welfare	0	0	0	o
Fraud - Wire	0	0	0	o c
Motor Vehicle Theft	0	0	0	0
Robbery	0	0	0	0
Stolen Property Offenses	0	0	0	0
Theft - Pocket-picking	0	0	0	C
Theft - Purse Snatching	0	0	0	0
Theft - Shoplifting	0	0	0	
Theft From Building	0	0	0	C
Theft From Coin Machine	0	0	0	0
Theft From Motor Vehicle	0	0	0	
Theft of Motor Vehicle Parts	0	0	0	
Theft - All Other Larceny	0	0	0	
Crimes Against Society				
Drug/Narcotic Violations	0	0	0	C
Drug/Narcotic Equipment Violations	0	0	0	
Gambling - Betting/Wagering	0	0	0	
Gambling - Operating/Promoting	0	0	0	
Gambling - Equipment Violations	0	0	0	
Gambling - Sports Tampering	0	0	0	
Pornography/Obscene Material	0	0	0	
Prostitution	0	0	0	
Prostitution Assisting/Promoting	0	0	0	
Weapon Law Violations	0	0	0	
Total Group A Offenses	0	0	0	0



Pickett State Park - 2008

2007 Population Estimate	N/A
Offense Overview	
Offense Total	0
Number Cleared	0
Percent Cleared	0.00 %
Group A Crimes per 100,000 population	N/A
Arrest Overview	
Total Arrests	0
Adult Arrests	0
Juvenile Arrests	0
Unknown Age	0
Arrests per 100,000 population	N/A
Average number offenses/incident	0.00

Domestic Violence Victims		
Offense	Reported	Cleared
Murder	0	0
Aggravated Assault	0	0
Simple Assault	0	0
Intimidation	0	0
Stalking	0	0
Forcible Rape	0	0
Forcible Sodomy	0	0
Sexual Assault W/Object	0	0
Forcible Fondling	0	0
Incest	0	0
Statutory Rape	0	0
Kidnaping/Abduction	0	0
Total	0	0

TIBRS Group B Arrests		
Offense	Adult	Juvenile
Bad Checks	0	0
Curfew/Vagrancy	0	0
Disorderly Conduct	0	0
DUI	0	0
Drunkenness	0	0
Family-Non Violent	0	0
Liquor Law Violations	0	0
Peeping Tom	0	0
Runaway	0	0
Trespass	0	0
All Other Offenses	0	0
Total Group B	0	0

	Offenses		Arrests	
TIBRS Group A Offenses	Reported	Cleared	Adult	Juvenile
Crimes Against Persons				
Murder	0	0	0	(
Negligent Manslaughter	0	0	0	(
Kidnaping/Abduction	0	0	0	(
Forcible Rape	0	0	0	(
Forcible Sodomy	0	0	0	(
Sexual Assault W/Object	0	0	0	(
Forcible Fondling	0	0	0	
Incest	0	0	0	
Statutory Rape	0	0	0	
Aggravated Assault	0	0	0	
Simple Assault	0	0	0	
Intimidation	0	0	0	
Stalking	0	0	0	
Crimes Against Property				
Arson	0	0	0	
Bribery	0	0	0	
Burglary	0	0	0	
Counterfeiting/Forgery		0	0	
Destruction/Damage/Vandalism		0	0	
Embezzlement		0	0	
Extortion/Blackmail	0 0	0	0	
Fraud - False Pretenses			_	
Fraud - Faise Pretenses Fraud - Credit Card/ATM	0	0	0	
	0		0	
Fraud - Impersonation Fraud - Welfare	0	0	0	
	0	_	_	
Fraud - Wire Motor Vehicle Theft	0	0	0	
	0	0	0	
Robbery	0	0	0	
Stolen Property Offenses	0	0	0	
Theft - Pocket-picking	0	0	0	
Theft - Purse Snatching	0	0	0	
Theft - Shoplifting	0	0	0	
Theft From Building	0	0	0	'
Theft From Coin Machine	0	0	0	
Theft From Motor Vehicle	0	0	0	
Theft of Motor Vehicle Parts	0	0	0	
Theft - All Other Larceny	0	0	0	
Crimes Against Society		0		
Drug/Narcotic Violations	0	0	0	
Drug/Narcotic Equipment Violations	0	0	0	
Gambling - Betting/Wagering	0	0	0	
Gambling - Operating/Promoting	0	0	0	
Gambling - Equipment Violations	0	0	0	
Gambling - Sports Tampering	0	0	0	
Pornography/Obscene Material	0	0	0	
Prostitution	0	0	0	
Prostitution Assisting/Promoting	0	0	0	
Weapon Law Violations	0	0	0	
Total Group A Offenses	0	0	0	



Pickwick Landing State Park - 2008

2007 Population Estimate	N/A
Offense Overview	
Offense Total	0
Number Cleared	0
Percent Cleared	0.00 %
Group A Crimes per 100,000 population	N/A
Arrest Overview	
Total Arrests	0
Adult Arrests	0
Juvenile Arrests	0
Unknown Age	0
Arrests per 100,000 population	N/A
Average number offenses/incident	0.00

Domestic Violence Victims		
Offense	Reported	Cleared
Murder	0	0
Aggravated Assault	0	0
Simple Assault	0	0
Intimidation	0	0
Stalking	0	0
Forcible Rape	0	0
Forcible Sodomy	0	0
Sexual Assault W/Object	0	0
Forcible Fondling	0	0
Incest	0	0
Statutory Rape	0	0
Kidnaping/Abduction	0	0
Total	0	0

TIBRS Group B Arrests		
Offense	Adult	Juvenile
Bad Checks	0	0
Curfew/Vagrancy	0	0
Disorderly Conduct	0	0
DUI	0	0
Drunkenness	0	0
Family-Non Violent	0	0
Liquor Law Violations	0	0
Peeping Tom	0	0
Runaway	0	0
Trespass	0	0
All Other Offenses	0	0
Total Group B	0	0

	Offenses		Arrests	
TIBRS Group A Offenses	Reported	Cleared	Adult	Juvenile
Crimes Against Persons				
Murder	0	0	0	0
Negligent Manslaughter	0	0	0	0
Kidnaping/Abduction	0	0	0	C
Forcible Rape	0	0	0	C
Forcible Sodomy	0	0	0	o
Sexual Assault W/Object	0	0	0	C
Forcible Fondling	0	0	0	c
Incest	0	0	0	c
Statutory Rape	0	0	0	c
Aggravated Assault	0	0	0	c
Simple Assault	0	0	0	c
Intimidation	0	0	0	c
Stalking	0	0	0	o
Crimes Against Property				
Arson	0	0	0	C
Bribery	0	0	0	0
Burglary	0	0	0	l c
Counterfeiting/Forgery	0	0	0	0
Destruction/Damage/Vandalism	0	0	0	
Embezzlement	0	0	0	
Extortion/Blackmail	0	0	0	0
Fraud - False Pretenses	0	0	0	0
Fraud - Credit Card/ATM	0	0	0	0
Fraud - Impersonation	0	0	0	0
Fraud - Welfare	0	0	0	o
Fraud - Wire	0	0	0	o c
Motor Vehicle Theft	0	0	0	0
Robbery	0	0	0	0
Stolen Property Offenses	0	0	0	0
Theft - Pocket-picking	0	0	0	C
Theft - Purse Snatching	0	0	0	0
Theft - Shoplifting	0	0	0	
Theft From Building	0	0	0	C
Theft From Coin Machine	0	0	0	0
Theft From Motor Vehicle	0	0	0	
Theft of Motor Vehicle Parts	0	0	0	
Theft - All Other Larceny	0	0	0	
Crimes Against Society				
Drug/Narcotic Violations	0	0	0	C
Drug/Narcotic Equipment Violations	0	0	0	
Gambling - Betting/Wagering	0	0	0	
Gambling - Operating/Promoting	0	0	0	
Gambling - Equipment Violations	0	0	0	
Gambling - Sports Tampering	0	0	0	
Pornography/Obscene Material	0	0	0	
Prostitution	0	0	0	
Prostitution Assisting/Promoting	0	0	0	
Weapon Law Violations	0	0	0	
Total Group A Offenses	0	0	0	0



Pinson Mounds State Archeological Park - 2008

2007 Population Estimate	N/A
Offense Overview	
Offense Total	0
Number Cleared	0
Percent Cleared	0.00 %
Group A Crimes per 100,000 population	N/A
Arrest Overview	
Total Arrests	0
Adult Arrests	0
Juvenile Arrests	0
Unknown Age	0
Arrests per 100,000 population	N/A
Average number offenses/incident	0.00

Domestic Violence Victims		
Offense	Reported	Cleared
Murder	0	0
Aggravated Assault	0	0
Simple Assault	0	0
Intimidation	0	0
Stalking	0	0
Forcible Rape	0	0
Forcible Sodomy	0	0
Sexual Assault W/Object	0	0
Forcible Fondling	0	0
Incest	0	0
Statutory Rape	0	0
Kidnaping/Abduction	0	0
Total	0	0

TIBRS Group B Arrests		
Offense	Adult	Juvenile
Bad Checks	0	0
Curfew/Vagrancy	0	0
Disorderly Conduct	0	0
DUI	0	0
Drunkenness	0	0
Family-Non Violent	0	0
Liquor Law Violations	0	0
Peeping Tom	0	0
Runaway	0	0
Trespass	0	0
All Other Offenses	0	0
Total Group B	0	0

	Offer	ises	Arre	ests
TIBRS Group A Offenses	Reported	Cleared	Adult	Juvenile
Crimes Against Persons				
Murder	0	0	0	0
Negligent Manslaughter	0	0	0	0
Kidnaping/Abduction	0	0	0	C
Forcible Rape	0	0	0	C
Forcible Sodomy	0	0	0	o
Sexual Assault W/Object	0	0	0	C
Forcible Fondling	0	0	0	c
Incest	0	0	0	c
Statutory Rape	0	0	0	c
Aggravated Assault	0	0	0	c
Simple Assault	0	0	0	c
Intimidation	0	0	0	c
Stalking	0	0	0	o
Crimes Against Property				
Arson	0	0	0	C
Bribery	0	0	0	0
Burglary	0	0	0	l c
Counterfeiting/Forgery	0	0	0	0
Destruction/Damage/Vandalism	0	0	0	
Embezzlement	0	0	0	
Extortion/Blackmail	0	0	0	0
Fraud - False Pretenses	0	0	0	0
Fraud - Credit Card/ATM	0	0	0	0
Fraud - Impersonation	0	0	0	0
Fraud - Welfare	0	0	0	o
Fraud - Wire	0	0	0	o c
Motor Vehicle Theft	0	0	0	0
Robbery	0	0	0	0
Stolen Property Offenses	0	0	0	0
Theft - Pocket-picking	0	0	0	O
Theft - Purse Snatching	0	0	0	0
Theft - Shoplifting	0	0	0	
Theft From Building	0	0	0	C
Theft From Coin Machine	0	0	0	0
Theft From Motor Vehicle	0	0	0	
Theft of Motor Vehicle Parts	0	0	0	
Theft - All Other Larceny	0	0	0	
Crimes Against Society				
Drug/Narcotic Violations	0	0	0	C
Drug/Narcotic Equipment Violations	0	0	0	
Gambling - Betting/Wagering	0	0	0	
Gambling - Operating/Promoting	0	0	0	
Gambling - Equipment Violations	0	0	0	
Gambling - Sports Tampering	0	0	0	
Pornography/Obscene Material	0	0	0	
Prostitution	0	0	0	
Prostitution Assisting/Promoting	0	0	0	
Weapon Law Violations	0	0	0	
Total Group A Offenses	0	0	0	0



Radnor Lake Natural Area - 2008

2007 Population Estimate	N/A
Offense Overview	
Offense Total	0
Number Cleared	0
Percent Cleared	0.00 %
Group A Crimes per 100,000 population	N/A
Arrest Overview	
Total Arrests	0
Adult Arrests	0
Juvenile Arrests	0
Unknown Age	0
Arrests per 100,000 population	N/A
Average number offenses/incident	0.00

Domestic Violence Victims		
Offense	Reported	Cleared
Murder	0	0
Aggravated Assault	0	C
Simple Assault	0	C
Intimidation	0	0
Stalking	0	0
Forcible Rape	0	0
Forcible Sodomy	0	O
Sexual Assault W/Object	0	C
Forcible Fondling	0	C
Incest	0	C
Statutory Rape	0	o c
Kidnaping/Abduction	0	C
Total	0	0

TIBRS Group B Arrests		
Offense	Adult	Juvenile
Bad Checks	0	0
Curfew/Vagrancy	0	0
Disorderly Conduct	0	0
DUI	0	0
Drunkenness	0	0
Family-Non Violent	0	0
Liquor Law Violations	0	0
Peeping Tom	0	0
Runaway	0	0
Trespass	0	0
All Other Offenses	0	0
Total Group B	0	0

	Offenses		Arrests	
TIBRS Group A Offenses	Reported	Cleared	Adult	Juvenile
Crimes Against Persons				
Murder	0	0	0	0
Negligent Manslaughter	0	0	0	0
Kidnaping/Abduction	0	0	0	0
Forcible Rape	0	0	0	0
Forcible Sodomy	0	0	0	o
Sexual Assault W/Object	0	0	0	C
Forcible Fondling	0	0	0	C
Incest	0	0	0	c
Statutory Rape	0	0	0	c
Aggravated Assault	0	0	0	C
Simple Assault	0	0	0	C
Intimidation	0	0	0	C
Stalking	0	0	0	O
Crimes Against Property				
Arson	0	0	0	0
Bribery	0	0	0	C
Burglary	0	0	0	C
Counterfeiting/Forgery	0	0	0	c
Destruction/Damage/Vandalism	0	0	0	c
Embezzlement C	0	0	0	c
Extortion/Blackmail	0	0	0	c
Fraud - False Pretenses	0	0	0	o
Fraud - Credit Card/ATM	0	0	0	C
Fraud - Impersonation	0	0	0	o c
Fraud - Welfare	0	0	0	o
Fraud - Wire	0	0	0	C
Motor Vehicle Theft	0	0	0	c
Robbery	0	0	0	o
Stolen Property Offenses	0	0	0	C
Theft - Pocket-picking	0	0	0	0
Theft - Purse Snatching	0	0	0	0
Theft - Shoplifting	0	0	0	0
Theft From Building	0	0	0	0
Theft From Coin Machine	0	0	0	0
Theft From Motor Vehicle	0	0	0	0
Theft of Motor Vehicle Parts	0	0	0	0
Theft - All Other Larceny	0	0	0	0
Crimes Against Society				
Drug/Narcotic Violations	0	0	0	C
Drug/Narcotic Equipment Violations	0	0	0	o
Gambling - Betting/Wagering	0	0	0	0
Gambling - Operating/Promoting	0	0	0	0
Gambling - Equipment Violations	0	0	0	C
Gambling - Sports Tampering	0	0	0	
Pornography/Obscene Material	0	0	0	
Prostitution	0	0	0	
Prostitution Assisting/Promoting	0	0	0	
Weapon Law Violations	0	0	0	
Total Group A Offenses	0	0	0	



Red Clay State Historic Park - 2008

2007 Population Estimate	N/A
Offense Overview	
Offense Total	0
Number Cleared	0
Percent Cleared	0.00 %
Group A Crimes per 100,000 population	N/A
Arrest Overview	
Total Arrests	0
Adult Arrests	0
Juvenile Arrests	0
Unknown Age	0
Arrests per 100,000 population	N/A
Average number offenses/incident	0.00

Domestic Violence Victims		
Offense	Reported	Cleared
Murder	0	0
Aggravated Assault	0	0
Simple Assault	0	0
Intimidation	0	0
Stalking	0	0
Forcible Rape	0	0
Forcible Sodomy	0	0
Sexual Assault W/Object	0	0
Forcible Fondling	0	0
Incest	0	0
Statutory Rape	0	0
Kidnaping/Abduction	0	0
Total	0	0

TIBRS Group B Arrests		
Offense	Adult	Juvenile
Bad Checks	0	0
Curfew/Vagrancy	0	0
Disorderly Conduct	0	0
DUI	0	0
Drunkenness	0	0
Family-Non Violent	0	0
Liquor Law Violations	0	0
Peeping Tom	0	0
Runaway	0	0
Trespass	0	0
All Other Offenses	0	0
Total Group B	0	0

	Offenses		Arrests	
TIBRS Group A Offenses	Reported	Cleared	Adult	Juvenile
Crimes Against Persons				
Murder	0	0	0	0
Negligent Manslaughter	0	0	0	0
Kidnaping/Abduction	0	0	0	0
Forcible Rape	0	0	0	0
Forcible Sodomy	0	0	0	0
Sexual Assault W/Object	0	0	0	0
Forcible Fondling	0	0	0	0
Incest	0	0	0	0
Statutory Rape	0	0	0	0
Aggravated Assault	0	0	0	0
Simple Assault	0	0	0	0
Intimidation	0	0	0	0
Stalking	0	0	0	0
Crimes Against Property				
Arson	0	0	0	0
Bribery	0	0	0	0
Burglary	0	0	0	0
Counterfeiting/Forgery	0	0	0	0
Destruction/Damage/Vandalism	0	0	0	0
Embezzlement	0	0	0	0
Extortion/Blackmail		0	0	0
Fraud - False Pretenses		0	0	0
Fraud - Credit Card/ATM		0	0	0
Fraud - Impersonation		0	0	0
Fraud - Welfare	0	0	0	0
Fraud - Wire	0	0	0	0
Motor Vehicle Theft		0	0	0
Robbery		0	0	0
Stolen Property Offenses		0	0	0
Theft - Pocket-picking	0	0	0	0
Theft - Purse Snatching		0	0	0
Theft - Shoplifting	0	0	0	0
Theft From Building		0	0	0
Theft From Coin Machine		0	0	0
Theft From Motor Vehicle		0	0	0
Theft of Motor Vehicle Parts		0	0	0
Theft - All Other Larceny		0	0	0
Crimes Against Society				
Drug/Narcotic Violations	0	0	0	0
Drug/Narcotic Equipment Violations	0	0	0	0
Gambling - Betting/Wagering	0	0	0	0
Gambling - Derating/Promoting	0	0	0	0
Gambling - Operating/Promoting Gambling - Equipment Violations	0	0	0	0
Gambling - Equipment Violations Gambling - Sports Tampering	0	0	0	0
		0		0
Pornography/Obscene Material Prostitution	0		0	
	0	0	0	0
Prostitution Assisting/Promoting	0	0	0	0
Weapon Law Violations	0	0	0	0
Total Group A Offenses	0	0	0	0



Reelfoot Lake State Park - 2008

2007 Population Estimate	N/A
Offense Overview	
Offense Total	0
Number Cleared	0
Percent Cleared	0.00 %
Group A Crimes per 100,000 population	N/A
Arrest Overview	
Total Arrests	0
Adult Arrests	0
Juvenile Arrests	0
Unknown Age	0
Arrests per 100,000 population	N/A
Average number offenses/incident	0.00

Domestic Violence Victims		
Offense	Reported	Cleared
Murder	0	0
Aggravated Assault	0	0
Simple Assault	0	0
Intimidation	0	0
Stalking	0	0
Forcible Rape	0	0
Forcible Sodomy	0	0
Sexual Assault W/Object	0	0
Forcible Fondling	0	0
Incest	0	0
Statutory Rape	0	0
Kidnaping/Abduction	0	0
Total	0	0

TIBRS Group B Arrests		
Offense	Adult	Juvenile
Bad Checks	0	0
Curfew/Vagrancy	0	0
Disorderly Conduct	0	0
DUI	0	0
Drunkenness	0	0
Family-Non Violent	0	0
Liquor Law Violations	0	0
Peeping Tom	0	0
Runaway	0	0
Trespass	0	0
All Other Offenses	0	0
Total Group B	0	0

	Offenses		Offenses		Arrests	
TIBRS Group A Offenses	Reported	Cleared	Adult	Juvenile		
Crimes Against Persons						
Murder	0	0	0	0		
Negligent Manslaughter	0	0	0	0		
Kidnaping/Abduction	0	0	0	C		
Forcible Rape	0	0	0	C		
Forcible Sodomy	0	0	0	o		
Sexual Assault W/Object	0	0	0	C		
Forcible Fondling	0	0	0	c		
Incest	0	0	0	c		
Statutory Rape	0	0	0	c		
Aggravated Assault	0	0	0	c		
Simple Assault	0	0	0	c		
Intimidation	0	0	0	c		
Stalking	0	0	0	o		
Crimes Against Property						
Arson	0	0	0	C		
Bribery	0	0	0	0		
Burglary	0	0	0	l c		
Counterfeiting/Forgery	0	0	0	0		
Destruction/Damage/Vandalism	0	0	0			
Embezzlement	0	0	0			
Extortion/Blackmail	0	0	0	0		
Fraud - False Pretenses	0	0	0	0		
Fraud - Credit Card/ATM	0	0	0	0		
Fraud - Impersonation	0	0	0	0		
Fraud - Welfare	0	0	0	o		
Fraud - Wire	0	0	0	o c		
Motor Vehicle Theft	0	0	0	0		
Robbery	0	0	0	0		
Stolen Property Offenses	0	0	0	0		
Theft - Pocket-picking	0	0	0	O		
Theft - Purse Snatching	0	0	0	0		
Theft - Shoplifting	0	0	0			
Theft From Building	0	0	0	C		
Theft From Coin Machine	0	0	0	0		
Theft From Motor Vehicle	0	0	0			
Theft of Motor Vehicle Parts	0	0	0			
Theft - All Other Larceny	0	0	0			
Crimes Against Society						
Drug/Narcotic Violations	0	0	0	C		
Drug/Narcotic Equipment Violations	0	0	0			
Gambling - Betting/Wagering	0	0	0			
Gambling - Operating/Promoting	0	0	0			
Gambling - Equipment Violations	0	0	0			
Gambling - Sports Tampering	0	0	0			
Pornography/Obscene Material	0	0	0			
Prostitution	0	0	0			
Prostitution Assisting/Promoting	0	0	0			
Weapon Law Violations	0	0	0			
Total Group A Offenses	0	0	0	0		



Roan Mountain State Park - 2008

2007 Population Estimate	N/A
Offense Overview	
Offense Total	0
Number Cleared	0
Percent Cleared	0.00 %
Group A Crimes per 100,000 population	N/A
Arrest Overview	
Total Arrests	0
Adult Arrests	0
Juvenile Arrests	0
Unknown Age	0
Arrests per 100,000 population	N/A
Average number offenses/incident	0.00

Domestic Violence Victims		
Offense	Reported	Cleared
Murder	0	0
Aggravated Assault	0	0
Simple Assault	0	0
Intimidation	0	0
Stalking	0	0
Forcible Rape	0	0
Forcible Sodomy	0	0
Sexual Assault W/Object	0	0
Forcible Fondling	0	0
Incest	0	0
Statutory Rape	0	0
Kidnaping/Abduction	0	0
Total	0	0

TIBRS Group B Arrests		
Offense	Adult	Juvenile
Bad Checks	0	0
Curfew/Vagrancy	0	0
Disorderly Conduct	0	0
DUI	0	0
Drunkenness	0	0
Family-Non Violent	0	0
Liquor Law Violations	0	0
Peeping Tom	0	0
Runaway	0	0
Trespass	0	0
All Other Offenses	0	0
Total Group B	0	0

	Offenses		Arrests	
TIBRS Group A Offenses	Reported	Cleared	Adult	Juvenile
Crimes Against Persons				
Murder	0	0	0	0
Negligent Manslaughter	0	0	0	0
Kidnaping/Abduction	0	0	0	0
Forcible Rape	0	0	0	0
Forcible Sodomy	0	0	0	o
Sexual Assault W/Object	0	0	0	C
Forcible Fondling	0	0	0	C
Incest	0	0	0	c
Statutory Rape	0	0	0	c
Aggravated Assault	0	0	0	C
Simple Assault	0	0	0	C
Intimidation	0	0	0	C
Stalking	0	0	0	O
Crimes Against Property				
Arson	0	0	0	0
Bribery	0	0	0	C
Burglary	0	0	0	C
Counterfeiting/Forgery	0	0	0	c
Destruction/Damage/Vandalism	0	0	0	c
Embezzlement C	0	0	0	c
Extortion/Blackmail	0	0	0	c
Fraud - False Pretenses	0	0	0	o
Fraud - Credit Card/ATM	0	0	0	C
Fraud - Impersonation	0	0	0	o c
Fraud - Welfare	0	0	0	o
Fraud - Wire	0	0	0	C
Motor Vehicle Theft	0	0	0	c
Robbery	0	0	0	o
Stolen Property Offenses	0	0	0	O.
Theft - Pocket-picking	0	0	0	0
Theft - Purse Snatching	0	0	0	0
Theft - Shoplifting	0	0	0	0
Theft From Building	0	0	0	0
Theft From Coin Machine	0	0	0	0
Theft From Motor Vehicle	0	0	0	0
Theft of Motor Vehicle Parts	0	0	0	0
Theft - All Other Larceny	0	0	0	0
Crimes Against Society				
Drug/Narcotic Violations	0	0	0	C
Drug/Narcotic Equipment Violations	0	0	0	o
Gambling - Betting/Wagering	0	0	0	0
Gambling - Operating/Promoting	0	0	0	0
Gambling - Equipment Violations	0	0	0	C
Gambling - Sports Tampering	0	0	0	
Pornography/Obscene Material	0	0	0	
Prostitution	0	0	0	
Prostitution Assisting/Promoting	0	0	0	
Weapon Law Violations	0	0	0	
Total Group A Offenses	0	0	0	



Rock Island State Park - 2008

2007 Population Estimate	N/A
Offense Overview	
Offense Total	6
Number Cleared	0
Percent Cleared	0.00 %
Group A Crimes per 100,000 population	N/A
Arrest Overview	
Total Arrests	0
Adult Arrests	0
Juvenile Arrests	0
Unknown Age	0
Arrests per 100,000 population	N/A
Average number offenses/incident	1.00

Domestic Violence Victims		
Offense	Reported	Cleared
Murder	0	0
Aggravated Assault	0	0
Simple Assault	0	0
Intimidation	0	0
Stalking	0	0
Forcible Rape	0	0
Forcible Sodomy	0	0
Sexual Assault W/Object	0	0
Forcible Fondling	0	0
Incest	0	0
Statutory Rape	0	0
Kidnaping/Abduction	0	0
Total	0	0

TIBRS Group B Arrests		
Offense	Adult	Juvenile
Bad Checks	0	0
Curfew/Vagrancy	0	0
Disorderly Conduct	0	0
DUI	0	0
Drunkenness	0	0
Family-Non Violent	0	0
Liquor Law Violations	0	0
Peeping Tom	0	0
Runaway	0	0
Trespass	0	0
All Other Offenses	0	0
Total Group B	0	0

TIBRS Group A Offenses Reported Cleared A Crimes Against Persons 0 0 Murder 0 0 0 Negligent Manslaughter 0 0 0 Kidnaping/Abduction 0 0 0 Forcible Rape 0 0 0 0 Forcible Sodomy 0 <t< th=""><th></th><th colspan="2">Arrests</th></t<>		Arrests	
Murder 0 0 Negligent Manslaughter 0 0 Kidnaping/Abduction 0 0 Forcible Rape 0 0 Forcible Sodomy 0 0 Sexual Assault W/Object 0 0 Forcible Fondling 0 0 Incest 0 0 Statutory Rape 0 0 Aggravated Assault 0 0 Simple Assault 0 0 Intimidation 0 0 Stalking 0 0 Crimes Against Property Arson 0 0 Bribery 0 0 Burglary 0 0 Counterfeiting/Forgery 0 0 Destruction/Damage/Vandalism 0 0 Embezzlement 0 0 Extortion/Blackmail 0 0 Fraud - False Pretenses 0 0 Fraud - Impersonation 0 0 </th <th>dult</th> <th>Juvenile</th>	dult	Juvenile	
Negligent Manslaughter 0 0 Kidnaping/Abduction 0 0 Forcible Rape 0 0 Forcible Sodomy 0 0 Sexual Assault W/Object 0 0 Forcible Fondling 0 0 Incest 0 0 Statutory Rape 0 0 Aggravated Assault 0 0 Intimidation 0 0 Stalking 0 0 Crimes Against Property 0 0 Arson 0 0 Bribery 0 0 Burglary 0 0 Counterfeiting/Forgery 0 0 Destruction/Damage/Vandalism 0 0 Embezzlement 0 0 Extortion/Blackmail 0 0 Fraud - False Pretenses 0 0 Fraud - Impersonation 0 0			
Kidnaping/Abduction 0 0 Forcible Rape 0 0 Forcible Sodomy 0 0 Sexual Assault W/Object 0 0 Forcible Fondling 0 0 Incest 0 0 Statutory Rape 0 0 Aggravated Assault 0 0 Simple Assault 0 0 Intimidation 0 0 Stalking 0 0 Crimes Against Property Arson 0 0 Bribery 0 0 Burglary 0 0 Counterfeiting/Forgery 0 0 Destruction/Damage/Vandalism 0 0 Embezzlement 0 0 Extortion/Blackmail 0 0 Fraud - False Pretenses 0 0 Fraud - Impersonation 0 0	0	0	
Forcible Rape 0 0 Forcible Sodomy 0 0 Sexual Assault W/Object 0 0 Forcible Fondling 0 0 Incest 0 0 Statutory Rape 0 0 Aggravated Assault 0 0 Simple Assault 0 0 Intimidation 0 0 Stalking 0 0 Crimes Against Property 0 0 Arson 0 0 Bribery 0 0 Burglary 0 0 Counterfeiting/Forgery 0 0 Destruction/Damage/Vandalism 0 0 Embezzlement 0 0 Extortion/Blackmail 0 0 Fraud - False Pretenses 0 0 Fraud - Impersonation 0 0	0	0	
Forcible Sodomy 0 0 Sexual Assault W/Object 0 0 Forcible Fondling 0 0 Incest 0 0 Statutory Rape 0 0 Aggravated Assault 0 0 Simple Assault 0 0 Intimidation 0 0 Stalking 0 0 Crimes Against Property 0 0 Arson 0 0 Bribery 0 0 Burglary 0 0 Counterfeiting/Forgery 0 0 Destruction/Damage/Vandalism 0 0 Embezzlement 0 0 Extortion/Blackmail 0 0 Fraud - False Pretenses 0 0 Fraud - Impersonation 0 0	0	0	
Sexual Assault W/Object 0 0 Forcible Fondling 0 0 Incest 0 0 Statutory Rape 0 0 Aggravated Assault 0 0 Simple Assault 0 0 Intimidation 0 0 Stalking 0 0 Crimes Against Property 0 0 Bribery 0 0 Burglary 0 0 Counterfeiting/Forgery 0 0 Destruction/Damage/Vandalism 0 0 Embezzlement 0 0 Extortion/Blackmail 0 0 Fraud - False Pretenses 0 0 Fraud - Impersonation 0 0	0	0	
Forcible Fondling Incest Statutory Rape Aggravated Assault Simple Assault Intimidation Stalking Crimes Against Property Arson Bribery Burglary Counterfeiting/Forgery Destruction/Damage/Vandalism Embezzlement Extortion/Blackmail Fraud - False Pretenses Fraud - Impersonation 0 0 0 0 0 0 0 0 0 0 0 0 0 0 0 0 0 0	0	o	
Incest	0	O	
Statutory Rape 0 0 Aggravated Assault 0 0 Simple Assault 0 0 Intimidation 0 0 Stalking 0 0 Crimes Against Property 0 0 Arson 0 0 Bribery 0 0 Burglary 0 0 Counterfeiting/Forgery 0 0 Destruction/Damage/Vandalism 0 0 Embezzlement 0 0 Extortion/Blackmail 0 0 Fraud - False Pretenses 0 0 Fraud - Credit Card/ATM 0 0 Fraud - Impersonation 0 0	0	C	
Aggravated Assault 0 0 Simple Assault 0 0 Intimidation 0 0 Stalking 0 0 Crimes Against Property 0 0 Arson 0 0 Bribery 0 0 Burglary 0 0 Counterfeiting/Forgery 0 0 Destruction/Damage/Vandalism 0 0 Embezzlement 0 0 Extortion/Blackmail 0 0 Fraud - False Pretenses 0 0 Fraud - Credit Card/ATM 0 0 Fraud - Impersonation 0 0	0	C	
Simple Assault 0 0 Intimidation 0 0 Stalking 0 0 Crimes Against Property 0 0 Arson 0 0 Bribery 0 0 Burglary 0 0 Counterfeiting/Forgery 0 0 Destruction/Damage/Vandalism 0 0 Embezzlement 0 0 Extortion/Blackmail 0 0 Fraud - False Pretenses 0 0 Fraud - Credit Card/ATM 0 0 Fraud - Impersonation 0 0	0	c	
Intimidation 0 0 Stalking 0 0 Crimes Against Property 0 0 Arson 0 0 Bribery 0 0 Burglary 0 0 Counterfeiting/Forgery 0 0 Destruction/Damage/Vandalism 0 0 Embezzlement 0 0 Extortion/Blackmail 0 0 Fraud - False Pretenses 0 0 Fraud - Credit Card/ATM 0 0 Fraud - Impersonation 0 0	0	C	
Stalking 0 0 Crimes Against Property 0 0 Arson 0 0 Bribery 0 0 Burglary 0 0 Counterfeiting/Forgery 0 0 Destruction/Damage/Vandalism 0 0 Embezzlement 0 0 Extortion/Blackmail 0 0 Fraud - False Pretenses 0 0 Fraud - Credit Card/ATM 0 0 Fraud - Impersonation 0 0	0	C	
Crimes Against Property Arson 0 0 Bribery 0 0 Burglary 0 0 Counterfeiting/Forgery 0 0 Destruction/Damage/Vandalism 0 0 Embezzlement 0 0 Extortion/Blackmail 0 0 Fraud - False Pretenses 0 0 Fraud - Credit Card/ATM 0 0 Fraud - Impersonation 0 0	0	C	
Arson 0 0 Bribery 0 0 Burglary 0 0 Counterfeiting/Forgery 0 0 Destruction/Damage/Vandalism 0 0 Embezzlement 0 0 Extortion/Blackmail 0 0 Fraud - False Pretenses 0 0 Fraud - Credit Card/ATM 0 0 Fraud - Impersonation 0 0	0	C	
Bribery 0 0 Burglary 0 0 Counterfeiting/Forgery 0 0 Destruction/Damage/Vandalism 0 0 Embezzlement 0 0 Extortion/Blackmail 0 0 Fraud - False Pretenses 0 0 Fraud - Credit Card/ATM 0 0 Fraud - Impersonation 0 0			
Burglary 0 0 Counterfeiting/Forgery 0 0 Destruction/Damage/Vandalism 0 0 Embezzlement 0 0 Extortion/Blackmail 0 0 Fraud - False Pretenses 0 0 Fraud - Credit Card/ATM 0 0 Fraud - Impersonation 0 0	0	0	
Counterfeiting/Forgery 0 0 Destruction/Damage/Vandalism 0 0 Embezzlement 0 0 Extortion/Blackmail 0 0 Fraud - False Pretenses 0 0 Fraud - Credit Card/ATM 0 0 Fraud - Impersonation 0 0	0	C	
Counterfeiting/Forgery 0 0 Destruction/Damage/Vandalism 0 0 Embezzlement 0 0 Extortion/Blackmail 0 0 Fraud - False Pretenses 0 0 Fraud - Credit Card/ATM 0 0 Fraud - Impersonation 0 0	0	C	
Destruction/Damage/Vandalism 0 0 Embezzlement 0 0 Extortion/Blackmail 0 0 Fraud - False Pretenses 0 0 Fraud - Credit Card/ATM 0 0 Fraud - Impersonation 0 0	0	c	
Embezzlement 0 0 Extortion/Blackmail 0 0 Fraud - False Pretenses 0 0 Fraud - Credit Card/ATM 0 0 Fraud - Impersonation 0 0	0	c	
Fraud - False Pretenses 0 0 Fraud - Credit Card/ATM 0 0 Fraud - Impersonation 0 0	0	c	
Fraud - Credit Card/ATM 0 0 Fraud - Impersonation 0 0	0	c	
Fraud - Impersonation 0 0	0	o	
l I I I	0	C	
l I I I	0	o c	
	0	o	
Fraud - Wire 0 0	0	C	
Motor Vehicle Theft 0 0	0	c	
Robbery 0 0	0	o	
Stolen Property Offenses 0 0	0	O.	
Theft - Pocket-picking 0 0	0	0	
Theft - Purse Snatching 0 0	0	0	
Theft - Shoplifting 0 0	0	0	
Theft From Building 0 0	0	0	
Theft From Coin Machine 0 0	0	0	
Theft From Motor Vehicle 4 0	0	0	
Theft of Motor Vehicle Parts 0 0	0	0	
Theft - All Other Larceny 2 0	0		
Crimes Against Society			
Drug/Narcotic Violations 0 0	0	C	
Drug/Narcotic Equipment Violations 0 0	0		
Gambling - Betting/Wagering 0 0	0		
Gambling - Operating/Promoting 0 0	0		
Gambling - Equipment Violations 0 0	0		
Gambling - Sports Tampering 0 0	0		
Pornography/Obscene Material 0 0	0		
Prostitution 0 0	0		
Prostitution Assisting/Promoting 0 0	0		
Weapon Law Violations 0 0	0		
Total Group A Offenses 6 0	0	0	



Sgt Alvin C. York State Park - 2008

2007 Population Estimate	N/A
Offense Overview	
Offense Total	0
Number Cleared	0
Percent Cleared	0.00 %
Group A Crimes per 100,000 population	N/A
Arrest Overview	
Total Arrests	0
Adult Arrests	0
Juvenile Arrests	0
Unknown Age	0
Arrests per 100,000 population	N/A
Average number offenses/incident	0.00

Domestic Violence Victims		
Offense	Reported	Cleared
Murder	0	0
Aggravated Assault	0	0
Simple Assault	0	0
Intimidation	0	0
Stalking	0	0
Forcible Rape	0	0
Forcible Sodomy	0	0
Sexual Assault W/Object	0	0
Forcible Fondling	0	0
Incest	0	0
Statutory Rape	0	0
Kidnaping/Abduction	0	0
Total	0	0

TIBRS Group B Arrests		
Offense	Adult	Juvenile
Bad Checks	0	0
Curfew/Vagrancy	0	0
Disorderly Conduct	0	0
DUI	0	0
Drunkenness	0	0
Family-Non Violent	0	0
Liquor Law Violations	0	0
Peeping Tom	0	0
Runaway	0	0
Trespass	0	0
All Other Offenses	0	0
Total Group B	0	0

	Offenses		Offenses		Arrests	
TIBRS Group A Offenses	Reported	Cleared	Adult	Juvenile		
Crimes Against Persons						
Murder	0	0	0	(
Negligent Manslaughter	0	0	0	(
Kidnaping/Abduction	0	0	0	(
Forcible Rape	0	0	0	(
Forcible Sodomy	0	0	0	(
Sexual Assault W/Object	0	0	0			
Forcible Fondling	0	0	0			
Incest	0	0	0			
Statutory Rape	0	0	0			
Aggravated Assault	0	0	0			
Simple Assault	0	0	0			
Intimidation	0	0	0			
Stalking	0	0	0			
Crimes Against Property						
Arson	0	0	0			
Bribery	0	0	0			
Burglary	0	0	0			
Counterfeiting/Forgery	0	0	0			
Destruction/Damage/Vandalism	0	0	0			
Embezzlement	0	0	0			
Extortion/Blackmail	0	0	0			
Fraud - False Pretenses	0	0	0			
Fraud - Credit Card/ATM	0	0	0			
Fraud - Impersonation	0	0	0			
Fraud - Welfare	0	0	0			
Fraud - Wellale	0	0	0			
Motor Vehicle Theft	0	0	0			
Robbery	0	0	0			
Stolen Property Offenses	0	0	0			
Theft - Pocket-picking	0	0	0			
Theft - Purse Snatching	0	0	0			
Theft - Shoplifting	0	0	0			
Theft From Building	0	0	0			
Theft From Coin Machine		0	0			
Theft From Motor Vehicle	0	0	0			
Theft of Motor Vehicle Parts	0	0	0			
Theft - All Other Larceny	0	0	0			
·	U	U	U			
Crimes Against Society	0	0	0			
Drug/Narcotic Violations	0	0	0			
Drug/Narcotic Equipment Violations	0	0	0			
Gambling - Betting/Wagering	0	0	0			
Gambling - Operating/Promoting	0	0	0			
Gambling - Equipment Violations	0	0	0			
Gambling - Sports Tampering	0	0	0			
Pornography/Obscene Material	0	0	0			
Prostitution	0	0	0			
Prostitution Assisting/Promoting Weapon Law Violations	0	0	0			
	0	0	0			



South Cumberland Natural Area - 2008

2007 Population Estimate	N/A
Offense Overview	
Offense Total	10
Number Cleared	9
Percent Cleared	90.00 %
Group A Crimes per 100,000 population	N/A
Arrest Overview	
Total Arrests	9
Adult Arrests	9
Juvenile Arrests	0
Unknown Age	0
Arrests per 100,000 population	N/A
Average number offenses/incident	1.43

Domestic Violence Victims		
Offense	Reported	Cleared
Murder	0	0
Aggravated Assault	0	0
Simple Assault	0	0
Intimidation	0	0
Stalking	0	0
Forcible Rape	0	0
Forcible Sodomy	0	0
Sexual Assault W/Object	0	0
Forcible Fondling	0	0
Incest	0	0
Statutory Rape	0	0
Kidnaping/Abduction	0	0
Total	0	0

TIBRS Group B Arrests		
Offense	Adult	Juvenile
Bad Checks	0	0
Curfew/Vagrancy	0	0
Disorderly Conduct	0	0
DUI	0	0
Drunkenness	0	0
Family-Non Violent	0	0
Liquor Law Violations	1	0
Peeping Tom	0	0
Runaway	0	0
Trespass	0	0
All Other Offenses	0	0
Total Group B	1	0

	Offenses		Arrests	
TIBRS Group A Offenses	Reported	Cleared	Adult	Juvenile
Crimes Against Persons				
Murder	0	0	0	0
Negligent Manslaughter	0	0	0	0
Kidnaping/Abduction	0	0	0	0
Forcible Rape	0	0	0	0
Forcible Sodomy	0	0	0	0
Sexual Assault W/Object	0	0	0	0
Forcible Fondling	0	0	0	0
Incest	0	0	0	0
Statutory Rape	0	0	0	0
Aggravated Assault	0	0	0	0
Simple Assault	0	0	0	0
Intimidation	0	0	0	0
Stalking	0	0	0	0
Crimes Against Property				
Arson	0	0	0	0
Bribery	0	0	0	0
Burglary	0	0	0	0
Counterfeiting/Forgery	0	0	0	0
Destruction/Damage/Vandalism	1	0	0	0
Embezzlement	0	0	0	0
Extortion/Blackmail	0	0	0	0
Fraud - False Pretenses	0	0	0	0
Fraud - Credit Card/ATM	0	0	0	0
Fraud - Impersonation	0	0	0	0
Fraud - Welfare	0	0	0	0
Fraud - Wire	0	0	0	0
Motor Vehicle Theft	0	0	0	0
Robbery	0	0	0	0
Stolen Property Offenses	0	0	0	0
Theft - Pocket-picking	0	0	0	0
Theft - Purse Snatching	0	0	0	0
Theft - Shoplifting	0	0	0	0
Theft From Building	0	0	0	0
Theft From Coin Machine	0	0	0	0
Theft From Motor Vehicle	0	0	0	0
Theft of Motor Vehicle Parts	0	0	0	0
Theft - All Other Larceny	0	0	0	0
Crimes Against Society				
Drug/Narcotic Violations	6	6	7	0
Drug/Narcotic Equipment Violations	3	3	1	0
Gambling - Betting/Wagering	0	0	0	0
Gambling - Operating/Promoting	0	0	0	0
Gambling - Equipment Violations	0	0	0	0
Gambling - Sports Tampering	0	0	0	0
Pornography/Obscene Material	0	0	0	0
Prostitution	0	0	0	0
Prostitution Assisting/Promoting	0	0	0	0
Weapon Law Violations	0	0	0	0
Total Group A Offenses	10	9	8	0



Standing Stone State Park - 2008

2007 Population Estimate	N/A
Offense Overview	
Offense Total	0
Number Cleared	0
Percent Cleared	0.00 %
Group A Crimes per 100,000 population	N/A
Arrest Overview	
Total Arrests	0
Adult Arrests	0
Juvenile Arrests	0
Unknown Age	0
Arrests per 100,000 population	N/A
Average number offenses/incident	0.00

Domestic Violence Victims		
Offense	Reported	Cleared
Murder	0	0
Aggravated Assault	0	0
Simple Assault	0	0
Intimidation	0	0
Stalking	0	0
Forcible Rape	0	0
Forcible Sodomy	0	0
Sexual Assault W/Object	0	0
Forcible Fondling	0	0
Incest	0	0
Statutory Rape	0	0
Kidnaping/Abduction	0	0
Total	0	0

TIBRS Group B Arrests		
Offense	Adult	Juvenile
Bad Checks	0	0
Curfew/Vagrancy	0	0
Disorderly Conduct	0	0
DUI	0	0
Drunkenness	0	0
Family-Non Violent	0	0
Liquor Law Violations	0	0
Peeping Tom	0	0
Runaway	0	0
Trespass	0	0
All Other Offenses	0	0
Total Group B	0	0

	Offenses		Arrests	
TIBRS Group A Offenses	Reported	Cleared	Adult	Juvenile
Crimes Against Persons				
Murder	0	0	0	0
Negligent Manslaughter	0	0	0	0
Kidnaping/Abduction	0	0	0	C
Forcible Rape	0	0	0	C
Forcible Sodomy	0	0	0	o
Sexual Assault W/Object	0	0	0	O
Forcible Fondling	0	0	0	c
Incest	0	0	0	c
Statutory Rape	0	0	0	c
Aggravated Assault	0	0	0	c
Simple Assault	0	0	0	c
Intimidation	0	0	0	c
Stalking	0	0	0	o
Crimes Against Property				
Arson	0	0	0	C
Bribery	0	0	0	0
Burglary	0	0	0	l c
Counterfeiting/Forgery	0	0	0	0
Destruction/Damage/Vandalism	0	0	0	
Embezzlement	0	0	0	
Extortion/Blackmail	0	0	0	0
Fraud - False Pretenses	0	0	0	0
Fraud - Credit Card/ATM	0	0	0	0
Fraud - Impersonation	0	0	0	0
Fraud - Welfare	0	0	0	o
Fraud - Wire	0	0	0	o c
Motor Vehicle Theft	0	0	0	0
Robbery	0	0	0	0
Stolen Property Offenses	0	0	0	0
Theft - Pocket-picking	0	0	0	O
Theft - Purse Snatching	0	0	0	0
Theft - Shoplifting	0	0	0	
Theft From Building	0	0	0	C
Theft From Coin Machine	0	0	0	0
Theft From Motor Vehicle	0	0	0	
Theft of Motor Vehicle Parts	0	0	0	
Theft - All Other Larceny	0	0	0	
Crimes Against Society				
Drug/Narcotic Violations	0	0	0	C
Drug/Narcotic Equipment Violations	0	0	0	
Gambling - Betting/Wagering	0	0	0	
Gambling - Operating/Promoting	0	0	0	
Gambling - Equipment Violations	0	0	0	
Gambling - Sports Tampering	0	0	0	
Pornography/Obscene Material	0	0	0	
Prostitution	0	0	0	
Prostitution Assisting/Promoting	0	0	0	
Weapon Law Violations	0	0	0	
Total Group A Offenses	0	0	0	0



Sycamore Shoals State Historic Park - 2008

2007 Population Estimate	N/A
Offense Overview	
Offense Total	0
Number Cleared	0
Percent Cleared	0.00 %
Group A Crimes per 100,000 population	N/A
Arrest Overview	
Total Arrests	0
Adult Arrests	0
Juvenile Arrests	0
Unknown Age	0
Arrests per 100,000 population	N/A
Average number offenses/incident	0.00

Domestic Violence Victims		
Offense	Reported	Cleared
Murder	0	0
Aggravated Assault	0	0
Simple Assault	0	0
Intimidation	0	0
Stalking	0	0
Forcible Rape	0	0
Forcible Sodomy	0	0
Sexual Assault W/Object	0	0
Forcible Fondling	0	0
Incest	0	0
Statutory Rape	0	0
Kidnaping/Abduction	0	0
Total	0	0

TIBRS Group B Arrests		
Offense	Adult	Juvenile
Bad Checks	0	0
Curfew/Vagrancy	0	0
Disorderly Conduct	0	0
DUI	0	0
Drunkenness	0	0
Family-Non Violent	0	0
Liquor Law Violations	0	0
Peeping Tom	0	0
Runaway	0	0
Trespass	0	0
All Other Offenses	0	0
Total Group B	0	0

	Offer	nses	Arre	ests
TIBRS Group A Offenses	Reported	Cleared	Adult	Juvenile
Crimes Against Persons				
Murder	0	0	0	0
Negligent Manslaughter	0	0	0	0
Kidnaping/Abduction	0	0	0	0
Forcible Rape	0	0	0	0
Forcible Sodomy	0	0	0	0
Sexual Assault W/Object	0	0	0	0
Forcible Fondling	0	0	0	0
Incest	0	0	0	0
Statutory Rape	0	0	0	0
Aggravated Assault	0	0	0	0
Simple Assault	0	0	0	0
Intimidation	0	0	0	0
Stalking	0	0	0	0
Crimes Against Property				
Arson	0	0	0	0
Bribery	0	0	0	0
Burglary	0	0	0	0
Counterfeiting/Forgery	0	0	0	0
Destruction/Damage/Vandalism	0	0	0	0
Embezzlement	0	0	0	0
Extortion/Blackmail	0	0	0	0
Fraud - False Pretenses	0	0	0	0
Fraud - Credit Card/ATM	0	0	0	0
Fraud - Impersonation	0	0	0	0
Fraud - Welfare	0	0	0	0
Fraud - Wire	0	0	0	0
Motor Vehicle Theft	0	0	0	0
Robbery	0	0	0	0
Stolen Property Offenses	0	0	0	0
Theft - Pocket-picking	0	0	0	0
Theft - Purse Snatching	0	0	0	0
Theft - Shoplifting	0	0	0	0
Theft From Building	0	0	0	0
Theft From Coin Machine	0	0	0	0
Theft From Motor Vehicle		0	0	0
Theft of Motor Vehicle Parts	0	0	0	0
Theft - All Other Larceny	0	0	0	0
Crimes Against Society				
Drug/Narcotic Violations	0	0	0	0
Drug/Narcotic Equipment Violations		0	0	0
Gambling - Betting/Wagering	0	0	0	0
Gambling - Operating/Promoting	0	0	0	0
Gambling - Equipment Violations	0	0	0	0
Gambling - Sports Tampering		0	0	0
Pornography/Obscene Material	0	0	0	0
Prostitution	0	0	0	0
Prostitution Assisting/Promoting	0	0	0	
Weapon Law Violations	0	0	0	0
Total Group A Offenses	0	0	0	0
Total Group A Offenses	ľ	U	U	۱ ۷



T.O. Fuller State Park - 2008

2007 Population Estimate	N/A
Offense Overview	
Offense Total	0
Number Cleared	0
Percent Cleared	0.00 %
Group A Crimes per 100,000 population	N/A
Arrest Overview	
Total Arrests	0
Adult Arrests	0
Juvenile Arrests	0
Unknown Age	0
Arrests per 100,000 population	N/A
Average number offenses/incident	0.00

Domestic Violence Victims		
Offense	Reported	Cleared
Murder	0	0
Aggravated Assault	0	0
Simple Assault	0	0
Intimidation	0	0
Stalking	0	0
Forcible Rape	0	0
Forcible Sodomy	0	0
Sexual Assault W/Object	0	0
Forcible Fondling	0	0
Incest	0	0
Statutory Rape	0	0
Kidnaping/Abduction	0	0
Total	0	0

TIBRS Group B Arrests		
Offense	Adult	Juvenile
Bad Checks	0	0
Curfew/Vagrancy	0	0
Disorderly Conduct	0	0
DUI	0	0
Drunkenness	0	0
Family-Non Violent	0	0
Liquor Law Violations	0	0
Peeping Tom	0	0
Runaway	0	0
Trespass	0	0
All Other Offenses	0	0
Total Group B	0	0

	Offer	nses	Arre	ests
TIBRS Group A Offenses	Reported	Cleared	Adult	Juvenile
Crimes Against Persons				
Murder	0	0	0	0
Negligent Manslaughter	0	0	0	0
Kidnaping/Abduction	0	0	0	0
Forcible Rape	0	0	0	0
Forcible Sodomy	0	0	0	0
Sexual Assault W/Object	0	0	0	0
Forcible Fondling	0	0	0	0
Incest		0	0	0
Statutory Rape	0	0	0	0
Aggravated Assault		0	0	0
Simple Assault		0	0	0
Intimidation		0	0	0
Stalking		0	0	0
Crimes Against Property		O	Ü	O O
Arson	0	0	0	0
Bribery		0	0	0
Burglary	0	0	0	0
Counterfeiting/Forgery		0	_	_
	0	_	0	0
Destruction/Damage/Vandalism Embezzlement	0	0	0	0
Extortion/Blackmail	0 0	0	0	0
		_	_	_
Fraud - False Pretenses Fraud - Credit Card/ATM	0	0	0	0
	0	0	0	0
Fraud - Impersonation Fraud - Welfare	0	0	0	0
Fraud - Wire	0	0	0	0
Motor Vehicle Theft			_	_
	0	0	0	0
Robbery Stalen Preparty Offenses	0	0	0	0
Stolen Property Offenses	0	_	0	0
Theft - Pocket-picking	0	0	0	0
Theft - Purse Snatching		0	0	0
Theft - Shoplifting	0	0		0
Theft From Building Theft From Coin Machine	0	0	0	0
Theft From Motor Vehicle	0	0	0	0
Theft of Motor Vehicle Parts			0	0
	0	0	0	0
Theft - All Other Larceny Crimes Against Society	0	U	Ü	U
	0	0	0	0
Drug/Narcotic Violations	0	0	0	0
Drug/Narcotic Equipment Violations	0	0	0	0
Gambling - Betting/Wagering	0	0	0	0
Gambling - Operating/Promoting	0	0	0	0
Gambling - Equipment Violations	0	0	0	0
Gambling - Sports Tampering	0	0	0	0
Pornography/Obscene Material	0	0	0	0
Prostitution	0	0	0	0
Prostitution Assisting/Promoting	0	0	0	0
Weapon Law Violations	0	0	0	0
Total Group A Offenses	0	0	0	0



Tim's Ford State Park - 2008

2007 Population Estimate	N/A
Offense Overview	
Offense Total	2
Number Cleared	1
Percent Cleared	50.00 %
Group A Crimes per 100,000 population	N/A
Arrest Overview	
Total Arrests	1
Adult Arrests	1
Juvenile Arrests	0
Unknown Age	0
Arrests per 100,000 population	N/A
Average number offenses/incident	1.00

Domestic Violence Victims		
Offense	Reported	Cleared
Murder	0	0
Aggravated Assault	0	0
Simple Assault	1	1
Intimidation	0	0
Stalking	0	0
Forcible Rape	0	0
Forcible Sodomy	0	0
Sexual Assault W/Object	0	0
Forcible Fondling	0	0
Incest	0	0
Statutory Rape	0	0
Kidnaping/Abduction	0	0
Total	1	1

TIBRS Group B Arrests		
Offense	Adult	Juvenile
Bad Checks	0	0
Curfew/Vagrancy	0	0
Disorderly Conduct	0	0
DUI	0	0
Drunkenness	0	0
Family-Non Violent	0	0
Liquor Law Violations	0	0
Peeping Tom	0	0
Runaway	0	0
Trespass	0	0
All Other Offenses	0	0
Total Group B	0	0

	Offer	nses	Arre	ests
TIBRS Group A Offenses	Reported	Cleared	Adult	Juvenile
Crimes Against Persons				
Murder	0	0	0	0
Negligent Manslaughter		0	0	0
Kidnaping/Abduction	0	0	0	0
Forcible Rape	0	0	0	0
Forcible Sodomy	0	0	0	0
Sexual Assault W/Object	0	0	0	0
Forcible Fondling	0	0	0	o
Incest	0	0	0	C
Statutory Rape	0	0	0	l c
Aggravated Assault	0	0	0	O
Simple Assault	1	1	1	O.
Intimidation	0	0	0	0
Stalking	0	0	0	0
Crimes Against Property				
Arson	0	0	0	C
Bribery		0	0	
Burglary	0	0	0	0
Counterfeiting/Forgery	0	0	0	0
Destruction/Damage/Vandalism	0	0	0	
Embezzlement		0	0	
Extortion/Blackmail	0	0	0	
Fraud - False Pretenses		0	0	0
Fraud - Credit Card/ATM		0	0	
Fraud - Impersonation		0	0	
Fraud - Welfare		0	0	
Fraud - Wire		0	0	
Motor Vehicle Theft		0	0	
Robbery		0	0	
Stolen Property Offenses		0	0	
Theft - Pocket-picking		0	0	0
Theft - Purse Snatching		0	0	0
Theft - Shoplifting		0	0	0
Theft From Building		0	0	
Theft From Coin Machine	0	0	0	
Theft From Motor Vehicle		0	0	
Theft of Motor Vehicle Parts	0	0	0	
Theft - All Other Larceny		0	0	
Crimes Against Society	ı	U	U	Ü
	0	0	0	0
Drug/Narcotic Violations	0	0	0	0
Drug/Narcotic Equipment Violations	0	0	0	0
Gambling - Betting/Wagering	0	0	0	0
Gambling - Operating/Promoting	0	0	0	0
Gambling - Equipment Violations	0	0	0	0
Gambling - Sports Tampering	0	0	0	0
Pornography/Obscene Material	0	0	0	0
Prostitution	'			0
	0	0	0	
Prostitution Assisting/Promoting Weapon Law Violations	0 0	0	0	0



Warriors' Path State Park - 2008

2007 Population Estimate	N/A
Offense Overview	
Offense Total	13
Number Cleared	2
Percent Cleared	15.38 %
Group A Crimes per 100,000 population	N/A
Arrest Overview	
Total Arrests	2
Adult Arrests	2
Juvenile Arrests	0
Unknown Age	0
Arrests per 100,000 population	N/A
Average number offenses/incident	1.00

Domestic Violence Victims		
Offense	Reported	Cleared
Murder	0	0
Aggravated Assault	0	0
Simple Assault	2	2
Intimidation	0	0
Stalking	0	0
Forcible Rape	0	0
Forcible Sodomy	0	0
Sexual Assault W/Object	0	0
Forcible Fondling	0	0
Incest	0	0
Statutory Rape	0	0
Kidnaping/Abduction	0	0
Total	2	2

TIBRS Group B Arrests		
Offense	Adult	Juvenile
Bad Checks	0	0
Curfew/Vagrancy	0	0
Disorderly Conduct	0	0
DUI	0	0
Drunkenness	0	0
Family-Non Violent	0	0
Liquor Law Violations	0	0
Peeping Tom	0	0
Runaway	0	0
Trespass	0	0
All Other Offenses	0	0
Total Group B	0	0

	Offenses		Arrests	
TIBRS Group A Offenses	Reported	Cleared	Adult	Juvenile
Crimes Against Persons				
Murder	0	0	0	0
Negligent Manslaughter	0	0	0	0
Kidnaping/Abduction	0	0	0	0
Forcible Rape	0	0	0	0
Forcible Sodomy	0	0	0	0
Sexual Assault W/Object	0	0	0	0
Forcible Fondling	o	0	0	0
Incest	0	0	0	0
Statutory Rape	o	0	0	0
Aggravated Assault	0	0	0	0
Simple Assault	2	2	2	0
Intimidation	0	0	0	0
Stalking	0	0	0	0
Crimes Against Property				
Arson	0	0	0	0
Bribery	0	0	0	0
Burglary	0	0	0	0
Counterfeiting/Forgery	0	0	0	0
Destruction/Damage/Vandalism	4	0	0	0
 Embezzlement	0	0	0	0
Extortion/Blackmail	0	0	0	0
Fraud - False Pretenses	0	0	0	0
Fraud - Credit Card/ATM	0	0	0	0
Fraud - Impersonation	0	0	0	0
Fraud - Welfare	0	0	0	0
Fraud - Wire	0	0	0	0
Motor Vehicle Theft	0	0	0	0
Robbery	0	0	0	0
Stolen Property Offenses	0	0	0	0
Theft - Pocket-picking	0	0	0	0
Theft - Purse Snatching	0	0	0	0
Theft - Shoplifting		0	0	0
Theft From Building	0	0	0	0
Theft From Coin Machine		0	0	0
Theft From Motor Vehicle		0	0	0
Theft of Motor Vehicle Parts	0	0	0	0
Theft - All Other Larceny	6	0	0	0
Crimes Against Society				
Drug/Narcotic Violations	0	0	0	0
Drug/Narcotic Equipment Violations		0	0	0
Gambling - Betting/Wagering		0	0	0
Gambling - Detaing/Wagering Gambling - Operating/Promoting		0	0	0
Gambling - Equipment Violations		0	0	
Gambling - Sports Tampering		0	0	0
Pornography/Obscene Material	0	0	0	0
Prostitution	0	0	0	0
Prostitution Assisting/Promoting	0	0		
Weapon Law Violations	0	0	0	0
	13	2	2	0
Total Group A Offenses	13	2	2	"



APPENDIX



TIBRS Group A Offense Definitions

Arson – To unlawfully and intentionally damage, or attempt to damage, any real or personal property by fire or incendiary device.

Assault Offenses – An unlawful attack by one person on another.

Aggravated Assault – An unlawful attack by one person upon another wherein the offender uses a weapon or displays it in a threatening manner, or the victim suffers obvious severe or aggravated bodily injury involving apparent broken bones, loss of teeth, possible internal injury, severe laceration or loss of consciousness.

Simple Assault – An unlawful physical attack by one person upon another where neither the offender displays a weapon, nor the victim suffers obvious severe or aggravated bodily injury involving apparent broken bones, loss of teeth, possible internal injury, severe laceration or loss of consciousness.

Intimidation – To unlawfully place another person in reasonable fear of bodily harm through the use of threatening words and/or other conduct, but without displaying a weapon or subjecting the victim to actual physical attack.

Stalking – To intentionally and repeatedly follow or harass another person in such a manner as would cause that person to be in reasonable fear of being assaulted, suffering bodily injury or death.

Bribery – The offering, giving, receiving or soliciting of any thing of value (i.e., a bribe, gratuity or kickback) to sway the judgment or action of a person in a position of trust or influence.

Burglary/Breaking and Entering – The unlawful entry into a building or other structure with the intent to commit a felony or a theft.

Counterfeiting/Forgery – The altering, copying or imitation of something, without authority or right, with the intent to deceive or defraud by passing the copy or thing altered or imitated as that which is original or genuine; or the selling, buying or possession of an altered, copied or imitated thing with the intent to deceive or defraud.

Destruction/Damage/Vandalism of Property – To willfully or maliciously destroy, damage, deface or otherwise injure real or personal property without the consent of the owner or the person having custody or control of it.

Drug/Narcotic Offenses – The violation of laws prohibiting the production, distribution, and/or use of certain controlled substances and the equipment or devices utilized in their preparation and/or use.

Drug/Narcotic Violations – The unlawful cultivation, manufacture, distribution, sale, purchase, use, possession, transportation or importation of any controlled drug or narcotic substance.



Drug/Narcotic Offenses (continued)

Drug Equipment Violations – The unlawful manufacture, sale, purchase, possession or transportation of equipment or devices utilized in preparing and/or using drugs or narcotics.

Embezzlement – The unlawful misappropriation by an offender to his/her own use or purpose of money, property, or some other thing of value entrusted to his/her care, custody or control.

Extortion/Blackmail – To unlawfully obtain money, property, or any other thing of value, either tangible or intangible, through the use or threat of force, misuse of authority, threat of criminal prosecution, threat of destruction of reputation or social standing or though other coercive means.

Fraud Offenses – The intentional perversion of the truth for the purpose of inducing another person or other entity in reliance upon it to part with some thing of value or surrender a legal right.

False Pretenses/Swindle/Confidence Game – The intentional misrepresentation of existing facts or conditions, or the use of some other deceptive scheme or device to obtain money, goods, or other things of value.

Credit Card/Automatic Teller Machine Fraud – The unlawful use of a credit or debit card or automatic teller machine for fraudulent purposes.

Impersonation – Falsely representing one's identity or position, and acting in the character or position thus unlawfully assumed, to deceive others and thereby gain a profit or advantage, enjoy some right or privilege, or subject another person or entity to an expense, charge, or liability which would not have otherwise been incurred.

Welfare Fraud – The use of deceitful statements, practices or devices to unlawfully obtain welfare benefits.

Wire Fraud – The use of an electric or electronic communications facility to intentionally transmit a false and/or deceptive message in furtherance of a fraudulent activity.

Gambling Offenses – To unlawfully bet or wager money or something else of value; assist, promote or operate a game of chance for money or some other stake; possess or transmit wagering information; manufacture, sell, purchase, possess or transport gambling equipment, devices or goods; or tamper with the outcome of a sporting event or contest to gain a gambling advantage.

Betting/Wagering – To unlawfully stake money or something else of value on the happening of an uncertain event or on the ascertainment of a fact in dispute.

Operating/Promoting/Assisting Gambling – To unlawfully operate, promote or assist in the operation of a game of chance, lottery or other gambling activity.

Gambling Equipment Violations – To unlawfully manufacture, sell, buy, possess or transport equipment, devices and/or goods used for gambling purposes.

Sports Tampering – To unlawfully alter, meddle in or otherwise interfere with a sporting contest or event for the purpose of gaining a gambling advantage.



Homicide Offenses

Murder and Nonnegligent Manslaughter – The willful (<u>nonnegligent</u>) killing of one human being by another.

Negligent Manslaughter – The killing of another person through negligence.

Justifiable Homicide – The killing of a perpetrator of a serious criminal offense by a peace officer in the line of duty; or the killing, during the commission of a serious criminal offense, of the perpetrator by a private individual.

* Justifiable homicide is not an actual offense, is not considered a crime and is not included in an agency's crime counts.

Kidnapping/Abduction – The unlawful seizure, transportation, and/or detention of a person against his/her will, or of a minor without the consent of his/her custodial parent(s) or legal guardian.

Larceny/Theft Offenses – The unlawful taking, carrying, leading or riding away of property from the possession, or constructive possession, of another person.

Pocket-Picking – The theft of articles from another person's physical possession by stealth where the victim does not become immediately aware of the theft.

Purse Snatching – The grabbing or snatching of a purse, handbag, etc., from the physical possession of another person.

Shoplifting – The theft, by someone other than an employee of the victim, of goods or merchandise exposed for sale.

Theft from Building – A theft from within a building which is either open to the general public or of which the offender has legal access.

Theft from Coin-Operated Machine or Device – A theft from a machine or device which is operated or activated by the use of coins.

Theft from Motor Vehicle – The theft of articles from a motor vehicle, whether locked or unlocked.

Theft of Motor Vehicle Parts or Accessories – The theft of any part or accessory affixed to the interior or exterior of a motor vehicle in a manner which would make the item an attachment of the vehicle or necessary for its operation.

All Other Larceny – All thefts which do not fit any of the definitions of the specific subcategories of Larceny/Theft listed above.

Motor Vehicle Theft - The theft of a motor vehicle.

Pornography/Obscene Material – The violation of laws or ordinances prohibiting the manufacture, publishing, sale, purchase or possession of sexually explicit material, e.g., literature, photographs, etc.



Prostitution Offenses

Prostitution – To unlawfully engage in sexual relations for profit.

Assisting or Promoting Prostitution – To solicit customers or transport persons for prostitution purposes; to own, manage or operate a dwelling or other establishment for the purpose of providing a place where prostitution is performed; or to otherwise assist or promote prostitution.

Robbery – The taking, or attempting to take, anything of value under confrontational circumstances from the control, custody or care of another person by force or threat of force or violence, and/or by putting the victim in fear of immediate harm.

Sex Offenses, Forcible – Any sexual act directed against another person, forcibly and/or against that person's will; or not forcibly or against the person's will where the victim is incapable of giving consent.

Forcible Rape – The carnal knowledge of a person, forcibly and/or against that person's will; or not forcibly or against the person's will where the victim is incapable of giving consent because of his/her youth or because of his/her temporary or permanent mental or physical incapacity.

Forcible Sodomy – Oral or anal sexual intercourse with another person, forcibly and/or against that person's will; or not forcibly or against the person's will where the victim is incapable of giving consent because of his/her youth or because of his/her temporary or permanent mental or physical incapacity.

Sexual Assault With An Object – To use an object or instrument to unlawfully penetrate, however slightly, the genital or anal opening of the body of another person, forcibly and/or against that person's will; or not forcibly or against the person's will where the victim is incapable of giving consent because of his/her youth or his/her temporary or permanent mental or physical incapacity.

Forcible Fondling – The touching of the private body parts of another person for the purpose of sexual gratification, forcibly and/or against that person's will; or not forcibly or against the person's will where the victim is incapable of giving consent because of his/her youth or because of his/her temporary or permanent mental or physical incapacity.

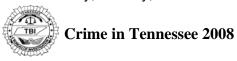
Sex Offenses, Nonforcible – Unlawful, Nonforcible sexual intercourse.

Incest – Nonforcible sexual intercourse between persons who are related to each other within the degrees wherein marriage is prohibited by law.

Statutory Rape – Nonforcible sexual intercourse with a person who is under the statutory age of consent.

Note: By Tennessee Statute the victim must be between ages 13-17 and the offender must be at least four years older for an offense to be classified as Statutory Rape.

Stolen Property Offense – Receiving, buying, selling, possessing, concealing or transporting any property with the knowledge that it has been unlawfully taken, as by burglary, embezzlement, fraud, larceny, robbery, etc.



Weapon Law Violations – The violation of laws or ordinances prohibiting the manufacture, sale, purchase, transportation, possession, concealment or use of firearms, cutting instruments, explosives, incendiary devices or other deadly weapons. This category includes violations such as the manufacture, sale or possession of deadly weapons; carrying deadly weapons, concealed or openly; using, manufacturing, etc., silencers; and furnishing deadly weapons to minors.

TIBRS Group B Offense Definitions

There are eleven Group B offense categories and they encompass all of the crimes which are not Group A offenses, with the exception of most traffic offenses which TIBRS does not collect information on.

Bad Checks – Knowingly and intentionally writing and/or negotiating checks drawn against insufficient or nonexistent funds.

Curfew/Loitering/Vagrancy Violations – The violation of a court order, regulation, ordinance or law requiring the withdrawal of persons from the streets or other specified areas; prohibiting persons from remaining in an area or place in an idle or aimless manner; or prohibiting persons from going from place to place without visible means of support.

Disorderly Conduct – Any behavior that tends to disturb the public peace or decorum, scandalize the community or shock the public sense of morality.

Driving Under the Influence – Driving or operating a motor vehicle or common carrier while mentally or physically impaired as the result of consuming an alcoholic beverage or using a drug or narcotic.

Drunkenness – To drink alcoholic beverages to the extent that one's mental faculties and physical coordination are substantially impaired.

Family Offense, Nonviolent – Unlawful, nonviolent acts by a family member (or legal guardian) which threaten the physical, mental or economic well-being or morals of another family member and which are not classifiable as other offenses, such as Assault, Incest, Statutory Rape, etc.

Liquor Law Violations – The violation of laws or ordinances prohibiting the manufacture, sale, purchase, transportation, possession or use of alcoholic beverages.

Peeping Tom – To secretly look though a window, doorway, keyhole or other aperture for the purpose of voyeurism.

Runaway – A person under 18 years of age who has left home without the permission of his/her parent(s) or legal guardian.

Trespass of Real Property – To unlawfully enter land, a dwelling or other real property.

All Other Offenses – All crimes which are not Group A offenses and not included in one of the specifically named Group B crime categories listed above.

Crime in Tennessee 2008

Includes: Contempt of Court, Failure to Appear, Violation of Probation / Parole.

Glossary of Terms and Definitions

Bias Motivation Data element collecting hate or bias motivated crime information.

CSU Crime Statistics Unit – TBI unit responsible for day to day operations

of Tennessee Incident Based Reporting System Program.

Element A component or part of any given criminal incident.

Exceptional Clearance An incident is cleared by exceptional means when circumstances

beyond law enforcement control prevents a physical arrest. The

offender is known as is his/her location.

FBI Federal Bureau of Investigation

Group A Offense Twenty-two classifications of crime categories comprised of 47

separate criminal offenses.

Group B Offense Eleven classifications of activities that violate state statutes or local

ordinances that are reported to TIBRS when an arrest is made.

Incident An incident is defined as all offenses committed by one or more

offenders acting in concert and occurring at the same time and place.

LEIC Law Enforcement Information Coordinator – staff at the TBI CSU that

conduct audits, training and monitor quality control issues.

LEOKA Law Enforcement Officer Killed or Assaulted – a national program that

collects information on any incidents involving an assault or killing of a

law enforcement official.

Multiple Arrest Indicator A field used if investigation determines that the current arrestee

committed other unsolved crimes and will be charged with those

crimes.

NIBRS National Incident Based Reporting System – the FBI's system to

collect crime statistics information in an incident based format.

Offense Criminal Activity that has been identified and reported to TIBRS in the

established format.

ORI Number A 9-character number used as an agency identifier assigned by the

FBI.

RAC Reporting Agency Coordinator – the person designated to be the local

agency contact for the TIBRS program.

Summary System A system of reporting eight index crimes to the FBI's Uniform Crime

Reporting system. The system collects information in the aggregate or

summary format instead of incident based. Only the most serious

crime in an incident is reported.



Glossary of Terms and Definitions (continued)

TBI Tennessee Bureau of Investigation

TIBRS Tennessee Incident Based Reporting System – the state system for

collection of crime statistics information in an incident based format.

TCA Tennessee Code Annotated

UCR Uniform Crime Reporting – the national system for collection of crime

statistics based upon standard offense definitions.

Units of Count - Offense

The units of count principles are based upon FBI practices and conform to national standards for counting offenses.

Crimes Against Persons – Homicide, Assaults, Sex Offenses (forcible and non forcible), Kidnapping. Each victim equals one offense. Example – an incident involving an aggravated assault with two victims will be counted as two aggravated assaults.

Crimes Against Property – Each offense counts as one occurrence with the exception of Motor Vehicle Theft which is the count of the number of vehicles stolen.

Crimes Against Society – Each offense counts as one occurrence. Example – one drug narcotic violation counts as one offense.

Units of Count - Clearances

The units of count for clearances are based upon FBI practices and conform to national standards for counting clearances. Example – one arrest or exceptional clearance will clear all offenses in the incident.

Other resources available at the link below:

http://www.tbi.state.tn.us/divisions/isd csu.htm

TIBRS Data Collection Manual TIBRS Error Manual

Updated statistics may be found at www.tncrimeonline.com by clicking on the Public Website – Crime Statistics link.

