A Statistical Summary of Crimes Reported on The Campuses of All Tennessee Institutions of Higher Education



Prepared By The Tennessee Bureau of Investigation Crime Statistics Unit

**Released April 2008** 

**TENNESSEE BUREAU OF INVESTIGATION** 



901 R.S. Gass Boulevard Nashville, Tennessee 37216-2639 (615) 744-4000 TDD (615) 744-4001



Mark Gwyn Director

PHIL BREDESEN Governor

April 1, 2008

Ladies and Gentlemen:

Pursuant to the 1989 "College and University Security Information Act" (Public Chapter No. 317) enacted by the General Assembly, the Tennessee Bureau of Investigation is publishing the annual Crime on Campus Report. This report presents the nature, volume, and extent of reported crime on the campuses and in the housing of Tennessee colleges and universities during calendar year 2007.

The report is based on data submitted to the TBI through the Tennessee Incident Based Reporting System (TIBRS) program that collects data on all crimes occurring in Tennessee. All law enforcement agencies as well as colleges and universities are mandated to report crime statistics to the TBI. This report is produced from the TIBRS program and comparison statistics are included.

This report will hopefully assist law enforcement, institution administrations, and government officials in planning their efforts in the fight against crime and continue to create an awareness that crime exists as a threat in our communities. The threats to society by criminal activity must be addressed by efforts from all law-abiding citizens as well as law enforcement agencies.

I wish to express my appreciation to all institutions of higher learning that consistently support a unified crime reporting system in Tennessee. The Bureau urges all Tennesseans to continue to cooperate in reporting crime and in applying crime prevention strategies.

Sincerel Mark Gwyn Director



#### I. Introduction

#### A. Crime on Campus Program

The "Crime on Campus" reporting program is operated pursuant to the requirements of the "College and University Security Information Act", (T.C.A. § 49-7-2201, *et. seq.*) enacted by the General Assembly of the State of Tennessee, effective July 1, 1989. The Act requires each institution of higher education to report to the Tennessee Bureau of Investigation data relating to crimes occurring on the campus and in student housing. The Bureau is required to prescribe the reporting form and format for the collection of such data and to publish an annual report of the results of such data submissions from each institution. The Tennessee Incident Based Reporting System (TIBRS) offense classifications are based on FBI definitions, which are used as the national standard for statistical crime reporting.

The primary objective of the reporting program is to inform the Governor, the State and Local Government Committees and the Education Committees of the Tennessee House of Representatives and Senate, the General Assembly, other government officials, and the public as to the nature and extent of crime on the campuses of Tennessee's institutions of higher education. Such a report will also provide law enforcement administrators with criminal statistics for administrative and operational purposes.

The "Crime on Campus Report" was compiled using TIBRS for the eighth time. TIBRS offers the advantage of more accurate reporting of crime statistics than the UCR summary system, which was used in the past. The main difference between TIBRS and UCR summary reporting is that TIBRS will allow more than one crime to be reported per incident, and the UCR summary system allowed the entry of only the most serious crime to be reported. The two systems also differ in the way offenses are defined. Homicide, assault and larceny, for example, are broken down into subcategories in TIBRS while they are established as broad categories in UCR summary reporting. Suicide and attempted suicide, which were collected in UCR summary reports under the *other* category, are not collected under TIBRS. The 2007 Crime on Campus Report includes sections for both analysis and comparison of offenses by year. The definitions of TIBRS Group A offenses will be found in Appendix A and the definitions for TIBRS Group B offenses will be found in Appendix B. Due to FBI reporting procedures, this report only includes Group B incidents for which there was a clearance by arrest, summons or citation.

#### **B.** Calculation of Rates

1. **Crime Rate** – Campus population data is tabulated, as shown on the individual institution summaries which follow, based on the 2007 fall term campus population. Such population data takes into account all full-time equivalent (FTE) undergraduate and graduate students, faculty personnel and security personnel. The rate is calculated per offense category by computing the number of offenses per 1,000 persons included in the campus population, and is computed using the following formula:

<u>Offenses Reported</u> Crime Rate = Total Campus Population X 1,000

2. **Clearance Rate** – The percentage of offenses which were cleared is the ratio of "Offenses Cleared" to "Actual Offenses Reported". It is expressed as a percentage and is computed using the following formula:

Percentage Cleared = Offenses Reported X 100

#### C. Institution Incident Reports

Each report reflects data for the period of January through December 2007, unless otherwise noted. This report reflects fall term campus population and is based on the data provided to the TBI by each institution each month. The monthly reports submitted to TBI are stored in a repository by the Crime Statistics Unit.

#### D. Off-Campus Reports

T.C.A. § 49-7-2205 states that "The crime statistics shall also include crime data compilations, where available, for crimes against the students of institutions of higher education that are committed within the county where such school is located. Such information shall be taken from incidence/complaint report forms used by state, county and municipal law enforcement agencies that are submitted pursuant to T.C.A. § 38-10-102, or voluntarily for purposes of this part. Said incidence/complaint forms shall, when applicable, indicate whether the victim is a student attending an institution of higher education that is located in the county in which the crime occurred and the name of the school attended by such student."

This law became effective January 1, 1994, and reports are included that were submitted by local law enforcement for calendar year 2007.

#### II. Overview of Reported Offenses

The total number of offenses reported on Tennessee's campuses decreased 12.6% from 2006 to 2007 with 7,371 offenses being reported in 2007 and 8,425 reported in 2006. There was a decrease of 1.4% from 2005 to 2006 with 8,541 offenses reported in 2005 compared to 8,425 offenses reported in 2006. Between 2005 and 2004, the number of offenses reported decreased 2.3%. Personnel at all colleges/universities have to meet a minimum training requirement each year for TIBRS certification.

Colleges and universities that reported the largest number of offenses during 2007 were contacted and asked for possible reasons for the significant decrease. The responses received from the institutions indicated a proactive response to crime prevention. Many institutions installed card readers on building access points, installed additional security cameras, hired more patrol officers, increased patrols, assigned officers to fixed posts and increased enforcement of trespass statutes. One college launched a Community Relations Unit that targeted residential hall staff and fraternal organizations and educated them in awareness programs regarding alcohol and drug issues, as well as personal safety and crime prevention. Another college installed over 300 web based cameras and worked with the local police department to develop an increased patrol policy in the areas surrounding their campus. The individual college or university should be contacted for specific explanations on changes in their crime numbers.

Larceny/Theft offenses continue to comprise the largest percentage of offenses reported with 34.4% in 2007. This category has demonstrated a consistent trend since 2004. Larceny/Theft offenses comprised 34.8% of the reported offenses in 2004, 34.3% in 2005, 34.8% in 2006 and as highlighted above 34.4% for the year ending 2007.

Drug/Narcotic offenses decreased 10.8% overall, with Drugs/Narcotics violations decreasing 8.9%, and Drug Equipment Violations decreasing 14.0%.

The reported number of Rapes increased from 21 reported in 2006 to 25 reported during 2007. Reported Robbery offenses decreased by 42.2% with 26 offenses reported in 2007 compared to 45 reported offenses in 2006.

During 2007, one Murder/Nonnegligent Manslaughter and one Negligent Manslaughter were reported to TIBRS.

Reported crimes occurring off campus continued to increase. This change may be attributed in part to the increased awareness of law enforcement departments to identify college students who are victims of crime occurring off campus. In 2007, law enforcement departments submitting monthly data to the TIBRS program covered 100% of the state's population.

#### Crime on Campus, Comparison Of Offenses by Year Total Number of Offenses Reported, 2004-2007, By Offense

Offense	Offense	Ī	otal Offens	ses Reporte	ed	P	ercent Chang	<u>qe</u>	<u>0</u>	ffense as %	of Total	
Code	Category	2004	2005	2006	2007	2004-2005	2005-2006	2006-2007	2004	2005	2006	2007
	Group A Offenses											
200	Arson	15	27	26	17	80.0%	-3.7%	-34.6%	0.2%	0.3%	0.3%	0.2%
	Assault Offenses	777	732	725	683	-5.8%	-1.0%	-5.8%	8.9%	8.6%	8.6%	9.3%
13A	Aggravated Assault	76	64	70	76	-15.8%	9.4%	8.6%	0.9%	0.7%	0.8%	1.0%
13B	Simple Assault	369	358	373	345	-3.0%	4.2%	-7.5%	4.2%	4.2%	4.4%	4.7%
13C	Intimidation	321	286	265	238	-10.9%	-7.3%	-10.2%	3.7%	3.3%	3.1%	3.2%
13D	Stalking	11	24	17	24	118.2%	-29.2%	41.2%	0.1%	0.3%	0.2%	0.3%
510	Bribery	0	1	0	0	100.0%	-100.0%	0.0%	0.0%	0.0%	0.0%	0.0%
220	Burglary/ Breaking & Entering	512	606	545	423	18.4%	-10.1%	-22.4%	5.9%	7.1%	6.5%	5.7%
250	Counterfeiting/Forgery	52	56	45	17	7.7%	-19.6%	-62.2%	0.6%	0.7%	0.5%	0.2%
290	Destruction/Damage/Vandalism	1,117	1,044	1,174	915	-6.5%	12.5%	-22.1%	12.8%	12.2%	13.9%	12.4%
	Drug/Narcotic Offenses	521	660	591	527	26.7%	-10.5%	-10.8%	6.0%	7.7%	7.0%	7.1%
35A	Drugs/Narcotics Violation	342	418	369	336	22.2%	-11.7%	-8.9%	3.9%	4.9%	4.4%	4.6%
35B	Drug Equipment Violation	179	242	222	191	35.2%	-8.3%	-14.0%	2.0%	2.8%	2.6%	2.6%
270	Embezzlement	16	20	7	23	25.0%	-65.0%	228.6%	0.2%	0.2%	0.1%	0.3%
210	Extortion/Blackmail	2	0	5	1	-100.0%	500.0%	-80.0%	0.0%	0.0%	0.1%	0.0%
	Fraud Offenses	175	147	116	86	-16.0%	-21.1%	-25.9%	2.0%	1.7%	1.4%	1.2%
26A	False Pretenses/Swindle/Con	26	41	32	26	57.7%	-22.0%	-18.8%	0.3%	0.5%	0.4%	0.4%
26B	Credit Card/ATM	34	35	30	25	2.9%	-14.3%	-16.7%	0.4%	0.4%	0.4%	0.3%
26C	Impersonation	114	66	49	33	-42.1%	-25.8%	-32.7%	1.3%	0.8%	0.6%	0.4%
26D	Welfare Fraud	1	0	0	0	-100.0%	0.0%	0.0%	0.0%	0.0%	0.0%	0.0%
26E	Wire Fraud	0	5	5	2	500.0%	0.0%	-60.0%	0.0%	0.1%	0.1%	0.0%
	Gambling Offenses	0	1	2	1	100.0%	100.0%	-50.0%	0.0%	0.0%	0.0%	0.0%
39A	Betting/Wagering	0	1	2	1	100.0%	100.0%	-50.0%	0.0%	0.0%	0.0%	0.0%
39B	Operation/Promoting/Assisting	0	0	0	0	0.0%	0.0%	0.0%	0.0%	0.0%	0.0%	0.0%
39C	Gambling Equipment Violation	0	0	0	0	0.0%	0.0%	0.0%	0.0%	0.0%	0.0%	0.0%
39D	Sports Tampering	0	0	0	0	0.0%	0.0%	0.0%	0.0%	0.0%	0.0%	0.0%
	Homicide Offenses	0	1	0	2	100.0%	-100.0%	200.0%	0.0%	0.0%	0.0%	0.0%
09A	Murder/Nonnegligent Manslaughter	0	1	0	1	100.0%	-100.0%	100.0%	0.0%	0.0%	0.0%	0.0%
09B	Negligent Manslaughter	0	0	0	1	0.0%	0.0%	100.0%	0.0%	0.0%	0.0%	0.0%
100	Kidnapping/Abduction	1	3	4	4	200.0%	33.3%	0.0%	0.0%	0.0%	0.0%	0.1%
	Larceny/Theft Offenses	3,047	2,932	2,929	2,538	-3.8%	-0.1%	-13.3%	34.8%	34.3%	34.8%	34.4%
23A	Pocket-Picking	12	18	6	10	50.0%	-66.7%	66.7%	0.1%	0.2%	0.1%	0.1%
23B	Purse-Snatching	6	3	10	8	-50.0%	233.3%	-20.0%	0.1%	0.0%	0.1%	0.1%
23C	Shoplifting	23	19	36	27	-17.4%	89.5%	-25.0%	0.3%	0.2%	0.4%	0.4%
23D	Theft from Building	1,758	1,598	1,673	1,240	-9.1%	4.7%	-25.9%	20.1%	18.7%	19.9%	16.8%
23E	Theft from Coin Machine	43	32	48	67	-25.6%	50.0%	39.6%	0.5%	0.4%	0.6%	0.9%
23F	Theft from Motor Vehicle	510	452	475	474	-11.4%	5.1%	-0.2%	5.8%	5.3%	5.6%	6.4%
23G	Theft of Vehicle Parts	369	434	312	227	17.6%	-28.1%	-27.2%	4.2%	5.1%	3.7%	3.1%
23H	All Other Larceny	326	376	369	485	15.3%	-1.9%	31.4%	3.7%	4.4%	4.4%	6.6%

#### Crime on Campus, Comparison Of Offenses by Year


Offense	Offense	1	otal Offen	ses Report	ed	P	ercent Chang	<u>qe</u>	0	ffense as %	of Total	
Code	Category	2004	2005	2006	2007	2004-2005	2005-2006	2006-2007	2004	2005	2006	2007
240	Motor Vehicle Theft	168	143	98	84	-14.9%	-31.5%	-14.3%	1.9%	1.7%	1.2%	1.1%
370	Pornography/Obscene Material	4	3	4	4	-25.0%	33.3%	0.0%	0.0%	0.0%	0.0%	0.1%
	Prostitution Offenses	0	0	0	0	0.0%	0.0%	0.0%	0.0%	0.0%	0.0%	0.0%
40A	Prostitution	0	0	0	0	0.0%	0.0%	0.0%	0.0%	0.0%	0.0%	0.0%
40B	Assisting/Promotion Prostitution	0	0	0	0	0.0%	0.0%	0.0%	0.0%	0.0%	0.0%	0.0%
120	Robbery	26	31	45	26	19.2%	45.2%	-42.2%	0.3%	0.4%	0.5%	0.4%
	Sex Offenses, Forcible	35	37	39	40	5.7%	5.4%	2.6%	0.4%	0.4%	0.5%	0.5%
11A	Forcible Rape	18	16	21	25	-11.1%	31.3%	19.0%	0.2%	0.2%	0.2%	0.3%
11B	Forcible Sodomy	1	1	3	1	0.0%	200.0%	-66.7%	0.0%	0.0%	0.0%	0.0%
11C	Sexual Assault with an Object	0	0	0	3	0.0%	0.0%	300.0%	0.0%	0.0%	0.0%	0.0%
11D	Forcible Fondling	16	20	15	11	25.0%	-25.0%	-26.7%	0.2%	0.2%	0.2%	0.1%
	Sex Offenses, Nonforcible	0	0	4	1	0.0%	400.0%	-75.0%	0.0%	0.0%	0.0%	0.0%
36A	Incest	0	0	0	0	0.0%	0.0%	0.0%	0.0%	0.0%	0.0%	0.0%
36B	Statutory Rape	0	0	4	1	0.0%	400.0%	-75.0%	0.0%	0.0%	0.0%	0.0%
280	Stolen Property Offenses	14	14	14	8	0.0%	0.0%	-42.9%	0.2%	0.2%	0.2%	0.1%
520	Weapon Law Violations	55	48	65	45	-12.7%	35.4%	-30.8%	0.6%	0.6%	0.8%	0.6%
	Group B Offenses											
90A	Bad Checks	0	0	5	0	0.0%	100.0%	-100.0%	0.0%	0.0%	0.1%	0.0%
90B	Curfew/Loitering/Vagrancy	14	13	3	2	-7.1%	-333.3%	-33.3%	0.2%	0.2%	0.0%	0.0%
90C	Disorderly Conduct	83	92	116	120	10.8%	20.7%	3.4%	0.9%	1.1%	1.4%	1.6%
90D	Driving Under the Influence	194	165	182	189	-14.9%	9.3%	3.8%	2.2%	1.9%	2.2%	2.6%
90E	Drunkenness	191	236	305	385	23.6%	22.6%	26.2%	2.2%	2.8%	3.6%	5.2%
90F	Family Offenses, Nonviolent	2	1	3	2	-50.0%	66.7%	-33.3%	0.0%	0.0%	0.0%	0.0%
90G	Liquor Law Violation	1,232	1,247	1,102	977	1.2%	-13.2%	-11.3%	14.1%	14.6%	13.1%	13.3%
90H	Peeping Tom	2	1	0	0	-50.0%	-100.0%	0.0%	0.0%	0.0%	0.0%	0.0%
901	Runaway	2	1	0	2	-50.0%	-100.0%	200.0%	0.0%	0.0%	0.0%	0.0%
90J	Trespass of Real Property	188	175	217	192	-6.9%	19.4%	-11.5%	2.2%	2.0%	2.6%	2.6%
90Z	All Other Offenses	299	104	54	57	-65.2%	-92.6%	5.6%	3.4%	1.2%	0.6%	0.8%
	Total Offenses for the Year	8,744	8,541	8,425	7,371	-2.3%	-1.4%	-12.5%	100.0%	100.0%	100.0%	100.0%

#### Non-Violent Crime Comparison

Offense	Offense	Tot	al Offens	es Repoi	rted	P	ercent Chan	ge
Code	Category	2004	2005	2006	2007	2004-2005	2005-2006	2006-2007
200	Arson	15	27	26	17	80.0%	-3.7%	-34.6%
13B	Simple Assault	369	358	373	345	-3.0%	4.2%	-7.5%
13C	Intimidation	321	286	265	238	-10.9%	-7.3%	-10.2%
13D	Stalking	11	24	17	24	118.2%	-29.2%	41.2%
510	Bribery	0	1	0	0	100.0%	-100.0%	0.0%
220	Burglary/ Breaking & Entering	512	606	545	423	18.4%	-10.1%	-22.4%
250	Counterfeiting/Forgery	52	56	45	17	7.7%	-19.6%	-62.2%
290	Destruction/Damage/Vandalism	1,117	1,044	1,174	915	-6.5%	12.5%	-22.1%
35A	Drugs/Narcotics Violation	342	418	369	336	22.2%	-11.7%	-8.9%
35B	Drug Equipment Violation	179	242	222	191	35.2%	-8.3%	-14.0%
270	Embezzlement	16	20	7	23	25.0%	-65.0%	228.6%
210	Extortion/Blackmail	2	0	5	1	-100.0%	500.0%	-80.0%
26A	False Pretenses/Swindle/Con	26	41	32	26	57.7%	-22.0%	-18.8%
26B	Credit Card/ATM	34	35	30	23	2.9%	-14.3%	-23.3%
26C	Impersonation	114	66	49	33	-42.1%	-25.8%	-32.7%
26D	Welfare Fraud	1	0	0	0	-100.0%	0.0%	0.0%
26E	Wire Fraud	0	5	5	2	500.0%	0.0%	-60.0%
39A	Betting/Wagering	0	1	2	1	100.0%	100.0%	-50.0%
39B	Operation/Promoting/Assisting	0	0	0	0	0.0%	0.0%	0.0%
39C	Gambling Equipment Violation	0	0	0	0	0.0%	0.0%	0.0%
39D	Sports Tampering	0	0	0 0	0	0.0%	0.0%	0.0%
09B	Negligent Manslaughter	Õ	0	0	1	0.0%	0.0%	100.0%
23A	Pocket-Picking	12	18	6	10	50.0%	-66.7%	66.7%
23B	Purse-Snatching	6	3	10	8	-50.0%	233.3%	-20.0%
23C	Shoplifting	23	19	36	27	-17.4%	89.5%	-25.0%
23D	Theft from Building	1,758	1,598	1,673	1,240	-9.1%	4.7%	-25.9%
23E	Theft from Coin Machine	43	32	48	67	-25.6%	50.0%	39.6%
23F	Theft from Motor Vehicle	510	452	475	474	-11.4%	5.1%	-0.2%
23G	Theft of Vehicle Parts	369	434	312	227	17.6%	-28.1%	-27.2%
230 23H	All Other Larceny	326	376	369	485	15.3%	-1.9%	31.4%
240	Motor Vehicle Theft	108	143	98	84	32.4%	-31.5%	-14.3%
370	Pornography/Obscene Material	4	3	4	4	-25.0%	33.3%	0.0%
40A	Prostitution	0	0	0	4 0	0.0%	0.0%	0.0%
40A 40B	Assisting/Promotion Prostitution	0	0	0	0	0.0%	0.0%	0.0%
36A	Incest	0	0	0	0	0.0%	0.0%	0.0%
36B	Statutory Rape	0	0	4	1	0.0%	400.0%	-75.0%
280	Stolen Property Offenses	14	14	14	8	0.0%	0.0%	-42.9%
520	Weapon Law Violations	55	48	65	45	-12.7%	35.4%	-30.8%
90A	Bad Checks	0	40	5	40 0	0.0%	500.0%	-100.0%
90B	Curfew/Loitering/Vagrancy	14	13	3	2	-7.1%	-76.9%	-33.3%
90C	Disorderly Conduct	83	92	116	120	10.8%	26.1%	3.4%
90C 90D	Driving Under the Influence	194	92 165	182	120	-14.9%	10.3%	3.4%
90D 90E	Drunkenness	194	236	305	385	23.6%	29.2%	26.2%
90E 90F	Family Offenses, Nonviolent	2	230	305	2	-50.0%	29.2 %	-33.3%
90G	Liquor Law Violation	1,232	1,247	1,102	977	-30.0 %	-11.6%	-11.3%
90G 90H	Peeping Tom	2	1,247	0	0	-50.0%	-100.0%	0.0%
90H 90I	Runaway	2	1	0	2	-50.0%	-100.0%	200.0%
901 90J	Trespass of Real Property	∠ 188	175	217	2 192	-50.0% -6.9%	-100.0%	-11.5%
	All Other Offenses	299	175	54	192 57	-6.9% -65.2%	-48.1%	5.6%
90Z								

Offense	Offense	Тс	otal Offens	ses Report	ed	Percent Change 2006-2007
Code	Category	2004	2005	2006	2007	
13A	Aggravated Assault	76	64	70	76	8.6%
09A	Murder/Nonnegligent Manslaughter	0	1	0	1	100.0%
100	Kidnapping/Abduction	1	3	4	4	0.0%
120	Robbery	26	31	45	26	-42.2%
11A	Forcible Rape	18	16	21	25	19.0%
11B	Forcible Sodomy	1	1	3	1	-66.7%
11C	Sexual Assault with an Object	0	0	0	3	300.0%
11D	Forcible Fondling	16	20	15	11	-26.7%
	<b>Total Violent Crimes</b>	138	136	158	147	-7.0%

#### Violent Crime Comparison



### Aquinas College

GROUP A OFFENSES	Offenses	Rate per 1000.0	Clearances	% of Offenses Cleared
HOMICIDE OFFENSES (Total)	0		0	
Murder and Nonnegligent Manslaughter (09A)	0			
Negligent Manslaughter (09B)	0	0.0	-	0.0
KIDNAPPING/ ABDUCTION (100)	0	0.0	-	
SEX OFFENSES (FORCIBLE) (Total)	0		-	
Forcible Rape (11A)	0	0.0	-	
Forcible Sodomy (11B)	0	0.0		0.0
Sexual Assault With An Object (11C)	0	0.0	0	0.0
Forcible Fondling (11D)	0	0.0	0	0.0
ROBBERY(120)	0	0.0	0	0.0
ASSAULT OFFENSES (Total)	0	0.0	0	0.0
Aggravated Assault (13A)	0	0.0	0	0.0
Simple Assault (13B)	0	0.0	-	0.0
Intimidation (13C)	0	0.0	0	0.0
Stalking (13D)	0	0.0	0	0.0
ARSON (200)	0	0.0	0	0.0
EXTORTION/ BLACKMAIL (210)	0	0.0	0	0.0
BURGLARY/ BREAKING & ENTERING (220)	0	0.0	0	0.0
LARCENY/THEFT OFFENSES (Total)	0	0.0	0	0.0
Pocket-picking (23A)	0	0.0	-	0.0
Purse-snatching (23B)	0	0.0	0	0.0
Shoplifting (23C)	0	0.0	-	
Theft From Building (23D)	0	0.0	-	0.0
From Coin Operated Machine or Device (23E)	0	0.0		0.0
Theft From Motor Vehicle (23F)	0		-	0.0
Theft of Motor Vehicle Parts/Accessories (23G)	0	0.0	-	0.0
All Other Larceny (23H)	0	0.0	-	0.0
MOTOR VEHICLE THEFT (240)	0	0.0	-	0.0
COUNTERFEITING/ FORGERY (250)	0	0.0		
FRAUD OFFENSES (Total)	0	0.0		0.0
False Pretenses/Swindle/Confidence Game (26A)	0	0.0	-	0.0
Credit Card/Automatic Teller Fraud (26B)	0	0.0	-	0.0
Impersonation (26C) Welfare Fraud (26D)	0	0.0	-	
	-	0.0		0.0
Wire Fraud (26E)	0	0.0	-	0.0
EMBEZZLEMENT (270)	0	0.0	0	0.0
STOLEN PROPERTY OFFENSES (280)	0	0.0	0	0.0
DESTRUCTION/ DAMAGE/ VANDALISM (290)	0	0.0	0	0.0
DRUG/NARCOTIC VIOLATIONS (Total)	0	0.0	0	0.0
Drugs/Narcotics Violations (35A)	0	0.0	0	0.0
Drug Equipment Violations (35B)	0	0.0		0.0

GROUP A OFFENSES	Offenses	Rate per	Clearances	% of Offenses
		1000.0		Cleared
SEX OFFENSES (NONFORCIBLE) (Total)	0	0.0	0	0.0
Incest (36A)	0	0.0	0	0.0
Statutory Rape (36B)	0	0.0	0	0.0
PORNOGRAPHY/ OBSCENE MATERIAL (370)	0	0.0	0	0.0
GAMBLING OFFENSES (Total)	0	0.0	0	0.0
Betting/Wagering (39A)	0	0.0	0	0.0
Operating/Promoting/Assisting Gambling (39B)	0	0.0	0	0.0
Gambling Equipment Violations (39C)	0	0.0	0	0.0
Sports Tampering (39D)	0	0.0	0	0.0
PROSTITUTION OFFENSES (Total)	0	0.0	0	0.0
Prostitution (40A)	0	0.0	0	0.0
Assisting or Promoting Prostitution (40B)	0	0.0	0	0.0
BRIBERY (510)	0	0.0	0	0.0
WEAPON LAW VIOLATIONS (520)	0	0.0	0	0.0

GROUP B OFFENSES	Offenses	Rate per	Clearances	% of offenses
		1000.0		cleared
Bad Checks (90A)	0	0.0	0	0.0
Curfew/Loitering/Vagrancy Violations (90B)	0	0.0	0	0.0
Disorderly Conduct (90C)	0	0.0	0	0.0
Driving Under The Influence (90D)	0	0.0	0	0.0
Drunkenness (90E)	0	0.0	0	0.0
Family Offenses (Nonviolent) (90F)	0	0.0	0	0.0
Liquor Law Violations (90G)	0	0.0	0	0.0
Peeping Tom (90H)	0	0.0	0	0.0
Runaway (90I)	0	0.0	0	0.0
Trespass Of Real Property (90J)	0	0.0	0	0.0
All Other Offenses (90Z)	0	0.0	0	0.0

2007 Fall Term Campus Population	
Undergraduate Enrollment	390
Graduate Enrollment	695
Staff Personnel	52
Faculty Personnel	50
Security Personnel	1
Total Campus Population	1,188

### Austin Peay State University

GROUP A OFFENSES	Offenses	Rate per 1000.0	Clearances	% of Offenses Cleared
	0		0	
HOMICIDE OFFENSES (Total) Murder and Nonnegligent Manslaughter (09A)	0			0.0
Negligent Manslaughter (09A)	0	0.0	-	
KIDNAPPING/ ABDUCTION (100)	1	0.0	-	100.0
SEX OFFENSES (FORCIBLE) (Total)	3	0.1		
Forcible Rape (11A)	2	0.3	2	100.0
Forcible Sodomy (11B)	0	0.2		0.0
Sexual Assault With An Object (11C)	0	0.0	0	0.0
Forcible Fondling (11D)	1	0.0	1	100.0
ROBBERY(120)	1	0.1	0	0.0
ASSAULT OFFENSES (Total)	0	0.0	-	0.0
Aggravated Assault (13A)	2	0.0	0	
Simple Assault (13B)	9	1.0	÷	100.0
Intimidation (13C)	4	0.5	1	25.0
Stalking (13D)	1	0.0	1	100.0
ARSON (200)	1	0.1	0	0.0
EXTORTION/ BLACKMAIL (210)	0	0.0	-	
BURGLARY/ BREAKING & ENTERING (220)	2	0.0	-	0.0
LARCENY/THEFT OFFENSES (Total)	56	6.3	0	0.0
Pocket-picking (23A)	0	0.0	-	0.0
Purse-snatching (23B)	1	0.1	0	0.0
Shoplifting (23C)	0	0.0	0	0.0
Theft From Building (23D)	42	4.7	0	0.0
From Coin Operated Machine or Device (23E)	0	0.0	0	0.0
Theft From Motor Vehicle (23F)	6	0.7	0	0.0
Theft of Motor Vehicle Parts/Accessories (23G)	6	0.7	0	0.0
All Other Larceny (23H)	1	0.1	0	0.0
MOTOR VEHICLE THEFT (240)	0	0.0	0	0.0
COUNTERFEITING/ FORGERY (250)	0	0.0	0	0.0
FRAUD OFFENSES (Total)	2	0.2	2	100.0
False Pretenses/Swindle/Confidence Game (26A)	0	0.0	0	0.0
Credit Card/Automatic Teller Fraud (26B)	0	0.0	0	0.0
Impersonation (26C)	2	0.2	2	100.0
Welfare Fraud (26D)	0	0.0	0	0.0
Wire Fraud (26E)	0	0.0	0	0.0
EMBEZZLEMENT (270)	0	0.0	0	0.0
STOLEN PROPERTY OFFENSES (280)	0	0.0	0	0.0
DESTRUCTION/ DAMAGE/ VANDALISM (290)	17	1.9	0	0.0
DRUG/NARCOTIC VIOLATIONS (Total)	16	1.8	15	93.8
Drugs/Narcotics Violations (35A)	11	1.2	10	90.9
Drug Equipment Violations (35B)	5	0.6	5	100.0

GROUP A OFFENSES	Offenses	Rate per	Clearances	% of Offenses
		1000.0		Cleared
SEX OFFENSES (NONFORCIBLE) (Total)	0	0.0	0	0.0
Incest (36A)	0	0.0	0	0.0
Statutory Rape (36B)	0	0.0	0	0.0
PORNOGRAPHY/ OBSCENE MATERIAL (370)	0	0.0	0	0.0
GAMBLING OFFENSES (Total)	0	0.0	0	0.0
Betting/Wagering (39A)	0	0.0	0	0.0
Operating/Promoting/Assisting Gambling (39B)	0	0.0	0	0.0
Gambling Equipment Violations (39C)	0	0.0	0	0.0
Sports Tampering (39D)	0	0.0	0	0.0
PROSTITUTION OFFENSES (Total)	0	0.0	0	0.0
Prostitution (40A)	0	0.0	0	0.0
Assisting or Promoting Prostitution (40B)	0	0.0	0	0.0
BRIBERY (510)	0	0.0	0	0.0
WEAPON LAW VIOLATIONS (520)	1	0.1	1	100.0

GROUP B OFFENSES	Offenses	Rate per	Clearances	% of offenses
		1000.0		cleared
Bad Checks (90A)	0	0.0	0	0.0
Curfew/Loitering/Vagrancy Violations (90B)	0	0.0	0	0.0
Disorderly Conduct (90C)	0	0.0	0	0.0
Driving Under The Influence (90D)	7	0.8	7	100.0
Drunkenness (90E)	5	0.6	5	100.0
Family Offenses (Nonviolent) (90F)	0	0.0	0	0.0
Liquor Law Violations (90G)	18	2.0	18	100.0
Peeping Tom (90H)	0	0.0	0	0.0
Runaway (90I)	0	0.0	0	0.0
Trespass Of Real Property (90J)	1	0.1	1	100.0
All Other Offenses (90Z)	6	0.7	6	100.0

2007 Fall Term Campus Population	
Undergraduate Enrollment	7,533
Graduate Enrollment	593
Staff Personnel	438
Faculty Personnel	324
Security Personnel	18
Total Campus Population	8,906

### Baptist Memorial College of Health Sciences

GROUP A OFFENSES	Offenses	Rate per	Clearances	% of Offenses
		1000.0		Cleared
HOMICIDE OFFENSES (Total)	0	0.0		0.0
Murder and Nonnegligent Manslaughter (09A)	0	0.0	0	0.0
Negligent Manslaughter (09B)	0	0.0	0	0.0
KIDNAPPING/ ABDUCTION (100)	0	0.0	-	0.0
SEX OFFENSES (FORCIBLE) (Total)	0	0.0	0	0.0
Forcible Rape (11A)	0	0.0	0	0.0
Forcible Sodomy (11B)	0	0.0	0	0.0
Sexual Assault With An Object (11C)	0	0.0	0	0.0
Forcible Fondling (11D)	0	0.0	0	0.0
ROBBERY(120)	0	0.0	0	0.0
ASSAULT OFFENSES (Total)	0	0.0	0	0.0
Aggravated Assault (13A)	0	0.0	0	0.0
Simple Assault (13B)	0	0.0	0	0.0
Intimidation (13C)	0	0.0	0	0.0
Stalking (13D)	0	0.0	0	0.0
ARSON (200)	0	0.0	0	0.0
EXTORTION/ BLACKMAIL (210)	0	0.0	0	0.0
BURGLARY/ BREAKING & ENTERING (220)	1	1.1	0	0.0
LARCENY/THEFT OFFENSES (Total)	0	0.0	0	0.0
Pocket-picking (23A)	0	0.0	0	0.0
Purse-snatching (23B)	0	0.0	0	0.0
Shoplifting (23C)	0	0.0	0	0.0
Theft From Building (23D)	2	2.1	0	0.0
From Coin Operated Machine or Device (23E)	0	0.0	0	0.0
Theft From Motor Vehicle (23F)	0	0.0	0	0.0
Theft of Motor Vehicle Parts/Accessories (23G)	0	0.0	0	0.0
All Other Larceny (23H)	0	0.0	0	0.0
MOTOR VEHICLE THEFT (240)	0	0.0	0	0.0
COUNTERFEITING/ FORGERY (250)	0	0.0	0	0.0
FRAUD OFFENSES (Total)	0	0.0	0	0.0
False Pretenses/Swindle/Confidence Game (26A)	0	0.0	0	0.0
Credit Card/Automatic Teller Fraud (26B)	0	0.0	0	0.0
Impersonation (26C)	0	0.0	0	0.0
Welfare Fraud (26D)	0	0.0	0	0.0
Wire Fraud (26E)	0	0.0	0	0.0
EMBEZZLEMENT (270)	0	0.0	0	0.0
STOLEN PROPERTY OFFENSES (280)	0	0.0	0	0.0
DESTRUCTION/ DAMAGE/ VANDALISM (290)	1	1.1	0	0.0
DRUG/NARCOTIC VIOLATIONS (Total)	0	0.0	0	0.0
Drugs/Narcotics Violations (35A)	0	0.0	0	0.0
Drug Equipment Violations (35B)	0	0.0	0	0.0

GROUP A OFFENSES	Offenses	Rate per	Clearances	% of Offenses
		1000.0		Cleared
SEX OFFENSES (NONFORCIBLE) (Total)	0	0.0	0	0.0
Incest (36A)	0	0.0	0	0.0
Statutory Rape (36B)	0	0.0	0	0.0
PORNOGRAPHY/ OBSCENE MATERIAL (370)	0	0.0	0	0.0
GAMBLING OFFENSES (Total)	0	0.0	0	0.0
Betting/Wagering (39A)	0	0.0	0	0.0
Operating/Promoting/Assisting Gambling (39B)	0	0.0	0	0.0
Gambling Equipment Violations (39C)	0	0.0	0	0.0
Sports Tampering (39D)	0	0.0	0	0.0
PROSTITUTION OFFENSES (Total)	0	0.0	0	0.0
Prostitution (40A)	0	0.0	0	0.0
Assisting or Promoting Prostitution (40B)	0	0.0	0	0.0
BRIBERY (510)	0	0.0	0	0.0
WEAPON LAW VIOLATIONS (520)	0	0.0	0	0.0

GROUP B OFFENSES	Offenses	Rate per	Clearances	% of offenses
		1000.0		cleared
Bad Checks (90A)	0	0.0	0	0.0
Curfew/Loitering/Vagrancy Violations (90B)	0	0.0	0	0.0
Disorderly Conduct (90C)	0	0.0	0	0.0
Driving Under The Influence (90D)	0	0.0	0	0.0
Drunkenness (90E)	0	0.0	0	0.0
Family Offenses (Nonviolent) (90F)	0	0.0	0	0.0
Liquor Law Violations (90G)	0	0.0	0	0.0
Peeping Tom (90H)	0	0.0	0	0.0
Runaway (90I)	0	0.0	0	0.0
Trespass Of Real Property (90J)	0	0.0	0	0.0
All Other Offenses (90Z)	0	0.0	0	0.0

2007 Fall Term Campus Population	
Undergraduate Enrollment	823
Graduate Enrollment	0
Staff Personnel	60
Faculty Personnel	55
Security Personnel	7
Total Campus Population	945

### **Bellhaven College**

GROUP A OFFENSES	Offenses	Rate per	Clearances	% of Offenses
		1000.0		Cleared
HOMICIDE OFFENSES (Total)	0	0.0	-	0.0
Murder and Nonnegligent Manslaughter (09A)	0	0.0	0	0.0
Negligent Manslaughter (09B)	0	0.0	0	0.0
KIDNAPPING/ ABDUCTION (100)	0	0.0	0	0.0
SEX OFFENSES (FORCIBLE) (Total)	0	0.0	0	0.0
Forcible Rape (11A)	0	0.0	0	0.0
Forcible Sodomy (11B)	0	0.0	0	0.0
Sexual Assault With An Object (11C)	0	0.0	0	0.0
Forcible Fondling (11D)	0	0.0	0	0.0
ROBBERY(120)	0	0.0	0	0.0
ASSAULT OFFENSES (Total)	0	0.0	0	0.0
Aggravated Assault (13A)	0	0.0	0	0.0
Simple Assault (13B)	0	0.0	0	0.0
Intimidation (13C)	0	0.0	0	0.0
Stalking (13D)	0	0.0	0	0.0
ARSON (200)	0	0.0	0	0.0
EXTORTION/ BLACKMAIL (210)	0	0.0	0	0.0
BURGLARY/ BREAKING & ENTERING (220)	1	3.9	0	0.0
LARCENY/THEFT OFFENSES (Total)	1	3.9	0	0.0
Pocket-picking (23A)	0	0.0	0	0.0
Purse-snatching (23B)	0	0.0	0	0.0
Shoplifting (23C)	0	0.0	0	0.0
Theft From Building (23D)	0	0.0	0	0.0
From Coin Operated Machine or Device (23E)	0	0.0	0	0.0
Theft From Motor Vehicle (23F)	0	0.0	0	0.0
Theft of Motor Vehicle Parts/Accessories (23G)	1	3.9	0	0.0
All Other Larceny (23H)	0	0.0	0	0.0
MOTOR VEHICLE THEFT (240)	0	0.0	0	0.0
COUNTERFEITING/ FORGERY (250)	0	0.0	0	0.0
FRAUD OFFENSES (Total)	0	0.0	0	0.0
False Pretenses/Swindle/Confidence Game (26A)	0	0.0	0	0.0
Credit Card/Automatic Teller Fraud (26B)	0	0.0	0	0.0
Impersonation (26C)	0	0.0	0	0.0
Welfare Fraud (26D)	0	0.0	0	0.0
Wire Fraud (26E)	0	0.0	0	0.0
EMBEZZLEMENT (270)	0	0.0	0	0.0
STOLEN PROPERTY OFFENSES (280)	0	0.0	0	0.0
DESTRUCTION/ DAMAGE/ VANDALISM (290)	0	0.0	0	0.0
DRUG/NARCOTIC VIOLATIONS (Total)	0	0.0	0	0.0
Drugs/Narcotics Violations (35A)	0	0.0	0	0.0
Drug Equipment Violations (35B)	0	0.0	0	0.0

GROUP A OFFENSES	Offenses	Rate per	Clearances	% of Offenses
		1000.0		Cleared
SEX OFFENSES (NONFORCIBLE) (Total)	0	0.0	0	0.0
Incest (36A)	0	0.0	0	0.0
Statutory Rape (36B)	0	0.0	0	0.0
PORNOGRAPHY/ OBSCENE MATERIAL (370)	0	0.0	0	0.0
GAMBLING OFFENSES (Total)	0	0.0	0	0.0
Betting/Wagering (39A)	0	0.0	0	0.0
Operating/Promoting/Assisting Gambling (39B)	0	0.0	0	0.0
Gambling Equipment Violations (39C)	0	0.0	0	0.0
Sports Tampering (39D)	0	0.0	0	0.0
PROSTITUTION OFFENSES (Total)	0	0.0	0	0.0
Prostitution (40A)	0	0.0	0	0.0
Assisting or Promoting Prostitution (40B)	0	0.0	0	0.0
BRIBERY (510)	0	0.0	0	0.0
WEAPON LAW VIOLATIONS (520)	0	0.0	0	0.0

GROUP B OFFENSES	Offenses	Rate per	Clearances	% of offenses
		1000.0		cleared
Bad Checks (90A)	0	0.0	0	0.0
Curfew/Loitering/Vagrancy Violations (90B)	0	0.0	0	0.0
Disorderly Conduct (90C)	0	0.0	0	0.0
Driving Under The Influence (90D)	0	0.0	0	0.0
Drunkenness (90E)	0	0.0	0	0.0
Family Offenses (Nonviolent) (90F)	0	0.0	0	0.0
Liquor Law Violations (90G)	0	0.0	0	0.0
Peeping Tom (90H)	0	0.0	0	0.0
Runaway (90I)	0	0.0	0	0.0
Trespass Of Real Property (90J)	0	0.0	0	0.0
All Other Offenses (90Z)	0	0.0	0	0.0

2007 Fall Term Campus Population	
Undergraduate Enrollment	186
Graduate Enrollment	34
Staff Personnel	10
Faculty Personnel	30
Security Personnel	0
Total Campus Population	260

### **Belmont University**

GROUP A OFFENSES	Offenses	Rate per 1000.0	Clearances	% of Offenses Cleared
HOMICIDE OFFENSES (Total)	0	0.0	0	0.0
Murder and Nonnegligent Manslaughter (09A)	0	0.0	-	0.0
Negligent Manslaughter (09B)	0	0.0	-	0.0
KIDNAPPING/ ABDUCTION (100)	0	0.0	-	0.0
SEX OFFENSES (FORCIBLE) (Total)	0	0.0	-	0.0
Forcible Rape (11A)	0	0.0	0	0.0
Forcible Sodomy (11B)	0	0.0	0	0.0
Sexual Assault With An Object (11C)	0	0.0	0	0.0
Forcible Fondling (11D)	0	0.0	0	0.0
ROBBERY(120)	0	0.0	0	0.0
ASSAULT OFFENSES (Total)	0	0.0	0	0.0
Aggravated Assault (13A)	0	0.0	0	0.0
Simple Assault (13B)	0	0.0	0	0.0
Intimidation (13C)	0	0.0	0	0.0
Stalking (13D)	0	0.0	0	0.0
ARSON (200)	0	0.0	0	0.0
EXTORTION/ BLACKMAIL (210)	0	0.0		0.0
BURGLARY/ BREAKING & ENTERING (220)	1	0.2	0	0.0
LARCENY/THEFT OFFENSES (Total)	57	11.2	0	0.0
Pocket-picking (23A)	1	0.2	0	0.0
Purse-snatching (23B)	0	0.0	0	0.0
Shoplifting (23C)	0	0.0	-	0.0
Theft From Building (23D)	43	8.4		4.7
From Coin Operated Machine or Device (23E)	1	0.2	0	0.0
Theft From Motor Vehicle (23F)	6	1.2	0	0.0
Theft of Motor Vehicle Parts/Accessories (23G)	2	0.4	1	50.0
All Other Larceny (23H)	4	0.8	0	0.0
MOTOR VEHICLE THEFT (240)	1	0.2	-	0.0
COUNTERFEITING/ FORGERY (250)	1	0.2	0	0.0
FRAUD OFFENSES (Total)	1	0.2	1	100.0
False Pretenses/Swindle/Confidence Game (26A)	0	0.0	-	0.0
Credit Card/Automatic Teller Fraud (26B)	1	0.2	1	100.0
Impersonation (26C)	0	0.0		0.0
Welfare Fraud (26D)	0	0.0	-	0.0
Wire Fraud (26E)	0	0.0	0	0.0
EMBEZZLEMENT (270)	0	0.0	0	0.0
STOLEN PROPERTY OFFENSES (280)	0	0.0	0	0.0
DESTRUCTION/ DAMAGE/ VANDALISM (290)	31	6.1	0	0.0
DRUG/NARCOTIC VIOLATIONS (Total)	0	0.0	0	0.0
Drugs/Narcotics Violations (35A)	0	0.0	0	0.0
Drug Equipment Violations (35B)	0	0.0	_	0.0

GROUP A OFFENSES	Offenses	Rate per	Clearances	% of Offenses
		1000.0		Cleared
SEX OFFENSES (NONFORCIBLE) (Total)	0	0.0	0	0.0
Incest (36A)	0	0.0	0	0.0
Statutory Rape (36B)	0	0.0	0	0.0
PORNOGRAPHY/ OBSCENE MATERIAL (370)	0	0.0	0	0.0
GAMBLING OFFENSES (Total)	0	0.0	0	0.0
Betting/Wagering (39A)	0	0.0	0	0.0
Operating/Promoting/Assisting Gambling (39B)	0	0.0	0	0.0
Gambling Equipment Violations (39C)	0	0.0	0	0.0
Sports Tampering (39D)	0	0.0	0	0.0
PROSTITUTION OFFENSES (Total)	0	0.0	0	0.0
Prostitution (40A)	0	0.0	0	0.0
Assisting or Promoting Prostitution (40B)	0	0.0	0	0.0
BRIBERY (510)	0	0.0	0	0.0
WEAPON LAW VIOLATIONS (520)	0	0.0	0	0.0

GROUP B OFFENSES	Offenses	Rate per	Clearances	% of offenses
		1000.0		cleared
Bad Checks (90A)	0	0.0	0	0.0
Curfew/Loitering/Vagrancy Violations (90B)	0	0.0	0	0.0
Disorderly Conduct (90C)	0	0.0	0	0.0
Driving Under The Influence (90D)	0	0.0	0	0.0
Drunkenness (90E)	0	0.0	0	0.0
Family Offenses (Nonviolent) (90F)	0	0.0	0	0.0
Liquor Law Violations (90G)	13	2.6	13	100.0
Peeping Tom (90H)	0	0.0	0	0.0
Runaway (90I)	0	0.0	0	0.0
Trespass Of Real Property (90J)	1	0.2	1	100.0
All Other Offenses (90Z)	0	0.0	0	0.0

2007 Fall Term Campus Population	
Undergraduate Enrollment	3,833
Graduate Enrollment	495
Staff Personnel	500
Faculty Personnel	250
Security Personnel	25
Total Campus Population	5,103

### **Bethel College**

GROUP A OFFENSES	Offenses	Rate per	Clearances	% of Offenses
		1000.0		Cleared
HOMICIDE OFFENSES (Total) Murder and Nonnegligent Manslaughter (09A)	0			0.0
	0		-	
Negligent Manslaughter (09B) KIDNAPPING/ ABDUCTION (100)	0	0.0	-	0.0
· · · · ·	0	0.0	-	0.0
SEX OFFENSES (FORCIBLE) (Total)	0	0.0	-	
Forcible Rape (11A) Forcible Sodomy (11B)	-	0.0		
Sexual Assault With An Object (11C)	0	0.0	-	0.0
Forcible Fondling (11D)	0	0.0	ž	0.0
ROBBERY(120)	0	0.0	ž	0.0
ASSAULT OFFENSES (Total)	2	0.0	-	0.0
Aggravated Assault (13A)	0	0.0	ž	0.0
Simple Assault (13B)	1	0.0	-	
Intimidation (13C)	1	0.4	-	0.0
Stalking (13D)	0	0.4	-	
ARSON (200)	0		-	÷.•
EXTORTION/ BLACKMAIL (210)	0	0.0	-	
BURGLARY/ BREAKING & ENTERING (220)	5	2.0	-	0.0
LARCENY/THEFT OFFENSES (Total)	16	6.3		12.5
Pocket-picking (23A)	0	0.0		0.0
Purse-snatching (23B)	0	0.0	_	
Shoplifting (23C)	0	0.0	-	
Theft From Building (23D)	9	3.6	-	0.0
From Coin Operated Machine or Device (23E)	0	0.0	-	0.0
Theft From Motor Vehicle (23F)	5	2.0	2	40.0
Theft of Motor Vehicle Parts/Accessories (23G)	2	0.8		0.0
All Other Larceny (23H)	0			0.0
MOTOR VEHICLE THEFT (240)	0	0.0	0	0.0
COUNTERFEITING/ FORGERY (250)	0	0.0	0	0.0
FRAUD OFFENSES (Total)	0	0.0	0	0.0
False Pretenses/Swindle/Confidence Game (26A)	0	0.0	0	0.0
Credit Card/Automatic Teller Fraud (26B)	0	0.0	0	0.0
Impersonation (26C)	0	0.0	0	0.0
Welfare Fraud (26D)	0	0.0	0	0.0
Wire Fraud (26E)	0	0.0	0	0.0
EMBEZZLEMENT (270)	0	0.0	0	0.0
STOLEN PROPERTY OFFENSES (280)	0	0.0	0	0.0
DESTRUCTION/ DAMAGE/ VANDALISM (290)	4	1.6	1	25.0
DRUG/NARCOTIC VIOLATIONS (Total)	1	0.4	1	100.0
Drugs/Narcotics Violations (35A)	0	0.0	0	0.0
Drug Equipment Violations (35B)	1	0.4	1	100.0

GROUP A OFFENSES	Offenses	Rate per	Clearances	% of Offenses
		1000.0		Cleared
SEX OFFENSES (NONFORCIBLE) (Total)	0	0.0	0	0.0
Incest (36A)	0	0.0	0	0.0
Statutory Rape (36B)	0	0.0	0	0.0
PORNOGRAPHY/ OBSCENE MATERIAL (370)	0	0.0	0	0.0
GAMBLING OFFENSES (Total)	0	0.0	0	0.0
Betting/Wagering (39A)	0	0.0	0	0.0
Operating/Promoting/Assisting Gambling (39B)	0	0.0	0	0.0
Gambling Equipment Violations (39C)	0	0.0	0	0.0
Sports Tampering (39D)	0	0.0	0	0.0
PROSTITUTION OFFENSES (Total)	0	0.0	0	0.0
Prostitution (40A)	0	0.0	0	0.0
Assisting or Promoting Prostitution (40B)	0	0.0	0	0.0
BRIBERY (510)	0	0.0	0	0.0
WEAPON LAW VIOLATIONS (520)	0	0.0	0	0.0

GROUP B OFFENSES	Offenses	Rate per	Clearances	% of offenses
		1000.0		cleared
Bad Checks (90A)	0	0.0	0	0.0
Curfew/Loitering/Vagrancy Violations (90B)	0	0.0	0	0.0
Disorderly Conduct (90C)	8	3.2	8	100.0
Driving Under The Influence (90D)	0	0.0	0	0.0
Drunkenness (90E)	0	0.0	0	0.0
Family Offenses (Nonviolent) (90F)	0	0.0	0	0.0
Liquor Law Violations (90G)	8	3.2	8	100.0
Peeping Tom (90H)	0	0.0	0	0.0
Runaway (90I)	0	0.0	0	0.0
Trespass Of Real Property (90J)	0	0.0	0	0.0
All Other Offenses (90Z)	0	0.0	0	0.0

2007 Fall Term Campus Population	
Undergraduate Enrollment	1,996
Graduate Enrollment	159
Staff Personnel	176
Faculty Personnel	198
Security Personnel	6
Total Campus Population	2,535

### Bryan College

GROUP A OFFENSES	Offenses	Rate per	Clearances	% of Offenses
		1000.0		Cleared
HOMICIDE OFFENSES (Total)	0		0	
Murder and Nonnegligent Manslaughter (09A)	0	0.0	0	0.0
Negligent Manslaughter (09B)	0	0.0	0	0.0
KIDNAPPING/ ABDUCTION (100)	0	0.0	0	0.0
SEX OFFENSES (FORCIBLE) (Total)	0	0.0	0	0.0
Forcible Rape (11A)	0	0.0	0	0.0
Forcible Sodomy (11B)	0	0.0	0	0.0
Sexual Assault With An Object (11C)	0	0.0	0	0.0
Forcible Fondling (11D)	0	0.0	0	0.0
ROBBERY(120)	0	0.0	0	0.0
ASSAULT OFFENSES (Total)	0	0.0	0	0.0
Aggravated Assault (13A)	0	0.0	0	0.0
Simple Assault (13B)	0	0.0	0	0.0
Intimidation (13C)	0	0.0	0	0.0
Stalking (13D)	0	0.0	0	0.0
ARSON (200)	0	0.0	0	0.0
EXTORTION/ BLACKMAIL (210)	0	0.0	0	0.0
BURGLARY/ BREAKING & ENTERING (220)	1	0.8	0	0.0
LARCENY/THEFT OFFENSES (Total)	7	5.9	0	0.0
Pocket-picking (23A)	0	0.0	0	0.0
Purse-snatching (23B)	0	0.0	0	0.0
Shoplifting (23C)	0	0.0	0	0.0
Theft From Building (23D)	6	5.1	0	0.0
From Coin Operated Machine or Device (23E)	0	0.0	0	0.0
Theft From Motor Vehicle (23F)	1	0.8	0	0.0
Theft of Motor Vehicle Parts/Accessories (23G)	0	0.0	0	0.0
All Other Larceny (23H)	0	0.0	0	0.0
MOTOR VEHICLE THEFT (240)	0	0.0	0	0.0
COUNTERFEITING/ FORGERY (250)	0	0.0	0	0.0
FRAUD OFFENSES (Total)	0	0.0	0	0.0
False Pretenses/Swindle/Confidence Game (26A)	0	0.0	0	0.0
Credit Card/Automatic Teller Fraud (26B)	0	0.0	0	0.0
Impersonation (26C)	0	0.0	0	0.0
Welfare Fraud (26D)	0	0.0	0	0.0
Wire Fraud (26E)	0	0.0	0	0.0
EMBEZZLEMENT (270)	0	0.0	0	0.0
STOLEN PROPERTY OFFENSES (280)	0	0.0	0	0.0
DESTRUCTION/ DAMAGE/ VANDALISM (290)	2	1.7	0	0.0
DRUG/NARCOTIC VIOLATIONS (Total)	0	0.0	0	0.0
Drugs/Narcotics Violations (35A)	0	0.0	0	0.0
Drug Equipment Violations (35B)	0	0.0	0	0.0

GROUP A OFFENSES	Offenses	Rate per	Clearances	% of Offenses
		1000.0		Cleared
SEX OFFENSES (NONFORCIBLE) (Total)	0	0.0	0	0.0
Incest (36A)	0	0.0	0	0.0
Statutory Rape (36B)	0	0.0	0	0.0
PORNOGRAPHY/ OBSCENE MATERIAL (370)	0	0.0	0	0.0
GAMBLING OFFENSES (Total)	0	0.0	0	0.0
Betting/Wagering (39A)	0	0.0	0	0.0
Operating/Promoting/Assisting Gambling (39B)	0	0.0	0	0.0
Gambling Equipment Violations (39C)	0	0.0	0	0.0
Sports Tampering (39D)	0	0.0	0	0.0
PROSTITUTION OFFENSES (Total)	0	0.0	0	0.0
Prostitution (40A)	0	0.0	0	0.0
Assisting or Promoting Prostitution (40B)	0	0.0	0	0.0
BRIBERY (510)	0	0.0	0	0.0
WEAPON LAW VIOLATIONS (520)	0	0.0	0	0.0

GROUP B OFFENSES	Offenses	Rate per	Clearances	% of offenses
		1000.0		cleared
Bad Checks (90A)	0	0.0	0	0.0
Curfew/Loitering/Vagrancy Violations (90B)	0	0.0	0	0.0
Disorderly Conduct (90C)	0	0.0	0	0.0
Driving Under The Influence (90D)	0	0.0	0	0.0
Drunkenness (90E)	0	0.0	0	0.0
Family Offenses (Nonviolent) (90F)	0	0.0	0	0.0
Liquor Law Violations (90G)	0	0.0	0	0.0
Peeping Tom (90H)	0	0.0	0	0.0
Runaway (90I)	0	0.0	0	0.0
Trespass Of Real Property (90J)	0	0.0	0	0.0
All Other Offenses (90Z)	0	0.0	0	0.0

2007 Fall Term Campus Population	
Undergraduate Enrollment	982
Graduate Enrollment	24
Staff Personnel	115
Faculty Personnel	61
Security Personnel	2
Total Campus Population	1,184

## Carson Newman College

GROUP A OFFENSES	Offenses	Rate per 1000.0	Clearances	% of Offenses Cleared
HOMICIDE OFFENSES (Total)	0	0.0	0	
Murder and Nonnegligent Manslaughter (09A)	0	0.0	0	
Negligent Manslaughter (09B)	0	0.0	0	
KIDNAPPING/ ABDUCTION (100)	0	0.0	0	0.0
SEX OFFENSES (FORCIBLE) (Total)	0	0.0	0	0.0
Forcible Rape (11A)	0	0.0	0	0.0
Forcible Sodomy (11B)	0	0.0	0	0.0
Sexual Assault With An Object (11C)	0	0.0	0	0.0
Forcible Fondling (11D)	0	0.0	0	0.0
ROBBERY(120)	0	0.0	0	0.0
ASSAULT OFFENSES (Total)	5	2.1	0	0.0
Aggravated Assault (13A)	0	0.0	0	0.0
Simple Assault (13B)	2	0.8	0	0.0
Intimidation (13C)	0	0.0	0	0.0
Stalking (13D)	3	1.2	0	0.0
ARSON (200)	1	0.4	0	0.0
EXTORTION/ BLACKMAIL (210)	0	0.0	0	0.0
BURGLARY/ BREAKING & ENTERING (220)	1	0.4	0	0.0
LARCENY/THEFT OFFENSES (Total)	29	11.9	1	3.5
Pocket-picking (23A)	0	0.0	0	0.0
Purse-snatching (23B)	0	0.0	0	0.0
Shoplifting (23C)	0	0.0	0	0.0
Theft From Building (23D)	21	8.6	1	4.8
From Coin Operated Machine or Device (23E)	0	0.0	0	0.0
Theft From Motor Vehicle (23F)	6	2.5	0	0.0
Theft of Motor Vehicle Parts/Accessories (23G)	1	0.4	0	0.0
All Other Larceny (23H)	1	0.4	0	
MOTOR VEHICLE THEFT (240)	0	0.0	0	÷.•
COUNTERFEITING/ FORGERY (250)	0	0.0	0	
FRAUD OFFENSES (Total)	0	0.0	0	
False Pretenses/Swindle/Confidence Game (26A)	0	0.0	0	0.0
Credit Card/Automatic Teller Fraud (26B)	0	0.0	0	
Impersonation (26C)	0	0.0	0	
Welfare Fraud (26D)	0	0.0	0	0.0
Wire Fraud (26E)	0	0.0	0	0.0
EMBEZZLEMENT (270)	0	0.0	0	0.0
STOLEN PROPERTY OFFENSES (280)	0	0.0	0	0.0
DESTRUCTION/ DAMAGE/ VANDALISM (290)	10	4.1	0	0.0
DRUG/NARCOTIC VIOLATIONS (Total)	7	2.9	6	85.7
Drugs/Narcotics Violations (35A)	4	1.6	3	75.0
Drug Equipment Violations (35B)	3	1.2	3	100.0

GROUP A OFFENSES	Offenses	Rate per	Clearances	% of Offenses
		1000.0		Cleared
SEX OFFENSES (NONFORCIBLE) (Total)	0	0.0	0	0.0
Incest (36A)	0	0.0	0	0.0
Statutory Rape (36B)	0	0.0	0	0.0
PORNOGRAPHY/ OBSCENE MATERIAL (370)	0	0.0	0	0.0
GAMBLING OFFENSES (Total)	0	0.0	0	0.0
Betting/Wagering (39A)	0	0.0	0	0.0
Operating/Promoting/Assisting Gambling (39B)	0	0.0	0	0.0
Gambling Equipment Violations (39C)	0	0.0	0	0.0
Sports Tampering (39D)	0	0.0	0	0.0
PROSTITUTION OFFENSES (Total)	0	0.0	0	0.0
Prostitution (40A)	0	0.0	0	0.0
Assisting or Promoting Prostitution (40B)	0	0.0	0	0.0
BRIBERY (510)	0	0.0	0	0.0
WEAPON LAW VIOLATIONS (520)	1	0.4	1	100.0

GROUP B OFFENSES	Offenses	Rate per	Clearances	% of offenses
		1000.0		cleared
Bad Checks (90A)	0	0.0	0	0.0
Curfew/Loitering/Vagrancy Violations (90B)	0	0.0	0	0.0
Disorderly Conduct (90C)	0	0.0	0	0.0
Driving Under The Influence (90D)	0	0.0	0	0.0
Drunkenness (90E)	0	0.0	0	0.0
Family Offenses (Nonviolent) (90F)	0	0.0	0	0.0
Liquor Law Violations (90G)	1	0.4	1	100.0
Peeping Tom (90H)	0	0.0	0	0.0
Runaway (90I)	0	0.0	0	0.0
Trespass Of Real Property (90J)	2	0.8	2	100.0
All Other Offenses (90Z)	0	0.0	0	0.0

2007 Fall Term Campus Population	
Undergraduate Enrollment	1,834
Graduate Enrollment	178
Staff Personnel	280
Faculty Personnel	132
Security Personnel	10
Total Campus Population	2,434

### Chattanooga State Technical Community College

GROUP A OFFENSES	Offenses	Rate per 1000.0	Clearances	% of Offenses Cleared
HOMICIDE OFFENSES (Total)	0	0.0	0	Cleared 0.0
Murder and Nonnegligent Manslaughter (09A)	0	0.0	-	0.0
Negligent Manslaughter (09B)	0	0.0	-	0.0
KIDNAPPING/ ABDUCTION (100)	0	0.0	-	0.0
SEX OFFENSES (FORCIBLE) (Total)	0	0.0	0	0.0
Forcible Rape (11A)	0	0.0	0	0.0
Forcible Sodomy (11B)	0	0.0	-	0.0
Sexual Assault With An Object (11C)	0	0.0		0.0
Forcible Fondling (11D)	0	0.0	0	0.0
ROBBERY(120)	0	0.0	-	0.0
ASSAULT OFFENSES (Total)	7	1.0	2	28.6
Aggravated Assault (13A)	0	0.0	0	0.0
Simple Assault (13B)	1	0.1	1	100.0
Intimidation (13C)	6	0.8	1	16.7
Stalking (13D)	0	0.0	0	0.0
ARSON (200)	0	0.0	0	0.0
EXTORTION/ BLACKMAIL (210)	0	0.0	0	0.0
BURGLARY/ BREAKING & ENTERING (220)	0	0.0	0	0.0
LARCENY/THEFT OFFENSES (Total)	28	3.9	0	0.0
Pocket-picking (23A)	0	0.0	0	0.0
Purse-snatching (23B)	0	0.0	0	0.0
Shoplifting (23C)	0	0.0	0	0.0
Theft From Building (23D)	21	2.9	0	0.0
From Coin Operated Machine or Device (23E)	1	0.1	-	0.0
Theft From Motor Vehicle (23F)	2	0.3	0	0.0
Theft of Motor Vehicle Parts/Accessories (23G)	4	0.6	0	0.0
All Other Larceny (23H)	0	0.0	-	0.0
MOTOR VEHICLE THEFT (240)	0	0.0	0	0.0
COUNTERFEITING/ FORGERY (250)	0	0.0	0	0.0
FRAUD OFFENSES (Total)	0	0.0		0.0
False Pretenses/Swindle/Confidence Game (26A)	0	0.0	0	0.0
Credit Card/Automatic Teller Fraud (26B)	0	0.0	0	0.0
Impersonation (26C)	0	0.0	-	0.0
Welfare Fraud (26D)	0	0.0	0	0.0
Wire Fraud (26E)	0	0.0	0	0.0
EMBEZZLEMENT (270)	0	0.0	0	0.0
STOLEN PROPERTY OFFENSES (280)	1	0.1	0	0.0
DESTRUCTION/ DAMAGE/ VANDALISM (290)	2	0.3	0	0.0
DRUG/NARCOTIC VIOLATIONS (Total)	0	0.0	0	0.0
Drugs/Narcotics Violations (35A)	0	0.0	_	0.0
Drug Equipment Violations (35B)	0	0.0	_	0.0

GROUP A OFFENSES	Offenses	Rate per	Clearances	% of Offenses
		1000.0		Cleared
SEX OFFENSES (NONFORCIBLE) (Total)	0	0.0	0	0.0
Incest (36A)	0	0.0	0	0.0
Statutory Rape (36B)	0	0.0	0	0.0
PORNOGRAPHY/ OBSCENE MATERIAL (370)	1	0.1	0	0.0
GAMBLING OFFENSES (Total)	0	0.0	0	0.0
Betting/Wagering (39A)	0	0.0	0	0.0
Operating/Promoting/Assisting Gambling (39B)	0	0.0	0	0.0
Gambling Equipment Violations (39C)	0	0.0	0	0.0
Sports Tampering (39D)	0	0.0	0	0.0
PROSTITUTION OFFENSES (Total)	0	0.0	0	0.0
Prostitution (40A)	0	0.0	0	0.0
Assisting or Promoting Prostitution (40B)	0	0.0	0	0.0
BRIBERY (510)	0	0.0	0	0.0
WEAPON LAW VIOLATIONS (520)	0	0.0	0	0.0

GROUP B OFFENSES	Offenses	Rate per	Clearances	% of offenses
		1000.0		cleared
Bad Checks (90A)	0	0.0	0	0.0
Curfew/Loitering/Vagrancy Violations (90B)	0	0.0	0	0.0
Disorderly Conduct (90C)	0	0.0	0	0.0
Driving Under The Influence (90D)	0	0.0	0	0.0
Drunkenness (90E)	0	0.0	0	0.0
Family Offenses (Nonviolent) (90F)	0	0.0	0	0.0
Liquor Law Violations (90G)	0	0.0	0	0.0
Peeping Tom (90H)	0	0.0	0	0.0
Runaway (90I)	0	0.0	0	0.0
Trespass Of Real Property (90J)	0	0.0	0	0.0
All Other Offenses (90Z)	0	0.0	0	0.0

2007 Fall Term Campus Population	
Undergraduate Enrollment	6,236
Graduate Enrollment	0
Staff Personnel	383
Faculty Personnel	639
Security Personnel	15
Total Campus Population	7,273

### **Christian Brothers University**

GROUP A OFFENSES	Offenses	Rate per	Clearances	% of Offenses
		1000.0		Cleared
HOMICIDE OFFENSES (Total)	0			0.0
Murder and Nonnegligent Manslaughter (09A)	0		0	
Negligent Manslaughter (09B)	0		0	0.0
KIDNAPPING/ ABDUCTION (100)	0		0	0.0
SEX OFFENSES (FORCIBLE) (Total)	0		0	0.0
Forcible Rape (11A)	0		0	0.0
Forcible Sodomy (11B)	0	0.0	0	0.0
Sexual Assault With An Object (11C)	0	0.0	0	0.0
Forcible Fondling (11D)	0	0.0	0	0.0
ROBBERY(120)	0		0	0.0
ASSAULT OFFENSES (Total)	3	1.6	0	0.0
Aggravated Assault (13A)	0	0.0	0	0.0
Simple Assault (13B)	0	0.0	0	0.0
Intimidation (13C)	2	1.1	0	0.0
Stalking (13D)	1		0	0.0
ARSON (200)	3	1.6	0	0.0
EXTORTION/ BLACKMAIL (210)	0		0	0.0
BURGLARY/ BREAKING & ENTERING (220)	2	1.1	0	0.0
LARCENY/THEFT OFFENSES (Total)	26	13.9	0	0.0
Pocket-picking (23A)	0	0.0	0	0.0
Purse-snatching (23B)	0	0.0	0	0.0
Shoplifting (23C)	0	0.0	0	0.0
Theft From Building (23D)	7	3.7	0	0.0
From Coin Operated Machine or Device (23E)	0	0.0	0	0.0
Theft From Motor Vehicle (23F)	13	6.9	0	0.0
Theft of Motor Vehicle Parts/Accessories (23G)	2	1.1	0	0.0
All Other Larceny (23H)	4		0	0.0
MOTOR VEHICLE THEFT (240)	3	1.6	1	33.3
COUNTERFEITING/ FORGERY (250)	0	0.0	0	0.0
FRAUD OFFENSES (Total)	0	0.0	0	0.0
False Pretenses/Swindle/Confidence Game (26A)	0	0.0	0	0.0
Credit Card/Automatic Teller Fraud (26B)	0	0.0	0	0.0
Impersonation (26C)	0	0.0	0	0.0
Welfare Fraud (26D)	0	0.0	0	0.0
Wire Fraud (26E)	0	0.0	0	0.0
EMBEZZLEMENT (270)	0	0.0	0	0.0
STOLEN PROPERTY OFFENSES (280)	0	0.0	0	0.0
DESTRUCTION/ DAMAGE/ VANDALISM (290)	23	12.3	0	0.0
DRUG/NARCOTIC VIOLATIONS (Total)	6	3.2	2	33.3
Drugs/Narcotics Violations (35A)	5	2.7	2	40.0
Drug Equipment Violations (35B)	1	0.5	0	0.0

GROUP A OFFENSES	Offenses	Rate per	Clearances	% of Offenses
		1000.0		Cleared
SEX OFFENSES (NONFORCIBLE) (Total)	0	0.0	0	0.0
Incest (36A)	0	0.0	0	0.0
Statutory Rape (36B)	0	0.0	0	0.0
PORNOGRAPHY/ OBSCENE MATERIAL (370)	0	0.0	0	0.0
GAMBLING OFFENSES (Total)	0	0.0	0	0.0
Betting/Wagering (39A)	0	0.0	0	0.0
Operating/Promoting/Assisting Gambling (39B)	0	0.0	0	0.0
Gambling Equipment Violations (39C)	0	0.0	0	0.0
Sports Tampering (39D)	0	0.0	0	0.0
PROSTITUTION OFFENSES (Total)	0	0.0	0	0.0
Prostitution (40A)	0	0.0	0	0.0
Assisting or Promoting Prostitution (40B)	0	0.0	0	0.0
BRIBERY (510)	0	0.0	0	0.0
WEAPON LAW VIOLATIONS (520)	0	0.0	0	0.0

GROUP B OFFENSES	Offenses	Rate per	Clearances	% of offenses
		1000.0		cleared
Bad Checks (90A)	0	0.0	0	0.0
Curfew/Loitering/Vagrancy Violations (90B)	0	0.0	0	0.0
Disorderly Conduct (90C)	0	0.0	0	0.0
Driving Under The Influence (90D)	0	0.0	0	0.0
Drunkenness (90E)	0	0.0	0	0.0
Family Offenses (Nonviolent) (90F)	0	0.0	0	0.0
Liquor Law Violations (90G)	0	0.0	0	0.0
Peeping Tom (90H)	0	0.0	0	0.0
Runaway (90I)	0	0.0	0	0.0
Trespass Of Real Property (90J)	0	0.0	0	0.0
All Other Offenses (90Z)	0	0.0	0	0.0

2007 Fall Term Campus Population	
Undergraduate Enrollment	1,326
Graduate Enrollment	258
Staff Personnel	160
Faculty Personnel	110
Security Personnel	19
Total Campus Population	1,873

### Church of God Theological Seminary

GROUP A OFFENSES	Offenses	Rate per	Clearances	% of Offenses
		1000.0		Cleared
HOMICIDE OFFENSES (Total)	0	0.0	0	0.0
Murder and Nonnegligent Manslaughter (09A)	0	0.0	0	0.0
Negligent Manslaughter (09B)	0	0.0	0	0.0
KIDNAPPING/ ABDUCTION (100)	0	0.0	0	0.0
SEX OFFENSES (FORCIBLE) (Total)	0	0.0	0	0.0
Forcible Rape (11A)	0	0.0	0	0.0
Forcible Sodomy (11B)	0	0.0	0	0.0
Sexual Assault With An Object (11C)	0	0.0	0	0.0
Forcible Fondling (11D)	0	0.0	0	0.0
ROBBERY(120)	0	0.0	0	0.0
ASSAULT OFFENSES (Total)	0	0.0	0	0.0
Aggravated Assault (13A)	0	0.0	0	0.0
Simple Assault (13B)	0	0.0	0	0.0
Intimidation (13C)	0	0.0	0	0.0
Stalking (13D)	0	0.0	0	0.0
ARSON (200)	0	0.0	0	0.0
EXTORTION/ BLACKMAIL (210)	0	0.0	0	0.0
BURGLARY/ BREAKING & ENTERING (220)	1	4.8	0	0.0
LARCENY/THEFT OFFENSES (Total)	1	4.8	0	0.0
Pocket-picking (23A)	0	0.0	0	0.0
Purse-snatching (23B)	0	0.0	0	0.0
Shoplifting (23C)	0	0.0	0	0.0
Theft From Building (23D)	0	0.0	0	0.0
From Coin Operated Machine or Device (23E)	0	0.0	0	0.0
Theft From Motor Vehicle (23F)	1	4.8	0	0.0
Theft of Motor Vehicle Parts/Accessories (23G)	0	0.0	0	0.0
All Other Larceny (23H)	0	0.0	0	0.0
MOTOR VEHICLE THEFT (240)	0	0.0	0	0.0
COUNTERFEITING/ FORGERY (250)	0	0.0	0	0.0
FRAUD OFFENSES (Total)	0	0.0	0	0.0
False Pretenses/Swindle/Confidence Game (26A)	0	0.0	0	0.0
Credit Card/Automatic Teller Fraud (26B)	0	0.0	0	0.0
Impersonation (26C)	0	0.0	0	0.0
Welfare Fraud (26D)	0	0.0	0	0.0
Wire Fraud (26E)	0	0.0	0	0.0
EMBEZZLEMENT (270)	0	0.0	0	0.0
STOLEN PROPERTY OFFENSES (280)	0	0.0	0	0.0
DESTRUCTION/ DAMAGE/ VANDALISM (290)	0	0.0	0	0.0
DRUG/NARCOTIC VIOLATIONS (Total)	0	0.0	0	0.0
Drugs/Narcotics Violations (35A)	0	0.0	0	0.0
Drug Equipment Violations (35B)	0	0.0	0	0.0

GROUP A OFFENSES	Offenses	Rate per	Clearances	% of Offenses
		1000.0		Cleared
SEX OFFENSES (NONFORCIBLE) (Total)	0	0.0	0	0.0
Incest (36A)	0	0.0	0	0.0
Statutory Rape (36B)	0	0.0	0	0.0
PORNOGRAPHY/ OBSCENE MATERIAL (370)	0	0.0	0	0.0
GAMBLING OFFENSES (Total)	0	0.0	0	0.0
Betting/Wagering (39A)	0	0.0	0	0.0
Operating/Promoting/Assisting Gambling (39B)	0	0.0	0	0.0
Gambling Equipment Violations (39C)	0	0.0	0	0.0
Sports Tampering (39D)	0	0.0	0	0.0
PROSTITUTION OFFENSES (Total)	0	0.0	0	0.0
Prostitution (40A)	0	0.0	0	0.0
Assisting or Promoting Prostitution (40B)	0	0.0	0	0.0
BRIBERY (510)	0	0.0	0	0.0
WEAPON LAW VIOLATIONS (520)	0	0.0	0	0.0

GROUP B OFFENSES	Offenses	Rate per	Clearances	% of offenses
		1000.0		cleared
Bad Checks (90A)	0	0.0	0	0.0
Curfew/Loitering/Vagrancy Violations (90B)	0	0.0	0	0.0
Disorderly Conduct (90C)	0	0.0	0	0.0
Driving Under The Influence (90D)	0	0.0	0	0.0
Drunkenness (90E)	0	0.0	0	0.0
Family Offenses (Nonviolent) (90F)	0	0.0	0	0.0
Liquor Law Violations (90G)	0	0.0	0	0.0
Peeping Tom (90H)	0	0.0	0	0.0
Runaway (90I)	0	0.0	0	0.0
Trespass Of Real Property (90J)	0	0.0	0	0.0
All Other Offenses (90Z)	0	0.0	0	0.0

2007 Fall Term Campus Population	
Undergraduate Enrollment	0
Graduate Enrollment	141
Staff Personnel	31
Faculty Personnel	35
Security Personnel	0
Total Campus Population	207

## Cleveland State Community College

GROUP A OFFENSES	Offenses	Rate per 1000.0	Clearances	% of Offenses Cleared
HOMICIDE OFFENSES (Total)	0	0.0	0	
Murder and Nonnegligent Manslaughter (09A)	0	0.0	-	
Negligent Manslaughter (09B)	0	0.0		0.0
KIDNAPPING/ ABDUCTION (100)	0	0.0	0	÷.•
SEX OFFENSES (FORCIBLE) (Total)	0	0.0	0	0.0
Forcible Rape (11A)	0	0.0	0	0.0
Forcible Sodomy (11B)	0	0.0	0	0.0
Sexual Assault With An Object (11C)	0	0.0	0	0.0
Forcible Fondling (11D)	0	0.0	0	0.0
ROBBERY(120)	0	0.0	0	0.0
ASSAULT OFFENSES (Total)	4	1.8	0	0.0
Aggravated Assault (13A)	1	0.5	0	0.0
Simple Assault (13B)	0	0.0	0	0.0
Intimidation (13C)	2	0.9	0	0.0
Stalking (13D)	1	0.5	0	0.0
ARSON (200)	0	0.0	0	0.0
EXTORTION/ BLACKMAIL (210)	0	0.0	0	0.0
BURGLARY/ BREAKING & ENTERING (220)	0	0.0	0	0.0
LARCENY/THEFT OFFENSES (Total)	5	2.2	0	0.0
Pocket-picking (23A)	0	0.0	0	0.0
Purse-snatching (23B)	0	0.0	0	0.0
Shoplifting (23C)	0	0.0	0	0.0
Theft From Building (23D)	3	1.3	0	0.0
From Coin Operated Machine or Device (23E)	0	0.0	0	0.0
Theft From Motor Vehicle (23F)	1	0.5	0	0.0
Theft of Motor Vehicle Parts/Accessories (23G)	0	0.0	0	0.0
All Other Larceny (23H)	1	0.5	0	0.0
MOTOR VEHICLE THEFT (240)	0	0.0	0	0.0
COUNTERFEITING/ FORGERY (250)	0	0.0	0	0.0
FRAUD OFFENSES (Total)	0	0.0	-	0.0
False Pretenses/Swindle/Confidence Game (26A)	0	0.0	÷	0.0
Credit Card/Automatic Teller Fraud (26B)	0	0.0	0	
Impersonation (26C)	0	0.0	-	0.0
Welfare Fraud (26D)	0	0.0		0.0
Wire Fraud (26E)	0	0.0	0	0.0
EMBEZZLEMENT (270)	0	0.0	0	0.0
STOLEN PROPERTY OFFENSES (280)	0	0.0	0	0.0
DESTRUCTION/ DAMAGE/ VANDALISM (290)	4	1.8	0	0.0
DRUG/NARCOTIC VIOLATIONS (Total)	1	0.5	0	0.0
Drugs/Narcotics Violations (35A)	1	0.5	0	0.0
Drug Equipment Violations (35B)	0	0.0	0	0.0

GROUP A OFFENSES	Offenses	Rate per	Clearances	% of Offenses
		1000.0		Cleared
SEX OFFENSES (NONFORCIBLE) (Total)	0	0.0	0	0.0
Incest (36A)	0	0.0	0	0.0
Statutory Rape (36B)	0	0.0	0	0.0
PORNOGRAPHY/ OBSCENE MATERIAL (370)	0	0.0	0	0.0
GAMBLING OFFENSES (Total)	0	0.0	0	0.0
Betting/Wagering (39A)	0	0.0	0	0.0
Operating/Promoting/Assisting Gambling (39B)	0	0.0	0	0.0
Gambling Equipment Violations (39C)	0	0.0	0	0.0
Sports Tampering (39D)	0	0.0	0	0.0
PROSTITUTION OFFENSES (Total)	0	0.0	0	0.0
Prostitution (40A)	0	0.0	0	0.0
Assisting or Promoting Prostitution (40B)	0	0.0	0	0.0
BRIBERY (510)	0	0.0	0	0.0
WEAPON LAW VIOLATIONS (520)	0	0.0	0	0.0

GROUP B OFFENSES	Offenses	Rate per	Clearances	% of offenses
		1000.0		cleared
Bad Checks (90A)	0	0.0	0	0.0
Curfew/Loitering/Vagrancy Violations (90B)	0	0.0	0	0.0
Disorderly Conduct (90C)	0	0.0	0	0.0
Driving Under The Influence (90D)	0	0.0	0	0.0
Drunkenness (90E)	0	0.0	0	0.0
Family Offenses (Nonviolent) (90F)	0	0.0	0	0.0
Liquor Law Violations (90G)	0	0.0	0	0.0
Peeping Tom (90H)	0	0.0	0	0.0
Runaway (90I)	0	0.0	0	0.0
Trespass Of Real Property (90J)	0	0.0	0	0.0
All Other Offenses (90Z)	0	0.0	0	0.0

2007 Fall Term Campus Population	
Undergraduate Enrollment	2,022
Graduate Enrollment	0
Staff Personnel	141
Faculty Personnel	71
Security Personnel	6
Total Campus Population	2,240

## Columbia State Community College

GROUP A OFFENSES	Offenses	Rate per 1000.0	Clearances	% of Offenses Cleared
HOMICIDE OFFENSES (Total)	0		0	
Murder and Nonnegligent Manslaughter (09A)	0		-	
Negligent Manslaughter (09B)	0	0.0		0.0
KIDNAPPING/ ABDUCTION (100)	0		0	
SEX OFFENSES (FORCIBLE) (Total)	0		Ţ	
Forcible Rape (11A)	0	0.0	-	
Forcible Sodomy (11B)	0	0.0	-	0.0
Sexual Assault With An Object (11C)	0	0.0	0	0.0
Forcible Fondling (11D)	0	0.0	0	0.0
ROBBERY(120)	0	0.0	0	0.0
ASSAULT OFFENSES (Total)	0	0.0	0	0.0
Aggravated Assault (13A)	0	0.0	0	0.0
Simple Assault (13B)	0	0.0	0	0.0
Intimidation (13C)	0	0.0	0	0.0
Stalking (13D)	0	0.0	0	0.0
ARSON (200)	0	0.0	0	0.0
EXTORTION/ BLACKMAIL (210)	0	0.0	0	0.0
BURGLARY/ BREAKING & ENTERING (220)	0	0.0	0	0.0
LARCENY/THEFT OFFENSES (Total)	4	1.6	1	25.0
Pocket-picking (23A)	0	0.0	0	0.0
Purse-snatching (23B)	0	0.0	0	0.0
Shoplifting (23C)	0	0.0	0	0.0
Theft From Building (23D)	2	0.8	1	50.0
From Coin Operated Machine or Device (23E)	1	0.4	0	0.0
Theft From Motor Vehicle (23F)	1	0.4	0	0.0
Theft of Motor Vehicle Parts/Accessories (23G)	0	0.0	0	0.0
All Other Larceny (23H)	0	0.0	-	0.0
MOTOR VEHICLE THEFT (240)	0	0.0	0	0.0
COUNTERFEITING/ FORGERY (250)	0	0.0	0	0.0
FRAUD OFFENSES (Total)	1	0.4		100.0
False Pretenses/Swindle/Confidence Game (26A)	0	0.0	0	0.0
Credit Card/Automatic Teller Fraud (26B)	1	0.4	1	100.0
Impersonation (26C)	0	0.0	-	0.0
Welfare Fraud (26D)	0	0.0		0.0
Wire Fraud (26E)	0	0.0	0	0.0
EMBEZZLEMENT (270)	0	0.0	0	0.0
STOLEN PROPERTY OFFENSES (280)	0	0.0	0	0.0
DESTRUCTION/ DAMAGE/ VANDALISM (290)	0	0.0	0	0.0
DRUG/NARCOTIC VIOLATIONS (Total)	0	0.0	0	0.0
Drugs/Narcotics Violations (35A)	0	0.0	0	0.0
Drug Equipment Violations (35B)	0	0.0	0	0.0

GROUP A OFFENSES	Offenses	Rate per	Clearances	% of Offenses
		1000.0		Cleared
SEX OFFENSES (NONFORCIBLE) (Total)	0	0.0	0	0.0
Incest (36A)	0	0.0	0	0.0
Statutory Rape (36B)	0	0.0	0	0.0
PORNOGRAPHY/ OBSCENE MATERIAL (370)	0	0.0	0	0.0
GAMBLING OFFENSES (Total)	0	0.0	0	0.0
Betting/Wagering (39A)	0	0.0	0	0.0
Operating/Promoting/Assisting Gambling (39B)	0	0.0	0	0.0
Gambling Equipment Violations (39C)	0	0.0	0	0.0
Sports Tampering (39D)	0	0.0	0	0.0
PROSTITUTION OFFENSES (Total)	0	0.0	0	0.0
Prostitution (40A)	0	0.0	0	0.0
Assisting or Promoting Prostitution (40B)	0	0.0	0	0.0
BRIBERY (510)	0	0.0	0	0.0
WEAPON LAW VIOLATIONS (520)	0	0.0	0	0.0

GROUP B OFFENSES	Offenses	Rate per	Clearances	% of offenses
		1000.0		cleared
Bad Checks (90A)	0	0.0	0	0.0
Curfew/Loitering/Vagrancy Violations (90B)	0	0.0	0	0.0
Disorderly Conduct (90C)	0	0.0	0	0.0
Driving Under The Influence (90D)	0	0.0	0	0.0
Drunkenness (90E)	0	0.0	0	0.0
Family Offenses (Nonviolent) (90F)	0	0.0	0	0.0
Liquor Law Violations (90G)	0	0.0	0	0.0
Peeping Tom (90H)	0	0.0	0	0.0
Runaway (90I)	0	0.0	0	0.0
Trespass Of Real Property (90J)	0	0.0	0	0.0
All Other Offenses (90Z)	0	0.0	0	0.0

2007 Fall Term Campus Population	
Undergraduate Enrollment	2,262
Graduate Enrollment	0
Staff Personnel	151
Faculty Personnel	100
Security Personnel	5
Total Campus Population	2,518

### **Crichton College**

GROUP A OFFENSES	Offenses	Rate per	Clearances	% of Offenses
		1000.0		Cleared
HOMICIDE OFFENSES (Total)	0	0.0	-	
Murder and Nonnegligent Manslaughter (09A)	0	0.0	0	
Negligent Manslaughter (09B)	0	0.0	0	
KIDNAPPING/ ABDUCTION (100)	0	0.0	0	
SEX OFFENSES (FORCIBLE) (Total)	0	0.0	0	
Forcible Rape (11A)	0	0.0	0	
Forcible Sodomy (11B)	0	0.0	0	
Sexual Assault With An Object (11C)	0	0.0	0	
Forcible Fondling (11D)	0	0.0	0	
ROBBERY(120)	0	0.0	0	
ASSAULT OFFENSES (Total)	0	0.0	0	
Aggravated Assault (13A)	0	0.0	0	
Simple Assault (13B)	0	0.0	0	
Intimidation (13C)	0	0.0	0	
Stalking (13D)	0	0.0	0	
ARSON (200)	0	0.0	0	
EXTORTION/ BLACKMAIL (210)	0	0.0	0	
BURGLARY/ BREAKING & ENTERING (220)	0	0.0	0	
LARCENY/THEFT OFFENSES (Total)	2	1.9	0	
Pocket-picking (23A)	0	0.0	0	0.0
Purse-snatching (23B)	0	0.0	0	
Shoplifting (23C)	0	0.0	0	
Theft From Building (23D)	1	1.0	0	0.0
From Coin Operated Machine or Device (23E)	0	0.0	0	
Theft From Motor Vehicle (23F)	0	0.0	0	0.0
Theft of Motor Vehicle Parts/Accessories (23G)	1	1.0	0	0.0
All Other Larceny (23H)	0	0.0	0	0.0
MOTOR VEHICLE THEFT (240)	0	0.0	0	
COUNTERFEITING/ FORGERY (250)	0	0.0	0	0.0
FRAUD OFFENSES (Total)	0	0.0	0	0.0
False Pretenses/Swindle/Confidence Game (26A)	0	0.0	0	0.0
Credit Card/Automatic Teller Fraud (26B)	0	0.0	0	0.0
Impersonation (26C)	0	0.0	0	0.0
Welfare Fraud (26D)	0	0.0	0	0.0
Wire Fraud (26E)	0	0.0	0	0.0
EMBEZZLEMENT (270)	0	0.0	0	0.0
STOLEN PROPERTY OFFENSES (280)	0	0.0	0	0.0
DESTRUCTION/ DAMAGE/ VANDALISM (290)	0	0.0	0	0.0
DRUG/NARCOTIC VIOLATIONS (Total)	0	0.0	0	0.0
Drugs/Narcotics Violations (35A)	0	0.0	0	0.0
Drug Equipment Violations (35B)	0	0.0	0	0.0

GROUP A OFFENSES	Offenses	Rate per	Clearances	% of Offenses
		1000.0		Cleared
SEX OFFENSES (NONFORCIBLE) (Total)	0	0.0	0	0.0
Incest (36A)	0	0.0	0	0.0
Statutory Rape (36B)	0	0.0	0	0.0
PORNOGRAPHY/ OBSCENE MATERIAL (370)	0	0.0	0	0.0
GAMBLING OFFENSES (Total)	0	0.0	0	0.0
Betting/Wagering (39A)	0	0.0	0	0.0
Operating/Promoting/Assisting Gambling (39B)	0	0.0	0	0.0
Gambling Equipment Violations (39C)	0	0.0	0	0.0
Sports Tampering (39D)	0	0.0	0	0.0
PROSTITUTION OFFENSES (Total)	0	0.0	0	0.0
Prostitution (40A)	0	0.0	0	0.0
Assisting or Promoting Prostitution (40B)	0	0.0	0	0.0
BRIBERY (510)	0	0.0	0	0.0
WEAPON LAW VIOLATIONS (520)	1	1.0	0	0.0

GROUP B OFFENSES	Offenses	Rate per	Clearances	% of offenses
		1000.0		cleared
Bad Checks (90A)	0	0.0	0	0.0
Curfew/Loitering/Vagrancy Violations (90B)	0	0.0	0	0.0
Disorderly Conduct (90C)	1	1.0	1	100.0
Driving Under The Influence (90D)	0	0.0	0	0.0
Drunkenness (90E)	0	0.0	0	0.0
Family Offenses (Nonviolent) (90F)	0	0.0	0	0.0
Liquor Law Violations (90G)	0	0.0	0	0.0
Peeping Tom (90H)	0	0.0	0	0.0
Runaway (90I)	0	0.0	0	0.0
Trespass Of Real Property (90J)	0	0.0	0	0.0
All Other Offenses (90Z)	0	0.0	0	0.0

2007 Fall Term Campus Population	
Undergraduate Enrollment	882
Graduate Enrollment	0
Staff Personnel	95
Faculty Personnel	75
Security Personnel	2
Total Campus Population	1,054

### **Cumberland University**

GROUP A OFFENSES	Offenses	Rate per	Clearances	% of Offenses
		1000.0		Cleared
HOMICIDE OFFENSES (Total)	0	0.0	-	
Murder and Nonnegligent Manslaughter (09A)	0	0.0	0	
Negligent Manslaughter (09B)	0	0.0	0	0.0
KIDNAPPING/ ABDUCTION (100)	0	0.0	0	0.0
SEX OFFENSES (FORCIBLE) (Total)	-	0.0	0	0.0
Forcible Rape (11A) Forcible Sodomy (11B)	0	0.0	-	0.0
Sexual Assault With An Object (11C)	0	0.0	0	0.0
Forcible Fondling (11D)	0	0.0	0	
ROBBERY(120)	-	0.0	0	
ASSAULT OFFENSES (Total)	0	0.0	0	0.0
Aggravated Assault (13A)	0	0.0	0	
Simple Assault (13B)	0	0.0	0	
Intimidation (13C)	0	0.0	0	
Stalking (13D)	0	0.0	0	
ARSON (200)	0	0.0	0	÷.•
EXTORTION/ BLACKMAIL (210)	0	0.0	0	
BURGLARY/ BREAKING & ENTERING (220)	0	0.0	0	0.0
LARCENY/THEFT OFFENSES (Total)	1	0.0	0	0.0
Pocket-picking (23A)	0	0.0	0	
Purse-snatching (23B)	0	0.0	0	0.0
Shoplifting (23C)	0	0.0	0	
Theft From Building (23D)	1	0.8	0	0.0
From Coin Operated Machine or Device (23E)	0	0.0	0	0.0
Theft From Motor Vehicle (23F)	0	0.0	0	0.0
Theft of Motor Vehicle Parts/Accessories (23G)	0	0.0	0	0.0
All Other Larceny (23H)	0	0.0	0	
MOTOR VEHICLE THEFT (240)	0	0.0	0	
COUNTERFEITING/ FORGERY (250)	0	0.0	0	
FRAUD OFFENSES (Total)	0	0.0	0	0.0
False Pretenses/Swindle/Confidence Game (26A)	0	0.0	0	0.0
Credit Card/Automatic Teller Fraud (26B)	0	0.0	0	0.0
Impersonation (26C)	0	0.0	0	0.0
Welfare Fraud (26D)	0	0.0	0	0.0
Wire Fraud (26E)	0	0.0	0	0.0
EMBEZZLEMENT (270)	0	0.0	0	0.0
STOLEN PROPERTY OFFENSES (280)	0	0.0	0	0.0
DESTRUCTION/ DAMAGE/ VANDALISM (290)	0	0.0	0	0.0
DRUG/NARCOTIC VIOLATIONS (Total)	0	0.0	0	0.0
Drugs/Narcotics Violations (35A)	0	0.0	0	0.0
Drug Equipment Violations (35B)	0	0.0	0	0.0

GROUP A OFFENSES	Offenses	Rate per	Clearances	% of Offenses
		1000.0		Cleared
SEX OFFENSES (NONFORCIBLE) (Total)	0	0.0	0	0.0
Incest (36A)	0	0.0	0	0.0
Statutory Rape (36B)	0	0.0	0	0.0
PORNOGRAPHY/ OBSCENE MATERIAL (370)	0	0.0	0	0.0
GAMBLING OFFENSES (Total)	0	0.0	0	0.0
Betting/Wagering (39A)	0	0.0	0	0.0
Operating/Promoting/Assisting Gambling (39B)	0	0.0	0	0.0
Gambling Equipment Violations (39C)	0	0.0	0	0.0
Sports Tampering (39D)	0	0.0	0	0.0
PROSTITUTION OFFENSES (Total)	0	0.0	0	0.0
Prostitution (40A)	0	0.0	0	0.0
Assisting or Promoting Prostitution (40B)	0	0.0	0	0.0
BRIBERY (510)	0	0.0	0	0.0
WEAPON LAW VIOLATIONS (520)	0	0.0	0	0.0

GROUP B OFFENSES	Offenses	Rate per	Clearances	% of offenses
		1000.0		cleared
Bad Checks (90A)	0	0.0	0	0.0
Curfew/Loitering/Vagrancy Violations (90B)	0	0.0	0	0.0
Disorderly Conduct (90C)	0	0.0	0	0.0
Driving Under The Influence (90D)	0	0.0	0	0.0
Drunkenness (90E)	0	0.0	0	0.0
Family Offenses (Nonviolent) (90F)	0	0.0	0	0.0
Liquor Law Violations (90G)	0	0.0	0	0.0
Peeping Tom (90H)	0	0.0	0	0.0
Runaway (90I)	0	0.0	0	0.0
Trespass Of Real Property (90J)	0	0.0	0	0.0
All Other Offenses (90Z)	0	0.0	0	0.0

2007 Fall Term Campus Population	
Undergraduate Enrollment	978
Graduate Enrollment	157
Staff Personnel	61
Faculty Personnel	88
Security Personnel	6
Total Campus Population	1,290

## Draughon's College at Nashville

GROUP A OFFENSES	Offenses	Rate per 1000.0	Clearances	% of Offenses Cleared
HOMICIDE OFFENSES (Total)	0	0.0	0	0.0
Murder and Nonnegligent Manslaughter (09A)	0	0.0	-	0.0
Negligent Manslaughter (09R)	0	0.0	0	0.0
KIDNAPPING/ ABDUCTION (100)	0	0.0	0	0.0
SEX OFFENSES (FORCIBLE) (Total)	0	0.0	0	0.0
Forcible Rape (11A)	0	0.0	0	0.0
Forcible Sodomy (11B)	0	0.0	0	0.0
Sexual Assault With An Object (11C)	0	0.0	0	0.0
Forcible Fondling (11D)	0	0.0	0	0.0
ROBBERY(120)	0	0.0	0	0.0
ASSAULT OFFENSES (Total)	0	0.0	0	0.0
Aggravated Assault (13A)	0	0.0	0	0.0
Simple Assault (13B)	0	0.0	0	0.0
Intimidation (13C)	0	0.0	0	0.0
Stalking (13D)	0	0.0	0	0.0
ARSON (200)	0	0.0	0	0.0
EXTORTION / BLACKMAIL (210)	0	0.0	0	0.0
BURGLARY/ BREAKING & ENTERING (220)	1	0.7	0	0.0
LARCENY/THEFT OFFENSES (Total)	1	0.7	0	0.0
Pocket-picking (23A)	0	0.0	0	0.0
Purse-snatching (23B)	0	0.0	0	0.0
Shoplifting (23C)	0	0.0	0	0.0
Theft From Building (23D)	0	0.0	0	0.0
From Coin Operated Machine or Device (23E)	0	0.0	0	0.0
Theft From Motor Vehicle (23F)	0	0.0	0	0.0
Theft of Motor Vehicle Parts/Accessories (23G)	1	0.7	0	0.0
All Other Larceny (23H)	0	0.0	0	0.0
MOTOR VEHICLE THEFT (240)	0	0.0	0	0.0
COUNTERFEITING/ FORGERY (250)	0	0.0	0	0.0
FRAUD OFFENSES (Total)	0	0.0	0	0.0
False Pretenses/Swindle/Confidence Game (26A)	0	0.0	0	0.0
Credit Card/Automatic Teller Fraud (26B)	0	0.0	0	0.0
Impersonation (26C)	0	0.0	0	0.0
Welfare Fraud (26D)	0	0.0	0	0.0
Wire Fraud (26E)	0	0.0	0	0.0
EMBEZZLEMENT (270)	0	0.0	0	0.0
STOLEN PROPERTY OFFENSES (280)	0	0.0	0	0.0
DESTRUCTION/ DAMAGE/ VANDALISM (290)	1	0.7	0	0.0
DRUG/NARCOTIC VIOLATIONS (Total)	0	0.0	0	0.0
Drugs/Narcotics Violations (35A)	0	0.0	0	0.0
Drug Equipment Violations (35B)	0	0.0	0	0.0

GROUP A OFFENSES	Offenses	Rate per	Clearances	% of Offenses
		1000.0		Cleared
SEX OFFENSES (NONFORCIBLE) (Total)	0	0.0	0	0.0
Incest (36A)	0	0.0	0	0.0
Statutory Rape (36B)	0	0.0	0	0.0
PORNOGRAPHY/ OBSCENE MATERIAL (370)	0	0.0	0	0.0
GAMBLING OFFENSES (Total)	0	0.0	0	0.0
Betting/Wagering (39A)	0	0.0	0	0.0
Operating/Promoting/Assisting Gambling (39B)	0	0.0	0	0.0
Gambling Equipment Violations (39C)	0	0.0	0	0.0
Sports Tampering (39D)	0	0.0	0	0.0
PROSTITUTION OFFENSES (Total)	0	0.0	0	0.0
Prostitution (40A)	0	0.0	0	0.0
Assisting or Promoting Prostitution (40B)	0	0.0	0	0.0
BRIBERY (510)	0	0.0	0	0.0
WEAPON LAW VIOLATIONS (520)	0	0.0	0	0.0

GROUP B OFFENSES	Offenses	Rate per	Clearances	% of offenses
		1000.0		cleared
Bad Checks (90A)	0	0.0	0	0.0
Curfew/Loitering/Vagrancy Violations (90B)	0	0.0	0	0.0
Disorderly Conduct (90C)	0	0.0	0	0.0
Driving Under The Influence (90D)	0	0.0	0	0.0
Drunkenness (90E)	0	0.0	0	0.0
Family Offenses (Nonviolent) (90F)	0	0.0	0	0.0
Liquor Law Violations (90G)	0	0.0	0	0.0
Peeping Tom (90H)	0	0.0	0	0.0
Runaway (90I)	0	0.0	0	0.0
Trespass Of Real Property (90J)	0	0.0	0	0.0
All Other Offenses (90Z)	0	0.0	0	0.0

2007 Fall Term Campus Population	
Undergraduate Enrollment	1,296
Graduate Enrollment	0
Staff Personnel	54
Faculty Personnel	88
Security Personnel	2
Total Campus Population	1,440

# Dyersburg State Community College

GROUP A OFFENSES	Offenses	Rate per	Clearances	% of Offenses
		1000.0		Cleared
HOMICIDE OFFENSES (Total)	0		-	
Murder and Nonnegligent Manslaughter (09A)	0	0.0		
Negligent Manslaughter (09B)	0	0.0	÷	0.0
KIDNAPPING/ ABDUCTION (100)	0	0.0		0.0
SEX OFFENSES (FORCIBLE) (Total)	0	0.0		0.0
Forcible Rape (11A)	0	0.0	-	0.0
Forcible Sodomy (11B)	0	0.0		0.0
Sexual Assault With An Object (11C)	0	0.0		0.0
Forcible Fondling (11D)	0	0.0	0	0.0
ROBBERY(120)	1	0.4	0	0.0
ASSAULT OFFENSES (Total)	0	0.0	0	0.0
Aggravated Assault (13A)	0	0.0	0	0.0
Simple Assault (13B)	0	0.0	0	0.0
Intimidation (13C)	0	0.0	0	0.0
Stalking (13D)	0	0.0	0	0.0
ARSON (200)	0	0.0	0	0.0
EXTORTION/ BLACKMAIL (210)	0	0.0	0	0.0
BURGLARY/ BREAKING & ENTERING (220)	1	0.4	0	0.0
LARCENY/THEFT OFFENSES (Total)	2	0.8	1	50.0
Pocket-picking (23A)	0	0.0	0	0.0
Purse-snatching (23B)	0	0.0	0	0.0
Shoplifting (23C)	0	0.0	0	0.0
Theft From Building (23D)	1	0.4	1	100.0
From Coin Operated Machine or Device (23E)	0	0.0	0	0.0
Theft From Motor Vehicle (23F)	1	0.4	0	0.0
Theft of Motor Vehicle Parts/Accessories (23G)	0	0.0	0	0.0
All Other Larceny (23H)	0	0.0	0	0.0
MOTOR VEHICLE THEFT (240)	1	0.4	0	0.0
COUNTERFEITING/ FORGERY (250)	0	0.0	0	0.0
FRAUD OFFENSES (Total)	0	0.0	0	0.0
False Pretenses/Swindle/Confidence Game (26A)	0	0.0	0	0.0
Credit Card/Automatic Teller Fraud (26B)	0	0.0	0	0.0
Impersonation (26C)	0	0.0	0	0.0
Welfare Fraud (26D)	0	0.0	0	0.0
Wire Fraud (26E)	0	0.0	0	0.0
EMBEZZLEMENT (270)	0	0.0	0	
STOLEN PROPERTY OFFENSES (280)	0	0.0	0	
DESTRUCTION/ DAMAGE/ VANDALISM (290)	5	2.0	0	0.0
DRUG/NARCOTIC VIOLATIONS (Total)	0	0.0		0.0
Drugs/Narcotics Violations (35A)	0	0.0		0.0
Drug Equipment Violations (35B)	0	0.0		0.0

GROUP A OFFENSES	Offenses	Rate per	Clearances	% of Offenses
		1000.0		Cleared
SEX OFFENSES (NONFORCIBLE) (Total)	0	0.0	0	0.0
Incest (36A)	0	0.0	0	0.0
Statutory Rape (36B)	0	0.0	0	0.0
PORNOGRAPHY/ OBSCENE MATERIAL (370)	0	0.0	0	0.0
GAMBLING OFFENSES (Total)	0	0.0	0	0.0
Betting/Wagering (39A)	0	0.0	0	0.0
Operating/Promoting/Assisting Gambling (39B)	0	0.0	0	0.0
Gambling Equipment Violations (39C)	0	0.0	0	0.0
Sports Tampering (39D)	0	0.0	0	0.0
PROSTITUTION OFFENSES (Total)	0	0.0	0	0.0
Prostitution (40A)	0	0.0	0	0.0
Assisting or Promoting Prostitution (40B)	0	0.0	0	0.0
BRIBERY (510)	0	0.0	0	0.0
WEAPON LAW VIOLATIONS (520)	0	0.0	0	0.0

GROUP B OFFENSES	Offenses	Rate per	Clearances	% of offenses
		1000.0		cleared
Bad Checks (90A)	0	0.0	0	0.0
Curfew/Loitering/Vagrancy Violations (90B)	0	0.0	0	0.0
Disorderly Conduct (90C)	0	0.0	0	0.0
Driving Under The Influence (90D)	0	0.0	0	0.0
Drunkenness (90E)	0	0.0	0	0.0
Family Offenses (Nonviolent) (90F)	0	0.0	0	0.0
Liquor Law Violations (90G)	0	0.0	0	0.0
Peeping Tom (90H)	0	0.0	0	0.0
Runaway (90I)	0	0.0	0	0.0
Trespass Of Real Property (90J)	0	0.0	0	0.0
All Other Offenses (90Z)	0	0.0	0	0.0

2007 Fall Term Campus Population	
Undergraduate Enrollment	2,137
Graduate Enrollment	0
Staff Personnel	137
Faculty Personnel	193
Security Personnel	4
Total Campus Population	2,471

### East Tennessee State University

GROUP A OFFENSES	Offenses	Rate per	Clearances	% of Offenses
		1000.0		Cleared
HOMICIDE OFFENSES (Total)	0			0.0
Murder and Nonnegligent Manslaughter (09A)	0		-	0.0
Negligent Manslaughter (09B)	0	0.0	0	0.0
KIDNAPPING/ ABDUCTION (100)	0		0	0.0
SEX OFFENSES (FORCIBLE) (Total)	3		3	100.0
Forcible Rape (11A)	0	0.0	0	0.0
Forcible Sodomy (11B)	0	0.0	-	0.0
Sexual Assault With An Object (11C)	0	0.0	0	0.0
Forcible Fondling (11D)	3	0.2	3	100.0
ROBBERY(120)	2	-	0	0.0
ASSAULT OFFENSES (Total)	45	2.9	31	68.9
Aggravated Assault (13A)	3		2	66.7
Simple Assault (13B)	18		16	88.9
Intimidation (13C)	24	1.6	13	54.2
Stalking (13D)	0	0.0	0	0.0
ARSON (200)	3	0.2	0	0.0
EXTORTION/ BLACKMAIL (210)	0	0.0	0	0.0
BURGLARY/ BREAKING & ENTERING (220)	17	1.1	0	0.0
LARCENY/THEFT OFFENSES (Total)	74	4.8	9	12.2
Pocket-picking (23A)	0	0.0	0	0.0
Purse-snatching (23B)	0	0.0	0	0.0
Shoplifting (23C)	0	0.0	0	0.0
Theft From Building (23D)	39	2.5	7	18.0
From Coin Operated Machine or Device (23E)	15	1.0	0	0.0
Theft From Motor Vehicle (23F)	7	0.5	1	14.3
Theft of Motor Vehicle Parts/Accessories (23G)	6	0.4	0	0.0
All Other Larceny (23H)	7	0.5	1	14.3
MOTOR VEHICLE THEFT (240)	5	0.3	0	0.0
COUNTERFEITING/ FORGERY (250)	3	0.2	2	66.7
FRAUD OFFENSES (Total)	5	0.3	3	60.0
False Pretenses/Swindle/Confidence Game (26A)	3	0.2	3	100.0
Credit Card/Automatic Teller Fraud (26B)	1	0.1	0	0.0
Impersonation (26C)	1	0.1	0	0.0
Welfare Fraud (26D)	0	0.0	0	0.0
Wire Fraud (26E)	0	0.0	0	0.0
EMBEZZLEMENT (270)	0	0.0	0	0.0
STOLEN PROPERTY OFFENSES (280)	0	0.0	0	0.0
DESTRUCTION/ DAMAGE/ VANDALISM (290)	97	6.3	6	6.2
DRUG/NARCOTIC VIOLATIONS (Total)	19	1.2	17	89.5
Drugs/Narcotics Violations (35A)	9	0.6	9	100.0
Drug Equipment Violations (35B)	10	0.7	8	80.0

GROUP A OFFENSES	Offenses	Rate per	Clearances	% of Offenses
		1000.0		Cleared
SEX OFFENSES (NONFORCIBLE) (Total)	0	0.0	0	0.0
Incest (36A)	0	0.0	0	0.0
Statutory Rape (36B)	0	0.0	0	0.0
PORNOGRAPHY/ OBSCENE MATERIAL (370)	0	0.0	0	0.0
GAMBLING OFFENSES (Total)	0	0.0	0	0.0
Betting/Wagering (39A)	0	0.0	0	0.0
Operating/Promoting/Assisting Gambling (39B)	0	0.0	0	0.0
Gambling Equipment Violations (39C)	0	0.0	0	0.0
Sports Tampering (39D)	0	0.0	0	0.0
PROSTITUTION OFFENSES (Total)	0	0.0	0	0.0
Prostitution (40A)	0	0.0	0	0.0
Assisting or Promoting Prostitution (40B)	0	0.0	0	0.0
BRIBERY (510)	0	0.0	0	0.0
WEAPON LAW VIOLATIONS (520)	6	0.4	4	66.7

GROUP B OFFENSES	Offenses	Rate per	Clearances	% of offenses
		1000.0		cleared
Bad Checks (90A)	0	0.0	0	0.0
Curfew/Loitering/Vagrancy Violations (90B)	0	0.0	0	0.0
Disorderly Conduct (90C)	0	0.0	0	0.0
Driving Under The Influence (90D)	5	0.3	5	100.0
Drunkenness (90E)	10	0.7	10	100.0
Family Offenses (Nonviolent) (90F)	0	0.0	0	0.0
Liquor Law Violations (90G)	66	4.3	66	100.0
Peeping Tom (90H)	0	0.0	0	0.0
Runaway (90I)	0	0.0	0	0.0
Trespass Of Real Property (90J)	0	0.0	0	0.0
All Other Offenses (90Z)	6	0.4	6	100.0

2007 Fall Term Campus Population	
Undergraduate Enrollment	10,079
Graduate Enrollment	2,389
Staff Personnel	1,821
Faculty Personnel	1,175
Security Personnel	36
Total Campus Population	15,500

### **Emmanuel School of Religion**

GROUP A OFFENSES	Offenses	Rate per 1000.0	Clearances	% of Offenses Cleared
HOMICIDE OFFENSES (Total)	0		0	
Murder and Nonnegligent Manslaughter (09A)	0	0.0	0	
Negligent Manslaughter (09B)	0	0.0	0	
KIDNAPPING/ ABDUCTION (100)	0	0.0	0	0.0
SEX OFFENSES (FORCIBLE) (Total)	0	0.0	0	
Forcible Rape (11A)	0	0.0	0	0.0
Forcible Sodomy (11B)	0	0.0	0	0.0
Sexual Assault With An Object (11C)	0	0.0	0	0.0
Forcible Fondling (11D)	0	0.0	0	0.0
ROBBERY(120)	0	0.0	0	0.0
ASSAULT OFFENSES (Total)	0	0.0	0	0.0
Aggravated Assault (13A)	0	0.0	0	0.0
Simple Assault (13B)	0	0.0	0	
Intimidation (13C)	0	0.0	0	0.0
Stalking (13D)	0	0.0	0	0.0
ARSON (200)	0	0.0	0	
EXTORTION/ BLACKMAIL (210)	0	0.0	0	
BURGLARY/ BREAKING & ENTERING (220)	0	0.0	0	0.0
LARCENY/THEFT OFFENSES (Total)	0	0.0	0	0.0
Pocket-picking (23A)	0	0.0	0	0.0
Purse-snatching (23B)	0	0.0	0	0.0
Shoplifting (23C)	0	0.0	0	0.0
Theft From Building (23D)	0	0.0	0	0.0
From Coin Operated Machine or Device (23E)	0	0.0	0	0.0
Theft From Motor Vehicle (23F)	0	0.0	0	0.0
Theft of Motor Vehicle Parts/Accessories (23G)	0	0.0	0	0.0
All Other Larceny (23H)	0	0.0	0	0.0
MOTOR VEHICLE THEFT (240)	0	0.0	0	0.0
COUNTERFEITING/ FORGERY (250)	0	0.0	0	0.0
FRAUD OFFENSES (Total)	0	0.0	0	0.0
False Pretenses/Swindle/Confidence Game (26A)	0	0.0	0	0.0
Credit Card/Automatic Teller Fraud (26B)	0	0.0	0	
Impersonation (26C)	0	0.0	0	0.0
Welfare Fraud (26D)	0	0.0	0	0.0
Wire Fraud (26E)	0	0.0	0	0.0
EMBEZZLEMENT (270)	0	0.0	0	0.0
STOLEN PROPERTY OFFENSES (280)	0	0.0	0	0.0
DESTRUCTION/ DAMAGE/ VANDALISM (290)	0	0.0	0	0.0
DRUG/NARCOTIC VIOLATIONS (Total)	0	0.0	0	0.0
Drugs/Narcotics Violations (35A)	0	0.0	0	0.0
Drug Equipment Violations (35B)	0	0.0	0	0.0

GROUP A OFFENSES	Offenses	Rate per	Clearances	% of Offenses
		1000.0		Cleared
SEX OFFENSES (NONFORCIBLE) (Total)	0	0.0	0	0.0
Incest (36A)	0	0.0	0	0.0
Statutory Rape (36B)	0	0.0	0	0.0
PORNOGRAPHY/ OBSCENE MATERIAL (370)	0	0.0	0	0.0
GAMBLING OFFENSES (Total)	0	0.0	0	0.0
Betting/Wagering (39A)	0	0.0	0	0.0
Operating/Promoting/Assisting Gambling (39B)	0	0.0	0	0.0
Gambling Equipment Violations (39C)	0	0.0	0	0.0
Sports Tampering (39D)	0	0.0	0	0.0
PROSTITUTION OFFENSES (Total)	0	0.0	0	0.0
Prostitution (40A)	0	0.0	0	0.0
Assisting or Promoting Prostitution (40B)	0	0.0	0	0.0
BRIBERY (510)	0	0.0	0	0.0
WEAPON LAW VIOLATIONS (520)	0	0.0	0	0.0

GROUP B OFFENSES	Offenses	Rate per	Clearances	% of offenses
		1000.0		cleared
Bad Checks (90A)	0	0.0	0	0.0
Curfew/Loitering/Vagrancy Violations (90B)	0	0.0	0	0.0
Disorderly Conduct (90C)	0	0.0	0	0.0
Driving Under The Influence (90D)	0	0.0	0	0.0
Drunkenness (90E)	0	0.0	0	0.0
Family Offenses (Nonviolent) (90F)	0	0.0	0	0.0
Liquor Law Violations (90G)	0	0.0	0	0.0
Peeping Tom (90H)	0	0.0	0	0.0
Runaway (90I)	0	0.0	0	0.0
Trespass Of Real Property (90J)	0	0.0	0	0.0
All Other Offenses (90Z)	0	0.0	0	0.0

2007 Fall Term Campus Population	
Undergraduate Enrollment	0
Graduate Enrollment	108
Staff Personnel	24
Faculty Personnel	13
Security Personnel	1
Total Campus Population	146

### **Fisk University**

GROUP A OFFENSES	Offenses	Rate per	Clearances	% of Offenses
		1000.0		Cleared
HOMICIDE OFFENSES (Total)	0	0.0	0	0.0
Murder and Nonnegligent Manslaughter (09A)	0	0.0	0	0.0
Negligent Manslaughter (09B)	0	0.0	0	0.0
KIDNAPPING/ ABDUCTION (100)	0	0.0	0	0.0
SEX OFFENSES (FORCIBLE) (Total)	0	0.0	0	0.0
Forcible Rape (11A)	0	0.0	0	0.0
Forcible Sodomy (11B)	0	0.0	0	0.0
Sexual Assault With An Object (11C)	0	0.0	0	0.0
Forcible Fondling (11D)	0	0.0	0	0.0
ROBBERY(120)	0	0.0	0	0.0
ASSAULT OFFENSES (Total)	8	8.2	0	0.0
Aggravated Assault (13A)	2	2.1	0	0.0
Simple Assault (13B)	4	4.1	0	0.0
Intimidation (13C)	2	2.1	0	0.0
Stalking (13D)	0	0.0	0	0.0
ARSON (200)	0	0.0	0	0.0
EXTORTION/ BLACKMAIL (210)	0	0.0	0	0.0
BURGLARY/ BREAKING & ENTERING (220)	12	12.3	0	0.0
LARCENY/THEFT OFFENSES (Total)	21	21.6	0	0.0
Pocket-picking (23A)	0	0.0	0	0.0
Purse-snatching (23B)	0	0.0	0	0.0
Shoplifting (23C)	0	0.0	0	0.0
Theft From Building (23D)	14	14.4	0	0.0
From Coin Operated Machine or Device (23E)	2	2.1	0	0.0
Theft From Motor Vehicle (23F)	3	3.1	0	0.0
Theft of Motor Vehicle Parts/Accessories (23G)	1	1.0	0	0.0
All Other Larceny (23H)	1	1.0	0	0.0
MOTOR VEHICLE THEFT (240)	0	0.0	0	0.0
COUNTERFEITING/ FORGERY (250)	0	0.0	0	0.0
FRAUD OFFENSES (Total)	1	1.0	0	0.0
False Pretenses/Swindle/Confidence Game (26A)	0	0.0	0	0.0
Credit Card/Automatic Teller Fraud (26B)	0	0.0	0	0.0
Impersonation (26C)	0	0.0	0	0.0
Welfare Fraud (26D)	0	0.0	0	0.0
Wire Fraud (26E)	1	1.0	0	0.0
EMBEZZLEMENT (270)	0	0.0	0	0.0
STOLEN PROPERTY OFFENSES (280)	1	1.0	0	0.0
DESTRUCTION/ DAMAGE/ VANDALISM (290)	32	32.9	0	0.0
DRUG/NARCOTIC VIOLATIONS (Total)	1	1.0	0	0.0
Drugs/Narcotics Violations (35A)	0	0.0	0	0.0
Drug Equipment Violations (35B)	1	1.0	0	0.0

GROUP A OFFENSES	Offenses	Rate per	Clearances	% of Offenses
		1000.0		Cleared
SEX OFFENSES (NONFORCIBLE) (Total)	0	0.0	0	0.0
Incest (36A)	0	0.0	0	0.0
Statutory Rape (36B)	0	0.0	0	0.0
PORNOGRAPHY/ OBSCENE MATERIAL (370)	0	0.0	0	0.0
GAMBLING OFFENSES (Total)	0	0.0	0	0.0
Betting/Wagering (39A)	0	0.0	0	0.0
Operating/Promoting/Assisting Gambling (39B)	0	0.0	0	0.0
Gambling Equipment Violations (39C)	0	0.0	0	0.0
Sports Tampering (39D)	0	0.0	0	0.0
PROSTITUTION OFFENSES (Total)	0	0.0	0	0.0
Prostitution (40A)	0	0.0	0	0.0
Assisting or Promoting Prostitution (40B)	0	0.0	0	0.0
BRIBERY (510)	0	0.0	0	0.0
WEAPON LAW VIOLATIONS (520)	1	1.0	0	0.0

GROUP B OFFENSES	Offenses	Rate per	Clearances	% of offenses
		1000.0		cleared
Bad Checks (90A)	0	0.0	0	0.0
Curfew/Loitering/Vagrancy Violations (90B)	0	0.0	0	0.0
Disorderly Conduct (90C)	0	0.0	0	0.0
Driving Under The Influence (90D)	0	0.0	0	0.0
Drunkenness (90E)	0	0.0	0	0.0
Family Offenses (Nonviolent) (90F)	0	0.0	0	0.0
Liquor Law Violations (90G)	0	0.0	0	0.0
Peeping Tom (90H)	0	0.0	0	0.0
Runaway (90I)	0	0.0	0	0.0
Trespass Of Real Property (90J)	0	0.0	0	0.0
All Other Offenses (90Z)	0	0.0	0	0.0

2007 Fall Term Campus Population	
Undergraduate Enrollment	730
Graduate Enrollment	34
Staff Personnel	121
Faculty Personnel	77
Security Personnel	12
Total Campus Population	974

### Free Will Baptist Bible College

GROUP A OFFENSES	Offenses		Clearances	% of Offenses
		1000.0		Cleared
HOMICIDE OFFENSES (Total)	0		-	0.0
Murder and Nonnegligent Manslaughter (09A)	0		-	0.0
Negligent Manslaughter (09B)	0	0.0	-	0.0
KIDNAPPING/ ABDUCTION (100)	0		0	0.0
SEX OFFENSES (FORCIBLE) (Total)	0		-	0.0
Forcible Rape (11A)	0	0.0		0.0
Forcible Sodomy (11B)	0	0.0	-	0.0
Sexual Assault With An Object (11C)	0	0.0	-	0.0
Forcible Fondling (11D)	0	0.0	0	0.0
ROBBERY(120)	0		-	0.0
ASSAULT OFFENSES (Total)	0	0.0	-	0.0
Aggravated Assault (13A)	0	0.0	0	0.0
Simple Assault (13B)	0	0.0	-	0.0
Intimidation (13C)	0	0.0	-	0.0
Stalking (13D)	0		-	0.0
ARSON (200)	0	0.0		0.0
EXTORTION/ BLACKMAIL (210)	0	0.0	0	0.0
BURGLARY/ BREAKING & ENTERING (220)	0		-	0.0
LARCENY/THEFT OFFENSES (Total)	5	13.0	-	0.0
Pocket-picking (23A)	0	0.0	0	0.0
Purse-snatching (23B)	0	0.0	0	0.0
Shoplifting (23C)	0	0.0	-	0.0
Theft From Building (23D)	0	0.0	-	0.0
From Coin Operated Machine or Device (23E)	0	0.0		0.0
Theft From Motor Vehicle (23F)	2	5.2	0	0.0
Theft of Motor Vehicle Parts/Accessories (23G)	3	7.8	0	0.0
All Other Larceny (23H)	0		-	0.0
MOTOR VEHICLE THEFT (240)	0	0.0	-	0.0
COUNTERFEITING/ FORGERY (250)	0	0.0	0	0.0
FRAUD OFFENSES (Total)	0	0.0	-	0.0
False Pretenses/Swindle/Confidence Game (26A)	0	0.0	-	0.0
Credit Card/Automatic Teller Fraud (26B)	0	0.0	-	0.0
Impersonation (26C)	0	0.0	-	0.0
Welfare Fraud (26D)	0	0.0	0	0.0
Wire Fraud (26E)	0	0.0	0	0.0
EMBEZZLEMENT (270)	0	0.0	0	0.0
STOLEN PROPERTY OFFENSES (280)	0	0.0	0	0.0
DESTRUCTION/ DAMAGE/ VANDALISM (290)	2	5.2	0	0.0
DRUG/NARCOTIC VIOLATIONS (Total)	0	0.0	0	0.0
Drugs/Narcotics Violations (35A)	0	0.0	0	0.0
Drug Equipment Violations (35B)	0	0.0	0	0.0

GROUP A OFFENSES	Offenses	Rate per	Clearances	% of Offenses
		1000.0		Cleared
SEX OFFENSES (NONFORCIBLE) (Total)	0	0.0	0	0.0
Incest (36A)	0	0.0	0	0.0
Statutory Rape (36B)	0	0.0	0	0.0
PORNOGRAPHY/ OBSCENE MATERIAL (370)	0	0.0	0	0.0
GAMBLING OFFENSES (Total)	0	0.0	0	0.0
Betting/Wagering (39A)	0	0.0	0	0.0
Operating/Promoting/Assisting Gambling (39B)	0	0.0	0	0.0
Gambling Equipment Violations (39C)	0	0.0	0	0.0
Sports Tampering (39D)	0	0.0	0	0.0
PROSTITUTION OFFENSES (Total)	0	0.0	0	0.0
Prostitution (40A)	0	0.0	0	0.0
Assisting or Promoting Prostitution (40B)	0	0.0	0	0.0
BRIBERY (510)	0	0.0	0	0.0
WEAPON LAW VIOLATIONS (520)	0	0.0	0	0.0

GROUP B OFFENSES	Offenses	Rate per	Clearances	% of offenses
		1000.0		cleared
Bad Checks (90A)	0	0.0	0	0.0
Curfew/Loitering/Vagrancy Violations (90B)	0	0.0	0	0.0
Disorderly Conduct (90C)	0	0.0	0	0.0
Driving Under The Influence (90D)	0	0.0	0	0.0
Drunkenness (90E)	0	0.0	0	0.0
Family Offenses (Nonviolent) (90F)	0	0.0	0	0.0
Liquor Law Violations (90G)	0	0.0	0	0.0
Peeping Tom (90H)	0	0.0	0	0.0
Runaway (90I)	0	0.0	0	0.0
Trespass Of Real Property (90J)	0	0.0	0	0.0
All Other Offenses (90Z)	0	0.0	0	0.0

2007 Fall Term Campus Population	
Undergraduate Enrollment	297
Graduate Enrollment	0
Staff Personnel	40
Faculty Personnel	48
Security Personnel	0
Total Campus Population	385

### Freed-Hardeman University

GROUP A OFFENSES	Offenses	Rate per	Clearances	% of Offenses
		1000.0		Cleared
HOMICIDE OFFENSES (Total)	0	0.0	0	0.0
Murder and Nonnegligent Manslaughter (09A)	0	0.0	0	0.0
Negligent Manslaughter (09B)	0	0.0	0	0.0
KIDNAPPING/ ABDUCTION (100)	0	0.0	0	0.0
SEX OFFENSES (FORCIBLE) (Total)	0	0.0	0	0.0
Forcible Rape (11A)	0	0.0	0	0.0
Forcible Sodomy (11B)	0	0.0	0	0.0
Sexual Assault With An Object (11C)	0	0.0	0	0.0
Forcible Fondling (11D)	0	0.0	0	0.0
ROBBERY(120)	0	0.0	0	0.0
ASSAULT OFFENSES (Total)	1	0.5	0	0.0
Aggravated Assault (13A)	0	0.0	0	0.0
Simple Assault (13B)	0	0.0	0	0.0
Intimidation (13C)	1	0.5	0	0.0
Stalking (13D)	0	0.0	0	0.0
ARSON (200)	0	0.0	0	0.0
EXTORTION/ BLACKMAIL (210)	0	0.0	0	0.0
BURGLARY/ BREAKING & ENTERING (220)	15	7.3	0	0.0
LARCENY/THEFT OFFENSES (Total)	10	4.9	0	0.0
Pocket-picking (23A)	0	0.0	0	0.0
Purse-snatching (23B)	0	0.0	0	0.0
Shoplifting (23C)	0	0.0	0	0.0
Theft From Building (23D)	6	2.9	0	0.0
From Coin Operated Machine or Device (23E)	0	0.0	0	0.0
Theft From Motor Vehicle (23F)	1	0.5	0	0.0
Theft of Motor Vehicle Parts/Accessories (23G)	0	0.0	0	0.0
All Other Larceny (23H)	3	1.5	0	0.0
MOTOR VEHICLE THEFT (240)	2	1.0	1	50.0
COUNTERFEITING/ FORGERY (250)	0	0.0	0	0.0
FRAUD OFFENSES (Total)	1	0.5	0	0.0
False Pretenses/Swindle/Confidence Game (26A)	0	0.0	0	0.0
Credit Card/Automatic Teller Fraud (26B)	1	0.5	0	0.0
Impersonation (26C)	0	0.0	0	0.0
Welfare Fraud (26D)	0	0.0	0	0.0
Wire Fraud (26E)	0	0.0	0	0.0
EMBEZZLEMENT (270)	0	0.0	0	0.0
STOLEN PROPERTY OFFENSES (280)	0	0.0	0	0.0
DESTRUCTION/ DAMAGE/ VANDALISM (290)	5	2.4	1	20.0
DRUG/NARCOTIC VIOLATIONS (Total)	1	0.5	1	100.0
Drugs/Narcotics Violations (35A)	1	0.5	1	100.0
Drug Equipment Violations (35B)	0	0.0	0	0.0

GROUP A OFFENSES	Offenses	Rate per	Clearances	% of Offenses
		1000.0		Cleared
SEX OFFENSES (NONFORCIBLE) (Total)	0	0.0	0	0.0
Incest (36A)	0	0.0	0	0.0
Statutory Rape (36B)	0	0.0	0	0.0
PORNOGRAPHY/ OBSCENE MATERIAL (370)	0	0.0	0	0.0
GAMBLING OFFENSES (Total)	0	0.0	0	0.0
Betting/Wagering (39A)	0	0.0	0	0.0
Operating/Promoting/Assisting Gambling (39B)	0	0.0	0	0.0
Gambling Equipment Violations (39C)	0	0.0	0	0.0
Sports Tampering (39D)	0	0.0	0	0.0
PROSTITUTION OFFENSES (Total)	0	0.0	0	0.0
Prostitution (40A)	0	0.0	0	0.0
Assisting or Promoting Prostitution (40B)	0	0.0	0	0.0
BRIBERY (510)	0	0.0	0	0.0
WEAPON LAW VIOLATIONS (520)	0	0.0	0	0.0

GROUP B OFFENSES	Offenses	Rate per	Clearances	% of offenses
		1000.0		cleared
Bad Checks (90A)	0	0.0	0	0.0
Curfew/Loitering/Vagrancy Violations (90B)	0	0.0	0	0.0
Disorderly Conduct (90C)	0	0.0	0	0.0
Driving Under The Influence (90D)	0	0.0	0	0.0
Drunkenness (90E)	0	0.0	0	0.0
Family Offenses (Nonviolent) (90F)	0	0.0	0	0.0
Liquor Law Violations (90G)	4	2.0	4	100.0
Peeping Tom (90H)	0	0.0	0	0.0
Runaway (90I)	0	0.0	0	0.0
Trespass Of Real Property (90J)	0	0.0	0	0.0
All Other Offenses (90Z)	0	0.0	0	0.0

2007 Fall Term Campus Population	
Undergraduate Enrollment	1,438
Graduate Enrollment	267
Staff Personnel	199
Faculty Personnel	143
Security Personnel	7
Total Campus Population	2,054

### Harding University Graduate School of Religion

GROUP A OFFENSES	Offenses	Rate per	Clearances	% of Offenses
	<u> </u>	1000.0		Cleared
HOMICIDE OFFENSES (Total)	0			
Murder and Nonnegligent Manslaughter (09A)	0		-	
Negligent Manslaughter (09B)	0	0.0	0	
KIDNAPPING/ ABDUCTION (100)	0		0	
SEX OFFENSES (FORCIBLE) (Total)	0		-	
Forcible Rape (11A)	0	0.0	0	
Forcible Sodomy (11B)	0	0.0	-	0.0
Sexual Assault With An Object (11C)	0	0.0	0	0.0
Forcible Fondling (11D)	0	0.0	0	
ROBBERY(120)	0		0	
ASSAULT OFFENSES (Total)	0	0.0	0	
Aggravated Assault (13A)	0	0.0	0	
Simple Assault (13B)	0		0	
Intimidation (13C)	0	0.0	0	
Stalking (13D)	0		0	
ARSON (200)	0		0	
EXTORTION/ BLACKMAIL (210)	0		0	
BURGLARY/ BREAKING & ENTERING (220)	0		0	0.0
LARCENY/THEFT OFFENSES (Total)	0		0	
Pocket-picking (23A)	0	0.0	0	
Purse-snatching (23B)	0	0.0	0	
Shoplifting (23C)	0		0	
Theft From Building (23D)	0		0	
From Coin Operated Machine or Device (23E)	0	0.0	0	0.0
Theft From Motor Vehicle (23F)	0		0	0.0
Theft of Motor Vehicle Parts/Accessories (23G)	0		0	
All Other Larceny (23H)	0		-	
MOTOR VEHICLE THEFT (240)	0	0.0	0	
COUNTERFEITING/ FORGERY (250)	0		0	
FRAUD OFFENSES (Total)	0		0	
False Pretenses/Swindle/Confidence Game (26A)	0	0.0	0	
Credit Card/Automatic Teller Fraud (26B)	0		0	
Impersonation (26C)	0		-	
Welfare Fraud (26D)	0		0	
Wire Fraud (26E)	0	0.0	0	0.0
EMBEZZLEMENT (270)	0	0.0	0	0.0
STOLEN PROPERTY OFFENSES (280)	0	0.0	0	0.0
DESTRUCTION/ DAMAGE/ VANDALISM (290)	0	0.0	0	0.0
DRUG/NARCOTIC VIOLATIONS (Total)	0	0.0	0	0.0
Drugs/Narcotics Violations (35A)	0	0.0	0	0.0
Drug Equipment Violations (35B)	0	0.0	0	0.0

GROUP A OFFENSES	Offenses	Rate per	Clearances	% of Offenses
		1000.0		Cleared
SEX OFFENSES (NONFORCIBLE) (Total)	0	0.0	0	0.0
Incest (36A)	0	0.0	0	0.0
Statutory Rape (36B)	0	0.0	0	0.0
PORNOGRAPHY/ OBSCENE MATERIAL (370)	0	0.0	0	0.0
GAMBLING OFFENSES (Total)	0	0.0	0	0.0
Betting/Wagering (39A)	0	0.0	0	0.0
Operating/Promoting/Assisting Gambling (39B)	0	0.0	0	0.0
Gambling Equipment Violations (39C)	0	0.0	0	0.0
Sports Tampering (39D)	0	0.0	0	0.0
PROSTITUTION OFFENSES (Total)	0	0.0	0	0.0
Prostitution (40A)	0	0.0	0	0.0
Assisting or Promoting Prostitution (40B)	0	0.0	0	0.0
BRIBERY (510)	0	0.0	0	0.0
WEAPON LAW VIOLATIONS (520)	0	0.0	0	0.0

GROUP B OFFENSES	Offenses	Rate per	Clearances	% of offenses
		1000.0		cleared
Bad Checks (90A)	0	0.0	0	0.0
Curfew/Loitering/Vagrancy Violations (90B)	0	0.0	0	0.0
Disorderly Conduct (90C)	0	0.0	0	0.0
Driving Under The Influence (90D)	0	0.0	0	0.0
Drunkenness (90E)	0	0.0	0	0.0
Family Offenses (Nonviolent) (90F)	0	0.0	0	0.0
Liquor Law Violations (90G)	0	0.0	0	0.0
Peeping Tom (90H)	0	0.0	0	0.0
Runaway (90I)	0	0.0	0	0.0
Trespass Of Real Property (90J)	0	0.0	0	0.0
All Other Offenses (90Z)	0	0.0	0	0.0

2007 Fall Term Campus Population	
Undergraduate Enrollment	0
Graduate Enrollment	154
Staff Personnel	13
Faculty Personnel	12
Security Personnel	3
Total Campus Population	182

#### Hiwassee College

GROUP A OFFENSES	Offenses	Rate per 1000.0	Clearances	% of Offenses Cleared
HOMICIDE OFFENSES (Total)	0	0.0	0	0.0
Murder and Nonnegligent Manslaughter (09A)	0	0.0	-	0.0
Negligent Manslaughter (09B)	0	0.0		0.0
KIDNAPPING/ ABDUCTION (100)	0	0.0	-	0.0
SEX OFFENSES (FORCIBLE) (Total)	0	0.0	-	0.0
Forcible Rape (11A)	0	0.0	0	0.0
Forcible Sodomy (11B)	0	0.0	0	0.0
Sexual Assault With An Object (11C)	0	0.0	0	0.0
Forcible Fondling (11D)	0	0.0	0	0.0
ROBBERY(120)	0	0.0	0	0.0
ASSAULT OFFENSES (Total)	0	0.0	0	0.0
Aggravated Assault (13A)	0	0.0	0	0.0
Simple Assault (13B)	0	0.0	0	0.0
Intimidation (13C)	0	0.0	0	0.0
Stalking (13D)	0	0.0	0	0.0
ARSON (200)	0	0.0	0	0.0
EXTORTION/ BLACKMAIL (210)	0	0.0	0	0.0
BURGLARY/ BREAKING & ENTERING (220)	0	0.0	0	0.0
LARCENY/THEFT OFFENSES (Total)	0	0.0	-	0.0
Pocket-picking (23A)	0	0.0	0	0.0
Purse-snatching (23B)	0	0.0	0	0.0
Shoplifting (23C)	0	0.0	-	0.0
Theft From Building (23D)	0	0.0		0.0
From Coin Operated Machine or Device (23E)	0	0.0	-	0.0
Theft From Motor Vehicle (23F)	0	0.0	-	0.0
Theft of Motor Vehicle Parts/Accessories (23G)	0	0.0		0.0
All Other Larceny (23H)	0	0.0	-	0.0
MOTOR VEHICLE THEFT (240)	0	0.0		0.0
COUNTERFEITING/ FORGERY (250)	0	0.0	-	0.0
FRAUD OFFENSES (Total)	0	0.0	-	0.0
False Pretenses/Swindle/Confidence Game (26A)	0	0.0	÷	0.0
Credit Card/Automatic Teller Fraud (26B)	0	0.0	-	0.0
Impersonation (26C)	0	0.0	-	0.0
Welfare Fraud (26D)	0	0.0		0.0
Wire Fraud (26E)	0	0.0	0	0.0
EMBEZZLEMENT (270)	0	0.0	0	0.0
STOLEN PROPERTY OFFENSES (280)	0	0.0	0	0.0
DESTRUCTION/ DAMAGE/ VANDALISM (290)	0	0.0	0	0.0
DRUG/NARCOTIC VIOLATIONS (Total)	1	2.3	0	0.0
Drugs/Narcotics Violations (35A)	1	2.3	0	0.0
Drug Equipment Violations (35B)	0	0.0	0	0.0

GROUP A OFFENSES	Offenses	Rate per	Clearances	% of Offenses
		1000.0		Cleared
SEX OFFENSES (NONFORCIBLE) (Total)	0	0.0	0	0.0
Incest (36A)	0	0.0	0	0.0
Statutory Rape (36B)	0	0.0	0	0.0
PORNOGRAPHY/ OBSCENE MATERIAL (370)	0	0.0	0	0.0
GAMBLING OFFENSES (Total)	0	0.0	0	0.0
Betting/Wagering (39A)	0	0.0	0	0.0
Operating/Promoting/Assisting Gambling (39B)	0	0.0	0	0.0
Gambling Equipment Violations (39C)	0	0.0	0	0.0
Sports Tampering (39D)	0	0.0	0	0.0
PROSTITUTION OFFENSES (Total)	0	0.0	0	0.0
Prostitution (40A)	0	0.0	0	0.0
Assisting or Promoting Prostitution (40B)	0	0.0	0	0.0
BRIBERY (510)	0	0.0	0	0.0
WEAPON LAW VIOLATIONS (520)	0	0.0	0	0.0

GROUP B OFFENSES	Offenses	Rate per	Clearances	% of offenses
		1000.0		cleared
Bad Checks (90A)	0	0.0	0	0.0
Curfew/Loitering/Vagrancy Violations (90B)	0	0.0	0	0.0
Disorderly Conduct (90C)	0	0.0	0	0.0
Driving Under The Influence (90D)	0	0.0	0	0.0
Drunkenness (90E)	0	0.0	0	0.0
Family Offenses (Nonviolent) (90F)	0	0.0	0	0.0
Liquor Law Violations (90G)	0	0.0	0	0.0
Peeping Tom (90H)	0	0.0	0	0.0
Runaway (90I)	0	0.0	0	0.0
Trespass Of Real Property (90J)	0	0.0	0	0.0
All Other Offenses (90Z)	0	0.0	0	0.0

2007 Fall Term Campus Population	
Undergraduate Enrollment	342
Graduate Enrollment	0
Staff Personnel	65
Faculty Personnel	27
Security Personnel	4
Total Campus Population	438

### International Academy of Design

GROUP A OFFENSES	Offenses	Rate per	Clearances	% of Offenses
		1000.0		Cleared
HOMICIDE OFFENSES (Total)	0	0.0	0	0.0
Murder and Nonnegligent Manslaughter (09A)	0	0.0	0	0.0
Negligent Manslaughter (09B)	0	0.0	-	0.0
KIDNAPPING/ ABDUCTION (100)	0	0.0	0	0.0
SEX OFFENSES (FORCIBLE) (Total)	0	0.0	0	0.0
Forcible Rape (11A)	0	0.0	0	0.0
Forcible Sodomy (11B)	0	0.0	-	0.0
Sexual Assault With An Object (11C)	0	0.0	0	0.0
Forcible Fondling (11D)	0	0.0	0	0.0
ROBBERY(120)	0	0.0	-	0.0
ASSAULT OFFENSES (Total)	0	0.0	0	0.0
Aggravated Assault (13A)	0	0.0	0	0.0
Simple Assault (13B)	0	0.0	-	0.0
Intimidation (13C)	0	0.0	-	0.0
Stalking (13D)	0	0.0	0	0.0
ARSON (200)	0	0.0	-	0.0
EXTORTION/ BLACKMAIL (210)	0	0.0		
BURGLARY/ BREAKING & ENTERING (220)	0	0.0	-	0.0
LARCENY/THEFT OFFENSES (Total)	0	0.0	-	0.0
Pocket-picking (23A)	0	0.0	-	0.0
Purse-snatching (23B)	0	0.0	0	0.0
Shoplifting (23C)	0	0.0	-	0.0
Theft From Building (23D)	0	0.0	-	0.0
From Coin Operated Machine or Device (23E)	0	0.0	-	0.0
Theft From Motor Vehicle (23F)	0	0.0	0	0.0
Theft of Motor Vehicle Parts/Accessories (23G)	0	0.0	0	0.0
All Other Larceny (23H)	0	0.0	-	0.0
MOTOR VEHICLE THEFT (240)	0	0.0	0	0.0
COUNTERFEITING/ FORGERY (250)	0	0.0	0	0.0
FRAUD OFFENSES (Total)	0	0.0	-	0.0
False Pretenses/Swindle/Confidence Game (26A)	0	0.0	0	0.0
Credit Card/Automatic Teller Fraud (26B)	0	0.0	-	0.0
Impersonation (26C)	0	0.0	-	0.0
Welfare Fraud (26D)	0	0.0	0	0.0
Wire Fraud (26E)	0	0.0	-	
EMBEZZLEMENT (270)	0	0.0	0	0.0
STOLEN PROPERTY OFFENSES (280)	0	0.0	0	0.0
DESTRUCTION/ DAMAGE/ VANDALISM (290)	0	0.0	0	0.0
DRUG/NARCOTIC VIOLATIONS (Total)	0	0.0	0	0.0
Drugs/Narcotics Violations (35A)	0	0.0	0	0.0
Drug Equipment Violations (35B)	0	0.0	0	0.0

GROUP A OFFENSES	Offenses	Rate per	Clearances	% of Offenses
		1000.0		Cleared
SEX OFFENSES (NONFORCIBLE) (Total)	0	0.0	0	0.0
Incest (36A)	0	0.0	0	0.0
Statutory Rape (36B)	0	0.0	0	0.0
PORNOGRAPHY/ OBSCENE MATERIAL (370)	0	0.0	0	0.0
GAMBLING OFFENSES (Total)	0	0.0	0	0.0
Betting/Wagering (39A)	0	0.0	0	0.0
Operating/Promoting/Assisting Gambling (39B)	0	0.0	0	0.0
Gambling Equipment Violations (39C)	0	0.0	0	0.0
Sports Tampering (39D)	0	0.0	0	0.0
PROSTITUTION OFFENSES (Total)	0	0.0	0	0.0
Prostitution (40A)	0	0.0	0	0.0
Assisting or Promoting Prostitution (40B)	0	0.0	0	0.0
BRIBERY (510)	0	0.0	0	0.0
WEAPON LAW VIOLATIONS (520)	0	0.0	0	0.0

GROUP B OFFENSES	Offenses	Rate per	Clearances	% of offenses
		1000.0		cleared
Bad Checks (90A)	0	0.0	0	0.0
Curfew/Loitering/Vagrancy Violations (90B)	0	0.0	0	0.0
Disorderly Conduct (90C)	0	0.0	0	0.0
Driving Under The Influence (90D)	0	0.0	0	0.0
Drunkenness (90E)	0	0.0	0	0.0
Family Offenses (Nonviolent) (90F)	0	0.0	0	0.0
Liquor Law Violations (90G)	0	0.0	0	0.0
Peeping Tom (90H)	0	0.0	0	0.0
Runaway (90I)	0	0.0	0	0.0
Trespass Of Real Property (90J)	0	0.0	0	0.0
All Other Offenses (90Z)	0	0.0	0	0.0

2007 Fall Term Campus Population	
Undergraduate Enrollment	481
Graduate Enrollment	0
Staff Personnel	37
Faculty Personnel	40
Security Personnel	1
Total Campus Population	559

### Jackson State Community College

GROUP A OFFENSES	Offenses	Rate per 1000.0	Clearances	% of Offenses Cleared
HOMICIDE OFFENSES (Total)	0		-	0.0
Murder and Nonnegligent Manslaughter (09A)	0		0	
Negligent Manslaughter (09B) KIDNAPPING/ ABDUCTION (100)	0	0.0	0	0.0
SEX OFFENSES (FORCIBLE) (Total)	0		0	0.0
Forcible Rape (11A)	0		0	
Forcible Sodomy (11B)	0	0.0	0	0.0
Sexual Assault With An Object (11C)	0	0.0	0	0.0
Forcible Fondling (11D)	0	0.0	0	0.0
ROBBERY(120)	0		0	0.0
ASSAULT OFFENSES (Total)	1	0.0	1	100.0
Aggravated Assault (13A)	0	0.3	0	0.0
Simple Assault (13B)	1		1	100.0
Intimidation (13C)	0	0.0	0	0.0
Stalking (13D)	0		0	0.0
ARSON (200)	0		0	0.0
EXTORTION/ BLACKMAIL (210)	0	0.0	0	0.0
BURGLARY/ BREAKING & ENTERING (220)	0		0	0.0
LARCENY/THEFT OFFENSES (Total)	4		1	25.0
Pocket-picking (23A)	0	0.0	0	0.0
Purse-snatching (23B)	0	0.0	0	0.0
Shoplifting (23C)	0	0.0	0	0.0
Theft From Building (23D)	3	0.0	1	33.3
From Coin Operated Machine or Device (23E)	0	0.0	0	0.0
Theft From Motor Vehicle (23F)	1	0.3	0	0.0
Theft of Motor Vehicle Parts/Accessories (23G)	0		0	0.0
All Other Larceny (23H)	0		0	0.0
MOTOR VEHICLE THEFT (240)	1	0.3	0	0.0
COUNTERFEITING/ FORGERY (250)	0		0	0.0
FRAUD OFFENSES (Total)	0		0	0.0
False Pretenses/Swindle/Confidence Game (26A)	0	0.0	0	0.0
Credit Card/Automatic Teller Fraud (26B)	0		0	0.0
Impersonation (26C)	0		0	0.0
Welfare Fraud (26D)	0	0.0	0	0.0
Wire Fraud (26E)	0	0.0	0	0.0
EMBEZZLEMENT (270)	0		0	0.0
STOLEN PROPERTY OFFENSES (280)	0		0	
DESTRUCTION/ DAMAGE/ VANDALISM (290)	1	0.3	0	
DRUG/NARCOTIC VIOLATIONS (Total)	0		0	0.0
Drugs/Narcotics Violations (35A)	0	0.0	0	0.0
Drug Equipment Violations (35B)	0			

GROUP A OFFENSES	Offenses	Rate per	Clearances	% of Offenses
		1000.0		Cleared
SEX OFFENSES (NONFORCIBLE) (Total)	0	0.0	0	0.0
Incest (36A)	0	0.0	0	0.0
Statutory Rape (36B)	0	0.0	0	0.0
PORNOGRAPHY/ OBSCENE MATERIAL (370)	0	0.0	0	0.0
GAMBLING OFFENSES (Total)	0	0.0	0	0.0
Betting/Wagering (39A)	0	0.0	0	0.0
Operating/Promoting/Assisting Gambling (39B)	0	0.0	0	0.0
Gambling Equipment Violations (39C)	0	0.0	0	0.0
Sports Tampering (39D)	0	0.0	0	0.0
PROSTITUTION OFFENSES (Total)	0	0.0	0	0.0
Prostitution (40A)	0	0.0	0	0.0
Assisting or Promoting Prostitution (40B)	0	0.0	0	0.0
BRIBERY (510)	0	0.0	0	0.0
WEAPON LAW VIOLATIONS (520)	0	0.0	0	0.0

GROUP B OFFENSES	Offenses	Rate per	Clearances	% of offenses
		1000.0		cleared
Bad Checks (90A)	0	0.0	0	0.0
Curfew/Loitering/Vagrancy Violations (90B)	0	0.0	0	0.0
Disorderly Conduct (90C)	0	0.0	0	0.0
Driving Under The Influence (90D)	0	0.0	0	0.0
Drunkenness (90E)	0	0.0	0	0.0
Family Offenses (Nonviolent) (90F)	0	0.0	0	0.0
Liquor Law Violations (90G)	0	0.0	0	0.0
Peeping Tom (90H)	0	0.0	0	0.0
Runaway (90I)	0	0.0	0	0.0
Trespass Of Real Property (90J)	0	0.0	0	0.0
All Other Offenses (90Z)	0	0.0	0	0.0

2007 Fall Term Campus Population	
Undergraduate Enrollment	2,428
Graduate Enrollment	1,292
Staff Personnel	150
Faculty Personnel	110
Security Personnel	4
Total Campus Population	3,984

## John A. Gupton College

GROUP A OFFENSES	Offenses	Rate per	Clearances	% of Offenses
		1000.0		Cleared
HOMICIDE OFFENSES (Total)	0	0.0		
Murder and Nonnegligent Manslaughter (09A)	0	0.0	0	
Negligent Manslaughter (09B)	0	0.0	0	
KIDNAPPING/ ABDUCTION (100)	0	0.0	0	
SEX OFFENSES (FORCIBLE) (Total)	0	0.0	0	
Forcible Rape (11A)	0	0.0	0	0.0
Forcible Sodomy (11B)	0	0.0	0	0.0
Sexual Assault With An Object (11C)	0	0.0	0	
Forcible Fondling (11D)	0	0.0	0	0.0
ROBBERY(120)	0	0.0	0	
ASSAULT OFFENSES (Total)	0	0.0	0	0.0
Aggravated Assault (13A)	0	0.0	0	0.0
Simple Assault (13B)	0	0.0	0	
Intimidation (13C)	0	0.0	0	0.0
Stalking (13D)	0	0.0	0	0.0
ARSON (200)	0	0.0	0	0.0
EXTORTION/ BLACKMAIL (210)	0	0.0	0	0.0
BURGLARY/ BREAKING & ENTERING (220)	0	0.0	0	
LARCENY/THEFT OFFENSES (Total)	0	0.0	0	0.0
Pocket-picking (23A)	0	0.0	0	0.0
Purse-snatching (23B)	0	0.0	0	0.0
Shoplifting (23C)	0	0.0	0	0.0
Theft From Building (23D)	0	0.0	0	0.0
From Coin Operated Machine or Device (23E)	0	0.0	0	0.0
Theft From Motor Vehicle (23F)	0	0.0	0	0.0
Theft of Motor Vehicle Parts/Accessories (23G)	0	0.0	0	0.0
All Other Larceny (23H)	0	0.0	0	0.0
MOTOR VEHICLE THEFT (240)	0	0.0	0	0.0
COUNTERFEITING/ FORGERY (250)	0	0.0	0	0.0
FRAUD OFFENSES (Total)	0	0.0	0	0.0
False Pretenses/Swindle/Confidence Game (26A)	0	0.0	0	0.0
Credit Card/Automatic Teller Fraud (26B)	0	0.0	0	0.0
Impersonation (26C)	0	0.0	0	0.0
Welfare Fraud (26D)	0	0.0	0	0.0
Wire Fraud (26E)	0	0.0	0	0.0
EMBEZZLEMENT (270)	0	0.0	0	0.0
STOLEN PROPERTY OFFENSES (280)	0	0.0	0	0.0
DESTRUCTION/ DAMAGE/ VANDALISM (290)	0	0.0	0	0.0
DRUG/NARCOTIC VIOLATIONS (Total)	0	0.0	0	0.0
Drugs/Narcotics Violations (35A)	0	0.0	0	0.0
Drug Equipment Violations (35B)	0	0.0	0	0.0

GROUP A OFFENSES	Offenses	Rate per	Clearances	% of Offenses
		1000.0		Cleared
SEX OFFENSES (NONFORCIBLE) (Total)	0	0.0	0	0.0
Incest (36A)	0	0.0	0	0.0
Statutory Rape (36B)	0	0.0	0	0.0
PORNOGRAPHY/ OBSCENE MATERIAL (370)	0	0.0	0	0.0
GAMBLING OFFENSES (Total)	0	0.0	0	0.0
Betting/Wagering (39A)	0	0.0	0	0.0
Operating/Promoting/Assisting Gambling (39B)	0	0.0	0	0.0
Gambling Equipment Violations (39C)	0	0.0	0	0.0
Sports Tampering (39D)	0	0.0	0	0.0
PROSTITUTION OFFENSES (Total)	0	0.0	0	0.0
Prostitution (40A)	0	0.0	0	0.0
Assisting or Promoting Prostitution (40B)	0	0.0	0	0.0
BRIBERY (510)	0	0.0	0	0.0
WEAPON LAW VIOLATIONS (520)	0	0.0	0	0.0

GROUP B OFFENSES	Offenses	Rate per	Clearances	% of offenses
		1000.0		cleared
Bad Checks (90A)	0	0.0	0	0.0
Curfew/Loitering/Vagrancy Violations (90B)	0	0.0	0	0.0
Disorderly Conduct (90C)	0	0.0	0	0.0
Driving Under The Influence (90D)	0	0.0	0	0.0
Drunkenness (90E)	0	0.0	0	0.0
Family Offenses (Nonviolent) (90F)	0	0.0	0	0.0
Liquor Law Violations (90G)	0	0.0	0	0.0
Peeping Tom (90H)	0	0.0	0	0.0
Runaway (90I)	0	0.0	0	0.0
Trespass Of Real Property (90J)	0	0.0	0	0.0
All Other Offenses (90Z)	0	0.0	0	0.0

2007 Fall Term Campus Population	
Undergraduate Enrollment	100
Graduate Enrollment	0
Staff Personnel	4
Faculty Personnel	15
Security Personnel	1
Total Campus Population	120

## Johnson Bible College

GROUP A OFFENSES	Offenses	Rate per 1000.0	Clearances	% of Offenses
	0		0	Cleared
HOMICIDE OFFENSES (Total)	0		-	
Murder and Nonnegligent Manslaughter (09A)	0	0.0	0	
Negligent Manslaughter (09B)	0	0.0	0	0.0
KIDNAPPING/ ABDUCTION (100)	÷	0.0	÷	0.0
SEX OFFENSES (FORCIBLE) (Total)	0	0.0	0	0.0
Forcible Rape (11A)	0	0.0	0	0.0
Forcible Sodomy (11B)	0	0.0	0	0.0
Sexual Assault With An Object (11C)	0	0.0	0	0.0
Forcible Fondling (11D)	0	0.0	0	
ROBBERY(120)	0	0.0	0	0.0
ASSAULT OFFENSES (Total)	0	0.0	-	0.0
Aggravated Assault (13A)	0	0.0	0	
Simple Assault (13B)	0	0.0	0	
Intimidation (13C)	-	0.0	÷	
Stalking (13D)	0	0.0	0	÷.•
ARSON (200)	0	0.0	0	
EXTORTION/ BLACKMAIL (210)	0	0.0	0	
BURGLARY/ BREAKING & ENTERING (220)	1	1.0	0	0.0
LARCENY/THEFT OFFENSES (Total)	2	2.0	0	0.0
Pocket-picking (23A)	0	0.0	0	
Purse-snatching (23B)	0	0.0	0	0.0
Shoplifting (23C)	0	0.0	0	
Theft From Building (23D)	1	1.0	0	0.0
From Coin Operated Machine or Device (23E)	0	0.0	0	0.0
Theft From Motor Vehicle (23F)	0	0.0	0	0.0
Theft of Motor Vehicle Parts/Accessories (23G)	0	0.0	0	0.0
All Other Larceny (23H)	1	1.0	0	
MOTOR VEHICLE THEFT (240)	0	0.0	0	÷.•
COUNTERFEITING/ FORGERY (250)	0	0.0	0	
FRAUD OFFENSES (Total)	0	0.0	0	
False Pretenses/Swindle/Confidence Game (26A)	0	0.0	0	0.0
Credit Card/Automatic Teller Fraud (26B)	0	0.0	0	
Impersonation (26C)	0	0.0	0	
Welfare Fraud (26D)	0	0.0	0	0.0
Wire Fraud (26E)	0	0.0	0	0.0
EMBEZZLEMENT (270)	0	0.0	0	0.0
STOLEN PROPERTY OFFENSES (280)	0	0.0	0	0.0
DESTRUCTION/ DAMAGE/ VANDALISM (290)	0	0.0	0	0.0
DRUG/NARCOTIC VIOLATIONS (Total)	0	0.0	0	0.0
Drugs/Narcotics Violations (35A)	0	0.0	0	0.0
Drug Equipment Violations (35B)	0	0.0	0	0.0

GROUP A OFFENSES	Offenses	Rate per	Clearances	% of Offenses
		1000.0		Cleared
SEX OFFENSES (NONFORCIBLE) (Total)	0	0.0	0	0.0
Incest (36A)	0	0.0	0	0.0
Statutory Rape (36B)	0	0.0	0	0.0
PORNOGRAPHY/ OBSCENE MATERIAL (370)	0	0.0	0	0.0
GAMBLING OFFENSES (Total)	0	0.0	0	0.0
Betting/Wagering (39A)	0	0.0	0	0.0
Operating/Promoting/Assisting Gambling (39B)	0	0.0	0	0.0
Gambling Equipment Violations (39C)	0	0.0	0	0.0
Sports Tampering (39D)	0	0.0	0	0.0
PROSTITUTION OFFENSES (Total)	0	0.0	0	0.0
Prostitution (40A)	0	0.0	0	0.0
Assisting or Promoting Prostitution (40B)	0	0.0	0	0.0
BRIBERY (510)	0	0.0	0	0.0
WEAPON LAW VIOLATIONS (520)	0	0.0	0	0.0

GROUP B OFFENSES	Offenses	Rate per	Clearances	% of offenses
		1000.0		cleared
Bad Checks (90A)	0	0.0	0	0.0
Curfew/Loitering/Vagrancy Violations (90B)	0	0.0	0	0.0
Disorderly Conduct (90C)	0	0.0	0	0.0
Driving Under The Influence (90D)	0	0.0	0	0.0
Drunkenness (90E)	3	2.9	3	100.0
Family Offenses (Nonviolent) (90F)	0	0.0	0	0.0
Liquor Law Violations (90G)	7	6.9	7	100.0
Peeping Tom (90H)	0	0.0	0	0.0
Runaway (90I)	0	0.0	0	0.0
Trespass Of Real Property (90J)	0	0.0	0	0.0
All Other Offenses (90Z)	0	0.0	0	0.0

2007 Fall Term Campus Population	
Undergraduate Enrollment	728
Graduate Enrollment	105
Staff Personnel	115
Faculty Personnel	60
Security Personnel	14
Total Campus Population	1,022

#### Kaplan Career Institute

#### Data Incomplete. Institute failed to submit crime reports for the months of October, November & December 2007.

GROUP A OFFENSES	Offenses	Rate per 1000.0	Clearances	% of Offenses Cleared
HOMICIDE OFFENSES (Total)	0	0.0	0	0.0
Murder and Nonnegligent Manslaughter (09A)	0	0.0	0	0.0
Negligent Manslaughter (09B)	0	0.0	0	0.0
KIDNAPPING/ ABDUCTION (100)	0	0.0	0	0.0
SEX OFFENSES (FORCIBLE) (Total)	0	0.0	0	0.0
Forcible Rape (11A)	0	0.0	0	0.0
Forcible Sodomy (11B)	0	0.0	0	0.0
Sexual Assault With An Object (11C)	0	0.0	0	0.0
Forcible Fondling (11D)	0	0.0	0	0.0
ROBBERY(120)	0	0.0	0	0.0
ASSAULT OFFENSES (Total)	0	0.0	0	0.0
Aggravated Assault (13A)	0	0.0	0	0.0
Simple Assault (13B)	0	0.0	0	0.0
Intimidation (13C)	0	0.0	0	0.0
Stalking (13D)	0	0.0	0	0.0
ARSON (200)	0	0.0	0	0.0
EXTORTION/ BLACKMAIL (210)	0	0.0	0	0.0
BURGLARY/ BREAKING & ENTERING (220)	0	0.0	0	0.0
LARCENY/THEFT OFFENSES (Total)	0	0.0	0	0.0
Pocket-picking (23A)	0	0.0	0	0.0
Purse-snatching (23B)	0	0.0	0	0.0
Shoplifting (23C)	0	0.0	0	0.0
Theft From Building (23D)	0	0.0	0	0.0
From Coin Operated Machine or Device (23E)	0	0.0	0	0.0
Theft From Motor Vehicle (23F)	0	0.0	0	0.0
Theft of Motor Vehicle Parts/Accessories (23G)	0	0.0	0	0.0
All Other Larceny (23H)	0	0.0	0	0.0
MOTOR VEHICLE THEFT (240)	0	0.0	0	0.0
COUNTERFEITING/ FORGERY (250)	0	0.0	0	0.0
FRAUD OFFENSES (Total)	0	0.0	0	0.0
False Pretenses/Swindle/Confidence Game (26A)	0	0.0	0	0.0
Credit Card/Automatic Teller Fraud (26B)	0	0.0	0	0.0
Impersonation (26C)	0	0.0	0	0.0
Welfare Fraud (26D)	0	0.0	0	0.0
Wire Fraud (26E)	0	0.0	0	0.0
EMBEZZLEMENT (270)	0	0.0	0	0.0
STOLEN PROPERTY OFFENSES (280)	0	0.0	0	0.0
DESTRUCTION/ DAMAGE/ VANDALISM (290)	0	0.0	0	0.0
DRUG/NARCOTIC VIOLATIONS (Total)	0	0.0	0	0.0
Drugs/Narcotics Violations (35A)	0	0.0	0	0.0
Drug Equipment Violations (35B)	0	0.0	0	0.0

GROUP A OFFENSES	Offenses	Rate per	Clearances	% of Offenses
		1000.0		Cleared
SEX OFFENSES (NONFORCIBLE) (Total)	0	0.0	0	0.0
Incest (36A)	0	0.0	0	0.0
Statutory Rape (36B)	0	0.0	0	0.0
PORNOGRAPHY/ OBSCENE MATERIAL (370)	0	0.0	0	0.0
GAMBLING OFFENSES (Total)	0	0.0	0	0.0
Betting/Wagering (39A)	0	0.0	0	0.0
Operating/Promoting/Assisting Gambling (39B)	0	0.0	0	0.0
Gambling Equipment Violations (39C)	0	0.0	0	0.0
Sports Tampering (39D)	0	0.0	0	0.0
PROSTITUTION OFFENSES (Total)	0	0.0	0	0.0
Prostitution (40A)	0	0.0	0	0.0
Assisting or Promoting Prostitution (40B)	0	0.0	0	0.0
BRIBERY (510)	0	0.0	0	0.0
WEAPON LAW VIOLATIONS (520)	0	0.0	0	0.0

GROUP B OFFENSES	Offenses	Rate per	Clearances	% of offenses
		1000.0		cleared
Bad Checks (90A)	0	0.0	0	0.0
Curfew/Loitering/Vagrancy Violations (90B)	0	0.0	0	0.0
Disorderly Conduct (90C)	0	0.0	0	0.0
Driving Under The Influence (90D)	0	0.0	0	0.0
Drunkenness (90E)	0	0.0	0	0.0
Family Offenses (Nonviolent) (90F)	0	0.0	0	0.0
Liquor Law Violations (90G)	0	0.0	0	0.0
Peeping Tom (90H)	0	0.0	0	0.0
Runaway (90I)	0	0.0	0	0.0
Trespass Of Real Property (90J)	0	0.0	0	0.0
All Other Offenses (90Z)	0	0.0	0	0.0

2007 Fall Term Campus Population	
Undergraduate Enrollment	233
Graduate Enrollment	30
Staff Personnel	23
Faculty Personnel	24
Security Personnel	1
Total Campus Population	311

## King College

GROUP A OFFENSES	Offenses	Rate per	Clearances	% of Offenses
		1000.0		Cleared
HOMICIDE OFFENSES (Total)	0	0.0	0	0.0
Murder and Nonnegligent Manslaughter (09A)	0	0.0	0	0.0
Negligent Manslaughter (09B)	0	0.0	0	0.0
KIDNAPPING/ ABDUCTION (100)	0	0.0	0	0.0
SEX OFFENSES (FORCIBLE) (Total)	0	0.0	0	0.0
Forcible Rape (11A)	0	0.0	0	0.0
Forcible Sodomy (11B)	0	0.0	0	0.0
Sexual Assault With An Object (11C)	0	0.0	0	0.0
Forcible Fondling (11D)	0	0.0	0	0.0
ROBBERY(120)	0	0.0	0	0.0
ASSAULT OFFENSES (Total)	4	2.4	4	100.0
Aggravated Assault (13A)	2	1.2	2	100.0
Simple Assault (13B)	0	0.0	0	0.0
Intimidation (13C)	2	1.2	2	100.0
Stalking (13D)	0	0.0	0	0.0
ARSON (200)	0	0.0	0	0.0
EXTORTION/ BLACKMAIL (210)	0	0.0	0	0.0
BURGLARY/ BREAKING & ENTERING (220)	3	1.8	0	0.0
LARCENY/THEFT OFFENSES (Total)	8	4.9	0	0.0
Pocket-picking (23A)	0	0.0	0	0.0
Purse-snatching (23B)	0	0.0	0	0.0
Shoplifting (23C)	0	0.0	0	0.0
Theft From Building (23D)	4	2.4	0	0.0
From Coin Operated Machine or Device (23E)	0	0.0	0	0.0
Theft From Motor Vehicle (23F)	2	1.2	0	0.0
Theft of Motor Vehicle Parts/Accessories (23G)	2	1.2	0	0.0
All Other Larceny (23H)	0	0.0	0	0.0
MOTOR VEHICLE THEFT (240)	0	0.0	0	0.0
COUNTERFEITING/ FORGERY (250)	0	0.0	0	0.0
FRAUD OFFENSES (Total)	1	0.6	1	100.0
False Pretenses/Swindle/Confidence Game (26A)	1	0.6	1	100.0
Credit Card/Automatic Teller Fraud (26B)	0	0.0	0	0.0
Impersonation (26C)	0	0.0	0	0.0
Welfare Fraud (26D)	0	0.0	0	0.0
Wire Fraud (26E)	0	0.0	0	0.0
EMBEZZLEMENT (270)	0	0.0	0	0.0
STOLEN PROPERTY OFFENSES (280)	0	0.0	0	0.0
DESTRUCTION/ DAMAGE/ VANDALISM (290)	7	4.3	1	14.3
DRUG/NARCOTIC VIOLATIONS (Total)	0	0.0	0	0.0
Drugs/Narcotics Violations (35A)	0	0.0	0	0.0
Drug Equipment Violations (35B)	0	0.0	0	0.0

GROUP A OFFENSES	Offenses	Rate per	Clearances	% of Offenses
		1000.0		Cleared
SEX OFFENSES (NONFORCIBLE) (Total)	0	0.0	0	0.0
Incest (36A)	0	0.0	0	0.0
Statutory Rape (36B)	0	0.0	0	0.0
PORNOGRAPHY/ OBSCENE MATERIAL (370)	0	0.0	0	0.0
GAMBLING OFFENSES (Total)	0	0.0	0	0.0
Betting/Wagering (39A)	0	0.0	0	0.0
Operating/Promoting/Assisting Gambling (39B)	0	0.0	0	0.0
Gambling Equipment Violations (39C)	0	0.0	0	0.0
Sports Tampering (39D)	0	0.0	0	0.0
PROSTITUTION OFFENSES (Total)	0	0.0	0	0.0
Prostitution (40A)	0	0.0	0	0.0
Assisting or Promoting Prostitution (40B)	0	0.0	0	0.0
BRIBERY (510)	0	0.0	0	0.0
WEAPON LAW VIOLATIONS (520)	0	0.0	0	0.0

GROUP B OFFENSES	Offenses	Rate per	Clearances	% of offenses
		1000.0		cleared
Bad Checks (90A)	0	0.0	0	0.0
Curfew/Loitering/Vagrancy Violations (90B)	0	0.0	0	0.0
Disorderly Conduct (90C)	0	0.0	0	0.0
Driving Under The Influence (90D)	0	0.0	0	0.0
Drunkenness (90E)	2	1.2	2	100.0
Family Offenses (Nonviolent) (90F)	0	0.0	0	0.0
Liquor Law Violations (90G)	0	0.0	0	0.0
Peeping Tom (90H)	0	0.0	0	0.0
Runaway (90I)	0	0.0	0	0.0
Trespass Of Real Property (90J)	0	0.0	0	0.0
All Other Offenses (90Z)	1	0.6	1	100.0

2007 Fall Term Campus Population	
Undergraduate Enrollment	1,192
Graduate Enrollment	178
Staff Personnel	141
Faculty Personnel	126
Security Personnel	10
Total Campus Population	1,647

## Knoxville College

GROUP A OFFENSES	Offenses	Rate per	Clearances	% of Offenses
		1000.0		Cleared
HOMICIDE OFFENSES (Total)	0			
Murder and Nonnegligent Manslaughter (09A)	0			
Negligent Manslaughter (09B)	0	0.0		\$.\$
KIDNAPPING/ ABDUCTION (100)	0	0.0	÷	\$.\$
SEX OFFENSES (FORCIBLE) (Total)	0		-	
Forcible Rape (11A)	0	0.0	0	
Forcible Sodomy (11B)	0	0.0		
Sexual Assault With An Object (11C)	0	0.0	0	
Forcible Fondling (11D)	0		0	
ROBBERY(120)	0		-	
ASSAULT OFFENSES (Total)	0	0.0	0	0.0
Aggravated Assault (13A)	0	0.0		
Simple Assault (13B)	0		-	
Intimidation (13C)	0	0.0	0	
Stalking (13D)	0	0.0	0	0.0
ARSON (200)	0	0.0	0	0.0
EXTORTION/ BLACKMAIL (210)	0	0.0	0	0.0
BURGLARY/ BREAKING & ENTERING (220)	0			0.0
LARCENY/THEFT OFFENSES (Total)	0	0.0	0	0.0
Pocket-picking (23A)	0	0.0	0	0.0
Purse-snatching (23B)	0	0.0	0	0.0
Shoplifting (23C)	0	0.0	0	0.0
Theft From Building (23D)	0	0.0	0	0.0
From Coin Operated Machine or Device (23E)	0	0.0	0	0.0
Theft From Motor Vehicle (23F)	0	0.0	0	0.0
Theft of Motor Vehicle Parts/Accessories (23G)	0	0.0	0	0.0
All Other Larceny (23H)	0	0.0	0	0.0
MOTOR VEHICLE THEFT (240)	0	0.0	0	0.0
COUNTERFEITING/ FORGERY (250)	0	0.0	0	0.0
FRAUD OFFENSES (Total)	0	0.0	0	0.0
False Pretenses/Swindle/Confidence Game (26A)	0	0.0	0	0.0
Credit Card/Automatic Teller Fraud (26B)	0	0.0	0	0.0
Impersonation (26C)	0	0.0	0	0.0
Welfare Fraud (26D)	0	0.0	0	0.0
Wire Fraud (26E)	0	0.0	0	0.0
EMBEZZLEMENT (270)	0	0.0	0	0.0
STOLEN PROPERTY OFFENSES (280)	0	0.0	0	0.0
DESTRUCTION/ DAMAGE/ VANDALISM (290)	0	0.0	0	0.0
DRUG/NARCOTIC VIOLATIONS (Total)	0	0.0	0	0.0
Drugs/Narcotics Violations (35A)	0	0.0	0	0.0
Drug Equipment Violations (35B)	0	0.0	0	0.0

GROUP A OFFENSES	Offenses	Rate per	Clearances	% of Offenses
		1000.0		Cleared
SEX OFFENSES (NONFORCIBLE) (Total)	0	0.0	0	0.0
Incest (36A)	0	0.0	0	0.0
Statutory Rape (36B)	0	0.0	0	0.0
PORNOGRAPHY/ OBSCENE MATERIAL (370)	0	0.0	0	0.0
GAMBLING OFFENSES (Total)	0	0.0	0	0.0
Betting/Wagering (39A)	0	0.0	0	0.0
Operating/Promoting/Assisting Gambling (39B)	0	0.0	0	0.0
Gambling Equipment Violations (39C)	0	0.0	0	0.0
Sports Tampering (39D)	0	0.0	0	0.0
PROSTITUTION OFFENSES (Total)	0	0.0	0	0.0
Prostitution (40A)	0	0.0	0	0.0
Assisting or Promoting Prostitution (40B)	0	0.0	0	0.0
BRIBERY (510)	0	0.0	0	0.0
WEAPON LAW VIOLATIONS (520)	0	0.0	0	0.0

GROUP B OFFENSES	Offenses	Rate per	Clearances	% of offenses
		1000.0		cleared
Bad Checks (90A)	0	0.0	0	0.0
Curfew/Loitering/Vagrancy Violations (90B)	0	0.0	0	0.0
Disorderly Conduct (90C)	0	0.0	0	0.0
Driving Under The Influence (90D)	0	0.0	0	0.0
Drunkenness (90E)	0	0.0	0	0.0
Family Offenses (Nonviolent) (90F)	0	0.0	0	0.0
Liquor Law Violations (90G)	0	0.0	0	0.0
Peeping Tom (90H)	0	0.0	0	0.0
Runaway (90I)	0	0.0	0	0.0
Trespass Of Real Property (90J)	0	0.0	0	0.0
All Other Offenses (90Z)	0	0.0	0	0.0

2007 Fall Term Campus Population	
Undergraduate Enrollment	84
Graduate Enrollment	0
Staff Personnel	15
Faculty Personnel	27
Security Personnel	8
Total Campus Population	134

## Lambuth University

GROUP A OFFENSES	Offenses	Rate per	Clearances	% of Offenses
		1000.0		Cleared
HOMICIDE OFFENSES (Total)	0	0.0	-	
Murder and Nonnegligent Manslaughter (09A)	0	0.0	-	0.0
Negligent Manslaughter (09B)	0	0.0	0	0.0
KIDNAPPING/ ABDUCTION (100)	0	0.0	0	0.0
SEX OFFENSES (FORCIBLE) (Total)	0	0.0	0	0.0
Forcible Rape (11A)	0	0.0	0	0.0
Forcible Sodomy (11B)	0	0.0	0	0.0
Sexual Assault With An Object (11C)	0	0.0	0	0.0
Forcible Fondling (11D)	0	0.0	0	0.0
ROBBERY(120)	1	1.1	0	0.0
ASSAULT OFFENSES (Total)	6	6.6	0	0.0
Aggravated Assault (13A)	2	2.2	0	0.0
Simple Assault (13B)	3	3.3	0	0.0
Intimidation (13C)	0	0.0	0	0.0
Stalking (13D)	1	1.1	0	0.0
ARSON (200)	0	0.0	0	0.0
EXTORTION/ BLACKMAIL (210)	0	0.0	0	0.0
BURGLARY/ BREAKING & ENTERING (220)	7	7.7	1	14.3
LARCENY/THEFT OFFENSES (Total)	17	18.6	0	0.0
Pocket-picking (23A)	0	0.0	0	0.0
Purse-snatching (23B)	1	1.1	0	0.0
Shoplifting (23C)	0	0.0	0	0.0
Theft From Building (23D)	1	1.1	0	0.0
From Coin Operated Machine or Device (23E)	0	0.0	0	0.0
Theft From Motor Vehicle (23F)	9	9.8	0	0.0
Theft of Motor Vehicle Parts/Accessories (23G)	3	3.3	0	0.0
All Other Larceny (23H)	3	3.3	0	0.0
MOTOR VEHICLE THEFT (240)	2	2.2	0	0.0
COUNTERFEITING/ FORGERY (250)	0	0.0	0	0.0
FRAUD OFFENSES (Total)	0	0.0	0	0.0
False Pretenses/Swindle/Confidence Game (26A)	0	0.0	0	0.0
Credit Card/Automatic Teller Fraud (26B)	0	0.0	0	0.0
Impersonation (26C)	0	0.0	0	0.0
Welfare Fraud (26D)	0	0.0	0	0.0
Wire Fraud (26E)	0	0.0	0	0.0
EMBEZZLEMENT (270)	0	0.0	0	0.0
STOLEN PROPERTY OFFENSES (280)	1	1.1	0	0.0
DESTRUCTION/ DAMAGE/ VANDALISM (290)	10	10.9	1	10.0
DRUG/NARCOTIC VIOLATIONS (Total)	0	0.0	0	0.0
Drugs/Narcotics Violations (35A)	0	0.0	0	0.0
Drug Equipment Violations (35B)	0	0.0	0	0.0

GROUP A OFFENSES	Offenses	Rate per	Clearances	% of Offenses
		1000.0		Cleared
SEX OFFENSES (NONFORCIBLE) (Total)	0	0.0	0	0.0
Incest (36A)	0	0.0	0	0.0
Statutory Rape (36B)	0	0.0	0	0.0
PORNOGRAPHY/ OBSCENE MATERIAL (370)	0	0.0	0	0.0
GAMBLING OFFENSES (Total)	0	0.0	0	0.0
Betting/Wagering (39A)	0	0.0	0	0.0
Operating/Promoting/Assisting Gambling (39B)	0	0.0	0	0.0
Gambling Equipment Violations (39C)	0	0.0	0	0.0
Sports Tampering (39D)	0	0.0	0	0.0
PROSTITUTION OFFENSES (Total)	0	0.0	0	0.0
Prostitution (40A)	0	0.0	0	0.0
Assisting or Promoting Prostitution (40B)	0	0.0	0	0.0
BRIBERY (510)	0	0.0	0	0.0
WEAPON LAW VIOLATIONS (520)	1	1.1	0	0.0

GROUP B OFFENSES	Offenses	Rate per	Clearances	% of offenses
		1000.0		cleared
Bad Checks (90A)	0	0.0	0	0.0
Curfew/Loitering/Vagrancy Violations (90B)	0	0.0	0	0.0
Disorderly Conduct (90C)	0	0.0	0	0.0
Driving Under The Influence (90D)	0	0.0	0	0.0
Drunkenness (90E)	0	0.0	0	0.0
Family Offenses (Nonviolent) (90F)	0	0.0	0	0.0
Liquor Law Violations (90G)	3	3.3	3	100.0
Peeping Tom (90H)	0	0.0	0	0.0
Runaway (90I)	0	0.0	0	0.0
Trespass Of Real Property (90J)	0	0.0	0	0.0
All Other Offenses (90Z)	0	0.0	0	0.0

2007 Fall Term Campus Population	
Undergraduate Enrollment	748
Graduate Enrollment	0
Staff Personnel	104
Faculty Personnel	56
Security Personnel	7
Total Campus Population	915

## Lane College

GROUP A OFFENSES	Offenses	Rate per 1000.0	Clearances	% of Offenses Cleared
HOMICIDE OFFENSES (Total)	0		0	
Murder and Nonnegligent Manslaughter (09A)	0		-	
Negligent Manslaughter (09B)	0	0.0		0.0
KIDNAPPING/ ABDUCTION (100)	0		0	÷.•
SEX OFFENSES (FORCIBLE) (Total)	0		Ţ	÷.•
Forcible Rape (11A)	0	0.0	-	
Forcible Sodomy (11B)	0	0.0	-	0.0
Sexual Assault With An Object (11C)	0	0.0	0	0.0
Forcible Fondling (11D)	0	0.0	0	
ROBBERY(120)	0		-	0.0
ASSAULT OFFENSES (Total)	44	20.5	27	61.4
Aggravated Assault (13A)	1	0.5	0	0.0
Simple Assault (13B)	35	16.3	24	68.6
Intimidation (13C)	8	3.7	3	37.5
Stalking (13D)	0	0.0	0	0.0
ARSON (200)	0	0.0	0	0.0
EXTORTION / BLACKMAIL (210)	0	0.0	0	0.0
BURGLARY/ BREAKING & ENTERING (220)	11	5.1	4	36.4
LARCENY/THEFT OFFENSES (Total)	23	10.7	11	47.8
Pocket-picking (23A)	0	0.0	0	0.0
Purse-snatching (23B)	0	0.0	0	0.0
Shoplifting (23C)	10	4.7	10	100.0
Theft From Building (23D)	7	3.3	1	14.3
From Coin Operated Machine or Device (23E)	0	0.0	0	0.0
Theft From Motor Vehicle (23F)	0	0.0	0	0.0
Theft of Motor Vehicle Parts/Accessories (23G)	2	0.9	0	0.0
All Other Larceny (23H)	4	1.9	0	0.0
MOTOR VEHICLE THEFT (240)	1	0.5	0	0.0
COUNTERFEITING/ FORGERY (250)	0	0.0	0	0.0
FRAUD OFFENSES (Total)	3	1.4		66.7
False Pretenses/Swindle/Confidence Game (26A)	1	0.5	1	100.0
Credit Card/Automatic Teller Fraud (26B)	1	0.5	0	
Impersonation (26C)	1	0.5		100.0
Welfare Fraud (26D)	0	0.0	0	0.0
Wire Fraud (26E)	0	0.0	0	0.0
EMBEZZLEMENT (270)	0	0.0	0	0.0
STOLEN PROPERTY OFFENSES (280)	0	0.0	0	0.0
DESTRUCTION/ DAMAGE/ VANDALISM (290)	9	4.2	7	77.8
DRUG/NARCOTIC VIOLATIONS (Total)	9	4.2	8	88.9
Drugs/Narcotics Violations (35A)	7	3.3	7	100.0
Drug Equipment Violations (35B)	2	0.9	1	50.0

GROUP A OFFENSES	Offenses	Rate per	Clearances	% of Offenses
		1000.0		Cleared
SEX OFFENSES (NONFORCIBLE) (Total)	0	0.0	0	0.0
Incest (36A)	0	0.0	0	0.0
Statutory Rape (36B)	0	0.0	0	0.0
PORNOGRAPHY/ OBSCENE MATERIAL (370)	1	0.5	0	0.0
GAMBLING OFFENSES (Total)	1	0.5	1	100.0
Betting/Wagering (39A)	1	0.5	1	100.0
Operating/Promoting/Assisting Gambling (39B)	0	0.0	0	0.0
Gambling Equipment Violations (39C)	0	0.0	0	0.0
Sports Tampering (39D)	0	0.0	0	0.0
PROSTITUTION OFFENSES (Total)	0	0.0	0	0.0
Prostitution (40A)	0	0.0	0	0.0
Assisting or Promoting Prostitution (40B)	0	0.0	0	0.0
BRIBERY (510)	0	0.0	0	0.0
WEAPON LAW VIOLATIONS (520)	0	0.0	0	0.0

GROUP B OFFENSES	Offenses	Rate per	Clearances	% of offenses
		1000.0		cleared
Bad Checks (90A)	0	0.0	0	0.0
Curfew/Loitering/Vagrancy Violations (90B)	0	0.0	0	0.0
Disorderly Conduct (90C)	14	6.5	14	100.0
Driving Under The Influence (90D)	0	0.0	0	0.0
Drunkenness (90E)	0	0.0	0	0.0
Family Offenses (Nonviolent) (90F)	0	0.0	0	0.0
Liquor Law Violations (90G)	3	1.4	3	100.0
Peeping Tom (90H)	0	0.0	0	0.0
Runaway (90I)	0	0.0	0	0.0
Trespass Of Real Property (90J)	1	0.5	1	100.0
All Other Offenses (90Z)	1	0.5	1	100.0

2007 Fall Term Campus Population	
Undergraduate Enrollment	1,763
Graduate Enrollment	0
Staff Personnel	285
Faculty Personnel	69
Security Personnel	26
Total Campus Population	2,143

## Lee University

GROUP A OFFENSES	Offenses	Rate per	Clearances	% of Offenses
		1000.0		Cleared
HOMICIDE OFFENSES (Total)	0	0.0	0	0.0
Murder and Nonnegligent Manslaughter (09A)	0	0.0	0	0.0
Negligent Manslaughter (09B)	0	0.0	0	0.0
KIDNAPPING/ ABDUCTION (100)	0	0.0	0	0.0
SEX OFFENSES (FORCIBLE) (Total)	0	0.0	0	0.0
Forcible Rape (11A)	0	0.0	0	0.0
Forcible Sodomy (11B)	0	0.0	0	0.0
Sexual Assault With An Object (11C)	0	0.0	0	0.0
Forcible Fondling (11D)	0	0.0	0	0.0
ROBBERY(120)	1	0.2	0	0.0
ASSAULT OFFENSES (Total)	3	0.7	0	0.0
Aggravated Assault (13A)	0	0.0	0	0.0
Simple Assault (13B)	1	0.2	0	0.0
Intimidation (13C)	2	0.4	0	0.0
Stalking (13D)	0	0.0	0	0.0
ARSON (200)	0	0.0	0	0.0
EXTORTION/ BLACKMAIL (210)	0	0.0	0	0.0
BURGLARY/ BREAKING & ENTERING (220)	1	0.2	0	0.0
LARCENY/THEFT OFFENSES (Total)	21	4.6	1	4.8
Pocket-picking (23A)	0	0.0	0	0.0
Purse-snatching (23B)	0	0.0	0	0.0
Shoplifting (23C)	0	0.0	0	0.0
Theft From Building (23D)	10	2.2	0	0.0
From Coin Operated Machine or Device (23E)	0	0.0	0	0.0
Theft From Motor Vehicle (23F)	2	0.4	0	0.0
Theft of Motor Vehicle Parts/Accessories (23G)	0	0.0	0	0.0
All Other Larceny (23H)	9	2.0	1	11.1
MOTOR VEHICLE THEFT (240)	2	0.4	0	0.0
COUNTERFEITING/ FORGERY (250)	0	0.0	0	0.0
FRAUD OFFENSES (Total)	0	0.0	0	0.0
False Pretenses/Swindle/Confidence Game (26A)	0	0.0	0	0.0
Credit Card/Automatic Teller Fraud (26B)	0	0.0	0	0.0
Impersonation (26C)	0	0.0	0	0.0
Welfare Fraud (26D)	0	0.0	0	0.0
Wire Fraud (26E)	0	0.0	0	0.0
EMBEZZLEMENT (270)	0	0.0	0	0.0
STOLEN PROPERTY OFFENSES (280)	0	0.0	0	0.0
DESTRUCTION/ DAMAGE/ VANDALISM (290)	9	2.0	0	0.0
DRUG/NARCOTIC VIOLATIONS (Total)	0	0.0	0	0.0
Drugs/Narcotics Violations (35A)	0	0.0	0	0.0
Drug Equipment Violations (35B)	0	0.0	0	0.0

GROUP A OFFENSES	Offenses	Rate per	Clearances	% of Offenses
		1000.0		Cleared
SEX OFFENSES (NONFORCIBLE) (Total)	0	0.0	0	0.0
Incest (36A)	0	0.0	0	0.0
Statutory Rape (36B)	0	0.0	0	0.0
PORNOGRAPHY/ OBSCENE MATERIAL (370)	0	0.0	0	0.0
GAMBLING OFFENSES (Total)	0	0.0	0	0.0
Betting/Wagering (39A)	0	0.0	0	0.0
Operating/Promoting/Assisting Gambling (39B)	0	0.0	0	0.0
Gambling Equipment Violations (39C)	0	0.0	0	0.0
Sports Tampering (39D)	0	0.0	0	0.0
PROSTITUTION OFFENSES (Total)	0	0.0	0	0.0
Prostitution (40A)	0	0.0	0	0.0
Assisting or Promoting Prostitution (40B)	0	0.0	0	0.0
BRIBERY (510)	0	0.0	0	0.0
WEAPON LAW VIOLATIONS (520)	0	0.0	0	0.0

GROUP B OFFENSES	Offenses	Rate per	Clearances	% of offenses
		1000.0		cleared
Bad Checks (90A)	0	0.0	0	0.0
Curfew/Loitering/Vagrancy Violations (90B)	0	0.0	0	0.0
Disorderly Conduct (90C)	0	0.0	0	0.0
Driving Under The Influence (90D)	0	0.0	0	0.0
Drunkenness (90E)	0	0.0	0	0.0
Family Offenses (Nonviolent) (90F)	0	0.0	0	0.0
Liquor Law Violations (90G)	0	0.0	0	0.0
Peeping Tom (90H)	0	0.0	0	0.0
Runaway (90I)	0	0.0	0	0.0
Trespass Of Real Property (90J)	0	0.0	0	0.0
All Other Offenses (90Z)	0	0.0	0	0.0

2007 Fall Term Campus Population	
Undergraduate Enrollment	3,630
Graduate Enrollment	238
Staff Personnel	307
Faculty Personnel	348
Security Personnel	11
Total Campus Population	4,534

## LeMoyne-Owen College

GROUP A OFFENSES	Offenses	Rate per 1000.0	Clearances	% of Offenses Cleared
HOMICIDE OFFENSES (Total)	0		0	0.0
Murder and Nonnegligent Manslaughter (09A)	0	0.0	0	
Negligent Manslaughter (09B)	0	0.0	0	
KIDNAPPING/ ABDUCTION (100)	0	0.0	0	
SEX OFFENSES (FORCIBLE) (Total)	0	0.0	0	
Forcible Rape (11A)	0	0.0	0	
Forcible Sodomy (11B)	0	0.0	0	0.0
Sexual Assault With An Object (11C)	0	0.0	0	0.0
Forcible Fondling (11D)	0	0.0	0	0.0
ROBBERY(120)	0	0.0	0	0.0
ASSAULT OFFENSES (Total)	4	4.9	0	0.0
Aggravated Assault (13A)	0	0.0	0	0.0
Simple Assault (13B)	4	4.9	0	0.0
Intimidation (13C)	0	0.0	0	0.0
Stalking (13D)	0	0.0	0	0.0
ARSON (200)	0	0.0	0	0.0
EXTORTION/ BLACKMAIL (210)	0	0.0	0	0.0
BURGLARY/ BREAKING & ENTERING (220)	0	0.0	0	0.0
LARCENY/THEFT OFFENSES (Total)	7	8.6	0	0.0
Pocket-picking (23A)	0	0.0	0	0.0
Purse-snatching (23B)	0	0.0	0	0.0
Shoplifting (23C)	0	0.0	0	0.0
Theft From Building (23D)	7	8.6	0	0.0
From Coin Operated Machine or Device (23E)	0	0.0	0	0.0
Theft From Motor Vehicle (23F)	0	0.0	0	0.0
Theft of Motor Vehicle Parts/Accessories (23G)	0	0.0	0	
All Other Larceny (23H)	0	0.0	0	
MOTOR VEHICLE THEFT (240)	0	0.0	0	
COUNTERFEITING/ FORGERY (250)	0	0.0	0	
FRAUD OFFENSES (Total)	0	0.0	0	0.0
False Pretenses/Swindle/Confidence Game (26A)	0	0.0	0	0.0
Credit Card/Automatic Teller Fraud (26B)	0	0.0	0	0.0
Impersonation (26C)	0	0.0	0	0.0
Welfare Fraud (26D)	0	0.0	0	
Wire Fraud (26E)	0	0.0	0	
EMBEZZLEMENT (270)	0	0.0	0	0.0
STOLEN PROPERTY OFFENSES (280)	0	0.0	0	0.0
DESTRUCTION/ DAMAGE/ VANDALISM (290)	0	0.0	0	0.0
DRUG/NARCOTIC VIOLATIONS (Total)	0	0.0	0	0.0
Drugs/Narcotics Violations (35A)	0	0.0	0	0.0
Drug Equipment Violations (35B)	0	0.0	0	0.0

GROUP A OFFENSES	Offenses	Rate per	Clearances	% of Offenses
		1000.0		Cleared
SEX OFFENSES (NONFORCIBLE) (Total)	0	0.0	0	0.0
Incest (36A)	0	0.0	0	0.0
Statutory Rape (36B)	0	0.0	0	0.0
PORNOGRAPHY/ OBSCENE MATERIAL (370)	0	0.0	0	0.0
GAMBLING OFFENSES (Total)	0	0.0	0	0.0
Betting/Wagering (39A)	0	0.0	0	0.0
Operating/Promoting/Assisting Gambling (39B)	0	0.0	0	0.0
Gambling Equipment Violations (39C)	0	0.0	0	0.0
Sports Tampering (39D)	0	0.0	0	0.0
PROSTITUTION OFFENSES (Total)	0	0.0	0	0.0
Prostitution (40A)	0	0.0	0	0.0
Assisting or Promoting Prostitution (40B)	0	0.0	0	0.0
BRIBERY (510)	0	0.0	0	0.0
WEAPON LAW VIOLATIONS (520)	0	0.0	0	0.0

GROUP B OFFENSES	Offenses	Rate per	Clearances	% of offenses
		1000.0		cleared
Bad Checks (90A)	0	0.0	0	0.0
Curfew/Loitering/Vagrancy Violations (90B)	0	0.0	0	0.0
Disorderly Conduct (90C)	1	1.2	1	100.0
Driving Under The Influence (90D)	0	0.0	0	0.0
Drunkenness (90E)	0	0.0	0	0.0
Family Offenses (Nonviolent) (90F)	0	0.0	0	0.0
Liquor Law Violations (90G)	0	0.0	0	0.0
Peeping Tom (90H)	0	0.0	0	0.0
Runaway (90I)	0	0.0	0	0.0
Trespass Of Real Property (90J)	0	0.0	0	0.0
All Other Offenses (90Z)	0	0.0	0	0.0

2007 Fall Term Campus Population	
Undergraduate Enrollment	674
Graduate Enrollment	0
Staff Personnel	78
Faculty Personnel	56
Security Personnel	11
Total Campus Population	819

## Lincoln Memorial University

GROUP A OFFENSES	Offenses	Rate per	Clearances	% of Offenses
		1000.0		Cleared
HOMICIDE OFFENSES (Total)	0		-	
Murder and Nonnegligent Manslaughter (09A)	0		-	
Negligent Manslaughter (09B)	0		-	0.0
KIDNAPPING/ ABDUCTION (100)	0		0	0.0
SEX OFFENSES (FORCIBLE) (Total)	0	0.0	-	0.0
Forcible Rape (11A)	0	0.0	0	0.0
Forcible Sodomy (11B)	0	0.0	-	0.0
Sexual Assault With An Object (11C)	0	0.0	0	0.0
Forcible Fondling (11D)	0	0.0	0	0.0
ROBBERY(120)	0	0.0	0	0.0
ASSAULT OFFENSES (Total)	0	0.0	0	0.0
Aggravated Assault (13A)	0	0.0	0	0.0
Simple Assault (13B)	0	0.0	0	0.0
Intimidation (13C)	0	0.0	0	0.0
Stalking (13D)	0	0.0	0	0.0
ARSON (200)	0	0.0	0	0.0
EXTORTION/ BLACKMAIL (210)	0	0.0	0	0.0
BURGLARY/ BREAKING & ENTERING (220)	0	0.0	0	0.0
LARCENY/THEFT OFFENSES (Total)	10	2.6	0	0.0
Pocket-picking (23A)	0	0.0	0	0.0
Purse-snatching (23B)	0	0.0	0	0.0
Shoplifting (23C)	0	0.0	0	0.0
Theft From Building (23D)	7	1.9	0	0.0
From Coin Operated Machine or Device (23E)	0	0.0	0	0.0
Theft From Motor Vehicle (23F)	1	0.3	0	0.0
Theft of Motor Vehicle Parts/Accessories (23G)	0	0.0	0	0.0
All Other Larceny (23H)	2	0.5	0	0.0
MOTOR VEHICLE THEFT (240)	0	0.0	0	0.0
COUNTERFEITING/ FORGERY (250)	0	0.0	0	0.0
FRAUD OFFENSES (Total)	0	0.0	0	0.0
False Pretenses/Swindle/Confidence Game (26A)	0	0.0	0	0.0
Credit Card/Automatic Teller Fraud (26B)	0	0.0	0	0.0
Impersonation (26C)	0	0.0	0	0.0
Welfare Fraud (26D)	0	0.0	0	0.0
Wire Fraud (26E)	0	0.0	0	0.0
EMBEZZLEMENT (270)	0	0.0	0	0.0
STOLEN PROPERTY OFFENSES (280)	0	0.0	0	0.0
DESTRUCTION/ DAMAGE/ VANDALISM (290)	2	0.5	0	
DRUG/NARCOTIC VIOLATIONS (Total)	0	0.0	0	0.0
Drugs/Narcotics Violations (35A)	0	0.0	0	0.0
Drug Equipment Violations (35B)	0	0.0	0	0.0

GROUP A OFFENSES	Offenses	Rate per	Clearances	% of Offenses
		1000.0		Cleared
SEX OFFENSES (NONFORCIBLE) (Total)	0	0.0	0	0.0
Incest (36A)	0	0.0	0	0.0
Statutory Rape (36B)	0	0.0	0	0.0
PORNOGRAPHY/ OBSCENE MATERIAL (370)	0	0.0	0	0.0
GAMBLING OFFENSES (Total)	0	0.0	0	0.0
Betting/Wagering (39A)	0	0.0	0	0.0
Operating/Promoting/Assisting Gambling (39B)	0	0.0	0	0.0
Gambling Equipment Violations (39C)	0	0.0	0	0.0
Sports Tampering (39D)	0	0.0	0	0.0
PROSTITUTION OFFENSES (Total)	0	0.0	0	0.0
Prostitution (40A)	0	0.0	0	0.0
Assisting or Promoting Prostitution (40B)	0	0.0	0	0.0
BRIBERY (510)	0	0.0	0	0.0
WEAPON LAW VIOLATIONS (520)	0	0.0	0	0.0

GROUP B OFFENSES	Offenses	Rate per	Clearances	% of offenses
		1000.0		cleared
Bad Checks (90A)	0	0.0	0	0.0
Curfew/Loitering/Vagrancy Violations (90B)	0	0.0	0	0.0
Disorderly Conduct (90C)	0	0.0	0	0.0
Driving Under The Influence (90D)	0	0.0	0	0.0
Drunkenness (90E)	0	0.0	0	0.0
Family Offenses (Nonviolent) (90F)	0	0.0	0	0.0
Liquor Law Violations (90G)	0	0.0	0	0.0
Peeping Tom (90H)	0	0.0	0	0.0
Runaway (90I)	0	0.0	0	0.0
Trespass Of Real Property (90J)	0	0.0	0	0.0
All Other Offenses (90Z)	0	0.0	0	0.0

2007 Fall Term Campus Population	
Undergraduate Enrollment	1,482
Graduate Enrollment	1,773
Staff Personnel	215
Faculty Personnel	301
Security Personnel	10
Total Campus Population	3,781

## Lipscomb University

GROUP A OFFENSES	Offenses	Rate per	Clearances	% of Offenses
		1000.0		Cleared
HOMICIDE OFFENSES (Total)	0	0.0	0	0.0
Murder and Nonnegligent Manslaughter (09A)	0	0.0	-	0.0
Negligent Manslaughter (09B)	0	0.0	-	0.0
KIDNAPPING/ ABDUCTION (100)	0	0.0	÷	0.0
SEX OFFENSES (FORCIBLE) (Total)	0	0.0	0	0.0
Forcible Rape (11A)	0	0.0	0	0.0
Forcible Sodomy (11B)	0	0.0	-	0.0
Sexual Assault With An Object (11C)	0	0.0	0	0.0
Forcible Fondling (11D)	0	0.0	0	0.0
ROBBERY(120)	0	0.0	-	0.0
ASSAULT OFFENSES (Total)	0	0.0	0	0.0
Aggravated Assault (13A)	0	0.0	0	0.0
Simple Assault (13B)	0	0.0	-	0.0
Intimidation (13C)	0	0.0	0	0.0
Stalking (13D)	0	0.0	0	0.0
ARSON (200)	0	0.0	-	0.0
EXTORTION/ BLACKMAIL (210)	0	0.0	-	0.0
BURGLARY/ BREAKING & ENTERING (220)	0	0.0	-	0.0
LARCENY/THEFT OFFENSES (Total)	5	1.5	0	0.0
Pocket-picking (23A)	0	0.0	0	0.0
Purse-snatching (23B)	0	0.0	0	0.0
Shoplifting (23C)	0	0.0	0	0.0
Theft From Building (23D)	5	1.5	0	0.0
From Coin Operated Machine or Device (23E)	0	0.0	0	0.0
Theft From Motor Vehicle (23F)	0	0.0	0	0.0
Theft of Motor Vehicle Parts/Accessories (23G)	0	0.0	0	0.0
All Other Larceny (23H)	0	0.0	-	0.0
MOTOR VEHICLE THEFT (240)	0	0.0	0	0.0
COUNTERFEITING/ FORGERY (250)	0	0.0	0	0.0
FRAUD OFFENSES (Total)	0	0.0	0	0.0
False Pretenses/Swindle/Confidence Game (26A)	0	0.0	0	0.0
Credit Card/Automatic Teller Fraud (26B)	0	0.0	0	0.0
Impersonation (26C)	0	0.0	÷	0.0
Welfare Fraud (26D)	0	0.0	0	0.0
Wire Fraud (26E)	0	0.0	0	0.0
EMBEZZLEMENT (270)	0	0.0	0	0.0
STOLEN PROPERTY OFFENSES (280)	0	0.0	0	0.0
DESTRUCTION/ DAMAGE/ VANDALISM (290)	0	0.0	0	0.0
DRUG/NARCOTIC VIOLATIONS (Total)	0	0.0	0	0.0
Drugs/Narcotics Violations (35A)	0	0.0	0	0.0
Drug Equipment Violations (35B)	0	0.0	0	0.0

GROUP A OFFENSES	Offenses	Rate per	Clearances	% of Offenses
		1000.0		Cleared
SEX OFFENSES (NONFORCIBLE) (Total)	0	0.0	0	0.0
Incest (36A)	0	0.0	0	0.0
Statutory Rape (36B)	0	0.0	0	0.0
PORNOGRAPHY/ OBSCENE MATERIAL (370)	0	0.0	0	0.0
GAMBLING OFFENSES (Total)	0	0.0	0	0.0
Betting/Wagering (39A)	0	0.0	0	0.0
Operating/Promoting/Assisting Gambling (39B)	0	0.0	0	0.0
Gambling Equipment Violations (39C)	0	0.0	0	0.0
Sports Tampering (39D)	0	0.0	0	0.0
PROSTITUTION OFFENSES (Total)	0	0.0	0	0.0
Prostitution (40A)	0	0.0	0	0.0
Assisting or Promoting Prostitution (40B)	0	0.0	0	0.0
BRIBERY (510)	0	0.0	0	0.0
WEAPON LAW VIOLATIONS (520)	0	0.0	0	0.0

GROUP B OFFENSES	Offenses	Rate per	Clearances	% of offenses
		1000.0		cleared
Bad Checks (90A)	0	0.0	0	0.0
Curfew/Loitering/Vagrancy Violations (90B)	0	0.0	0	0.0
Disorderly Conduct (90C)	0	0.0	0	0.0
Driving Under The Influence (90D)	0	0.0	0	0.0
Drunkenness (90E)	0	0.0	0	0.0
Family Offenses (Nonviolent) (90F)	0	0.0	0	0.0
Liquor Law Violations (90G)	0	0.0	0	0.0
Peeping Tom (90H)	0	0.0	0	0.0
Runaway (90I)	0	0.0	0	0.0
Trespass Of Real Property (90J)	0	0.0	0	0.0
All Other Offenses (90Z)	0	0.0	0	0.0

2007 Fall Term Campus Population	
Undergraduate Enrollment	2,381
Graduate Enrollment	445
Staff Personnel	280
Faculty Personnel	160
Security Personnel	9
Total Campus Population	3,275

## Martin Methodist College

GROUP A OFFENSES	Offenses	Rate per	Clearances	% of Offenses
GROOF A OFFENSES	Ollenses	1.000	Clearances	Cleared
HOMICIDE OFFENSES (Total)	0	1	0	0.0
Murder and Nonnegligent Manslaughter (09A)	0	0.0	0	0.0
Negligent Manslaughter (09B)	0	0.0	0	0.0
KIDNAPPING/ ABDUCTION (100)	0		0	0.0
SEX OFFENSES (FORCIBLE) (Total)	0		0	0.0
Forcible Rape (11A)	0	0.0	0	0.0
Forcible Sodomy (11B)	0	0.0	0	0.0
Sexual Assault With An Object (11C)	0	0.0	0	0.0
Forcible Fondling (11D)	0	0.0	0	0.0
ROBBERY(120)	0	0.0	0	0.0
ASSAULT OFFENSES (Total)	0	0.0	0	0.0
Aggravated Assault (13A)	0	0.0	0	0.0
Simple Assault (13B)	0	0.0	0	0.0
Intimidation (13C)	0	0.0	0	0.0
Stalking (13D)	0	0.0	0	0.0
ARSON (200)	0	0.0	0	0.0
EXTORTION/ BLACKMAIL (210)	0	0.0	0	0.0
BURGLARY/ BREAKING & ENTERING (220)	0	0.0	0	0.0
LARCENY/THEFT OFFENSES (Total)	0	0.0	0	0.0
Pocket-picking (23A)	0	0.0	0	0.0
Purse-snatching (23B)	0	0.0	0	0.0
Shoplifting (23C)	0	0.0	0	0.0
Theft From Building (23D)	0	0.0	0	0.0
From Coin Operated Machine or Device (23E)	0	0.0	0	0.0
Theft From Motor Vehicle (23F)	0	0.0	0	0.0
Theft of Motor Vehicle Parts/Accessories (23G)	0	0.0	0	0.0
All Other Larceny (23H)	0	0.0	0	0.0
MOTOR VEHICLE THEFT (240)	0		0	0.0
COUNTERFEITING/ FORGERY (250)	0		0	0.0
FRAUD OFFENSES (Total)	0	0.0	0	0.0
False Pretenses/Swindle/Confidence Game (26A)	0	0.0	0	0.0
Credit Card/Automatic Teller Fraud (26B)	0	0.0	0	0.0
Impersonation (26C)	0		0	0.0
Welfare Fraud (26D)	0	0.0	0	0.0
Wire Fraud (26E)	0	0.0	0	0.0
EMBEZZLEMENT (270)	0	0.0	0	0.0
STOLEN PROPERTY OFFENSES (280)	0	0.0	0	0.0
DESTRUCTION/ DAMAGE/ VANDALISM (290)	0	0.0	0	0.0
DRUG/NARCOTIC VIOLATIONS (Total)	0	0.0	0	0.0
Drugs/Narcotics Violations (35A)	0	0.0	0	0.0
Drug Equipment Violations (35B)	0	0.0	0	0.0

GROUP A OFFENSES	Offenses	Rate per	Clearances	% of Offenses
		1000.0		Cleared
SEX OFFENSES (NONFORCIBLE) (Total)	0	0.0	0	0.0
Incest (36A)	0	0.0	0	0.0
Statutory Rape (36B)	0	0.0	0	0.0
PORNOGRAPHY/ OBSCENE MATERIAL (370)	0	0.0	0	0.0
GAMBLING OFFENSES (Total)	0	0.0	0	0.0
Betting/Wagering (39A)	0	0.0	0	0.0
Operating/Promoting/Assisting Gambling (39B)	0	0.0	0	0.0
Gambling Equipment Violations (39C)	0	0.0	0	0.0
Sports Tampering (39D)	0	0.0	0	0.0
PROSTITUTION OFFENSES (Total)	0	0.0	0	0.0
Prostitution (40A)	0	0.0	0	0.0
Assisting or Promoting Prostitution (40B)	0	0.0	0	0.0
BRIBERY (510)	0	0.0	0	0.0
WEAPON LAW VIOLATIONS (520)	0	0.0	0	0.0

GROUP B OFFENSES	Offenses	Rate per	Clearances	% of offenses
		1000.0		cleared
Bad Checks (90A)	0	0.0	0	0.0
Curfew/Loitering/Vagrancy Violations (90B)	0	0.0	0	0.0
Disorderly Conduct (90C)	0	0.0	0	0.0
Driving Under The Influence (90D)	0	0.0	0	0.0
Drunkenness (90E)	0	0.0	0	0.0
Family Offenses (Nonviolent) (90F)	0	0.0	0	0.0
Liquor Law Violations (90G)	0	0.0	0	0.0
Peeping Tom (90H)	0	0.0	0	0.0
Runaway (90I)	0	0.0	0	0.0
Trespass Of Real Property (90J)	0	0.0	0	0.0
All Other Offenses (90Z)	0	0.0	0	0.0

2007 Fall Term Campus Population	
Undergraduate Enrollment	912
Graduate Enrollment	0
Staff Personnel	103
Faculty Personnel	63
Security Personnel	4
Total Campus Population	1,082

## Maryville College

GROUP A OFFENSES	Offenses	Rate per	Clearances	% of Offenses
		1,000		Cleared
HOMICIDE OFFENSES (Total)	0			
Murder and Nonnegligent Manslaughter (09A)	0			
Negligent Manslaughter (09B)	0		0	0.0
KIDNAPPING/ ABDUCTION (100)	0	0.0	0	0.0
SEX OFFENSES (FORCIBLE) (Total)	0		0	0.0
Forcible Rape (11A)	0	0.0	0	0.0
Forcible Sodomy (11B)	0		0	
Sexual Assault With An Object (11C)	0		0	0.0
Forcible Fondling (11D)	0	0.0	0	0.0
ROBBERY(120)	0		0	0.0
ASSAULT OFFENSES (Total)	2	1.4	2	100.0
Aggravated Assault (13A)	1	0.7	1	100.0
Simple Assault (13B)	1	0.7	1	100.0
Intimidation (13C)	0	0.0	0	0.0
Stalking (13D)	0	0.0	0	0.0
ARSON (200)	0	0.0	0	0.0
EXTORTION/ BLACKMAIL (210)	0	0.0	0	0.0
BURGLARY/ BREAKING & ENTERING (220)	10	6.8	1	10.0
LARCENY/THEFT OFFENSES (Total)	13	8.9	0	0.0
Pocket-picking (23A)	0	0.0	0	0.0
Purse-snatching (23B)	0	0.0	0	0.0
Shoplifting (23C)	0	0.0	0	0.0
Theft From Building (23D)	7	4.8	0	0.0
From Coin Operated Machine or Device (23E)	0	0.0	0	0.0
Theft From Motor Vehicle (23F)	3	2.0	0	0.0
Theft of Motor Vehicle Parts/Accessories (23G)	1	0.7	0	0.0
All Other Larceny (23H)	2	1.4	0	0.0
MOTOR VEHICLE THEFT (240)	1	0.7	0	0.0
COUNTERFEITING/ FORGERY (250)	0	0.0	0	0.0
FRAUD OFFENSES (Total)	0	0.0	0	0.0
False Pretenses/Swindle/Confidence Game (26A)	0	0.0	0	0.0
Credit Card/Automatic Teller Fraud (26B)	0	0.0	0	0.0
Impersonation (26C)	0	0.0	0	0.0
Welfare Fraud (26D)	0	0.0	0	0.0
Wire Fraud (26E)	0	0.0	0	0.0
EMBEZZLEMENT (270)	0	0.0	0	0.0
STOLEN PROPERTY OFFENSES (280)	0	0.0	0	0.0
DESTRUCTION/ DAMAGE/ VANDALISM (290)	11		0	
DRUG/NARCOTIC VIOLATIONS (Total)	3	-	2	
Drugs/Narcotics Violations (35A)	2	1.4	1	50.0
Drug Equipment Violations (35B)	1		1	100.0

GROUP A OFFENSES	Offenses	Rate per	Clearances	% of Offenses
		1000.0		Cleared
SEX OFFENSES (NONFORCIBLE) (Total)	0	0.0	2	0.0
Incest (36A)	0	0.0	0	0.0
Statutory Rape (36B)	0	0.0	2	0.0
PORNOGRAPHY/ OBSCENE MATERIAL (370)	0	0.0	0	0.0
GAMBLING OFFENSES (Total)	0	0.0	0	0.0
Betting/Wagering (39A)	0	0.0	0	0.0
Operating/Promoting/Assisting Gambling (39B)	0	0.0	0	0.0
Gambling Equipment Violations (39C)	0	0.0	0	0.0
Sports Tampering (39D)	0	0.0	0	0.0
PROSTITUTION OFFENSES (Total)	0	0.0	0	0.0
Prostitution (40A)	0	0.0	0	0.0
Assisting or Promoting Prostitution (40B)	0	0.0	0	0.0
BRIBERY (510)	0	0.0	0	0.0
WEAPON LAW VIOLATIONS (520)	0	0.0	0	0.0

GROUP B OFFENSES	Offenses	Rate per	Clearances	% of offenses
		1000.0		cleared
Bad Checks (90A)	0	0.0	0	0.0
Curfew/Loitering/Vagrancy Violations (90B)	0	0.0	0	0.0
Disorderly Conduct (90C)	1	0.7	1	100.0
Driving Under The Influence (90D)	2	1.4	2	100.0
Drunkenness (90E)	5	3.4	5	100.0
Family Offenses (Nonviolent) (90F)	0	0.0	0	0.0
Liquor Law Violations (90G)	7	4.8	7	100.0
Peeping Tom (90H)	0	0.0	0	0.0
Runaway (90I)	0	0.0	0	0.0
Trespass Of Real Property (90J)	0	0.0	0	0.0
All Other Offenses (90Z)	0	0.0	0	0.0

2007 Fall Term Campus Population	
Undergraduate Enrollment	1,171
Graduate Enrollment	0
Staff Personnel	225
Faculty Personnel	67
Security Personnel	6
Total Campus Population	1,469

## Meharry Medical College

GROUP A OFFENSES	Offenses	Rate per	Clearances	% of Offenses
	011011303	1.000	Cicarances	Cleared
HOMICIDE OFFENSES (Total)	0	0.0	0	
Murder and Nonnegligent Manslaughter (09A)	0	0.0	-	0.0
Negligent Manslaughter (09B)	0	0.0	0	0.0
KIDNAPPING/ ABDUCTION (100)	0	0.0	0	0.0
SEX OFFENSES (FORCIBLE) (Total)	0	0.0	0	0.0
Forcible Rape (11A)	0	0.0	0	0.0
Forcible Sodomy (11B)	0	0.0	0	0.0
Sexual Assault With An Object (11C)	0	0.0	0	0.0
Forcible Fondling (11D)	0	0.0	0	0.0
ROBBERY(120)	2	1.2	0	0.0
ASSAULT OFFENSES (Total)	1	0.6	0	0.0
Aggravated Assault (13A)	1	0.6	0	0.0
Simple Assault (13B)	0	0.0	0	0.0
Intimidation (13C)	0	0.0	0	0.0
Stalking (13D)	0	0.0	0	0.0
ARSON (200)	0	0.0	0	0.0
EXTORTION/ BLACKMAIL (210)	0	0.0	0	0.0
BURGLARY/ BREAKING & ENTERING (220)	4	2.4	0	0.0
LARCENY/THEFT OFFENSES (Total)	21	12.5	0	0.0
Pocket-picking (23A)	0	0.0	0	0.0
Purse-snatching (23B)	0	0.0	0	0.0
Shoplifting (23C)	0	0.0	0	0.0
Theft From Building (23D)	13	7.7	0	0.0
From Coin Operated Machine or Device (23E)	0	0.0	0	0.0
Theft From Motor Vehicle (23F)	5	3.0	0	0.0
Theft of Motor Vehicle Parts/Accessories (23G)	3	1.8	0	0.0
All Other Larceny (23H)	0	0.0	0	0.0
MOTOR VEHICLE THEFT (240)	2	1.2	0	0.0
COUNTERFEITING/ FORGERY (250)	0	0.0	0	0.0
FRAUD OFFENSES (Total)	0	0.0	0	0.0
False Pretenses/Swindle/Confidence Game (26A)	0	0.0	0	0.0
Credit Card/Automatic Teller Fraud (26B)	0	0.0	0	0.0
Impersonation (26C)	0	0.0	0	0.0
Welfare Fraud (26D)	0	0.0	0	0.0
Wire Fraud (26E)	0	0.0	0	0.0
EMBEZZLEMENT (270)	0	0.0	0	0.0
STOLEN PROPERTY OFFENSES (280)	0	0.0	0	0.0
DESTRUCTION/ DAMAGE/ VANDALISM (290)	9	5.3	0	0.0
DRUG/NARCOTIC VIOLATIONS (Total)	0	0.0	0	0.0
Drugs/Narcotics Violations (35A)	0	0.0	0	0.0
Drug Equipment Violations (35B)	0	0.0	0	0.0

GROUP A OFFENSES	Offenses	Rate per	Clearances	% of Offenses
		1000.0		Cleared
SEX OFFENSES (NONFORCIBLE) (Total)	0	0.0	0	0.0
Incest (36A)	0	0.0	0	0.0
Statutory Rape (36B)	0	0.0	0	0.0
PORNOGRAPHY/ OBSCENE MATERIAL (370)	0	0.0	0	0.0
GAMBLING OFFENSES (Total)	0	0.0	0	0.0
Betting/Wagering (39A)	0	0.0	0	0.0
Operating/Promoting/Assisting Gambling (39B)	0	0.0	0	0.0
Gambling Equipment Violations (39C)	0	0.0	0	0.0
Sports Tampering (39D)	0	0.0	0	0.0
PROSTITUTION OFFENSES (Total)	0	0.0	0	0.0
Prostitution (40A)	0	0.0	0	0.0
Assisting or Promoting Prostitution (40B)	0	0.0	0	0.0
BRIBERY (510)	0	0.0	0	0.0
WEAPON LAW VIOLATIONS (520)	0	0.0	0	0.0

GROUP B OFFENSES	Offenses	Rate per	Clearances	% of offenses
		1000.0		cleared
Bad Checks (90A)	0	0.0	0	0.0
Curfew/Loitering/Vagrancy Violations (90B)	0	0.0	0	0.0
Disorderly Conduct (90C)	0	0.0	0	0.0
Driving Under The Influence (90D)	0	0.0	0	0.0
Drunkenness (90E)	0	0.0	0	0.0
Family Offenses (Nonviolent) (90F)	0	0.0	0	0.0
Liquor Law Violations (90G)	0	0.0	0	0.0
Peeping Tom (90H)	0	0.0	0	0.0
Runaway (90I)	0	0.0	0	0.0
Trespass Of Real Property (90J)	0	0.0	0	0.0
All Other Offenses (90Z)	0	0.0	0	0.0

2007 Fall Term Campus Population	
Undergraduate Enrollment	0
Graduate Enrollment	745
Staff Personnel	706
Faculty Personnel	207
Security Personnel	26
Total Campus Population	1,684

## Memphis College of Art

GROUP A OFFENSES	Offenses	Rate per	Clearances	% of Offenses
	0.1011000	1.000	oroaranooo	Cleared
HOMICIDE OFFENSES (Total)	0	0.0	0	0.0
Murder and Nonnegligent Manslaughter (09A)	0	0.0	0	0.0
Negligent Manslaughter (09B)	0	0.0	0	0.0
KIDNAPPING/ ABDUCTION (100)	0	0.0	0	0.0
SEX OFFENSES (FORCIBLE) (Total)	0	0.0	0	0.0
Forcible Rape (11A)	0	0.0	0	0.0
Forcible Sodomy (11B)	0	0.0	0	0.0
Sexual Assault With An Object (11C)	0	0.0	0	0.0
Forcible Fondling (11D)	0	0.0	0	0.0
ROBBERY(120)	0	0.0	0	0.0
ASSAULT OFFENSES (Total)	0	0.0	0	0.0
Aggravated Assault (13A)	0	0.0	0	0.0
Simple Assault (13B)	0	0.0	0	0.0
Intimidation (13C)	0	0.0	0	0.0
Stalking (13D)	0	0.0	0	0.0
ARSON (200)	0	0.0	0	0.0
EXTORTION/ BLACKMAIL (210)	0	0.0	0	0.0
BURGLARY/ BREAKING & ENTERING (220)	1	2.3	1	100.0
LARCENY/THEFT OFFENSES (Total)	2	4.6	0	0.0
Pocket-picking (23A)	0	0.0	0	0.0
Purse-snatching (23B)	0	0.0	0	0.0
Shoplifting (23C)	0	0.0	0	0.0
Theft From Building (23D)	0	0.0	0	0.0
From Coin Operated Machine or Device (23E)	0	0.0	0	0.0
Theft From Motor Vehicle (23F)	1	2.3	0	0.0
Theft of Motor Vehicle Parts/Accessories (23G)	1	2.3	0	0.0
All Other Larceny (23H)	0	0.0	0	0.0
MOTOR VEHICLE THEFT (240)	1	2.3	1	100.0
COUNTERFEITING/ FORGERY (250)	0	0.0	0	0.0
FRAUD OFFENSES (Total)	0	0.0	0	0.0
False Pretenses/Swindle/Confidence Game (26A)	0		0	0.0
Credit Card/Automatic Teller Fraud (26B)	0	0.0	0	0.0
Impersonation (26C)	0		0	0.0
Welfare Fraud (26D)	0	0.0	0	0.0
Wire Fraud (26E)	0	0.0	0	0.0
EMBEZZLEMENT (270)	0	0.0	0	0.0
STOLEN PROPERTY OFFENSES (280)	0	0.0	0	0.0
DESTRUCTION/ DAMAGE/ VANDALISM (290)	0	0.0	0	0.0
DRUG/NARCOTIC VIOLATIONS (Total)	1	2.3	0	0.0
Drugs/Narcotics Violations (35A)	1	2.3	0	0.0
Drug Equipment Violations (35B)	0	0.0	0	0.0

GROUP A OFFENSES	Offenses	Rate per	Clearances	% of Offenses
		1000.0		Cleared
SEX OFFENSES (NONFORCIBLE) (Total)	0	0.0	0	0.0
Incest (36A)	0	0.0	0	0.0
Statutory Rape (36B)	0	0.0	0	0.0
PORNOGRAPHY/ OBSCENE MATERIAL (370)	0	0.0	0	0.0
GAMBLING OFFENSES (Total)	0	0.0	0	0.0
Betting/Wagering (39A)	0	0.0	0	0.0
Operating/Promoting/Assisting Gambling (39B)	0	0.0	0	0.0
Gambling Equipment Violations (39C)	0	0.0	0	0.0
Sports Tampering (39D)	0	0.0	0	0.0
PROSTITUTION OFFENSES (Total)	0	0.0	0	0.0
Prostitution (40A)	0	0.0	0	0.0
Assisting or Promoting Prostitution (40B)	0	0.0	0	0.0
BRIBERY (510)	0	0.0	0	0.0
WEAPON LAW VIOLATIONS (520)	0	0.0	0	0.0

GROUP B OFFENSES	Offenses	Rate per	Clearances	% of offenses
		1000.0		cleared
Bad Checks (90A)	0	0.0	0	0.0
Curfew/Loitering/Vagrancy Violations (90B)	0	0.0	0	0.0
Disorderly Conduct (90C)	0	0.0	0	0.0
Driving Under The Influence (90D)	0	0.0	0	0.0
Drunkenness (90E)	0	0.0	0	0.0
Family Offenses (Nonviolent) (90F)	0	0.0	0	0.0
Liquor Law Violations (90G)	1	2.3	1	100.0
Peeping Tom (90H)	0	0.0	0	0.0
Runaway (90I)	0	0.0	0	0.0
Trespass Of Real Property (90J)	0	0.0	0	0.0
All Other Offenses (90Z)	0	0.0	0	0.0

2007 Fall Term Campus Population	
Undergraduate Enrollment	286
Graduate Enrollment	53
Staff Personnel	42
Faculty Personnel	48
Security Personnel	9
Total Campus Population	438

## Mid-America Baptist Theological Seminary

GROUP A OFFENSES	Offenses	Poto por	Clearances	% of Offenses
GROUP A OFFENSES	Ollenses	Rate per 1.000	Clearances	% of Offenses Cleared
HOMICIDE OFFENSES (Total)	0	0.0	0	Cleared 0.0
Murder and Nonnegligent Manslaughter (09A)	0	0.0	0	0.0
Negligent Manslaughter (09A)	0	0.0	0	0.0
KIDNAPPING/ ABDUCTION (100)	0	0.0	0	0.0
SEX OFFENSES (FORCIBLE) (Total)	0	0.0	0	0.0
Forcible Rape (11A)	0	0.0	0	0.0
Forcible Sodomy (11B)	0	0.0	0	0.0
Sexual Assault With An Object (11C)	0	0.0	0	0.0
Forcible Fondling (11D)	0	0.0	0	0.0
ROBBERY(120)	0	0.0	0	0.0
ASSAULT OFFENSES (Total)	0	0.0	0	0.0
Aggravated Assault (13A)	0	0.0	0	0.0
Simple Assault (13B)	0	0.0	0	0.0
Intimidation (13C)	0	0.0	0	0.0
Stalking (13D)	0	0.0	0	0.0
ARSON (200)	0	0.0	0	0.0
EXTORTION/ BLACKMAIL (210)	0	0.0	0	0.0
BURGLARY/ BREAKING & ENTERING (220)	0	0.0	0	0.0
LARCENY/THEFT OFFENSES (Total)	1	2.6	0	0.0
Pocket-picking (23A)	0	0.0	0	0.0
Purse-snatching (23B)	0	0.0	0	0.0
Shoplifting (23C)	0	0.0	0	0.0
Theft From Building (23D)	0	0.0	0	0.0
From Coin Operated Machine or Device (23E)	0	0.0	0	0.0
Theft From Motor Vehicle (23F)	1	2.6	0	0.0
Theft of Motor Vehicle Parts/Accessories (23G)	0	0.0	0	0.0
All Other Larceny (23H)	0	0.0	0	0.0
MOTOR VEHICLE THEFT (240)	0	0.0	0	0.0
COUNTERFEITING/ FORGERY (250)	0	0.0	0	0.0
FRAUD OFFENSES (Total)	0	0.0	0	0.0
False Pretenses/Swindle/Confidence Game (26A)	0	0.0	0	0.0
Credit Card/Automatic Teller Fraud (26B)	0	0.0	0	0.0
Impersonation (26C)	0	0.0	0	0.0
Welfare Fraud (26D)	0	0.0	0	0.0
Wire Fraud (26E)	0	0.0	0	0.0
EMBEZZLEMENT (270)	0	0.0	0	0.0
STOLEN PROPERTY OFFENSES (280)	0	0.0	0	0.0
DESTRUCTION/ DAMAGE/ VANDALISM (290)	0	0.0	0	0.0
DRUG/NARCOTIC VIOLATIONS (Total)	0	0.0	0	0.0
Drugs/Narcotics Violations (35A)	0	0.0	0	0.0
Drug Equipment Violations (35B)	0	0.0	0	0.0

GROUP A OFFENSES	Offenses	Rate per	Clearances	% of Offenses
		1000.0		Cleared
SEX OFFENSES (NONFORCIBLE) (Total)	0	0.0	0	0.0
Incest (36A)	0	0.0	0	0.0
Statutory Rape (36B)	0	0.0	0	0.0
PORNOGRAPHY/ OBSCENE MATERIAL (370)	0	0.0	0	0.0
GAMBLING OFFENSES (Total)	0	0.0	0	0.0
Betting/Wagering (39A)	0	0.0	0	0.0
Operating/Promoting/Assisting Gambling (39B)	0	0.0	0	0.0
Gambling Equipment Violations (39C)	0	0.0	0	0.0
Sports Tampering (39D)	0	0.0	0	0.0
PROSTITUTION OFFENSES (Total)	0	0.0	0	0.0
Prostitution (40A)	0	0.0	0	0.0
Assisting or Promoting Prostitution (40B)	0	0.0	0	0.0
BRIBERY (510)	0	0.0	0	0.0
WEAPON LAW VIOLATIONS (520)	0	0.0	0	0.0

GROUP B OFFENSES	Offenses	Rate per	Clearances	% of offenses
		1000.0		cleared
Bad Checks (90A)	0	0.0	0	0.0
Curfew/Loitering/Vagrancy Violations (90B)	0	0.0	0	0.0
Disorderly Conduct (90C)	0	0.0	0	0.0
Driving Under The Influence (90D)	0	0.0	0	0.0
Drunkenness (90E)	0	0.0	0	0.0
Family Offenses (Nonviolent) (90F)	0	0.0	0	0.0
Liquor Law Violations (90G)	0	0.0	0	0.0
Peeping Tom (90H)	0	0.0	0	0.0
Runaway (90I)	0	0.0	0	0.0
Trespass Of Real Property (90J)	2	5.1	2	100.0
All Other Offenses (90Z)	0	0.0	0	0.0

2007 Fall Term Campus Population	
Undergraduate Enrollment	0
Graduate Enrollment	339
Staff Personnel	30
Faculty Personnel	17
Security Personnel	3
Total Campus Population	389

# Middle Tennessee State University

GROUP A OFFENSES	Offenses	Rate per	Clearances	% of Offenses
GROUPA OFFENSES	CHEHSES	1.000	Ciedialices	Cleared
HOMICIDE OFFENSES (Total)	0	1	0	0.0
Murder and Nonnegligent Manslaughter (09A)	0	0.0	-	0.0
Negligent Manslaughter (09B)	0	0.0	0	0.0
KIDNAPPING/ ABDUCTION (100)	0	0.0	0	0.0
SEX OFFENSES (FORCIBLE) (Total)	4	0.2	3	75.0
Forcible Rape (11A)	3	0.1	2	66.7
Forcible Sodomy (11B)	0	0.0	0	0.0
Sexual Assault With An Object (11C)	0	0.0	0	0.0
Forcible Fondling (11D)	1	0.0	1	100.0
ROBBERY(120)	3	0.1	0	0.0
ASSAULT OFFENSES (Total)	52	2.2	25	48.1
Aggravated Assault (13A)	10	0.4	3	30.0
Simple Assault (13B)	29	1.2	19	65.5
Intimidation (13C)	13	0.6	3	23.1
Stalking (13D)	0	0.0	0	0.0
ARSON (200)	2	0.1	1	50.0
EXTORTION/ BLACKMAIL (210)	0	0.0	0	0.0
BURGLARY/ BREAKING & ENTERING (220)	73	3.1	4	5.5
LARCENY/THEFT OFFENSES (Total)	186	7.8	23	12.4
Pocket-picking (23A)	1	0.0	0	0.0
Purse-snatching (23B)	0	0.0	0	0.0
Shoplifting (23C)	6	0.3	4	66.7
Theft From Building (23D)	92	3.9	13	14.1
From Coin Operated Machine or Device (23E)	5	0.2	0	0.0
Theft From Motor Vehicle (23F)	23	1.0	1	4.4
Theft of Motor Vehicle Parts/Accessories (23G)	6	0.3	0	0.0
All Other Larceny (23H)	53		5	9.4
MOTOR VEHICLE THEFT (240)	5		2	40.0
COUNTERFEITING/ FORGERY (250)	1	0.0	0	0.0
FRAUD OFFENSES (Total)	3	-	2	66.7
False Pretenses/Swindle/Confidence Game (26A)	1	0.0	0	0.0
Credit Card/Automatic Teller Fraud (26B)	2	0.1	2	100.0
Impersonation (26C)	0	0.0	0	0.0
Welfare Fraud (26D)	0	0.0	0	0.0
Wire Fraud (26E)	0	0.0	0	0.0
EMBEZZLEMENT (270)	1	0.0	0	0.0
STOLEN PROPERTY OFFENSES (280)	3	0.1	3	100.0
DESTRUCTION/ DAMAGE/ VANDALISM (290)	80	3.4	8	10.0
DRUG/NARCOTIC VIOLATIONS (Total)	84	3.5	84	100.0
Drugs/Narcotics Violations (35A)	52	2.2	52	100.0
Drug Equipment Violations (35B)	32	1.4	32	100.0

GROUP A OFFENSES	Offenses	Rate per	Clearances	% of Offenses
		1000.0		Cleared
SEX OFFENSES (NONFORCIBLE) (Total)	0	0.0	0	0.0
Incest (36A)	0	0.0	0	0.0
Statutory Rape (36B)	0	0.0	0	0.0
PORNOGRAPHY/ OBSCENE MATERIAL (370)	0	0.0	0	0.0
GAMBLING OFFENSES (Total)	0	0.0	0	0.0
Betting/Wagering (39A)	0	0.0	0	0.0
Operating/Promoting/Assisting Gambling (39B)	0	0.0	0	0.0
Gambling Equipment Violations (39C)	0	0.0	0	0.0
Sports Tampering (39D)	0	0.0	0	0.0
PROSTITUTION OFFENSES (Total)	0	0.0	0	0.0
Prostitution (40A)	0	0.0	0	0.0
Assisting or Promoting Prostitution (40B)	0	0.0	0	0.0
BRIBERY (510)	0	0.0	0	0.0
WEAPON LAW VIOLATIONS (520)	8	0.3	8	100.0

GROUP B OFFENSES	Offenses	Rate per	Clearances	% of offenses
		1000.0		cleared
Bad Checks (90A)	0	0.0	0	0.0
Curfew/Loitering/Vagrancy Violations (90B)	0	0.0	0	0.0
Disorderly Conduct (90C)	5	0.2	5	100.0
Driving Under The Influence (90D)	31	1.3	31	100.0
Drunkenness (90E)	15	0.6	15	100.0
Family Offenses (Nonviolent) (90F)	0	0.0	0	0.0
Liquor Law Violations (90G)	151	6.4	151	100.0
Peeping Tom (90H)	0	0.0	0	0.0
Runaway (90I)	0	0.0	0	0.0
Trespass Of Real Property (90J)	5	0.2	5	100.0
All Other Offenses (90Z)	13	0.6	13	100.0

2007 Fall Term Campus Population	
Undergraduate Enrollment	19,842
Graduate Enrollment	1,654
Staff Personnel	1,255
Faculty Personnel	949
Security Personnel	27
Total Campus Population	23,727

## Milligan College

GROUP A OFFENSES	Offenses	Rate per	Clearances	% of Offenses
		1,000		Cleared
HOMICIDE OFFENSES (Total)	0	0.0	0	0.0
Murder and Nonnegligent Manslaughter (09A)	0		-	
Negligent Manslaughter (09B)	0	0.0	0	0.0
KIDNAPPING/ ABDUCTION (100)	0		0	0.0
SEX OFFENSES (FORCIBLE) (Total)	0		0	0.0
Forcible Rape (11A)	0		0	0.0
Forcible Sodomy (11B)	0	0.0	0	0.0
Sexual Assault With An Object (11C)	0		0	
Forcible Fondling (11D)	0	0.0	0	0.0
ROBBERY(120)	0	0.0	0	0.0
ASSAULT OFFENSES (Total)	1	0.9	0	0.0
Aggravated Assault (13A)	0	0.0	0	0.0
Simple Assault (13B)	0		0	0.0
Intimidation (13C)	0	0.0	0	0.0
Stalking (13D)	1	0.9	0	0.0
ARSON (200)	0	0.0	0	0.0
EXTORTION/ BLACKMAIL (210)	0	0.0	0	0.0
BURGLARY/ BREAKING & ENTERING (220)	0	0.0	0	0.0
LARCENY/THEFT OFFENSES (Total)	6	5.2	0	0.0
Pocket-picking (23A)	0	0.0	0	0.0
Purse-snatching (23B)	0	0.0	0	0.0
Shoplifting (23C)	0	0.0	0	0.0
Theft From Building (23D)	5	4.3	0	0.0
From Coin Operated Machine or Device (23E)	0	0.0	0	0.0
Theft From Motor Vehicle (23F)	0	0.0	0	0.0
Theft of Motor Vehicle Parts/Accessories (23G)	1	0.9	0	0.0
All Other Larceny (23H)	0	0.0	0	0.0
MOTOR VEHICLE THEFT (240)	0	0.0	0	0.0
COUNTERFEITING/ FORGERY (250)	0	0.0	0	0.0
FRAUD OFFENSES (Total)	0	0.0	0	0.0
False Pretenses/Swindle/Confidence Game (26A)	0	0.0	0	0.0
Credit Card/Automatic Teller Fraud (26B)	0	0.0	0	0.0
Impersonation (26C)	0	0.0	0	0.0
Welfare Fraud (26D)	0	0.0	0	0.0
Wire Fraud (26E)	0	0.0	0	0.0
EMBEZZLEMENT (270)	0	0.0	0	0.0
STOLEN PROPERTY OFFENSES (280)	0	0.0	0	0.0
DESTRUCTION/ DAMAGE/ VANDALISM (290)	1	0.9	0	0.0
DRUG/NARCOTIC VIOLATIONS (Total)	0	0.0	0	0.0
Drugs/Narcotics Violations (35A)	0	0.0	0	0.0
Drug Equipment Violations (35B)	0	0.0	0	0.0

GROUP A OFFENSES	Offenses	Rate per	Clearances	% of Offenses
		1000.0		Cleared
SEX OFFENSES (NONFORCIBLE) (Total)	0	0.0	0	0.0
Incest (36A)	0	0.0	0	0.0
Statutory Rape (36B)	0	0.0	0	0.0
PORNOGRAPHY/ OBSCENE MATERIAL (370)	0	0.0	0	0.0
GAMBLING OFFENSES (Total)	0	0.0	0	0.0
Betting/Wagering (39A)	0	0.0	0	0.0
Operating/Promoting/Assisting Gambling (39B)	0	0.0	0	0.0
Gambling Equipment Violations (39C)	0	0.0	0	0.0
Sports Tampering (39D)	0	0.0	0	0.0
PROSTITUTION OFFENSES (Total)	0	0.0	0	0.0
Prostitution (40A)	0	0.0	0	0.0
Assisting or Promoting Prostitution (40B)	0	0.0	0	0.0
BRIBERY (510)	0	0.0	0	0.0
WEAPON LAW VIOLATIONS (520)	0	0.0	0	0.0

GROUP B OFFENSES	Offenses	Rate per	Clearances	% of offenses
		1000.0		cleared
Bad Checks (90A)	0	0.0	0	0.0
Curfew/Loitering/Vagrancy Violations (90B)	0	0.0	0	0.0
Disorderly Conduct (90C)	0	0.0	0	0.0
Driving Under The Influence (90D)	0	0.0	0	0.0
Drunkenness (90E)	0	0.0	0	0.0
Family Offenses (Nonviolent) (90F)	0	0.0	0	0.0
Liquor Law Violations (90G)	0	0.0	0	0.0
Peeping Tom (90H)	0	0.0	0	0.0
Runaway (90I)	0	0.0	0	0.0
Trespass Of Real Property (90J)	0	0.0	0	0.0
All Other Offenses (90Z)	0	0.0	0	0.0

2007 Fall Term Campus Population	
Undergraduate Enrollment	757
Graduate Enrollment	192
Staff Personnel	108
Faculty Personnel	98
Security Personnel	2
Total Campus Population	1,157

## Motlow State Community College

GROUP A OFFENSES	Offenses	Rate per	Clearances	% of Offenses
GROOF A OFFENSES	Ollenses	1.000	Clearances	Cleared
HOMICIDE OFFENSES (Total)	0	0.0	0	0.0
Murder and Nonnegligent Manslaughter (09A)	0	0.0	-	0.0
Negligent Manslaughter (09B)	0	0.0	0	0.0
KIDNAPPING/ ABDUCTION (100)	0	0.0	0	0.0
SEX OFFENSES (FORCIBLE) (Total)	0	0.0	0	0.0
Forcible Rape (11A)	0	0.0	0	0.0
Forcible Sodomy (11B)	0	0.0	0	0.0
Sexual Assault With An Object (11C)	0	0.0	0	0.0
Forcible Fondling (11D)	0	0.0	0	0.0
ROBBERY(120)	0	0.0	0	0.0
ASSAULT OFFENSES (Total)	0	0.0	0	0.0
Aggravated Assault (13A)	0	0.0	0	0.0
Simple Assault (13B)	0	0.0	0	0.0
Intimidation (13C)	0	0.0	0	0.0
Stalking (13D)	0	0.0	0	0.0
ARSON (200)	0	0.0	0	0.0
EXTORTION/ BLACKMAIL (210)	0	0.0	0	0.0
BURGLARY/ BREAKING & ENTERING (220)	0	0.0	0	0.0
LARCENY/THEFT OFFENSES (Total)	2	0.5	0	0.0
Pocket-picking (23A)	0	0.0	0	0.0
Purse-snatching (23B)	0	0.0	0	0.0
Shoplifting (23C)	0	0.0	0	0.0
Theft From Building (23D)	1	0.3	0	0.0
From Coin Operated Machine or Device (23E)	0	0.0	0	0.0
Theft From Motor Vehicle (23F)	1	0.3	0	0.0
Theft of Motor Vehicle Parts/Accessories (23G)	0	0.0	0	0.0
All Other Larceny (23H)	0	0.0	0	0.0
MOTOR VEHICLE THEFT (240)	0	0.0	0	0.0
COUNTERFEITING/ FORGERY (250)	0	0.0	0	0.0
FRAUD OFFENSES (Total)	0	0.0	0	0.0
False Pretenses/Swindle/Confidence Game (26A)	0	0.0	0	0.0
Credit Card/Automatic Teller Fraud (26B)	0	0.0	0	0.0
Impersonation (26C)	0	0.0	0	0.0
Welfare Fraud (26D)	0	0.0	0	0.0
Wire Fraud (26E)	0	0.0	0	0.0
EMBEZZLEMENT (270)	0	0.0	0	0.0
STOLEN PROPERTY OFFENSES (280)	0	0.0	0	0.0
DESTRUCTION/ DAMAGE/ VANDALISM (290)	0	0.0	0	0.0
DRUG/NARCOTIC VIOLATIONS (Total)	0	0.0	0	0.0
Drugs/Narcotics Violations (35A)	0	0.0	0	0.0
Drug Equipment Violations (35B)	0	0.0	0	0.0

GROUP A OFFENSES	Offenses	Rate per	Clearances	% of Offenses
		1000.0		Cleared
SEX OFFENSES (NONFORCIBLE) (Total)	0	0.0	0	0.0
Incest (36A)	0	0.0	0	0.0
Statutory Rape (36B)	0	0.0	0	0.0
PORNOGRAPHY/ OBSCENE MATERIAL (370)	0	0.0	0	0.0
GAMBLING OFFENSES (Total)	0	0.0	0	0.0
Betting/Wagering (39A)	0	0.0	0	0.0
Operating/Promoting/Assisting Gambling (39B)	0	0.0	0	0.0
Gambling Equipment Violations (39C)	0	0.0	0	0.0
Sports Tampering (39D)	0	0.0	0	0.0
PROSTITUTION OFFENSES (Total)	0	0.0	0	0.0
Prostitution (40A)	0	0.0	0	0.0
Assisting or Promoting Prostitution (40B)	0	0.0	0	0.0
BRIBERY (510)	0	0.0	0	0.0
WEAPON LAW VIOLATIONS (520)	0	0.0	0	0.0

GROUP B OFFENSES	Offenses	Rate per	Clearances	% of offenses
		1000.0		cleared
Bad Checks (90A)	0	0.0	0	0.0
Curfew/Loitering/Vagrancy Violations (90B)	0	0.0	0	0.0
Disorderly Conduct (90C)	0	0.0	0	0.0
Driving Under The Influence (90D)	0	0.0	0	0.0
Drunkenness (90E)	0	0.0	0	0.0
Family Offenses (Nonviolent) (90F)	0	0.0	0	0.0
Liquor Law Violations (90G)	0	0.0	0	0.0
Peeping Tom (90H)	0	0.0	0	0.0
Runaway (90I)	0	0.0	0	0.0
Trespass Of Real Property (90J)	2	0.5	2	100.0
All Other Offenses (90Z)	0	0.0	0	0.0

2007 Fall Term Campus Population	
Undergraduate Enrollment	3,483
Graduate Enrollment	0
Staff Personnel	131
Faculty Personnel	185
Security Personnel	0
Total Campus Population	3,799

## Nashville State Technical Community College

GROUP A OFFENSES	Offenses	Rate per	Clearances	% of Offenses
		1,000		Cleared
HOMICIDE OFFENSES (Total)	0	0.0	0	0.0
Murder and Nonnegligent Manslaughter (09A)	0	0.0	0	0.0
Negligent Manslaughter (09B)	0	0.0	0	0.0
KIDNAPPING/ ABDUCTION (100)	0	0.0	0	0.0
SEX OFFENSES (FORCIBLE) (Total)	0	0.0	0	0.0
Forcible Rape (11A)	0	0.0	0	0.0
Forcible Sodomy (11B)	0	0.0	0	0.0
Sexual Assault With An Object (11C)	0	0.0	0	0.0
Forcible Fondling (11D)	0	0.0	0	0.0
ROBBERY(120)	0	0.0	0	0.0
ASSAULT OFFENSES (Total)	11	2.5	5	45.5
Aggravated Assault (13A)	0	0.0	0	0.0
Simple Assault (13B)	1	0.2	0	0.0
Intimidation (13C)	6	1.4	3	50.0
Stalking (13D)	4	0.9	2	50.0
ARSON (200)	0	0.0	0	0.0
EXTORTION/ BLACKMAIL (210)	0	0.0	0	0.0
BURGLARY/ BREAKING & ENTERING (220)	0	0.0	0	0.0
LARCENY/THEFT OFFENSES (Total)	14	3.2	0	0.0
Pocket-picking (23A)	0	0.0	0	0.0
Purse-snatching (23B)	0	0.0	0	0.0
Shoplifting (23C)	1	0.2	0	0.0
Theft From Building (23D)	6	1.4	0	0.0
From Coin Operated Machine or Device (23E)	0	0.0	0	0.0
Theft From Motor Vehicle (23F)	5	1.1	0	0.0
Theft of Motor Vehicle Parts/Accessories (23G)	2	0.5	0	0.0
All Other Larceny (23H)	0	0.0	0	0.0
MOTOR VEHICLE THEFT (240)	1	0.2	0	0.0
COUNTERFEITING/ FORGERY (250)	0	0.0	0	0.0
FRAUD OFFENSES (Total)	1	0.2	1	100.0
False Pretenses/Swindle/Confidence Game (26A)	1	0.2	1	100.0
Credit Card/Automatic Teller Fraud (26B)	0	0.0	0	0.0
Impersonation (26C)	0	0.0		0.0
Welfare Fraud (26D)	0	0.0	0	0.0
Wire Fraud (26E)	0	0.0	0	0.0
EMBEZZLEMENT (270)	0	0.0	0	0.0
STOLEN PROPERTY OFFENSES (280)	0	0.0	0	0.0
DESTRUCTION/ DAMAGE/ VANDALISM (290)	2	0.5	0	0.0
DRUG/NARCOTIC VIOLATIONS (Total)	0	0.0	0	0.0
Drugs/Narcotics Violations (35A)	0	0.0	0	0.0
Drug Equipment Violations (35B)	0	0.0	0	0.0

GROUP A OFFENSES	Offenses	Rate per	Clearances	% of Offenses
		1000.0		Cleared
SEX OFFENSES (NONFORCIBLE) (Total)	0	0.0	0	0.0
Incest (36A)	0	0.0	0	0.0
Statutory Rape (36B)	0	0.0	0	0.0
PORNOGRAPHY/ OBSCENE MATERIAL (370)	0	0.0	0	0.0
GAMBLING OFFENSES (Total)	0	0.0	0	0.0
Betting/Wagering (39A)	0	0.0	0	0.0
Operating/Promoting/Assisting Gambling (39B)	0	0.0	0	0.0
Gambling Equipment Violations (39C)	0	0.0	0	0.0
Sports Tampering (39D)	0	0.0	0	0.0
PROSTITUTION OFFENSES (Total)	0	0.0	0	0.0
Prostitution (40A)	0	0.0	0	0.0
Assisting or Promoting Prostitution (40B)	0	0.0	0	0.0
BRIBERY (510)	0	0.0	0	0.0
WEAPON LAW VIOLATIONS (520)	0	0.0	0	0.0

GROUP B OFFENSES	Offenses	Rate per	Clearances	% of offenses
		1000.0		cleared
Bad Checks (90A)	0	0.0	0	0.0
Curfew/Loitering/Vagrancy Violations (90B)	0	0.0	0	0.0
Disorderly Conduct (90C)	0	0.0	0	0.0
Driving Under The Influence (90D)	0	0.0	0	0.0
Drunkenness (90E)	1	0.2	1	100.0
Family Offenses (Nonviolent) (90F)	0	0.0	0	0.0
Liquor Law Violations (90G)	0	0.0	0	0.0
Peeping Tom (90H)	0	0.0	0	0.0
Runaway (90I)	0	0.0	0	0.0
Trespass Of Real Property (90J)	0	0.0	0	0.0
All Other Offenses (90Z)	0	0.0	0	0.0

2007 Fall Term Campus Population	
Undergraduate Enrollment	4,040
Graduate Enrollment	0
Staff Personnel	219
Faculty Personnel	157
Security Personnel	10
Total Campus Population	4,426

## Northeast State Technical Community College

GROUP A OFFENSES	Offenses	Rate per	Clearances	% of Offenses
		1,000		Cleared
HOMICIDE OFFENSES (Total)	0	0.0	0	0.0
Murder and Nonnegligent Manslaughter (09A)	0	0.0	0	0.0
Negligent Manslaughter (09B)	0	0.0	0	0.0
KIDNAPPING/ ABDUCTION (100)	0	0.0	0	0.0
SEX OFFENSES (FORCIBLE) (Total)	0	0.0	0	0.0
Forcible Rape (11A)	0	0.0	0	0.0
Forcible Sodomy (11B)	0	0.0	0	0.0
Sexual Assault With An Object (11C)	0	0.0	0	0.0
Forcible Fondling (11D)	0	0.0	0	0.0
ROBBERY(120)	0	0.0	0	0.0
ASSAULT OFFENSES (Total)	2	0.4	2	100.0
Aggravated Assault (13A)	0	0.0	0	0.0
Simple Assault (13B)	2	0.4	2	100.0
Intimidation (13C)	0	0.0	0	0.0
Stalking (13D)	0	0.0	0	0.0
ARSON (200)	0	0.0	0	0.0
EXTORTION/ BLACKMAIL (210)	0	0.0	0	0.0
BURGLARY/ BREAKING & ENTERING (220)	2	0.4	0	0.0
LARCENY/THEFT OFFENSES (Total)	15	3.1	1	6.7
Pocket-picking (23A)	0	0.0	0	0.0
Purse-snatching (23B)	0	0.0	0	0.0
Shoplifting (23C)	1	0.2	1	100.0
Theft From Building (23D)	10	2.1	0	0.0
From Coin Operated Machine or Device (23E)	0	0.0	0	0.0
Theft From Motor Vehicle (23F)	3	0.6	0	0.0
Theft of Motor Vehicle Parts/Accessories (23G)	0	0.0	0	0.0
All Other Larceny (23H)	1	0.2	0	0.0
MOTOR VEHICLE THEFT (240)	0	0.0	0	0.0
COUNTERFEITING/ FORGERY (250)	0	0.0	0	0.0
FRAUD OFFENSES (Total)	1	0.2	0	0.0
False Pretenses/Swindle/Confidence Game (26A)	0	0.0	0	0.0
Credit Card/Automatic Teller Fraud (26B)	0	0.0	0	0.0
Impersonation (26C)	1	0.2	0	0.0
Welfare Fraud (26D)	0	0.0	0	0.0
Wire Fraud (26E)	0	0.0	0	0.0
EMBEZZLEMENT (270)	0	0.0	0	0.0
STOLEN PROPERTY OFFENSES (280)	0	0.0	0	0.0
DESTRUCTION/ DAMAGE/ VANDALISM (290)	2	0.4	0	0.0
DRUG/NARCOTIC VIOLATIONS (Total)	1	0.2	0	0.0
Drugs/Narcotics Violations (35A)	1	0.2	0	0.0
Drug Equipment Violations (35B)	0	0.0	0	0.0

GROUP A OFFENSES	Offenses	Rate per	Clearances	% of Offenses
		1000.0		Cleared
SEX OFFENSES (NONFORCIBLE) (Total)	0	0.0	0	0.0
Incest (36A)	0	0.0	0	0.0
Statutory Rape (36B)	0	0.0	0	0.0
PORNOGRAPHY/ OBSCENE MATERIAL (370)	0	0.0	0	0.0
GAMBLING OFFENSES (Total)	0	0.0	0	0.0
Betting/Wagering (39A)	0	0.0	0	0.0
Operating/Promoting/Assisting Gambling (39B)	0	0.0	0	0.0
Gambling Equipment Violations (39C)	0	0.0	0	0.0
Sports Tampering (39D)	0	0.0	0	0.0
PROSTITUTION OFFENSES (Total)	0	0.0	0	0.0
Prostitution (40A)	0	0.0	0	0.0
Assisting or Promoting Prostitution (40B)	0	0.0	0	0.0
BRIBERY (510)	0	0.0	0	0.0
WEAPON LAW VIOLATIONS (520)	0	0.0	0	0.0

GROUP B OFFENSES	Offenses	Rate per	Clearances	% of offenses
		1000.0		cleared
Bad Checks (90A)	0	0.0	0	0.0
Curfew/Loitering/Vagrancy Violations (90B)	0	0.0	0	0.0
Disorderly Conduct (90C)	0	0.0	0	0.0
Driving Under The Influence (90D)	0	0.0	0	0.0
Drunkenness (90E)	0	0.0	0	0.0
Family Offenses (Nonviolent) (90F)	0	0.0	0	0.0
Liquor Law Violations (90G)	0	0.0	0	0.0
Peeping Tom (90H)	0	0.0	0	0.0
Runaway (90I)	0	0.0	0	0.0
Trespass Of Real Property (90J)	0	0.0	0	0.0
All Other Offenses (90Z)	0	0.0	0	0.0

2007 Fall Term Campus Population	
Undergraduate Enrollment	4,386
Graduate Enrollment	0
Staff Personnel	204
Faculty Personnel	265
Security Personnel	18
Total Campus Population	4,873

## Pellissippi State Technical Community College

GROUP A OFFENSES	Offenses	Rate per	Clearances	% of Offenses
		1,000		Cleared
HOMICIDE OFFENSES (Total)	0	0.0	0	0.0
Murder and Nonnegligent Manslaughter (09A)	0	0.0	0	0.0
Negligent Manslaughter (09B)	0	0.0	0	0.0
KIDNAPPING/ ABDUCTION (100)	0		0	0.0
SEX OFFENSES (FORCIBLE) (Total)	0	0.0	0	0.0
Forcible Rape (11A)	0	0.0	0	0.0
Forcible Sodomy (11B)	0	0.0	-	
Sexual Assault With An Object (11C)	0	0.0	0	0.0
Forcible Fondling (11D)	0	0.0	0	0.0
ROBBERY(120)	0	0.0	0	0.0
ASSAULT OFFENSES (Total)	10	1.6	0	0.0
Aggravated Assault (13A)	0	0.0	0	0.0
Simple Assault (13B)	1	0.2	0	0.0
Intimidation (13C)	7	1.1	0	0.0
Stalking (13D)	2	0.3	0	0.0
ARSON (200)	0	0.0	0	0.0
EXTORTION/ BLACKMAIL (210)	0	0.0	0	0.0
BURGLARY/ BREAKING & ENTERING (220)	0	0.0	0	0.0
LARCENY/THEFT OFFENSES (Total)	13	2.1	0	0.0
Pocket-picking (23A)	0	0.0	0	0.0
Purse-snatching (23B)	0	0.0	0	0.0
Shoplifting (23C)	0	0.0	0	0.0
Theft From Building (23D)	9	1.4	0	0.0
From Coin Operated Machine or Device (23E)	0	0.0	0	0.0
Theft From Motor Vehicle (23F)	3	0.5	0	0.0
Theft of Motor Vehicle Parts/Accessories (23G)	1	0.2	0	0.0
All Other Larceny (23H)	0	0.0	0	0.0
MOTOR VEHICLE THEFT (240)	0	0.0	0	0.0
COUNTERFEITING/ FORGERY (250)	0	0.0	0	0.0
FRAUD OFFENSES (Total)	0		-	
False Pretenses/Swindle/Confidence Game (26A)	0	0.0	0	0.0
Credit Card/Automatic Teller Fraud (26B)	0	0.0	-	
Impersonation (26C)	0	0.0	0	0.0
Welfare Fraud (26D)	0	0.0	0	0.0
Wire Fraud (26E)	0	0.0	0	0.0
EMBEZZLEMENT (270)	0	0.0	0	0.0
STOLEN PROPERTY OFFENSES (280)	0			0.0
DESTRUCTION/ DAMAGE/ VANDALISM (290)	5	0.8	0	0.0
DRUG/NARCOTIC VIOLATIONS (Total)	0	0.0	0	0.0
Drugs/Narcotics Violations (35A)	0	0.0	0	0.0
Drug Equipment Violations (35B)	0	0.0	0	0.0

GROUP A OFFENSES	Offenses	Rate per	Clearances	% of Offenses
		1000.0		Cleared
SEX OFFENSES (NONFORCIBLE) (Total)	0	0.0	0	0.0
Incest (36A)	0	0.0	0	0.0
Statutory Rape (36B)	0	0.0	0	0.0
PORNOGRAPHY/ OBSCENE MATERIAL (370)	0	0.0	0	0.0
GAMBLING OFFENSES (Total)	0	0.0	0	0.0
Betting/Wagering (39A)	0	0.0	0	0.0
Operating/Promoting/Assisting Gambling (39B)	0	0.0	0	0.0
Gambling Equipment Violations (39C)	0	0.0	0	0.0
Sports Tampering (39D)	0	0.0	0	0.0
PROSTITUTION OFFENSES (Total)	0	0.0	0	0.0
Prostitution (40A)	0	0.0	0	0.0
Assisting or Promoting Prostitution (40B)	0	0.0	0	0.0
BRIBERY (510)	0	0.0	0	0.0
WEAPON LAW VIOLATIONS (520)	0	0.0	0	0.0

GROUP B OFFENSES	Offenses	Rate per	Clearances	% of offenses
		1000.0		cleared
Bad Checks (90A)	0	0.0	0	0.0
Curfew/Loitering/Vagrancy Violations (90B)	0	0.0	0	0.0
Disorderly Conduct (90C)	0	0.0	0	0.0
Driving Under The Influence (90D)	0	0.0	0	0.0
Drunkenness (90E)	0	0.0	0	0.0
Family Offenses (Nonviolent) (90F)	0	0.0	0	0.0
Liquor Law Violations (90G)	0	0.0	0	0.0
Peeping Tom (90H)	0	0.0	0	0.0
Runaway (90I)	0	0.0	0	0.0
Trespass Of Real Property (90J)	0	0.0	0	0.0
All Other Offenses (90Z)	0	0.0	0	0.0

2007 Fall Term Campus Population	
Undergraduate Enrollment	5,446
Graduate Enrollment	0
Staff Personnel	372
Faculty Personnel	473
Security Personnel	22
Total Campus Population	6,313

# Remington College - Memphis Campus

GROUP A OFFENSES	Offenses	Rate per	Clearances	% of Offenses
		1000.0		Cleared
HOMICIDE OFFENSES (Total)	0	0.0	0	0.0
Murder and Nonnegligent Manslaughter (09A)	0	0.0	0	0.0
Negligent Manslaughter (09B)	0	0.0	0	0.0
KIDNAPPING/ ABDUCTION (100)	0	0.0	0	0.0
SEX OFFENSES (FORCIBLE) (Total)	0	0.0	0	0.0
Forcible Rape (11A)	0	0.0	0	0.0
Forcible Sodomy (11B)	0	0.0	0	0.0
Sexual Assault With An Object (11C)	0	0.0	0	0.0
Forcible Fondling (11D)	0	0.0	0	0.0
ROBBERY(120)	0	0.0	0	0.0
ASSAULT OFFENSES (Total)	0	0.0	0	0.0
Aggravated Assault (13A)	0	0.0	0	0.0
Simple Assault (13B)	0	0.0	0	0.0
Intimidation (13C)	0	0.0	0	0.0
Stalking (13D)	0	0.0	0	0.0
ARSON (200)	0	0.0	0	0.0
EXTORTION/ BLACKMAIL (210)	0	0.0	0	0.0
BURGLARY/ BREAKING & ENTERING (220)	0	0.0	0	0.0
LARCENY/THEFT OFFENSES (Total)	0	0.0	0	0.0
Pocket-picking (23A)	0	0.0	0	0.0
Purse-snatching (23B)	0	0.0	0	0.0
Shoplifting (23C)	0	0.0	0	0.0
Theft From Building (23D) From Coin Operated Machine or Device (23E)	0	0.0	0	0.0
Theft From Motor Vehicle (23F)	0	0.0	0	0.0
Theft of Motor Vehicle Parts/Accessories (23G)	0	0.0	0	0.0
All Other Larceny (23H)	0	0.0	0	0.0
MOTOR VEHICLE THEFT (240)	0	0.0	0	0.0
COUNTERFEITING/ FORGERY (250)	0	0.0	0	0.0
FRAUD OFFENSES (Total)	0	0.0	0	0.0
False Pretenses/Swindle/Confidence Game (26A)	0	0.0	0	0.0
Credit Card/Automatic Teller Fraud (26B)	0	0.0	0	0.0
Impersonation (26C)	0	0.0	0	0.0
Welfare Fraud (26D)	0	0.0	0	0.0
Wire Fraud (26E)	0	0.0	0	0.0
EMBEZZLEMENT (270)	0	0.0	0	0.0
STOLEN PROPERTY OFFENSES (280)	0	0.0	0	0.0
DESTRUCTION/ DAMAGE/ VANDALISM (290)	0	0.0	0	0.0
DRUG/NARCOTIC VIOLATIONS (Total)	0	0.0	0	0.0
Drugs/Narcotics Violations (35A)	0	0.0	0	0.0
Drug Equipment Violations (35B)	0	0.0	0	0.0

GROUP A OFFENSES	Offenses	Rate per	Clearances	% of Offenses
		1000.0		Cleared
SEX OFFENSES (NONFORCIBLE) (Total)	0	0.0	0	0.0
Incest (36A)	0	0.0	0	0.0
Statutory Rape (36B)	0	0.0	0	0.0
PORNOGRAPHY/ OBSCENE MATERIAL (370)	0	0.0	0	0.0
GAMBLING OFFENSES (Total)	0	0.0	0	0.0
Betting/Wagering (39A)	0	0.0	0	0.0
Operating/Promoting/Assisting Gambling (39B)	0	0.0	0	0.0
Gambling Equipment Violations (39C)	0	0.0	0	0.0
Sports Tampering (39D)	0	0.0	0	0.0
PROSTITUTION OFFENSES (Total)	0	0.0	0	0.0
Prostitution (40A)	0	0.0	0	0.0
Assisting or Promoting Prostitution (40B)	0	0.0	0	0.0
BRIBERY (510)	0	0.0	0	0.0
WEAPON LAW VIOLATIONS (520)	0	0.0	0	0.0

GROUP B OFFENSES	Offenses	Rate per	Clearances	% of offenses
		1000.0		cleared
Bad Checks (90A)	0	0.0	0	0.0
Curfew/Loitering/Vagrancy Violations (90B)	0	0.0	0	0.0
Disorderly Conduct (90C)	0	0.0	0	0.0
Driving Under The Influence (90D)	0	0.0	0	0.0
Drunkenness (90E)	0	0.0	0	0.0
Family Offenses (Nonviolent) (90F)	0	0.0	0	0.0
Liquor Law Violations (90G)	0	0.0	0	0.0
Peeping Tom (90H)	0	0.0	0	0.0
Runaway (90I)	0	0.0	0	0.0
Trespass Of Real Property (90J)	0	0.0	0	0.0
All Other Offenses (90Z)	0	0.0	0	0.0

2007 Fall Term Campus Population	
Undergraduate Enrollment	704
Graduate Enrollment	0
Staff Personnel	33
Faculty Personnel	49
Security Personnel	8
Total Campus Population	794

## **Rhodes College**

GROUP A OFFENSES	Offenses	Rate per	Clearances	% of Offenses
	011011303	1.000	Cicarances	Cleared
HOMICIDE OFFENSES (Total)	0	1	0	0.0
Murder and Nonnegligent Manslaughter (09A)	0	0.0	0	0.0
Negligent Manslaughter (09B)	0	0.0	0	0.0
KIDNAPPING/ ABDUCTION (100)	0	0.0	0	0.0
SEX OFFENSES (FORCIBLE) (Total)	0		0	0.0
Forcible Rape (11A)	0	0.0	0	0.0
Forcible Sodomy (11B)	0	0.0	0	0.0
Sexual Assault With An Object (11C)	0	0.0	0	0.0
Forcible Fondling (11D)	0	0.0	0	0.0
ROBBERY(120)	0	0.0	0	0.0
ASSAULT OFFENSES (Total)	2	1.0	0	0.0
Aggravated Assault (13A)	0	0.0	0	0.0
Simple Assault (13B)	2	1.0	0	0.0
Intimidation (13C)	0	0.0	0	0.0
Stalking (13D)	0	0.0	0	0.0
ARSON (200)	0	0.0	0	0.0
EXTORTION/ BLACKMAIL (210)	0	0.0	0	0.0
BURGLARY/ BREAKING & ENTERING (220)	4	1.9	1	25.0
LARCENY/THEFT OFFENSES (Total)	32	15.3	6	18.8
Pocket-picking (23A)	0	0.0	0	0.0
Purse-snatching (23B)	0	0.0	0	0.0
Shoplifting (23C)	0	0.0	0	0.0
Theft From Building (23D)	29	13.9	6	20.7
From Coin Operated Machine or Device (23E)	0	0.0	0	0.0
Theft From Motor Vehicle (23F)	0	0.0	0	0.0
Theft of Motor Vehicle Parts/Accessories (23G)	0	0.0	0	0.0
All Other Larceny (23H)	3	1.4	0	0.0
MOTOR VEHICLE THEFT (240)	0		0	0.0
COUNTERFEITING/ FORGERY (250)	0		0	0.0
FRAUD OFFENSES (Total)	0	0.0	0	0.0
False Pretenses/Swindle/Confidence Game (26A)	0	0.0	0	0.0
Credit Card/Automatic Teller Fraud (26B)	0	0.0	0	0.0
Impersonation (26C)	0		0	0.0
Welfare Fraud (26D)	0	0.0	0	0.0
Wire Fraud (26E)	0	0.0	0	0.0
EMBEZZLEMENT (270)	0	0.0	0	0.0
STOLEN PROPERTY OFFENSES (280)	0	0.0	0	0.0
DESTRUCTION/ DAMAGE/ VANDALISM (290)	4	1.9	3	75.0
DRUG/NARCOTIC VIOLATIONS (Total)	9	4.3	9	100.0
Drugs/Narcotics Violations (35A)	7		7	100.0
Drug Equipment Violations (35B)	2	1.0	2	100.0

GROUP A OFFENSES	Offenses	Rate per	Clearances	% of Offenses
		1000.0		Cleared
SEX OFFENSES (NONFORCIBLE) (Total)	0	0.0	0	0.0
Incest (36A)	0	0.0	0	0.0
Statutory Rape (36B)	0	0.0	0	0.0
PORNOGRAPHY/ OBSCENE MATERIAL (370)	0	0.0	0	0.0
GAMBLING OFFENSES (Total)	0	0.0	0	0.0
Betting/Wagering (39A)	0	0.0	0	0.0
Operating/Promoting/Assisting Gambling (39B)	0	0.0	0	0.0
Gambling Equipment Violations (39C)	0	0.0	0	0.0
Sports Tampering (39D)	0	0.0	0	0.0
PROSTITUTION OFFENSES (Total)	0	0.0	0	0.0
Prostitution (40A)	0	0.0	0	0.0
Assisting or Promoting Prostitution (40B)	0	0.0	0	0.0
BRIBERY (510)	0	0.0	0	0.0
WEAPON LAW VIOLATIONS (520)	0	0.0	0	0.0

GROUP B OFFENSES	Offenses	Rate per	Clearances	% of offenses
		1000.0		cleared
Bad Checks (90A)	0	0.0	0	0.0
Curfew/Loitering/Vagrancy Violations (90B)	0	0.0	0	0.0
Disorderly Conduct (90C)	0	0.0	0	0.0
Driving Under The Influence (90D)	1	0.5	1	100.0
Drunkenness (90E)	0	0.0	0	0.0
Family Offenses (Nonviolent) (90F)	0	0.0	0	0.0
Liquor Law Violations (90G)	86	41.2	86	100.0
Peeping Tom (90H)	0	0.0	0	0.0
Runaway (90I)	0	0.0	0	0.0
Trespass Of Real Property (90J)	6	2.9	6	100.0
All Other Offenses (90Z)	1	0.5	1	100.0

2007 Fall Term Campus Population	
Undergraduate Enrollment	1,633
Graduate Enrollment	13
Staff Personnel	267
Faculty Personnel	150
Security Personnel	27
Total Campus Population	2,090

## Roane State Community College

GROUP A OFFENSES	Offenses	Rate per	Clearances	% of Offenses
	2	1,000	2.54.4.000	Cleared
HOMICIDE OFFENSES (Total)	0	0.0	0	0.0
Murder and Nonnegligent Manslaughter (09A)	0	0.0	-	0.0
Negligent Manslaughter (09B)	0	0.0	0	0.0
KIDNAPPING/ ABDUCTION (100)	1	0.2	0	0.0
SEX OFFENSES (FORCIBLE) (Total)	0	0.0	0	0.0
Forcible Rape (11A)	0	0.0	0	0.0
Forcible Sodomy (11B)	0	0.0	0	0.0
Sexual Assault With An Object (11C)	0	0.0	0	0.0
Forcible Fondling (11D)	0	0.0	0	0.0
ROBBERY(120)	0	0.0	0	0.0
ASSAULT OFFENSES (Total)	2	0.5	0	0.0
Aggravated Assault (13A)	0	0.0	0	0.0
Simple Assault (13B)	1	0.2	0	0.0
Intimidation (13C)	1	0.2	0	0.0
Stalking (13D)	0	0.0	0	0.0
ARSON (200)	0	0.0	0	0.0
EXTORTION/ BLACKMAIL (210)	0	0.0	0	0.0
BURGLARY/ BREAKING & ENTERING (220)	0	0.0	0	0.0
LARCENY/THEFT OFFENSES (Total)	9	2.2	0	0.0
Pocket-picking (23A)	0	0.0	0	0.0
Purse-snatching (23B)	0	0.0	0	0.0
Shoplifting (23C)	0	0.0	0	0.0
Theft From Building (23D)	6	1.4	0	0.0
From Coin Operated Machine or Device (23E)	1	0.2	0	0.0
Theft From Motor Vehicle (23F)	2	0.5	0	0.0
Theft of Motor Vehicle Parts/Accessories (23G)	0	0.0	0	0.0
All Other Larceny (23H)	0	0.0	0	0.0
MOTOR VEHICLE THEFT (240)	1	0.2	1	100.0
COUNTERFEITING/ FORGERY (250)	0	0.0	0	0.0
FRAUD OFFENSES (Total)	1	0.2	0	0.0
False Pretenses/Swindle/Confidence Game (26A)	0	0.0	0	0.0
Credit Card/Automatic Teller Fraud (26B)	0	0.0	0	0.0
Impersonation (26C)	1	0.2	0	0.0
Welfare Fraud (26D)	0	0.0	0	0.0
Wire Fraud (26E)	0	0.0	0	0.0
EMBEZZLEMENT (270)	1	0.2	0	0.0
STOLEN PROPERTY OFFENSES (280)	0	0.0	0	0.0
DESTRUCTION/ DAMAGE/ VANDALISM (290)	3	0.7	0	0.0
DRUG/NARCOTIC VIOLATIONS (Total)	0	0.0	0	0.0
Drugs/Narcotics Violations (35A)	0	0.0	0	0.0
Drug Equipment Violations (35B)	0	0.0	0	0.0

GROUP A OFFENSES	Offenses	Rate per	Clearances	% of Offenses
		1000.0		Cleared
SEX OFFENSES (NONFORCIBLE) (Total)	0	0.0	0	0.0
Incest (36A)	0	0.0	0	0.0
Statutory Rape (36B)	0	0.0	0	0.0
PORNOGRAPHY/ OBSCENE MATERIAL (370)	0	0.0	0	0.0
GAMBLING OFFENSES (Total)	0	0.0	0	0.0
Betting/Wagering (39A)	0	0.0	0	0.0
Operating/Promoting/Assisting Gambling (39B)	0	0.0	0	0.0
Gambling Equipment Violations (39C)	0	0.0	0	0.0
Sports Tampering (39D)	0	0.0	0	0.0
PROSTITUTION OFFENSES (Total)	0	0.0	0	0.0
Prostitution (40A)	0	0.0	0	0.0
Assisting or Promoting Prostitution (40B)	0	0.0	0	0.0
BRIBERY (510)	0	0.0	0	0.0
WEAPON LAW VIOLATIONS (520)	0	0.0	0	0.0

GROUP B OFFENSES	Offenses	Rate per	Clearances	% of offenses
		1000.0		cleared
Bad Checks (90A)	0	0.0	0	0.0
Curfew/Loitering/Vagrancy Violations (90B)	0	0.0	0	0.0
Disorderly Conduct (90C)	1	0.2	1	100.0
Driving Under The Influence (90D)	0	0.0	0	0.0
Drunkenness (90E)	0	0.0	0	0.0
Family Offenses (Nonviolent) (90F)	0	0.0	0	0.0
Liquor Law Violations (90G)	0	0.0	0	0.0
Peeping Tom (90H)	0	0.0	0	0.0
Runaway (90I)	0	0.0	0	0.0
Trespass Of Real Property (90J)	0	0.0	0	0.0
All Other Offenses (90Z)	0	0.0	0	0.0

2007 Fall Term Campus Population	
Undergraduate Enrollment	3,764
Graduate Enrollment	0
Staff Personnel	251
Faculty Personnel	167
Security Personnel	7
Total Campus Population	4,189

## Southern Adventist University

GROUP A OFFENSES	Offenses	Rate per	Clearances	% of Offenses
		1,000		Cleared
HOMICIDE OFFENSES (Total)	0			
Murder and Nonnegligent Manslaughter (09A)	0		-	
Negligent Manslaughter (09B)	0	0.0	0	0.0
KIDNAPPING/ ABDUCTION (100)	0	0.0	0	0.0
SEX OFFENSES (FORCIBLE) (Total)	0	0.0	0	0.0
Forcible Rape (11A)	0	0.0	0	0.0
Forcible Sodomy (11B)	0	0.0	0	0.0
Sexual Assault With An Object (11C)	0	0.0	0	0.0
Forcible Fondling (11D)	0	0.0	0	0.0
ROBBERY(120)	0	0.0	0	
ASSAULT OFFENSES (Total)	8	3.0	2	25.0
Aggravated Assault (13A)	0	0.0	0	0.0
Simple Assault (13B)	3		2	66.7
Intimidation (13C)	5	1.9	0	0.0
Stalking (13D)	0	0.0	0	0.0
ARSON (200)	0	0.0	0	0.0
EXTORTION/ BLACKMAIL (210)	0	0.0	0	0.0
BURGLARY/ BREAKING & ENTERING (220)	0	0.0	0	0.0
LARCENY/THEFT OFFENSES (Total)	19	7.1	1	5.3
Pocket-picking (23A)	0	0.0	0	0.0
Purse-snatching (23B)	0	0.0	0	0.0
Shoplifting (23C)	0	0.0	0	0.0
Theft From Building (23D)	8	3.0	1	12.5
From Coin Operated Machine or Device (23E)	2	0.8	0	0.0
Theft From Motor Vehicle (23F)	3	1.1	0	0.0
Theft of Motor Vehicle Parts/Accessories (23G)	3	1.1	0	0.0
All Other Larceny (23H)	3	1.1	0	0.0
MOTOR VEHICLE THEFT (240)	1	0.4	0	0.0
COUNTERFEITING/ FORGERY (250)	0	0.0	0	0.0
FRAUD OFFENSES (Total)	0	0.0	0	0.0
False Pretenses/Swindle/Confidence Game (26A)	0	0.0	0	0.0
Credit Card/Automatic Teller Fraud (26B)	0	0.0	0	0.0
Impersonation (26C)	0	0.0	0	0.0
Welfare Fraud (26D)	0	0.0	0	0.0
Wire Fraud (26E)	0	0.0	0	0.0
EMBEZZLEMENT (270)	0	0.0	0	0.0
STOLEN PROPERTY OFFENSES (280)	0	0.0	0	0.0
DESTRUCTION/ DAMAGE/ VANDALISM (290)	3		0	
DRUG/NARCOTIC VIOLATIONS (Total)	2	0.8	2	100.0
Drugs/Narcotics Violations (35A)	1	0.4	1	100.0
Drug Equipment Violations (35B)	1	0.4	1	100.0

GROUP A OFFENSES	Offenses	Rate per	Clearances	% of Offenses
		1000.0		Cleared
SEX OFFENSES (NONFORCIBLE) (Total)	0	0.0	0	0.0
Incest (36A)	0	0.0	0	0.0
Statutory Rape (36B)	0	0.0	0	0.0
PORNOGRAPHY/ OBSCENE MATERIAL (370)	0	0.0	0	0.0
GAMBLING OFFENSES (Total)	0	0.0	0	0.0
Betting/Wagering (39A)	0	0.0	0	0.0
Operating/Promoting/Assisting Gambling (39B)	0	0.0	0	0.0
Gambling Equipment Violations (39C)	0	0.0	0	0.0
Sports Tampering (39D)	0	0.0	0	0.0
PROSTITUTION OFFENSES (Total)	0	0.0	0	0.0
Prostitution (40A)	0	0.0	0	0.0
Assisting or Promoting Prostitution (40B)	0	0.0	0	0.0
BRIBERY (510)	0	0.0	0	0.0
WEAPON LAW VIOLATIONS (520)	0	0.0	0	0.0

GROUP B OFFENSES	Offenses	Rate per	Clearances	% of offenses
		1000.0		cleared
Bad Checks (90A)	0	0.0	0	0.0
Curfew/Loitering/Vagrancy Violations (90B)	0	0.0	0	0.0
Disorderly Conduct (90C)	0	0.0	0	0.0
Driving Under The Influence (90D)	0	0.0	0	0.0
Drunkenness (90E)	0	0.0	0	0.0
Family Offenses (Nonviolent) (90F)	0	0.0	0	0.0
Liquor Law Violations (90G)	0	0.0	0	0.0
Peeping Tom (90H)	0	0.0	0	0.0
Runaway (90I)	0	0.0	0	0.0
Trespass Of Real Property (90J)	0	0.0	0	0.0
All Other Offenses (90Z)	0	0.0	0	0.0

2007 Fall Term Campus Population	
Undergraduate Enrollment	2,110
Graduate Enrollment	102
Staff Personnel	307
Faculty Personnel	145
Security Personnel	20
Total Campus Population	2,684

## Southern College of Optometry

GROUP A OFFENSES       Offenses       Rate per 1,000       Clearances       % of Off Cleared         HOMICIDE OFFENSES (Total)       0       0.0       0	0.0 0.0 0.0 0.0 0.0 0.0 0.0 0.0 0.0 0.0
HOMICIDE OFFENSES (Total)       0       0.0       0         Murder and Nonnegligent Manslaughter (09A)       0       0.0       0         Negligent Manslaughter (09B)       0       0.0       0         KIDNAPPING/ ABDUCTION (100)       0       0.0       0         SEX OFFENSES (FORCIBLE) (Total)       0       0.0       0         Forcible Rape (11A)       0       0.0       0         Forcible Sodomy (11B)       0       0.0       0         Sexual Assault With An Object (11C)       0       0.0       0         Forcible Fondling (11D)       0       0.0       0         ROBBERY(120)       0       0.0       0         Aggravated Assault (13A)       0       0.0       0         Simple Assault (13B)       0       0.0       0         Intimidation (13C)       0       0.0       0         Stalking (13D)       0       0.0       0         ARSON (200)       0       0.0       0         BURGLARY/ BREAKING & ENTERING (220)       0       0.0       0	0.0 0.0 0.0 0.0 0.0 0.0 0.0 0.0 0.0 0.0
Murder and Nonnegligent Manslaughter (09A)       0       0.0       0         Negligent Manslaughter (09B)       0       0.0       0         KIDNAPPING/ ABDUCTION (100)       0       0.0       0         SEX OFFENSES (FORCIBLE) (Total)       0       0.0       0         Forcible Rape (11A)       0       0.0       0         Forcible Sodomy (11B)       0       0.0       0         Sexual Assault With An Object (11C)       0       0.0       0         Forcible Fondling (11D)       0       0.0       0         ROBBERY(120)       0       0.0       0         Assault OFFENSES (Total)       0       0.0       0         Aggravated Assault (13A)       0       0.0       0         Simple Assault (13B)       0       0.0       0         Initinidation (13C)       0       0.0       0         Stalking (13D)       0       0.0       0         ARSON (200)       0       0.0       0         BURGLARY/ BREAKING & ENTERING (220)       0       0.0       0	0.0 0.0 0.0 0.0 0.0 0.0 0.0 0.0 0.0 0.0
Negligent Manslaughter (09B)       0       0.0       0         KIDNAPPING/ ABDUCTION (100)       0       0.0       0         SEX OFFENSES (FORCIBLE) (Total)       0       0.0       0         Forcible Rape (11A)       0       0.0       0         Forcible Rape (11A)       0       0.0       0         Forcible Sodomy (11B)       0       0.0       0         Sexual Assault With An Object (11C)       0       0.0       0         Forcible Fondling (11D)       0       0.0       0         ROBBERY(120)       0       0.0       0         Assault OFFENSES (Total)       0       0.0       0         Aggravated Assault (13A)       0       0.0       0         Simple Assault (13B)       0       0.0       0         Initimidation (13C)       0       0.0       0         Stalking (13D)       0       0.0       0         ARSON (200)       0       0.0       0         BURGLARY/ BREAKING & ENTERING (220)       0       0.0       0	0.0 0.0 0.0 0.0 0.0 0.0 0.0 0.0 0.0 0.0
KIDNAPPING/ ABDUCTION (100)       0       0.0       0         SEX OFFENSES (FORCIBLE) (Total)       0       0.0       0         Forcible Rape (11A)       0       0.0       0         Forcible Sodomy (11B)       0       0.0       0         Sexual Assault With An Object (11C)       0       0.0       0         Forcible Fondling (11D)       0       0.0       0         ROBBERY(120)       0       0.0       0         ASSAULT OFFENSES (Total)       0       0.0       0         Aggravated Assault (13A)       0       0.0       0         Simple Assault (13B)       0       0.0       0         Intimidation (13C)       0       0.0       0         Stalking (13D)       0       0.0       0         ARSON (200)       0       0.0       0         BURGLARY/ BREAKING & ENTERING (220)       0       0.0       0	0.0 0.0 0.0 0.0 0.0 0.0 0.0 0.0 0.0 0.0
SEX OFFENSES (FORCIBLE) (Total)       0       0.0       0         Forcible Rape (11A)       0       0.0       0         Forcible Sodomy (11B)       0       0.0       0         Sexual Assault With An Object (11C)       0       0.0       0         Forcible Fondling (11D)       0       0.0       0         ROBBERY(120)       0       0.0       0         ASSAULT OFFENSES (Total)       0       0.0       0         Aggravated Assault (13A)       0       0.0       0         Simple Assault (13B)       0       0.0       0         Intimidation (13C)       0       0.0       0         Stalking (13D)       0       0.0       0         ARSON (200)       0       0.0       0         BURGLARY/ BREAKING & ENTERING (220)       0       0.0       0	0.0 0.0 0.0 0.0 0.0 0.0 0.0 0.0 0.0 0.0
Forcible Rape (11A)       0       0.0       0         Forcible Sodomy (11B)       0       0.0       0         Sexual Assault With An Object (11C)       0       0.0       0         Forcible Fondling (11D)       0       0.0       0         ROBBERY(120)       0       0.0       0         ASSAULT OFFENSES (Total)       0       0.0       0         Assault (13A)       0       0.0       0         Simple Assault (13B)       0       0.0       0         Intimidation (13C)       0       0.0       0         Stalking (13D)       0       0.0       0         ARSON (200)       0       0.0       0         BURGLARY/ BREAKING & ENTERING (220)       0       0.0       0	0.0 0.0 0.0 0.0 0.0 0.0 0.0 0.0 0.0 0.0
Forcible Sodomy (11B)       0       0.0       0         Sexual Assault With An Object (11C)       0       0.0       0         Forcible Fondling (11D)       0       0.0       0         ROBBERY(120)       0       0.0       0         ASSAULT OFFENSES (Total)       0       0.0       0         Aggravated Assault (13A)       0       0.0       0         Simple Assault (13B)       0       0.0       0         Intimidation (13C)       0       0.0       0         Stalking (13D)       0       0.0       0         ARSON (200)       0       0       0       0         BURGLARY/ BREAKING & ENTERING (220)       0       0.0       0	0.0 0.0 0.0 0.0 0.0 0.0 0.0 0.0 0.0
Forcible Fondling (11D)       0       0.0       0         ROBBERY(120)       0       0.0       0         ASSAULT OFFENSES (Total)       0       0.0       0         Aggravated Assault (13A)       0       0.0       0         Simple Assault (13B)       0       0.0       0         Intimidation (13C)       0       0.0       0         Stalking (13D)       0       0.0       0         ARSON (200)       0       0.0       0         EXTORTION/ BLACKMAIL (210)       0       0.0       0         BURGLARY/ BREAKING & ENTERING (220)       0       0.0       0	0.0 0.0 0.0 0.0 0.0 0.0 0.0 0.0
Forcible Fondling (11D)       0       0.0       0         ROBBERY(120)       0       0.0       0         ASSAULT OFFENSES (Total)       0       0.0       0         Aggravated Assault (13A)       0       0.0       0         Simple Assault (13B)       0       0.0       0         Intimidation (13C)       0       0.0       0         Stalking (13D)       0       0.0       0         ARSON (200)       0       0.0       0         EXTORTION/ BLACKMAIL (210)       0       0.0       0         BURGLARY/ BREAKING & ENTERING (220)       0       0.0       0	0.0 0.0 0.0 0.0 0.0 0.0 0.0
ROBBERY(120)       0       0.0       0         ASSAULT OFFENSES (Total)       0       0.0       0         Aggravated Assault (13A)       0       0.0       0         Simple Assault (13B)       0       0.0       0         Intimidation (13C)       0       0.0       0         Stalking (13D)       0       0.0       0         ARSON (200)       0       0.0       0         BURGLARY/ BREAKING & ENTERING (220)       0       0.0       0	0.0 0.0 0.0 0.0 0.0 0.0
Aggravated Assault (13A)       0       0.0       0         Simple Assault (13B)       0       0.0       0         Intimidation (13C)       0       0.0       0         Stalking (13D)       0       0.0       0         ARSON (200)       0       0       0         EXTORTION/ BLACKMAIL (210)       0       0.0       0         BURGLARY/ BREAKING & ENTERING (220)       0       0.0       0	0.0 0.0 0.0 0.0 0.0
Simple Assault (13B)       0       0.0       0         Intimidation (13C)       0       0.0       0         Stalking (13D)       0       0.0       0         ARSON (200)       0       0       0       0         EXTORTION/ BLACKMAIL (210)       0       0.0       0         BURGLARY/ BREAKING & ENTERING (220)       0       0.0       0	0.0 0.0 0.0 0.0
Intimidation (13C)       0       0.0       0         Stalking (13D)       0       0.0       0         ARSON (200)       0       0.0       0         EXTORTION/ BLACKMAIL (210)       0       0.0       0         BURGLARY/ BREAKING & ENTERING (220)       0       0.0       0	0.0 0.0 0.0
Stalking (13D)       0       0.0       0         ARSON (200)       0       0.0       0         EXTORTION/ BLACKMAIL (210)       0       0.0       0         BURGLARY/ BREAKING & ENTERING (220)       0       0.0       0	0.0 0.0
ARSON (200)       0       0.0       0         EXTORTION/ BLACKMAIL (210)       0       0.0       0         BURGLARY/ BREAKING & ENTERING (220)       0       0.0       0	0.0
EXTORTION' BLACKMAIL (210)       0       0.0       0         BURGLARY/ BREAKING & ENTERING (220)       0       0.0       0	
BURGLARY/ BREAKING & ENTERING (220) 0 0.0 0	
	0.0
	0.0
LARCENY/THEFT OFFENSES (Total) 3 4.7 0	0.0
Pocket-picking (23A) 0 0.0 0	0.0
Purse-snatching (23B) 0 0.0 0	0.0
Shoplifting (23C) 0 0.0 0	0.0
Theft From Building (23D) 2 3.1 0	0.0
From Coin Operated Machine or Device (23E) 0 0.0 0	0.0
Theft From Motor Vehicle (23F) 1 1.6 0	0.0
Theft of Motor Vehicle Parts/Accessories (23G) 0 0.0 0	0.0
All Other Larceny (23H) 0 0.0 0	0.0
MOTOR VEHICLE THEFT (240) 0 0.0 0	0.0
COUNTERFEITING/ FORGERY (250) 0 0.0 0	0.0
FRAUD OFFENSES (Total) 0 0.0 0	0.0
False Pretenses/Swindle/Confidence Game (26A) 0 0.0 0	0.0
Credit Card/Automatic Teller Fraud (26B) 0 0.0 0	0.0
Impersonation (26C) 0 0.0 0	0.0
Welfare Fraud (26D)       0       0.0       0	0.0
Wire Fraud (26E) 0 0.0 0	0.0
EMBEZZLEMENT (270) 0 0.0 0	0.0
STOLEN PROPERTY OFFENSES (280) 0 0.0 0	0.0
DESTRUCTION/ DAMAGE/ VANDALISM (290) 0 0.0 0	0.0
DRUG/NARCOTIC VIOLATIONS (Total) 0 0.0 0	0.0
Drugs/Narcotics Violations (35A) 0 0.0 0	0.0
Drug Equipment Violations (35B) 0 0.0 0	0.0

GROUP A OFFENSES	Offenses	Rate per	Clearances	% of Offenses
		1000.0		Cleared
SEX OFFENSES (NONFORCIBLE) (Total)	0	0.0	0	0.0
Incest (36A)	0	0.0	0	0.0
Statutory Rape (36B)	0	0.0	0	0.0
PORNOGRAPHY/ OBSCENE MATERIAL (370)	0	0.0	0	0.0
GAMBLING OFFENSES (Total)	0	0.0	0	0.0
Betting/Wagering (39A)	0	0.0	0	0.0
Operating/Promoting/Assisting Gambling (39B)	0	0.0	0	0.0
Gambling Equipment Violations (39C)	0	0.0	0	0.0
Sports Tampering (39D)	0	0.0	0	0.0
PROSTITUTION OFFENSES (Total)	0	0.0	0	0.0
Prostitution (40A)	0	0.0	0	0.0
Assisting or Promoting Prostitution (40B)	0	0.0	0	0.0
BRIBERY (510)	0	0.0	0	0.0
WEAPON LAW VIOLATIONS (520)	0	0.0	0	0.0

GROUP B OFFENSES	Offenses	Rate per	Clearances	% of offenses
		1000.0		cleared
Bad Checks (90A)	0	0.0	0	0.0
Curfew/Loitering/Vagrancy Violations (90B)	0	0.0	0	0.0
Disorderly Conduct (90C)	0	0.0	0	0.0
Driving Under The Influence (90D)	0	0.0	0	0.0
Drunkenness (90E)	0	0.0	0	0.0
Family Offenses (Nonviolent) (90F)	0	0.0	0	0.0
Liquor Law Violations (90G)	0	0.0	0	0.0
Peeping Tom (90H)	0	0.0	0	0.0
Runaway (90I)	0	0.0	0	0.0
Trespass Of Real Property (90J)	0	0.0	0	0.0
All Other Offenses (90Z)	0	0.0	0	0.0

2007 Fall Term Campus Population	
Undergraduate Enrollment	0
Graduate Enrollment	480
Staff Personnel	100
Faculty Personnel	50
Security Personnel	12
Total Campus Population	642

## Southwest Tennessee Community College

GROUP A OFFENSES	Offenses	Rate per	Clearances	% of Offenses
	011011303	1.000	Cicarances	Cleared
HOMICIDE OFFENSES (Total)	0	1	0	0.0
Murder and Nonnegligent Manslaughter (09A)	0	0.0	0	0.0
Negligent Manslaughter (09B)	0	0.0	0	0.0
KIDNAPPING/ ABDUCTION (100)	0		0	0.0
SEX OFFENSES (FORCIBLE) (Total)	0		0	0.0
Forcible Rape (11A)	0	0.0	0	0.0
Forcible Sodomy (11B)	0	0.0	0	0.0
Sexual Assault With An Object (11C)	0	0.0	0	0.0
Forcible Fondling (11D)	0	0.0	0	0.0
ROBBERY(120)	1	0.1	0	0.0
ASSAULT OFFENSES (Total)	5	0.5	2	40.0
Aggravated Assault (13A)	0	0.0	0	0.0
Simple Assault (13B)	3	0.3	2	66.7
Intimidation (13C)	2	0.2	0	0.0
Stalking (13D)	0	0.0	0	0.0
ARSON (200)	0	0.0	0	0.0
EXTORTION/ BLACKMAIL (210)	0	0.0	0	0.0
BURGLARY/ BREAKING & ENTERING (220)	0	0.0	0	0.0
LARCENY/THEFT OFFENSES (Total)	71	7.6	4	5.6
Pocket-picking (23A)	0	0.0	0	0.0
Purse-snatching (23B)	0	0.0	0	0.0
Shoplifting (23C)	0	0.0	0	0.0
Theft From Building (23D)	34	3.6	3	8.8
From Coin Operated Machine or Device (23E)	0	0.0	0	0.0
Theft From Motor Vehicle (23F)	18	1.9	1	5.6
Theft of Motor Vehicle Parts/Accessories (23G)	18	1.9	0	0.0
All Other Larceny (23H)	1	0.1	0	0.0
MOTOR VEHICLE THEFT (240)	5		0	0.0
COUNTERFEITING/ FORGERY (250)	0		0	0.0
FRAUD OFFENSES (Total)	0	0.0	0	0.0
False Pretenses/Swindle/Confidence Game (26A)	0	0.0	0	0.0
Credit Card/Automatic Teller Fraud (26B)	0	0.0	0	0.0
Impersonation (26C)	0		0	0.0
Welfare Fraud (26D)	0	0.0	0	0.0
Wire Fraud (26E)	0	0.0	0	0.0
EMBEZZLEMENT (270)	0	0.0	0	0.0
STOLEN PROPERTY OFFENSES (280)	0	0.0	0	0.0
DESTRUCTION/ DAMAGE/ VANDALISM (290)	10	1.1	1	10.0
DRUG/NARCOTIC VIOLATIONS (Total)	1	0.1	1	100.0
Drugs/Narcotics Violations (35A)	1	0.1	1	100.0
Drug Equipment Violations (35B)	0	0.0	0	0.0

GROUP A OFFENSES	Offenses	Rate per	Clearances	% of Offenses
		1000.0		Cleared
SEX OFFENSES (NONFORCIBLE) (Total)	0	0.0	0	0.0
Incest (36A)	0	0.0	0	0.0
Statutory Rape (36B)	0	0.0	0	0.0
PORNOGRAPHY/ OBSCENE MATERIAL (370)	0	0.0	0	0.0
GAMBLING OFFENSES (Total)	0	0.0	0	0.0
Betting/Wagering (39A)	0	0.0	0	0.0
Operating/Promoting/Assisting Gambling (39B)	0	0.0	0	0.0
Gambling Equipment Violations (39C)	0	0.0	0	0.0
Sports Tampering (39D)	0	0.0	0	0.0
PROSTITUTION OFFENSES (Total)	0	0.0	0	0.0
Prostitution (40A)	0	0.0	0	0.0
Assisting or Promoting Prostitution (40B)	0	0.0	0	0.0
BRIBERY (510)	0	0.0	0	0.0
WEAPON LAW VIOLATIONS (520)	0	0.0	0	0.0

GROUP B OFFENSES	Offenses	Rate per	Clearances	% of offenses
		1000.0		cleared
Bad Checks (90A)	0	0.0	0	0.0
Curfew/Loitering/Vagrancy Violations (90B)	0	0.0	0	0.0
Disorderly Conduct (90C)	0	0.0	0	0.0
Driving Under The Influence (90D)	0	0.0	0	0.0
Drunkenness (90E)	0	0.0	0	0.0
Family Offenses (Nonviolent) (90F)	0	0.0	0	0.0
Liquor Law Violations (90G)	0	0.0	0	0.0
Peeping Tom (90H)	0	0.0	0	0.0
Runaway (90I)	0	0.0	0	0.0
Trespass Of Real Property (90J)	0	0.0	0	0.0
All Other Offenses (90Z)	0	0.0	0	0.0

2007 Fall Term Campus Population	
Undergraduate Enrollment	8,699
Graduate Enrollment	0
Staff Personnel	431
Faculty Personnel	251
Security Personnel	28
Total Campus Population	9,409

## **Tennessee State University**

GROUP A OFFENSES	Offenses	Rate per	Clearances	% of Offenses
HOMICIDE OFFENSES (Total)	0	1,000 0.0	0	Cleared 0.0
Murder and Nonnegligent Manslaughter (09A)	0	0.0	0	0.0
Negligent Manslaughter (098)	0	0.0	0	0.0
KIDNAPPING/ ABDUCTION (100)	0	0.0	0	0.0
SEX OFFENSES (FORCIBLE) (Total)	0	0.0	0	0.0
Forcible Rape (11A)	0	0.0	0	0.0
Forcible Sodomy (11B)	0	0.0	0	0.0
Sexual Assault With An Object (11C)	0	0.0	0	0.0
Forcible Fondling (11D)	0	0.0	0	0.0
ROBBERY(120)	3	0.3	1	33.3
ASSAULT OFFENSES (Total)	38	3.7	8	21.1
Aggravated Assault (13A)	4	0.4	1	25.0
Simple Assault (13B)	24	2.4	5	20.8
Intimidation (13C)	9	0.9	2	22.2
Stalking (13D)	1	0.1	0	0.0
ARSON (200)	0	0.0	0	0.0
EXTORTION/ BLACKMAIL (210)	0	0.0	0	0.0
BURGLARY/ BREAKING & ENTERING (220)	4	0.4	0	0.0
LARCENY/THEFT OFFENSES (Total)	103	10.1	3	2.9
Pocket-picking (23A)	0	0.0	0	0.0
Purse-snatching (23B)	1	0.1	0	0.0
Shoplifting (23C)	2	0.2	1	50.0
Theft From Building (23D)	79	7.8	1	1.3
From Coin Operated Machine or Device (23E)	2	0.2	0	0.0
Theft From Motor Vehicle (23F)	12	1.2	1	8.3
Theft of Motor Vehicle Parts/Accessories (23G)	2	0.2	0	0.0
All Other Larceny (23H)	5	0.5	0	0.0
MOTOR VEHICLE THEFT (240)	6	0.6	0	0.0
COUNTERFEITING/ FORGERY (250)	0	0.0	0	0.0
FRAUD OFFENSES (Total)	5	0.5	0	0.0
False Pretenses/Swindle/Confidence Game (26A)	1	0.1	0	0.0
Credit Card/Automatic Teller Fraud (26B)	3	0.3	0	0.0
Impersonation (26C) Welfare Fraud (26D)	0	0.1	0	0.0
	-	0.0	-	0.0
Wire Fraud (26E)	0	0.0	0	0.0
EMBEZZLEMENT (270)	0	0.0	0	0.0
STOLEN PROPERTY OFFENSES (280)	0	0.0	0	0.0
DESTRUCTION/ DAMAGE/ VANDALISM (290)	22	2.2	1	4.6
DRUG/NARCOTIC VIOLATIONS (Total)	10	1.0	6	60.0
Drugs/Narcotics Violations (35A)	10	1.0	6	60.0
Drug Equipment Violations (35B)	0	0.0	0	0.0

GROUP A OFFENSES	Offenses	Rate per	Clearances	% of Offenses
		1000.0		Cleared
SEX OFFENSES (NONFORCIBLE) (Total)	0	0.0	0	0.0
Incest (36A)	0	0.0	0	0.0
Statutory Rape (36B)	0	0.0	0	0.0
PORNOGRAPHY/ OBSCENE MATERIAL (370)	0	0.0	0	0.0
GAMBLING OFFENSES (Total)	0	0.0	0	0.0
Betting/Wagering (39A)	0	0.0	0	0.0
Operating/Promoting/Assisting Gambling (39B)	0	0.0	0	0.0
Gambling Equipment Violations (39C)	0	0.0	0	0.0
Sports Tampering (39D)	0	0.0	0	0.0
PROSTITUTION OFFENSES (Total)	0	0.0	0	0.0
Prostitution (40A)	0	0.0	0	0.0
Assisting or Promoting Prostitution (40B)	0	0.0	0	0.0
BRIBERY (510)	0	0.0	0	0.0
WEAPON LAW VIOLATIONS (520)	0	0.0	0	0.0

GROUP B OFFENSES	Offenses	Rate per	Clearances	% of offenses
		1000.0		cleared
Bad Checks (90A)	0	0.0	0	0.0
Curfew/Loitering/Vagrancy Violations (90B)	0	0.0	0	0.0
Disorderly Conduct (90C)	5	0.5	5	100.0
Driving Under The Influence (90D)	0	0.0	0	0.0
Drunkenness (90E)	0	0.0	0	0.0
Family Offenses (Nonviolent) (90F)	0	0.0	0	0.0
Liquor Law Violations (90G)	0	0.0	0	0.0
Peeping Tom (90H)	0	0.0	0	0.0
Runaway (90I)	0	0.0	0	0.0
Trespass Of Real Property (90J)	0	0.0	0	0.0
All Other Offenses (90Z)	0	0.0	0	0.0

2007 Fall Term Campus Population	
Undergraduate Enrollment	6,334
Graduate Enrollment	1,130
Staff Personnel	2,053
Faculty Personnel	632
Security Personnel	35
Total Campus Population	10,184

## Tennessee Technological University

GROUP A OFFENSES	Offenses	Rate per	Clearances	% of Offenses
		1,000		Cleared
HOMICIDE OFFENSES (Total)	0		-	
Murder and Nonnegligent Manslaughter (09A)	0	0.0	-	5.5
Negligent Manslaughter (09B)	0		-	
KIDNAPPING/ ABDUCTION (100)	0		-	0.0
SEX OFFENSES (FORCIBLE) (Total)	1	-	1	100.0
Forcible Rape (11A)	0	0.0	0	0.0
Forcible Sodomy (11B)	0		-	0.0
Sexual Assault With An Object (11C)	1	-	1	100.0
Forcible Fondling (11D)	0	0.0	0	0.0
ROBBERY(120)	1	0.1	1	100.0
ASSAULT OFFENSES (Total)	19	-	14	73.7
Aggravated Assault (13A)	2	0.2	1	50.0
Simple Assault (13B)	5		5	100.0
Intimidation (13C)	12	1.1	8	66.7
Stalking (13D)	0	0.0	0	0.0
ARSON (200)	0	0.0	0	0.0
EXTORTION/ BLACKMAIL (210)	0	0.0	0	0.0
BURGLARY/ BREAKING & ENTERING (220)	33	3.1	11	33.3
LARCENY/THEFT OFFENSES (Total)	80	7.6	16	20.0
Pocket-picking (23A)	0	0.0	0	0.0
Purse-snatching (23B)	0	0.0	0	0.0
Shoplifting (23C)	1	0.1	1	100.0
Theft From Building (23D)	48	4.6	13	27.1
From Coin Operated Machine or Device (23E)	0	0.0	0	0.0
Theft From Motor Vehicle (23F)	19	1.8	2	10.5
Theft of Motor Vehicle Parts/Accessories (23G)	10	1.0	0	0.0
All Other Larceny (23H)	2	0.2	0	0.0
MOTOR VEHICLE THEFT (240)	3	0.3	1	33.3
COUNTERFEITING/ FORGERY (250)	0	0.0	0	0.0
FRAUD OFFENSES (Total)	4	0.4	3	75.0
False Pretenses/Swindle/Confidence Game (26A)	2	0.2	2	100.0
Credit Card/Automatic Teller Fraud (26B)	1	0.1	0	0.0
Impersonation (26C)	1	0.1	1	100.0
Welfare Fraud (26D)	0	0.0	0	0.0
Wire Fraud (26E)	0	0.0	0	0.0
EMBEZZLEMENT (270)	0	0.0	0	0.0
STOLEN PROPERTY OFFENSES (280)	0	0.0	0	0.0
DESTRUCTION/ DAMAGE/ VANDALISM (290)	39	3.7	5	12.8
DRUG/NARCOTIC VIOLATIONS (Total)	19	1.8	19	100.0
Drugs/Narcotics Violations (35A)	12	1.1	12	100.0
Drug Equipment Violations (35B)	7	0.7	7	100.0

GROUP A OFFENSES	Offenses	Rate per	Clearances	% of Offenses
		1000.0		Cleared
SEX OFFENSES (NONFORCIBLE) (Total)	0	0.0	0	0.0
Incest (36A)	0	0.0	0	0.0
Statutory Rape (36B)	0	0.0	0	0.0
PORNOGRAPHY/ OBSCENE MATERIAL (370)	0	0.0	0	0.0
GAMBLING OFFENSES (Total)	0	0.0	0	0.0
Betting/Wagering (39A)	0	0.0	0	0.0
Operating/Promoting/Assisting Gambling (39B)	0	0.0	0	0.0
Gambling Equipment Violations (39C)	0	0.0	0	0.0
Sports Tampering (39D)	0	0.0	0	0.0
PROSTITUTION OFFENSES (Total)	0	0.0	0	0.0
Prostitution (40A)	0	0.0	0	0.0
Assisting or Promoting Prostitution (40B)	0	0.0	0	0.0
BRIBERY (510)	0	0.0	0	0.0
WEAPON LAW VIOLATIONS (520)	1	0.1	1	100.0

GROUP B OFFENSES	Offenses	Rate per	Clearances	% of offenses
		1000.0		cleared
Bad Checks (90A)	0	0.0	0	0.0
Curfew/Loitering/Vagrancy Violations (90B)	1	0.1	1	100.0
Disorderly Conduct (90C)	21	2.0	21	100.0
Driving Under The Influence (90D)	1	0.1	1	100.0
Drunkenness (90E)	8	0.8	8	100.0
Family Offenses (Nonviolent) (90F)	0	0.0	0	0.0
Liquor Law Violations (90G)	22	2.1	22	100.0
Peeping Tom (90H)	0	0.0	0	0.0
Runaway (90I)	0	0.0	0	0.0
Trespass Of Real Property (90J)	4	0.4	4	100.0
All Other Offenses (90Z)	2	0.2	2	100.0

2007 Fall Term Campus Population	
Undergraduate Enrollment	7,764
Graduate Enrollment	1,580
Staff Personnel	451
Faculty Personnel	678
Security Personnel	22
Total Campus Population	10,495

## Tennessee Technology Center at Athens

GROUP A OFFENSES	Offenses	Poto por	Clearances	% of Offenses
GROUP A OFFENSES	Offenses	Rate per 1.000	Clearances	% of Offenses Cleared
	0	,	0	
HOMICIDE OFFENSES (Total) Murder and Nonnegligent Manslaughter (09A)	0	0.0	0	0.0
Negligent Manslaughter (09A)	0	0.0	0	0.0
KIDNAPPING/ ABDUCTION (100)	0		0	0.0
SEX OFFENSES (FORCIBLE) (Total)	0		0	0.0
Forcible Rape (11A)	0		0	0.0
Forcible Sodomy (11B)	0		0	0.0
Sexual Assault With An Object (11C)	0		0	0.0
Forcible Fondling (11D)	0	0.0	0	0.0
ROBBERY(120)	0		0	0.0
ASSAULT OFFENSES (Total)	0		0	0.0
Aggravated Assault (13A)	0		0	0.0
Simple Assault (13B)	0		0	0.0
Intimidation (13C)	0	0.0	0	0.0
Stalking (13D)	0		0	0.0
ARSON (200)	0		0	0.0
EXTORTION/ BLACKMAIL (210)	0		0	0.0
BURGLARY/ BREAKING & ENTERING (220)	0		0	0.0
LARCENY/THEFT OFFENSES (Total)	0		0	0.0
Pocket-picking (23A)	0	0.0	0	0.0
Purse-snatching (23B)	0		0	0.0
Shoplifting (23C)	0		0	0.0
Theft From Building (23D)	0		0	0.0
From Coin Operated Machine or Device (23E)	0	0.0	0	0.0
Theft From Motor Vehicle (23F)	0	0.0	0	0.0
Theft of Motor Vehicle Parts/Accessories (23G)	0	0.0	0	0.0
All Other Larceny (23H)	0		0	0.0
MOTOR VEHICLE THEFT (240)	0	0.0	0	0.0
COUNTERFEITING/ FORGERY (250)	0	0.0	0	0.0
FRAUD OFFENSES (Total)	0	0.0	0	0.0
False Pretenses/Swindle/Confidence Game (26A)	0	0.0	0	0.0
Credit Card/Automatic Teller Fraud (26B)	0	0.0	0	0.0
Impersonation (26C)	0	0.0	0	0.0
Welfare Fraud (26D)	0	0.0	0	0.0
Wire Fraud (26E)	0	0.0	0	0.0
EMBEZZLEMENT (270)	0	0.0	0	0.0
STOLEN PROPERTY OFFENSES (280)	0		0	0.0
DESTRUCTION/ DAMAGE/ VANDALISM (290)	0	0.0	0	0.0
DRUG/NARCOTIC VIOLATIONS (Total)	0		0	0.0
Drugs/Narcotics Violations (35A)	0	0.0	0	0.0
Drug Equipment Violations (35B)	0	0.0	0	0.0

GROUP A OFFENSES	Offenses	Rate per	Clearances	% of Offenses
		1000.0		Cleared
SEX OFFENSES (NONFORCIBLE) (Total)	0	0.0	0	0.0
Incest (36A)	0	0.0	0	0.0
Statutory Rape (36B)	0	0.0	0	0.0
PORNOGRAPHY/ OBSCENE MATERIAL (370)	0	0.0	0	0.0
GAMBLING OFFENSES (Total)	0	0.0	0	0.0
Betting/Wagering (39A)	0	0.0	0	0.0
Operating/Promoting/Assisting Gambling (39B)	0	0.0	0	0.0
Gambling Equipment Violations (39C)	0	0.0	0	0.0
Sports Tampering (39D)	0	0.0	0	0.0
PROSTITUTION OFFENSES (Total)	0	0.0	0	0.0
Prostitution (40A)	0	0.0	0	0.0
Assisting or Promoting Prostitution (40B)	0	0.0	0	0.0
BRIBERY (510)	0	0.0	0	0.0
WEAPON LAW VIOLATIONS (520)	0	0.0	0	0.0

GROUP B OFFENSES	Offenses	Rate per	Clearances	% of offenses
		1000.0		cleared
Bad Checks (90A)	0	0.0	0	0.0
Curfew/Loitering/Vagrancy Violations (90B)	0	0.0	0	0.0
Disorderly Conduct (90C)	0	0.0	0	0.0
Driving Under The Influence (90D)	0	0.0	0	0.0
Drunkenness (90E)	0	0.0	0	0.0
Family Offenses (Nonviolent) (90F)	0	0.0	0	0.0
Liquor Law Violations (90G)	0	0.0	0	0.0
Peeping Tom (90H)	0	0.0	0	0.0
Runaway (90I)	0	0.0	0	0.0
Trespass Of Real Property (90J)	0	0.0	0	0.0
All Other Offenses (90Z)	0	0.0	0	0.0

2007 Fall Term Campus Population	
Undergraduate Enrollment	192
Graduate Enrollment	0
Staff Personnel	11
Faculty Personnel	12
Security Personnel	0
Total Campus Population	215

## Tennessee Technology Center at Covington

GROUP A OFFENSES	Offenses	Rate per	Clearances	% of Offenses
		1,000		Cleared
HOMICIDE OFFENSES (Total)	0	0.0	0	0.0
Murder and Nonnegligent Manslaughter (09A)	0	0.0	0	0.0
Negligent Manslaughter (09B)	0	0.0	0	0.0
KIDNAPPING/ ABDUCTION (100)	0	0.0	0	0.0
SEX OFFENSES (FORCIBLE) (Total)	0	0.0	0	0.0
Forcible Rape (11A)	0	0.0	0	0.0
Forcible Sodomy (11B)	0	0.0	0	0.0
Sexual Assault With An Object (11C)	0	0.0	0	0.0
Forcible Fondling (11D)	0	0.0	0	0.0
ROBBERY(120)	0	0.0	0	0.0
ASSAULT OFFENSES (Total)	16	82.1	3	18.8
Aggravated Assault (13A)	2	10.3	0	0.0
Simple Assault (13B)	2	10.3	2	100.0
Intimidation (13C)	12	61.5	1	8.3
Stalking (13D)	0	0.0	0	0.0
ARSON (200)	0	0.0	0	0.0
EXTORTION/ BLACKMAIL (210)	0	0.0	0	0.0
BURGLARY/ BREAKING & ENTERING (220)	0	0.0	0	0.0
LARCENY/THEFT OFFENSES (Total)	9	46.2	1	11.1
Pocket-picking (23A)	1	5.1	1	100.0
Purse-snatching (23B)	0	0.0	0	0.0
Shoplifting (23C)	0	0.0	0	0.0
Theft From Building (23D)	7	35.9	0	0.0
From Coin Operated Machine or Device (23E)	0	0.0	0	0.0
Theft From Motor Vehicle (23F)	1	5.1	0	0.0
Theft of Motor Vehicle Parts/Accessories (23G)	0	0.0	0	0.0
All Other Larceny (23H)	0	0.0	0	0.0
MOTOR VEHICLE THEFT (240)	0	0.0	0	0.0
COUNTERFEITING/ FORGERY (250)	0	0.0	1	0.0
FRAUD OFFENSES (Total)	0	0.0	0	0.0
False Pretenses/Swindle/Confidence Game (26A)	0	0.0	0	0.0
Credit Card/Automatic Teller Fraud (26B)	0	0.0	0	0.0
Impersonation (26C)	0	0.0	-	0.0
Welfare Fraud (26D)	0	0.0	0	0.0
Wire Fraud (26E)	0	0.0	0	0.0
EMBEZZLEMENT (270)	0	0.0	0	0.0
STOLEN PROPERTY OFFENSES (280)	0	0.0	0	0.0
DESTRUCTION/ DAMAGE/ VANDALISM (290)	2	10.3	0	0.0
DRUG/NARCOTIC VIOLATIONS (Total)	0	0.0	0	0.0
Drugs/Narcotics Violations (35A)	0	0.0	0	0.0
Drug Equipment Violations (35B)	0	0.0	0	0.0

GROUP A OFFENSES	Offenses	Rate per	Clearances	% of Offenses
		1000.0		Cleared
SEX OFFENSES (NONFORCIBLE) (Total)	0	0.0	0	0.0
Incest (36A)	0	0.0	0	0.0
Statutory Rape (36B)	0	0.0	0	0.0
PORNOGRAPHY/ OBSCENE MATERIAL (370)	0	0.0	0	0.0
GAMBLING OFFENSES (Total)	0	0.0	0	0.0
Betting/Wagering (39A)	0	0.0	0	0.0
Operating/Promoting/Assisting Gambling (39B)	0	0.0	0	0.0
Gambling Equipment Violations (39C)	0	0.0	0	0.0
Sports Tampering (39D)	0	0.0	0	0.0
PROSTITUTION OFFENSES (Total)	0	0.0	0	0.0
Prostitution (40A)	0	0.0	0	0.0
Assisting or Promoting Prostitution (40B)	0	0.0	0	0.0
BRIBERY (510)	0	0.0	0	0.0
WEAPON LAW VIOLATIONS (520)	0	0.0	0	0.0

GROUP B OFFENSES	Offenses	Rate per	Clearances	% of offenses
		1000.0		cleared
Bad Checks (90A)	0	0.0	0	0.0
Curfew/Loitering/Vagrancy Violations (90B)	0	0.0	0	0.0
Disorderly Conduct (90C)	0	0.0	0	0.0
Driving Under The Influence (90D)	0	0.0	0	0.0
Drunkenness (90E)	0	0.0	0	0.0
Family Offenses (Nonviolent) (90F)	0	0.0	0	0.0
Liquor Law Violations (90G)	0	0.0	0	0.0
Peeping Tom (90H)	0	0.0	0	0.0
Runaway (90I)	0	0.0	0	0.0
Trespass Of Real Property (90J)	0	0.0	0	0.0
All Other Offenses (90Z)	0	0.0	0	0.0

2007 Fall Term Campus Population	
Undergraduate Enrollment	175
Graduate Enrollment	0
Staff Personnel	7
Faculty Personnel	13
Security Personnel	0
Total Campus Population	195

## Tennessee Technology Center at Crossville

GROUP A OFFENSES	Offenses	Rate per	Clearances	% of Offenses
GROOF A OFFENSES	Ollelises	1.000	Clearances	Cleared
HOMICIDE OFFENSES (Total)	0	0.0	0	
Murder and Nonnegligent Manslaughter (09A)	0	0.0	0	
Negligent Manslaughter (09B)	0	0.0	0	0.0
KIDNAPPING/ ABDUCTION (100)	0	0.0	0	
SEX OFFENSES (FORCIBLE) (Total)	0	0.0	0	
Forcible Rape (11A)	0	0.0	0	0.0
Forcible Sodomy (11B)	0	0.0	0	0.0
Sexual Assault With An Object (11C)	0	0.0	0	
Forcible Fondling (11D)	0	0.0	0	0.0
ROBBERY(120)	0	0.0	0	0.0
ASSAULT OFFENSES (Total)	0	0.0	0	0.0
Aggravated Assault (13A)	0	0.0	0	0.0
Simple Assault (13B)	0	0.0	0	0.0
Intimidation (13C)	0	0.0	0	0.0
Stalking (13D)	0	0.0	0	0.0
ARSON (200)	0	0.0	0	0.0
EXTORTION/ BLACKMAIL (210)	0	0.0	0	0.0
BURGLARY/ BREAKING & ENTERING (220)	0	0.0	0	0.0
LARCENY/THEFT OFFENSES (Total)	1	2.3	0	0.0
Pocket-picking (23A)	0	0.0	0	0.0
Purse-snatching (23B)	0	0.0	0	0.0
Shoplifting (23C)	0	0.0	0	0.0
Theft From Building (23D)	0	0.0	0	0.0
From Coin Operated Machine or Device (23E)	0	0.0	0	0.0
Theft From Motor Vehicle (23F)	1	2.3	0	0.0
Theft of Motor Vehicle Parts/Accessories (23G)	0	0.0	0	0.0
All Other Larceny (23H)	0	0.0	0	0.0
MOTOR VEHICLE THEFT (240)	0	0.0	0	0.0
COUNTERFEITING/ FORGERY (250)	0	0.0	0	0.0
FRAUD OFFENSES (Total)	0	0.0	0	
False Pretenses/Swindle/Confidence Game (26A)	0	0.0	0	0.0
Credit Card/Automatic Teller Fraud (26B)	0	0.0	0	÷.•
Impersonation (26C)	0	0.0	0	0.0
Welfare Fraud (26D)	0	0.0	0	0.0
Wire Fraud (26E)	0	0.0	0	0.0
EMBEZZLEMENT (270)	0	0.0	0	0.0
STOLEN PROPERTY OFFENSES (280)	0	0.0	0	0.0
DESTRUCTION/ DAMAGE/ VANDALISM (290)	0	0.0	0	0.0
DRUG/NARCOTIC VIOLATIONS (Total)	0	0.0	0	0.0
Drugs/Narcotics Violations (35A)	0	0.0	0	0.0
Drug Equipment Violations (35B)	0	0.0	0	0.0

GROUP A OFFENSES	Offenses	Rate per	Clearances	% of Offenses
		1000.0		Cleared
SEX OFFENSES (NONFORCIBLE) (Total)	0	0.0	0	0.0
Incest (36A)	0	0.0	0	0.0
Statutory Rape (36B)	0	0.0	0	0.0
PORNOGRAPHY/ OBSCENE MATERIAL (370)	0	0.0	0	0.0
GAMBLING OFFENSES (Total)	0	0.0	0	0.0
Betting/Wagering (39A)	0	0.0	0	0.0
Operating/Promoting/Assisting Gambling (39B)	0	0.0	0	0.0
Gambling Equipment Violations (39C)	0	0.0	0	0.0
Sports Tampering (39D)	0	0.0	0	0.0
PROSTITUTION OFFENSES (Total)	0	0.0	0	0.0
Prostitution (40A)	0	0.0	0	0.0
Assisting or Promoting Prostitution (40B)	0	0.0	0	0.0
BRIBERY (510)	0	0.0	0	0.0
WEAPON LAW VIOLATIONS (520)	0	0.0	0	0.0

GROUP B OFFENSES	Offenses	Rate per	Clearances	% of offenses
		1000.0		cleared
Bad Checks (90A)	0	0.0	0	0.0
Curfew/Loitering/Vagrancy Violations (90B)	0	0.0	0	0.0
Disorderly Conduct (90C)	0	0.0	0	0.0
Driving Under The Influence (90D)	0	0.0	0	0.0
Drunkenness (90E)	0	0.0	0	0.0
Family Offenses (Nonviolent) (90F)	0	0.0	0	0.0
Liquor Law Violations (90G)	0	0.0	0	0.0
Peeping Tom (90H)	0	0.0	0	0.0
Runaway (90I)	0	0.0	0	0.0
Trespass Of Real Property (90J)	0	0.0	0	0.0
All Other Offenses (90Z)	0	0.0	0	0.0

2007 Fall Term Campus Population	
Undergraduate Enrollment	393
Graduate Enrollment	0
Staff Personnel	15
Faculty Personnel	36
Security Personnel	0
Total Campus Population	444

## Tennessee Technology Center at Crump

GROUP A OFFENSES	Offenses	Rate per	Clearances	% of Offenses
	2	1,000	2.54.4.000	Cleared
HOMICIDE OFFENSES (Total)	0	0.0	0	0.0
Murder and Nonnegligent Manslaughter (09A)	0	0.0	0	0.0
Negligent Manslaughter (09B)	0	0.0	0	0.0
KIDNAPPING/ ABDUCTION (100)	0	0.0	0	0.0
SEX OFFENSES (FORCIBLE) (Total)	0	0.0	0	0.0
Forcible Rape (11A)	0	0.0	0	0.0
Forcible Sodomy (11B)	0	0.0	0	0.0
Sexual Assault With An Object (11C)	0	0.0	0	0.0
Forcible Fondling (11D)	0	0.0	0	0.0
ROBBERY(120)	0	0.0	0	0.0
ASSAULT OFFENSES (Total)	0	0.0	0	0.0
Aggravated Assault (13A)	0	0.0	0	0.0
Simple Assault (13B)	0	0.0	0	0.0
Intimidation (13C)	0	0.0	0	0.0
Stalking (13D)	0	0.0	0	0.0
ARSON (200)	0	0.0	0	0.0
EXTORTION/ BLACKMAIL (210)	0	0.0	0	0.0
BURGLARY/ BREAKING & ENTERING (220)	0	0.0	0	0.0
LARCENY/THEFT OFFENSES (Total)	0	0.0	0	0.0
Pocket-picking (23A)	0	0.0	0	0.0
Purse-snatching (23B)	0	0.0	0	0.0
Shoplifting (23C)	0	0.0	0	0.0
Theft From Building (23D)	0	0.0	0	0.0
From Coin Operated Machine or Device (23E)	0	0.0	0	0.0
Theft From Motor Vehicle (23F)	0	0.0	0	0.0
Theft of Motor Vehicle Parts/Accessories (23G)	0	0.0	0	0.0
All Other Larceny (23H)	0	0.0	0	0.0
MOTOR VEHICLE THEFT (240)	0	0.0	0	0.0
COUNTERFEITING/ FORGERY (250)	0	0.0	0	0.0
FRAUD OFFENSES (Total)	0	0.0	0	0.0
False Pretenses/Swindle/Confidence Game (26A)	0	0.0	0	0.0
Credit Card/Automatic Teller Fraud (26B)	0	0.0	0	0.0
Impersonation (26C)	0	0.0	0	0.0
Welfare Fraud (26D)	0	0.0	0	0.0
Wire Fraud (26E)	0	0.0	0	0.0
EMBEZZLEMENT (270)	0	0.0	0	0.0
STOLEN PROPERTY OFFENSES (280)	0	0.0	0	0.0
DESTRUCTION/ DAMAGE/ VANDALISM (290)	0	0.0	0	0.0
DRUG/NARCOTIC VIOLATIONS (Total)	0	0.0	0	0.0
Drugs/Narcotics Violations (35A)	0	0.0	0	0.0
Drug Equipment Violations (35B)	0	0.0	0	0.0

GROUP A OFFENSES	Offenses	Rate per	Clearances	% of Offenses
		1000.0		Cleared
SEX OFFENSES (NONFORCIBLE) (Total)	0	0.0	0	0.0
Incest (36A)	0	0.0	0	0.0
Statutory Rape (36B)	0	0.0	0	0.0
PORNOGRAPHY/ OBSCENE MATERIAL (370)	0	0.0	0	0.0
GAMBLING OFFENSES (Total)	0	0.0	0	0.0
Betting/Wagering (39A)	0	0.0	0	0.0
Operating/Promoting/Assisting Gambling (39B)	0	0.0	0	0.0
Gambling Equipment Violations (39C)	0	0.0	0	0.0
Sports Tampering (39D)	0	0.0	0	0.0
PROSTITUTION OFFENSES (Total)	0	0.0	0	0.0
Prostitution (40A)	0	0.0	0	0.0
Assisting or Promoting Prostitution (40B)	0	0.0	0	0.0
BRIBERY (510)	0	0.0	0	0.0
WEAPON LAW VIOLATIONS (520)	0	0.0	0	0.0

GROUP B OFFENSES	Offenses	Rate per	Clearances	% of offenses
		1000.0		cleared
Bad Checks (90A)	0	0.0	0	0.0
Curfew/Loitering/Vagrancy Violations (90B)	0	0.0	0	0.0
Disorderly Conduct (90C)	0	0.0	0	0.0
Driving Under The Influence (90D)	0	0.0	0	0.0
Drunkenness (90E)	0	0.0	0	0.0
Family Offenses (Nonviolent) (90F)	0	0.0	0	0.0
Liquor Law Violations (90G)	0	0.0	0	0.0
Peeping Tom (90H)	0	0.0	0	0.0
Runaway (90I)	0	0.0	0	0.0
Trespass Of Real Property (90J)	0	0.0	0	0.0
All Other Offenses (90Z)	0	0.0	0	0.0

2007 Fall Term Campus Population	
Undergraduate Enrollment	200
Graduate Enrollment	0
Staff Personnel	8
Faculty Personnel	14
Security Personnel	0
Total Campus Population	222

## Tennessee Technology Center at Dickson

GROUP A OFFENSES	Offenses	Rate per	Clearances	% of Offenses
GROUP A OFFENSES	CHENSES	1.000	Cicarances	Cleared
HOMICIDE OFFENSES (Total)	0	0.0	0	0.0
Murder and Nonnegligent Manslaughter (09A)	0	0.0	0	0.0
Negligent Manslaughter (09B)	0	0.0	0	0.0
KIDNAPPING/ ABDUCTION (100)	0	0.0	0	0.0
SEX OFFENSES (FORCIBLE) (Total)	0	0.0	0	0.0
Forcible Rape (11A)	0	0.0	0	0.0
Forcible Sodomy (11B)	0	0.0	0	0.0
Sexual Assault With An Object (11C)	0	0.0	0	0.0
Forcible Fondling (11D)	0	0.0	0	0.0
ROBBERY(120)	0	0.0	0	0.0
ASSAULT OFFENSES (Total)	2	3.9	1	50.0
Aggravated Assault (13A)	0	0.0	0	0.0
Simple Assault (13B)	0	0.0	0	0.0
Intimidation (13C)	2	3.9	1	50.0
Stalking (13D)	0	0.0	0	0.0
ARSON (200)	0	0.0	0	0.0
EXTORTION/ BLACKMAIL (210)	0	0.0	0	0.0
BURGLARY/ BREAKING & ENTERING (220)	2	3.9	0	0.0
LARCENY/THEFT OFFENSES (Total)	0	0.0	0	0.0
Pocket-picking (23A)	0	0.0	0	0.0
Purse-snatching (23B)	0	0.0	0	0.0
Shoplifting (23C)	0	0.0	0	0.0
Theft From Building (23D)	0	0.0	0	0.0
From Coin Operated Machine or Device (23E)	0	0.0	0	0.0
Theft From Motor Vehicle (23F)	0	0.0	0	0.0
Theft of Motor Vehicle Parts/Accessories (23G)	0	0.0	0	0.0
All Other Larceny (23H)	0	0.0	0	0.0
MOTOR VEHICLE THEFT (240)	0	0.0	0	0.0
COUNTERFEITING/ FORGERY (250)	0	0.0	0	0.0
FRAUD OFFENSES (Total)	0	0.0	0	0.0
False Pretenses/Swindle/Confidence Game (26A)	0	0.0	0	0.0
Credit Card/Automatic Teller Fraud (26B)	0	0.0	0	0.0
Impersonation (26C)	0	0.0	0	0.0
Welfare Fraud (26D)	0	0.0	0	0.0
Wire Fraud (26E)	0	0.0	0	0.0
EMBEZZLEMENT (270)	0	0.0	0	0.0
STOLEN PROPERTY OFFENSES (280)	0	0.0	0	0.0
DESTRUCTION/ DAMAGE/ VANDALISM (290)	0	0.0	0	0.0
DRUG/NARCOTIC VIOLATIONS (Total)	0	0.0	0	0.0
Drugs/Narcotics Violations (35A)	0	0.0	0	0.0
Drug Equipment Violations (35B)	0	0.0	0	0.0

GROUP A OFFENSES	Offenses	Rate per	Clearances	% of Offenses
		1000.0		Cleared
SEX OFFENSES (NONFORCIBLE) (Total)	0	0.0	0	0.0
Incest (36A)	0	0.0	0	0.0
Statutory Rape (36B)	0	0.0	0	0.0
PORNOGRAPHY/ OBSCENE MATERIAL (370)	0	0.0	0	0.0
GAMBLING OFFENSES (Total)	0	0.0	0	0.0
Betting/Wagering (39A)	0	0.0	0	0.0
Operating/Promoting/Assisting Gambling (39B)	0	0.0	0	0.0
Gambling Equipment Violations (39C)	0	0.0	0	0.0
Sports Tampering (39D)	0	0.0	0	0.0
PROSTITUTION OFFENSES (Total)	0	0.0	0	0.0
Prostitution (40A)	0	0.0	0	0.0
Assisting or Promoting Prostitution (40B)	0	0.0	0	0.0
BRIBERY (510)	0	0.0	0	0.0
WEAPON LAW VIOLATIONS (520)	0	0.0	0	0.0

GROUP B OFFENSES	Offenses	Rate per	Clearances	% of offenses
		1000.0		cleared
Bad Checks (90A)	0	0.0	0	0.0
Curfew/Loitering/Vagrancy Violations (90B)	0	0.0	0	0.0
Disorderly Conduct (90C)	0	0.0	0	0.0
Driving Under The Influence (90D)	0	0.0	0	0.0
Drunkenness (90E)	0	0.0	0	0.0
Family Offenses (Nonviolent) (90F)	0	0.0	0	0.0
Liquor Law Violations (90G)	0	0.0	0	0.0
Peeping Tom (90H)	0	0.0	0	0.0
Runaway (90I)	0	0.0	0	0.0
Trespass Of Real Property (90J)	0	0.0	0	0.0
All Other Offenses (90Z)	0	0.0	0	0.0

2007 Fall Term Campus Population	
Undergraduate Enrollment	479
Graduate Enrollment	0
Staff Personnel	15
Faculty Personnel	23
Security Personnel	0
Total Campus Population	517

## Tennessee Technology Center at Elizabethton

GROUP A OFFENSES	Offenses	Rate per 1.000	Clearances	% of Offenses Cleared
HOMICIDE OFFENSES (Total)	0	,	0	
Murder and Nonnegligent Manslaughter (09A)	0		-	
Negligent Manslaughter (09B)	0		0	
KIDNAPPING/ ABDUCTION (100)	0		-	0.0
SEX OFFENSES (FORCIBLE) (Total)	0	0.0	0	
Forcible Rape (11A)	0		0	
Forcible Sodomy (11B)	0	0.0	0	0.0
Sexual Assault With An Object (11C)	0	0.0	0	0.0
Forcible Fondling (11D)	0	0.0	0	0.0
ROBBERY(120)	0	0.0	0	0.0
ASSAULT OFFENSES (Total)	0	0.0	0	0.0
Aggravated Assault (13A)	0	0.0	0	0.0
Simple Assault (13B)	0	0.0	0	0.0
Intimidation (13C)	0	0.0	0	0.0
Stalking (13D)	0	0.0	0	0.0
ARSON (200)	0	0.0	0	0.0
EXTORTION/ BLACKMAIL (210)	0	0.0	0	0.0
BURGLARY/ BREAKING & ENTERING (220)	0	0.0	0	0.0
LARCENY/THEFT OFFENSES (Total)	1	2.2	0	0.0
Pocket-picking (23A)	0	0.0	0	0.0
Purse-snatching (23B)	0	0.0	0	0.0
Shoplifting (23C)	0		0	0.0
Theft From Building (23D)	1	2.2	0	0.0
From Coin Operated Machine or Device (23E)	0		0	0.0
Theft From Motor Vehicle (23F)	0		0	
Theft of Motor Vehicle Parts/Accessories (23G)	0		0	
All Other Larceny (23H)	0		0	
MOTOR VEHICLE THEFT (240)	0		0	
COUNTERFEITING/ FORGERY (250)	0		0	
FRAUD OFFENSES (Total)	0		0	
False Pretenses/Swindle/Confidence Game (26A)	0	0.0	0	0.0
Credit Card/Automatic Teller Fraud (26B)	0		0	
Impersonation (26C)	0		0	
Welfare Fraud (26D)	0		0	
Wire Fraud (26E)	0	0.0	0	0.0
EMBEZZLEMENT (270)	0	0.0	0	0.0
STOLEN PROPERTY OFFENSES (280)	0	0.0	0	0.0
DESTRUCTION/ DAMAGE/ VANDALISM (290)	0	0.0	0	0.0
DRUG/NARCOTIC VIOLATIONS (Total)	0		0	
Drugs/Narcotics Violations (35A)	0		0	0.0
Drug Equipment Violations (35B)	0		_	

GROUP A OFFENSES	Offenses	Rate per	Clearances	% of Offenses
		1000.0		Cleared
SEX OFFENSES (NONFORCIBLE) (Total)	0	0.0	0	0.0
Incest (36A)	0	0.0	0	0.0
Statutory Rape (36B)	0	0.0	0	0.0
PORNOGRAPHY/ OBSCENE MATERIAL (370)	0	0.0	0	0.0
GAMBLING OFFENSES (Total)	0	0.0	0	0.0
Betting/Wagering (39A)	0	0.0	0	0.0
Operating/Promoting/Assisting Gambling (39B)	0	0.0	0	0.0
Gambling Equipment Violations (39C)	0	0.0	0	0.0
Sports Tampering (39D)	0	0.0	0	0.0
PROSTITUTION OFFENSES (Total)	0	0.0	0	0.0
Prostitution (40A)	0	0.0	0	0.0
Assisting or Promoting Prostitution (40B)	0	0.0	0	0.0
BRIBERY (510)	0	0.0	0	0.0
WEAPON LAW VIOLATIONS (520)	0	0.0	0	0.0

GROUP B OFFENSES	Offenses	Rate per	Clearances	% of offenses
		1000.0		cleared
Bad Checks (90A)	0	0.0	0	0.0
Curfew/Loitering/Vagrancy Violations (90B)	0	0.0	0	0.0
Disorderly Conduct (90C)	0	0.0	0	0.0
Driving Under The Influence (90D)	0	0.0	0	0.0
Drunkenness (90E)	0	0.0	0	0.0
Family Offenses (Nonviolent) (90F)	0	0.0	0	0.0
Liquor Law Violations (90G)	0	0.0	0	0.0
Peeping Tom (90H)	0	0.0	0	0.0
Runaway (90I)	0	0.0	0	0.0
Trespass Of Real Property (90J)	0	0.0	0	0.0
All Other Offenses (90Z)	1	2.2	1	100.0

2007 Fall Term Campus Population	
Undergraduate Enrollment	419
Graduate Enrollment	0
Staff Personnel	19
Faculty Personnel	26
Security Personnel	0
Total Campus Population	464

## Tennessee Technology Center at Harriman

GROUP A OFFENSES	Offenses	Rate per	Clearances	% of Offenses
		1,000		Cleared
HOMICIDE OFFENSES (Total)	0	0.0	0	0.0
Murder and Nonnegligent Manslaughter (09A)	0	0.0		0.0
Negligent Manslaughter (09B)	0	0.0	0	0.0
KIDNAPPING/ ABDUCTION (100)	0	0.0	0	0.0
SEX OFFENSES (FORCIBLE) (Total)	0	0.0	0	0.0
Forcible Rape (11A)	0	0.0	0	0.0
Forcible Sodomy (11B)	0	0.0	0	0.0
Sexual Assault With An Object (11C)	0	0.0	0	0.0
Forcible Fondling (11D)	0	0.0	0	0.0
ROBBERY(120)	0	0.0	0	0.0
ASSAULT OFFENSES (Total)	0	0.0	0	0.0
Aggravated Assault (13A)	0	0.0	0	0.0
Simple Assault (13B)	0	0.0	0	0.0
Intimidation (13C)	0	0.0	0	0.0
Stalking (13D)	0	0.0	0	0.0
ARSON (200)	0	0.0	0	0.0
EXTORTION/ BLACKMAIL (210)	0	0.0	0	0.0
BURGLARY/ BREAKING & ENTERING (220)	0	0.0	0	0.0
LARCENY/THEFT OFFENSES (Total)	1	4.5	0	0.0
Pocket-picking (23A)	0	0.0	0	0.0
Purse-snatching (23B)	0	0.0	0	0.0
Shoplifting (23C)	0	0.0	0	0.0
Theft From Building (23D)	0	0.0	0	0.0
From Coin Operated Machine or Device (23E)	0	0.0	0	0.0
Theft From Motor Vehicle (23F)	0	0.0	0	0.0
Theft of Motor Vehicle Parts/Accessories (23G)	0	0.0	0	0.0
All Other Larceny (23H)	1	4.5	0	0.0
MOTOR VEHICLE THEFT (240)	0	0.0	0	0.0
COUNTERFEITING/ FORGERY (250)	0	0.0	0	0.0
FRAUD OFFENSES (Total)	0	0.0	0	0.0
False Pretenses/Swindle/Confidence Game (26A)	0	0.0	0	0.0
Credit Card/Automatic Teller Fraud (26B)	0	0.0	0	0.0
Impersonation (26C)	0	0.0	0	0.0
Welfare Fraud (26D)	0	0.0	0	0.0
Wire Fraud (26E)	0	0.0	0	0.0
EMBEZZLEMENT (270)	0	0.0	0	0.0
STOLEN PROPERTY OFFENSES (280)	0	0.0	0	0.0
DESTRUCTION/ DAMAGE/ VANDALISM (290)	0	0.0	0	0.0
DRUG/NARCOTIC VIOLATIONS (Total)	0	0.0	0	0.0
Drugs/Narcotics Violations (35A)	0	0.0	0	0.0
Drug Equipment Violations (35B)	0	0.0	0	0.0

GROUP A OFFENSES	Offenses	Rate per	Clearances	% of Offenses
		1000.0		Cleared
SEX OFFENSES (NONFORCIBLE) (Total)	0	0.0	0	0.0
Incest (36A)	0	0.0	0	0.0
Statutory Rape (36B)	0	0.0	0	0.0
PORNOGRAPHY/ OBSCENE MATERIAL (370)	0	0.0	0	0.0
GAMBLING OFFENSES (Total)	0	0.0	0	0.0
Betting/Wagering (39A)	0	0.0	0	0.0
Operating/Promoting/Assisting Gambling (39B)	0	0.0	0	0.0
Gambling Equipment Violations (39C)	0	0.0	0	0.0
Sports Tampering (39D)	0	0.0	0	0.0
PROSTITUTION OFFENSES (Total)	0	0.0	0	0.0
Prostitution (40A)	0	0.0	0	0.0
Assisting or Promoting Prostitution (40B)	0	0.0	0	0.0
BRIBERY (510)	0	0.0	0	0.0
WEAPON LAW VIOLATIONS (520)	0	0.0	0	0.0

GROUP B OFFENSES	Offenses	Rate per	Clearances	% of offenses
		1000.0		cleared
Bad Checks (90A)	0	0.0	0	0.0
Curfew/Loitering/Vagrancy Violations (90B)	0	0.0	0	0.0
Disorderly Conduct (90C)	0	0.0	0	0.0
Driving Under The Influence (90D)	0	0.0	0	0.0
Drunkenness (90E)	0	0.0	0	0.0
Family Offenses (Nonviolent) (90F)	0	0.0	0	0.0
Liquor Law Violations (90G)	0	0.0	0	0.0
Peeping Tom (90H)	0	0.0	0	0.0
Runaway (90I)	0	0.0	0	0.0
Trespass Of Real Property (90J)	0	0.0	0	0.0
All Other Offenses (90Z)	0	0.0	0	0.0

2007 Fall Term Campus Population	
Undergraduate Enrollment	198
Graduate Enrollment	0
Staff Personnel	9
Faculty Personnel	14
Security Personnel	0
Total Campus Population	221

## Tennessee Technology Center at Hartsville

GROUP A OFFENSES	Offenses	Rate per	Clearances	% of Offenses
		1,000		Cleared
HOMICIDE OFFENSES (Total)	0	0.0	0	0.0
Murder and Nonnegligent Manslaughter (09A)	0	0.0	0	0.0
Negligent Manslaughter (09B)	0	0.0	0	0.0
KIDNAPPING/ ABDUCTION (100)	0	0.0	0	0.0
SEX OFFENSES (FORCIBLE) (Total)	0	0.0	0	0.0
Forcible Rape (11A)	0	0.0	0	0.0
Forcible Sodomy (11B)	0	0.0	0	0.0
Sexual Assault With An Object (11C)	0	0.0	0	0.0
Forcible Fondling (11D)	0	0.0	0	0.0
ROBBERY(120)	0	0.0	0	0.0
ASSAULT OFFENSES (Total)	0	0.0	0	0.0
Aggravated Assault (13A)	0	0.0	0	0.0
Simple Assault (13B)	0	0.0	0	0.0
Intimidation (13C)	0	0.0	0	0.0
Stalking (13D)	0	0.0	0	0.0
ARSON (200)	0	0.0	0	0.0
EXTORTION/ BLACKMAIL (210)	0	0.0	0	0.0
BURGLARY/ BREAKING & ENTERING (220)	0	0.0	0	0.0
LARCENY/THEFT OFFENSES (Total)	0	0.0	0	0.0
Pocket-picking (23A)	0	0.0	0	0.0
Purse-snatching (23B)	0	0.0	0	0.0
Shoplifting (23C)	0	0.0	0	0.0
Theft From Building (23D)	0	0.0	0	0.0
From Coin Operated Machine or Device (23E)	0	0.0	0	0.0
Theft From Motor Vehicle (23F)	0	0.0	0	0.0
Theft of Motor Vehicle Parts/Accessories (23G)	0	0.0	0	0.0
All Other Larceny (23H)	0	0.0	0	0.0
MOTOR VEHICLE THEFT (240)	0	0.0	0	0.0
COUNTERFEITING/ FORGERY (250)	0	0.0	0	0.0
FRAUD OFFENSES (Total)	0	0.0	0	0.0
False Pretenses/Swindle/Confidence Game (26A)	0	0.0	-	0.0
Credit Card/Automatic Teller Fraud (26B)	0	0.0	0	0.0
Impersonation (26C)	0	0.0	-	0.0
Welfare Fraud (26D)	0	0.0	0	0.0
Wire Fraud (26E)	0	0.0	0	0.0
EMBEZZLEMENT (270)	0	0.0	0	0.0
STOLEN PROPERTY OFFENSES (280)	0	0.0	0	0.0
DESTRUCTION/ DAMAGE/ VANDALISM (290)	0	0.0	0	0.0
DRUG/NARCOTIC VIOLATIONS (Total)	0	0.0	0	0.0
Drugs/Narcotics Violations (35A)	0	0.0	0	0.0
Drug Equipment Violations (35B)	0	0.0	0	0.0

GROUP A OFFENSES	Offenses	Rate per	Clearances	% of Offenses
		1000.0		Cleared
SEX OFFENSES (NONFORCIBLE) (Total)	0	0.0	0	0.0
Incest (36A)	0	0.0	0	0.0
Statutory Rape (36B)	0	0.0	0	0.0
PORNOGRAPHY/ OBSCENE MATERIAL (370)	0	0.0	0	0.0
GAMBLING OFFENSES (Total)	0	0.0	0	0.0
Betting/Wagering (39A)	0	0.0	0	0.0
Operating/Promoting/Assisting Gambling (39B)	0	0.0	0	0.0
Gambling Equipment Violations (39C)	0	0.0	0	0.0
Sports Tampering (39D)	0	0.0	0	0.0
PROSTITUTION OFFENSES (Total)	0	0.0	0	0.0
Prostitution (40A)	0	0.0	0	0.0
Assisting or Promoting Prostitution (40B)	0	0.0	0	0.0
BRIBERY (510)	0	0.0	0	0.0
WEAPON LAW VIOLATIONS (520)	0	0.0	0	0.0

GROUP B OFFENSES	Offenses	Rate per	Clearances	% of offenses
		1000.0		cleared
Bad Checks (90A)	0	0.0	0	0.0
Curfew/Loitering/Vagrancy Violations (90B)	0	0.0	0	0.0
Disorderly Conduct (90C)	0	0.0	0	0.0
Driving Under The Influence (90D)	0	0.0	0	0.0
Drunkenness (90E)	0	0.0	0	0.0
Family Offenses (Nonviolent) (90F)	0	0.0	0	0.0
Liquor Law Violations (90G)	0	0.0	0	0.0
Peeping Tom (90H)	0	0.0	0	0.0
Runaway (90I)	0	0.0	0	0.0
Trespass Of Real Property (90J)	0	0.0	0	0.0
All Other Offenses (90Z)	0	0.0	0	0.0

2007 Fall Term Campus Population	
Undergraduate Enrollment	181
Graduate Enrollment	0
Staff Personnel	7
Faculty Personnel	13
Security Personnel	0
Total Campus Population	201

## Tennessee Technology Center at Hohenwald

GROUP A OFFENSES Offer	Offenses	Rate per	Clearances	% of Offenses
		1,000		Cleared
HOMICIDE OFFENSES (Total)	0	0.0	0	0.0
Murder and Nonnegligent Manslaughter (09A)	0	0.0	0	0.0
Negligent Manslaughter (09B)	0	0.0	0	0.0
KIDNAPPING/ ABDUCTION (100)	0	0.0	0	0.0
SEX OFFENSES (FORCIBLE) (Total)	0	0.0	0	0.0
Forcible Rape (11A)	0	0.0	0	0.0
Forcible Sodomy (11B)	0	0.0	0	0.0
Sexual Assault With An Object (11C)	0	0.0	0	0.0
Forcible Fondling (11D)	0	0.0	0	0.0
ROBBERY(120)	0	0.0	0	0.0
ASSAULT OFFENSES (Total)	0	0.0	0	0.0
Aggravated Assault (13A)	0	0.0	0	0.0
Simple Assault (13B)	0	0.0	-	0.0
Intimidation (13C)	0	0.0	0	0.0
Stalking (13D)	0	0.0	0	0.0
ARSON (200)	0		0	0.0
EXTORTION/ BLACKMAIL (210)	0	0.0	0	0.0
BURGLARY/ BREAKING & ENTERING (220)	0	0.0	0	0.0
LARCENY/THEFT OFFENSES (Total)	0	0.0	0	0.0
Pocket-picking (23A)	0	0.0	0	0.0
Purse-snatching (23B)	0	0.0	0	0.0
Shoplifting (23C)	0	0.0	0	0.0
Theft From Building (23D)	0		0	0.0
From Coin Operated Machine or Device (23E)	0	0.0	0	0.0
Theft From Motor Vehicle (23F)	0	0.0	0	0.0
Theft of Motor Vehicle Parts/Accessories (23G)	0	0.0	0	0.0
All Other Larceny (23H)	0		-	
MOTOR VEHICLE THEFT (240)	0		-	0.0
COUNTERFEITING/ FORGERY (250)	0	0.0	-	0.0
FRAUD OFFENSES (Total)	0	0.0	-	0.0
False Pretenses/Swindle/Confidence Game (26A)	0	0.0		
Credit Card/Automatic Teller Fraud (26B)	0		0	
Impersonation (26C)	0	0.0	-	
Welfare Fraud (26D)	0	0.0	0	0.0
Wire Fraud (26E)	0	0.0	0	0.0
EMBEZZLEMENT (270)	0	0.0	0	0.0
STOLEN PROPERTY OFFENSES (280)	0	0.0	0	0.0
DESTRUCTION/ DAMAGE/ VANDALISM (290)	0	0.0	0	0.0
DRUG/NARCOTIC VIOLATIONS (Total)	0	0.0	0	0.0
Drugs/Narcotics Violations (35A)	0	0.0	0	0.0
Drug Equipment Violations (35B)	0	0.0	0	0.0

GROUP A OFFENSES	Offenses	Rate per	Clearances	% of Offenses
		1000.0		Cleared
SEX OFFENSES (NONFORCIBLE) (Total)	0	0.0	0	0.0
Incest (36A)	0	0.0	0	0.0
Statutory Rape (36B)	0	0.0	0	0.0
PORNOGRAPHY/ OBSCENE MATERIAL (370)	0	0.0	0	0.0
GAMBLING OFFENSES (Total)	0	0.0	0	0.0
Betting/Wagering (39A)	0	0.0	0	0.0
Operating/Promoting/Assisting Gambling (39B)	0	0.0	0	0.0
Gambling Equipment Violations (39C)	0	0.0	0	0.0
Sports Tampering (39D)	0	0.0	0	0.0
PROSTITUTION OFFENSES (Total)	0	0.0	0	0.0
Prostitution (40A)	0	0.0	0	0.0
Assisting or Promoting Prostitution (40B)	0	0.0	0	0.0
BRIBERY (510)	0	0.0	0	0.0
WEAPON LAW VIOLATIONS (520)	0	0.0	0	0.0

GROUP B OFFENSES	Offenses	Rate per	Clearances	% of offenses
		1000.0		cleared
Bad Checks (90A)	0	0.0	0	0.0
Curfew/Loitering/Vagrancy Violations (90B)	0	0.0	0	0.0
Disorderly Conduct (90C)	0	0.0	0	0.0
Driving Under The Influence (90D)	0	0.0	0	0.0
Drunkenness (90E)	0	0.0	0	0.0
Family Offenses (Nonviolent) (90F)	0	0.0	0	0.0
Liquor Law Violations (90G)	0	0.0	0	0.0
Peeping Tom (90H)	0	0.0	0	0.0
Runaway (90I)	0	0.0	0	0.0
Trespass Of Real Property (90J)	0	0.0	0	0.0
All Other Offenses (90Z)	0	0.0	0	0.0

2007 Fall Term Campus Population	
Undergraduate Enrollment	379
Graduate Enrollment	0
Staff Personnel	21
Faculty Personnel	27
Security Personnel	0
Total Campus Population	427

## Tennessee Technology Center at Jacksboro

GROUP A OFFENSES	Offenses	Rate per	Clearances	% of Offenses
	011011303	1.000	Cicarances	Cleared
HOMICIDE OFFENSES (Total)	0	0.0	0	0.0
Murder and Nonnegligent Manslaughter (09A)	0	0.0	0	0.0
Negligent Manslaughter (09B)	0	0.0	0	0.0
KIDNAPPING/ ABDUCTION (100)	0	0.0	0	0.0
SEX OFFENSES (FORCIBLE) (Total)	0	0.0	0	0.0
Forcible Rape (11A)	0	0.0	0	0.0
Forcible Sodomy (11B)	0	0.0	0	0.0
Sexual Assault With An Object (11C)	0	0.0	0	0.0
Forcible Fondling (11D)	0	0.0	0	0.0
ROBBERY(120)	0	0.0	0	0.0
ASSAULT OFFENSES (Total)	0	0.0	0	0.0
Aggravated Assault (13A)	0	0.0	0	0.0
Simple Assault (13B)	0	0.0	0	0.0
Intimidation (13C)	0	0.0	0	0.0
Stalking (13D)	0	0.0	0	0.0
ARSON (200)	0	0.0	0	0.0
EXTORTION/ BLACKMAIL (210)	0	0.0	0	0.0
BURGLARY/ BREAKING & ENTERING (220)	0	0.0	0	0.0
LARCENY/THEFT OFFENSES (Total)	0	0.0	0	0.0
Pocket-picking (23A)	0	0.0	0	0.0
Purse-snatching (23B)	0	0.0	0	0.0
Shoplifting (23C)	0	0.0	0	0.0
Theft From Building (23D)	0	0.0	0	0.0
From Coin Operated Machine or Device (23E)	0	0.0	0	0.0
Theft From Motor Vehicle (23F)	0	0.0	0	0.0
Theft of Motor Vehicle Parts/Accessories (23G)	0	0.0	0	0.0
All Other Larceny (23H)	0	0.0	0	0.0
MOTOR VEHICLE THEFT (240)	0	0.0	0	0.0
COUNTERFEITING/ FORGERY (250)	0	0.0	0	0.0
FRAUD OFFENSES (Total)	0	0.0	0	0.0
False Pretenses/Swindle/Confidence Game (26A)	0	0.0	0	0.0
Credit Card/Automatic Teller Fraud (26B)	0	0.0	0	0.0
Impersonation (26C)	0	0.0	0	0.0
Welfare Fraud (26D)	0	0.0	0	0.0
Wire Fraud (26E)	0	0.0	0	0.0
EMBEZZLEMENT (270)	0	0.0	0	0.0
STOLEN PROPERTY OFFENSES (280)	0	0.0	0	0.0
DESTRUCTION/ DAMAGE/ VANDALISM (290)	0	0.0	0	0.0
DRUG/NARCOTIC VIOLATIONS (Total)	0	0.0	0	0.0
Drugs/Narcotics Violations (35A)	0	0.0	0	0.0
Drug Equipment Violations (35B)	0	0.0	0	0.0

GROUP A OFFENSES	Offenses	Rate per	Clearances	% of Offenses
		1000.0		Cleared
SEX OFFENSES (NONFORCIBLE) (Total)	0	0.0	0	0.0
Incest (36A)	0	0.0	0	0.0
Statutory Rape (36B)	0	0.0	0	0.0
PORNOGRAPHY/ OBSCENE MATERIAL (370)	0	0.0	0	0.0
GAMBLING OFFENSES (Total)	0	0.0	0	0.0
Betting/Wagering (39A)	0	0.0	0	0.0
Operating/Promoting/Assisting Gambling (39B)	0	0.0	0	0.0
Gambling Equipment Violations (39C)	0	0.0	0	0.0
Sports Tampering (39D)	0	0.0	0	0.0
PROSTITUTION OFFENSES (Total)	0	0.0	0	0.0
Prostitution (40A)	0	0.0	0	0.0
Assisting or Promoting Prostitution (40B)	0	0.0	0	0.0
BRIBERY (510)	0	0.0	0	0.0
WEAPON LAW VIOLATIONS (520)	0	0.0	0	0.0

GROUP B OFFENSES	Offenses	Rate per	Clearances	% of offenses
		1000.0		cleared
Bad Checks (90A)	0	0.0	0	0.0
Curfew/Loitering/Vagrancy Violations (90B)	0	0.0	0	0.0
Disorderly Conduct (90C)	0	0.0	0	0.0
Driving Under The Influence (90D)	0	0.0	0	0.0
Drunkenness (90E)	0	0.0	0	0.0
Family Offenses (Nonviolent) (90F)	0	0.0	0	0.0
Liquor Law Violations (90G)	0	0.0	0	0.0
Peeping Tom (90H)	0	0.0	0	0.0
Runaway (90I)	0	0.0	0	0.0
Trespass Of Real Property (90J)	0	0.0	0	0.0
All Other Offenses (90Z)	0	0.0	0	0.0

2007 Fall Term Campus Population	
Undergraduate Enrollment	147
Graduate Enrollment	0
Staff Personnel	8
Faculty Personnel	9
Security Personnel	1
Total Campus Population	165

## Tennessee Technology Center at Jackson

GROUP A OFFENSES	Offenses	Rate per	Clearances	% of Offenses
	Chonoco	1.000	Cicaranoco	Cleared
HOMICIDE OFFENSES (Total)	0	0.0	0	0.0
Murder and Nonnegligent Manslaughter (09A)	0	0.0	0	0.0
Negligent Manslaughter (09B)	0	0.0	0	0.0
KIDNAPPING/ ABDUCTION (100)	0	0.0	0	0.0
SEX OFFENSES (FORCIBLE) (Total)	0	0.0	0	0.0
Forcible Rape (11A)	0	0.0	0	0.0
Forcible Sodomy (11B)	0	0.0	0	0.0
Sexual Assault With An Object (11C)	0	0.0	0	0.0
Forcible Fondling (11D)	0	0.0	0	0.0
ROBBERY(120)	0	0.0	0	0.0
ASSAULT OFFENSES (Total)	0	0.0	0	0.0
Aggravated Assault (13A)	0	0.0	0	0.0
Simple Assault (13B)	0	0.0	0	0.0
Intimidation (13C)	0	0.0	0	0.0
Stalking (13D)	0	0.0	0	0.0
ARSON (200)	0	0.0	0	0.0
EXTORTION/ BLACKMAIL (210)	0	0.0	0	0.0
BURGLARY/ BREAKING & ENTERING (220)	0	0.0	0	0.0
LARCENY/THEFT OFFENSES (Total)	2	3.5	0	0.0
Pocket-picking (23A)	0	0.0	0	0.0
Purse-snatching (23B)	0	0.0	0	0.0
Shoplifting (23C)	0	0.0	0	0.0
Theft From Building (23D)	0	0.0	0	0.0
From Coin Operated Machine or Device (23E)	0	0.0	0	0.0
Theft From Motor Vehicle (23F)	0	0.0	0	0.0
Theft of Motor Vehicle Parts/Accessories (23G)	2	3.5	0	0.0
All Other Larceny (23H)	0	0.0	0	0.0
MOTOR VEHICLE THEFT (240)	0	0.0	0	0.0
COUNTERFEITING/ FORGERY (250)	0	0.0	0	0.0
FRAUD OFFENSES (Total)	2	3.5	0	0.0
False Pretenses/Swindle/Confidence Game (26A)	1	1.8	0	0.0
Credit Card/Automatic Teller Fraud (26B)	1	1.8	0	0.0
Impersonation (26C)	0	0.0	0	0.0
Welfare Fraud (26D)	0	0.0	0	0.0
Wire Fraud (26E)	0	0.0	0	0.0
EMBEZZLEMENT (270)	0	0.0	0	0.0
STOLEN PROPERTY OFFENSES (280)	0	0.0	0	0.0
DESTRUCTION/ DAMAGE/ VANDALISM (290)	1	1.8	0	0.0
DRUG/NARCOTIC VIOLATIONS (Total)	0	0.0	0	0.0
Drugs/Narcotics Violations (35A)	0	0.0	0	0.0
Drug Equipment Violations (35B)	0	0.0	0	0.0

GROUP A OFFENSES	Offenses	Rate per	Clearances	% of Offenses
		1000.0		Cleared
SEX OFFENSES (NONFORCIBLE) (Total)	0	0.0	0	0.0
Incest (36A)	0	0.0	0	0.0
Statutory Rape (36B)	0	0.0	0	0.0
PORNOGRAPHY/ OBSCENE MATERIAL (370)	0	0.0	0	0.0
GAMBLING OFFENSES (Total)	0	0.0	0	0.0
Betting/Wagering (39A)	0	0.0	0	0.0
Operating/Promoting/Assisting Gambling (39B)	0	0.0	0	0.0
Gambling Equipment Violations (39C)	0	0.0	0	0.0
Sports Tampering (39D)	0	0.0	0	0.0
PROSTITUTION OFFENSES (Total)	0	0.0	0	0.0
Prostitution (40A)	0	0.0	0	0.0
Assisting or Promoting Prostitution (40B)	0	0.0	0	0.0
BRIBERY (510)	0	0.0	0	0.0
WEAPON LAW VIOLATIONS (520)	0	0.0	0	0.0

GROUP B OFFENSES	Offenses	Rate per	Clearances	% of offenses
		1000.0		cleared
Bad Checks (90A)	0	0.0	0	0.0
Curfew/Loitering/Vagrancy Violations (90B)	0	0.0	0	0.0
Disorderly Conduct (90C)	0	0.0	0	0.0
Driving Under The Influence (90D)	0	0.0	0	0.0
Drunkenness (90E)	0	0.0	0	0.0
Family Offenses (Nonviolent) (90F)	0	0.0	0	0.0
Liquor Law Violations (90G)	0	0.0	0	0.0
Peeping Tom (90H)	0	0.0	0	0.0
Runaway (90I)	0	0.0	0	0.0
Trespass Of Real Property (90J)	0	0.0	0	0.0
All Other Offenses (90Z)	0	0.0	0	0.0

2007 Fall Term Campus Population	
Undergraduate Enrollment	510
Graduate Enrollment	0
Staff Personnel	26
Faculty Personnel	33
Security Personnel	0
Total Campus Population	569

## Tennessee Technology Center at Knoxville

GROUP A OFFENSES	Offenses	Rate per	Clearances	% of Offenses
GROUP A OFFENSES	CHENSES	1.000	Clearances	Cleared
HOMICIDE OFFENSES (Total)	0	0.0	0	0.0
Murder and Nonnegligent Manslaughter (09A)	0	0.0	-	0.0
Negligent Manslaughter (09B)	0	0.0	0	0.0
KIDNAPPING/ ABDUCTION (100)	0	0.0	0	0.0
SEX OFFENSES (FORCIBLE) (Total)	0	0.0	0	0.0
Forcible Rape (11A)	0	0.0	0	0.0
Forcible Sodomy (11B)	0	0.0	0	0.0
Sexual Assault With An Object (11C)	0	0.0	0	0.0
Forcible Fondling (11D)	0	0.0	0	0.0
ROBBERY(120)	0	0.0	0	0.0
ASSAULT OFFENSES (Total)	1	1.6	0	0.0
Aggravated Assault (13A)	0	0.0	0	0.0
Simple Assault (13B)	0	0.0	0	0.0
Intimidation (13C)	1	1.6	0	0.0
Stalking (13D)	0	0.0	0	0.0
ARSON (200)	0	0.0	0	0.0
EXTORTION/ BLACKMAIL (210)	0	0.0	0	0.0
BURGLARY/ BREAKING & ENTERING (220)	0	0.0	0	0.0
LARCENY/THEFT OFFENSES (Total)	4	6.5	0	0.0
Pocket-picking (23A)	0	0.0	0	0.0
Purse-snatching (23B)	0	0.0	0	0.0
Shoplifting (23C)	0	0.0	0	0.0
Theft From Building (23D)	1	1.6	0	0.0
From Coin Operated Machine or Device (23E)	0	0.0	0	0.0
Theft From Motor Vehicle (23F)	1	1.6	0	0.0
Theft of Motor Vehicle Parts/Accessories (23G)	2	3.2	0	0.0
All Other Larceny (23H)	0	0.0	0	0.0
MOTOR VEHICLE THEFT (240)	0	0.0	0	0.0
COUNTERFEITING/ FORGERY (250)	0	0.0	0	0.0
FRAUD OFFENSES (Total)	0	0.0	0	0.0
False Pretenses/Swindle/Confidence Game (26A)	0	0.0	0	0.0
Credit Card/Automatic Teller Fraud (26B)	0	0.0	0	0.0
Impersonation (26C)	0	0.0	0	0.0
Welfare Fraud (26D)	0	0.0	0	0.0
Wire Fraud (26E)	0	0.0	0	0.0
EMBEZZLEMENT (270)	0	0.0	0	0.0
STOLEN PROPERTY OFFENSES (280)	0	0.0	0	0.0
DESTRUCTION/ DAMAGE/ VANDALISM (290)	1	1.6	0	0.0
DRUG/NARCOTIC VIOLATIONS (Total)	0	0.0	0	0.0
Drugs/Narcotics Violations (35A)	0	0.0	0	0.0
Drug Equipment Violations (35B)	0	0.0	0	0.0

GROUP A OFFENSES	Offenses	Rate per	Clearances	% of Offenses
		1000.0		Cleared
SEX OFFENSES (NONFORCIBLE) (Total)	0	0.0	0	0.0
Incest (36A)	0	0.0	0	0.0
Statutory Rape (36B)	0	0.0	0	0.0
PORNOGRAPHY/ OBSCENE MATERIAL (370)	0	0.0	0	0.0
GAMBLING OFFENSES (Total)	0	0.0	0	0.0
Betting/Wagering (39A)	0	0.0	0	0.0
Operating/Promoting/Assisting Gambling (39B)	0	0.0	0	0.0
Gambling Equipment Violations (39C)	0	0.0	0	0.0
Sports Tampering (39D)	0	0.0	0	0.0
PROSTITUTION OFFENSES (Total)	0	0.0	0	0.0
Prostitution (40A)	0	0.0	0	0.0
Assisting or Promoting Prostitution (40B)	0	0.0	0	0.0
BRIBERY (510)	0	0.0	0	0.0
WEAPON LAW VIOLATIONS (520)	0	0.0	0	0.0

GROUP B OFFENSES	Offenses	Rate per	Clearances	% of offenses
		1000.0		cleared
Bad Checks (90A)	0	0.0	0	0.0
Curfew/Loitering/Vagrancy Violations (90B)	0	0.0	0	0.0
Disorderly Conduct (90C)	0	0.0	0	0.0
Driving Under The Influence (90D)	0	0.0	0	0.0
Drunkenness (90E)	0	0.0	0	0.0
Family Offenses (Nonviolent) (90F)	0	0.0	0	0.0
Liquor Law Violations (90G)	0	0.0	0	0.0
Peeping Tom (90H)	0	0.0	0	0.0
Runaway (90I)	0	0.0	0	0.0
Trespass Of Real Property (90J)	0	0.0	0	0.0
All Other Offenses (90Z)	0	0.0	0	0.0

2007 Fall Term Campus Population	
Undergraduate Enrollment	578
Graduate Enrollment	0
Staff Personnel	12
Faculty Personnel	28
Security Personnel	2
Total Campus Population	620

## Tennessee Technology Center at Livingston

GROUP A OFFENSES	Offenses	Rate per	Clearances	% of Offenses
		1,000		Cleared
HOMICIDE OFFENSES (Total)	0		0	
Murder and Nonnegligent Manslaughter (09A)	0	0.0	-	0.0
Negligent Manslaughter (09B)	0	0.0	0	0.0
KIDNAPPING/ ABDUCTION (100)	0	0.0	0	
SEX OFFENSES (FORCIBLE) (Total)	0		0	0.0
Forcible Rape (11A)	0		0	0.0
Forcible Sodomy (11B)	0		0	
Sexual Assault With An Object (11C)	0	0.0	0	
Forcible Fondling (11D)	0	0.0	0	0.0
ROBBERY(120)	0		0	0.0
ASSAULT OFFENSES (Total)	0	0.0	0	0.0
Aggravated Assault (13A)	0	0.0	0	0.0
Simple Assault (13B)	0	0.0	0	0.0
Intimidation (13C)	0	0.0	0	0.0
Stalking (13D)	0	0.0	0	0.0
ARSON (200)	0	0.0	0	0.0
EXTORTION/ BLACKMAIL (210)	0	0.0	0	0.0
BURGLARY/ BREAKING & ENTERING (220)	0	0.0	0	0.0
LARCENY/THEFT OFFENSES (Total)	0	0.0	0	0.0
Pocket-picking (23A)	0	0.0	0	0.0
Purse-snatching (23B)	0	0.0	0	0.0
Shoplifting (23C)	0	0.0	0	0.0
Theft From Building (23D)	0	0.0	0	0.0
From Coin Operated Machine or Device (23E)	0	0.0	0	0.0
Theft From Motor Vehicle (23F)	0	0.0	0	0.0
Theft of Motor Vehicle Parts/Accessories (23G)	0	0.0	0	0.0
All Other Larceny (23H)	0	0.0	0	0.0
MOTOR VEHICLE THEFT (240)	0	0.0	0	0.0
COUNTERFEITING/ FORGERY (250)	0	0.0	0	0.0
FRAUD OFFENSES (Total)	0	0.0	0	0.0
False Pretenses/Swindle/Confidence Game (26A)	0	0.0	0	0.0
Credit Card/Automatic Teller Fraud (26B)	0	0.0	0	0.0
Impersonation (26C)	0		0	0.0
Welfare Fraud (26D)	0	0.0	0	0.0
Wire Fraud (26E)	0	0.0	0	0.0
EMBEZZLEMENT (270)	0	0.0	0	0.0
STOLEN PROPERTY OFFENSES (280)	0	0.0	0	0.0
DESTRUCTION/ DAMAGE/ VANDALISM (290)	0	0.0	0	0.0
DRUG/NARCOTIC VIOLATIONS (Total)	1	3.0	0	0.0
Drugs/Narcotics Violations (35A)	1	3.0	0	0.0
Drug Equipment Violations (35B)	0	0.0	0	0.0

GROUP A OFFENSES	Offenses	Rate per	Clearances	% of Offenses
		1000.0		Cleared
SEX OFFENSES (NONFORCIBLE) (Total)	0	0.0	0	0.0
Incest (36A)	0	0.0	0	0.0
Statutory Rape (36B)	0	0.0	0	0.0
PORNOGRAPHY/ OBSCENE MATERIAL (370)	0	0.0	0	0.0
GAMBLING OFFENSES (Total)	0	0.0	0	0.0
Betting/Wagering (39A)	0	0.0	0	0.0
Operating/Promoting/Assisting Gambling (39B)	0	0.0	0	0.0
Gambling Equipment Violations (39C)	0	0.0	0	0.0
Sports Tampering (39D)	0	0.0	0	0.0
PROSTITUTION OFFENSES (Total)	0	0.0	0	0.0
Prostitution (40A)	0	0.0	0	0.0
Assisting or Promoting Prostitution (40B)	0	0.0	0	0.0
BRIBERY (510)	0	0.0	0	0.0
WEAPON LAW VIOLATIONS (520)	0	0.0	0	0.0

GROUP B OFFENSES	Offenses	Rate per	Clearances	% of offenses
		1000.0		cleared
Bad Checks (90A)	0	0.0	0	0.0
Curfew/Loitering/Vagrancy Violations (90B)	0	0.0	0	0.0
Disorderly Conduct (90C)	0	0.0	0	0.0
Driving Under The Influence (90D)	0	0.0	0	0.0
Drunkenness (90E)	0	0.0	0	0.0
Family Offenses (Nonviolent) (90F)	0	0.0	0	0.0
Liquor Law Violations (90G)	0	0.0	0	0.0
Peeping Tom (90H)	0	0.0	0	0.0
Runaway (90I)	0	0.0	0	0.0
Trespass Of Real Property (90J)	0	0.0	0	0.0
All Other Offenses (90Z)	0	0.0	0	0.0

2007 Fall Term Campus Population	
Undergraduate Enrollment	299
Graduate Enrollment	0
Staff Personnel	12
Faculty Personnel	19
Security Personnel	0
Total Campus Population	330

## Tennessee Technology Center at McKenzie

GROUP A OFFENSES	Offenses	Rate per	Clearances	% of Offenses
		1000.0		Cleared
HOMICIDE OFFENSES (Total)	0	0.0	0	
Murder and Nonnegligent Manslaughter (09A)	0	0.0	-	
Negligent Manslaughter (09B)	0	0.0	0	0.0
KIDNAPPING/ ABDUCTION (100)	0	0.0	0	0.0
SEX OFFENSES (FORCIBLE) (Total)	0	0.0	0	0.0
Forcible Rape (11A)	0	0.0	0	
Forcible Sodomy (11B)	0	0.0	0	0.0
Sexual Assault With An Object (11C)	0	0.0	0	0.0
Forcible Fondling (11D)	0	0.0	0	0.0
ROBBERY(120)	0	0.0	0	0.0
ASSAULT OFFENSES (Total)	0	0.0	0	0.0
Aggravated Assault (13A)	0	0.0	0	0.0
Simple Assault (13B)	0	0.0	0	0.0
Intimidation (13C)	0	0.0	0	0.0
Stalking (13D)	0	0.0	0	0.0
ARSON (200)	0	0.0	0	0.0
EXTORTION/ BLACKMAIL (210)	0	0.0	0	0.0
BURGLARY/ BREAKING & ENTERING (220)	0	0.0	0	0.0
LARCENY/THEFT OFFENSES (Total)	0	0.0	0	0.0
Pocket-picking (23A)	0	0.0	0	0.0
Purse-snatching (23B)	0	0.0	0	0.0
Shoplifting (23C)	0	0.0	0	0.0
Theft From Building (23D)	0	0.0	0	0.0
From Coin Operated Machine or Device (23E)	0	0.0	0	0.0
Theft From Motor Vehicle (23F)	0	0.0	0	0.0
Theft of Motor Vehicle Parts/Accessories (23G)	0	0.0	0	0.0
All Other Larceny (23H)	0	0.0	0	0.0
MOTOR VEHICLE THEFT (240)	0	0.0	0	0.0
COUNTERFEITING/ FORGERY (250)	0	0.0	0	0.0
FRAUD OFFENSES (Total)	0	0.0	0	0.0
False Pretenses/Swindle/Confidence Game (26A)	0	0.0	0	0.0
Credit Card/Automatic Teller Fraud (26B)	0	0.0	0	0.0
Impersonation (26C)	0	0.0	0	0.0
Welfare Fraud (26D)	0	0.0	0	0.0
Wire Fraud (26E)	0	0.0	0	0.0
EMBEZZLEMENT (270)	0	0.0	0	0.0
STOLEN PROPERTY OFFENSES (280)	0	0.0	0	0.0
DESTRUCTION/ DAMAGE/ VANDALISM (290)	0	0.0	0	0.0
DRUG/NARCOTIC VIOLATIONS (Total)	0	0.0	0	0.0
Drugs/Narcotics Violations (35A)	0	0.0	0	0.0
Drug Equipment Violations (35B)	0	0.0	0	0.0

GROUP A OFFENSES	Offenses	Rate per	Clearances	% of Offenses
		1000.0		Cleared
SEX OFFENSES (NONFORCIBLE) (Total)	0	0.0	0	0.0
Incest (36A)	0	0.0	0	0.0
Statutory Rape (36B)	0	0.0	0	0.0
PORNOGRAPHY/ OBSCENE MATERIAL (370)	0	0.0	0	0.0
GAMBLING OFFENSES (Total)	0	0.0	0	0.0
Betting/Wagering (39A)	0	0.0	0	0.0
Operating/Promoting/Assisting Gambling (39B)	0	0.0	0	0.0
Gambling Equipment Violations (39C)	0	0.0	0	0.0
Sports Tampering (39D)	0	0.0	0	0.0
PROSTITUTION OFFENSES (Total)	0	0.0	0	0.0
Prostitution (40A)	0	0.0	0	0.0
Assisting or Promoting Prostitution (40B)	0	0.0	0	0.0
BRIBERY (510)	0	0.0	0	0.0
WEAPON LAW VIOLATIONS (520)	0	0.0	0	0.0

GROUP B OFFENSES	Offenses	Rate per	Clearances	% of offenses
		1000.0		cleared
Bad Checks (90A)	0	0.0	0	0.0
Curfew/Loitering/Vagrancy Violations (90B)	0	0.0	0	0.0
Disorderly Conduct (90C)	0	0.0	0	0.0
Driving Under The Influence (90D)	0	0.0	0	0.0
Drunkenness (90E)	0	0.0	0	0.0
Family Offenses (Nonviolent) (90F)	0	0.0	0	0.0
Liquor Law Violations (90G)	0	0.0	0	0.0
Peeping Tom (90H)	0	0.0	0	0.0
Runaway (90I)	0	0.0	0	0.0
Trespass Of Real Property (90J)	0	0.0	0	0.0
All Other Offenses (90Z)	0	0.0	0	0.0

2007 Fall Term Campus Population	
Undergraduate Enrollment	238
Graduate Enrollment	0
Staff Personnel	5
Faculty Personnel	18
Security Personnel	0
Total Campus Population	261

## Tennessee Technology Center at McMinnville

GROUP A OFFENSES	Offenses	Rate per	Clearances	% of Offenses
		1000.0		Cleared
HOMICIDE OFFENSES (Total)	0	0.0	-	
Murder and Nonnegligent Manslaughter (09A)	0	0.0	-	0.0
Negligent Manslaughter (09B)	0	0.0	0	0.0
KIDNAPPING/ ABDUCTION (100)	0	0.0	0	0.0
SEX OFFENSES (FORCIBLE) (Total)	0	0.0	0	0.0
Forcible Rape (11A)	0	0.0	0	0.0
Forcible Sodomy (11B)	0	0.0	0	0.0
Sexual Assault With An Object (11C)	0	0.0	0	0.0
Forcible Fondling (11D)	0	0.0	0	0.0
ROBBERY(120)	0	0.0	0	0.0
ASSAULT OFFENSES (Total)	0	0.0	0	0.0
Aggravated Assault (13A)	0	0.0	0	0.0
Simple Assault (13B)	0	0.0	0	0.0
Intimidation (13C)	0	0.0	0	0.0
Stalking (13D)	0	0.0	0	0.0
ARSON (200)	0	0.0	0	0.0
EXTORTION/ BLACKMAIL (210)	0	0.0	0	0.0
BURGLARY/ BREAKING & ENTERING (220)	0	0.0	0	0.0
LARCENY/THEFT OFFENSES (Total)	0	0.0	0	0.0
Pocket-picking (23A)	0	0.0	0	0.0
Purse-snatching (23B)	0	0.0	0	0.0
Shoplifting (23C)	0	0.0	0	0.0
Theft From Building (23D)	0	0.0	0	0.0
From Coin Operated Machine or Device (23E)	0	0.0	0	0.0
Theft From Motor Vehicle (23F)	0	0.0	0	0.0
Theft of Motor Vehicle Parts/Accessories (23G)	0	0.0	0	0.0
All Other Larceny (23H)	0	0.0	0	0.0
MOTOR VEHICLE THEFT (240)	0	0.0	0	0.0
COUNTERFEITING/ FORGERY (250)	0	0.0	0	0.0
FRAUD OFFENSES (Total)	0	0.0	0	0.0
False Pretenses/Swindle/Confidence Game (26A)	0	0.0	0	0.0
Credit Card/Automatic Teller Fraud (26B)	0	0.0	0	0.0
Impersonation (26C)	0	0.0	0	0.0
Welfare Fraud (26D)	0	0.0	0	0.0
Wire Fraud (26E)	0	0.0	0	0.0
EMBEZZLEMENT (270)	0	0.0	0	0.0
STOLEN PROPERTY OFFENSES (280)	0	0.0	0	0.0
DESTRUCTION/ DAMAGE/ VANDALISM (290)	0	0.0	0	0.0
DRUG/NARCOTIC VIOLATIONS (Total)	0	0.0	0	0.0
Drugs/Narcotics Violations (35A)	0	0.0	0	0.0
Drug Equipment Violations (35B)	0	0.0	0	0.0

GROUP A OFFENSES	Offenses	Rate per	Clearances	% of Offenses
		1000.0		Cleared
SEX OFFENSES (NONFORCIBLE) (Total)	0	0.0	0	0.0
Incest (36A)	0	0.0	0	0.0
Statutory Rape (36B)	0	0.0	0	0.0
PORNOGRAPHY/ OBSCENE MATERIAL (370)	0	0.0	0	0.0
GAMBLING OFFENSES (Total)	0	0.0	0	0.0
Betting/Wagering (39A)	0	0.0	0	0.0
Operating/Promoting/Assisting Gambling (39B)	0	0.0	0	0.0
Gambling Equipment Violations (39C)	0	0.0	0	0.0
Sports Tampering (39D)	0	0.0	0	0.0
PROSTITUTION OFFENSES (Total)	0	0.0	0	0.0
Prostitution (40A)	0	0.0	0	0.0
Assisting or Promoting Prostitution (40B)	0	0.0	0	0.0
BRIBERY (510)	0	0.0	0	0.0
WEAPON LAW VIOLATIONS (520)	0	0.0	0	0.0

GROUP B OFFENSES	Offenses	Rate per	Clearances	% of offenses
		1000.0		cleared
Bad Checks (90A)	0	0.0	0	0.0
Curfew/Loitering/Vagrancy Violations (90B)	0	0.0	0	0.0
Disorderly Conduct (90C)	0	0.0	0	0.0
Driving Under The Influence (90D)	0	0.0	0	0.0
Drunkenness (90E)	0	0.0	0	0.0
Family Offenses (Nonviolent) (90F)	0	0.0	0	0.0
Liquor Law Violations (90G)	0	0.0	0	0.0
Peeping Tom (90H)	0	0.0	0	0.0
Runaway (90I)	0	0.0	0	0.0
Trespass Of Real Property (90J)	0	0.0	0	0.0
All Other Offenses (90Z)	0	0.0	0	0.0

2007 Fall Term Campus Population	
Undergraduate Enrollment	194
Graduate Enrollment	0
Staff Personnel	8
Faculty Personnel	12
Security Personnel	0
Total Campus Population	214

## Tennessee Technology Center at Memphis

GROUP A OFFENSES	Offenses	Rate per	Clearances	% of Offenses
		1000.0		Cleared
HOMICIDE OFFENSES (Total)	0			
Murder and Nonnegligent Manslaughter (09A)	0			
Negligent Manslaughter (09B) KIDNAPPING/ ABDUCTION (100)	0		-	
SEX OFFENSES (FORCIBLE) (Total)	0		÷	0.0
Forcible Rape (11A)	0	0.0	0	
Forcible Sodomy (11B)	0		-	
Sexual Assault With An Object (11C)	0	0.0		0.0
Forcible Fondling (11D)	0	0.0	0	
ROBBERY(120)	0		-	
ASSAULT OFFENSES (Total)	9	10.6	-	11.1
Aggravated Assault (13A)	1	1.2	0	
Simple Assault (13B)	2	2.4	-	
Intimidation (13C)	6	7.1	1	16.7
Stalking (13D)	0	0.0	0	-
ARSON (200)	0		-	
EXTORTION/ BLACKMAIL (210)	0		-	
BURGLARY/ BREAKING & ENTERING (220)	1	1.2	0	0.0
LARCENY/THEFT OFFENSES (Total)	9	10.6	0	0.0
Pocket-picking (23A)	0	0.0	0	0.0
Purse-snatching (23B)	0	0.0	0	0.0
Shoplifting (23C)	0	0.0	0	0.0
Theft From Building (23D)	1	1.2	0	0.0
From Coin Operated Machine or Device (23E)	0	0.0	0	0.0
Theft From Motor Vehicle (23F)	3	3.5	0	0.0
Theft of Motor Vehicle Parts/Accessories (23G)	5	5.9	0	0.0
All Other Larceny (23H)	0		0	0.0
MOTOR VEHICLE THEFT (240)	2	2.4	0	0.0
COUNTERFEITING/ FORGERY (250)	0		0	0.0
FRAUD OFFENSES (Total)	0		-	
False Pretenses/Swindle/Confidence Game (26A)	0	0.0		0.0
Credit Card/Automatic Teller Fraud (26B)	0		0	
Impersonation (26C)	0			
Welfare Fraud (26D)	0	0.0	0	0.0
Wire Fraud (26E)	0	0.0	0	0.0
EMBEZZLEMENT (270)	0	0.0	0	0.0
STOLEN PROPERTY OFFENSES (280)	0	0.0	0	0.0
DESTRUCTION/ DAMAGE/ VANDALISM (290)	0	0.0	0	0.0
DRUG/NARCOTIC VIOLATIONS (Total)	1	1.2	_	
Drugs/Narcotics Violations (35A)	1	1.2		
Drug Equipment Violations (35B)	0	0.0		

GROUP A OFFENSES	Offenses	Rate per	Clearances	% of Offenses
		1000.0		Cleared
SEX OFFENSES (NONFORCIBLE) (Total)	0	0.0	0	0.0
Incest (36A)	0	0.0	0	0.0
Statutory Rape (36B)	0	0.0	0	0.0
PORNOGRAPHY/ OBSCENE MATERIAL (370)	0	0.0	0	0.0
GAMBLING OFFENSES (Total)	0	0.0	0	0.0
Betting/Wagering (39A)	0	0.0	0	0.0
Operating/Promoting/Assisting Gambling (39B)	0	0.0	0	0.0
Gambling Equipment Violations (39C)	0	0.0	0	0.0
Sports Tampering (39D)	0	0.0	0	0.0
PROSTITUTION OFFENSES (Total)	0	0.0	0	0.0
Prostitution (40A)	0	0.0	0	0.0
Assisting or Promoting Prostitution (40B)	0	0.0	0	0.0
BRIBERY (510)	0	0.0	0	0.0
WEAPON LAW VIOLATIONS (520)	0	0.0	0	0.0

GROUP B OFFENSES	Offenses	Rate per	Clearances	% of offenses
		1000.0		cleared
Bad Checks (90A)	0	0.0	0	0.0
Curfew/Loitering/Vagrancy Violations (90B)	0	0.0	0	0.0
Disorderly Conduct (90C)	0	0.0	0	0.0
Driving Under The Influence (90D)	0	0.0	0	0.0
Drunkenness (90E)	0	0.0	0	0.0
Family Offenses (Nonviolent) (90F)	0	0.0	0	0.0
Liquor Law Violations (90G)	0	0.0	0	0.0
Peeping Tom (90H)	0	0.0	0	0.0
Runaway (90I)	0	0.0	0	0.0
Trespass Of Real Property (90J)	0	0.0	0	0.0
All Other Offenses (90Z)	0	0.0	0	0.0

2007 Fall Term Campus Population	
Undergraduate Enrollment	783
Graduate Enrollment	0
Staff Personnel	16
Faculty Personnel	50
Security Personnel	2
Total Campus Population	851

## Tennessee Technology Center at Morristown

GROUP A OFFENSES	Offenses	Rate per 1000.0	Clearances	% of Offenses Cleared
HOMICIDE OFFENSES (Total)	0		0	Cleared 0.0
Murder and Nonnegligent Manslaughter (09A)	0	0.0		
Negligent Manslaughter (09A)	0	0.0	-	
KIDNAPPING/ ABDUCTION (100)	0			
SEX OFFENSES (FORCIBLE) (Total)	0	0.0	-	÷.•
Forcible Rape (11A)	0	0.0	-	0.0
Forcible Sodomy (11B)	0	0.0	-	0.0
Sexual Assault With An Object (11C)	0	0.0		0.0
Forcible Fondling (11D)	0	0.0	-	0.0
ROBBERY(120)	0		-	
ASSAULT OFFENSES (Total)	0	0.0	-	0.0
Aggravated Assault (13A)	0	0.0	0	0.0
Simple Assault (13B)	0	0.0	0	0.0
Intimidation (13C)	0	0.0	0	0.0
Stalking (13D)	0	0.0	0	0.0
ARSON (200)	0	0.0	0	0.0
EXTORTION/ BLACKMAIL (210)	0	0.0	0	0.0
BURGLARY/ BREAKING & ENTERING (220)	0	0.0	0	0.0
LARCENY/THEFT OFFENSES (Total)	1	1.5	0	0.0
Pocket-picking (23A)	0	0.0	0	0.0
Purse-snatching (23B)	0	0.0	0	0.0
Shoplifting (23C)	0	0.0	0	0.0
Theft From Building (23D)	1	1.5	0	0.0
From Coin Operated Machine or Device (23E)	0	0.0	0	0.0
Theft From Motor Vehicle (23F)	0	0.0	0	0.0
Theft of Motor Vehicle Parts/Accessories (23G)	0	0.0	0	0.0
All Other Larceny (23H)	0	0.0	0	0.0
MOTOR VEHICLE THEFT (240)	0	0.0		0.0
COUNTERFEITING/ FORGERY (250)	0	0.0	-	0.0
FRAUD OFFENSES (Total)	0			
False Pretenses/Swindle/Confidence Game (26A)	0	0.0	-	0.0
Credit Card/Automatic Teller Fraud (26B)	0	0.0		
Impersonation (26C)	0	0.0	-	
Welfare Fraud (26D)	0	0.0	0	0.0
Wire Fraud (26E)	0	0.0	0	0.0
EMBEZZLEMENT (270)	0	0.0	0	0.0
STOLEN PROPERTY OFFENSES (280)	0	0.0	0	0.0
DESTRUCTION/ DAMAGE/ VANDALISM (290)	0	0.0	0	0.0
DRUG/NARCOTIC VIOLATIONS (Total)	0	0.0	_	
Drugs/Narcotics Violations (35A)	0	0.0	_	0.0
Drug Equipment Violations (35B)	0	0.0	_	0.0

GROUP A OFFENSES	Offenses	Rate per	Clearances	% of Offenses
		1000.0		Cleared
SEX OFFENSES (NONFORCIBLE) (Total)	0	0.0	0	0.0
Incest (36A)	0	0.0	0	0.0
Statutory Rape (36B)	0	0.0	0	0.0
PORNOGRAPHY/ OBSCENE MATERIAL (370)	0	0.0	0	0.0
GAMBLING OFFENSES (Total)	0	0.0	0	0.0
Betting/Wagering (39A)	0	0.0	0	0.0
Operating/Promoting/Assisting Gambling (39B)	0	0.0	0	0.0
Gambling Equipment Violations (39C)	0	0.0	0	0.0
Sports Tampering (39D)	0	0.0	0	0.0
PROSTITUTION OFFENSES (Total)	0	0.0	0	0.0
Prostitution (40A)	0	0.0	0	0.0
Assisting or Promoting Prostitution (40B)	0	0.0	0	0.0
BRIBERY (510)	0	0.0	0	0.0
WEAPON LAW VIOLATIONS (520)	0	0.0	0	0.0

GROUP B OFFENSES	Offenses	Rate per	Clearances	% of offenses
		1000.0		cleared
Bad Checks (90A)	0	0.0	0	0.0
Curfew/Loitering/Vagrancy Violations (90B)	0	0.0	0	0.0
Disorderly Conduct (90C)	0	0.0	0	0.0
Driving Under The Influence (90D)	0	0.0	0	0.0
Drunkenness (90E)	0	0.0	0	0.0
Family Offenses (Nonviolent) (90F)	0	0.0	0	0.0
Liquor Law Violations (90G)	0	0.0	0	0.0
Peeping Tom (90H)	0	0.0	0	0.0
Runaway (90I)	0	0.0	0	0.0
Trespass Of Real Property (90J)	0	0.0	0	0.0
All Other Offenses (90Z)	0	0.0	0	0.0

2007 Fall Term Campus Population	
Undergraduate Enrollment	605
Graduate Enrollment	0
Staff Personnel	17
Faculty Personnel	41
Security Personnel	0
Total Campus Population	663

## Tennessee Technology Center at Murfreesboro

GROUP A OFFENSES	Offenses	Rate per	Clearances	% of Offenses
	ļ	1000.0		Cleared
HOMICIDE OFFENSES (Total)	0			
Murder and Nonnegligent Manslaughter (09A)	0			
Negligent Manslaughter (09B)	0	0.0		÷.•
KIDNAPPING/ ABDUCTION (100)	0	0.0	÷	÷.•
SEX OFFENSES (FORCIBLE) (Total)	0		-	
Forcible Rape (11A)	0	0.0	0	
Forcible Sodomy (11B)	0	0.0		
Sexual Assault With An Object (11C)	0	0.0	0	
Forcible Fondling (11D)	0		0	
ROBBERY(120)	0		-	
ASSAULT OFFENSES (Total)	0	0.0	0	0.0
Aggravated Assault (13A)	0	0.0		
Simple Assault (13B)	0		-	
Intimidation (13C)	0	0.0	0	0.0
Stalking (13D)	0	0.0	0	0.0
ARSON (200)	0	0.0	0	0.0
EXTORTION/ BLACKMAIL (210)	0	0.0	0	0.0
BURGLARY/ BREAKING & ENTERING (220)	0	0.0	0	0.0
LARCENY/THEFT OFFENSES (Total)	0	0.0	0	0.0
Pocket-picking (23A)	0	0.0	0	0.0
Purse-snatching (23B)	0	0.0	0	0.0
Shoplifting (23C)	0	0.0	0	0.0
Theft From Building (23D)	0	0.0	0	0.0
From Coin Operated Machine or Device (23E)	0	0.0	0	0.0
Theft From Motor Vehicle (23F)	0	0.0	0	0.0
Theft of Motor Vehicle Parts/Accessories (23G)	0	0.0	0	0.0
All Other Larceny (23H)	0	0.0	0	0.0
MOTOR VEHICLE THEFT (240)	0	0.0	0	0.0
COUNTERFEITING/ FORGERY (250)	0	0.0	0	0.0
FRAUD OFFENSES (Total)	0	0.0	0	0.0
False Pretenses/Swindle/Confidence Game (26A)	0	0.0	0	0.0
Credit Card/Automatic Teller Fraud (26B)	0	0.0	0	0.0
Impersonation (26C)	0	0.0	0	0.0
Welfare Fraud (26D)	0	0.0	0	0.0
Wire Fraud (26E)	0	0.0	0	0.0
EMBEZZLEMENT (270)	0	0.0	0	0.0
STOLEN PROPERTY OFFENSES (280)	0	0.0	0	0.0
DESTRUCTION/ DAMAGE/ VANDALISM (290)	0	0.0	0	0.0
DRUG/NARCOTIC VIOLATIONS (Total)	0	0.0	0	0.0
Drugs/Narcotics Violations (35A)	0	0.0	0	0.0
Drug Equipment Violations (35B)	0	0.0	0	0.0

GROUP A OFFENSES	Offenses	Rate per	Clearances	% of Offenses
		1000.0		Cleared
SEX OFFENSES (NONFORCIBLE) (Total)	0	0.0	0	0.0
Incest (36A)	0	0.0	0	0.0
Statutory Rape (36B)	0	0.0	0	0.0
PORNOGRAPHY/ OBSCENE MATERIAL (370)	0	0.0	0	0.0
GAMBLING OFFENSES (Total)	0	0.0	0	0.0
Betting/Wagering (39A)	0	0.0	0	0.0
Operating/Promoting/Assisting Gambling (39B)	0	0.0	0	0.0
Gambling Equipment Violations (39C)	0	0.0	0	0.0
Sports Tampering (39D)	0	0.0	0	0.0
PROSTITUTION OFFENSES (Total)	0	0.0	0	0.0
Prostitution (40A)	0	0.0	0	0.0
Assisting or Promoting Prostitution (40B)	0	0.0	0	0.0
BRIBERY (510)	0	0.0	0	0.0
WEAPON LAW VIOLATIONS (520)	0	0.0	0	0.0

GROUP B OFFENSES	Offenses	Rate per	Clearances	% of offenses
		1000.0		cleared
Bad Checks (90A)	0	0.0	0	0.0
Curfew/Loitering/Vagrancy Violations (90B)	0	0.0	0	0.0
Disorderly Conduct (90C)	0	0.0	0	0.0
Driving Under The Influence (90D)	0	0.0	0	0.0
Drunkenness (90E)	0	0.0	0	0.0
Family Offenses (Nonviolent) (90F)	0	0.0	0	0.0
Liquor Law Violations (90G)	0	0.0	0	0.0
Peeping Tom (90H)	0	0.0	0	0.0
Runaway (90I)	0	0.0	0	0.0
Trespass Of Real Property (90J)	0	0.0	0	0.0
All Other Offenses (90Z)	0	0.0	0	0.0

2007 Fall Term Campus Population	
Undergraduate Enrollment	265
Graduate Enrollment	0
Staff Personnel	16
Faculty Personnel	15
Security Personnel	0
Total Campus Population	296

## Tennessee Technology Center at Nashville

GROUP A OFFENSES	Offenses	Rate per 1000.0	Clearances	% of Offenses Cleared
HOMICIDE OFFENSES (Total)	0	0.0	0	0.0
Murder and Nonnegligent Manslaughter (09A)	0	0.0	-	0.0
Negligent Manslaughter (09A)	0	0.0	0	0.0
KIDNAPPING/ ABDUCTION (100)	0	0.0	0	0.0
SEX OFFENSES (FORCIBLE) (Total)	0	0.0	0	0.0
Forcible Rape (11A)	0	0.0	0	0.0
Forcible Sodomy (11B)	0	0.0	0	0.0
Sexual Assault With An Object (11C)	0	0.0	0	0.0
Forcible Fondling (11D)	0	0.0	0	0.0
ROBBERY(120)	0	0.0	0	0.0
ASSAULT OFFENSES (Total)	0	0.0	0	0.0
Aggravated Assault (13A)	0	0.0	0	0.0
Simple Assault (13B)	0	0.0	0	0.0
Intimidation (13C)	0	0.0	0	0.0
Stalking (13D)	0	0.0	0	0.0
ARSON (200)	0	0.0	0	0.0
EXTORTION / BLACKMAIL (210)	0	0.0	0	0.0
BURGLARY/ BREAKING & ENTERING (220)	0	0.0	0	0.0
LARCENY/THEFT OFFENSES (Total)	5	6.9	0	0.0
Pocket-picking (23A)	0	0.0	0	0.0
Purse-snatching (23B)	0	0.0	0	0.0
Shoplifting (23C)	0	0.0	0	0.0
Theft From Building (23D)	1	1.4	0	0.0
From Coin Operated Machine or Device (23E)	0	0.0	0	0.0
Theft From Motor Vehicle (23F)	1	1.4	0	0.0
Theft of Motor Vehicle Parts/Accessories (23G)	3	4.2	0	0.0
All Other Larceny (23H)	0	0.0	0	0.0
MOTOR VEHICLE THEFT (240)	1	1.4	0	0.0
COUNTERFEITING/ FORGERY (250)	0	0.0	0	0.0
FRAUD OFFENSES (Total)	0	0.0	0	0.0
False Pretenses/Swindle/Confidence Game (26A)	0	0.0	0	0.0
Credit Card/Automatic Teller Fraud (26B)	0	0.0	0	0.0
Impersonation (26C)	0	0.0	0	0.0
Welfare Fraud (26D)	0	0.0	0	0.0
Wire Fraud (26E)	0	0.0	0	0.0
EMBEZZLEMENT (270)	0	0.0	0	0.0
STOLEN PROPERTY OFFENSES (280)	0	0.0	0	0.0
DESTRUCTION/ DAMAGE/ VANDALISM (290)	0	0.0	0	0.0
DRUG/NARCOTIC VIOLATIONS (Total)	0	0.0	0	0.0
Drugs/Narcotics Violations (35A)	0	0.0	0	0.0
Drug Equipment Violations (35B)	0	0.0	0	0.0

GROUP A OFFENSES	Offenses	Rate per	Clearances	% of Offenses
		1000.0		Cleared
SEX OFFENSES (NONFORCIBLE) (Total)	0	0.0	0	0.0
Incest (36A)	0	0.0	0	0.0
Statutory Rape (36B)	0	0.0	0	0.0
PORNOGRAPHY/ OBSCENE MATERIAL (370)	0	0.0	0	0.0
GAMBLING OFFENSES (Total)	0	0.0	0	0.0
Betting/Wagering (39A)	0	0.0	0	0.0
Operating/Promoting/Assisting Gambling (39B)	0	0.0	0	0.0
Gambling Equipment Violations (39C)	0	0.0	0	0.0
Sports Tampering (39D)	0	0.0	0	0.0
PROSTITUTION OFFENSES (Total)	0	0.0	0	0.0
Prostitution (40A)	0	0.0	0	0.0
Assisting or Promoting Prostitution (40B)	0	0.0	0	0.0
BRIBERY (510)	0	0.0	0	0.0
WEAPON LAW VIOLATIONS (520)	0	0.0	0	0.0

GROUP B OFFENSES	Offenses	Rate per	Clearances	% of offenses
		1000.0		cleared
Bad Checks (90A)	0	0.0	0	0.0
Curfew/Loitering/Vagrancy Violations (90B)	0	0.0	0	0.0
Disorderly Conduct (90C)	0	0.0	0	0.0
Driving Under The Influence (90D)	0	0.0	0	0.0
Drunkenness (90E)	0	0.0	0	0.0
Family Offenses (Nonviolent) (90F)	0	0.0	0	0.0
Liquor Law Violations (90G)	0	0.0	0	0.0
Peeping Tom (90H)	0	0.0	0	0.0
Runaway (90I)	0	0.0	0	0.0
Trespass Of Real Property (90J)	0	0.0	0	0.0
All Other Offenses (90Z)	0	0.0	0	0.0

2007 Fall Term Campus Population	
Undergraduate Enrollment	657
Graduate Enrollment	0
Staff Personnel	22
Faculty Personnel	43
Security Personnel	1
Total Campus Population	723

## Tennessee Technology Center at Newbern

GROUP A OFFENSES	Offenses	Rate per	Clearances	% of Offenses
		1000.0		Cleared
HOMICIDE OFFENSES (Total)	0	0.0		
Murder and Nonnegligent Manslaughter (09A)	0	0.0	0	
Negligent Manslaughter (09B)	0	0.0	0	
KIDNAPPING/ ABDUCTION (100)	0	0.0	0	
SEX OFFENSES (FORCIBLE) (Total)	0	0.0	0	
Forcible Rape (11A)	0	0.0	0	0.0
Forcible Sodomy (11B)	0	0.0	0	
Sexual Assault With An Object (11C)	0	0.0	0	
Forcible Fondling (11D)	0	0.0	0	0.0
ROBBERY(120)	0	0.0	0	
ASSAULT OFFENSES (Total)	0	0.0	0	0.0
Aggravated Assault (13A)	0	0.0	0	0.0
Simple Assault (13B)	0	0.0	0	
Intimidation (13C)	0	0.0	0	0.0
Stalking (13D)	0	0.0	0	0.0
ARSON (200)	0	0.0	0	0.0
EXTORTION/ BLACKMAIL (210)	0	0.0	0	0.0
BURGLARY/ BREAKING & ENTERING (220)	0	0.0	0	
LARCENY/THEFT OFFENSES (Total)	0	0.0	0	0.0
Pocket-picking (23A)	0	0.0	0	0.0
Purse-snatching (23B)	0	0.0	0	0.0
Shoplifting (23C)	0	0.0	0	0.0
Theft From Building (23D)	0	0.0	0	0.0
From Coin Operated Machine or Device (23E)	0	0.0	0	0.0
Theft From Motor Vehicle (23F)	0	0.0	0	0.0
Theft of Motor Vehicle Parts/Accessories (23G)	0	0.0	0	0.0
All Other Larceny (23H)	0	0.0	0	0.0
MOTOR VEHICLE THEFT (240)	0	0.0	0	0.0
COUNTERFEITING/ FORGERY (250)	0	0.0	0	0.0
FRAUD OFFENSES (Total)	0	0.0	0	0.0
False Pretenses/Swindle/Confidence Game (26A)	0	0.0	0	0.0
Credit Card/Automatic Teller Fraud (26B)	0	0.0	0	0.0
Impersonation (26C)	0	0.0	0	0.0
Welfare Fraud (26D)	0	0.0	0	0.0
Wire Fraud (26E)	0	0.0	0	0.0
EMBEZZLEMENT (270)	0	0.0	0	0.0
STOLEN PROPERTY OFFENSES (280)	0	0.0	0	0.0
DESTRUCTION/ DAMAGE/ VANDALISM (290)	1	5.4	0	0.0
DRUG/NARCOTIC VIOLATIONS (Total)	0	0.0	0	0.0
Drugs/Narcotics Violations (35A)	0	0.0	0	0.0
Drug Equipment Violations (35B)	0	0.0	0	0.0

GROUP A OFFENSES	Offenses	Rate per	Clearances	% of Offenses
		1000.0		Cleared
SEX OFFENSES (NONFORCIBLE) (Total)	0	0.0	0	0.0
Incest (36A)	0	0.0	0	0.0
Statutory Rape (36B)	0	0.0	0	0.0
PORNOGRAPHY/ OBSCENE MATERIAL (370)	0	0.0	0	0.0
GAMBLING OFFENSES (Total)	0	0.0	0	0.0
Betting/Wagering (39A)	0	0.0	0	0.0
Operating/Promoting/Assisting Gambling (39B)	0	0.0	0	0.0
Gambling Equipment Violations (39C)	0	0.0	0	0.0
Sports Tampering (39D)	0	0.0	0	0.0
PROSTITUTION OFFENSES (Total)	0	0.0	0	0.0
Prostitution (40A)	0	0.0	0	0.0
Assisting or Promoting Prostitution (40B)	0	0.0	0	0.0
BRIBERY (510)	0	0.0	0	0.0
WEAPON LAW VIOLATIONS (520)	0	0.0	0	0.0

GROUP B OFFENSES	Offenses	Rate per	Clearances	% of offenses
		1000.0		cleared
Bad Checks (90A)	0	0.0	0	0.0
Curfew/Loitering/Vagrancy Violations (90B)	0	0.0	0	0.0
Disorderly Conduct (90C)	0	0.0	0	0.0
Driving Under The Influence (90D)	0	0.0	0	0.0
Drunkenness (90E)	0	0.0	0	0.0
Family Offenses (Nonviolent) (90F)	0	0.0	0	0.0
Liquor Law Violations (90G)	0	0.0	0	0.0
Peeping Tom (90H)	0	0.0	0	0.0
Runaway (90I)	0	0.0	0	0.0
Trespass Of Real Property (90J)	0	0.0	0	0.0
All Other Offenses (90Z)	0	0.0	0	0.0

2007 Fall Term Campus Population	
Undergraduate Enrollment	165
Graduate Enrollment	0
Staff Personnel	7
Faculty Personnel	12
Security Personnel	0
Total Campus Population	184

## Tennessee Technology Center at Oneida/Huntsville

GROUP A OFFENSES	Offenses	Rate per 1000.0	Clearances	% of Offenses Cleared
HOMICIDE OFFENSES (Total)	0	0.0	0	0.0
Murder and Nonnegligent Manslaughter (09A)	0	0.0	0	0.0
Negligent Manslaughter (09B)	0	0.0	0	0.0
KIDNAPPING/ ABDUCTION (100)	0	0.0	0	0.0
SEX OFFENSES (FORCIBLE) (Total)	0	0.0	0	0.0
Forcible Rape (11A)	0	0.0	0	0.0
Forcible Sodomy (11B)	0	0.0	0	0.0
Sexual Assault With An Object (11C)	0	0.0	0	0.0
Forcible Fondling (11D)	0	0.0	0	0.0
ROBBERY(120)	0	0.0	0	0.0
ASSAULT OFFENSES (Total)	0	0.0	0	0.0
Aggravated Assault (13A)	0	0.0	0	0.0
Simple Assault (13B)	0	0.0	0	0.0
Intimidation (13C)	0	0.0	0	0.0
Stalking (13D)	0	0.0	0	0.0
ARSON (200)	0	0.0	0	0.0
EXTORTION/ BLACKMAIL (210)	0	0.0	0	0.0
BURGLARY/ BREAKING & ENTERING (220)	0	0.0	0	0.0
LARCENY/THEFT OFFENSES (Total)	0	0.0	0	0.0
Pocket-picking (23A)	0	0.0	0	0.0
Purse-snatching (23B)	0	0.0	0	0.0
Shoplifting (23C)	0	0.0	0	0.0
Theft From Building (23D)	0	0.0	0	0.0
From Coin Operated Machine or Device (23E)	0	0.0	0	0.0
Theft From Motor Vehicle (23F)	0	0.0	0	0.0
Theft of Motor Vehicle Parts/Accessories (23G)	0	0.0	0	0.0
All Other Larceny (23H)	0	0.0	0	0.0
MOTOR VEHICLE THEFT (240)	0	0.0	0	0.0
COUNTERFEITING/ FORGERY (250)	0	0.0	0	0.0
FRAUD OFFENSES (Total)	0	0.0	0	0.0
False Pretenses/Swindle/Confidence Game (26A)	0	0.0	0	0.0
Credit Card/Automatic Teller Fraud (26B)	0	0.0	0	0.0
Impersonation (26C)	0	0.0	0	0.0
Welfare Fraud (26D)	0	0.0	0	0.0
Wire Fraud (26E)	0	0.0	0	0.0
EMBEZZLEMENT (270)	0	0.0	0	0.0
STOLEN PROPERTY OFFENSES (280)	0	0.0	0	0.0
DESTRUCTION/ DAMAGE/ VANDALISM (290)	0	0.0	0	0.0
DRUG/NARCOTIC VIOLATIONS (Total)	0	0.0	0	0.0
Drugs/Narcotics Violations (35A)	0	0.0	0	0.0
Drug Equipment Violations (35B)	0	0.0	0	0.0

GROUP A OFFENSES	Offenses	Rate per	Clearances	% of Offenses
		1000.0		Cleared
SEX OFFENSES (NONFORCIBLE) (Total)	0	0.0	0	0.0
Incest (36A)	0	0.0	0	0.0
Statutory Rape (36B)	0	0.0	0	0.0
PORNOGRAPHY/ OBSCENE MATERIAL (370)	0	0.0	0	0.0
GAMBLING OFFENSES (Total)	0	0.0	0	0.0
Betting/Wagering (39A)	0	0.0	0	0.0
Operating/Promoting/Assisting Gambling (39B)	0	0.0	0	0.0
Gambling Equipment Violations (39C)	0	0.0	0	0.0
Sports Tampering (39D)	0	0.0	0	0.0
PROSTITUTION OFFENSES (Total)	0	0.0	0	0.0
Prostitution (40A)	0	0.0	0	0.0
Assisting or Promoting Prostitution (40B)	0	0.0	0	0.0
BRIBERY (510)	0	0.0	0	0.0
WEAPON LAW VIOLATIONS (520)	0	0.0	0	0.0

GROUP B OFFENSES	Offenses	Rate per	Clearances	% of offenses
		1000.0		cleared
Bad Checks (90A)	0	0.0	0	0.0
Curfew/Loitering/Vagrancy Violations (90B)	0	0.0	0	0.0
Disorderly Conduct (90C)	0	0.0	0	0.0
Driving Under The Influence (90D)	0	0.0	0	0.0
Drunkenness (90E)	0	0.0	0	0.0
Family Offenses (Nonviolent) (90F)	0	0.0	0	0.0
Liquor Law Violations (90G)	0	0.0	0	0.0
Peeping Tom (90H)	0	0.0	0	0.0
Runaway (90I)	0	0.0	0	0.0
Trespass Of Real Property (90J)	0	0.0	0	0.0
All Other Offenses (90Z)	0	0.0	0	0.0

2007 Fall Term Campus Population	
Undergraduate Enrollment	308
Graduate Enrollment	0
Staff Personnel	12
Faculty Personnel	15
Security Personnel	0
Total Campus Population	335

## Tennessee Technology Center at Paris

GROUP A OFFENSES	Offenses	Rate per 1000.0	Clearances	% of Offenses Cleared
HOMICIDE OFFENSES (Total)	0		0	0.0
Murder and Nonnegligent Manslaughter (09A)	0	0.0	-	0.0
Negligent Manslaughter (098)	0	0.0	-	0.0
KIDNAPPING/ ABDUCTION (100)	0	0.0	0	0.0
SEX OFFENSES (FORCIBLE) (Total)	0	0.0	-	0.0
Forcible Rape (11A)	0	0.0		0.0
Forcible Sodomy (11B)	0	0.0		0.0
Sexual Assault With An Object (11C)	0	0.0	0	0.0
Forcible Fondling (11D)	0	0.0	0	0.0
ROBBERY(120)	0	0.0	-	0.0
ASSAULT OFFENSES (Total)	0	0.0	0	0.0
Aggravated Assault (13A)	0	0.0	0	0.0
Simple Assault (13B)	0	0.0	0	0.0
Intimidation (13C)	0	0.0	0	0.0
Stalking (13D)	0	0.0	0	0.0
ARSON (200)	0	0.0	0	0.0
EXTORTION/ BLACKMAIL (210)	0	0.0	0	0.0
BURGLARY/ BREAKING & ENTERING (220)	0	0.0	0	0.0
LARCENY/THEFT OFFENSES (Total)	0	0.0	0	0.0
Pocket-picking (23A)	0	0.0	0	0.0
Purse-snatching (23B)	0	0.0	0	0.0
Shoplifting (23C)	0	0.0	0	0.0
Theft From Building (23D)	0	0.0	0	0.0
From Coin Operated Machine or Device (23E)	0	0.0	0	0.0
Theft From Motor Vehicle (23F)	0	0.0	0	0.0
Theft of Motor Vehicle Parts/Accessories (23G)	0	0.0	0	0.0
All Other Larceny (23H)	0	0.0	0	0.0
MOTOR VEHICLE THEFT (240)	0	0.0	0	0.0
COUNTERFEITING/ FORGERY (250)	0	0.0	0	0.0
FRAUD OFFENSES (Total)	0	0.0	-	0.0
False Pretenses/Swindle/Confidence Game (26A)	0	0.0	0	0.0
Credit Card/Automatic Teller Fraud (26B)	0	0.0	0	0.0
Impersonation (26C)	0	0.0		0.0
Welfare Fraud (26D)	0	0.0	0	0.0
Wire Fraud (26E)	0	0.0	0	0.0
EMBEZZLEMENT (270)	0	0.0	0	0.0
STOLEN PROPERTY OFFENSES (280)	0	0.0	0	0.0
DESTRUCTION/ DAMAGE/ VANDALISM (290)	0	0.0	0	0.0
DRUG/NARCOTIC VIOLATIONS (Total)	0	0.0	0	0.0
Drugs/Narcotics Violations (35A)	0	0.0	0	0.0
Drug Equipment Violations (35B)	0	0.0	0	0.0

GROUP A OFFENSES	Offenses	Rate per	Clearances	% of Offenses
		1000.0		Cleared
SEX OFFENSES (NONFORCIBLE) (Total)	0	0.0	0	0.0
Incest (36A)	0	0.0	0	0.0
Statutory Rape (36B)	0	0.0	0	0.0
PORNOGRAPHY/ OBSCENE MATERIAL (370)	0	0.0	0	0.0
GAMBLING OFFENSES (Total)	0	0.0	0	0.0
Betting/Wagering (39A)	0	0.0	0	0.0
Operating/Promoting/Assisting Gambling (39B)	0	0.0	0	0.0
Gambling Equipment Violations (39C)	0	0.0	0	0.0
Sports Tampering (39D)	0	0.0	0	0.0
PROSTITUTION OFFENSES (Total)	0	0.0	0	0.0
Prostitution (40A)	0	0.0	0	0.0
Assisting or Promoting Prostitution (40B)	0	0.0	0	0.0
BRIBERY (510)	0	0.0	0	0.0
WEAPON LAW VIOLATIONS (520)	0	0.0	0	0.0

GROUP B OFFENSES	Offenses	Rate per	Clearances	% of offenses
		1000.0		cleared
Bad Checks (90A)	0	0.0	0	0.0
Curfew/Loitering/Vagrancy Violations (90B)	0	0.0	0	0.0
Disorderly Conduct (90C)	0	0.0	0	0.0
Driving Under The Influence (90D)	0	0.0	0	0.0
Drunkenness (90E)	0	0.0	0	0.0
Family Offenses (Nonviolent) (90F)	0	0.0	0	0.0
Liquor Law Violations (90G)	0	0.0	0	0.0
Peeping Tom (90H)	0	0.0	0	0.0
Runaway (90I)	0	0.0	0	0.0
Trespass Of Real Property (90J)	0	0.0	0	0.0
All Other Offenses (90Z)	0	0.0	0	0.0

2007 Fall Term Campus Population	
Undergraduate Enrollment	305
Graduate Enrollment	0
Staff Personnel	13
Faculty Personnel	20
Security Personnel	0
Total Campus Population	338

## Tennessee Technology Center at Pulaski

GROUP A OFFENSES	Offenses	Rate per	Clearances	% of Offenses
	0.101000	1000.0	erearaneee	Cleared
HOMICIDE OFFENSES (Total)	0	0.0	0	0.0
Murder and Nonnegligent Manslaughter (09A)	0	0.0	0	0.0
Negligent Manslaughter (09B)	0	0.0	0	0.0
KIDNAPPING/ ABDUCTION (100)	0	0.0	0	0.0
SEX OFFENSES (FORCIBLE) (Total)	0	0.0	0	0.0
Forcible Rape (11A)	0	0.0	0	0.0
Forcible Sodomy (11B)	0	0.0	0	0.0
Sexual Assault With An Object (11C)	0	0.0	0	0.0
Forcible Fondling (11D)	0	0.0	0	0.0
ROBBERY(120)	0	0.0	0	0.0
ASSAULT OFFENSES (Total)	0	0.0	0	0.0
Aggravated Assault (13A)	0	0.0	0	0.0
Simple Assault (13B)	0	0.0	0	0.0
Intimidation (13C)	0	0.0	0	0.0
Stalking (13D)	0	0.0	0	0.0
ARSON (200)	0	0.0	0	0.0
EXTORTION/ BLACKMAIL (210)	0	0.0	0	0.0
BURGLARY/ BREAKING & ENTERING (220)	0	0.0	0	0.0
LARCENY/THEFT OFFENSES (Total)	1	3.6	0	0.0
Pocket-picking (23A)	0	0.0	0	0.0
Purse-snatching (23B)	0	0.0	0	0.0
Shoplifting (23C)	0	0.0	0	0.0
Theft From Building (23D)	0	0.0	0	0.0
From Coin Operated Machine or Device (23E)	0	0.0	0	0.0
Theft From Motor Vehicle (23F)	0	0.0	0	0.0
Theft of Motor Vehicle Parts/Accessories (23G)	1	3.6	0	0.0
All Other Larceny (23H)	0	0.0	0	0.0
MOTOR VEHICLE THEFT (240)	0	0.0	0	0.0
COUNTERFEITING/ FORGERY (250)	0	0.0	0	0.0
FRAUD OFFENSES (Total)	0	0.0	0	0.0
False Pretenses/Swindle/Confidence Game (26A)	0	0.0	0	0.0
Credit Card/Automatic Teller Fraud (26B)	0	0.0	0	0.0
Impersonation (26C)	0	0.0	0	0.0
Welfare Fraud (26D)	0	0.0	0	0.0
Wire Fraud (26E)	0	0.0	0	0.0
EMBEZZLEMENT (270)	0	0.0	0	0.0
STOLEN PROPERTY OFFENSES (280)	0	0.0	0	0.0
DESTRUCTION/ DAMAGE/ VANDALISM (290)	0	0.0	0	0.0
DRUG/NARCOTIC VIOLATIONS (Total)	0	0.0	0	0.0
Drugs/Narcotics Violations (35A)	0	0.0	0	0.0
Drug Equipment Violations (35B)	0	0.0	0	0.0

GROUP A OFFENSES	Offenses	Rate per	Clearances	% of Offenses
		1000.0		Cleared
SEX OFFENSES (NONFORCIBLE) (Total)	0	0.0	0	0.0
Incest (36A)	0	0.0	0	0.0
Statutory Rape (36B)	0	0.0	0	0.0
PORNOGRAPHY/ OBSCENE MATERIAL (370)	0	0.0	0	0.0
GAMBLING OFFENSES (Total)	0	0.0	0	0.0
Betting/Wagering (39A)	0	0.0	0	0.0
Operating/Promoting/Assisting Gambling (39B)	0	0.0	0	0.0
Gambling Equipment Violations (39C)	0	0.0	0	0.0
Sports Tampering (39D)	0	0.0	0	0.0
PROSTITUTION OFFENSES (Total)	0	0.0	0	0.0
Prostitution (40A)	0	0.0	0	0.0
Assisting or Promoting Prostitution (40B)	0	0.0	0	0.0
BRIBERY (510)	0	0.0	0	0.0
WEAPON LAW VIOLATIONS (520)	0	0.0	0	0.0

GROUP B OFFENSES	Offenses	Rate per	Clearances	% of offenses
		1000.0		cleared
Bad Checks (90A)	0	0.0	0	0.0
Curfew/Loitering/Vagrancy Violations (90B)	0	0.0	0	0.0
Disorderly Conduct (90C)	0	0.0	0	0.0
Driving Under The Influence (90D)	0	0.0	0	0.0
Drunkenness (90E)	0	0.0	0	0.0
Family Offenses (Nonviolent) (90F)	0	0.0	0	0.0
Liquor Law Violations (90G)	0	0.0	0	0.0
Peeping Tom (90H)	0	0.0	0	0.0
Runaway (90I)	0	0.0	0	0.0
Trespass Of Real Property (90J)	0	0.0	0	0.0
All Other Offenses (90Z)	0	0.0	0	0.0

2007 Fall Term Campus Population	
Undergraduate Enrollment	255
Graduate Enrollment	0
Staff Personnel	11
Faculty Personnel	14
Security Personnel	1
Total Campus Population	281

# Tennessee Technology Center at Ripley

GROUP A OFFENSES	Offenses	Rate per 1000.0	Clearances	% of Offenses Cleared
HOMICIDE OFFENSES (Total)	0		0	0.0
Murder and Nonnegligent Manslaughter (09A)	0	0.0		0.0
Negligent Manslaughter (09R)	0	0.0	0	0.0
KIDNAPPING/ ABDUCTION (100)	0	0.0	0	0.0
SEX OFFENSES (FORCIBLE) (Total)	0	0.0	0	0.0
Forcible Rape (11A)	0	0.0	0	0.0
Forcible Sodomy (11B)	0	0.0		0.0
Sexual Assault With An Object (11C)	0	0.0	0	0.0
Forcible Fondling (11D)	0	0.0	0	0.0
ROBBERY(120)	0	0.0	-	0.0
ASSAULT OFFENSES (Total)	0	0.0	0	0.0
Aggravated Assault (13A)	0	0.0	0	0.0
Simple Assault (13B)	0	0.0	0	0.0
Intimidation (13C)	0	0.0	0	0.0
Stalking (13D)	0	0.0	0	0.0
ARSON (200)	0	0.0	0	0.0
EXTORTION/ BLACKMAIL (210)	0	0.0	0	0.0
BURGLARY/ BREAKING & ENTERING (220)	1	7.8	1	100.0
LARCENY/THEFT OFFENSES (Total)	0	0.0	0	0.0
Pocket-picking (23A)	0	0.0	0	0.0
Purse-snatching (23B)	0	0.0	0	0.0
Shoplifting (23C)	0	0.0	0	0.0
Theft From Building (23D)	0	0.0	0	0.0
From Coin Operated Machine or Device (23E)	0	0.0	0	0.0
Theft From Motor Vehicle (23F)	0	0.0	0	0.0
Theft of Motor Vehicle Parts/Accessories (23G)	0	0.0	0	0.0
All Other Larceny (23H)	0	0.0	-	0.0
MOTOR VEHICLE THEFT (240)	0	0.0	0	0.0
COUNTERFEITING/ FORGERY (250)	0	0.0	0	0.0
FRAUD OFFENSES (Total)	0	0.0	0	0.0
False Pretenses/Swindle/Confidence Game (26A)	0	0.0	0	0.0
Credit Card/Automatic Teller Fraud (26B)	0	0.0	0	0.0
Impersonation (26C)	0	0.0	0	0.0
Welfare Fraud (26D)	0	0.0	0	0.0
Wire Fraud (26E)	0	0.0	0	0.0
EMBEZZLEMENT (270)	0	0.0	0	0.0
STOLEN PROPERTY OFFENSES (280)	0	0.0	0	0.0
DESTRUCTION/ DAMAGE/ VANDALISM (290)	0	0.0	0	0.0
DRUG/NARCOTIC VIOLATIONS (Total)	0	0.0	0	0.0
Drugs/Narcotics Violations (35A)	0	0.0	0	0.0
Drug Equipment Violations (35B)	0	0.0	0	0.0

GROUP A OFFENSES	Offenses	Rate per	Clearances	% of Offenses
		1000.0		Cleared
SEX OFFENSES (NONFORCIBLE) (Total)	0	0.0	0	0.0
Incest (36A)	0	0.0	0	0.0
Statutory Rape (36B)	0	0.0	0	0.0
PORNOGRAPHY/ OBSCENE MATERIAL (370)	0	0.0	0	0.0
GAMBLING OFFENSES (Total)	0	0.0	0	0.0
Betting/Wagering (39A)	0	0.0	0	0.0
Operating/Promoting/Assisting Gambling (39B)	0	0.0	0	0.0
Gambling Equipment Violations (39C)	0	0.0	0	0.0
Sports Tampering (39D)	0	0.0	0	0.0
PROSTITUTION OFFENSES (Total)	0	0.0	0	0.0
Prostitution (40A)	0	0.0	0	0.0
Assisting or Promoting Prostitution (40B)	0	0.0	0	0.0
BRIBERY (510)	0	0.0	0	0.0
WEAPON LAW VIOLATIONS (520)	0	0.0	0	0.0

GROUP B OFFENSES	Offenses	Rate per	Clearances	% of offenses
		1000.0		cleared
Bad Checks (90A)	0	0.0	0	0.0
Curfew/Loitering/Vagrancy Violations (90B)	0	0.0	0	0.0
Disorderly Conduct (90C)	0	0.0	0	0.0
Driving Under The Influence (90D)	0	0.0	0	0.0
Drunkenness (90E)	0	0.0	0	0.0
Family Offenses (Nonviolent) (90F)	0	0.0	0	0.0
Liquor Law Violations (90G)	0	0.0	0	0.0
Peeping Tom (90H)	0	0.0	0	0.0
Runaway (90I)	0	0.0	0	0.0
Trespass Of Real Property (90J)	0	0.0	0	0.0
All Other Offenses (90Z)	0	0.0	0	0.0

2007 Fall Term Campus Population	
Undergraduate Enrollment	111
Graduate Enrollment	0
Staff Personnel	8
Faculty Personnel	10
Security Personnel	0
Total Campus Population	129

## Tennessee Technology Center at Shelbyville

GROUP A OFFENSES	Offenses	Rate per 1000.0	Clearances	% of Offenses Cleared
HOMICIDE OFFENSES (Total)	0		0	
Murder and Nonnegligent Manslaughter (09A)	0	0.0	-	
Negligent Manslaughter (098)	0	0.0	-	
KIDNAPPING/ ABDUCTION (100)	0	0.0	0	
SEX OFFENSES (FORCIBLE) (Total)	0	0.0	-	
Forcible Rape (11A)	0	0.0		
Forcible Sodomy (11B)	0	0.0		0.0
Sexual Assault With An Object (11C)	0	0.0	0	0.0
Forcible Fondling (11D)	0	0.0	0	
ROBBERY(120)	0	0.0	0	0.0
ASSAULT OFFENSES (Total)	0	0.0	0	0.0
Aggravated Assault (13A)	0	0.0	0	0.0
Simple Assault (13B)	0	0.0	0	0.0
Intimidation (13C)	0	0.0	0	0.0
Stalking (13D)	0	0.0	0	0.0
ARSON (200)	0	0.0	0	0.0
EXTORTION/ BLACKMAIL (210)	0	0.0	0	0.0
BURGLARY/ BREAKING & ENTERING (220)	1	1.5	0	0.0
LARCENY/THEFT OFFENSES (Total)	0	0.0	0	0.0
Pocket-picking (23A)	0	0.0	0	0.0
Purse-snatching (23B)	0	0.0	0	0.0
Shoplifting (23C)	0	0.0	0	0.0
Theft From Building (23D)	0	0.0	0	0.0
From Coin Operated Machine or Device (23E)	0	0.0	0	0.0
Theft From Motor Vehicle (23F)	0	0.0	0	0.0
Theft of Motor Vehicle Parts/Accessories (23G)	0	0.0	0	
All Other Larceny (23H)	0	0.0	-	
MOTOR VEHICLE THEFT (240)	0	0.0	0	
COUNTERFEITING/ FORGERY (250)	0	0.0	0	
FRAUD OFFENSES (Total)	0	0.0	-	
False Pretenses/Swindle/Confidence Game (26A)	0	0.0	0	0.0
Credit Card/Automatic Teller Fraud (26B)	0	0.0	0	
Impersonation (26C)	0	0.0		
Welfare Fraud (26D)	0	0.0		0.0
Wire Fraud (26E)	0	0.0	-	
EMBEZZLEMENT (270)	0	0.0	0	0.0
STOLEN PROPERTY OFFENSES (280)	0	0.0	0	0.0
DESTRUCTION/ DAMAGE/ VANDALISM (290)	0	0.0	0	0.0
DRUG/NARCOTIC VIOLATIONS (Total)	0	0.0	0	0.0
Drugs/Narcotics Violations (35A)	0	0.0	0	0.0
Drug Equipment Violations (35B)	0	0.0	0	0.0

GROUP A OFFENSES	Offenses	Rate per	Clearances	% of Offenses
		1000.0		Cleared
SEX OFFENSES (NONFORCIBLE) (Total)	0	0.0	0	0.0
Incest (36A)	0	0.0	0	0.0
Statutory Rape (36B)	0	0.0	0	0.0
PORNOGRAPHY/ OBSCENE MATERIAL (370)	0	0.0	0	0.0
GAMBLING OFFENSES (Total)	0	0.0	0	0.0
Betting/Wagering (39A)	0	0.0	0	0.0
Operating/Promoting/Assisting Gambling (39B)	0	0.0	0	0.0
Gambling Equipment Violations (39C)	0	0.0	0	0.0
Sports Tampering (39D)	0	0.0	0	0.0
PROSTITUTION OFFENSES (Total)	0	0.0	0	0.0
Prostitution (40A)	0	0.0	0	0.0
Assisting or Promoting Prostitution (40B)	0	0.0	0	0.0
BRIBERY (510)	0	0.0	0	0.0
WEAPON LAW VIOLATIONS (520)	0	0.0	0	0.0

GROUP B OFFENSES	Offenses	Rate per	Clearances	% of offenses
		1000.0		cleared
Bad Checks (90A)	0	0.0	0	0.0
Curfew/Loitering/Vagrancy Violations (90B)	0	0.0	0	0.0
Disorderly Conduct (90C)	0	0.0	0	0.0
Driving Under The Influence (90D)	0	0.0	0	0.0
Drunkenness (90E)	0	0.0	0	0.0
Family Offenses (Nonviolent) (90F)	0	0.0	0	0.0
Liquor Law Violations (90G)	0	0.0	0	0.0
Peeping Tom (90H)	0	0.0	0	0.0
Runaway (90I)	0	0.0	0	0.0
Trespass Of Real Property (90J)	0	0.0	0	0.0
All Other Offenses (90Z)	0	0.0	0	0.0

2007 Fall Term Campus Population	
Undergraduate Enrollment	633
Graduate Enrollment	0
Staff Personnel	9
Faculty Personnel	25
Security Personnel	2
Total Campus Population	669

## Tennessee Technology Center at Whiteville

GROUP A OFFENSES	Offenses	Rate per	Clearances	% of Offenses
		1000.0		Cleared
HOMICIDE OFFENSES (Total)	0	0.0	0	0.0
Murder and Nonnegligent Manslaughter (09A)	0	0.0	0	0.0
Negligent Manslaughter (09B)	0	0.0	0	0.0
KIDNAPPING/ ABDUCTION (100)	0	0.0	0	0.0
SEX OFFENSES (FORCIBLE) (Total)	0	0.0	0	0.0
Forcible Rape (11A)	0	0.0	0	0.0
Forcible Sodomy (11B)	0	0.0	0	0.0
Sexual Assault With An Object (11C)	0	0.0	0	0.0
Forcible Fondling (11D)	0	0.0	0	0.0
ROBBERY(120)	0	0.0	0	0.0
ASSAULT OFFENSES (Total)	0	0.0	0	0.0
Aggravated Assault (13A)	0	0.0	0	0.0
Simple Assault (13B)	0	0.0	0	0.0
Intimidation (13C)	0	0.0	0	0.0
Stalking (13D)	0	0.0	0	0.0
ARSON (200)	0	0.0	0	0.0
EXTORTION/ BLACKMAIL (210)	0	0.0	0	0.0
BURGLARY/ BREAKING & ENTERING (220)	0	0.0	0	0.0
LARCENY/THEFT OFFENSES (Total)	0	0.0	0	0.0
Pocket-picking (23A)	0	0.0	0	0.0
Purse-snatching (23B)	0	0.0	0	0.0
Shoplifting (23C)	0	0.0	0	0.0
Theft From Building (23D)	0	0.0	0	0.0
From Coin Operated Machine or Device (23E)	0	0.0	0	0.0
Theft From Motor Vehicle (23F)	0	0.0	0	0.0
Theft of Motor Vehicle Parts/Accessories (23G)	0	0.0	0	0.0
All Other Larceny (23H)	0	0.0	0	0.0
MOTOR VEHICLE THEFT (240)	0	0.0	0	0.0
COUNTERFEITING/ FORGERY (250)	0	0.0	0	0.0
FRAUD OFFENSES (Total)	0	0.0	0	0.0
False Pretenses/Swindle/Confidence Game (26A)	0	0.0	0	0.0
Credit Card/Automatic Teller Fraud (26B)	0	0.0	0	0.0
Impersonation (26C)	0	0.0	0	0.0
Welfare Fraud (26D)	0	0.0	0	0.0
Wire Fraud (26E)	0	0.0	0	0.0
EMBEZZLEMENT (270)	0	0.0	0	0.0
STOLEN PROPERTY OFFENSES (280)	0	0.0	0	0.0
DESTRUCTION/ DAMAGE/ VANDALISM (290)	0	0.0	0	0.0
DRUG/NARCOTIC VIOLATIONS (Total)	0	0.0	0	0.0
Drugs/Narcotics Violations (35A)	0	0.0	0	0.0
Drug Equipment Violations (35B)	0	0.0	0	0.0

GROUP A OFFENSES	Offenses	Rate per	Clearances	% of Offenses
		1000.0		Cleared
SEX OFFENSES (NONFORCIBLE) (Total)	0	0.0	0	0.0
Incest (36A)	0	0.0	0	0.0
Statutory Rape (36B)	0	0.0	0	0.0
PORNOGRAPHY/ OBSCENE MATERIAL (370)	0	0.0	0	0.0
GAMBLING OFFENSES (Total)	0	0.0	0	0.0
Betting/Wagering (39A)	0	0.0	0	0.0
Operating/Promoting/Assisting Gambling (39B)	0	0.0	0	0.0
Gambling Equipment Violations (39C)	0	0.0	0	0.0
Sports Tampering (39D)	0	0.0	0	0.0
PROSTITUTION OFFENSES (Total)	0	0.0	0	0.0
Prostitution (40A)	0	0.0	0	0.0
Assisting or Promoting Prostitution (40B)	0	0.0	0	0.0
BRIBERY (510)	0	0.0	0	0.0
WEAPON LAW VIOLATIONS (520)	0	0.0	0	0.0

GROUP B OFFENSES	Offenses	Rate per	Clearances	% of offenses
		1000.0		cleared
Bad Checks (90A)	0	0.0	0	0.0
Curfew/Loitering/Vagrancy Violations (90B)	0	0.0	0	0.0
Disorderly Conduct (90C)	0	0.0	0	0.0
Driving Under The Influence (90D)	0	0.0	0	0.0
Drunkenness (90E)	0	0.0	0	0.0
Family Offenses (Nonviolent) (90F)	0	0.0	0	0.0
Liquor Law Violations (90G)	0	0.0	0	0.0
Peeping Tom (90H)	0	0.0	0	0.0
Runaway (90I)	0	0.0	0	0.0
Trespass Of Real Property (90J)	0	0.0	0	0.0
All Other Offenses (90Z)	0	0.0	0	0.0

2007 Fall Term Campus Population	
Undergraduate Enrollment	167
Graduate Enrollment	0
Staff Personnel	8
Faculty Personnel	10
Security Personnel	0
Total Campus Population	185

## **Tennessee Temple University**

GROUP A OFFENSES	Offenses	Rate per 1000.0	Clearances	% of Offenses Cleared
	4		1	
HOMICIDE OFFENSES (Total) Murder and Nonnegligent Manslaughter (09A)	1			
Negligent Manslaughter (09B)	1		-	
KIDNAPPING/ ABDUCTION (100)	0			10010
SEX OFFENSES (FORCIBLE) (Total)	0		-	•.•
Forcible Rape (11A)	0	0.0	-	
Forcible Sodomy (11B)	0	0.0	-	
Sexual Assault With An Object (11C)	0	0.0	0	
Forcible Fondling (11D)	0		0	
ROBBERY(120)	0	0.0	-	
ASSAULT OFFENSES (Total)	0		0	
Aggravated Assault (13A)	0	0.0	0	
Simple Assault (13B)	0		-	
Intimidation (13C)	0	0.0	0	
Stalking (13D)	0		0	
ARSON (200)	0			
EXTORTION/ BLACKMAIL (210)	0		-	
BURGLARY/ BREAKING & ENTERING (220)	2		0	
LARCENY/THEFT OFFENSES (Total)	13	20.4	-	7.7
Pocket-picking (23A)	0	0.0		
Purse-snatching (23B)	0		-	
Shoplifting (23C)	0		-	
Theft From Building (23D)	3	4.7	1	
From Coin Operated Machine or Device (23E)	0	0.0	0	
Theft From Motor Vehicle (23F)	9		0	0.0
Theft of Motor Vehicle Parts/Accessories (23G)	1	1.6	0	
All Other Larceny (23H)	0	0.0	-	
MOTOR VEHICLE THEFT (240)	0	0.0	-	
COUNTERFEITING/ FORGERY (250)	0		0	
FRAUD OFFENSES (Total)	0			
False Pretenses/Swindle/Confidence Game (26A)	0			
Credit Card/Automatic Teller Fraud (26B)	0		0	
Impersonation (26C)	0			
Welfare Fraud (26D)	0	0.0	-	
Wire Fraud (26E)	0	0.0	0	0.0
EMBEZZLEMENT (270)	0		-	
STOLEN PROPERTY OFFENSES (280)	0		_	
DESTRUCTION/ DAMAGE/ VANDALISM (290)	1	1.6	_	
DRUG/NARCOTIC VIOLATIONS (Total)	0	-	_	
Drugs/Narcotics Violations (35A)	0	0.0	_	
Drug Equipment Violations (35B)	0	0.0		

GROUP A OFFENSES	Offenses	Rate per	Clearances	% of Offenses
		1000.0		Cleared
SEX OFFENSES (NONFORCIBLE) (Total)	0	0.0	0	0.0
Incest (36A)	0	0.0	0	0.0
Statutory Rape (36B)	0	0.0	0	0.0
PORNOGRAPHY/ OBSCENE MATERIAL (370)	0	0.0	0	0.0
GAMBLING OFFENSES (Total)	0	0.0	0	0.0
Betting/Wagering (39A)	0	0.0	0	0.0
Operating/Promoting/Assisting Gambling (39B)	0	0.0	0	0.0
Gambling Equipment Violations (39C)	0	0.0	0	0.0
Sports Tampering (39D)	0	0.0	0	0.0
PROSTITUTION OFFENSES (Total)	0	0.0	0	0.0
Prostitution (40A)	0	0.0	0	0.0
Assisting or Promoting Prostitution (40B)	0	0.0	0	0.0
BRIBERY (510)	0	0.0	0	0.0
WEAPON LAW VIOLATIONS (520)	0	0.0	0	0.0

GROUP B OFFENSES	Offenses	Rate per	Clearances	% of offenses
		1000.0		cleared
Bad Checks (90A)	0	0.0	0	0.0
Curfew/Loitering/Vagrancy Violations (90B)	0	0.0	0	0.0
Disorderly Conduct (90C)	0	0.0	0	0.0
Driving Under The Influence (90D)	0	0.0	0	0.0
Drunkenness (90E)	0	0.0	0	0.0
Family Offenses (Nonviolent) (90F)	0	0.0	0	0.0
Liquor Law Violations (90G)	0	0.0	0	0.0
Peeping Tom (90H)	0	0.0	0	0.0
Runaway (90I)	0	0.0	0	0.0
Trespass Of Real Property (90J)	0	0.0	0	0.0
All Other Offenses (90Z)	0	0.0	0	0.0

2007 Fall Term Campus Population	
Undergraduate Enrollment	454
Graduate Enrollment	75
Staff Personnel	68
Faculty Personnel	32
Security Personnel	7
Total Campus Population	636

## Tennessee Wesleyan College

GROUP A OFFENSES	Offenses	Rate per 1000.0	Clearances	% of Offenses Cleared
	0			
HOMICIDE OFFENSES (Total) Murder and Nonnegligent Manslaughter (09A)	0			0.0
Negligent Manslaughter (09A)	0	0.0	-	
KIDNAPPING/ ABDUCTION (100)	0	0.0	-	0.0
SEX OFFENSES (FORCIBLE) (Total)	0	0.0	-	0.0
Forcible Rape (11A)	0	0.0	-	0.0
Forcible Sodomy (11B)	0	0.0		
Sexual Assault With An Object (11C)	0	0.0	-	0.0
Forcible Fondling (11D)	0	0.0	ž	0.0
ROBBERY(120)	0	0.0	-	0.0
ASSAULT OFFENSES (Total)	1	0.0	0	0.0
Aggravated Assault (13A)	1	1.1	0	0.0
Simple Assault (13B)	0	0.0	ž	0.0
Intimidation (13C)	0	0.0	-	0.0
Stalking (13D)	0	0.0	-	
ARSON (200)	0	0.0	-	0.0
EXTORTION/ BLACKMAIL (210)	0	0.0	-	
BURGLARY/ BREAKING & ENTERING (220)	3	3.2	-	0.0
LARCENY/THEFT OFFENSES (Total)	11	11.5	-	0.0
Pocket-picking (23A)	0	0.0	-	0.0
Purse-snatching (23B)	0	0.0	_	0.0
Shoplifting (23C)	0	0.0	-	0.0
Theft From Building (23D)	3	3.2	-	
From Coin Operated Machine or Device (23E)	7	7.4	ž	0.0
Theft From Motor Vehicle (23F)	0	0.0	-	0.0
Theft of Motor Vehicle Parts/Accessories (23G)	1	1.1	0	
All Other Larceny (23H)	0	0.0	-	0.0
MOTOR VEHICLE THEFT (240)	0	0.0	-	0.0
COUNTERFEITING/ FORGERY (250)	0	0.0	-	0.0
FRAUD OFFENSES (Total)	0	0.0	0	0.0
False Pretenses/Swindle/Confidence Game (26A)	0	0.0		0.0
Credit Card/Automatic Teller Fraud (26B)	0	0.0	0	0.0
Impersonation (26C)	0	0.0	0	0.0
Welfare Fraud (26D)	0	0.0	0	0.0
Wire Fraud (26E)	0	0.0	0	0.0
EMBEZZLEMENT (270)	0	0.0	-	0.0
STOLEN PROPERTY OFFENSES (280)	0	0.0		
DESTRUCTION/ DAMAGE/ VANDALISM (290)	0		_	
DRUG/NARCOTIC VIOLATIONS (Total)	0	0.0	-	0.0
Drugs/Narcotics Violations (35A)	0	0.0	_	0.0
Drug Equipment Violations (35B)	0	0.0		

GROUP A OFFENSES	Offenses	Rate per	Clearances	% of Offenses
		1000.0		Cleared
SEX OFFENSES (NONFORCIBLE) (Total)	0	0.0	0	0.0
Incest (36A)	0	0.0	0	0.0
Statutory Rape (36B)	0	0.0	0	0.0
PORNOGRAPHY/ OBSCENE MATERIAL (370)	0	0.0	0	0.0
GAMBLING OFFENSES (Total)	0	0.0	0	0.0
Betting/Wagering (39A)	0	0.0	0	0.0
Operating/Promoting/Assisting Gambling (39B)	0	0.0	0	0.0
Gambling Equipment Violations (39C)	0	0.0	0	0.0
Sports Tampering (39D)	0	0.0	0	0.0
PROSTITUTION OFFENSES (Total)	0	0.0	0	0.0
Prostitution (40A)	0	0.0	0	0.0
Assisting or Promoting Prostitution (40B)	0	0.0	0	0.0
BRIBERY (510)	0	0.0	0	0.0
WEAPON LAW VIOLATIONS (520)	0	0.0	0	0.0

GROUP B OFFENSES	Offenses	Rate per	Clearances	% of offenses
		1000.0		cleared
Bad Checks (90A)	0	0.0	0	0.0
Curfew/Loitering/Vagrancy Violations (90B)	0	0.0	0	0.0
Disorderly Conduct (90C)	0	0.0	0	0.0
Driving Under The Influence (90D)	0	0.0	0	0.0
Drunkenness (90E)	1	1.1	1	100.0
Family Offenses (Nonviolent) (90F)	0	0.0	0	0.0
Liquor Law Violations (90G)	19	19.9	19	100.0
Peeping Tom (90H)	0	0.0	0	0.0
Runaway (90I)	0	0.0	0	0.0
Trespass Of Real Property (90J)	1	1.1	1	100.0
All Other Offenses (90Z)	0	0.0	0	0.0

2007 Fall Term Campus Population	
Undergraduate Enrollment	820
Graduate Enrollment	0
Staff Personnel	76
Faculty Personnel	52
Security Personnel	5
Total Campus Population	953

## Trevecca Nazarene University

GROUP A OFFENSES	Offenses	Rate per 1000.0	Clearances	% of Offenses Cleared
HOMICIDE OFFENSES (Total)	0		0	Cleared 0.0
Murder and Nonnegligent Manslaughter (09A)	0			0.0
Negligent Manslaughter (09B)	0		-	0.0
KIDNAPPING/ ABDUCTION (100)	0	0.0	0	0.0
SEX OFFENSES (FORCIBLE) (Total)	0		Ţ	0.0
Forcible Rape (11A)	0	0.0	0	0.0
Forcible Sodomy (11B)	0	0.0	0	0.0
Sexual Assault With An Object (11C)	0	0.0	0	0.0
Forcible Fondling (11D)	0		0	0.0
ROBBERY(120)	0	0.0	0	0.0
ASSAULT OFFENSES (Total)	0		0	0.0
Aggravated Assault (13A)	0	0.0	0	0.0
Simple Assault (13B)	0		0	0.0
Intimidation (13C)	0	0.0	0	0.0
Stalking (13D)	0	0.0	0	0.0
ARSON (200)	0	0.0	0	0.0
EXTORTION/ BLACKMAIL (210)	0	0.0	0	0.0
BURGLARY/ BREAKING & ENTERING (220)	7	3.0	0	0.0
LARCENY/THEFT OFFENSES (Total)	7	3.0	1	14.3
Pocket-picking (23A)	0	0.0	0	0.0
Purse-snatching (23B)	0	0.0	0	0.0
Shoplifting (23C)	0	0.0	0	0.0
Theft From Building (23D)	3	1.3	0	0.0
From Coin Operated Machine or Device (23E)	0	0.0	0	0.0
Theft From Motor Vehicle (23F)	1	0.4	0	0.0
Theft of Motor Vehicle Parts/Accessories (23G)	2	0.9	0	0.0
All Other Larceny (23H)	1	0.4	1	100.0
MOTOR VEHICLE THEFT (240)	1	0.4	0	0.0
COUNTERFEITING/ FORGERY (250)	0	0.0	0	0.0
FRAUD OFFENSES (Total)	0			0.0
False Pretenses/Swindle/Confidence Game (26A)	0		0	0.0
Credit Card/Automatic Teller Fraud (26B)	0		0	0.0
Impersonation (26C)	0		0	0.0
Welfare Fraud (26D)	0	0.0	0	0.0
Wire Fraud (26E)	0	0.0	0	0.0
EMBEZZLEMENT (270)	0	0.0	0	0.0
STOLEN PROPERTY OFFENSES (280)	0	0.0	0	0.0
DESTRUCTION/ DAMAGE/ VANDALISM (290)	1	0.4	0	0.0
DRUG/NARCOTIC VIOLATIONS (Total)	1	0.4	0	0.0
Drugs/Narcotics Violations (35A)	1	0.4	0	0.0
Drug Equipment Violations (35B)	0	0.0	0	0.0

GROUP A OFFENSES	Offenses	Rate per	Clearances	% of Offenses
		1000.0		Cleared
SEX OFFENSES (NONFORCIBLE) (Total)	0	0.0	0	0.0
Incest (36A)	0	0.0	0	0.0
Statutory Rape (36B)	0	0.0	0	0.0
PORNOGRAPHY/ OBSCENE MATERIAL (370)	0	0.0	0	0.0
GAMBLING OFFENSES (Total)	0	0.0	0	0.0
Betting/Wagering (39A)	0	0.0	0	0.0
Operating/Promoting/Assisting Gambling (39B)	0	0.0	0	0.0
Gambling Equipment Violations (39C)	0	0.0	0	0.0
Sports Tampering (39D)	0	0.0	0	0.0
PROSTITUTION OFFENSES (Total)	0	0.0	0	0.0
Prostitution (40A)	0	0.0	0	0.0
Assisting or Promoting Prostitution (40B)	0	0.0	0	0.0
BRIBERY (510)	0	0.0	0	0.0
WEAPON LAW VIOLATIONS (520)	0	0.0	0	0.0

GROUP B OFFENSES	Offenses	Rate per	Clearances	% of offenses
		1000.0		cleared
Bad Checks (90A)	0	0.0	0	0.0
Curfew/Loitering/Vagrancy Violations (90B)	0	0.0	0	0.0
Disorderly Conduct (90C)	0	0.0	0	0.0
Driving Under The Influence (90D)	0	0.0	0	0.0
Drunkenness (90E)	0	0.0	0	0.0
Family Offenses (Nonviolent) (90F)	0	0.0	0	0.0
Liquor Law Violations (90G)	0	0.0	0	0.0
Peeping Tom (90H)	0	0.0	0	0.0
Runaway (90I)	0	0.0	0	0.0
Trespass Of Real Property (90J)	0	0.0	0	0.0
All Other Offenses (90Z)	0	0.0	0	0.0

2007 Fall Term Campus Population	
Undergraduate Enrollment	1,140
Graduate Enrollment	881
Staff Personnel	165
Faculty Personnel	147
Security Personnel	5
Total Campus Population	2,338

## **Tusculum College**

GROUP A OFFENSES	Offenses	Rate per 1000.0	Clearances	% of Offenses Cleared
	0		0	
HOMICIDE OFFENSES (Total)	0		-	
Murder and Nonnegligent Manslaughter (09A)	0	0.0	0	
Negligent Manslaughter (09B) KIDNAPPING/ ABDUCTION (100)	0	0.0	0	0.0
SEX OFFENSES (FORCIBLE) (Total)	2	0.0	0	0.0
Forcible Rape (11A)	2	0.7	0	0.0
Forcible Sodomy (11B)	0	0.7	0	0.0
Sexual Assault With An Object (11C)	0	0.0	0	0.0
Forcible Fondling (11D)	0	0.0	0	
ROBBERY(120)	0	0.0	0	0.0
ASSAULT OFFENSES (Total)	5	1.8	0	0.0
Aggravated Assault (13A)	0	0.0	0	
Simple Assault (13B)	3	1.1	0	
Intimidation (13C)	2	0.7	0	
Stalking (13D)	0	0.0	0	
ARSON (200)	0	0.0	0	÷.•
EXTORTION/ BLACKMAIL (210)	0	0.0	0	
BURGLARY/ BREAKING & ENTERING (220)	15	5.3	0	0.0
LARCENY/THEFT OFFENSES (Total)	25	8.8	0	0.0
Pocket-picking (23A)	0	0.0	0	0.0
Purse-snatching (23B)	0	0.0	0	0.0
Shoplifting (23C)	0	0.0	0	0.0
Theft From Building (23D)	5	1.8	0	0.0
From Coin Operated Machine or Device (23E)	0	0.0	0	0.0
Theft From Motor Vehicle (23F)	3	1.1	0	0.0
Theft of Motor Vehicle Parts/Accessories (23G)	0	0.0	0	0.0
All Other Larceny (23H)	17	6.0	0	
MOTOR VEHICLE THEFT (240)	0	0.0	0	0.0
COUNTERFEITING/ FORGERY (250)	0	0.0	0	0.0
FRAUD OFFENSES (Total)	3	1.1	0	0.0
False Pretenses/Swindle/Confidence Game (26A)	3	1.1	0	0.0
Credit Card/Automatic Teller Fraud (26B)	0	0.0	0	
Impersonation (26C)	0	0.0	0	
Welfare Fraud (26D)	0	0.0	0	0.0
Wire Fraud (26E)	0	0.0	0	0.0
EMBEZZLEMENT (270)	0	0.0	0	0.0
STOLEN PROPERTY OFFENSES (280)	0	0.0	0	0.0
DESTRUCTION/ DAMAGE/ VANDALISM (290)	6	2.1	0	0.0
DRUG/NARCOTIC VIOLATIONS (Total)	4	1.4	0	0.0
Drugs/Narcotics Violations (35A)	2	0.7	0	0.0
Drug Equipment Violations (35B)	2	0.7	0	0.0

GROUP A OFFENSES	Offenses	Rate per	Clearances	% of Offenses
		1000.0		Cleared
SEX OFFENSES (NONFORCIBLE) (Total)	0	0.0	0	0.0
Incest (36A)	0	0.0	0	0.0
Statutory Rape (36B)	0	0.0	0	0.0
PORNOGRAPHY/ OBSCENE MATERIAL (370)	0	0.0	0	0.0
GAMBLING OFFENSES (Total)	0	0.0	0	0.0
Betting/Wagering (39A)	0	0.0	0	0.0
Operating/Promoting/Assisting Gambling (39B)	0	0.0	0	0.0
Gambling Equipment Violations (39C)	0	0.0	0	0.0
Sports Tampering (39D)	0	0.0	0	0.0
PROSTITUTION OFFENSES (Total)	0	0.0	0	0.0
Prostitution (40A)	0	0.0	0	0.0
Assisting or Promoting Prostitution (40B)	0	0.0	0	0.0
BRIBERY (510)	0	0.0	0	0.0
WEAPON LAW VIOLATIONS (520)	0	0.0	0	0.0

GROUP B OFFENSES	Offenses	Rate per	Clearances	% of offenses
		1000.0		cleared
Bad Checks (90A)	0	0.0	0	0.0
Curfew/Loitering/Vagrancy Violations (90B)	0	0.0	0	0.0
Disorderly Conduct (90C)	0	0.0	0	0.0
Driving Under The Influence (90D)	0	0.0	0	0.0
Drunkenness (90E)	1	0.4	1	100.0
Family Offenses (Nonviolent) (90F)	0	0.0	0	0.0
Liquor Law Violations (90G)	1	0.4	1	100.0
Peeping Tom (90H)	0	0.0	0	0.0
Runaway (90I)	0	0.0	0	0.0
Trespass Of Real Property (90J)	1	0.4	1	100.0
All Other Offenses (90Z)	0	0.0	0	0.0

2007 Fall Term Campus Population	
Undergraduate Enrollment	2,394
Graduate Enrollment	157
Staff Personnel	196
Faculty Personnel	78
Security Personnel	6
Total Campus Population	2,831

## **Union University**

GROUP A OFFENSES	Offenses	Rate per 1000.0	Clearances	% of Offenses Cleared
			0	
HOMICIDE OFFENSES (Total)	0		-	
Murder and Nonnegligent Manslaughter (09A)	0	0.0	0	
Negligent Manslaughter (09B)	0	0.0	0	
KIDNAPPING/ ABDUCTION (100)	÷	0.0	÷	0.0
SEX OFFENSES (FORCIBLE) (Total)	1	0.3	0	0.0
Forcible Rape (11A)	1	0.3	0	0.0
Forcible Sodomy (11B)	0	0.0	0	0.0
Sexual Assault With An Object (11C)	0	0.0	0	0.0
Forcible Fondling (11D)	0	0.0	0	
ROBBERY(120)	0	0.0	0	0.0
ASSAULT OFFENSES (Total)	5	1.5	1	20.0
Aggravated Assault (13A)	0	0.0	0	0.0
Simple Assault (13B)	3	0.9	1	33.3
Intimidation (13C)	1	0.3	0	0.0
Stalking (13D)	1	0.3	0	÷.•
ARSON (200)	0	0.0	0	
EXTORTION/ BLACKMAIL (210)	0	0.0	0	
BURGLARY/ BREAKING & ENTERING (220)	3	0.9	0	0.0
LARCENY/THEFT OFFENSES (Total)	9	2.8	0	0.0
Pocket-picking (23A)	0	0.0	0	
Purse-snatching (23B)	0	0.0	0	0.0
Shoplifting (23C)	0	0.0	0	
Theft From Building (23D)	9	2.8	0	0.0
From Coin Operated Machine or Device (23E)	0	0.0	0	0.0
Theft From Motor Vehicle (23F)	0	0.0	0	0.0
Theft of Motor Vehicle Parts/Accessories (23G)	0	0.0	0	0.0
All Other Larceny (23H)	0	0.0	0	
MOTOR VEHICLE THEFT (240)	0	0.0	0	÷.•
COUNTERFEITING/ FORGERY (250)	0	0.0	0	
FRAUD OFFENSES (Total)	0	0.0	0	
False Pretenses/Swindle/Confidence Game (26A)	0	0.0	0	0.0
Credit Card/Automatic Teller Fraud (26B)	0	0.0	0	
Impersonation (26C)	0	0.0	0	
Welfare Fraud (26D)	0	0.0	0	0.0
Wire Fraud (26E)	0	0.0	0	0.0
EMBEZZLEMENT (270)	0	0.0	0	0.0
STOLEN PROPERTY OFFENSES (280)	0	0.0	0	0.0
DESTRUCTION/ DAMAGE/ VANDALISM (290)	6	1.9	1	16.7
DRUG/NARCOTIC VIOLATIONS (Total)	0	0.0	0	0.0
Drugs/Narcotics Violations (35A)	0	0.0	0	0.0
Drug Equipment Violations (35B)	0	0.0	0	0.0

GROUP A OFFENSES	Offenses	Rate per	Clearances	% of Offenses
		1000.0		Cleared
SEX OFFENSES (NONFORCIBLE) (Total)	0	0.0	0	0.0
Incest (36A)	0	0.0	0	0.0
Statutory Rape (36B)	0	0.0	0	0.0
PORNOGRAPHY/ OBSCENE MATERIAL (370)	0	0.0	0	0.0
GAMBLING OFFENSES (Total)	0	0.0	0	0.0
Betting/Wagering (39A)	0	0.0	0	0.0
Operating/Promoting/Assisting Gambling (39B)	0	0.0	0	0.0
Gambling Equipment Violations (39C)	0	0.0	0	0.0
Sports Tampering (39D)	0	0.0	0	0.0
PROSTITUTION OFFENSES (Total)	0	0.0	0	0.0
Prostitution (40A)	0	0.0	0	0.0
Assisting or Promoting Prostitution (40B)	0	0.0	0	0.0
BRIBERY (510)	0	0.0	0	0.0
WEAPON LAW VIOLATIONS (520)	0	0.0	0	0.0

GROUP B OFFENSES	Offenses	Rate per	Clearances	% of offenses
		1000.0		cleared
Bad Checks (90A)	0	0.0	0	0.0
Curfew/Loitering/Vagrancy Violations (90B)	0	0.0	0	0.0
Disorderly Conduct (90C)	0	0.0	0	0.0
Driving Under The Influence (90D)	0	0.0	0	0.0
Drunkenness (90E)	0	0.0	0	0.0
Family Offenses (Nonviolent) (90F)	0	0.0	0	0.0
Liquor Law Violations (90G)	9	2.8	9	100.0
Peeping Tom (90H)	0	0.0	0	0.0
Runaway (90I)	0	0.0	0	0.0
Trespass Of Real Property (90J)	0	0.0	0	0.0
All Other Offenses (90Z)	0	0.0	0	0.0

2007 Fall Term Campus Population	
Undergraduate Enrollment	2,014
Graduate Enrollment	788
Staff Personnel	201
Faculty Personnel	237
Security Personnel	9
Total Campus Population	3,249

## University of Memphis

GROUP A OFFENSES	Offenses	Rate per 1000.0	Clearances	% of Offenses Cleared
HOMICIDE OFFENSES (Total)	1	0.1	1	100.0
Murder and Nonnegligent Manslaughter (09A)	1	0.1	1	100.0
Negligent Manslaughter (09A)	0	0.0	0	0.0
KIDNAPPING/ ABDUCTION (100)	0	0.0	0	0.0
SEX OFFENSES (FORCIBLE) (Total)	5	0.0	3	60.0
Forcible Rape (11A)	2	0.2	2	100.0
Forcible Sodomy (11B)	0	0.0	0	0.0
Sexual Assault With An Object (11C)	0	0.0	0	0.0
Forcible Fondling (11D)	3	0.1	1	33.3
ROBBERY(120)	1	0.1	1	100.0
ASSAULT OFFENSES (Total)	63	2.9	47	74.6
Aggravated Assault (13A)	2	0.1	2	100.0
Simple Assault (13B)	36	1.7	32	88.9
Intimidation (13C)	24	1.1	13	54.2
Stalking (13D)	1	0.1	0	0.0
ARSON (200)	1	0.1	0	0.0
EXTORTION/ BLACKMAIL (210)	1	0.1	0	0.0
BURGLARY/ BREAKING & ENTERING (220)	29	1.3	5	17.2
LARCENY/THEFT OFFENSES (Total)	159	7.4	26	16.4
Pocket-picking (23A)	0	0.0	0	0.0
Purse-snatching (23B)	0	0.0	0	0.0
Shoplifting (23C)	2	0.1	2	100.0
Theft From Building (23D)	49	2.3	3	6.1
From Coin Operated Machine or Device (23E)	17	0.8	16	94.1
Theft From Motor Vehicle (23F)	20	0.9	0	0.0
Theft of Motor Vehicle Parts/Accessories (23G)	47	2.2	0	0.0
All Other Larceny (23H)	24	1.1	5	20.8
MOTOR VEHICLE THEFT (240)	9	0.4	0	0.0
COUNTERFEITING/ FORGERY (250)	1	0.1	1	100.0
FRAUD OFFENSES (Total)	5	0.2	3	60.0
False Pretenses/Swindle/Confidence Game (26A)	3	0.1	2	66.7
Credit Card/Automatic Teller Fraud (26B)	2	0.1	1	50.0
Impersonation (26C)	0	0.0	0	0.0
Welfare Fraud (26D)	0	0.0	0	0.0
Wire Fraud (26E)	0	0.0	0	0.0
EMBEZZLEMENT (270)	2	0.1	2	100.0
STOLEN PROPERTY OFFENSES (280)	1	0.1	1	100.0
DESTRUCTION/ DAMAGE/ VANDALISM (290)	45	2.1	9	20.0
DRUG/NARCOTIC VIOLATIONS (Total)	13	0.6	13	100.0
Drugs/Narcotics Violations (35A)	10	0.5	10	100.0
Drug Equipment Violations (35B)	3	0.1	3	100.0

GROUP A OFFENSES	Offenses	Rate per	Clearances	% of Offenses
		1000.0		Cleared
SEX OFFENSES (NONFORCIBLE) (Total)	0	0.0	0	0.0
Incest (36A)	0	0.0	0	0.0
Statutory Rape (36B)	0	0.0	0	0.0
PORNOGRAPHY/ OBSCENE MATERIAL (370)	0	0.0	0	0.0
GAMBLING OFFENSES (Total)	0	0.0	0	0.0
Betting/Wagering (39A)	0	0.0	0	0.0
Operating/Promoting/Assisting Gambling (39B)	0	0.0	0	0.0
Gambling Equipment Violations (39C)	0	0.0	0	0.0
Sports Tampering (39D)	0	0.0	0	0.0
PROSTITUTION OFFENSES (Total)	0	0.0	0	0.0
Prostitution (40A)	0	0.0	0	0.0
Assisting or Promoting Prostitution (40B)	0	0.0	0	0.0
BRIBERY (510)	0	0.0	0	0.0
WEAPON LAW VIOLATIONS (520)	2	0.1	2	100.0

GROUP B OFFENSES	Offenses	Rate per	Clearances	% of offenses
		1000.0		cleared
Bad Checks (90A)	0	0.0	0	0.0
Curfew/Loitering/Vagrancy Violations (90B)	0	0.0	0	0.0
Disorderly Conduct (90C)	0	0.0	0	0.0
Driving Under The Influence (90D)	0	0.0	0	0.0
Drunkenness (90E)	8	0.4	8	100.0
Family Offenses (Nonviolent) (90F)	2	0.1	2	100.0
Liquor Law Violations (90G)	5	0.2	5	100.0
Peeping Tom (90H)	0	0.0	0	0.0
Runaway (90I)	1	0.1	1	100.0
Trespass Of Real Property (90J)	7	0.3	7	100.0
All Other Offenses (90Z)	1	0.1	1	100.0

2007 Fall Term Campus Population	
Undergraduate Enrollment	14,399
Graduate Enrollment	3,702
Staff Personnel	2,050
Faculty Personnel	1,383
Security Personnel	34
Total Campus Population	21,568

## University of Tennessee at Chattanooga

GROUP A OFFENSES	Offenses	Rate per	Clearances	% of Offenses
	ļ	1000.0		Cleared
HOMICIDE OFFENSES (Total)	0			0.0
Murder and Nonnegligent Manslaughter (09A)	0		-	0.0
Negligent Manslaughter (09B)	0	0.0	0	0.0
KIDNAPPING/ ABDUCTION (100)	0		0	0.0
SEX OFFENSES (FORCIBLE) (Total)	2		0	0.0
Forcible Rape (11A)	1	0.1	0	0.0
Forcible Sodomy (11B)	0	0.0	-	0.0
Sexual Assault With An Object (11C)	0	0.0	0	0.0
Forcible Fondling (11D)	1	0.1	0	0.0
ROBBERY(120)	2	-	0	0.0
ASSAULT OFFENSES (Total)	46	5.0	23	50.0
Aggravated Assault (13A)	4	0.4	2	50.0
Simple Assault (13B)	34	3.7	19	55.9
Intimidation (13C)	7	0.8	2	28.6
Stalking (13D)	1	0.1	0	0.0
ARSON (200)	1	0.1	0	0.0
EXTORTION/ BLACKMAIL (210)	0		0	0.0
BURGLARY/ BREAKING & ENTERING (220)	62	6.7	6	9.7
LARCENY/THEFT OFFENSES (Total)	142	15.4	8	5.6
Pocket-picking (23A)	0	0.0	0	0.0
Purse-snatching (23B)	1	0.1	1	100.0
Shoplifting (23C)	0	0.0	0	0.0
Theft From Building (23D)	46	5.0	2	4.4
From Coin Operated Machine or Device (23E)	10	1.1	0	0.0
Theft From Motor Vehicle (23F)	47	5.1	0	0.0
Theft of Motor Vehicle Parts/Accessories (23G)	14	1.5	0	0.0
All Other Larceny (23H)	24	2.6	5	20.8
MOTOR VEHICLE THEFT (240)	4	0.4	0	0.0
COUNTERFEITING/ FORGERY (250)	2	0.2	0	0.0
FRAUD OFFENSES (Total)	10	1.1	7	70.0
False Pretenses/Swindle/Confidence Game (26A)	0	0.0	0	0.0
Credit Card/Automatic Teller Fraud (26B)	3	0.3	0	0.0
Impersonation (26C)	7	0.8	7	100.0
Welfare Fraud (26D)	0	0.0	0	0.0
Wire Fraud (26E)	0	0.0	0	0.0
EMBEZZLEMENT (270)	0	0.0	0	0.0
STOLEN PROPERTY OFFENSES (280)	0	0.0	0	0.0
DESTRUCTION/ DAMAGE/ VANDALISM (290)	98	10.6	12	12.2
DRUG/NARCOTIC VIOLATIONS (Total)	77	8.4	74	96.1
Drugs/Narcotics Violations (35A)	54	5.9	52	96.3
Drug Equipment Violations (35B)	23	2.5	22	95.7

GROUP A OFFENSES	Offenses	Rate per	Clearances	% of Offenses
		1000.0		Cleared
SEX OFFENSES (NONFORCIBLE) (Total)	0	0.0	0	0.0
Incest (36A)	0	0.0	0	0.0
Statutory Rape (36B)	0	0.0	0	0.0
PORNOGRAPHY/ OBSCENE MATERIAL (370)	0	0.0	0	0.0
GAMBLING OFFENSES (Total)	0	0.0	0	0.0
Betting/Wagering (39A)	0	0.0	0	0.0
Operating/Promoting/Assisting Gambling (39B)	0	0.0	0	0.0
Gambling Equipment Violations (39C)	0	0.0	0	0.0
Sports Tampering (39D)	0	0.0	0	0.0
PROSTITUTION OFFENSES (Total)	0	0.0	0	0.0
Prostitution (40A)	0	0.0	0	0.0
Assisting or Promoting Prostitution (40B)	0	0.0	0	0.0
BRIBERY (510)	0	0.0	0	0.0
WEAPON LAW VIOLATIONS (520)	8	0.9	6	75.0

GROUP B OFFENSES	Offenses	Rate per	Clearances	% of offenses
		1000.0		cleared
Bad Checks (90A)	0	0.0	0	0.0
Curfew/Loitering/Vagrancy Violations (90B)	0	0.0	0	0.0
Disorderly Conduct (90C)	18	2.0	18	100.0
Driving Under The Influence (90D)	16	1.7	16	100.0
Drunkenness (90E)	17	1.9	17	100.0
Family Offenses (Nonviolent) (90F)	0	0.0	0	0.0
Liquor Law Violations (90G)	156	16.9	156	100.0
Peeping Tom (90H)	0	0.0	0	0.0
Runaway (90I)	0	0.0	0	0.0
Trespass Of Real Property (90J)	36	3.9	36	100.0
All Other Offenses (90Z)	10	1.1	10	100.0

2007 Fall Term Campus Population	
Undergraduate Enrollment	7,316
Graduate Enrollment	852
Staff Personnel	543
Faculty Personnel	474
Security Personnel	28
Total Campus Population	9,213

## University of Tennessee at Knoxville

GROUP A OFFENSES	Offenses	Rate per 1000.0	Clearances	% of Offenses Cleared
HOMICIDE OFFENSES (Total)	0		0	
Murder and Nonnegligent Manslaughter (09A)	0		-	
Negligent Manslaughter (09B)	0	0.0		0.0
KIDNAPPING/ ABDUCTION (100)	0	0.0	-	
SEX OFFENSES (FORCIBLE) (Total)	1	0.0	-	
Forcible Rape (11A)	1	0.0	-	
Forcible Sodomy (11B)	0	0.0		0.0
Sexual Assault With An Object (11C)	0	0.0	0	0.0
Forcible Fondling (11D)	0	0.0		0.0
ROBBERY(120)	0	0.0	0	0.0
ASSAULT OFFENSES (Total)	27	0.8	6	22.2
Aggravated Assault (13A)	3	0.1	2	66.7
Simple Assault (13B)	18	0.5	4	22.2
Intimidation (13C)	6	0.2	0	0.0
Stalking (13D)	0	0.0	0	0.0
ARSON (200)	0	0.0	0	0.0
EXTORTION/ BLACKMAIL (210)	0	0.0	0	0.0
BURGLARY/ BREAKING & ENTERING (220)	3	0.1	0	0.0
LARCENY/THEFT OFFENSES (Total)	404	11.8	7	1.7
Pocket-picking (23A)	1	0.0	0	0.0
Purse-snatching (23B)	2	0.1	2	100.0
Shoplifting (23C)	2	0.1	0	0.0
Theft From Building (23D)	91	2.7	1	1.1
From Coin Operated Machine or Device (23E)	0	0.0	-	0.0
Theft From Motor Vehicle (23F)	111	3.2		0.9
Theft of Motor Vehicle Parts/Accessories (23G)	3	0.1	0	
All Other Larceny (23H)	194		-	-
MOTOR VEHICLE THEFT (240)	6	-	-	
COUNTERFEITING/ FORGERY (250)	0	0.0	-	
FRAUD OFFENSES (Total)	0		-	0.0
False Pretenses/Swindle/Confidence Game (26A)	0	0.0	÷	0.0
Credit Card/Automatic Teller Fraud (26B)	0	0.0	-	
Impersonation (26C)	0	0.0	-	0.0
Welfare Fraud (26D)	0	0.0		0.0
Wire Fraud (26E)	0	0.0	-	
EMBEZZLEMENT (270)	0	0.0	0	0.0
STOLEN PROPERTY OFFENSES (280)	0	0.0	0	0.0
DESTRUCTION/ DAMAGE/ VANDALISM (290)	85	2.5	2	2.4
DRUG/NARCOTIC VIOLATIONS (Total)	47	1.4	22	46.8
Drugs/Narcotics Violations (35A)	38	1.1	19	50.0
Drug Equipment Violations (35B)	9	0.3	_	

GROUP A OFFENSES	Offenses	Rate per	Clearances	% of Offenses
		1000.0		Cleared
SEX OFFENSES (NONFORCIBLE) (Total)	1	0.0	1	100.0
Incest (36A)	0	0.0	0	0.0
Statutory Rape (36B)	1	0.0	1	100.0
PORNOGRAPHY/ OBSCENE MATERIAL (370)	0	0.0	0	0.0
GAMBLING OFFENSES (Total)	0	0.0	0	0.0
Betting/Wagering (39A)	0	0.0	0	0.0
Operating/Promoting/Assisting Gambling (39B)	0	0.0	0	0.0
Gambling Equipment Violations (39C)	0	0.0	0	0.0
Sports Tampering (39D)	0	0.0	0	0.0
PROSTITUTION OFFENSES (Total)	0	0.0	0	0.0
Prostitution (40A)	0	0.0	0	0.0
Assisting or Promoting Prostitution (40B)	0	0.0	0	0.0
BRIBERY (510)	0	0.0	0	0.0
WEAPON LAW VIOLATIONS (520)	1	0.0	0	0.0

GROUP B OFFENSES	Offenses	Rate per	Clearances	% of offenses
		1000.0		cleared
Bad Checks (90A)	0	0.0	0	0.0
Curfew/Loitering/Vagrancy Violations (90B)	0	0.0	0	0.0
Disorderly Conduct (90C)	1	0.0	1	100.0
Driving Under The Influence (90D)	41	1.2	41	100.0
Drunkenness (90E)	160	4.7	160	100.0
Family Offenses (Nonviolent) (90F)	0	0.0	0	0.0
Liquor Law Violations (90G)	3	0.1	3	100.0
Peeping Tom (90H)	0	0.0	0	0.0
Runaway (90I)	0	0.0	0	0.0
Trespass Of Real Property (90J)	20	0.6	20	100.0
All Other Offenses (90Z)	0	0.0	0	0.0

2007 Fall Term Campus Population	
Undergraduate Enrollment	20,643
Graduate Enrollment	5,285
Staff Personnel	6,460
Faculty Personnel	1,902
Security Personnel	97
Total Campus Population	34,387

## University of Tennessee at Martin

GROUP A OFFENSES	Offenses	Rate per 1000.0	Clearances	% of Offenses Cleared
HOMICIDE OFFENSES (Total)	0		0	0.0
Murder and Nonnegligent Manslaughter (09A)	0			0.0
Negligent Manslaughter (09B)	0	0.0	-	0.0
KIDNAPPING/ ABDUCTION (100)	0		0	0.0
SEX OFFENSES (FORCIBLE) (Total)	0		-	0.0
Forcible Rape (11A)	0	0.0	-	0.0
Forcible Sodomy (11B)	0	0.0		0.0
Sexual Assault With An Object (11C)	0	0.0	0	0.0
Forcible Fondling (11D)	0	0.0	0	0.0
ROBBERY(120)	2	0.2	2	100.0
ASSAULT OFFENSES (Total)	21	2.3	18	85.7
Aggravated Assault (13A)	1	0.1	1	100.0
Simple Assault (13B)	12	1.3	10	83.3
Intimidation (13C)	7	0.8	6	85.7
Stalking (13D)	1	0.1	1	100.0
ARSON (200)	0	0.0	0	0.0
EXTORTION/ BLACKMAIL (210)	0	0.0	0	0.0
BURGLARY/ BREAKING & ENTERING (220)	15	1.6	6	40.0
LARCENY/THEFT OFFENSES (Total)	54	5.9	-	14.8
Pocket-picking (23A)	0	0.0	-	0.0
Purse-snatching (23B)	0	0.0	0	0.0
Shoplifting (23C)	0	÷.÷	-	0.0
Theft From Building (23D)	24	2.6	2	8.3
From Coin Operated Machine or Device (23E)	1	0.1	0	0.0
Theft From Motor Vehicle (23F)	5	0.5	-	60.0
Theft of Motor Vehicle Parts/Accessories (23G)	5	0.5	1	20.0
All Other Larceny (23H)	19	2.1		10.5
MOTOR VEHICLE THEFT (240)	2	0.2		100.0
COUNTERFEITING/ FORGERY (250)	2	0.2	1	50.0
FRAUD OFFENSES (Total)	4	0.4		50.0
False Pretenses/Swindle/Confidence Game (26A)	1	0.1	1	100.0
Credit Card/Automatic Teller Fraud (26B)	3	0.3	1	33.3
Impersonation (26C) Welfare Fraud (26D)	0		-	0.0
	-	0.0		0.0
Wire Fraud (26E)	0	0.0	0	0.0
EMBEZZLEMENT (270)	0	0.0	0	0.0
STOLEN PROPERTY OFFENSES (280)	0	0.0	0	0.0
DESTRUCTION/ DAMAGE/ VANDALISM (290)	24	2.6	2	8.3
DRUG/NARCOTIC VIOLATIONS (Total)	19	2.1	17	89.5
Drugs/Narcotics Violations (35A)	11	1.2	10	90.9
Drug Equipment Violations (35B)	8	0.9	7	87.5

GROUP A OFFENSES	Offenses	Rate per	Clearances	% of Offenses
		1000.0		Cleared
SEX OFFENSES (NONFORCIBLE) (Total)	0	0.0	0	0.0
Incest (36A)	0	0.0	0	0.0
Statutory Rape (36B)	0	0.0	0	0.0
PORNOGRAPHY/ OBSCENE MATERIAL (370)	0	0.0	0	0.0
GAMBLING OFFENSES (Total)	0	0.0	0	0.0
Betting/Wagering (39A)	0	0.0	0	0.0
Operating/Promoting/Assisting Gambling (39B)	0	0.0	0	0.0
Gambling Equipment Violations (39C)	0	0.0	0	0.0
Sports Tampering (39D)	0	0.0	0	0.0
PROSTITUTION OFFENSES (Total)	0	0.0	0	0.0
Prostitution (40A)	0	0.0	0	0.0
Assisting or Promoting Prostitution (40B)	0	0.0	0	0.0
BRIBERY (510)	0	0.0	0	0.0
WEAPON LAW VIOLATIONS (520)	0	0.0	0	0.0

GROUP B OFFENSES	Offenses	Rate per	Clearances	% of offenses
		1000.0		cleared
Bad Checks (90A)	0	0.0	0	0.0
Curfew/Loitering/Vagrancy Violations (90B)	0	0.0	0	0.0
Disorderly Conduct (90C)	3	0.3	1	33.3
Driving Under The Influence (90D)	6	0.7	6	100.0
Drunkenness (90E)	6	0.7	6	100.0
Family Offenses (Nonviolent) (90F)	0	0.0	0	0.0
Liquor Law Violations (90G)	62	6.8	62	100.0
Peeping Tom (90H)	0	0.0	0	0.0
Runaway (90I)	0	0.0	0	0.0
Trespass Of Real Property (90J)	1	0.1	1	100.0
All Other Offenses (90Z)	4	0.4	4	100.0

2007 Fall Term Campus Population	
Undergraduate Enrollment	7,676
Graduate Enrollment	704
Staff Personnel	508
Faculty Personnel	284
Security Personnel	16
Total Campus Population	9,188

## University of Tennessee at Memphis

GROUP A OFFENSES	Offenses	Rate per	Clearances	% of Offenses
		1000.0		Cleared
HOMICIDE OFFENSES (Total)	0	0.0	0	0.0
Murder and Nonnegligent Manslaughter (09A)	0	0.0	0	0.0
Negligent Manslaughter (09B)	0	0.0	0	0.0
KIDNAPPING/ ABDUCTION (100)	0		0	0.0
SEX OFFENSES (FORCIBLE) (Total)	0	0.0	0	0.0
Forcible Rape (11A)	0	0.0	0	0.0
Forcible Sodomy (11B)	0	0.0	0	0.0
Sexual Assault With An Object (11C)	0	0.0	0	0.0
Forcible Fondling (11D)	0	0.0	0	0.0
ROBBERY(120)	1	0.1	1	100.0
ASSAULT OFFENSES (Total)	11	1.2	3	27.3
Aggravated Assault (13A)	2	0.2	2	100.0
Simple Assault (13B)	1	0.1	1	100.0
Intimidation (13C)	8		0	0.0
Stalking (13D)	0		0	0.0
ARSON (200)	0		0	0.0
EXTORTION/ BLACKMAIL (210)	0		0	0.0
BURGLARY/ BREAKING & ENTERING (220)	1		0	0.0
LARCENY/THEFT OFFENSES (Total)	54	6.0	0	0.0
Pocket-picking (23A)	0	0.0	0	0.0
Purse-snatching (23B)	0	0.0	0	0.0
Shoplifting (23C)	0	0.0	0	0.0
Theft From Building (23D)	29	3.2	0	0.0
From Coin Operated Machine or Device (23E)	0		0	0.0
Theft From Motor Vehicle (23F)	20		0	0.0
Theft of Motor Vehicle Parts/Accessories (23G)	5		0	0.0
All Other Larceny (23H)	0		0	0.0
MOTOR VEHICLE THEFT (240)	4	-	0	0.0
COUNTERFEITING/ FORGERY (250)	0		0	0.0
FRAUD OFFENSES (Total)	0		0	0.0
False Pretenses/Swindle/Confidence Game (26A)	0		0	0.0
Credit Card/Automatic Teller Fraud (26B)	0		0	0.0
Impersonation (26C)	0	0.0	0	0.0
Welfare Fraud (26D)	0	0.0	0	0.0
Wire Fraud (26E)	0	0.0	0	0.0
EMBEZZLEMENT (270)	0	0.0	0	0.0
STOLEN PROPERTY OFFENSES (280)	0	0.0	0	0.0
DESTRUCTION/ DAMAGE/ VANDALISM (290)	10	1.1	0	0.0
DRUG/NARCOTIC VIOLATIONS (Total)	2	0.2	2	100.0
Drugs/Narcotics Violations (35A)	1	0.1	1	100.0
Drug Equipment Violations (35B)	1	0.1	1	100.0

GROUP A OFFENSES	Offenses	Rate per	Clearances	% of Offenses
		1000.0		Cleared
SEX OFFENSES (NONFORCIBLE) (Total)	0	0.0	0	0.0
Incest (36A)	0	0.0	0	0.0
Statutory Rape (36B)	0	0.0	0	0.0
PORNOGRAPHY/ OBSCENE MATERIAL (370)	0	0.0	0	0.0
GAMBLING OFFENSES (Total)	0	0.0	0	0.0
Betting/Wagering (39A)	0	0.0	0	0.0
Operating/Promoting/Assisting Gambling (39B)	0	0.0	0	0.0
Gambling Equipment Violations (39C)	0	0.0	0	0.0
Sports Tampering (39D)	0	0.0	0	0.0
PROSTITUTION OFFENSES (Total)	0	0.0	0	0.0
Prostitution (40A)	0	0.0	0	0.0
Assisting or Promoting Prostitution (40B)	0	0.0	0	0.0
BRIBERY (510)	0	0.0	0	0.0
WEAPON LAW VIOLATIONS (520)	0	0.0	0	0.0

GROUP B OFFENSES	Offenses	Rate per	Clearances	% of offenses
		1000.0		cleared
Bad Checks (90A)	0	0.0	0	0.0
Curfew/Loitering/Vagrancy Violations (90B)	0	0.0	0	0.0
Disorderly Conduct (90C)	0	0.0	0	0.0
Driving Under The Influence (90D)	0	0.0	0	0.0
Drunkenness (90E)	0	0.0	0	0.0
Family Offenses (Nonviolent) (90F)	0	0.0	0	0.0
Liquor Law Violations (90G)	0	0.0	0	0.0
Peeping Tom (90H)	0	0.0	0	0.0
Runaway (90I)	0	0.0	0	0.0
Trespass Of Real Property (90J)	7	0.8	7	100.0
All Other Offenses (90Z)	0	0.0	0	0.0

2007 Fall Term Campus Population	
Undergraduate Enrollment	229
Graduate Enrollment	2,278
Staff Personnel	2,991
Faculty Personnel	3,477
Security Personnel	39
Total Campus Population	9,014

## University of Tennessee Space Institute

GROUP A OFFENSES	Offenses	Rate per	Clearances	% of Offenses
		1000.0		Cleared
HOMICIDE OFFENSES (Total)	0			
Murder and Nonnegligent Manslaughter (09A)	0			
Negligent Manslaughter (09B)	0	0.0	-	÷.•
KIDNAPPING/ ABDUCTION (100)	0		-	
SEX OFFENSES (FORCIBLE) (Total)	0		-	
Forcible Rape (11A)	0	0.0	-	
Forcible Sodomy (11B)	0	0.0	-	
Sexual Assault With An Object (11C)	0			0.0
Forcible Fondling (11D)	0		0	
ROBBERY(120)	0			
ASSAULT OFFENSES (Total)	0		0	
Aggravated Assault (13A)	0	0.0	0	
Simple Assault (13B)	0		-	
Intimidation (13C)	0	0.0	0	0.0
Stalking (13D)	0		0	0.0
ARSON (200)	0	0.0	-	0.0
EXTORTION/ BLACKMAIL (210)	0	0.0	-	
BURGLARY/ BREAKING & ENTERING (220)	0	0.0	0	0.0
LARCENY/THEFT OFFENSES (Total)	0	0.0	0	0.0
Pocket-picking (23A)	0	0.0	0	0.0
Purse-snatching (23B)	0	0.0	0	0.0
Shoplifting (23C)	0	0.0	0	0.0
Theft From Building (23D)	0	0.0	0	0.0
From Coin Operated Machine or Device (23E)	0	0.0	0	0.0
Theft From Motor Vehicle (23F)	0	0.0	0	0.0
Theft of Motor Vehicle Parts/Accessories (23G)	0	0.0	0	0.0
All Other Larceny (23H)	0	0.0	0	0.0
MOTOR VEHICLE THEFT (240)	0	0.0	0	0.0
COUNTERFEITING/ FORGERY (250)	0	0.0	0	0.0
FRAUD OFFENSES (Total)	0	0.0	0	0.0
False Pretenses/Swindle/Confidence Game (26A)	0	0.0	0	0.0
Credit Card/Automatic Teller Fraud (26B)	0	0.0	0	0.0
Impersonation (26C)	0	0.0	0	0.0
Welfare Fraud (26D)	0	0.0	0	0.0
Wire Fraud (26E)	0	0.0	0	0.0
EMBEZZLEMENT (270)	0	0.0	0	0.0
STOLEN PROPERTY OFFENSES (280)	0	0.0	0	0.0
DESTRUCTION/ DAMAGE/ VANDALISM (290)	0	0.0	0	0.0
DRUG/NARCOTIC VIOLATIONS (Total)	0		0	0.0
Drugs/Narcotics Violations (35A)	0	0.0	0	0.0
Drug Equipment Violations (35B)	0	0.0	0	0.0

GROUP A OFFENSES	Offenses	Rate per	Clearances	% of Offenses
		1000.0		Cleared
SEX OFFENSES (NONFORCIBLE) (Total)	0	0.0	0	0.0
Incest (36A)	0	0.0	0	0.0
Statutory Rape (36B)	0	0.0	0	0.0
PORNOGRAPHY/ OBSCENE MATERIAL (370)	0	0.0	0	0.0
GAMBLING OFFENSES (Total)	0	0.0	0	0.0
Betting/Wagering (39A)	0	0.0	0	0.0
Operating/Promoting/Assisting Gambling (39B)	0	0.0	0	0.0
Gambling Equipment Violations (39C)	0	0.0	0	0.0
Sports Tampering (39D)	0	0.0	0	0.0
PROSTITUTION OFFENSES (Total)	0	0.0	0	0.0
Prostitution (40A)	0	0.0	0	0.0
Assisting or Promoting Prostitution (40B)	0	0.0	0	0.0
BRIBERY (510)	0	0.0	0	0.0
WEAPON LAW VIOLATIONS (520)	0	0.0	0	0.0

GROUP B OFFENSES	Offenses	Rate per	Clearances	% of offenses
		1000.0		cleared
Bad Checks (90A)	0	0.0	0	0.0
Curfew/Loitering/Vagrancy Violations (90B)	0	0.0	0	0.0
Disorderly Conduct (90C)	0	0.0	0	0.0
Driving Under The Influence (90D)	0	0.0	0	0.0
Drunkenness (90E)	0	0.0	0	0.0
Family Offenses (Nonviolent) (90F)	0	0.0	0	0.0
Liquor Law Violations (90G)	0	0.0	0	0.0
Peeping Tom (90H)	0	0.0	0	0.0
Runaway (90I)	0	0.0	0	0.0
Trespass Of Real Property (90J)	0	0.0	0	0.0
All Other Offenses (90Z)	0	0.0	0	0.0

2007 Fall Term Campus Population	
Undergraduate Enrollment	0
Graduate Enrollment	157
Staff Personnel	103
Faculty Personnel	63
Security Personnel	0
Total Campus Population	323

## University of the South

GROUP A OFFENSES	Offenses	Rate per 1000.0	Clearances	% of Offenses Cleared
HOMICIDE OFFENSES (Total)	0		0	0.0
Murder and Nonnegligent Manslaughter (09A)	0	0.0	-	0.0
Negligent Manslaughter (098)	0	0.0	0	0.0
KIDNAPPING/ ABDUCTION (100)	0	0.0	0	0.0
SEX OFFENSES (FORCIBLE) (Total)	0	0.0	0	0.0
Forcible Rape (11A)	0	0.0	0	0.0
Forcible Sodomy (11B)	0	0.0	0	0.0
Sexual Assault With An Object (11C)	0	0.0	0	0.0
Forcible Fondling (11D)	0	0.0	0	0.0
ROBBERY(120)	0	0.0	0	0.0
ASSAULT OFFENSES (Total)	6	2.7	3	50.0
Aggravated Assault (13A)	1	0.5	1	100.0
Simple Assault (13B)	3	1.4	1	33.3
Intimidation (13C)	2	0.9	1	50.0
Stalking (13D)	0	0.0	0	0.0
ARSON (200)	1	0.5	0	0.0
EXTORTION/ BLACKMAIL (210)	0	0.0	0	0.0
BURGLARY/ BREAKING & ENTERING (220)	14	6.3	0	0.0
LARCENY/THEFT OFFENSES (Total)	40	18.1	0	0.0
Pocket-picking (23A)	0	0.0	0	0.0
Purse-snatching (23B)	0	0.0	0	0.0
Shoplifting (23C)	0	0.0	0	0.0
Theft From Building (23D)	27	12.2	0	0.0
From Coin Operated Machine or Device (23E)	0	0.0	0	0.0
Theft From Motor Vehicle (23F)	3	1.4	0	0.0
Theft of Motor Vehicle Parts/Accessories (23G)	2	0.9	0	0.0
All Other Larceny (23H)	8	3.6	0	0.0
MOTOR VEHICLE THEFT (240)	1	0.5	0	0.0
COUNTERFEITING/ FORGERY (250)	1	0.5	0	0.0
FRAUD OFFENSES (Total)	1	0.5	0	0.0
False Pretenses/Swindle/Confidence Game (26A)	0	0.0	0	0.0
Credit Card/Automatic Teller Fraud (26B)	0	0.0	0	0.0
Impersonation (26C)	1	0.5	0	0.0
Welfare Fraud (26D)	0	0.0	0	0.0
Wire Fraud (26E)	0	0.0	0	0.0
EMBEZZLEMENT (270)	0	0.0	0	0.0
STOLEN PROPERTY OFFENSES (280)	0	0.0	0	0.0
DESTRUCTION/ DAMAGE/ VANDALISM (290)	24	10.8	1	4.2
DRUG/NARCOTIC VIOLATIONS (Total)	30	13.6	27	90.0
Drugs/Narcotics Violations (35A)	15	6.8	13	86.7
Drug Equipment Violations (35B)	15	6.8	14	93.3

GROUP A OFFENSES	Offenses	Rate per	Clearances	% of Offenses
		1000.0		Cleared
SEX OFFENSES (NONFORCIBLE) (Total)	0	0.0	0	0.0
Incest (36A)	0	0.0	0	0.0
Statutory Rape (36B)	0	0.0	0	0.0
PORNOGRAPHY/ OBSCENE MATERIAL (370)	0	0.0	0	0.0
GAMBLING OFFENSES (Total)	0	0.0	0	0.0
Betting/Wagering (39A)	0	0.0	0	0.0
Operating/Promoting/Assisting Gambling (39B)	0	0.0	0	0.0
Gambling Equipment Violations (39C)	0	0.0	0	0.0
Sports Tampering (39D)	0	0.0	0	0.0
PROSTITUTION OFFENSES (Total)	0	0.0	0	0.0
Prostitution (40A)	0	0.0	0	0.0
Assisting or Promoting Prostitution (40B)	0	0.0	0	0.0
BRIBERY (510)	0	0.0	0	0.0
WEAPON LAW VIOLATIONS (520)	2	0.9	1	50.0

GROUP B OFFENSES	Offenses	Rate per	Clearances	% of offenses
		1000.0		cleared
Bad Checks (90A)	0	0.0	0	0.0
Curfew/Loitering/Vagrancy Violations (90B)	0	0.0	0	0.0
Disorderly Conduct (90C)	10	4.5	10	100.0
Driving Under The Influence (90D)	9	4.1	9	100.0
Drunkenness (90E)	8	3.6	8	100.0
Family Offenses (Nonviolent) (90F)	0	0.0	0	0.0
Liquor Law Violations (90G)	43	19.4	43	100.0
Peeping Tom (90H)	0	0.0	0	0.0
Runaway (90I)	0	0.0	0	0.0
Trespass Of Real Property (90J)	6	2.7	6	100.0
All Other Offenses (90Z)	4	1.8	4	100.0

2007 Fall Term Campus Population	
Undergraduate Enrollment	1,475
Graduate Enrollment	86
Staff Personnel	439
Faculty Personnel	202
Security Personnel	12
Total Campus Population	2,214

## Vanderbilt University

GROUP A OFFENSES	Offenses	Rate per 1000.0	Clearances	% of Offenses Cleared
HOMICIDE OFFENSES (Total)	0		0	0.0
Murder and Nonnegligent Manslaughter (09A)	0	0.0	-	0.0
Negligent Manslaughter (09B)	0	0.0	-	0.0
KIDNAPPING/ ABDUCTION (100)	2	0.0	-	50.0
SEX OFFENSES (FORCIBLE) (Total)	17	0.5		11.8
Forcible Rape (11A)	13	0.4		15.4
Forcible Sodomy (11B)	1	0.0		0.0
Sexual Assault With An Object (11C)	2	0.1	-	0.0
Forcible Fondling (11D)	1	0.0	0	0.0
ROBBERY(120)	4	0.1	1	25.0
ASSAULT OFFENSES (Total)	149	4.7	95	63.8
Aggravated Assault (13A)	24	0.8	16	66.7
Simple Assault (13B)	77	2.4	47	61.0
Intimidation (13C)	45	1.4	32	71.1
Stalking (13D)	3	0.1	0	0.0
ARSON (200)	3	0.1	0	0.0
EXTORTION/ BLACKMAIL (210)	0	0.0	0	0.0
BURGLARY/ BREAKING & ENTERING (220)	51	1.6	4	7.8
LARCENY/THEFT OFFENSES (Total)	470	14.7	32	6.8
Pocket-picking (23A)	6	0.2	2	33.3
Purse-snatching (23B)	2	0.1	0	0.0
Shoplifting (23C)	2	0.1	1	50.0
Theft From Building (23D)	290	9.1	19	6.6
From Coin Operated Machine or Device (23E)	2	0.1	-	0.0
Theft From Motor Vehicle (23F)	63	2.0	-	4.8
Theft of Motor Vehicle Parts/Accessories (23G)	23	0.7	0	0.0
All Other Larceny (23H)	82	2.6		8.5
MOTOR VEHICLE THEFT (240)	2	0.1	-	0.0
COUNTERFEITING/ FORGERY (250)	5	0.2	-	0.0
FRAUD OFFENSES (Total)	31	1.0		51.6
False Pretenses/Swindle/Confidence Game (26A)	8	0.3		50.0
Credit Card/Automatic Teller Fraud (26B)	5	0.2	-	0.0
Impersonation (26C)	17	0.5		70.6
Welfare Fraud (26D)	0	0.0	_	0.0
Wire Fraud (26E)	1	0.0	0	0.0
EMBEZZLEMENT (270)	19	0.6	4	21.1
STOLEN PROPERTY OFFENSES (280)	1	0.0	1	100.0
DESTRUCTION/ DAMAGE/ VANDALISM (290)	110	3.4	15	13.6
DRUG/NARCOTIC VIOLATIONS (Total)	140	4.4	103	73.6
Drugs/Narcotics Violations (35A)	76	2.4	56	73.7
Drug Equipment Violations (35B)	64	2.0	47	73.4

GROUP A OFFENSES	Offenses	Rate per	Clearances	% of Offenses
		1000.0		Cleared
SEX OFFENSES (NONFORCIBLE) (Total)	0	0.0	0	0.0
Incest (36A)	0	0.0	0	0.0
Statutory Rape (36B)	0	0.0	0	0.0
PORNOGRAPHY/ OBSCENE MATERIAL (370)	0	0.0	0	0.0
GAMBLING OFFENSES (Total)	0	0.0	0	0.0
Betting/Wagering (39A)	0	0.0	0	0.0
Operating/Promoting/Assisting Gambling (39B)	0	0.0	0	0.0
Gambling Equipment Violations (39C)	0	0.0	0	0.0
Sports Tampering (39D)	0	0.0	0	0.0
PROSTITUTION OFFENSES (Total)	0	0.0	0	0.0
Prostitution (40A)	0	0.0	0	0.0
Assisting or Promoting Prostitution (40B)	0	0.0	0	0.0
BRIBERY (510)	0	0.0	0	0.0
WEAPON LAW VIOLATIONS (520)	12	0.4	10	83.3

GROUP B OFFENSES	Offenses	Rate per	Clearances	% of offenses
		1000.0		cleared
Bad Checks (90A)	0	0.0	0	0.0
Curfew/Loitering/Vagrancy Violations (90B)	1	0.0	1	100.0
Disorderly Conduct (90C)	31	1.0	31	100.0
Driving Under The Influence (90D)	70	2.2	70	100.0
Drunkenness (90E)	135	4.2	135	100.0
Family Offenses (Nonviolent) (90F)	0	0.0	0	0.0
Liquor Law Violations (90G)	289	9.0	289	100.0
Peeping Tom (90H)	0	0.0	0	0.0
Runaway (90I)	1	0.0	1	100.0
Trespass Of Real Property (90J)	89	2.8	89	100.0
All Other Offenses (90Z)	6	0.2	6	100.0

2007 Fall Term Campus Population	
Undergraduate Enrollment	6,378
Graduate Enrollment	5,229
Staff Personnel	17,567
Faculty Personnel	2,689
Security Personnel	110
Total Campus Population	31,973

## Volunteer State Community College

GROUP A OFFENSES	Offenses	Rate per	Clearances	% of Offenses
	-	1000.0		Cleared
HOMICIDE OFFENSES (Total)	0			
Murder and Nonnegligent Manslaughter (09A) Negligent Manslaughter (09B)	0	0.0		
KIDNAPPING/ ABDUCTION (100)	0		-	•.•
SEX OFFENSES (FORCIBLE) (Total)	1	0.0	0	
	0	-		
Forcible Rape (11A) Forcible Sodomy (11B)	0	0.0		
Sexual Assault With An Object (11C)	0	0.0	-	
Forcible Fondling (11D)	0	0.0	0	
ROBBERY(120)	0	-	-	
ASSAULT OFFENSES (Total)	4	0.0	0	
Aggravated Assault (13A)	4	0.5	0	
Simple Assault (13B)	0		-	
Intimidation (13C)	4		0	
			-	
Stalking (13D)	0		0	
ARSON (200)	0		-	
EXTORTION/ BLACKMAIL (210) BURGLARY/ BREAKING & ENTERING (220)	0	0.0	-	
	-		-	
LARCENY/THEFT OFFENSES (Total)	21	2.8	0	
Pocket-picking (23A)	-	0.0	-	
Purse-snatching (23B)	0	0.0	0	
Shoplifting (23C)	0		-	
Theft From Building (23D)	16	2.2	0	
From Coin Operated Machine or Device (23E)	0		-	
Theft From Motor Vehicle (23F)	3	-	-	
Theft of Motor Vehicle Parts/Accessories (23G)	0		0	
All Other Larceny (23H)	2		-	
MOTOR VEHICLE THEFT (240)	0		-	
COUNTERFEITING/ FORGERY (250)	1	0.1	0	
FRAUD OFFENSES (Total)	0		-	
False Pretenses/Swindle/Confidence Game (26A)	0	0.0	÷	•.•
Credit Card/Automatic Teller Fraud (26B)	0		-	
Impersonation (26C)	0	0.0		
Welfare Fraud (26D)	0	0.0		
Wire Fraud (26E)	0	0.0	0	0.0
EMBEZZLEMENT (270)	0	0.0	0	0.0
STOLEN PROPERTY OFFENSES (280)	0	0.0	0	0.0
DESTRUCTION/ DAMAGE/ VANDALISM (290)	3	0.4	0	0.0
DRUG/NARCOTIC VIOLATIONS (Total)	0	0.0	0	0.0
Drugs/Narcotics Violations (35A)	0	0.0	0	0.0
Drug Equipment Violations (35B)	0	0.0	0	0.0

GROUP A OFFENSES	Offenses	Rate per	Clearances	% of Offenses
		1000.0		Cleared
SEX OFFENSES (NONFORCIBLE) (Total)	0	0.0	0	0.0
Incest (36A)	0	0.0	0	0.0
Statutory Rape (36B)	0	0.0	0	0.0
PORNOGRAPHY/ OBSCENE MATERIAL (370)	0	0.0	0	0.0
GAMBLING OFFENSES (Total)	0	0.0	0	0.0
Betting/Wagering (39A)	0	0.0	0	0.0
Operating/Promoting/Assisting Gambling (39B)	0	0.0	0	0.0
Gambling Equipment Violations (39C)	0	0.0	0	0.0
Sports Tampering (39D)	0	0.0	0	0.0
PROSTITUTION OFFENSES (Total)	0	0.0	0	0.0
Prostitution (40A)	0	0.0	0	0.0
Assisting or Promoting Prostitution (40B)	0	0.0	0	0.0
BRIBERY (510)	0	0.0	0	0.0
WEAPON LAW VIOLATIONS (520)	0	0.0	0	0.0

GROUP B OFFENSES	Offenses	Rate per	Clearances	% of offenses
		1000.0		cleared
Bad Checks (90A)	0	0.0	0	0.0
Curfew/Loitering/Vagrancy Violations (90B)	0	0.0	0	0.0
Disorderly Conduct (90C)	0	0.0	0	0.0
Driving Under The Influence (90D)	0	0.0	0	0.0
Drunkenness (90E)	0	0.0	0	0.0
Family Offenses (Nonviolent) (90F)	0	0.0	0	0.0
Liquor Law Violations (90G)	0	0.0	0	0.0
Peeping Tom (90H)	0	0.0	0	0.0
Runaway (90I)	0	0.0	0	0.0
Trespass Of Real Property (90J)	0	0.0	0	0.0
All Other Offenses (90Z)	0	0.0	0	0.0

2007 Fall Term Campus Population	
Undergraduate Enrollment	7,065
Graduate Enrollment	0
Staff Personnel	212
Faculty Personnel	148
Security Personnel	29
Total Campus Population	7,454


## Walters State Community College

GROUP A OFFENSES	Offenses	Rate per	Clearances	% of Offenses
		1000.0	Cicaranous	Cleared
HOMICIDE OFFENSES (Total)	0		0	0.0
Murder and Nonnegligent Manslaughter (09A)	0	0.0	-	0.0
Negligent Manslaughter (09B)	0	0.0	0	0.0
KIDNAPPING/ ABDUCTION (100)	0	0.0	0	0.0
SEX OFFENSES (FORCIBLE) (Total)	0	0.0	0	0.0
Forcible Rape (11A)	0	0.0	0	0.0
Forcible Sodomy (11B)	0	0.0	0	0.0
Sexual Assault With An Object (11C)	0	0.0	0	0.0
Forcible Fondling (11D)	0	0.0	0	0.0
ROBBERY(120)	0	0.0	0	0.0
ASSAULT OFFENSES (Total)	4	0.7	2	50.0
Aggravated Assault (13A)	0	0.0	0	0.0
Simple Assault (13B)	1	0.2	0	0.0
Intimidation (13C)	1	0.2	0	0.0
Stalking (13D)	2	0.4	2	100.0
ARSON (200)	0	0.0	-	0.0
EXTORTION/ BLACKMAIL (210)	0	0.0	-	0.0
BURGLARY/ BREAKING & ENTERING (220)	0	0.0	0	0.0
LARCENY/THEFT OFFENSES (Total)	9	1.7	0	0.0
Pocket-picking (23A)	0	0.0	0	0.0
Purse-snatching (23B)	0	0.0	0	0.0
Shoplifting (23C)	0		-	0.0
Theft From Building (23D)	7	1.3	0	0.0
From Coin Operated Machine or Device (23E)	0	0.0	0	0.0
Theft From Motor Vehicle (23F)	1	0.2	0	0.0
Theft of Motor Vehicle Parts/Accessories (23G)	0	0.0	0	0.0
All Other Larceny (23H)	1	0.2	0	0.0
MOTOR VEHICLE THEFT (240)	0	0.0	0	0.0
COUNTERFEITING/ FORGERY (250)	0	0.0	0	0.0
FRAUD OFFENSES (Total)	0	0.0	-	0.0
False Pretenses/Swindle/Confidence Game (26A)	0	0.0	0	0.0
Credit Card/Automatic Teller Fraud (26B)	0	0.0	0	0.0
Impersonation (26C)	0	0.0	-	0.0
Welfare Fraud (26D)	0	0.0		0.0
Wire Fraud (26E)	0	0.0	0	0.0
EMBEZZLEMENT (270)	0	0.0	0	0.0
STOLEN PROPERTY OFFENSES (280)	0	0.0	0	0.0
DESTRUCTION/ DAMAGE/ VANDALISM (290)	4	0.7	0	0.0
DRUG/NARCOTIC VIOLATIONS (Total)	0	0.0	0	0.0
Drugs/Narcotics Violations (35A)	0	0.0	0	0.0
Drug Equipment Violations (35B)	0	0.0	0	0.0

GROUP A OFFENSES	Offenses	Rate per	Clearances	% of Offenses
		1000.0		Cleared
SEX OFFENSES (NONFORCIBLE) (Total)	0	0.0	0	0.0
Incest (36A)	0	0.0	0	0.0
Statutory Rape (36B)	0	0.0	0	0.0
PORNOGRAPHY/ OBSCENE MATERIAL (370)	2	0.4	2	100.0
GAMBLING OFFENSES (Total)	0	0.0	0	0.0
Betting/Wagering (39A)	0	0.0	0	0.0
Operating/Promoting/Assisting Gambling (39B)	0	0.0	0	0.0
Gambling Equipment Violations (39C)	0	0.0	0	0.0
Sports Tampering (39D)	0	0.0	0	0.0
PROSTITUTION OFFENSES (Total)	0	0.0	0	0.0
Prostitution (40A)	0	0.0	0	0.0
Assisting or Promoting Prostitution (40B)	0	0.0	0	0.0
BRIBERY (510)	0	0.0	0	0.0
WEAPON LAW VIOLATIONS (520)	0	0.0	0	0.0

GROUP B OFFENSES	Offenses	Rate per	Clearances	% of offenses
		1000.0		cleared
Bad Checks (90A)	0	0.0	0	0.0
Curfew/Loitering/Vagrancy Violations (90B)	0	0.0	0	0.0
Disorderly Conduct (90C)	0	0.0	0	0.0
Driving Under The Influence (90D)	0	0.0	0	0.0
Drunkenness (90E)	0	0.0	0	0.0
Family Offenses (Nonviolent) (90F)	0	0.0	0	0.0
Liquor Law Violations (90G)	0	0.0	0	0.0
Peeping Tom (90H)	0	0.0	0	0.0
Runaway (90I)	0	0.0	0	0.0
Trespass Of Real Property (90J)	0	0.0	0	0.0
All Other Offenses (90Z)	1	0.2	1	100.0

2007 Fall Term Campus Population	
Undergraduate Enrollment	4,902
Graduate Enrollment	0
Staff Personnel	274
Faculty Personnel	189
Security Personnel	11
Total Campus Population	5,376



## American Baptist College

Group A Offenses	Total # of	Total #
-	Incidents	Clearances
Arson	0	0
Assault	1	0
Aggravated Assault	0	0
Simple Assault	0	0
Intimidation	1	0
Stalking	0	0
Bribery	0	0
Burglary/Breaking & Entering	0	0
Counterfeiting/Forgery	0	0
Destruction/Damage/Vandalism	0	0
Drug/Narcotic Offenses	0	0
Drug/Narcotic Violation	0	0
Drug Equipment Violation	0	0
Embezzlement	0	0
Extortion/Blackmail	0	0
Fraud Offenses	0	0
False Pretenses/Swindle/Con	0	0
Credit Card/ATM	0	0
Impersonation	0	0
Welfare Fraud	0	0
Wire Fraud	0	0
Gambling Offenses	0	0
Betting/Wagering	0	0
Operation/Promoting/Assisting	0	0
Gambling Equipment Violation	0	0
Sports Tampering	0	0
Homicide Offenses	0	0
Murder/Nonnegligent Manslaughter	0	0
Negligent Manslaughter	0	0
Motor Vehicle Theft	0	0
Pornography/Obscene Material	0	0
Robbery	0	0
Stolen Property Offenses	0	0
Weapons Law Violation	0	0
Kidnapping/Abduction	0	0

Group A Offenses	Total # of	Total #
oroup A orienses	Incidents	Clearances
Larceny/Theft Offenses	0	0100101000
Pocket Picking	0	0
Purse Snatching	0	0
Shoplifting	0	0
Theft From Building	0	0
Theft from Coin Machine	0	0
Theft from Motor Vehicle	0	0
Theft of Vehicle Parts	0	0
All Other Larceny	0	0
Prostitution Offenses	0	0
Prostitution	0	0
Assisting/Promoting Prostitution	0	0
Sex Offenses, Forcible	0	0
Forcible Rape	0	0
Forcible Sodomy	0	0
Sexual Assault with an Object	0	0
Forcible Fondling	0	0
Sex Offenses, Non Forcible	0	0
Incest	0	0
Statutory Rape	0	0
Group B Offenses		
Bad Checks	0	0
Curfew/Loitering/Vagrancy	0	0
Disorderly Conduct	0	0
Driving Under the Influence	0	0
Drunkenness	0	0
Family Offenses, Nonviolent	0	0
Liquor Law Violations	0	0
Peeping Tom	0	0
Runaway	0	0
Trespass of Real Property	0	0
All Other Offenses	0	0

## **Aquinas College**

Group A Offenses	Total # of	Total #
-	Incidents	Clearances
Arson	0	0
Assault	0	0
Aggravated Assault	3	1
Simple Assault	1	0
Intimidation	2	1
Stalking	0	0
Bribery	0	0
Burglary/Breaking & Entering	1	0
Counterfeiting/Forgery	0	0
Destruction/Damage/Vandalism	1	1
Drug/Narcotic Offenses	0	0
Drug/Narcotic Violation	0	0
Drug Equipment Violation	0	0
Embezzlement	0	0
Extortion/Blackmail	0	0
Fraud Offenses	0	0
False Pretenses/Swindle/Con	0	0
Credit Card/ATM	0	0
Impersonation	0	0
Welfare Fraud	0	0
Wire Fraud	0	0
Gambling Offenses	0	0
Betting/Wagering	0	0
Operation/Promoting/Assisting	0	0
Gambling Equipment Violation	0	0
Sports Tampering	0	0
Homicide Offenses	0	0
Murder/Nonnegligent Manslaughter	0	0
Negligent Manslaughter	0	0
Motor Vehicle Theft	1	0
Pornography/Obscene Material	0	0
Robbery	0	0
Stolen Property Offenses	0	0
Weapons Law Violation	0	0
Kidnapping/Abduction	0	0

Group A Offenses	Total # of	Total #
	Incidents	Clearances
Larceny/Theft Offenses	4	0
Pocket Picking	0	0
Purse Snatching	0	0
Shoplifting	0	0
Theft From Building	0	0
Theft from Coin Machine	0	0
Theft from Motor Vehicle	2	0
Theft of Vehicle Parts	1	0
All Other Larceny	1	0
Prostitution Offenses	0	0
Prostitution	0	0
Assisting/Promoting Prostitution	0	0
Sex Offenses, Forcible	0	0
Forcible Rape	0	0
Forcible Sodomy	0	0
Sexual Assault with an Object	0	0
Forcible Fondling	0	0
Sex Offenses, Non Forcible	0	0
Incest	0	0
Statutory Rape	0	0
Group B Offenses	1	
Bad Checks	0	0
Curfew/Loitering/Vagrancy	0	0
Disorderly Conduct	0	0
Driving Under the Influence	0	0
Drunkenness	0	0
Family Offenses, Nonviolent	0	0
Liquor Law Violations	0	0
Peeping Tom	0	0
Runaway	0	0
Trespass of Real Property	0	0
All Other Offenses	0	0

## Austin Peay State University

Group A Offenses	Total # of	Total #
-	Incidents	Clearances
Arson	0	0
Assault	0	0
Aggravated Assault	0	0
Simple Assault	0	0
Intimidation	0	0
Stalking	0	0
Bribery	0	0
Burglary/Breaking & Entering	0	0
Counterfeiting/Forgery	0	0
Destruction/Damage/Vandalism	0	0
Drug/Narcotic Offenses	0	0
Drug/Narcotic Violation	0	0
Drug Equipment Violation	0	0
Embezzlement	0	0
Extortion/Blackmail	0	0
Fraud Offenses	0	0
False Pretenses/Swindle/Con	0	0
Credit Card/ATM	0	0
Impersonation	0	0
Welfare Fraud	0	0
Wire Fraud	0	0
Gambling Offenses	0	0
Betting/Wagering	0	0
Operation/Promoting/Assisting	0	0
Gambling Equipment Violation	0	0
Sports Tampering	0	0
Homicide Offenses	0	0
Murder/Nonnegligent Manslaughter	0	0
Negligent Manslaughter	0	0
Motor Vehicle Theft	0	0
Pornography/Obscene Material	0	0
Robbery	0	0
Stolen Property Offenses	0	0
Weapons Law Violation	0	0
Kidnapping/Abduction	0	0

Group A Offenses	Total # of	Total #
	Incidents	Clearances
Larceny/Theft Offenses	0	0
Pocket Picking	0	0
Purse Snatching	0	0
Shoplifting	0	0
Theft From Building	0	0
Theft from Coin Machine	0	0
Theft from Motor Vehicle	0	0
Theft of Vehicle Parts	0	0
All Other Larceny	0	0
Prostitution Offenses	0	0
Prostitution	0	0
Assisting/Promoting Prostitution	0	0
Sex Offenses, Forcible	2	1
Forcible Rape	2	1
Forcible Sodomy	0	0
Sexual Assault with an Object	0	0
Forcible Fondling	0	0
Sex Offenses, Non Forcible	0	0
Incest	0	0
Statutory Rape	0	0
	-	-
Group B Offenses		
Bad Checks	0	0
Curfow/Laitaring/Vagranov	0	0

Group B Grienses		
Bad Checks	0	0
Curfew/Loitering/Vagrancy	0	0
Disorderly Conduct	0	0
Driving Under the Influence	0	0
Drunkenness	0	0
Family Offenses, Nonviolent	0	0
Liquor Law Violations	0	0
Peeping Tom	0	0
Runaway	0	0
Trespass of Real Property	0	0
All Other Offenses	0	0

Reporting Agencies: Clarksville Police Department

## **Belmont University**

Group A Offenses	Total # of	Total #
-	Incidents	Clearances
Arson	0	0
Assault	8	7
Aggravated Assault	0	0
Simple Assault	4	3
Intimidation	4	4
Stalking	0	0
Bribery	0	0
Burglary/Breaking & Entering	7	0
Counterfeiting/Forgery	0	0
Destruction/Damage/Vandalism	14	0
Drug/Narcotic Offenses	0	0
Drug/Narcotic Violation	0	0
Drug Equipment Violation	0	0
Embezzlement	0	0
Extortion/Blackmail	0	0
Fraud Offenses	1	0
False Pretenses/Swindle/Con	0	0
Credit Card/ATM	1	0
Impersonation	0	0
Welfare Fraud	0	0
Wire Fraud	0	0
Gambling Offenses	0	0
Betting/Wagering	0	0
Operation/Promoting/Assisting	0	0
Gambling Equipment Violation	0	0
Sports Tampering	0	0
Homicide Offenses	0	0
Murder/Nonnegligent Manslaughter	0	0
Negligent Manslaughter	0	0
Motor Vehicle Theft	1	0
Pornography/Obscene Material	0	0
Robbery	5	1
Stolen Property Offenses	0	0
Weapons Law Violation	0	0
Kidnapping/Abduction	0	0

Group A Offenses	Total # of	Total #
-	Incidents	Clearances
Larceny/Theft Offenses	45	0
Pocket Picking	0	0
Purse Snatching	1	0
Shoplifting	0	0
Theft From Building	7	0
Theft from Coin Machine	0	0
Theft from Motor Vehicle	25	0
Theft of Vehicle Parts	7	0
All Other Larceny	5	0
Prostitution Offenses	0	0
Prostitution	0	0
Assisting/Promoting Prostitution	0	0
Sex Offenses, Forcible	3	0
Forcible Rape	2	0
Forcible Sodomy	0	0
Sexual Assault with an Object	0	0
Forcible Fondling	1	0
Sex Offenses, Non Forcible	0	0
Incest	0	0
Statutory Rape	0	0
	1	
Group B Offenses		
Bad Checks	0	0
Curfew/Loitering/Vagrancy	0	0
Disorderly Conduct	0	0
Driving Under the Influence	0	0
Drunkenness	0	0
Family Offenses, Nonviolent	0	0
Liquor Law Violations	0	0
Peeping Tom	0	0
Runaway	0	0
Trespass of Real Property	0	0
All Other Offenses	0	0

## **Carson Newman College**

Group A Offenses	Total # of	Total #
	Incidents	Clearances
Arson	0	0
Assault	7	4
Aggravated Assault	0	0
Simple Assault	6	4
Intimidation	1	0
Stalking	0	0
Bribery	0	0
Burglary/Breaking & Entering	7	0
Counterfeiting/Forgery	0	0
Destruction/Damage/Vandalism	10	0
Drug/Narcotic Offenses	0	0
Drug/Narcotic Violation	0	0
Drug Equipment Violation	0	0
Embezzlement	0	0
Extortion/Blackmail	0	0
Fraud Offenses	0	0
False Pretenses/Swindle/Con	0	0
Credit Card/ATM	0	0
Impersonation	0	0
Welfare Fraud	0	0
Wire Fraud	0	0
Gambling Offenses	0	0
Betting/Wagering	0	0
Operation/Promoting/Assisting	0	0
Gambling Equipment Violation	0	0
Sports Tampering	0	0
Homicide Offenses	0	0
Murder/Nonnegligent Manslaughter	0	0
Negligent Manslaughter	0	0
Motor Vehicle Theft	0	0
Pornography/Obscene Material	0	0
Robbery	0	0
Stolen Property Offenses	0	0
Weapons Law Violation	0	0
Kidnapping/Abduction	0	0

Group A Offenses	Total # of	Total #
•	Incidents	Clearances
Larceny/Theft Offenses	21	1
Pocket Picking	0	0
Purse Snatching	0	0
Shoplifting	0	0
Theft From Building	8	0
Theft from Coin Machine	0	0
Theft from Motor Vehicle	8	0
Theft of Vehicle Parts	3	0
All Other Larceny	2	1
Prostitution Offenses	0	0
Prostitution	0	0
Assisting/Promoting Prostitution	0	0
Sex Offenses, Forcible	1	0
Forcible Rape	1	0
Forcible Sodomy	0	0
Sexual Assault with an Object	0	0
Forcible Fondling	0	0
Sex Offenses, Non Forcible	1	0
Incest	0	0
Statutory Rape	1	0
	1	
Group B Offenses		
Bad Checks	0	0
Curfew/Loitering/Vagrancy	0	0
Disorderly Conduct	0	0
Driving Under the Influence	0	0
Drunkenness	0	0
Family Offenses, Nonviolent	0	0
Liquor Law Violations	0	0
Peeping Tom	0	0
Runaway	0	0
Trespass of Real Property	0	0
All Other Offenses	0	0

Reporting Agency: Jefferson City Police Department

## Chattanooga State Technical Community College

Group A Offenses	Total # of	Total #
	Incidents	Clearances
Arson	0	0
Assault	7	1
Aggravated Assault	2	1
Simple Assault	3	0
Intimidation	1	0
Stalking	1	0
Bribery	0	0
Burglary/Breaking & Entering	0	0
Counterfeiting/Forgery	0	0
Destruction/Damage/Vandalism	3	1
Drug/Narcotic Offenses	0	0
Drug/Narcotic Violation	0	0
Drug Equipment Violation	0	0
Embezzlement	0	0
Extortion/Blackmail	0	0
Fraud Offenses	1	0
False Pretenses/Swindle/Con	0	0
Credit Card/ATM	1	0
Impersonation	0	0
Welfare Fraud	0	0
Wire Fraud	0	0
Gambling Offenses	0	0
Betting/Wagering	0	0
Operation/Promoting/Assisting	0	0
Gambling Equipment Violation	0	0
Sports Tampering	0	0
Homicide Offenses	0	0
Murder/Nonnegligent Manslaughter	0	0
Negligent Manslaughter	0	0
Motor Vehicle Theft	1	0
Pornography/Obscene Material	0	0
Robbery	0	0
Stolen Property Offenses	0	0
Weapons Law Violation	0	0
Kidnapping/Abduction	0	0

Group A Offenses	Total # of	Total #
	Incidents	Clearances
Larceny/Theft Offenses	18	0
Pocket Picking	0	0
Purse Snatching	0	0
Shoplifting	0	0
Theft From Building	2	0
Theft from Coin Machine	0	0
Theft from Motor Vehicle	11	0
Theft of Vehicle Parts	4	0
All Other Larceny	1	0
Prostitution Offenses	0	0
Prostitution	0	0
Assisting/Promoting Prostitution	0	0
Sex Offenses, Forcible	0	0
Forcible Rape	0	0
Forcible Sodomy	0	0
Sexual Assault with an Object	0	0
Forcible Fondling	0	0
Sex Offenses, Non Forcible	0	0
Incest	0	0
Statutory Rape	0	0
Group B Offenses	r	
Bad Checks	0	0
Curfew/Loitering/Vagrancy	0	0
Disorderly Conduct	0	0
Driving Under the Influence	0	0
Drunkenness	0	0
Family Offenses, Nonviolent	0	0
Liquor Law Violations	0	0
Peeping Tom	0	0
Runaway	0	0
Trespass of Real Property	0	0
All Other Offenses	0	0
	0	0

Reporting Agency: Chattanooga Police Department

## **Christian Brothers University**

Group A Offenses	Total # of	Total #
	Incidents	Clearances
Arson	0	0
Assault	29	7
Aggravated Assault	5	3
Simple Assault	17	4
Intimidation	4	0
Stalking	3	0
Bribery	0	0
Burglary/Breaking & Entering	4	0
Counterfeiting/Forgery	0	0
Destruction/Damage/Vandalism	5	0
Drug/Narcotic Offenses	0	0
Drug/Narcotic Violation	0	0
Drug Equipment Violation	0	0
Embezzlement	0	0
Extortion/Blackmail	0	0
Fraud Offenses	0	0
False Pretenses/Swindle/Con	0	0
Credit Card/ATM	0	0
Impersonation	0	0
Welfare Fraud	0	0
Wire Fraud	0	0
Gambling Offenses	0	0
Betting/Wagering	0	0
Operation/Promoting/Assisting	0	0
Gambling Equipment Violation	0	0
Sports Tampering	0	0
Homicide Offenses	0	0
Murder/Nonnegligent Manslaughter	0	0
Negligent Manslaughter	0	0
Motor Vehicle Theft	2	0
Pornography/Obscene Material	0	0
Robbery	2	0
Stolen Property Offenses	0	0
Weapons Law Violation	0	0
Kidnapping/Abduction	0	0

Group A Offenses	Total # of	Total #
	Incidents	Clearances
Larceny/Theft Offenses	14	0
Pocket Picking	0	0
Purse Snatching	0	0
Shoplifting	0	0
Theft From Building	0	0
Theft from Coin Machine	0	0
Theft from Motor Vehicle	6	0
Theft of Vehicle Parts	4	0
All Other Larceny	4	0
Prostitution Offenses	0	0
Prostitution	0	0
Assisting/Promoting Prostitution	0	0
Sex Offenses, Forcible	0	0
Forcible Rape	0	0
Forcible Sodomy	0	0
Sexual Assault with an Object	0	0
Forcible Fondling	0	0
Sex Offenses, Non Forcible	0	0
Incest	0	0
Statutory Rape	0	0
	-	
Group B Offenses		
Bad Checks	0	0
Curfew/Loitering/Vagrancy	0	0
Disorderly Conduct	0	0
Driving Under the Influence	0	0
Drunkenness	0	0
Family Offenses, Nonviolent	0	0
Liquor Law Violations	0	0
Peeping Tom	0	0
Runaway	0	0
Trespass of Real Property	0	0
All Other Offenses	0	0

Reporting Agency: Memphis Police Department Shelby County Sheriff's Department

## **Crighton College**

Group A Offenses	Total # of	Total #
-	Incidents	Clearances
Arson	0	0
Assault	9	1
Aggravated Assault	1	1
Simple Assault	4	0
Intimidation	4	0
Stalking	0	0
Bribery	0	0
Burglary/Breaking & Entering	3	0
Counterfeiting/Forgery	0	0
Destruction/Damage/Vandalism	2	0
Drug/Narcotic Offenses	0	0
Drug/Narcotic Violation	0	0
Drug Equipment Violation	0	0
Embezzlement	0	0
Extortion/Blackmail	0	0
Fraud Offenses	0	0
False Pretenses/Swindle/Con	0	0
Credit Card/ATM	0	0
Impersonation	0	0
Welfare Fraud	0	0
Wire Fraud	0	0
Gambling Offenses	0	0
Betting/Wagering	0	0
Operation/Promoting/Assisting	0	0
Gambling Equipment Violation	0	0
Sports Tampering	0	0
Homicide Offenses	0	0
Murder/Nonnegligent Manslaughter	0	0
Negligent Manslaughter	0	0
Motor Vehicle Theft	1	0
Pornography/Obscene Material	0	0
Robbery	0	0
Stolen Property Offenses	0	0
Weapons Law Violation	0	0
Kidnapping/Abduction	0	0

Group A Offenses	Total # of	Total #
	Incidents	Clearances
Larceny/Theft Offenses	8	0
Pocket Picking	0	0
Purse Snatching	0	0
Shoplifting	0	0
Theft From Building	1	0
Theft from Coin Machine	0	0
Theft from Motor Vehicle	5	0
Theft of Vehicle Parts	0	0
All Other Larceny	2	0
Prostitution Offenses	0	0
Prostitution	0	0
Assisting/Promoting Prostitution	0	0
Sex Offenses, Forcible	0	0
Forcible Rape	0	0
Forcible Sodomy	0	0
Sexual Assault with an Object	0	0
Forcible Fondling	0	0
Sex Offenses, Non Forcible	0	0
Incest	0	0
Statutory Rape	0	0
	r	
Group B Offenses		
Bad Checks	0	0
Curfew/Loitering/Vagrancy	0	0
Disorderly Conduct	0	0
Driving Under the Influence	0	0
Drunkenness	0	0
Family Offenses, Nonviolent	0	0
Liquor Law Violations	0	0
Peeping Tom	0	0
Runaway	0	0
Trespass of Real Property	0	0
All Other Offenses	0	0

Reporting Agency: Shelby County Sheriff's Department

## **David Lipscomb University**

Group A Offenses	Total # of	Total #
-	Incidents	Clearances
Arson	0	0
Assault	4	2
Aggravated Assault	0	0
Simple Assault	2	1
Intimidation	2	1
Stalking	0	0
Bribery	0	0
Burglary/Breaking & Entering	0	0
Counterfeiting/Forgery	0	0
Destruction/Damage/Vandalism	3	1
Drug/Narcotic Offenses	0	0
Drug/Narcotic Violation	0	0
Drug Equipment Violation	0	0
Embezzlement	0	0
Extortion/Blackmail	0	0
Fraud Offenses	0	0
False Pretenses/Swindle/Con	0	0
Credit Card/ATM	0	0
Impersonation	0	0
Welfare Fraud	0	0
Wire Fraud	0	0
Gambling Offenses	0	0
Betting/Wagering	0	0
Operation/Promoting/Assisting	0	0
Gambling Equipment Violation	0	0
Sports Tampering	0	0
Homicide Offenses	0	0
Murder/Nonnegligent Manslaughter	0	0
Negligent Manslaughter	0	0
Motor Vehicle Theft	1	0
Pornography/Obscene Material	0	0
Robbery	1	0
Stolen Property Offenses	0	0
Weapons Law Violation	0	0
Kidnapping/Abduction	0	0

Group A Offenses	Total # of	Total #
-	Incidents	Clearances
Larceny/Theft Offenses	16	0
Pocket Picking	0	0
Purse Snatching	0	0
Shoplifting	0	0
Theft From Building	1	0
Theft from Coin Machine	0	0
Theft from Motor Vehicle	10	0
Theft of Vehicle Parts	5	0
All Other Larceny	0	0
Prostitution Offenses	0	0
Prostitution	0	0
Assisting/Promoting Prostitution	0	0
Sex Offenses, Forcible	0	0
Forcible Rape	0	0
Forcible Sodomy	0	0
Sexual Assault with an Object	0	0
Forcible Fondling	0	0
Sex Offenses, Non Forcible	0	0
Incest	0	0
Statutory Rape	0	0
	1	
Group B Offenses		
Bad Checks	0	0
Curfew/Loitering/Vagrancy	0	0
Disorderly Conduct	0	0
Driving Under the Influence	0	0
Drunkenness	0	0
Family Offenses, Nonviolent	0	0
Liquor Law Violations	0	0
Peeping Tom	0	0
Runaway	0	0
Trespass of Real Property	0	0
All Other Offenses	0	0

## East Tennessee State University

Group A Offenses	Total # of	Total #
	Incidents	Clearances
Arson	0	0
Assault	11	7
Aggravated Assault	1	1
Simple Assault	9	6
Intimidation	1	0
Stalking	0	0
Bribery	0	0
Burglary/Breaking & Entering	8	2
Counterfeiting/Forgery	1	0
Destruction/Damage/Vandalism	9	2
Drug/Narcotic Offenses	0	0
Drug/Narcotic Violation	0	0
Drug Equipment Violation	0	0
Embezzlement	0	0
Extortion/Blackmail	0	0
Fraud Offenses	1	1
False Pretenses/Swindle/Con	0	0
Credit Card/ATM	0	0
Impersonation	1	1
Welfare Fraud	0	0
Wire Fraud	0	0
Gambling Offenses	0	0
Betting/Wagering	0	0
Operation/Promoting/Assisting	0	0
Gambling Equipment Violation	0	0
Sports Tampering	0	0
Homicide Offenses	0	0
Murder/Nonnegligent Manslaughter	0	0
Negligent Manslaughter	0	0
Motor Vehicle Theft	1	0
Pornography/Obscene Material	0	0
Robbery	0	0
Stolen Property Offenses	0	0
Weapons Law Violation	0	0
Kidnapping/Abduction	0	0

Group A Offenses	Total # of	Total #
	Incidents	Clearances
Larceny/Theft Offenses	24	6
Pocket Picking	0	0
Purse Snatching	0	0
Shoplifting	1	1
Theft From Building	11	4
Theft from Coin Machine	0	0
Theft from Motor Vehicle	7	0
Theft of Vehicle Parts	3	1
All Other Larceny	2	0
Prostitution Offenses	0	0
Prostitution	0	0
Assisting/Promoting Prostitution	0	0
Sex Offenses, Forcible	1	1
Forcible Rape	1	1
Forcible Sodomy	0	0
Sexual Assault with an Object	0	0
Forcible Fondling	0	0
Sex Offenses, Non Forcible	0	0
Incest	0	0
Statutory Rape	0	0
	r	
Group B Offenses		
Bad Checks	0	0
Curfew/Loitering/Vagrancy	0	0
Disorderly Conduct	0	0
Driving Under the Influence	0	0
Drunkenness	0	0
Family Offenses, Nonviolent	0	0
Liquor Law Violations	0	0
Peeping Tom	0	0
Runaway	0	0
Trespass of Real Property All Other Offenses	0	0
All Other Offenses	0	0

Reporting Agency: Johnson City Police Department

## **Fisk University**

Group A Offenses	Total # of	Total #
•	Incidents	Clearances
Arson	0	0
Assault	17	8
Aggravated Assault	6	3
Simple Assault	8	3
Intimidation	3	2
Stalking	0	0
Bribery	0	0
Burglary/Breaking & Entering	4	0
Counterfeiting/Forgery	0	0
Destruction/Damage/Vandalism	2	0
Drug/Narcotic Offenses	0	0
Drug/Narcotic Violation	0	0
Drug Equipment Violation	0	0
Embezzlement	0	0
Extortion/Blackmail	0	0
Fraud Offenses	2	0
False Pretenses/Swindle/Con	1	0
Credit Card/ATM	0	0
Impersonation	0	0
Welfare Fraud	0	0
Wire Fraud	1	0
Gambling Offenses	0	0
Betting/Wagering	0	0
Operation/Promoting/Assisting	0	0
Gambling Equipment Violation	0	0
Sports Tampering	0	0
Homicide Offenses	0	0
Murder/Nonnegligent Manslaughter	0	0
Negligent Manslaughter	0	0
Motor Vehicle Theft	2	0
Pornography/Obscene Material	0	0
Robbery	1	0
Stolen Property Offenses	0	0
Weapons Law Violation	0	0
Kidnapping/Abduction	0	0

Group A Offenses	Total # of	Total #
-	Incidents	Clearances
Larceny/Theft Offenses	11	0
Pocket Picking	0	0
Purse Snatching	0	0
Shoplifting	0	0
Theft From Building	2	0
Theft from Coin Machine	0	0
Theft from Motor Vehicle	3	0
Theft of Vehicle Parts	3	0
All Other Larceny	3	0
Prostitution Offenses	0	0
Prostitution	0	0
Assisting/Promoting Prostitution	0	0
Sex Offenses, Forcible	2	1
Forcible Rape	2	1
Forcible Sodomy	0	0
Sexual Assault with an Object	0	0
Forcible Fondling	0	0
Sex Offenses, Non Forcible	0	0
Incest	0	0
Statutory Rape	0	0
Group B Offenses		
Bad Checks	0	0
Curfew/Loitering/Vagrancy	0	0
Disorderly Conduct	0	0
Driving Under the Influence	0	0
Drunkenness	0	0
Family Offenses, Nonviolent	0	0
Liquor Law Violations	0	0
Peeping Tom	0	0
Runaway	0	0
Trespass of Real Property	0	0
All Other Offenses	0	0

# Free Will Baptist College

Group A Offenses	Total # of	Total #
	Incidents	Clearances
Arson	0	0
Assault	0	0
Aggravated Assault	0	0
Simple Assault	0	0
Intimidation	0	0
Stalking	0	0
Bribery	0	0
Burglary/Breaking & Entering	0	0
Counterfeiting/Forgery	0	0
Destruction/Damage/Vandalism	1	0
Drug/Narcotic Offenses	0	0
Drug/Narcotic Violation	0	0
Drug Equipment Violation	0	0
Embezzlement	0	0
Extortion/Blackmail	0	0
Fraud Offenses	0	0
False Pretenses/Swindle/Con	0	0
Credit Card/ATM	0	0
Impersonation	0	0
Welfare Fraud	0	0
Wire Fraud	0	0
Gambling Offenses	0	0
Betting/Wagering	0	0
Operation/Promoting/Assisting	0	0
Gambling Equipment Violation	0	0
Sports Tampering	0	0
Homicide Offenses	0	0
Murder/Nonnegligent Manslaughter	0	0
Negligent Manslaughter	0	0
Motor Vehicle Theft	0	0
Pornography/Obscene Material	0	0
Robbery	0	0
Stolen Property Offenses	0	0
Weapons Law Violation	0	0
Kidnapping/Abduction	0	0

Group A Offenses	Total # of	Total #
	Incidents	Clearances
Larceny/Theft Offenses	2	0
Pocket Picking	0	0
Purse Snatching	0	0
Shoplifting	0	0
Theft From Building	0	0
Theft from Coin Machine	0	0
Theft from Motor Vehicle	0	0
Theft of Vehicle Parts	2	0
All Other Larceny	0	0
Prostitution Offenses	0	0
Prostitution	0	0
Assisting/Promoting Prostitution	0	0
Sex Offenses, Forcible	0	0
Forcible Rape	0	0
Forcible Sodomy	0	0
Sexual Assault with an Object	0	0
Forcible Fondling	0	0
Sex Offenses, Non Forcible	0	0
Incest	0	0
Statutory Rape	0	0
Group B Offenses		
Bad Checks	0	0
Curfew/Loitering/Vagrancy	0	0
Disorderly Conduct	0	0
Driving Under the Influence	0	0
Drunkenness	0	0
Family Offenses, Nonviolent	0	0
Liquor Law Violations	0	0
Peeping Tom	0	0
Runaway	0	0
Trespass of Real Property	0	0
All Other Offenses	0	0

#### Harding University Graduate School of Religion

Group A Offenses	Total # of	Total #
-	Incidents	Clearances
Arson	0	0
Assault	0	0
Aggravated Assault	0	0
Simple Assault	0	0
Intimidation	0	0
Stalking	0	0
Bribery	0	0
Burglary/Breaking & Entering	0	0
Counterfeiting/Forgery	0	0
Destruction/Damage/Vandalism	1	1
Drug/Narcotic Offenses	0	0
Drug/Narcotic Violation	0	0
Drug Equipment Violation	0	0
Embezzlement	0	0
Extortion/Blackmail	0	0
Fraud Offenses	0	0
False Pretenses/Swindle/Con	0	0
Credit Card/ATM	0	0
Impersonation	0	0
Welfare Fraud	0	0
Wire Fraud	0	0
Gambling Offenses	0	0
Betting/Wagering	0	0
Operation/Promoting/Assisting	0	0
Gambling Equipment Violation	0	0
Sports Tampering	0	0
Homicide Offenses	0	0
Murder/Nonnegligent Manslaughter	0	0
Negligent Manslaughter	0	0
Motor Vehicle Theft	0	0
Pornography/Obscene Material	0	0
Robbery	0	0
Stolen Property Offenses	0	0
Weapons Law Violation	0	0
Kidnapping/Abduction	0	0

Group A Offenses	Total # of	Total #
oroup A orienses	Incidents	Clearances
Larceny/Theft Offenses	1	01001011000
Pocket Picking	0	0
Purse Snatching	0	0
Shoplifting	0	0
Theft From Building	0	0
Theft from Coin Machine	0	0
Theft from Motor Vehicle	1	0
Theft of Vehicle Parts	0	0
All Other Larceny	0	0
Prostitution Offenses	0	0
Prostitution	0	0
Assisting/Promoting Prostitution	0	0
Sex Offenses, Forcible	0	0
Forcible Rape	0	0
Forcible Sodomy	0	0
Sexual Assault with an Object	0	0
Forcible Fondling	0	0
Sex Offenses, Non Forcible	0	0
Incest	0	0
Statutory Rape	0	0
Group B Offenses		
Bad Checks	0	0
Curfew/Loitering/Vagrancy	0	0
Disorderly Conduct	0	0
Driving Under the Influence	0	0
Drunkenness	0	0
Family Offenses, Nonviolent	0	0
Liquor Law Violations	0	0
Peeping Tom	0	0
Runaway	0	0
Trespass of Real Property	0	0
All Other Offenses	0	0

Reporting Agency: Memphis Police Department Shelby County Sheriff's Department

## Lincoln Memorial University

Group A Offenses	Total # of	
	Incidents	Clearances
Arson	0	0
Assault	0	0
Aggravated Assault	0	0
Simple Assault	0	0
Intimidation	0	0
Stalking	0	0
Bribery	0	0
Burglary/Breaking & Entering	2	0
Counterfeiting/Forgery	0	0
Destruction/Damage/Vandalism	0	0
Drug/Narcotic Offenses	0	0
Drug/Narcotic Violation	0	0
Drug Equipment Violation	0	0
Embezzlement	0	0
Extortion/Blackmail	0	0
Fraud Offenses	0	0
False Pretenses/Swindle/Con	0	0
Credit Card/ATM	0	0
Impersonation	0	0
Welfare Fraud	0	0
Wire Fraud	0	0
Gambling Offenses	0	0
Betting/Wagering	0	0
Operation/Promoting/Assisting	0	0
Gambling Equipment Violation	0	0
Sports Tampering	0	0
Homicide Offenses	0	0
Murder/Nonnegligent Manslaughter	0	0
Negligent Manslaughter	0	0
Motor Vehicle Theft	0	0
Pornography/Obscene Material	0	0
Robbery	0	0
Stolen Property Offenses	0	0
Weapons Law Violation	0	0
Kidnapping/Abduction	0	0

Group A Offenses	Total # of	Total #
Group A Orienses	Incidents	Clearances
Larceny/Theft Offenses	3 arriver	Clearances
	0	0
Pocket Picking	0	0
Purse Snatching	-	0
Shoplifting	0	0
Theft From Building	2	0
Theft from Coin Machine	0	0
Theft from Motor Vehicle	0	0
Theft of Vehicle Parts	0	0
All Other Larceny	1	0
Prostitution Offenses	0	0
Prostitution	0	0
Assisting/Promoting Prostitution	0	0
Sex Offenses, Forcible	0	0
Forcible Rape	0	0
Forcible Sodomy	0	0
Sexual Assault with an Object	0	0
Forcible Fondling	0	0
Sex Offenses, Non Forcible	0	0
Incest	0	0
Statutory Rape	0	0
Group B Offenses		
Bad Checks	0	0
Curfew/Loitering/Vagrancy	0	0
Disorderly Conduct	0	0
Driving Under the Influence	0	0
Drunkenness	0	0
Family Offenses, Nonviolent	0	0
Liquor Law Violations	0	0
Peeping Tom	0	0
Runaway	0	0
Trespass of Real Property	0	0
All Other Offenses	0	0

Reporting Agencies: Claiborne County Sheriff's Department Cumberland Gap Police Department

## LeMoyne-Owen College

Group A Offenses	Total # of	Total #
-	Incidents	Clearances
Arson	0	0
Assault	15	0
Aggravated Assault	3	0
Simple Assault	8	0
Intimidation	3	0
Stalking	1	0
Bribery	0	0
Burglary/Breaking & Entering	3	0
Counterfeiting/Forgery	1	0
Destruction/Damage/Vandalism	17	0
Drug/Narcotic Offenses	0	0
Drug/Narcotic Violation	0	0
Drug Equipment Violation	0	0
Embezzlement	0	0
Extortion/Blackmail	0	0
Fraud Offenses	0	0
False Pretenses/Swindle/Con	0	0
Credit Card/ATM	0	0
Impersonation	0	0
Welfare Fraud	0	0
Wire Fraud	0	0
Gambling Offenses	0	0
Betting/Wagering	0	0
Operation/Promoting/Assisting	0	0
Gambling Equipment Violation	0	0
Sports Tampering	0	0
Homicide Offenses	0	0
Murder/Nonnegligent Manslaughter	0	0
Negligent Manslaughter	0	0
Motor Vehicle Theft	2	0
Pornography/Obscene Material	0	0
Robbery	1	0
Stolen Property Offenses	0	0
Weapons Law Violation	0	0
Kidnapping/Abduction	0	0

Group A Offenses	Total # of	Total #
-	Incidents	Clearances
Larceny/Theft Offenses	10	0
Pocket Picking	0	0
Purse Snatching	0	0
Shoplifting	0	0
Theft From Building	0	0
Theft from Coin Machine	0	0
Theft from Motor Vehicle	4	0
Theft of Vehicle Parts	2	0
All Other Larceny	4	0
Prostitution Offenses	0	0
Prostitution	0	0
Assisting/Promoting Prostitution	0	0
Sex Offenses, Forcible	0	0
Forcible Rape	0	0
Forcible Sodomy	0	0
Sexual Assault with an Object	0	0
Forcible Fondling	0	0
Sex Offenses, Non Forcible	0	0
Incest	0	0
Statutory Rape	0	0
	1	1
Group B Offenses		
Bad Checks	0	0
Curfew/Loitering/Vagrancy	0	0
Disorderly Conduct	0	0
Driving Under the Influence	0	0
Drunkenness	0	0
Family Offenses, Nonviolent	0	0
Liquor Law Violations	0	0
Peeping Tom	0	0
Runaway	0	0
Trespass of Real Property	0	0
All Other Offenses	0	0

Reporting Agency: Memphis Police Department Shelby County Sheriff's Department

## Meharry Medical College

Group A Offenses	Total # of	Total #
-	Incidents	Clearances
Arson	0	0
Assault	5	3
Aggravated Assault	0	0
Simple Assault	3	3
Intimidation	2	0
Stalking	0	0
Bribery	0	0
Burglary/Breaking & Entering	10	1
Counterfeiting/Forgery	0	0
Destruction/Damage/Vandalism	5	1
Drug/Narcotic Offenses	0	0
Drug/Narcotic Violation	0	0
Drug Equipment Violation	0	0
Embezzlement	0	0
Extortion/Blackmail	0	0
Fraud Offenses	0	0
False Pretenses/Swindle/Con	0	0
Credit Card/ATM	0	0
Impersonation	0	0
Welfare Fraud	0	0
Wire Fraud	0	0
Gambling Offenses	0	0
Betting/Wagering	0	0
Operation/Promoting/Assisting	0	0
Gambling Equipment Violation	0	0
Sports Tampering	0	0
Homicide Offenses	0	0
Murder/Nonnegligent Manslaughter	0	0
Negligent Manslaughter	0	0
Motor Vehicle Theft	6	0
Pornography/Obscene Material	0	0
Robbery	1	1
Stolen Property Offenses	0	0
Weapons Law Violation	0	0
Kidnapping/Abduction	0	0

Group A Offenses	Total # of	Total #
•	Incidents	Clearances
Larceny/Theft Offenses	12	0
Pocket Picking	0	0
Purse Snatching	0	0
Shoplifting	0	0
Theft From Building	1	0
Theft from Coin Machine	0	0
Theft from Motor Vehicle	0	0
Theft of Vehicle Parts	10	0
All Other Larceny	1	0
Prostitution Offenses	0	0
Prostitution	0	0
Assisting/Promoting Prostitution	0	0
Sex Offenses, Forcible	0	0
Forcible Rape	0	0
Forcible Sodomy	0	0
Sexual Assault with an Object	0	0
Forcible Fondling	0	0
Sex Offenses, Non Forcible	0	0
Incest	0	0
Statutory Rape	0	0
Group B Offenses		
Bad Checks	0	0
Curfew/Loitering/Vagrancy	0	0
Disorderly Conduct	0	0
Driving Under the Influence	0	0
Drunkenness	0	0
Family Offenses, Nonviolent	0	0
Liquor Law Violations	0	0
Peeping Tom	0	0
Runaway	0	0
Trespass of Real Property	0	0
All Other Offenses	0	0

## Memphis College of Art

Group A Offenses	Total # of	Total #
-	Incidents	Clearances
Arson	0	0
Assault	1	0
Aggravated Assault	0	0
Simple Assault	1	0
Intimidation	0	0
Stalking	0	0
Bribery	0	0
Burglary/Breaking & Entering	1	0
Counterfeiting/Forgery	0	0
Destruction/Damage/Vandalism	0	0
Drug/Narcotic Offenses	0	0
Drug/Narcotic Violation	0	0
Drug Equipment Violation	0	0
Embezzlement	0	0
Extortion/Blackmail	0	0
Fraud Offenses	0	0
False Pretenses/Swindle/Con	0	0
Credit Card/ATM	0	0
Impersonation	0	0
Welfare Fraud	0	0
Wire Fraud	0	0
Gambling Offenses	0	0
Betting/Wagering	0	0
Operation/Promoting/Assisting	0	0
Gambling Equipment Violation	0	0
Sports Tampering	0	0
Homicide Offenses	0	0
Murder/Nonnegligent Manslaughter	0	0
Negligent Manslaughter	0	0
Motor Vehicle Theft	0	0
Pornography/Obscene Material	0	0
Robbery	0	0
Stolen Property Offenses	0	0
Weapons Law Violation	0	0
Kidnapping/Abduction	1	1

Group A Offenses	Total # of	Total #
-	Incidents	Clearances
Larceny/Theft Offenses	1	0
Pocket Picking	0	0
Purse Snatching	0	0
Shoplifting	0	0
Theft From Building	0	0
Theft from Coin Machine	0	0
Theft from Motor Vehicle	1	0
Theft of Vehicle Parts	0	0
All Other Larceny	0	0
Prostitution Offenses	0	0
Prostitution	0	0
Assisting/Promoting Prostitution	0	0
Sex Offenses, Forcible	0	0
Forcible Rape	0	0
Forcible Sodomy	0	0
Sexual Assault with an Object	0	0
Forcible Fondling	0	0
Sex Offenses, Non Forcible	0	0
Incest	0	0
Statutory Rape	0	0
Crown B Offensee	1	
Group B Offenses Bad Checks	0	0
Curfew/Loitering/Vagrancy	0	0
Disorderly Conduct	0	0
Driving Under the Influence	0	0
Drunkenness	0	0
Family Offenses, Nonviolent	0	0
Liquor Law Violations	0	0
Peeping Tom	0	0
Runaway	0	0
Trespass of Real Property	0	0
All Other Offenses	0	0
	0	0

Reporting Agency: Memphis Police Department

## **Mid-America Baptist Theological Seminary**

Group A Offenses	Total # of	Total #
-	Incidents	Clearances
Arson	0	0
Assault	1	0
Aggravated Assault	0	0
Simple Assault	1	0
Intimidation	0	0
Stalking	0	0
Bribery	0	0
Burglary/Breaking & Entering	1	0
Counterfeiting/Forgery	0	0
Destruction/Damage/Vandalism	0	0
Drug/Narcotic Offenses	0	0
Drug/Narcotic Violation	0	0
Drug Equipment Violation	0	0
Embezzlement	0	0
Extortion/Blackmail	0	0
Fraud Offenses	1	0
False Pretenses/Swindle/Con	0	0
Credit Card/ATM	1	0
Impersonation	0	0
Welfare Fraud	0	0
Wire Fraud	0	0
Gambling Offenses	0	0
Betting/Wagering	0	0
Operation/Promoting/Assisting	0	0
Gambling Equipment Violation	0	0
Sports Tampering	0	0
Homicide Offenses	0	0
Murder/Nonnegligent Manslaughter	0	0
Negligent Manslaughter	0	0
Motor Vehicle Theft	0	0
Pornography/Obscene Material	0	0
Robbery	0	0
Stolen Property Offenses	0	0
Weapons Law Violation	0	0
Kidnapping/Abduction	0	0

Group A Offenses	Total # of	Total #
-	Incidents	Clearances
Larceny/Theft Offenses	1	0
Pocket Picking	0	0
Purse Snatching	0	0
Shoplifting	0	0
Theft From Building	0	0
Theft from Coin Machine	0	0
Theft from Motor Vehicle	1	0
Theft of Vehicle Parts	0	0
All Other Larceny	0	0
Prostitution Offenses	0	0
Prostitution	0	0
Assisting/Promoting Prostitution	0	0
Sex Offenses, Forcible	0	0
Forcible Rape	0	0
Forcible Sodomy	0	0
Sexual Assault with an Object	0	0
Forcible Fondling	0	0
Sex Offenses, Non Forcible	0	0
Incest	0	0
Statutory Rape	0	0
Group B Offenses		
Bad Checks	0	0
Curfew/Loitering/Vagrancy	0	0
Disorderly Conduct	0	0
Driving Under the Influence	0	0
Drunkenness	0	0
Family Offenses, Nonviolent	0	0
Liquor Law Violations	0	0
Peeping Tom	0	0
Runaway	0	0
Trespass of Real Property	0	0
All Other Offenses	0	0

Reporting Agency: Memphis Police Department

## Middle Tennessee State University

Group A Offenses	Total # of	Total #
	Incidents	Clearances
Arson	0	0
Assault	0	0
Aggravated Assault	0	0
Simple Assault	0	0
Intimidation	0	0
Stalking	0	0
Bribery	0	0
Burglary/Breaking & Entering	0	0
Counterfeiting/Forgery	0	0
Destruction/Damage/Vandalism	0	0
Drug/Narcotic Offenses	0	0
Drug/Narcotic Violation	0	0
Drug Equipment Violation	0	0
Embezzlement	0	0
Extortion/Blackmail	0	0
Fraud Offenses	1	0
False Pretenses/Swindle/Con	0	0
Credit Card/ATM	1	0
Impersonation	0	0
Welfare Fraud	0	0
Wire Fraud	0	0
Gambling Offenses	0	0
Betting/Wagering	0	0
Operation/Promoting/Assisting	0	0
Gambling Equipment Violation	0	0
Sports Tampering	0	0
Homicide Offenses	0	0
Murder/Nonnegligent Manslaughter	0	0
Negligent Manslaughter	0	0
Motor Vehicle Theft	0	0
Pornography/Obscene Material	0	0
Robbery	0	0
Stolen Property Offenses	0	0
Weapons Law Violation	0	0
Kidnapping/Abduction	0	0

Group A Offenses	Total # of	Total #
	Incidents	Clearances
Larceny/Theft Offenses	1	0
Pocket Picking	0	0
Purse Snatching	0	0
Shoplifting	0	0
Theft From Building	0	0
Theft from Coin Machine	0	0
Theft from Motor Vehicle	1	0
Theft of Vehicle Parts	0	0
All Other Larceny	0	0
Prostitution Offenses	0	0
Prostitution	0	0
Assisting/Promoting Prostitution	0	0
Sex Offenses, Forcible	0	0
Forcible Rape	0	0
Forcible Sodomy	0	0
Sexual Assault with an Object	0	0
Forcible Fondling	0	0
Sex Offenses, Non Forcible	0	0
Incest	0	0
Statutory Rape	0	0
	1	
Group B Offenses		
Bad Checks	0	0
Curfew/Loitering/Vagrancy	0	0
Disorderly Conduct	0	0
Driving Under the Influence	0	0
Drunkenness	0	0
Family Offenses, Nonviolent	0	0
Liquor Law Violations	0	0
Peeping Tom	0	0
Runaway	0	0
Trespass of Real Property	0	0
All Other Offenses	0	0

Reporting Agency: Murfreesboro Police Department

## Milligan College

Group A Offenses	Total # of	Total #
-	Incidents	Clearances
Arson	0	0
Assault	1	1
Aggravated Assault	0	0
Simple Assault	0	0
Intimidation	0	0
Stalking	1	1
Bribery	0	0
Burglary/Breaking & Entering	1	0
Counterfeiting/Forgery	0	0
Destruction/Damage/Vandalism	0	0
Drug/Narcotic Offenses	0	0
Drug/Narcotic Violation	0	0
Drug Equipment Violation	0	0
Embezzlement	0	0
Extortion/Blackmail	0	0
Fraud Offenses	0	0
False Pretenses/Swindle/Con	0	0
Credit Card/ATM	0	0
Impersonation	0	0
Welfare Fraud	0	0
Wire Fraud	0	0
Gambling Offenses	0	0
Betting/Wagering	0	0
Operation/Promoting/Assisting	0	0
Gambling Equipment Violation	0	0
Sports Tampering	0	0
Homicide Offenses	0	0
Murder/Nonnegligent Manslaughter	0	0
Negligent Manslaughter	0	0
Motor Vehicle Theft	0	0
Pornography/Obscene Material	0	0
Robbery	0	0
Stolen Property Offenses	0	0
Weapons Law Violation	0	0
Kidnapping/Abduction	0	0

Group A Offenses	Total # of	Total #
	Incidents	Clearances
Larceny/Theft Offenses	3	0
Pocket Picking	0	0
Purse Snatching	0	0
Shoplifting	0	0
Theft From Building	2	0
Theft from Coin Machine	0	0
Theft from Motor Vehicle	0	0
Theft of Vehicle Parts	0	0
All Other Larceny	1	0
Prostitution Offenses	0	0
Prostitution	0	0
Assisting/Promoting Prostitution	0	0
Sex Offenses, Forcible	0	0
Forcible Rape	0	0
Forcible Sodomy	0	0
Sexual Assault with an Object	0	0
Forcible Fondling	0	0
Sex Offenses, Non Forcible	0	0
Incest	0	0
Statutory Rape	0	0
Group B Offenses		
Bad Checks	0	0
Curfew/Loitering/Vagrancy	0	0
Disorderly Conduct	0	0
Driving Under the Influence	0	0
Drunkenness	0	0
Family Offenses, Nonviolent	0	0
Liquor Law Violations	0	0
Peeping Tom	0	0
Runaway	0	0
Trespass of Real Property	0	0
All Other Offenses	0	0

Reporting Agency: Elizabethton Police Department

#### **Nashville State Technical Institute**

Group A Offenses	Total # of	Total #
	Incidents	Clearances
Arson	0	0
Assault	30	18
Aggravated Assault	4	2
Simple Assault	19	13
Intimidation	7	3
Stalking	0	0
Bribery	0	0
Burglary/Breaking & Entering	8	0
Counterfeiting/Forgery	0	0
Destruction/Damage/Vandalism	14	3
Drug/Narcotic Offenses	0	0
Drug/Narcotic Violation	0	0
Drug Equipment Violation	0	0
Embezzlement	0	0
Extortion/Blackmail	0	0
Fraud Offenses	1	0
False Pretenses/Swindle/Con	1	0
Credit Card/ATM	0	0
Impersonation	0	0
Welfare Fraud	0	0
Wire Fraud	0	0
Gambling Offenses	0	0
Betting/Wagering	0	0
Operation/Promoting/Assisting	0	0
Gambling Equipment Violation	0	0
Sports Tampering	0	0
Homicide Offenses	0	0
Murder/Nonnegligent Manslaughter	0	0
Negligent Manslaughter	0	0
Motor Vehicle Theft	4	0
Pornography/Obscene Material	0	0
Robbery	2	0
Stolen Property Offenses	0	0
Weapons Law Violation	0	0
Kidnapping/Abduction	0	0

Group A Offenses	Total # of	Total #
-	Incidents	Clearances
Larceny/Theft Offenses	18	1
Pocket Picking	0	0
Purse Snatching	1	0
Shoplifting	0	0
Theft From Building	1	0
Theft from Coin Machine	0	0
Theft from Motor Vehicle	9	0
Theft of Vehicle Parts	5	0
All Other Larceny	2	1
Prostitution Offenses	0	0
Prostitution	0	0
Assisting/Promoting Prostitution	0	0
Sex Offenses, Forcible	3	0
Forcible Rape	1	0
Forcible Sodomy	0	0
Sexual Assault with an Object	1	0
Forcible Fondling	1	0
Sex Offenses, Non Forcible	0	0
Incest	0	0
Statutory Rape	0	0
	(	
Group B Offenses		
Bad Checks	0	0
Curfew/Loitering/Vagrancy	0	0
Disorderly Conduct	-	-
Driving Under the Influence	0	0
Drunkenness	0	0
Family Offenses, Nonviolent	0	0
Liquor Law Violations	0	0
Peeping Tom	0	0
Runaway	0	0
Trespass of Real Property	0	0
All Other Offenses	0	0

## Northeast State Technical Community College

Group A Offenses	Total # of	Total #
	Incidents	Clearances
Arson	0	0
Assault	4	3
Aggravated Assault	0	0
Simple Assault	4	3
Intimidation	0	0
Stalking	0	0
Bribery	0	0
Burglary/Breaking & Entering	0	0
Counterfeiting/Forgery	0	0
Destruction/Damage/Vandalism	1	0
Drug/Narcotic Offenses	2	2
Drug/Narcotic Violation	1	1
Drug Equipment Violation	1	1
Embezzlement	0	0
Extortion/Blackmail	0	0
Fraud Offenses	0	0
False Pretenses/Swindle/Con	0	0
Credit Card/ATM	0	0
Impersonation	0	0
Welfare Fraud	0	0
Wire Fraud	0	0
Gambling Offenses	0	0
Betting/Wagering	0	0
Operation/Promoting/Assisting	0	0
Gambling Equipment Violation	0	0
Sports Tampering	0	0
Homicide Offenses	0	0
Murder/Nonnegligent Manslaughter	0	0
Negligent Manslaughter	0	0
Motor Vehicle Theft	0	0
Pornography/Obscene Material	0	0
Robbery	0	0
Stolen Property Offenses	0	0
Weapons Law Violation	0	0
Kidnapping/Abduction	0	0

Group A Offenses	Total # of	Total #
-	Incidents	Clearances
Larceny/Theft Offenses	0	0
Pocket Picking	0	0
Purse Snatching	0	0
Shoplifting	0	0
Theft From Building	0	0
Theft from Coin Machine	0	0
Theft from Motor Vehicle	0	0
Theft of Vehicle Parts	0	0
All Other Larceny	0	0
Prostitution Offenses	0	0
Prostitution	0	0
Assisting/Promoting Prostitution	0	0
Sex Offenses, Forcible	0	0
Forcible Rape	0	0
Forcible Sodomy	0	0
Sexual Assault with an Object	0	0
Forcible Fondling	0	0
Sex Offenses, Non Forcible	0	0
Incest	0	0
Statutory Rape	0	0
	1	
Group B Offenses		-
Bad Checks	0	0
Curfew/Loitering/Vagrancy	0	0
Disorderly Conduct	0	0
Driving Under the Influence	0	0
Drunkenness	0	0
Family Offenses, Nonviolent	0	0
Liquor Law Violations	0	0
Peeping Tom	0	0
Runaway	0	0
Trespass of Real Property	0	0
All Other Offenses	0	0 Delies Departm

Reporting Agency: Johnson City Police Department Sullivan County Sheriff's Department

## Pellissippi State Technical Community College

Group A Offenses	Total # of	Total #
	Incidents	Clearances
Arson	0	0
Assault	1	1
Aggravated Assault	0	0
Simple Assault	0	0
Intimidation	1	1
Stalking	0	0
Bribery	0	0
Burglary/Breaking & Entering	0	0
Counterfeiting/Forgery	0	0
Destruction/Damage/Vandalism	0	0
Drug/Narcotic Offenses	0	0
Drug/Narcotic Violation	0	0
Drug Equipment Violation	0	0
Embezzlement	0	0
Extortion/Blackmail	0	0
Fraud Offenses	0	0
False Pretenses/Swindle/Con	0	0
Credit Card/ATM	0	0
Impersonation	0	0
Welfare Fraud	0	0
Wire Fraud	0	0
Gambling Offenses	0	0
Betting/Wagering	0	0
Operation/Promoting/Assisting	0	0
Gambling Equipment Violation	0	0
Sports Tampering	0	0
Homicide Offenses	0	0
Murder/Nonnegligent Manslaughter	0	0
Negligent Manslaughter	0	0
Motor Vehicle Theft	0	0
Pornography/Obscene Material	0	0
Robbery	0	0
Stolen Property Offenses	0	0
Weapons Law Violation	0	0
Kidnapping/Abduction	0	0

Group A Offenses	Total # of	Total #
-	Incidents	Clearances
Larceny/Theft Offenses	0	0
Pocket Picking	0	0
Purse Snatching	0	0
Shoplifting	0	0
Theft From Building	0	0
Theft from Coin Machine	0	0
Theft from Motor Vehicle	0	0
Theft of Vehicle Parts	0	0
All Other Larceny	0	0
Prostitution Offenses	0	0
Prostitution	0	0
Assisting/Promoting Prostitution	0	0
Sex Offenses, Forcible	0	0
Forcible Rape	0	0
Forcible Sodomy	0	0
Sexual Assault with an Object	0	0
Forcible Fondling	0	0
Sex Offenses, Non Forcible	0	0
Incest	0	0
Statutory Rape	0	0
Group B Offenses		
Bad Checks	0	0
Curfew/Loitering/Vagrancy	0	0
Disorderly Conduct	0	0
Driving Under the Influence	0	0
Drunkenness	0	0
Family Offenses, Nonviolent	0	0
Liquor Law Violations	0	0
Peeping Tom	0	0
Runaway	0	0
Trespass of Real Property	0	0
All Other Offenses	0	0

Reporting Agencies: Knox County Sheriff's Department

## **Rhodes College**

Group A Offenses	Total # of	Total #
-	Incidents	Clearances
Arson	0	0
Assault	0	0
Aggravated Assault	0	0
Simple Assault	0	0
Intimidation	0	0
Stalking	0	0
Bribery	0	0
Burglary/Breaking & Entering	7	0
Counterfeiting/Forgery	0	0
Destruction/Damage/Vandalism	8	0
Drug/Narcotic Offenses	0	0
Drug/Narcotic Violation	0	0
Drug Equipment Violation	0	0
Embezzlement	0	0
Extortion/Blackmail	0	0
Fraud Offenses	1	0
False Pretenses/Swindle/Con	0	0
Credit Card/ATM	1	0
Impersonation	0	0
Welfare Fraud	0	0
Wire Fraud	0	0
Gambling Offenses	0	0
Betting/Wagering	0	0
Operation/Promoting/Assisting	0	0
Gambling Equipment Violation	0	0
Sports Tampering	0	0
Homicide Offenses	0	0
Murder/Nonnegligent Manslaughter	0	0
Negligent Manslaughter	0	0
Motor Vehicle Theft	2	1
Pornography/Obscene Material	0	0
Robbery	0	0
Stolen Property Offenses	0	0
Weapons Law Violation	0	0
Kidnapping/Abduction	0	0

Group A Offenses	Total # of	Total #
•	Incidents	Clearances
Larceny/Theft Offenses	25	1
Pocket Picking	0	0
Purse Snatching	0	0
Shoplifting	0	0
Theft From Building	0	0
Theft from Coin Machine	0	0
Theft from Motor Vehicle	21	0
Theft of Vehicle Parts	1	0
All Other Larceny	3	1
Prostitution Offenses	0	0
Prostitution	0	0
Assisting/Promoting Prostitution	0	0
Sex Offenses, Forcible	1	0
Forcible Rape	1	0
Forcible Sodomy	0	0
Sexual Assault with an Object	0	0
Forcible Fondling	0	0
Sex Offenses, Non Forcible	0	0
Incest	0	0
Statutory Rape	0	0
Group B Offenses	T	
Bad Checks	0	0
Curfew/Loitering/Vagrancy	0	0
Disorderly Conduct	0	0
Driving Under the Influence	0	0
Drunkenness	0	0
Family Offenses, Nonviolent	0	0
Liquor Law Violations	0	0
Peeping Tom	0	0
Runaway	0	0
Trespass of Real Property	0	0
All Other Offenses	0	0
Paparting Agency	-	-

Reporting Agency: Memphis Police Department Shelby County Sheriff's Department

## **Southern Adventist University**

Group A Offenses	Total # of	Total #
-	Incidents	Clearances
Arson	0	0
Assault	0	0
Aggravated Assault	0	0
Simple Assault	0	0
Intimidation	0	0
Stalking	0	0
Bribery	0	0
Burglary/Breaking & Entering	0	0
Counterfeiting/Forgery	0	0
Destruction/Damage/Vandalism	0	0
Drug/Narcotic Offenses	0	0
Drug/Narcotic Violation	0	0
Drug Equipment Violation	0	0
Embezzlement	0	0
Extortion/Blackmail	0	0
Fraud Offenses	1	0
False Pretenses/Swindle/Con	0	0
Credit Card/ATM	1	0
Impersonation	0	0
Welfare Fraud	0	0
Wire Fraud	0	0
Gambling Offenses	0	0
Betting/Wagering	0	0
Operation/Promoting/Assisting	0	0
Gambling Equipment Violation	0	0
Sports Tampering	0	0
Homicide Offenses	0	0
Murder/Nonnegligent Manslaughter	0	0
Negligent Manslaughter	0	0
Motor Vehicle Theft	0	0
Pornography/Obscene Material	0	0
Robbery	0	0
Stolen Property Offenses	0	0
Weapons Law Violation	0	0
Kidnapping/Abduction	0	0

Group A Offenses	Total # of	Total #
	Incidents	Clearances
Larceny/Theft Offenses	4	0
Pocket Picking	0	0
Purse Snatching	0	0
Shoplifting	0	0
Theft From Building	3	0
Theft from Coin Machine	0	0
Theft from Motor Vehicle	0	0
Theft of Vehicle Parts	1	0
All Other Larceny	0	0
Prostitution Offenses	0	0
Prostitution	0	0
Assisting/Promoting Prostitution	0	0
Sex Offenses, Forcible	0	0
Forcible Rape	0	0
Forcible Sodomy	0	0
Sexual Assault with an Object	0	0
Forcible Fondling	0	0
Sex Offenses, Non Forcible	0	0
Incest	0	0
Statutory Rape	0	0
Group B Offenses		
Bad Checks	0	0
Curfew/Loitering/Vagrancy	0	0
Disorderly Conduct	0	0
Driving Under the Influence	0	0
Drunkenness	0	0
Family Offenses, Nonviolent	0	0
Liquor Law Violations	0	0
Peeping Tom	0	0
Runaway	0	0
Trespass of Real Property	0	0
All Other Offenses	0	0

Reporting Agency: Chattanooga Police Department Collegedale Police Department

#### Southern College of Optometry

Group A Offenses	Total # of	Total #
•	Incidents	Clearances
Arson	0	0
Assault	3	1
Aggravated Assault	0	0
Simple Assault	1	0
Intimidation	1	1
Stalking	1	0
Bribery	0	0
Burglary/Breaking & Entering	2	0
Counterfeiting/Forgery	0	0
Destruction/Damage/Vandalism	0	0
Drug/Narcotic Offenses	0	0
Drug/Narcotic Violation	0	0
Drug Equipment Violation	0	0
Embezzlement	0	0
Extortion/Blackmail	0	0
Fraud Offenses	0	0
False Pretenses/Swindle/Con	0	0
Credit Card/ATM	0	0
Impersonation	0	0
Welfare Fraud	0	0
Wire Fraud	0	0
Gambling Offenses	0	0
Betting/Wagering	0	0
Operation/Promoting/Assisting	0	0
Gambling Equipment Violation	0	0
Sports Tampering	0	0
Homicide Offenses	0	0
Murder/Nonnegligent Manslaughter	0	0
Negligent Manslaughter	0	0
Motor Vehicle Theft	0	0
Pornography/Obscene Material	0	0
Robbery	1	0
Stolen Property Offenses	0	0
Weapons Law Violation	0	0
Kidnapping/Abduction	0	0

Group A Offenses	Total # of	Total #
-	Incidents	Clearances
Larceny/Theft Offenses	3	0
Pocket Picking	0	0
Purse Snatching	0	0
Shoplifting	0	0
Theft From Building	0	0
Theft from Coin Machine	0	0
Theft from Motor Vehicle	2	0
Theft of Vehicle Parts	1	0
All Other Larceny	0	0
Prostitution Offenses	0	0
Prostitution	0	0
Assisting/Promoting Prostitution	0	0
Sex Offenses, Forcible	0	0
Forcible Rape	0	0
Forcible Sodomy	0	0
Sexual Assault with an Object	0	0
Forcible Fondling	0	0
Sex Offenses, Non Forcible	0	0
Incest	0	0
Statutory Rape	0	0
-	-	-
Group B Offenses		
Bad Checks	0	0
Curfew/Loitering/Vagrancy	0	0

Disorderly Conduct

Liquor Law Violations

Trespass of Real Property

Drunkenness

Peeping Tom

All Other Offenses

Runaway

Driving Under the Influence

Family Offenses, Nonviolent

Reporting Agencies: Memphis Police Department

## Southwest Tennessee Community College

Group A Offenses	Total # of	Total #
	Incidents	Clearances
Arson	0	0
Assault	99	11
Aggravated Assault	18	7
Simple Assault	69	3
Intimidation	12	1
Stalking	0	0
Bribery	0	0
Burglary/Breaking & Entering	18	0
Counterfeiting/Forgery	1	0
Destruction/Damage/Vandalism	27	1
Drug/Narcotic Offenses	0	0
Drug/Narcotic Violation	0	0
Drug Equipment Violation	0	0
Embezzlement	0	0
Extortion/Blackmail	0	0
Fraud Offenses	4	0
False Pretenses/Swindle/Con	1	0
Credit Card/ATM	1	0
Impersonation	2	0
Welfare Fraud	0	0
Wire Fraud	0	0
Gambling Offenses	0	0
Betting/Wagering	0	0
Operation/Promoting/Assisting	0	0
Gambling Equipment Violation	0	0
Sports Tampering	0	0
Homicide Offenses	0	0
Murder/Nonnegligent Manslaughter	0	0
Negligent Manslaughter	0	0
Motor Vehicle Theft	5	0
Pornography/Obscene Material	0	0
Robbery	8	1
Stolen Property Offenses	0	0
Weapons Law Violation	0	0
Kidnapping/Abduction	2	0

Group A Offenses	Total # of	Total #
	Incidents	Clearances
Larceny/Theft Offenses	34	0100101000
Pocket Picking	0	0
Purse Snatching	0	0
Shoplifting	0	0
Theft From Building	6	0
Theft from Coin Machine	14	0
Theft from Motor Vehicle	2	0
Theft of Vehicle Parts	5	0
All Other Larceny	7	0
Prostitution Offenses	0	0
Prostitution	0	0
Assisting/Promoting Prostitution	0	0
Sex Offenses, Forcible	1	0
Forcible Rape	1	0
Forcible Sodomy	0	0
Sexual Assault with an Object	0	0
Forcible Fondling	0	0
Sex Offenses, Non Forcible	0	0
Incest	0	0
Statutory Rape	0	0
Group B Offenses		
Bad Checks	0	0
Curfew/Loitering/Vagrancy	0	0
Disorderly Conduct	0	0
Driving Under the Influence	0	0
Drunkenness	0	0
Family Offenses, Nonviolent	0	0
Liquor Law Violations	0	0
Peeping Tom	0	0
Runaway	0	0
Trespass of Real Property	0	0
All Other Offenses	0	0

Reporting Agency: Collierville Police Depatment Shelby County Sheriff's Department

#### **Tennessee State University**

Group A Offenses	Total # of	Total #
	Incidents	Clearances
Arson	0	0
Assault	120	78
Aggravated Assault	13	8
Simple Assault	70	44
Intimidation	36	25
Stalking	1	1
Bribery	0	0
Burglary/Breaking & Entering	23	4
Counterfeiting/Forgery	0	0
Destruction/Damage/Vandalism	35	15
Drug/Narcotic Offenses	0	0
Drug/Narcotic Violation	0	0
Drug Equipment Violation	0	0
Embezzlement	0	0
Extortion/Blackmail	0	0
Fraud Offenses	5	1
False Pretenses/Swindle/Con	0	0
Credit Card/ATM	4	0
Impersonation	1	1
Welfare Fraud	0	0
Wire Fraud	0	0
Gambling Offenses	0	0
Betting/Wagering	0	0
Operation/Promoting/Assisting	0	0
Gambling Equipment Violation	0	0
Sports Tampering	0	0
Homicide Offenses	1	1
Murder/Nonnegligent Manslaughter	1	1
Negligent Manslaughter	0	0
Motor Vehicle Theft	14	2
Pornography/Obscene Material	0	0
Robbery	16	2
Stolen Property Offenses	0	0
Weapons Law Violation	0	0
Kidnapping/Abduction	0	0

Group A Offenses	Total # of	Total #
Group A Grienses	Incidents	Clearances
Larceny/Theft Offenses	84	7
Pocket Picking	2	0
Purse Snatching	0	0
0	0	0
Shoplifting Theft From Building	-	1
Theft from Coin Machine	12	
Theft from Motor Vehicle	32	0
	-	1
Theft of Vehicle Parts	21	
All Other Larceny	17	5
Prostitution Offenses	0	0
Prostitution	0	0
Assisting/Promoting Prostitution	0	0
Sex Offenses, Forcible	5	1
Forcible Rape	5	1
Forcible Sodomy	0	0
Sexual Assault with an Object	0	0
Forcible Fondling	0	0
Sex Offenses, Non Forcible	0	0
Incest	0	0
Statutory Rape	0	0
Group B Offenses		
Bad Checks	0	0
Curfew/Loitering/Vagrancy	0	0
Disorderly Conduct	0	0
Driving Under the Influence	0	0
Drunkenness	0	0
Family Offenses, Nonviolent	0	0
Liquor Law Violations	0	0
Peeping Tom	0	0
Runaway	0	0
Trespass of Real Property	0	0
All Other Offenses	0	0
Reporting Agency	Densel III Dell	

Reporting Agency: Berry Hill Police Department Metro Park Rangers Office Nashville Metro Police Department

## **Tennessee Technology Center at Elizabethton**

Group A Offenses	Total # of	Total #
-	Incidents	Clearances
Arson	0	0
Assault	0	0
Aggravated Assault	0	0
Simple Assault	0	0
Intimidation	0	0
Stalking	0	0
Bribery	0	0
Burglary/Breaking & Entering	0	0
Counterfeiting/Forgery	0	0
Destruction/Damage/Vandalism	0	0
Drug/Narcotic Offenses	0	0
Drug/Narcotic Violation	0	0
Drug Equipment Violation	0	0
Embezzlement	0	0
Extortion/Blackmail	0	0
Fraud Offenses	0	0
False Pretenses/Swindle/Con	0	0
Credit Card/ATM	0	0
Impersonation	0	0
Welfare Fraud	0	0
Wire Fraud	0	0
Gambling Offenses	0	0
Betting/Wagering	0	0
Operation/Promoting/Assisting	0	0
Gambling Equipment Violation	0	0
Sports Tampering	0	0
Homicide Offenses	0	0
Murder/Nonnegligent Manslaughter	0	0
Negligent Manslaughter	0	0
Motor Vehicle Theft	0	0
Pornography/Obscene Material	0	0
Robbery	0	0
Stolen Property Offenses	0	0
Weapons Law Violation	0	0
Kidnapping/Abduction	0	0

Group A Offenses	Total # of	Total #
	Incidents	Clearances
Larceny/Theft Offenses	1	0
Pocket Picking	0	0
Purse Snatching	0	0
Shoplifting	0	0
Theft From Building	1	0
Theft from Coin Machine	0	0
Theft from Motor Vehicle	0	0
Theft of Vehicle Parts	0	0
All Other Larceny	0	0
Prostitution Offenses	0	0
Prostitution	0	0
Assisting/Promoting Prostitution	0	0
Sex Offenses, Forcible	0	0
Forcible Rape	0	0
Forcible Sodomy	0	0
Sexual Assault with an Object	0	0
Forcible Fondling	0	0
Sex Offenses, Non Forcible	0	0
Incest	0	0
Statutory Rape	0	0
Group B Offenses		
Bad Checks	0	0
Curfew/Loitering/Vagrancy	0	0
Disorderly Conduct	0	0
Driving Under the Influence	0	0
Drunkenness	0	0
Family Offenses, Nonviolent	0	0
Liquor Law Violations	0	0
Peeping Tom	0	0
Runaway	0	0
Trespass of Real Property	0	0
All Other Offenses	0	0

Reporting Agencies: Elizabethton Police Department

#### **Tennessee Technology Center at Memphis**

Group A Offenses	Total # of	Total #
	Incidents	Clearances
Arson	0	0
Assault	15	0
Aggravated Assault	1	0
Simple Assault	10	0
Intimidation	3	0
Stalking	1	0
Bribery	0	0
Burglary/Breaking & Entering	10	0
Counterfeiting/Forgery	0	0
Destruction/Damage/Vandalism	9	0
Drug/Narcotic Offenses	0	0
Drug/Narcotic Violation	0	0
Drug Equipment Violation	0	0
Embezzlement	0	0
Extortion/Blackmail	0	0
Fraud Offenses	1	0
False Pretenses/Swindle/Con	0	0
Credit Card/ATM	1	0
Impersonation	0	0
Welfare Fraud	0	0
Wire Fraud	0	0
Gambling Offenses	0	0
Betting/Wagering	0	0
Operation/Promoting/Assisting	0	0
Gambling Equipment Violation	0	0
Sports Tampering	0	0
Homicide Offenses	0	0
Murder/Nonnegligent Manslaughter	0	0
Negligent Manslaughter	0	0
Motor Vehicle Theft	0	0
Pornography/Obscene Material	0	0
Robbery	2	0
Stolen Property Offenses	0	0
Weapons Law Violation	0	0
Kidnapping/Abduction	0	0

Group A Offenses	Total # of	Total #
	Incidents	Clearances
Larceny/Theft Offenses	9	0
Pocket Picking	0	0
Purse Snatching	0	0
Shoplifting	0	0
Theft From Building	0	0
Theft from Coin Machine	0	0
Theft from Motor Vehicle	8	0
Theft of Vehicle Parts	0	0
All Other Larceny	1	0
Prostitution Offenses	0	0
Prostitution	0	0
Assisting/Promoting Prostitution	0	0
Sex Offenses, Forcible	0	0
Forcible Rape	0	0
Forcible Sodomy	0	0
Sexual Assault with an Object	0	0
Forcible Fondling	0	0
Sex Offenses, Non Forcible	0	0
Incest	0	0
Statutory Rape	0	0
Group B Offenses		
Bad Checks	0	0
Curfew/Loitering/Vagrancy	0	0
Disorderly Conduct	0	0
Driving Under the Influence	0	0
Drunkenness	0	0
Family Offenses, Nonviolent	0	0
Liquor Law Violations	0	0
Peeping Tom	0	0
Runaway	0	0
Trespass of Real Property	0	0
All Other Offenses	0	0

Reporting Agency: Memphis Police Department Shelby County Sheriff's Department

## **Tennessee Temple University**

Group A Offenses	Total # of	
	Incidents	Clearances
Arson	0	0
Assault	0	0
Aggravated Assault	0	0
Simple Assault	0	0
Intimidation	0	0
Stalking	0	0
Bribery	0	0
Burglary/Breaking & Entering	0	0
Counterfeiting/Forgery	0	0
Destruction/Damage/Vandalism	0	0
Drug/Narcotic Offenses	0	0
Drug/Narcotic Violation	0	0
Drug Equipment Violation	0	0
Embezzlement	0	0
Extortion/Blackmail	0	0
Fraud Offenses	0	0
False Pretenses/Swindle/Con	0	0
Credit Card/ATM	0	0
Impersonation	0	0
Welfare Fraud	0	0
Wire Fraud	0	0
Gambling Offenses	0	0
Betting/Wagering	0	0
Operation/Promoting/Assisting	0	0
Gambling Equipment Violation	0	0
Sports Tampering	0	0
Homicide Offenses	0	0
Murder/Nonnegligent Manslaughter	0	0
Negligent Manslaughter	0	0
Motor Vehicle Theft	0	0
Pornography/Obscene Material	0	0
Robbery	0	0
Stolen Property Offenses	0	0
Weapons Law Violation	0	0
Kidnapping/Abduction	0	0

Group A Offenses	Total # of	Total #
•	Incidents	Clearances
Larceny/Theft Offenses	3	0
Pocket Picking	0	0
Purse Snatching	0	0
Shoplifting	0	0
Theft From Building	0	0
Theft from Coin Machine	0	0
Theft from Motor Vehicle	3	0
Theft of Vehicle Parts	0	0
All Other Larceny	0	0
Prostitution Offenses	0	0
Prostitution	0	0
Assisting/Promoting Prostitution	0	0
Sex Offenses, Forcible	0	0
Forcible Rape	0	0
Forcible Sodomy	0	0
Sexual Assault with an Object	0	0
Forcible Fondling	0	0
Sex Offenses, Non Forcible	0	0
Incest	0	0
Statutory Rape	0	0
Group B Offenses		
Bad Checks	0	0
Curfew/Loitering/Vagrancy	0	0
Disorderly Conduct	0	0
Driving Under the Influence	0	0
Drunkenness	0	0
Family Offenses, Nonviolent	0	0
Liquor Law Violations	0	0
Peeping Tom	0	0
Runaway	0	0
Trespass of Real Property	0	0
All Other Offenses	0	0

Reporting Agencies: Chattanooga Police Department

## **Tennessee Wesleyan College**

Group A Offenses	Total # of	Total #
	Incidents	Clearances
Arson	0	0
Assault	1	0
Aggravated Assault	1	0
Simple Assault	0	0
Intimidation	0	0
Stalking	0	0
Bribery	0	0
Burglary/Breaking & Entering	3	0
Counterfeiting/Forgery	0	0
Destruction/Damage/Vandalism	0	0
Drug/Narcotic Offenses	0	0
Drug/Narcotic Violation	0	0
Drug Equipment Violation	0	0
Embezzlement	0	0
Extortion/Blackmail	0	0
Fraud Offenses	0	0
False Pretenses/Swindle/Con	0	0
Credit Card/ATM	0	0
Impersonation	0	0
Welfare Fraud	0	0
Wire Fraud	0	0
Gambling Offenses	0	0
Betting/Wagering	0	0
Operation/Promoting/Assisting	0	0
Gambling Equipment Violation	0	0
Sports Tampering	0	0
Homicide Offenses	0	0
Murder/Nonnegligent Manslaughter	0	0
Negligent Manslaughter	0	0
Motor Vehicle Theft	0	0
Pornography/Obscene Material	0	0
Robbery	0	0
Stolen Property Offenses	0	0
Weapons Law Violation	0	0
Kidnapping/Abduction	0	0

Group A Offenses	Total # of	Total #
- ····	Incidents	Clearances
Larceny/Theft Offenses	1	0
Pocket Picking	0	0
Purse Snatching	0	0
Shoplifting	0	0
Theft From Building	1	0
Theft from Coin Machine	0	0
Theft from Motor Vehicle	0	0
Theft of Vehicle Parts	0	0
All Other Larceny	0	0
Prostitution Offenses	0	0
Prostitution	0	0
Assisting/Promoting Prostitution	0	0
Sex Offenses, Forcible	0	0
Forcible Rape	0	0
Forcible Sodomy	0	0
Sexual Assault with an Object	0	0
Forcible Fondling	0	0
Sex Offenses, Non Forcible	0	0
Incest	0	0
Statutory Rape	0	0
	1	
Group B Offenses		
Bad Checks	0	0
Curfew/Loitering/Vagrancy	0	0
Disorderly Conduct	0	0
Driving Under the Influence	0	0
Drunkenness	0	0
Family Offenses, Nonviolent	0	0
Liquor Law Violations	0	0
Peeping Tom	0	0
Runaway	0	0
Trespass of Real Property	0	0
All Other Offenses	0	0

Reporting Agency: Athens Police Department

## **Trevecca Nazarene University**

Group A Offenses	Total # of	Total #
	Incidents	Clearances
Arson	0	0
Assault	2	1
Aggravated Assault	0	0
Simple Assault	2	1
Intimidation	0	0
Stalking	0	0
Bribery	0	0
Burglary/Breaking & Entering	1	0
Counterfeiting/Forgery	0	0
Destruction/Damage/Vandalism	1	0
Drug/Narcotic Offenses	0	0
Drug/Narcotic Violation	0	0
Drug Equipment Violation	0	0
Embezzlement	0	0
Extortion/Blackmail	0	0
Fraud Offenses	0	0
False Pretenses/Swindle/Con	0	0
Credit Card/ATM	0	0
Impersonation	0	0
Welfare Fraud	0	0
Wire Fraud	0	0
Gambling Offenses	0	0
Betting/Wagering	0	0
Operation/Promoting/Assisting	0	0
Gambling Equipment Violation	0	0
Sports Tampering	0	0
Homicide Offenses	0	0
Murder/Nonnegligent Manslaughter	0	0
Negligent Manslaughter	0	0
Motor Vehicle Theft	0	0
Pornography/Obscene Material	0	0
Robbery	0	0
Stolen Property Offenses	0	0
Weapons Law Violation	0	0
Kidnapping/Abduction	0	0

Group A Offenses	Total # of	Total #
	Incidents	Clearances
Larceny/Theft Offenses	6	0
Pocket Picking	0	0
Purse Snatching	0	0
Shoplifting	0	0
Theft From Building	0	0
Theft from Coin Machine	0	0
Theft from Motor Vehicle	3	0
Theft of Vehicle Parts	1	0
All Other Larceny	2	0
Prostitution Offenses	0	0
Prostitution	0	0
Assisting/Promoting Prostitution	0	0
Sex Offenses, Forcible	1	1
Forcible Rape	1	1
Forcible Sodomy	0	0
Sexual Assault with an Object	0	0
Forcible Fondling	0	0
Sex Offenses, Non Forcible	0	0
Incest	0	0
Statutory Rape	0	0
Group B Offenses		
Bad Checks	0	0
Curfew/Loitering/Vagrancy	0	0
Disorderly Conduct	0	0
Driving Under the Influence	0	0
Drunkenness	0	0
Family Offenses, Nonviolent	0	0
Liquor Law Violations	0	0
Peeping Tom	0	0
Runaway	0	0
Trespass of Real Property	0	0
All Other Offenses	0	0

## **University of Memphis**

Group A Offenses	Total # of	Total #
	Incidents	Clearances
Arson	0	0
Assault	154	33
Aggravated Assault	22	13
Simple Assault	111	17
Intimidation	20	3
Stalking	1	0
Bribery	1	0
Burglary/Breaking & Entering	88	3
Counterfeiting/Forgery	1	0
Destruction/Damage/Vandalism	83	9
Drug/Narcotic Offenses	0	0
Drug/Narcotic Violation	0	0
Drug Equipment Violation	0	0
Embezzlement	0	0
Extortion/Blackmail	0	0
Fraud Offenses	5	0
False Pretenses/Swindle/Con	0	0
Credit Card/ATM	2	0
Impersonation	3	0
Welfare Fraud	0	0
Wire Fraud	0	0
Gambling Offenses	0	0
Betting/Wagering	0	0
Operation/Promoting/Assisting	0	0
Gambling Equipment Violation	0	0
Sports Tampering	0	0
Homicide Offenses	0	0
Murder/Nonnegligent Manslaughter	0	0
Negligent Manslaughter	0	0
Motor Vehicle Theft	33	4
Pornography/Obscene Material	0	0
Robbery	33	3
Stolen Property Offenses	0	0
Weapons Law Violation	1	0
Kidnapping/Abduction	0	0

Group A Offenses	Total # of	Total #
Group A Grienses	Incidents	Clearances
Larceny/Theft Offenses	279	7
Pocket Picking	1	0
Purse Snatching	2	0
Shoplifting	0	0
Theft From Building	14	1
Theft from Coin Machine	0	0
Theft from Motor Vehicle	205	0
Theft of Vehicle Parts	203	3
All Other Larceny	31	3
Prostitution Offenses	0	0
Prostitution	0	0
Assisting/Promoting Prostitution	0	0
Sex Offenses, Forcible	4	1
Forcible Rape	2	0
Forcible Sodomy	0	0
Sexual Assault with an Object	0	0
Forcible Fondling	2	1
Sex Offenses, Non Forcible	0	0
Incest	0	0
Statutory Rape	0	0
Group B Offenses		
Bad Checks	0	0
Curfew/Loitering/Vagrancy	0	0
Disorderly Conduct	0	0
Driving Under the Influence	0	0
Drunkenness	0	0
Family Offenses, Nonviolent	0	0
Liquor Law Violations	0	0
Peeping Tom	0	0
Runaway	0	0
Trespass of Real Property	0	0
All Other Offenses	0	0
Reporting Agency	Collierville Po	lice Departmen

Reporting Agency: Collierville Police Department Memphis Police Department Shelby County Sheriff's Department

#### **University of Tennessee at Chattanooga**

Group A Offenses	Total # of	Total #
	Incidents	Clearances
Arson	0	0
Assault	8	3
Aggravated Assault	3	2
Simple Assault	4	1
Intimidation	1	0
Stalking	0	0
Bribery	0	0
Burglary/Breaking & Entering	9	0
Counterfeiting/Forgery	0	0
Destruction/Damage/Vandalism	16	0
Drug/Narcotic Offenses	2	2
Drug/Narcotic Violation	1	1
Drug Equipment Violation	1	1
Embezzlement	0	0
Extortion/Blackmail	0	0
Fraud Offenses	1	0
False Pretenses/Swindle/Con	0	0
Credit Card/ATM	1	0
Impersonation	0	0
Welfare Fraud	0	0
Wire Fraud	0	0
Gambling Offenses	0	0
Betting/Wagering	0	0
Operation/Promoting/Assisting	0	0
Gambling Equipment Violation	0	0
Sports Tampering	0	0
Homicide Offenses	0	0
Murder/Nonnegligent Manslaughter	0	0
Negligent Manslaughter	0	0
Motor Vehicle Theft	1	0
Pornography/Obscene Material	0	0
Robbery	2	0
Stolen Property Offenses	0	0
Weapons Law Violation	1	1
Kidnapping/Abduction	0	0

Group A Offenses	Total # of	Total #
oroup A orienses	Incidents	Clearances
Larceny/Theft Offenses	26	01001011000
Pocket Picking	0	0
Purse Snatching	0	0
Shoplifting	0	0
Theft From Building	1	0
Theft from Coin Machine	0	0
Theft from Motor Vehicle	16	0
Theft of Vehicle Parts	5	0
All Other Larceny	4	0
Prostitution Offenses	0	0
Prostitution	0	0
Assisting/Promoting Prostitution	0	0
Sex Offenses, Forcible	1	0
Forcible Rape	0	0
Forcible Sodomy	0	0
Sexual Assault with an Object	0	0
Forcible Fondling	1	0
Sex Offenses, Non Forcible	0	0
Incest	0	0
Statutory Rape	0	0
Group B Offenses		
Bad Checks	0	0
Curfew/Loitering/Vagrancy	0	0
Disorderly Conduct	0	0
Driving Under the Influence	0	0
Drunkenness	0	0
Family Offenses, Nonviolent	0	0
Liquor Law Violations	0	0
Peeping Tom	0	0
Runaway	0	0
Trespass of Real Property	0	0
All Other Offenses	0	0 Delice Departm

Reporting Agencies: Chattanooga Police Department Hamilton County Sheriff's Department Signal Mountain Police Department

## University of Tennessee at Knoxville

Group A Offenses	Total # of	Total #
-	Incidents	Clearances
Arson	0	0
Assault	9	0
Aggravated Assault	3	0
Simple Assault	6	0
Intimidation	0	0
Stalking	0	0
Bribery	0	0
Burglary/Breaking & Entering	14	0
Counterfeiting/Forgery	0	0
Destruction/Damage/Vandalism	23	0
Drug/Narcotic Offenses	0	0
Drug/Narcotic Violation	0	0
Drug Equipment Violation	0	0
Embezzlement	0	0
Extortion/Blackmail	0	0
Fraud Offenses	0	0
False Pretenses/Swindle/Con	0	0
Credit Card/ATM	0	0
Impersonation	0	0
Welfare Fraud	0	0
Wire Fraud	0	0
Gambling Offenses	0	0
Betting/Wagering	0	0
Operation/Promoting/Assisting	0	0
Gambling Equipment Violation	0	0
Sports Tampering	0	0
Homicide Offenses	0	0
Murder/Nonnegligent Manslaughter	0	0
Negligent Manslaughter	0	0
Motor Vehicle Theft	3	0
Pornography/Obscene Material	0	0
Robbery	0	0
Stolen Property Offenses	0	0
Weapons Law Violation	0	0
Kidnapping/Abduction	0	0

Group A Offenses	Total # of	Total #
-	Incidents	Clearances
Larceny/Theft Offenses	43	0
Pocket Picking	0	0
Purse Snatching	0	0
Shoplifting	0	0
Theft From Building	6	0
Theft from Coin Machine	0	0
Theft from Motor Vehicle	14	0
Theft of Vehicle Parts	13	0
All Other Larceny	10	0
Prostitution Offenses	0	0
Prostitution	0	0
Assisting/Promoting Prostitution	0	0
Sex Offenses, Forcible	0	0
Forcible Rape	0	0
Forcible Sodomy	0	0
Sexual Assault with an Object	0	0
Forcible Fondling	0	0
Sex Offenses, Non Forcible	0	0
Incest	0	0
Statutory Rape	0	0
Group B Offenses	1	
Bad Checks	0	0
Curfew/Loitering/Vagrancy	0	0
Disorderly Conduct	0	0
Driving Under the Influence	0	0
Drunkenness	0	0
Family Offenses, Nonviolent	0	0
Liquor Law Violations	0	0
Peeping Tom	0	0
Runaway	0	0
Trespass of Real Property	0	0
All Other Offenses	0	0
	u Know County	-

Reporting Agency: Knox County Sheriff's Department Knoxville Police Department Crimes Against College Students as Reported by Local Agencies

# University of Tennessee at Martin

Group A Offenses	Total # of	Total #
	Incidents	Clearances
Arson	0	0
Assault	0	0
Aggravated Assault	0	0
Simple Assault	0	0
Intimidation	0	0
Stalking	0	0
Bribery	0	0
Burglary/Breaking & Entering	1	1
Counterfeiting/Forgery	0	0
Destruction/Damage/Vandalism	1	1
Drug/Narcotic Offenses	0	0
Drug/Narcotic Violation	0	0
Drug Equipment Violation	0	0
Embezzlement	0	0
Extortion/Blackmail	0	0
Fraud Offenses	0	0
False Pretenses/Swindle/Con	0	0
Credit Card/ATM	0	0
Impersonation	0	0
Welfare Fraud	0	0
Wire Fraud	0	0
Gambling Offenses	0	0
Betting/Wagering	0	0
Operation/Promoting/Assisting	0	0
Gambling Equipment Violation	0	0
Sports Tampering	0	0
Homicide Offenses	0	0
Murder/Nonnegligent Manslaughter	0	0
Negligent Manslaughter	0	0
Motor Vehicle Theft	0	0
Pornography/Obscene Material	0	0
Robbery	0	0
Stolen Property Offenses	0	0
Weapons Law Violation	0	0
Kidnapping/Abduction	0	0

Group A Offenses	Total # of	Total #	
	Incidents	Clearances	
Larceny/Theft Offenses	0	0	
Pocket Picking	0	0	
Purse Snatching	0	0	
Shoplifting	0	0	
Theft From Building	0	0	
Theft from Coin Machine	0	0	
Theft from Motor Vehicle	0	0	
Theft of Vehicle Parts	0	0	
All Other Larceny	0	0	
Prostitution Offenses	0	0	
Prostitution	0	0	
Assisting/Promoting Prostitution	0	0	
Sex Offenses, Forcible	0	0	
Forcible Rape	0	0	
Forcible Sodomy	0	0	
Sexual Assault with an Object	0	0	
Forcible Fondling	0	0	
Sex Offenses, Non Forcible	0	0	
Incest	0	0	
Statutory Rape	0	0	
Group B Offenses			
Bad Checks	0	0	
Curfew/Loitering/Vagrancy	0	0	
Disorderly Conduct	0	0	
Driving Under the Influence	0	0	
Drunkenness	0	0	
Family Offenses, Nonviolent	0	0	
Liquor Law Violations	0	0	
Peeping Tom	0	0	
Runaway	0	0	
Trespass of Real Property	0	0	
All Other Offenses	0	0	

Reporting Agencies: Martin Police Department

Crimes Against College Students as Reported by Local Agencies

# **University of Tennessee at Memphis**

Group A Offenses	Total # of	Total #	
	Incidents	Clearances	
Arson	0	0	
Assault	8	0	
Aggravated Assault	0	0	
Simple Assault	6	0	
Intimidation	2	0	
Stalking	0	0	
Bribery	0	0	
Burglary/Breaking & Entering	14	0	
Counterfeiting/Forgery	0	0	
Destruction/Damage/Vandalism	4	0	
Drug/Narcotic Offenses	0	0	
Drug/Narcotic Violation	0	0	
Drug Equipment Violation	0	0	
Embezzlement	0	0	
Extortion/Blackmail	0	0	
Fraud Offenses	4	0	
False Pretenses/Swindle/Con	0	0	
Credit Card/ATM	0	0	
Impersonation	4	0	
Welfare Fraud	0	0	
Wire Fraud	0	0	
Gambling Offenses	0	0	
Betting/Wagering	0	0	
Operation/Promoting/Assisting	0	0	
Gambling Equipment Violation	0	0	
Sports Tampering	0	0	
Homicide Offenses	0	0	
Murder/Nonnegligent Manslaughter	0	0	
Negligent Manslaughter	0	0	
Motor Vehicle Theft	1	0	
Pornography/Obscene Material	0	0	
Robbery	0	0	
Stolen Property Offenses	0	0	
Weapons Law Violation	0	0	
Kidnapping/Abduction	0	0	

Group A Offenses	Total # of	Total #	
•	Incidents	Clearances	
Larceny/Theft Offenses	32	2	
Pocket Picking	0	0	
Purse Snatching	0	0	
Shoplifting	0	0	
Theft From Building	7	0	
Theft from Coin Machine	0	0	
Theft from Motor Vehicle	17	2	
Theft of Vehicle Parts	4	0	
All Other Larceny	4	0	
Prostitution Offenses	0	0	
Prostitution	0	0	
Assisting/Promoting Prostitution	0	0	
Sex Offenses, Forcible	0	0	
Forcible Rape	0	0	
Forcible Sodomy	0	0	
Sexual Assault with an Object	0	0	
Forcible Fondling	0	0	
Sex Offenses, Non Forcible	0	0	
Incest	0	0	
Statutory Rape	0	0	
Group B Offenses			
Bad Checks	0	0	
Curfew/Loitering/Vagrancy	0	0	
Disorderly Conduct	0	0	
Driving Under the Influence	0	0	
Drunkenness	0	0	
Family Offenses, Nonviolent	0	0	
Liquor Law Violations	0	0	
Peeping Tom	0	0	
Runaway	0	0	
Trespass of Real Property	0	0	
All Other Offenses	0	0	

Reporting Agencies: Memphis Police Department Shelby County Sheriff's Department

# Vanderbilt University

Group A Offenses	Total # of	Total #	
	Incidents	Clearances	
Arson	0	0	
Assault	15	9	
Aggravated Assault	2	0	
Simple Assault	8	5	
Intimidation	4	3	
Stalking	1	1	
Bribery	0	0	
Burglary/Breaking & Entering	25	1	
Counterfeiting/Forgery	0	0	
Destruction/Damage/Vandalism	14	1	
Drug/Narcotic Offenses	0	0	
Drug/Narcotic Violation	0	0	
Drug Equipment Violation	0	0	
Embezzlement	0	0	
Extortion/Blackmail	0	0	
Fraud Offenses	3	0	
False Pretenses/Swindle/Con	1	0	
Credit Card/ATM	0	0	
Impersonation	2	0	
Welfare Fraud	0	0	
Wire Fraud	0	0	
Gambling Offenses	0	0	
Betting/Wagering	0	0	
Operation/Promoting/Assisting	0	0	
Gambling Equipment Violation	0	0	
Sports Tampering	0	0	
Homicide Offenses	0	0	
Murder/Nonnegligent Manslaughter	0	0	
Negligent Manslaughter	0	0	
Motor Vehicle Theft	7	0	
Pornography/Obscene Material	0	0	
Robbery	3	1	
Stolen Property Offenses	0	0	
Weapons Law Violation	0	0	
Kidnapping/Abduction	1	0	

Group A Offenses	Total # of	Total #
	Incidents	Clearances
Larceny/Theft Offenses	54	0
Pocket Picking	0	0
Purse Snatching	0	0
Shoplifting	0	0
Theft From Building	8	0
Theft from Coin Machine	0	0
Theft from Motor Vehicle	23	0
Theft of Vehicle Parts	16	0
All Other Larceny	7	0
Prostitution Offenses	0	0
Prostitution	0	0
Assisting/Promoting Prostitution	0	0
Sex Offenses, Forcible	3	1
Forcible Rape	3	1
Forcible Sodomy	0	0
Sexual Assault with an Object	0	0
Forcible Fondling	0	0
Sex Offenses, Non Forcible	0	0
Incest	0	0
Statutory Rape	0	0
Group B Offenses		
Bad Checks	0	0
Curfew/Loitering/Vagrancy	0	0
Disorderly Conduct	0	0
Driving Under the Influence	0	0
Drunkenness	0	0
Family Offenses, Nonviolent	0	0
Liquor Law Violations	0	0
Peeping Tom	0	0
Runaway	0	0
Trespass of Real Property	0	0
All Other Offenses	0	0

Reporting Agency: Metro Parks Ranger Office Nashville Metro Police Department Crimes Against College Students as Reported by Local Agencies

# Volunteer State Community College

Group A Offenses	Total # of	Total #	
	Incidents	Clearances	
Arson	0	0	
Assault	1	1	
Aggravated Assault	0	0	
Simple Assault	1	1	
Intimidation	0	0	
Stalking	0	0	
Bribery	0	0	
Burglary/Breaking & Entering	0	0	
Counterfeiting/Forgery	0	0	
Destruction/Damage/Vandalism	0	0	
Drug/Narcotic Offenses	0	0	
Drug/Narcotic Violation	0	0	
Drug Equipment Violation	0	0	
Embezzlement	0	0	
Extortion/Blackmail	0	0	
Fraud Offenses	0	0	
False Pretenses/Swindle/Con	0	0	
Credit Card/ATM	0	0	
Impersonation	0	0	
Welfare Fraud	0	0	
Wire Fraud	0	0	
Gambling Offenses	0	0	
Betting/Wagering	0	0	
Operation/Promoting/Assisting	0	0	
Gambling Equipment Violation	0	0	
Sports Tampering	0	0	
Homicide Offenses	0	0	
Murder/Nonnegligent Manslaughter	0	0	
Negligent Manslaughter	0	0	
Motor Vehicle Theft	0	0	
Pornography/Obscene Material	0	0	
Robbery	0	0	
Stolen Property Offenses	0	0	
Weapons Law Violation	0	0	
Kidnapping/Abduction	0	0	

Group A Offenses	Total # of	Total #	
-	Incidents	Clearances	
Larceny/Theft Offenses	0	0	
Pocket Picking	0	0	
Purse Snatching	0	0	
Shoplifting	0	0	
Theft From Building	0	0	
Theft from Coin Machine	0	0	
Theft from Motor Vehicle	0	0	
Theft of Vehicle Parts	0	0	
All Other Larceny	0	0	
Prostitution Offenses	0	0	
Prostitution	0	0	
Assisting/Promoting Prostitution	0	0	
Sex Offenses, Forcible	0	0	
Forcible Rape	0	0	
Forcible Sodomy	0	0	
Sexual Assault with an Object	0	0	
Forcible Fondling	0	0	
Sex Offenses, Non Forcible	0	0	
Incest	0	0	
Statutory Rape	0	0	
	1		
Group B Offenses			
Bad Checks	0	0	
Curfew/Loitering/Vagrancy	0	0	
Disorderly Conduct	0	0	
Driving Under the Influence	0	0	
Drunkenness	0	0	
Family Offenses, Nonviolent	0	0	
Liquor Law Violations	0	0	
Peeping Tom	0	0	
Runaway	0	0	
Trespass of Real Property	0	0	
All Other Offenses	0	0	

Reporting Agencies: Gallatin Police Department

Crimes Against College Students as Reported by Local Agencies

# Walters State Community College

Group A Offenses	Total # of	Total #
	Incidents	Clearances
Arson	0	0
Assault	2	1
Aggravated Assault	0	0
Simple Assault	0	0
Intimidation	2	1
Stalking	0	0
Bribery	0	0
Burglary/Breaking & Entering	0	0
Counterfeiting/Forgery	0	0
Destruction/Damage/Vandalism	1	1
Drug/Narcotic Offenses	0	0
Drug/Narcotic Violation	0	0
Drug Equipment Violation	0	0
Embezzlement	0	0
Extortion/Blackmail	0	0
Fraud Offenses	0	0
False Pretenses/Swindle/Con	0	0
Credit Card/ATM	0	0
Impersonation	0	0
Welfare Fraud	0	0
Wire Fraud	0	0
Gambling Offenses	0	0
Betting/Wagering	0	0
Operation/Promoting/Assisting	0	0
Gambling Equipment Violation	0	0
Sports Tampering	0	0
Homicide Offenses	0	0
Murder/Nonnegligent Manslaughter	0	0
Negligent Manslaughter	0	0
Motor Vehicle Theft	0	0
Pornography/Obscene Material	0	0
Robbery	0	0
Stolen Property Offenses	0	0
Weapons Law Violation	0	0
Kidnapping/Abduction	0	0

Group A Offenses	Total # of	Total #	
-	Incidents	Clearances	
Larceny/Theft Offenses	3	1	
Pocket Picking	0	0	
Purse Snatching	0	0	
Shoplifting	0	0	
Theft From Building	1	0	
Theft from Coin Machine	0	0	
Theft from Motor Vehicle	1	0	
Theft of Vehicle Parts	1	1	
All Other Larceny	0	0	
Prostitution Offenses	0	0	
Prostitution	0	0	
Assisting/Promoting Prostitution	0	0	
Sex Offenses, Forcible	0	0	
Forcible Rape	0	0	
Forcible Sodomy	0	0	
Sexual Assault with an Object	0	0	
Forcible Fondling	0	0	
Sex Offenses, Non Forcible	0	0	
Incest	0	0	
Statutory Rape	0	0	
	1		
Group B Offenses			
Bad Checks	0	0	
Curfew/Loitering/Vagrancy	0	0	
Disorderly Conduct	0	0	
Driving Under the Influence	0	0	
Drunkenness	0	0	
Family Offenses, Nonviolent	0	0	
Liquor Law Violations	0	0	
Peeping Tom	0	0	
Runaway	0	0	
Trespass of Real Property	0	0	
All Other Offenses	0	0	

Reporting Agencies: Hamblen County Sheriffs Department



#### **Independent Reporting College Summaries**

During the 2006 General Assembly session, changes were made to T.C.A.§ 49-7-2202 and 47-7-2203. The change in the law requires that any college/institution that must submit criminal statistics to the Secretary of the U.S. Department of Education under 20 U.S.C.A. 1070, *et. seq.*, will be required to submit to the Tennessee Incident Based Reporting System. The colleges/institutions listed hereafter fall under the Higher Education Commission category of Authorized Postsecondary Institutions that are required to report to the U.S Department of Education.

All colleges that are required to report to the Tennessee Incident Based Reporting System under T.C.A.§ 49-7-2202 and 47-7-2203 have complied with the law by submitting criminal statistics published in the "Crime On Campus 2007" publication.

Offense	Year	On Campus Property	*Residential Facilities	Non Campus Property	Public Property	Option al Total
Murder / Non- Negligent Manslaughter	2007	-	-	-	-	-
Negligent Manslaughter	2007	-	-	-	-	-
Sex Offenses, Forcible	2007	-	-	-	-	-
Sex Offenses, Non-Forcible	2007	-	-	-	-	-
Robbery	2007	-	-	-	-	-
Aggravated Assault	<u>eo</u>	e Fa	iled '	To Re	eport	
Burglary	2007		• .	C		-
Motor Vebicle Theft		Sta	tistic	s Ior 2	2007	-
Arson	2007	-	-	-	-	-
Liquor Law Arrests	2007	-	-	-	-	-
Liquor Law Violations Referred For Disciplinary Action	2007	-	-	-	-	-
Drug Law Arrests	2007	-	-	-	-	-
Drug Law Violations Referred For Disciplinary Action	2007	-	-	-	-	-
Illegal Weapons Possession Arrests	2007	-	-	-	-	-
Illegal Weapons Possession Violations Referred For Disciplinary Action	2007	-	-	-	-	-
* Crime In The Re	esidentia	al Facilities (	Column Are Inc	luded In The On	-Campus Cate	egory.

All Saints Bible College - Memphis - 2007



UnteriseTealCampus PropertyFacilitiesPropertyMurder / Non- Negligent Manslaughter2007000Negligent Manslaughter2007000Sex Offenses, Forcible2007000Sex Offenses, Non-Forcible2007000Robbery2007110Aggravated Assault2007000Burglary2007000Motor Vehicle Theft2007000Liquor Law Violations Referred For Disciplinary Action2007000Drug Law Arrests20070000Uilegal Weapons Possession Violations Referred For Disciplinary Action2007000Drug Law Violations Referred For Disciplinary Action2007000Drug Law Violations Referred For Disciplinary Action2007000Illegal Weapons Possession Violations Referred For Disciplinary Action2007000Illegal Weapons Possession Violations Referred For Disciplinary Action2007000	- 2007					
Negligent Manslaughter2007000Negligent Manslaughter2007000Sex Offenses, Forcible2007000Sex Offenses, Non-Forcible2007000Robbery2007110Aggravated Assault2007000Burglary2007000Motor Vehicle Theft2007000Motor Vehicle Theft2007000Liquor Law Violations Referred For Disciplinary Action2007000Drug Law Violations Referred For Possession Violations Referred For Possession Possession Possession Possession Possession Posse	Campus operty		Public Property	Optional Total		
Manslaughter2007000Sex Offenses, Forcible2007000Sex Offenses, Non-Forcible2007000Robbery2007110Aggravated Assault2007000Burglary2007000Motor Vehicle Theft2007000Marson2007000Liquor Law Violations Referred For Disciplinary Action200700Drug Law Arrests2007000Drug Law Violations 	0		0	0		
Forcible2007000Sex Offenses, Non-Forcible2007000Robbery2007110Aggravated Assault2007000Burglary2007000Motor Vehicle Theft2007000Motor Vehicle Theft2007000Liquor Law Violations Referred For Disciplinary Action2007000Drug Law Violations Referred For Disciplinary Action2007000Illegal Weapons Possession Violations Referred For Disciplinary Action2007000Illegal Weapons Possession Violations Referred For Disciplinary Action2007000Illegal Weapons Referred For Disciplinary Action20070000Illegal Weapons Referred For Disciplinary Action20070000	0		0	0		
Non-Forcible20070000Robbery2007110Aggravated Assault2007000Burglary2007000Motor Vehicle Theft2007000Motor Vehicle Theft2007000Arson2007000Liquor Law Violations Referred For Disciplinary Action2007000Drug Law Violations Referred For Disciplinary Action2007000Drug Law Violations Referred For Disciplinary Action2007000Drug Law Violations Referred For Disciplinary Action2007000Drug Law Violations Referred For Possession Violations Referred For Possession 2007000Illegal Weapons Possession Violations Referred For Possession Violations Referred For Possession200700Illegal Weapons Referred For Possession Violations Referred For Possession2007000	0		0	0		
Aggravated Assault2007000Burglary2007000Motor Vehicle Theft2007000Motor Vehicle Theft2007000Arson2007000Liquor Law Arrests2007000Liquor Law Violations Referred For Disciplinary Action2007000Drug Law Arrests20070000Drug Law Violations Referred For Disciplinary Action2007000Drug Law Violations Referred For Disciplinary Action2007000Drug Law Violations Referred For Disciplinary Action2007000Drug Law Violations Referred For Disciplinary Action2007000Drug Law Violations Referred For Disciplinary Action2007000Drug Law Violations Referred For Disciplinary Action2007000	0		0	0		
Assault2007000Burglary2007000Motor Vehicle Theft2007000Arson2007000Liquor Law Arrests2007000Liquor Law Violations Referred For Disciplinary Action2007000Drug Law Violations Referred For Disciplinary Action2007000Drug Law Violations Referred For Disciplinary Action2007000Drug Law Violations Referred For Disciplinary Action2007000Drug Law Violations Referred For Disciplinary Action2007000Drug Law Violations Possession Violations Referred For Disciplinary Action2007000Illegal Weapons Possession Violations Referred For Disciplinary Acrests2007000	0		0	0		
Motor Vehicle Theft2007000Arson2007000Liquor Law Arrests2007000Liquor Law Violations Referred For Disciplinary Action2007000Drug Law Violations Referred For Disciplinary Action2007000Drug Law Violations Referred For Disciplinary Action2007000Drug Law Violations Referred For Disciplinary Action2007000Drug Law Violations Referred For Disciplinary Action2007000Disciplinary Action20070000Illegal Weapons Possession Violations Referred For Disciplinary Action2007000Illegal Weapons Referred For Possession Violations Referred For Possession<	0		0	0		
Theft2007000Arson2007000Liquor Law Arrests2007000Liquor Law Violations Referred For Disciplinary Action2007000Drug Law Violations Referred For Disciplinary Action2007000Drug Law Violations Referred For Disciplinary Action2007000Drug Law Violations Referred For Disciplinary Action2007000Illegal Weapons Possession Violations Referred For Disciplinary Action2007000Illegal Weapons Possession Violations Referred For Disciplinary Action2007000Illegal Weapons Possession Violations Referred For Disciplinary Action2007000	0		0	0		
Liquor Law Arrests2007000Liquor Law Violations Referred For Disciplinary Action2007000Drug Law Arrests20070000Drug Law Violations Referred For Disciplinary Action2007000Drug Law Violations Referred For Disciplinary Action2007000Drug Law Violations Referred For Disciplinary Action2007000Illegal Weapons Possession Violations Referred For 20072007000Illegal Weapons Possession Violations Referred For 20072007000	0	)	0	0		
Arrests20070000Liquor Law Violations Referred For Disciplinary Action2007000Drug Law Arrests20070000Drug Law Violations Referred For Disciplinary Action2007000Drug Law Violations Referred For Disciplinary Action2007000Drug Law Violations Referred For Disciplinary Action2007000Illegal Weapons Possession Violations Referred For 20072007000Illegal Weapons Referred For Violations Referred For Nolations2007000	0		0	0		
Violations Referred For Disciplinary Action2007000Drug Law Arrests20070000Drug Law Violations Referred For Disciplinary Action2007000Illegal Weapons Possession Violations Referred For 20072007000Illegal Weapons Possession Violations Possession Violations Possession2007000Illegal Weapons Possession Violations Referred For Disciplinary Action2007000Illegal Weapons Possession Violations Referred For Disciplinary Action2007000	0	)	0	0		
Drug Law Violations Referred For Disciplinary Action2007000Illegal Weapons Possession Violations Referred For2007000Illegal Weapons Possession Violations Referred For2007000Illegal Weapons Possession Violations Referred For2007000	0	,	0	0		
Violations Referred For Disciplinary Action2007000Disciplinary Action2007000Illegal Weapons Possession Arrests2007000Illegal Weapons Possession Violations Referred For2007000	0	)	0	0		
Possession Arrests2007000Illegal Weapons Possession Violations Referred For2007000	0		0	0		
PossessionViolations2007Referred For	0		0	0		
Disciplinary Action			0	0		
* Crime In The Residential Facilities Column Are Included In The On-Campus Category.						

## American Baptist College - 2007



OffenseYearOn Campus PropertyResidential PropertyNon Campus PropertyPublic PropertyOptional TotalMurder / Non- Negligent Manslaughter2007000000Negligent Manslaughter20070000000Sex Offenses, Forcible200700000000Sex Offenses, Forcible2007000000000Sex Offenses, Forcible2007000 </th <th>Chuttur</th> <th>10050 C</th> <th>U</th> <th>uicai, Dentai</th> <th></th> <th></th> <th colspan="11">Chattanooga College Medical, Dental &amp; Technical Careers - 2007</th>	Chuttur	10050 C	U	uicai, Dentai			Chattanooga College Medical, Dental & Technical Careers - 2007										
Negligent Manslaughter200700000Negligent Manslaughter2007000000Sex Offenses, Forcible2007000000Sex Offenses, Forcible2007000000Sex Offenses, Forcible2007000000Sex Offenses, Forcible2007000000Robbery2007000000Aggravated Assault2007000000Burglary20070000000Metrigery20070000000Metrigery20070000000Liquor Law Violations Referred For Action2007000000Drug Law Violations Referred For Disciplinary Action20070000000Illegal Weapons Posession Violations Referred For Disciplinary Action200700000000Illegal Weapons Posession Violations Referred For Disciplinary Action200700000000Illegal Weapons Posession Violations Referred For Disciplinary Ac	Offense	Year	Campus														
Manslaughter       2007       0       0       0       0       0       0       0       0         Sex Offenses, Porcible       2007       0       0       0       0       0       0       0         Sex Offenses, Non-Forcible       2007       0       0       0       0       0       0       0         Robbery       2007       0       0       0       0       0       0       0         Aggravated Assaut       2007       0       0       0       0       0       0       0         Burglary       2007       0       0       0       0       0       0       0       0         Motor Vehicle Theft       2007       0       0       0       0       0       0       0       0         Liquor Law Arrests       2007       0       0       0       0       0       0       0       0         Liquor Law Violations Referred For Disciplinary Action       2007       0       0       0       0       0       0         Motiolations Referred For Disciplinary Action	Negligent	2007	0	0	0	0	0										
Forcible       2007       0       0       0       0       0       0       0         Sex Offenses, Non-Forcible       2007       0       0       0       0       0       0       0         Robbery       2007       0       0       0       0       0       0       0         Aggravated Assault       2007       0       0       0       0       0       0       0         Burglary       2007       0       0       0       0       0       0       0         Burglary       2007       0       0       0       0       0       0       0         Motor Vehicle Theft       2007       0       0       0       0       0       0       0         Arson       2007       0       0       0       0       0       0       0         Liquor Law Violations Referred For Disciplinary Action       2007       0       0       0       0       0       0         Drug Law Arrests       2007       0       0       0       0       0       0	Negligent Manslaughter	2007	0	0	0	0	0										
Non-Forcible       2007       0		2007	0	0	0	0	0										
Aggravated Assault       2007       0		2007	0	0	0	0	0										
Assault2007000000Burglary2007000000Motor Vehicle Theft2007000000Arson2007000000Liquor Law Arrests2007000000Liquor Law Violations Referred For Disciplinary Action200700000Drug Law Violations Referred For Disciplinary Action2007000000Disciplinary Action20070000000Disciplinary Action2007000000Disciplinary Action2007000000Disciplinary Action2007000000Disciplinary Possession Violations Referred For Disciplinary Action200700000Uolations Referred For Disciplinary Action2007000000Disciplinary Possession Violations Referred For Disciplinary Action2007000000Disciplinary Possession Violations Referred For Disciplinary Action20070000000Disciplinary Disciplinary Action2007 </th <td>Robbery</td> <td>2007</td> <td>0</td> <td>0</td> <td>0</td> <td>0</td> <td>0</td>	Robbery	2007	0	0	0	0	0										
Motor Vehicle Theft200700000Arson200700000Liquor Law Arrests200700000Liquor Law Violations Referred For Disciplinary Action200700000Drug Law Violations Referred For Disciplinary Action2007000000Drug Law Violations Referred For Disciplinary Action2007000000Drug Law Violations Referred For Disciplinary Action2007000000Drug Law Violations Referred For Disciplinary Action2007000000Drug Law Violations Referred For Disciplinary Action2007000000Disciplinary Action20070000000Disciplinary Violations Referred For Disciplinary Action200700000		2007	0	0	0	0	0										
Theft2007000000Arson2007000000Liquor Law Arrests2007000000Liquor Law Violations Referred For Disciplinary Action2007000000Drug Law Violations Referred For Disciplinary Action2007000000Drug Law Violations Referred For Disciplinary Action2007000000Drug Law Violations Referred For Disciplinary Action2007000000Drug Law Violations Referred For Disciplinary Action2007000000Disciplinary Possession Violations Referred For Disciplinary Action2007000000Illegal Weapons Possession Violations Referred For Disciplinary Action2007000000	Burglary	2007	0	0	0	0	0										
Liquor Law Arrests200700000Liquor Law Violations Referred For Disciplinary Action200700000Drug Law Arrests20070000000Drug Law Violations Referred For Disciplinary Action2007000000Drug Law Violations Referred For Disciplinary Action2007000000Drug Law Violations Referred For Disciplinary Action2007000000Illegal Weapons Possession Violations Referred For Disciplinary Action2007000000Illegal Weapons Referred For Disciplinary Action2007000000		2007	0	0	0	0	0										
Árrests20070000000Liquor Law Violations Referred For Disciplinary Action2007000000Drug Law Violations Referred For Disciplinary Action20070000000Drug Law Violations Referred For Disciplinary Action20070000000Drug Law Violations Referred For Disciplinary Action20070000000Illegal Weapons Possession Violations Referred For Disciplinary Action20070000000Illegal Weapons Referred For Disciplinary Action20070000000	Arson	2007	0	0	0	0	0										
Violations Referred For Disciplinary Action2007000000Drug Law Arrests20070000000Drug Law Violations Referred For Disciplinary Action2007000000Illegal Weapons Possession Violations Referred For Disciplinary Action2007000000Illegal Weapons Possession Violations Referred For Disciplinary Action2007000000		2007	0	0	0	0	0										
Drug Law Violations Referred For Disciplinary Action2007000000Illegal Weapons Possession Arrests20070000000Illegal Weapons Possession Violations Referred For Disciplinary Action2007000000Illegal Weapons Possession Violations Referred For Disciplinary Action2007000000	Violations Referred For Disciplinary	2007	0	0	0	0	0										
Violations Referred For Disciplinary Action200700000Illegal Weapons Possession Arrests2007000000Illegal Weapons Possession 	Drug Law Arrests	2007	0	0	0	0	0										
Possession Arrests200700000Illegal Weapons Possession Violations Referred For Disciplinary Action200700000	Violations Referred For Disciplinary	2007	0	0	0	0	0										
Possession Violations Referred For Disciplinary Action200700000	Possession	2007	0	0	0	0	0										
* Crime In The Residential Facilities Column Are Included In The On-Campus Category.	Possession Violations Referred For Disciplinary Action																
	* Crime In The	Residen	tial Facilities	s Column Are I	ncluded In The C	On-Campus C	ategory.										

## Chattanooga College Medical, Dental & Technical Careers - 2007



# Concorde College - Memphis - 2007

	-	oncorac	<u>eenege</u>	empilis - 200	-	1
Offense	Year	On Campus Property	*Residential Facilities	Non Campus Property	Public Property	Optional Total
Murder / Non- Negligent Manslaughter	2007	0	0	0	0	0
Negligent Manslaughter	2007	0	0	0	0	0
Sex Offenses, Forcible	2007	0	0	0	0	0
Sex Offenses, Non-Forcible	2007	0	0	0	0	0
Robbery	2007	0	0	0	0	0
Aggravated Assault	2007	0	0	0	0	0
Burglary	2007	0	0	0	0	0
Motor Vehicle Theft	2007	0	0	0	0	0
Arson	2007	0	0	0	0	0
Liquor Law Arrests	2007	0	0	0	0	0
Liquor Law Violations Referred For Disciplinary Action	2007	0	0	0	0	0
Drug Law Arrests	2007	0	0	0	0	0
Drug Law Violations Referred For Disciplinary Action	2007	0	0	0	0	0
Illegal Weapons Possession Arrests	2007	0	0	0	0	0
Illegal Weapons Possession Violations Referred For Disciplinary Action	2007	0	0	0	0	0
* Crime In The	Residen	tial Facilitie	s Column Ar <mark>e I</mark>	ncluded In The C	On-Campus C	ategory.

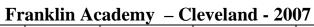


Fountainneau Conege of Technology - Knoxvine - 2007										
Offense	Year	On Campus Property	*Residential Facilities	Non Campus Property	Public Property	Optional Total				
Murder / Non- Negligent Manslaughter	2007	0	0	0	0	0				
Negligent Manslaughter	2007	0	0	0	0	0				
Sex Offenses, Forcible	2007	0	0	0	0	0				
Sex Offenses, Non-Forcible	2007	0	0	0	0	0				
Robbery	2007	0	0	0	0	0				
Aggravated Assault	2007	0	0	0	0	0				
Burglary	2007	0	0	0	0	0				
Motor Vehicle Theft	2007	0	0	0	0	0				
Arson	2007	0	0	0	0	0				
Liquor Law Arrests	2007	0	0	0	0	0				
Liquor Law Violations Referred For Disciplinary Action	2007	0	0	0	0	0				
Drug Law Arrests	2007	0	0	0	0	0				
Drug Law Violations Referred For Disciplinary Action	2007	0	0	0	0	0				
Illegal Weapons Possession Arrests	2007	0	0	0	0	0				
Illegal Weapons Possession Violations Referred For Disciplinary Action	2007	0	0	0	0	0				
* Crime In The	Residen	tial Facilitie	s Column Ar <mark>e I</mark>	ncluded In The C	On-Campus C	ategory.				
			MITTAL							

## Fountainhead College of Technology - Knoxville - 2007



Frankin Academy – Cieveland - 2007										
Offense	Year	On Campus Property	*Residential Facilities	Non Campus Property	Public Property	Optional Total				
Murder / Non- Negligent Manslaughter	2007	0	0	0	0	0				
Negligent Manslaughter	2007	0	0	0	0	0				
Sex Offenses, Forcible	2007	0	0	0	0	0				
Sex Offenses, Non-Forcible	2007	0	0	0	0	0				
Robbery	2007	0	0	0	0	0				
Aggravated Assault	2007	0	0	0	0	0				
Burglary	2007	0	0	0	0	0				
Motor Vehicle Theft	2007	0	0	0	0	0				
Arson	2007	0	0	0	0	0				
Liquor Law Arrests	2007	0	0	0	0	0				
Liquor Law Violations Referred For Disciplinary Action	2007	0	0	0	0	0				
Drug Law Arrests	2007	0	0	0	0	0				
Drug Law Violations Referred For Disciplinary Action	2007	0	0	0	0	0				
Illegal Weapons Possession Arrests	2007	0	0	0	0	0				
Illegal Weapons Possession Violations Referred For Disciplinary Action	2007	0	0	0	0	0				
* Crime In The	Residen	tial Facilitie	s Column Are I	ncluded In The C	On-Campus C	ategory.				
			MITTAL							





111 Technical Institute - Knoxvine - 2007									
Offense	Year	On Campus Property	*Residential Facilities	Non Campus Property	Public Property	Optional Total			
Murder / Non- Negligent Manslaughter	2007	0	0	0	0	0			
Negligent Manslaughter	2007	0	0	0	0	0			
Sex Offenses, Forcible	2007	0	0	0	0	0			
Sex Offenses, Non-Forcible	2007	0	0	0	0	0			
Robbery	2007	0	0	0	0	0			
Aggravated Assault	2007	0	0	0	0	0			
Burglary	2007	3	0	0	0	3			
Motor Vehicle Theft	2007	0	0	0	0	0			
Arson	2007	0	0	0	0	0			
Liquor Law Arrests	2007	0	0	0	0	0			
Liquor Law Violations Referred For Disciplinary Action	2007	0	0	0	0	0			
Drug Law Arrests	2007	0	0	0	0	0			
Drug Law Violations Referred For Disciplinary Action	2007	0	0	0	0	0			
Illegal Weapons Possession Arrests	2007	0	0	0	0	0			
Illegal Weapons Possession Violations Referred For Disciplinary Action	2007	0	0	0	0	0			
* Crime In The	Residen	tial Facilitie	s Column Are I	ncluded In The C	Dn-Campus C	ategory.			
			MITTAL						

ITT Technical Institute - Knoxville - 2007



111 Technical Institute - Nashvine - 2007									
Offense	Year	On Campus Property	*Residential Facilities	Non Campus Property	Public Property	Optional Total			
Murder / Non- Negligent Manslaughter	2007	0	0	0	0	0			
Negligent Manslaughter	2007	0	0	0	0	0			
Sex Offenses, Forcible	2007	0	0	0	0	0			
Sex Offenses, Non-Forcible	2007	0	0	0	0	0			
Robbery	2007	0	0	0	0	0			
Aggravated Assault	2007	0	0	0	0	0			
Burglary	2007	0	0	0	0	0			
Motor Vehicle Theft	2007	0	0	0	0	0			
Arson	2007	0	0	0	0	0			
Liquor Law Arrests	2007	0	0	0	0	0			
Liquor Law Violations Referred For Disciplinary Action	2007	0	0	0	0	0			
Drug Law Arrests	2007	0	0	0	0	0			
Drug Law Violations Referred For Disciplinary Action	2007	0	0	0	0	0			
Illegal Weapons Possession Arrests	2007	0	0	0	0	0			
Illegal Weapons Possession Violations Referred For Disciplinary Action	2007	0	0	0	0	0			
* Crime In The	Residen	tial Facilitie	s Column Ar <mark>e I</mark>	ncluded In The C	On-Campus C	ategory.			
			MITTAL						

ITT Technical Institute - Nashville - 2007



Offense Murder / Non Negligent ManslaughterYearOn Campus PropertyNon Campus PropertyPublic PropertyOptional TotalMurder / Non Negligent Manslaughter2007000000Negligent Manslaughter20070000000Sex Offenses, Forcible200700000000Sex Offenses, Forcible2007000000000Sex Offenses, Forcible2007000 <td< th=""><th></th><th>p</th><th></th><th></th><th>i y – wiempin</th><th>5 -001</th><th></th></td<>		p			i y – wiempin	5 -001	
Negligent Manslaughter200700000Negligent Manslaughter2007000000Sex Offenses, Forcible2007000000Sex Offenses, Forcible2007000000Sex Offenses, Non-Forcible2007000000Robbery20070000000Robbery20070000000Aggravated Assaut2007000000Burglary20070000002Motor Vehicle Theft20070000000Liquor Law Violations Referred For Disciplinary Action2007000000Drug Law Violations Referred For Disciplinary Action2007000000Illegal Weapons Possession Violations Referred For Disciplinary Action2007000000Illegal Weapons Referred For Disciplinary Action2007000000Illegal Weapons Referred For Disciplinary Action2007000000Illegal Weapons Referred For Disciplinary Action20070 <th>Offense</th> <th>Year</th> <th>Campus</th> <th></th> <th></th> <th></th> <th></th>	Offense	Year	Campus				
Manslaughter2007000000Sex Offenses, Porcible2007000000Sex Offenses, Non-Forcible2007000000Robbery20070000000Robbery20070000000Aggravated Assault2007000000Burglary2007220002Motor Vehicle Theft2007000000Arson20070000000Liquor Law Arrests2007000000Drug Law Violations Referred For Disciplinary Action2007000000Illegal Weapons Possession Violations Referred For Disciplinary Action2007000000Illegal Weapons Possession Possession Niciplinary Action20070000000Illegal Weapons Possession Niciplinary Action2007000000Illegal Weapons Possession Niciplinary Action2007000000Illegal Weapons Possession20070000000<	Negligent	2007	0	0	0	0	0
Forcible       2007       0       0       0       0       0       0       0         Sex Offenses, Non-Forcible       2007       0       0       0       0       0       0       0         Robbery       2007       0       0       0       0       0       0       0         Aggravated Assault       2007       0       0       0       0       0       0       0         Burglary       2007       2       2       0       0       2         Motor Vehicle Theft       2007       0       0       0       0       0       0       2         Motor Vehicle Theft       2007       0       0       0       0       0       0       0       0       0       0       0         Arson       2007       0       <		2007	0	0	0	0	0
Non-Forcible       2007       0       0       0       0       0       0       0         Robbery       2007       0       0       0       0       0       0       0         Aggravated Assault       2007       2       2       0       0       2         Burglary       2007       2       2       0       0       2         Motor Vehicle Theft       2007       0       0       0       0       0       2         Arson       2007       0       0       0       0       0       0       0         Liquor Law Arrests       2007       0       0       0       0       0       0       0       0         Disciplinary Action       2007       0		2007	0	0	0	0	0
Aggravated Assault       2007       0		2007	0	0	0	0	0
Assault20070000000Burglary200722002Motor Vehicle Theft2007000000Arson2007000000Liquor Law Arrests2007000000Liquor Law Violations Referred For Disciplinary Action200700000Drug Law Violations Referred For Disciplinary Action2007000000Drug Law Violations Referred For Disciplinary Action2007000000Drug Law Violations Referred For Disciplinary Action2007000000Disciplinary Action20070000000Disciplinary Action2007000000Disciplinary Action2007000000Illegal Weapons Referred For Disciplinary Action2007000000Illegal Weapons Referred For Disciplinary Action2007000000	Robbery	2007	0	0	0	0	0
Motor Vehicle Theft200700000Arson200700000Liquor Law Arrests200700000Liquor Law Violations Referred For Disciplinary Action200700000Drug Law Violations Referred For Discession Possession Violations Referred For Disciplinary Action200700000Drug Law Violations Referred For Disciplinary Action2007000000Drug Law Violations Referred For Disciplinary Action2007000000Drug Law Violations Referred For Disciplinary Action2007000000Drug Law Violations Referred For Disciplinary Action2007000000Disciplinary Action20070000000		2007	0	0	0	0	0
Theft2007000000Arson2007000000Liquor Law Arrests2007000000Liquor Law Violations Referred For Disciplinary Action2007000000Drug Law Violations Referred For Disciplinary Action2007000000Drug Law Violations Referred For Disciplinary Action2007000000Drug Law Violations Referred For Disciplinary Action2007000000Bellegal Weapons Possession Violations Referred For Disciplinary Action2007000000Illegal Weapons Possession Violations Referred For Disciplinary Action2007000000	Burglary	2007	2	2	0	0	2
Liquor Law Arrests200700000Liquor Law Violations Referred For Disciplinary Action200700000Drug Law Violations Referred For Disciplinary Action2007000000Drug Law Violations Referred For Disciplinary Action2007000000Drug Law Violations Referred For Disciplinary Action2007000000Drug Law Violations Referred For Disciplinary Action2007000000Drug Law Violations Referred For Disciplinary Action2007000000Drug Law Violations Referred For Disciplinary Action2007000000Drug Law Violations Referred For Disciplinary Action2007000000		2007	0	0	0	0	0
Arrests20070000000Liquor Law Violations Referred For Disciplinary Action2007000000Drug Law Violations Referred For Disciplinary Action20070000000Drug Law Violations Referred For Disciplinary Action20070000000Drug Law Violations Referred For Disciplinary Action20070000000Illegal Weapons Possession Violations Referred For Disciplinary Action20070000000Illegal Weapons Possession Violations Referred For Disciplinary Action20070000000	Arson	2007	0	0	0	0	0
Violations Referred For Disciplinary Action2007000000Drug Law Arrests20070000000Drug Law Violations Referred For Disciplinary Action2007000000Illegal Weapons Possession Violations Referred For Disciplinary Action2007000000Illegal Weapons Possession Violations Referred For Disciplinary Action2007000000		2007	0	0	0	0	0
Drug Law Violations Referred For Disciplinary Action2007000000Illegal Weapons Possession Arrests20070000000Illegal Weapons Possession Violations Referred For Disciplinary Action2007000000Illegal Weapons Possession Violations Referred For Disciplinary Action2007000000	Violations Referred For Disciplinary	2007	0	0	0	0	0
Violations Referred For Disciplinary Action2007000000Illegal Weapons Possession Arrests20070000000Illegal Weapons Possession 	Drug Law Arrests	2007	0	0	0	0	0
Possession Arrests200700000Illegal Weapons Possession Violations Referred For Disciplinary Action2007000000	Violations Referred For Disciplinary	2007	0	0	0	0	0
Possession Violations Referred For Disciplinary Action200700000	Possession	2007	0	0	0	0	0
* Crime In The Residential Facilities Column Are Included In The On-Campus Category.	Possession Violations Referred For Disciplinary Action						
	* Crime In The	Residen	tial Facilitie	s Column Are I	ncluded In The C	On-Campus C	ategory.





Offense	Year	On Campus Property	*Residential Facilities	Non Campus Property	Public Property	Optional Total
Murder / Non- Negligent Manslaughter	2007	0	0	0	0	0
Negligent Manslaughter	2007	0	0	0	0	0
Sex Offenses, Forcible	2007	0	0	0	0	0
Sex Offenses, Non-Forcible	2007	0	0	0	0	0
Robbery	2007	0	0	0	0	0
Aggravated Assault	2007	0	0	0	0	0
Burglary	2007	0	0	0	0	0
Motor Vehicle Theft	2007	0	0	0	0	0
Arson	2007	0	0	0	0	0
Liquor Law Arrests	2007	0	0	0	0	0
Liquor Law Violations Referred For Disciplinary Action	2007	0	0	0	0	0
Drug Law Arrests	2007	0	0	0	0	0
Drug Law Violations Referred For Disciplinary Action	2007	0	0	0	0	0
Illegal Weapons Possession Arrests	2007	0	0	0	0	0
Illegal Weapons Possession Violations Referred For Disciplinary Action	2007	0	0	0	0	0
* Crime In The	Residen	tial Facilities	s Column Are I	ncluded In The C	On-Campus C	ategory.

## Middle Tennessee School of Anesthesia – Madison - 2007



Miller Motte Technical Conege - Clarksville - 2007										
Offense	Year	On Campus Property	*Residential Facilities	Non Campus Property	Public Property	Optional Total				
Murder / Non- Negligent Manslaughter	2007	0	0	0	0	0				
Negligent Manslaughter	2007	0	0	0	0	0				
Sex Offenses, Forcible	2007	0	0	0	0	0				
Sex Offenses, Non-Forcible	2007	0	0	0	0	0				
Robbery	2007	0	0	0	0	0				
Aggravated Assault	2007	0	0	0	0	0				
Burglary	2007	0	0	0	0	0				
Motor Vehicle Theft	2007	0	0	0	0	0				
Arson	2007	0	0	0	0	0				
Liquor Law Arrests	2007	0	0	0	0	0				
Liquor Law Violations Referred For Disciplinary Action	2007	0	0	0	0	0				
Drug Law Arrests	2007	0	0	0	0	0				
Drug Law Violations Referred For Disciplinary Action	2007	0	0	0	0	0				
Illegal Weapons Possession Arrests	2007	0	0	0	0	0				
Illegal Weapons Possession Violations Referred For Disciplinary Action	2007	0	0	0	0	0				
* Crime In The	Residen	tial Facilitie	s Column Ar <mark>e I</mark>	ncluded In The C	On-Campus C	ategory.				
			MITTAL							

## Miller Motte Technical College - Clarksville - 2007



OffenseYearOn Campus PropertyResidential PropertyNon Campus PropertyPublic PropertyOptional TotalMurder / Non- Negligent Manslaughter2007000000Negligent Manslaughter20070000000Sex Offenses, Forcible20070000000Sex Offenses, Forcible20070000000Sex Offenses, Non-Forcible20071000000Robbery200710000000Burglary2007323200032Motor Vehicle Theff20079000110Arson2007100001Liquor Law Violations Referred For Disciplinary Action200754003Drug Law Arrests200717170017Illegal Weapons Possession Violations Referred For Disciplinary Action200722002Noter Vehicle Disciplinary Action200722002Noter Vehicle Disciplinary Action200721002Noter Vehicle Disciplinary Action2007210	Nashvine Auto Dieser Conege - Nashvine - 2007										
Murder / Non- Negligent Manslaughter       2007       0       0       0       0       0       0       0       0         Negligent Manslaughter       2007       0       0       0       0       0       0       0       0         Sex Offenses, Forcible       2007       0       0       0       0       0       0       0         Sex Offenses, Forcible       2007       0       0       0       0       0       0       0         Sex Offenses, Non-Forcible       2007       0       0       0       0       0       0       0         Robbery       2007       1       0       0       1       2         Aggravated Assault       2007       32       32       0       0       32         Motor Vehicle Theft       2007       9       0       0       0       0       0         Arrests       2007       1       0       0       0       0       1         Liquor Law Violations Referred For Disciplinary Action       2007       17       17       0       0       3	Offense	Year	Campus								
Manslaughter       2007       0       0       0       0       0       0       0       0         Sex Offenses, Forcible       2007       0       0       0       0       0       0       0         Sex Offenses, Non-Forcible       2007       0       0       0       0       0       0       0         Robbery       2007       1       0       0       1       2         Aggravated Assault       2007       0       0       0       0       0       0         Burglary       2007       32       32       0       0       32         Motor Vehicle Theft       2007       9       0       0       0       0       0         Arson       2007       1       0       0       0       0       1         Liquor Law Arrests       2007       5       4       0       0       3         Drug Law Arrests       2007       3       1       0       0       3         Illegal Weapons Possession Arrests       2007       2       1       0       0	Negligent	2007		0	0	0	0				
Forcible       2007       0       0       0       0       0       0       0         Sex Offenses, Non-Forcible       2007       0       0       0       0       0       0       0         Robbery       2007       1       0       0       0       1       2         Aggravated Assault       2007       0       0       0       0       1       2         Motor Vehicle Theft       2007       32       32       0       0       32         Motor Vehicle Theft       2007       9       0       0       0       11       10         Arson       2007       0       0       0       0       0       0       0         Liquor Law Violations Referred For Disciplinary Action       2007       5       4       0       0       3         Drug Law Arrests       2007       3       1       0       0       3         Illegal Weapons Possession Possession Steiplinary Action       2007       2       1       0       0       2         Illegal Weapons Possession Violations       2007       2<		2007	0	0	0	0	0				
Non-Forcible       2007       0       0       0       0       0       0       0       0         Robbery       2007       1       0       0       1       2         Aggravated Assault       2007       32       32       0       0       32         Burglary       2007       32       32       0       0       32         Motor Vehicle Theft       2007       9       0       0       1       10         Arson       2007       0       0       0       0       0       0         Liquor Law Arrests       2007       1       0       0       0       0       1         Violations Referred For Disciplinary Action       2007       5       4       0       0       3         Drug Law Violations Referred For Disciplinary Action       2007       17       17       0       0       2         Illegal Weapons Possession Violations Referred For Disciplinary Action       2007       2       1       0       0       2         Illegal Weapons Possession Violations       2007       2       2       0		2007	0	0	0	0	0				
Aggravated Assault       2007       0       32       32       0       0       32       32       0       0       0       32         Motor Vehicle Theft       2007       9       0       0       0       0       1       10         Arson       2007       0       1       0       0       0       1       0	Sex Offenses, Non-Forcible	2007	0	0	0	0	0				
Assault       2007       0       0       0       0       0       0       0       0       0       0       0       0       0       0       0       0       0       32         Burglary       2007       32       32       32       0       0       32       32         Motor Vehicle Theft       2007       9       0       0       1       10         Arson       2007       0       0       0       0       0       0         Liquor Law Violations Referred For Disciplinary Action       2007       5       4       0       0       5         Drug Law Arrests       2007       3       1       0       0       3         Drug Law Arrests       2007       17       17       0       0       17         Disciplinary Action       2007       2       1       0       0       2         Illegal Weapons Possession Violations Referred For Disciplinary Action       2007       2       2       0       0       2	Robbery	2007	1	0	0	1	2				
Motor Vehicle Theft2007900110Arson2007000000Liquor Law Arrests2007100001Liquor Law Violations Referred For Disciplinary Action200754001Drug Law Violations Referred For Disciplinary Action200731003Drug Law Violations Referred For Disciplinary Action200717170017Illegal Weapons Possession Violations Referred For Disciplinary Action200721002Illegal Weapons Referred For Disciplinary Action200722002		2007	0	0	0	0	0				
Theft2007900110Arson2007000000Liquor Law Arrests200710001Liquor Law Violations Referred For Disciplinary Action200754001Liquor Law Violations Referred For Disciplinary Action200754001Index Law Violations Referred For Disciplinary Action200731003Drug Law Violations Referred For Disciplinary Action200717170017Illegal Weapons Possession Violations Referred For Disciplinary Action2007222002	Burglary	2007	32	32	0	0	32				
Liquor Law Arrests200710001Liquor Law Violations Referred For Disciplinary Action200754001Drug Law Violations Referred For Disciplinary Action200754005Drug Law Violations Referred For Disciplinary Action200731003Drug Law Violations Referred For Disciplinary Action200717170017Illegal Weapons Possession Violations Referred For Disciplinary Action200721002Illegal Weapons Referred For Disciplinary Action200722002		2007	9	0	0	1	10				
Arrests200710001Liquor Law Violations Referred For Disciplinary Action200754005Drug Law Arrests200731003Drug Law Violations Referred For Disciplinary Action20071717003Drug Law Violations Referred For Disciplinary Action200717170017Illegal Weapons Possession Violations Referred For Disciplinary Action200721002Illegal Weapons Possession Violations Referred For Disciplinary Action200722002	Arson	2007	0	0	0	0	0				
Violations Referred For Disciplinary Action200754005Drug Law Arrests200731003Drug Law Violations Referred For Disciplinary Action200717170017Illegal Weapons Possession Violations Referred For Disciplinary Action200721002Illegal Weapons Possession Violations Referred For Disciplinary Action200722002		2007	1	0	0	0	1				
Drug Law Violations Referred For Disciplinary Action200717170017Illegal Weapons Possession Arrests200721002Illegal Weapons Possession Violations Referred For Disciplinary Action200721002Illegal Weapons Possession Violations Referred For Disciplinary Action200722002	Violations Referred For Disciplinary	2007	5	4	0	0	5				
Violations Referred For Disciplinary Action200717170017Illegal Weapons Possession Arrests200721002Illegal Weapons Possession 	Drug Law Arrests	2007	3	1	0	0	3				
Possession Arrests200721002Illegal Weapons Possession Violations Referred For Disciplinary Action200722002	Violations Referred For Disciplinary	2007	17	17	0	0	17				
Possession Violations Referred For Disciplinary Action200722002	Possession	2007	2	1	0	0	2				
* Crime In The Residential Facilities Column Are Included In The On-Campus Category.	Possession Violations Referred For Disciplinary Action										
	* Crime In The	Residen	tial Facilitie	s Column Are I	ncluded In The C	On-Campus C	ategory.				





	11010	n centrai	Institute	Clarksville - A	001	
Offense	Year	On Campus Property	*Residential Facilities	Non Campus Property	Public Property	Optional Total
Murder / Non- Negligent Manslaughter	2007	0	0	0	0	0
Negligent Manslaughter	2007	0	0	0	0	0
Sex Offenses, Forcible	2007	0	0	0	0	0
Sex Offenses, Non-Forcible	2007	0	0	0	0	0
Robbery	2007	0	0	0	0	0
Aggravated Assault	2007	0	0	0	0	0
Burglary	2007	0	0	0	0	0
Motor Vehicle Theft	2007	0	0	0	0	0
Arson	2007	0	0	0	0	0
Liquor Law Arrests	2007	0	0	0	0	0
Liquor Law Violations Referred For Disciplinary Action	2007	0	0	0	0	0
Drug Law Arrests	2007	0	0	0	0	0
Drug Law Violations Referred For Disciplinary Action	2007	0	0	0	0	0
Illegal Weapons Possession Arrests	2007	0	0	0	0	0
Illegal Weapons Possession Violations Referred For Disciplinary Action	2007	0	0	0	0	0
* Crime In The	Residen	tial Facilities	s Column Ar <mark>e I</mark>	ncluded In The C	On-Campus C	ategory.
			MITTAL	;		





Nossi Conege of Art – Goodiettsvine - 2007										
Offense	Year	On Campus Property	*Residential Facilities	Non Campus Property	Public Property	Optional Total				
Murder / Non- Negligent Manslaughter	2007	0	0	0	0	0				
Negligent Manslaughter	2007	0	0	0	0	0				
Sex Offenses, Forcible	2007	0	0	0	0	0				
Sex Offenses, Non-Forcible	2007	0	0	0	0	0				
Robbery	2007	0	0	0	0	0				
Aggravated Assault	2007	0	0	0	0	0				
Burglary	2007	0	0	0	0	0				
Motor Vehicle Theft	2007	0	0	0	0	0				
Arson	2007	0	0	0	0	0				
Liquor Law Arrests	2007	0	0	0	0	0				
Liquor Law Violations Referred For Disciplinary Action	2007	0	0	0	0	0				
Drug Law Arrests	2007	0	0	0	0	0				
Drug Law Violations Referred For Disciplinary Action	2007	0	0	0	0	0				
Illegal Weapons Possession Arrests	2007	0	0	0	0	0				
Illegal Weapons Possession Violations Referred For Disciplinary Action	2007	0	0	0	0	0				
* Crime In The	Residen	tial Facilitie	s Column Are I	ncluded In The C	On-Campus C	ategory.				
			MITTAL							

# Nossi College of Art – Goodlettsville - 2007



Offense Murder / Non- Negligent Manslaughter	<b>Year</b> 2007	On Campus Property	*Residential Facilities	Non Campus Property	Public Property	Optional Total	
Negligent	2007	0					
		-	0	0	0	0	
Negligent Manslaughter	2007	0	0	0	0	0	
Sex Offenses, Forcible	2007	0	0	0	0	0	
Sex Offenses, Non-Forcible	2007	0	0	0	0	0	
Robbery	2007	0	0	0	0	0	
Aggravated Assault	2007	0	0	0	0	0	
Burglary	2007	0	0	0	0	0	
Motor Vehicle Theft	2007	0	0	0	0	0	
Arson	2007	0	0	0	0	0	
Liquor Law Arrests	2007	0	0	0	0	0	
Liquor Law Violations Referred For Disciplinary Action	2007	0	0	0	0	0	
Drug Law Arrests	2007	0	0	0	0	0	
Drug Law Violations Referred For Disciplinary Action	2007	0	0	0	0	0	
Illegal Weapons Possession Arrests	2007	0	0	0	0	0	
Illegal Weapons Possession Violations Referred For Disciplinary Action	2007	0	0	0	0	0	
* Crime In The Residential Facilities Column Are Included In The On-Campus Category.							





# South College - Knoxville - 2007

		boutin eo	nege imo	xviiie = 2007				
Offense	Year	On Campus Property	*Residential Facilities	Non Campus Property	Public Property	Optional Total		
Murder / Non- Negligent Manslaughter	2007	0	0	0	0	0		
Negligent Manslaughter	2007	0	0	0	0	0		
Sex Offenses, Forcible	2007	0	0	0	0	0		
Sex Offenses, Non-Forcible	2007	0	0	0	0	0		
Robbery	2007	0	0	0	0	0		
Aggravated Assault	2007	0	0	0	0	0		
Burglary	2007	0	0	0	0	0		
Motor Vehicle Theft	2007	0	0	0	0	0		
Arson	2007	0	0	0	0	0		
Liquor Law Arrests	2007	0	0	0	0	0		
Liquor Law Violations Referred For Disciplinary Action	2007	0	0	0	0	0		
Drug Law Arrests	2007	0	0	0	0	0		
Drug Law Violations Referred For Disciplinary Action	2007	0	0	0	0	0		
Illegal Weapons Possession Arrests	2007	0	0	0	0	0		
Illegal Weapons Possession Violations Referred For Disciplinary Action	2007	0	0	0	0	0		
* Crime In The Residential Facilities Column Are Included In The On-Campus Category.								



## Tech Skills – Memphis - 2007

	1 ech Skins – Menipins - 2007								
Offense	Year	On Campus Property	*Residential Facilities	Non Campus Property	Public Property	Optional Total			
Murder / Non- Negligent Manslaughter	2007	0	0	0	0	0			
Negligent Manslaughter	2007	0	0	0	0	0			
Sex Offenses, Forcible	2007	0	0	0	0	0			
Sex Offenses, Non-Forcible	2007	0	0	0	0	0			
Robbery	2007	0	0	0	0	0			
Aggravated Assault	2007	0	0	0	0	0			
Burglary	2007	0	0	0	0	0			
Motor Vehicle Theft	2007	0	0	0	0	0			
Arson	2007	0	0	0	0	0			
Liquor Law Arrests	2007	0	0	0	0	0			
Liquor Law Violations Referred For Disciplinary Action	2007	0	0	0	0	0			
Drug Law Arrests	2007	0	0	0	0	0			
Drug Law Violations Referred For Disciplinary Action	2007	0	0	0	0	0			
Illegal Weapons Possession Arrests	2007	0	0	0	0	0			
Illegal Weapons Possession Violations Referred For Disciplinary Action	2007	0	0	0	0	0			
* Crime In The	* Crime In The Residential Facilities Column Are Included In The On-Campus Category.								
MITTA									



Tennessee Career Conege, LLC - Doneison - 2007								
Offense	Year	On Campus Property	*Residential Facilities	Non Campus Property	Public Property	Optional Total		
Murder / Non- Negligent Manslaughter	2007	0	0	0	0	0		
Negligent Manslaughter	2007	0	0	0	0	0		
Sex Offenses, Forcible	2007	0	0	0	0	0		
Sex Offenses, Non-Forcible	2007	0	0	0	0	0		
Robbery	2007	0	0	0	0	0		
Aggravated Assault	2007	0	0	0	0	0		
Burglary	2007	0	0	0	0	0		
Motor Vehicle Theft	2007	0	0	0	0	0		
Arson	2007	0	0	0	0	0		
Liquor Law Arrests	2007	0	0	0	0	0		
Liquor Law Violations Referred For Disciplinary Action	2007	0	0	0	0	0		
Drug Law Arrests	2007	0	0	0	0	0		
Drug Law Violations Referred For Disciplinary Action	2007	0	0	0	0	0		
Illegal Weapons Possession Arrests	2007	0	0	0	0	0		
Illegal Weapons Possession Violations Referred For Disciplinary Action	2007	0	0	0	0	0		
* Crime In The Residential Facilities Column Are Included In The On-Campus Category.								
AND THE								

Tennessee Career College, LLC - Donelson - 2007



			worship m	ts Conege - I	Junciuna	_ = = = :		
Offense	Year	On Campus Property	*Residential Facilities	Non Campus Property	Public Property	Optional Total		
Murder / Non- Negligent Manslaughter	2007	0	0	0	0	0		
Negligent Manslaughter	2007	0	0	0	0	0		
Sex Offenses, Forcible	2007	0	0	0	0	0		
Sex Offenses, Non-Forcible	2007	0	0	0	0	0		
Robbery	2007	0	0	0	0	0		
Aggravated Assault	2007	0	0	0	0	0		
Burglary	2007	0	0	0	0	0		
Motor Vehicle Theft	2007	0	0	0	0	0		
Arson	2007	0	0	0	0	0		
Liquor Law Arrests	2007	0	0	0	0	0		
Liquor Law Violations Referred For Disciplinary Action	2007	0	0	0	0	0		
Drug Law Arrests	2007	0	0	0	0	0		
Drug Law Violations Referred For Disciplinary Action	2007	0	0	0	0	0		
Illegal Weapons Possession Arrests	2007	0	0	0	0	0		
Illegal Weapons Possession Violations Referred For Disciplinary Action	2007	0	0	0	0	0		
* Crime In The Residential Facilities Column Are Included In The On-Campus Category.								
MITTA								

## Visible School - Music & Worship Arts College - Lakeland - 2007



west rennessee dusiness Conege - Jackson - 2007								
Offense	Year	On Campus Property	*Residential Facilities	Non Campus Property	Public Property	Optional Total		
Murder / Non- Negligent Manslaughter	2007	0	0	0	0	0		
Negligent Manslaughter	2007	0	0	0	0	0		
Sex Offenses, Forcible	2007	0	0	0	0	0		
Sex Offenses, Non-Forcible	2007	0	0	0	0	0		
Robbery	2007	0	0	0	0	0		
Aggravated Assault	2007	0	0	0	0	0		
Burglary	2007	0	0	0	0	0		
Motor Vehicle Theft	2007	0	0	0	0	0		
Arson	2007	0	0	0	0	0		
Liquor Law Arrests	2007	0	0	0	0	0		
Liquor Law Violations Referred For Disciplinary Action	2007	0	0	0	0	0		
Drug Law Arrests	2007	0	0	0	0	0		
Drug Law Violations Referred For Disciplinary Action	2007	0	0	0	0	0		
Illegal Weapons Possession Arrests	2007	0	0	0	0	0		
Illegal Weapons Possession Violations Referred For Disciplinary Action	2007	0	0	0	0	0		
* Crime In The Residential Facilities Column Are Included In The On-Campus Category.								
MUTTIN								

West Tennessee Business College - Jackson - 2007



# **TIBRS** Group A Offense Definitions

#### 1. Arson (200)

Definition – To unlawfully and intentionally damage, or attempt to damage, any real or personal property by fire or incendiary device.

#### 2. Assault Offenses

Definition – An unlawful attack by one person upon another.

## A. Aggravated Assault (13A)

Definition – An unlawful attack by one person upon another wherein the offender uses a weapon or displays it in a threatening manner, or the victim suffers obvious severe or aggravated bodily injury involving apparent broken bones, loss of teeth, possible internal injury, severe laceration or loss of consciousness.

## **B.** Simple Assault (13B)

Definition – An unlawful physical attack by one person upon another where neither the offender displays a weapon, nor the victim suffers obvious severe or aggravated bodily injury involving apparent broken bones, loss of teeth, possible internal injury, severe laceration or loss of consciousness.

## C. Intimidation (13C)

Definition – To unlawfully place another person in reasonable fear of bodily harm through the use of threatening words and/or other conduct, but without displaying a weapon or subjecting the victim to actual physical attack.

## D. Stalking (13D)

Definition – To intentionally and repeatedly follow or harass another person in such a manner as would cause that person to be in reasonable fear of being assaulted, suffering bodily injury or death.

## 3. Bribery (510)

Definition – The offering, giving receiving or soliciting of any thing of value (i.e., a bribe, gratuity or kickback) to sway the judgment or action of a person in a position of trust or influence.

## 4. Burglary/Breaking and Entering (220)

Definition – The unlawful entry into a building or other structure with the intent to commit a felony or a theft.

## 5. Counterfeiting/Forgery (250)

Definition – The altering, copying or imitation of something, without authority or right, with the intent to deceive or defraud by passing the copy or thing altered or imitated as that which is original or genuine; or the selling, buying or possession of an altered, copied or imitated thing with the intent to deceive or defraud.

## 6. Destruction/Damage/Vandalism of Property (290)

Definition – To willfully or maliciously destroy, damage, deface or otherwise injure real or personal property without the consent of the owner or the person having custody or control of it.

### 7. Drug/Narcotic Offenses

Definition – The violation of laws prohibiting the production, distribution, and/or use of certain controlled substances and the equipment or devices utilized in their preparation and/or use.

### A. Drug/Narcotic Violations (35A)

Definition – The unlawful cultivation, manufacture, distribution, sale, purchase, use, possession, transportation or importation of any controlled drug or narcotic substance.

## **B.** Drug Equipment Violations (35B)

Definition – The unlawful manufacture, sale, purchase, possession or transportation of equipment or devices utilized in preparing and/or using drugs or narcotics.

## 8. Embezzlement (270)

Definition – The unlawful misappropriation by an offender to his/her own use or purpose or money, property, or some other thing of value entrusted to his/her care, custody or control.

## 9. Extortion/Blackmail (210)

Definition – To unlawfully obtain money, property, or any other thing of value, either tangible or intangible, through the use or threat of force, misuse of authority, threat of criminal prosecution, threat of destruction of reputation or social standing or though other coercive means.

## **10. Fraud Offenses**

Definition – The intentional perversion of the truth for the purpose of inducing another person or other entity in reliance upon it to part with some thing of value or surrender a legal right.

## A. False Pretenses/Swindle/Confidence Game (26A)

Definition – The intentional misrepresentation of existing facts or conditions, or the use of some other deceptive scheme or device to obtain money, goods, or other things of value.

## **B.** Credit Card/Automatic Teller Machine Fraud (26B)

Definition – The unlawful use of a credit or debit card or automatic teller machine for fraudulent purposes.

## C. Impersonation (26C)

Definition – Falsely representing one's identity or position, and acting in the character or position thus unlawfully assumed, to deceive others and thereby gain a profit or advantage, enjoy some right or privilege, or subject another person or entity to an expense, charge, or liability which would not have otherwise been incurred.

## **D.** Welfare Fraud (26D)

Definition – The use of deceitful statements, practices or devices to unlawfully obtain welfare benefits.

## E. Wire Fraud (26E)

Definition – The use of an electric or electronic communications facility to intentionally transmit a false and/or deceptive message in furtherance of a fraudulent activity.

## **11. Gambling Offenses**

Definition – To unlawfully bet or wager money or something else of value; assist, promote or operate a game of chance for money or some other stake; possess or transmit wagering information; manufacture, sell, purchase, possess or transport gambling equipment, devices or goods; or tamper with the outcome of a sporting event or contest to gain a gambling advantage.

## A. Betting/Wagering (39A)

Definition – To unlawfully stake money or something else of value on the happening of an uncertain event or on the ascertainment of a fact in dispute.

## B. Operating/Promoting/Assisting Gambling (39B)

Definition – To unlawfully operate, promote or assist in the operation of a game of chance, lottery or other gambling activity.

## C. Gambling Equipment Violations (39C)

Definition – To unlawfully manufacture, sell, buy, possess or transport equipment, devices and/or goods used for gambling purposes.

## **D.** Sports Tampering (39D)

Definition – To unlawfully alter, meddle in or otherwise interfere with a sporting contest or event for the purpose of gaining a gambling advantage.

## 12. Homicide Offenses

## A. Murder and Nonnegligent Manslaughter (09A)

Definition – The willful (nonnegligent) killing of one human being by another.

## **B.** Negligent Manslaughter (09B)

Definition – The killing of another person through negligence.

## C. Justifiable Homicide (09C)

Definition – The killing of a perpetrator of a serious criminal offense by a peace officer in the line of duty; or the killing, during the commission of a serious criminal offense, of the perpetrator by a private individual.

\* Justifiable homicide is not an actual offense and is not included in an agency's crime counts. Justifiable Homicide is not considered a crime.

#### 13. Kidnapping/Abduction (100)

Definition – The unlawful seizure, transportation, and/or detention of a person against his/her will, or of a minor without the consent of his/her custodial parent(s) or legal guardian.

### 14. Larceny/Theft Offenses

Definition – The unlawful taking, carrying, leading or riding away of property from the possession, or constructive possession, of another person.

### A. Pocket-Picking (23A)

Definition – The theft of articles from another person's physical possession by stealth where the victim does not become immediately aware of the theft.

### **B.** Purse Snatching (23B)

Definition – The grabbing or snatching of a purse, handbag, etc., from the physical possession of another person.

## C. Shoplifting (23C)

Definition – The theft, by someone other than an employee of the victim, of goods or merchandise exposed for sale.

## **D.** Theft from Building (23D)

Definition – A theft from within a building which is either open to the general public or of which the offender has legal access.

## E. Theft from Coin-Operated Machine or Device (23E)

Definition – A theft from a machine or device which is operated or activated by the use of coins.

#### F. Theft from Motor Vehicle (23F)

Definition – The theft of articles from a motor vehicle, whether locked or unlocked.

### G. Theft of Motor Vehicle Parts or Accessories (23G)

Definition – The theft of any part or accessory affixed to the interior or exterior of a motor vehicle in a manner which would make the item an attachment of the vehicle or necessary for its operation.

## H. All Other Larceny (23H)

Definition - All thefts which do not fit any of the definitions of the specific subcategories of Larceny/Theft listed above.

## 15. Motor Vehicle Theft (240)

Definition – The theft of a motor vehicle.

### 16. Pornography/Obscene Material (370)

Definition – The violation of laws or ordinances prohibiting the manufacture, publishing, sale, purchase or possession of sexually explicit material, e.g., literature, photographs, etc.

## **17. Prostitution Offenses**

## A. Prostitution (40A)

Definition - To unlawfully engage in sexual relations for profit.

#### **B.** Assisting or Promoting Prostitution (40B)

Definition – To solicit customers or transport persons for prostitution purposes; to own, manage or operate a dwelling or other establishment for the purpose of providing a place where prostitution is performed; or to otherwise assist or promote prostitution.

## 18. Robbery (120)

Definition – The taking, or attempting to take, anything of value under confrontational circumstance from the control, custody or care of another person by force or threat of force or violence, and/or by putting the victim in fear of immediate harm.

### **19. Sex Offenses, Forcible**

## A. Forcible Rape (11A)

Definition – The carnal knowledge of a person, forcibly and/or against that person's will; or not forcibly or against the person's will where the victim is incapable of giving consent because of his/her youth or because of his/her temporary or permanent mental or physical incapacity.

## **B.** Forcible Sodomy (11B)

Definition – Oral or anal sexual intercourse with another person, forcibly and/or against that person's will; or not forcibly or against the person's will where the victim is incapable of giving consent because of his/her youth or because of his/her temporary or permanent mental or physical incapacity.

## C. Sexual Assault With An Object (11C)

Definition – To use an object or instrument to unlawfully penetrate, however slightly, the genital or anal opening of the body of another person, forcibly and/or against that person's will; or not forcibly or against the person's will where the victim is incapable of giving consent because of his/her youth or his/her temporary or permanent mental or physical incapacity.

## **D.** Forcible Fondling (11D)

Definition – The touching of the private body parts of another person for the purpose of sexual gratification, forcibly and/or against that person's will; or not forcibly or against the person's will where the victim is incapable of giving consent because of his/her youth or because of his/her temporary or permanent mental or physical incapacity.

## 20. Sex Offenses, Nonforcible

Definition – Unlawful, Nonforcible sexual intercourse.

### A. Incest (36A)

Definition – Nonforcible sexual intercourse between persons who are related to each other within the degrees wherein marriage is prohibited by law.

## B. Statutory Rape (36B)

Definition – Nonforcible sexual intercourse with a person who is under the statutory age of consent. Note: By Tennessee Statute the victim must be between ages 13-17 and the offender must be at least four years older for an offense to be classified as Statutory Rape.

## 21. Stolen Property Offense (280)

Definition – Receiving, buying, selling, possessing, concealing or transporting any property with the knowledge that it has been unlawfully taken, as by burglary, embezzlement, fraud, larceny, robbery, etc.

## 22. Weapon Law Violations (520)

Definition – The violation of laws or ordinances prohibiting the manufacture, sale, purchase, transportation, possession, concealment or use of firearms, cutting instruments, explosives, incendiary devices or other deadly weapons. This category includes violations such as the manufacture, sale or possession of deadly weapons; carrying deadly weapons, concealed or openly; using, manufacturing, etc., silencers; and furnishing deadly weapons to minors.

# **TIBRS Group B** Offense Definitions

There are eleven Group B offense categories and they encompass all of the crimes which are not Group A offenses, with the exception of most traffic offenses which TIBRS does not collect information on.

### 1. Bad Checks (90A)

Definition – Knowingly and intentionally writing and/or negotiating checks drawn against insufficient or nonexistent funds.

## 2. Curfew/Loitering/Vagrancy Violations (90B)

Definition – The violation of a court order, regulation, ordinance or law requiring the withdrawal of persons from the streets or other specified areas; prohibiting persons from remaining in an area or place in an idle or aimless manner; or prohibiting persons from going from place to place without visible means of support.

## 3. Disorderly Conduct (90C)

Definition – Any behavior that tends to disturb the public peace or decorum, scandalize the community or shock the public sense of morality.

## 4. Driving Under the Influence (90D)

Definition – Driving or operating a motor vehicle or common carrier while mentally or physically impaired as the result of consuming an alcoholic beverage or using a drug or narcotic.

## 5. Drunkenness (90E)

Definition – To drink alcoholic beverages to the extent that one's mental faculties and physical coordination are substantially impaired.

#### 6. Family Offense, Nonviolent (90F)

Definition – Unlawful, nonviolent acts by a family member (or legal guardian) which threaten the physical, mental or economic well-being or morals of another family member and which are not classifiable as other offenses, such as Assault, Incest, Statutory Rape, etc.

## 7. Liquor Law Violations (90G)

Definition – The violation of laws or ordinances prohibiting the manufacture, sale, purchase, transportation, possession or use of alcoholic beverages.

#### 8. Peeping Tom (90H)

Definition – To secretly look though a window, doorway, keyhole or other aperture for the purpose of voyeurism.

#### 9. Runaway (90I)

Definition – A person under 18 years of age who has left home without the permission of his/her parent(s) or legal guardian.

## **10.** Trespass of Real Property (90J)

Definition – To unlawfully enter land, a dwelling or other real property.

### **11. All Other Offenses (90Z)**

Definition – All crimes which are not Group A offenses and not included in one of the specifically named Group B crime categories listed above.

Includes: Contempt of Court, Failure to Appear, Violation of Probation / Parole.

Tennessee Bureau of Investigation, Publication Authorization # 348122 (April 2008) 300 copies. This public document has been promulgated at a cost of \$0.573 per copy.



**Tennessee Bureau of Investigation – April 2008**