Contents

Maximizing Broadband's Benefits: Encouraging Adoption and Facilitating the Expansion of Coverage
Broadband is essential for economic development4
Internet speed is affected by capacity and by signal lag6
Not all broadband delivery methods are equal7
Access to broadband is improving in Tennessee, but coverage is still limited in rural areas
Less than half of Tennesseans with access to broadband subscribe to the service, though adoption rates continue to increase
Libraries
Schools
Discount Programs
Filling existing coverage gaps will help ensure that all Tennesseans are able to take advantage of broadband's benefits
Grants
Reducing Tax Burdens 12
Lowering Local Regulatory Hurdles13
Municipal Utilities and Electric Cooperatives14
Public Private Partnerships15
Strategic Cooperation
Toward Universal Broadband Adoption and Service in Tennessee
Broadband is a Critical Enabler for Economic Growth 17
Economic development depends on broadband18

Broadband is a vital resource in education20
Broadband supports advances in health care22
Agriculture increasingly relies on connectivity provided by broadband
Broadband is Defined by Users' Needs
Capacity of 10 megabits per second download and 1 megabit per second upload is the bare minimum for broadband25
Communities need at least 25 megabits per second download and 3 megabits per second upload to take full advantage of broadband
Lag also affects whether internet service is fast enough to qualify as broadband 31
Technology for providing broadband continues to evolve
Not all broadband technologies provide comparable service
Too Many Tennesseans either Have Not Adopted Broadband or Don't Have Access to I
Encouraging Broadband Adoption: Increasing Value, Reducing Cost
Broadband adoption varies with age and income among other demographic characteristics
For those with access to broadband, the most common reasons for not adopting i are perceived lack of value and cost of service and devices
Digital literacy training, service discounts, and device discounts all encourage broadband adoption
Successful broadband adoption programs are tailored to local needs
Tennessee already has several public and private resources available for improving digital literacy and reducing the cost of devices and service
Expanding Coverage: Creating Incentives, Removing Barriers
Access to broadband lags in sparsely populated rural areas

The Connect America Fund Phase II will Reduce the Tennessee	
Alternatives for reducing the cost of expanding co and underserved areas: Grants, Tax Incentives, and	6
Local regulation of public rights of way and zonin are able to expand coverage.	-
Restrictions on Municipal Electric Systems and Elect	ric Cooperatives 108
Strategic Cooperation	
References	
List of Appendixes	

Maximizing Broadband's Benefits: Encouraging Adoption and Facilitating the Expansion of Coverage

The US Telecom Association's assessment that broadband is a "critical enabler" that "supports economic growth through innovation and productivity" is shared by public and private sector alike. The Federal Communications Commission, in its 2010 National Broadband Plan, calls broadband

a platform to create today's high-performance America — an America of universal opportunity and unceasing innovation, an America that can continue to lead the global economy, an America with world-leading, broadband-enabled health care, education, energy, job training, civic engagement, government performance and public safety.

Without broadband, according to the Institute for Local Self Reliance, a non-profit that advocates for community development, "businesses wither, students are at a disadvantage, economies become less competitive, and home values decline."

The Federal Communications Commission (FCC) defines broadband as high-speed internet service with a capacity of at least 25 megabits per second download and three megabits per second upload that "enables users to originate and receive high-quality voice, data, graphics, and video." The good news is that 89% of Tennessee households already live in areas with access to this broadband standard, but access is still limited in many rural communities, and only 40% of households with access have chosen to adopt 25/3 broadband. Because of this, at TACIR's June 2015 meeting, Chairman Mark Norris requested the Commission study ways to improve broadband availability and adoption in Tennessee (appendixes A and B). *The Commission's research has found that, fortunately, there are already several government and private initiatives to address both access and adoption. Tennessee should focus its efforts on supporting and coordinating these existing initiatives and on addressing any remaining coverage and adoption gaps.*

Broadband is essential for economic development.

Broadband has become a near economic necessity in the 21st century. Although academics have at times had difficulty quantifying broadband's economic effects, recent research has found correlations between the expansion of broadband and local economic growth, especially for technology intensive industries in sparsely populated areas. Studies also show that investments in broadband infrastructure correlate with

increases in wages and employment and that broadband adoption correlates with increases in income in rural areas.

Communities without broadband have difficulty attracting and retaining businesses. More than one third of the businesses that chose to participate in a recent Tennessee Department of Economic and Development's (ECD) survey said broadband was essential for selecting their location, and more than half said it was essential for remaining in their current location. Broadband availability is a necessity in the site selection process for many businesses according to economic development professionals. Almost 45% of development agencies that participated in ECD's survey reported that businesses either frequently or occasionally chose not to locate in their communities because of insufficient broadband.

Broadband also improves access to quality education and health care and is increasingly important to modern agriculture. Schoolwork is increasingly moving online, requiring students to have reliable, high-speed connections to complete assignments and conduct research. Broadband will only become more important as the state moves toward educational models that emphasize personalized instruction and learning. Access to video lectures and the ability to participate remotely in classroom discussions creates educational opportunities for students whose schools cannot afford additional staff to teach advanced courses. Distance learning also benefits working adults and those who cannot travel by increasing access to Tennessee's colleges and universities as well as post-secondary programs in other states.

Patients and healthcare professionals both benefit from broadband's use. Video consultations improve access to specialists, particularly in communities located far from major hospitals, saving patients time and expense related to travel. Remote monitoring of patients can help doctors and nurses diagnose problems earlier, adjust medications, and prevent readmission to a hospital. Moreover, broadband facilitates the use of electronic health records, which help doctors and nurses efficiently access and manage patient information.

As the number of devices that are connected to the internet increases, the need for reliable high-speed connections will only grow. This is especially true in agriculture, where increased connectivity allows farmers to collect vast amounts of information about the nutrient content of soil, water quality, and daily temperature changes that they can analyze to help maximize crop yields. Broadband enables the kind of data collection and analysis that has become necessary for farmers to remain competitive in global agriculture markets.

Internet speed is affected by capacity and by signal lag.

While internet service is widely available in Tennessee, it is not always available at speeds high enough to qualify as broadband. Speed varies by capacity—the amount of data measured in binary units called bits that users can send or receive per second. Every image, every piece of text, audio, or video sent or received gets translated into strings of bits—ones and zeroes—so that it can be transmitted over the internet. While simple emails and text-only webpages may be made up of several thousand bits, feature length movies and complex radiological images may be several billion.¹ An internet connection's capacity affects the amount of time it takes to send or receive files of varying sizes or access websites, and it affects the quality of tasks that involve streaming data continuously such as watching videos or teleconferencing.

While the FCC's definition is 25/3, the minimum capacity necessary for internet access to provide broadband capability is ten megabits per second download and one megabit per second upload.² Ten megabits per second is enough to access emails or websites, make voice or video calls, download moderately sized files—such as photo albums containing approximately 20 pictures—in less than one minute, or watch high-definition videos. Most residential users do not upload large files to the internet. The FCC even uses 10/1 as its minimum standard for several of its subsidy programs despite adopting 25/3 as its definition of broadband.

Although communities with access to 10/1 internet service do have broadband, they are underserved. Businesses typically upload more information than residential users and require higher capacity upload speeds as a result. While ten megabits per second will support most individual tasks residential users perform, it is not enough for individuals who perform multiple high-capacity tasks at once or households where more than one person uses the internet simultaneously. The 25/3 standard for broadband that the FCC adopted in January 2015 is a better measure of what communities will need to support residential and business users. However, large industries, hospitals, schools and universities, and libraries can require connections of at least one gigabit per second download and upload both because of the very large files, such as radiological images, that they transmit and because of the number of users who share their connections.³

¹ Although discussed in bits here for purposes of continuity, file sizes are typically displayed in bytes; there are eight bits in every byte.

² A megabit is one million bits.

³ A gigabit is one billion bits (one thousand megabits).

In addition to capacity, speed is affected by the amount of time it takes signals to travel from one end of a connection to another—from one user's device to another.⁴ The lag between when a signal is sent and received negatively affects tasks that require real-time communication, including those like voice calling that only use small amounts of data, and can render an internet connection insufficient for these uses even if it has enough capacity to support them. Lag times of even one fifth of a second can be unacceptable for voice calls.

Not all broadband delivery methods are equal.

Broadband is provided over local, regional, national and international networks made up of a variety of infrastructures, including fiber-optic cable, wireless transmitters and receivers, and the same copper wire and coaxial cable originally deployed for telephone and cable television service respectively. Each of these infrastructures has different physical properties and technical specifications that affect performance, but they are all capable of supporting high-speed internet service.

Satellite internet and mobile wireless are not comparable substitutes for wireline and fixed wireless broadband. While satellite internet service can provide users with connections of at least 10/1, it suffers from lag times that can degrade voice calls and other real time communications uses because of the distance signals must travel to and from the satellite itself. Satellite internet plans also allow subscribers to use less data than similarly priced plans offered by wireline and fixed wireless providers. Users that reach these caps either have to purchase more data or have the capacity of their connection reduced below broadband quality for the rest of the month.

Mobile wireless connections provide users with similar capacity and lag times to wireline and fixed wireless services, but mobile service plans, like satellite plans, include significantly smaller data caps than similarly priced plans offered by wireline or fixed wireless providers. These caps make it difficult to treat mobile wireless as a comparable service to fixed wireless and wireline broadband.

Access to broadband is improving in Tennessee, but coverage is still limited in rural areas.

Approximately 89% of Tennesseans live in census blocks where at least one provider reported offering wireline or fixed wireless service with a capacity of 25/3 according to data collected by the FCC in December 2015, an increase of two percent from 2014 and

⁴ This lag between when a signal is sent and received is commonly referred to as latency.

seven percent from 2013. More than 93% live in census blocks where at least one provider reported offering wireline or fixed wireless service with a capacity of 10/1 as of December 2015, an increase of four percent from 2013. But rural areas are still less likely to have access than urban areas. Ninety-eight percent of Tennesseans in urban areas live in census blocks where at least one provider reported offering wireline or fixed wireless service with a capacity of 25/3 in December 2014 compared with only 66% of those in rural areas. Overall, Tennessee ranked 29th in the nation for coverage of at least 25/3 according to the FCC's 2016 Broadband Progress Report and 5th among southeastern states including the eight states that border it and South Carolina, Louisiana, and Florida.

Less than half of Tennesseans with access to broadband subscribe to the service, though adoption rates continue to increase.

Only 40% of households located in census blocks where at least one provider reported offering at least 25/3 broadband subscribed to the service according to the FCC's 2016 Broadband Progress Report, an increase of three percent from the year before. Tennessee is tied for 19th out of 45 states for which the FCC reports adoption data but is second among the twelve southeastern states.

Whether individuals adopt broadband service is a function of value and affordability. Perceived lack of relevance or lack of skill both affect whether individuals value broadband enough to use and subscribe to a service. More than half of respondents in a 2013 Pew survey cited lack of relevance or skill as their primary reason for not using the internet. In addition to value, both the cost of service and the cost of devices are also often cited as reasons for not using or subscribing to broadband especially for those with lower household incomes. Eighty-one percent of respondents with incomes below \$30,000 per year who chose to participate in ECD's survey said that affordability was a major concern when selecting an internet service provider.

Tennessee already has several public and private resources available for improving digital literacy and reducing the cost of devices and service. Libraries and schools provide access to training as well as service and devices for those who cannot afford their own. Discount programs for broadband service are also available from internet providers, and the federal government will expand its telephone service discount program for low-income populations to include broadband in December.

Libraries

Tennessee's local library system is an existing resource that is positioned to help residents improve their digital literacy skills and learn about the ways they can benefit from broadband. The Tennessee State Library and Archives (TSLA) encourages the state's local libraries to offer digital literacy training regularly to patrons. TSLA has adopted technology services guidelines that call for all libraries serving at least 5,000 patrons to offer meeting space and devices to community organizations for digital literacy training. Libraries are also encouraged to provide digital literacy training several times a year depending on size, ranging for once per quarter for smaller libraries to twice per month for larger libraries. Approximately 75% of libraries serving at least 5,000 patrons currently meet these technology services guidelines according to TSLA.

Further, 18 libraries throughout the state are addressing the affordability gap in their communities by lending hotspot devices that allow patrons to access wireless broadband. These programs provide patrons with service when they most need it, such as working on a research project for school or after they have already exceeded data caps for their own mobile wireless service. Although the devices initially cost approximately \$130 per device, providers are now offering them to libraries at no cost. Broadband service for the devices costs approximately \$32 per device per month and can be shut off remotely if devices are not returned. *Increasing funding so that all libraries meet TSLA's guidelines would improve access to digital literacy resources in communities throughout the state, and expanding the hotspot lending program would encourage more individuals to use broadband by increasing their access to service they could not afford on their own.* Ensuring that all libraries meet TSLA's guidelines would cost approximately \$144,640 per year, according to TSLA.

Schools

Local schools are another resource for improving digital literacy skills and access to devices. The Tennessee Department of Education is considering a partnership with Microsoft to develop a digital curriculum that will be free for every high school student in the state. The curriculum would include instruction on using the Microsoft Office suite of products as well as developing and writing computer code. Moreover, as instruction and assignments move online, the need for every student in a classroom to have a broadband enabled device increases. But purchasing new or replacing existing devices has traditionally been cost prohibitive for most schools. To overcome this barrier, the Tennessee Department of Education is developing a purchasing model that will allow schools to lease devices for \$5 per student per month, and the devices will be replaced every three years. This will allow them to obtain more devices and make those devices available to be taken home by students.

Discount Programs

Several broadband discount programs either are or will soon be available to low-income households. Many broadband providers already offer their own discount programs. Eligibility for these programs varies by provider, but participants typically receive broadband that meets the minimum 10/1 requirement for approximately \$10 per month. Some providers offer digital literacy training and device discounts to program participants as well. The FCC will also expand its Lifeline program from mobile and wireline telephone service to include broadband beginning in December 2016. Participants are given a \$9.25 per month discount, and providers have traditionally offered participants a free device as part of the Lifeline program.

The federal E-Rate program provides subsidized broadband service to schools and libraries. The program's subsidies cover up to 90% of the cost of service. While every school and library in the state has internet access, not all have broadband quality service. *The Department of Education and the Tennessee State Library and Archives should continue to work with schools and libraries to help them maximize the state's use of E-Rate funding to ensure that all schools and libraries have broadband. They should explore options to better educate them about the funds and the application process and to better assist them administratively in completing the applications. As community anchor institutions, schools and libraries are vital resources that facilitate broadband use by making service available to students and community members who aren't able to afford it on their own.*

No studies have shown conclusively that any of the three approaches - training, service discounts, or device subsidies-are more effective at increasing adoption than the others. Several successful programs, including the Tech Goes Home program that began in Boston and the Anytime Access for All and Connect Home initiatives in Nashville, have combined digital literacy resources with service discounts and device subsidies to maximize their effectiveness. Both the Tech Goes Home and Anytime Access for All and Connect Home programs have conditioned service discounts and device subsidies on completion of a set amount of digital literacy training. Also, evidence suggests that it is more important to develop programs that target specific populations such as the elderly and families with schoolchildren. The state, through the coordinated efforts of its existing agencies, including the Department of Economic and Community Development, the Department of Education, and the regional development districts, and its existing local assistance resources, including the Municipal Technical Advisory Service and the County Technical Assistance Service, should encourage and assist local governments in establishing targeted broadband adoption programs that combine training and financial assistance.

Filling existing coverage gaps will help ensure that all Tennesseans are able to take advantage of broadband's benefits.

In many unserved and underserved areas, the cost of providing service is greater than the revenue that can be expected from subscribers. Low population densities make it particularly difficult for providers to cover their costs in many of these areas. While increasing adoption rates can help providers justify investments to expand coverage by increasing their expected revenue, encouraging adoption alone is unlikely to solve the state's access problems. Some approaches to enable expansion of coverage include providing grants, reducing providers' tax burdens, reducing local regulation, encouraging public private partnerships, and coordinating the efforts of federal, state, and local governments both with each other and with businesses and non-profit organizations.

Grants

Reducing the costs of expanding networks by funding grants to providers is one option to help increase access to broadband throughout the state. The FCC is already offering grants totaling up to \$210 million over seven years through the Connect America Fund phase II (CAF II) to three providers in Tennessee. Providers must use these grants to offer broadband of at least ten megabits per second download and one megabit per second upload to more than 93,000 homes and businesses. The number of unserved households⁵ remaining in Tennessee after accounting for the CAF II program will likely total approximately 111,000. The FCC is also in the process of finalizing grants to additional providers in Tennessee through the Connect American Fund alternative model, which could result in an additional 64,000 homes and businesses receiving service in the next ten years.

Several states have their own grant programs for expanding broadband coverage. The most successful of these, including Maine and Minnesota, use a competitive bidding process to choose projects to ensure that state funds maximize coverage in unserved and underserved areas. Maine's program has resulted in almost 39,000 homes and businesses getting access to broadband since 2007, and Minnesota's has funded projects for approximately 6,000 homes and businesses since 2014. Maine and Minnesota also demonstrate two different ways to fund broadband grant programs. Maine funds its

⁵ The CAF II grants can be used to provide service to homes or businesses; however, for the following calculations TACIR staff rely on the number of housing units in each census block alone because the number of businesses in each block is not reported.

program through a tax on telephone service, while Minnesota relies on annual appropriations from the state legislature.

Tennessee Code Annotated, Section 7-59-315, already creates a broadband deployment fund for Tennessee, but no funds have ever been appropriated to it. The Tennessee Regulatory Authority (TRA) is responsible for administering the fund. *Tennessee could use the broadband deployment fund to provide competitive grants to unserved or underserved areas not already being targeted by Connect America Fund grants*. Expanding coverage of 10/1 to the remaining 111,000 households that are not in census blocks eligible for CAF II could cost between \$122 million and \$554 million. But some of these households may be served as a result of subsequent rounds of Connect America Fund grants, leaving a smaller gap for any state grant program to fill.

Reducing Tax Burdens

Eliminating Tennessee's sales tax on equipment purchases could lower construction costs and thus encourage providers to build out their networks according to representatives who spoke at TACIR's May 2016 meeting, and providers that are legacy telephone companies would benefit from having their telecommunications property assessed at the commercial rates for property tax purposes like legacy cable television companies rather than the higher utility rates. Twenty-two states and the District of Columbia already don't tax equipment purchases, and Tennessee is one of only eight states that assess legacy telephone companies at higher rates for property tax purposes, although these companies are partially reimbursed by the state's ad valorem tax reduction fund. But eliminating the sales tax on broadband equipment would reduce state revenue by approximately \$45.5 million per year and local revenue by approximately \$16.3 million per year according to the Tennessee Department of Revenue, and assessing legacy telephone companies at lower rates for property tax purposes would cost local governments more than \$16 million per year according to the Tennessee Comptroller of the Treasury. Moreover, neither approach is targeted to increase broadband investment in unserved and underserved areas.

Instead, Tennessee could offer credits against franchise and excise taxes for broadband infrastructure investments, and target improvements to unserved and underserved areas by giving larger credits for investments in those unserved and underserved areas. Mississippi has a similar tax credit against franchise and excise taxes for broadband infrastructure investment that provides larger credits for investments in regions of the state that have lower levels of economic development, while Georgia offers credits against corporate income taxes to providers that expand their networks, also targeting larger credits to investments in less developed areas. As is done with other tax credit programs such as the low-income housing tax credit, the state could cap the amount of credits available statewide per year and use competitive application processes to award credits.

Lowering Local Regulatory Hurdles

Local governments already have several options for expanding broadband coverage in their jurisdictions by reducing regulatory burdens on providers seeking to expand their networks. Access to rights of way is governed by local permitting processes that can delay projects and increase costs, and zoning regulations effectively prevent wireless infrastructure from being built in certain communities. Controlling access to rights of way and regulating land use through zoning are vital local government functions, but some communities may find they can attract private investment to expand coverage by streamlining local regulatory processes. *To assist communities that want to streamline local regulations, Tennessee could, like Indiana and Wisconsin, designate communities that adopt a checklist of permitting and zoning procedures as "broadband ready communities" to signal providers that they have removed regulatory barriers to broadband investment.*

Pole attachment fees may also affect the ability of providers to expand service in some In particular, the new formula for calculating these fees adopted by the areas. Tennessee Valley Authority (TVA) in February 2016 may nearly double the current median fee charged by the utilities and cooperatives that TVA serves and will apply to most of the utility poles in Tennessee. TVA's formula also results in higher pole attachment fees than would be charged under FCC guidelines for poles owned by forprofit utilities. The differences can be several orders of magnitude and results because TVA and the FCC have divergent goals when regulating pole attachments. TVA's statutory mandate is to provide its service area with electricity at rates as low as In contrast, the FCC's guidelines are based on its goal of "promoting feasible. consistent, cross-industry attachment rates that encourage deployment and adoption of broadband internet access services." Tennessee could attempt to legislate the pole attachment fees charged by municipal utilities and electric cooperatives in the state. But because of TVA's authority to regulate the utilities and cooperatives it serves, Tennessee likely lacks authority to override TVA's formula according to a 2014 opinion by the state's attorney general.

The opinion says that

[r]egulation by the State of the rates, terms, and conditions of pole attachments of the TVA's distributors is not, currently, clearly preempted by the TVA Act, provided that State regulation does not affect either those distributors' rates for electric power or their ability to comply with their agreements with the TVA. If the TVA were to assert its discretionary control over the rates and revenues of its distributors in a manner that directly affected pole attachments, regulation by the State would likely be preempted. (emphasis added)

Municipal Utilities and Electric Cooperatives

Municipalities with electric systems are authorized to provide broadband within their electric service areas by Tennessee Code Annotated, Section 7-52-601 et seq., and ten currently do so. Senate Bill 1134 by Senator Janice Bowling and House Bill 1303 by Representative Kevin Brooks in the 109th General Assembly would have removed the territorial restriction on municipal broadband providers. But municipalities that build broadband infrastructure outside of their electric service areas and taxing jurisdictions put electric ratepayers and municipal taxpayers at risk in the event that they are unable to earn enough revenue from subscribers to make debt payments on bonds issued to expand their systems. Moreover, Morristown Utilities, which is one of two systems allowed to provide broadband outside its electric service area under state law, has not chosen to expand service beyond a few communities because of the cost of doing so. The other system, Covington, has since sold its network.

Electric cooperatives have helped expand broadband access in rural areas in other states by building their own networks and serving as retail internet service providers. As non-profit corporations, electric cooperatives can make a business case for serving areas with lower population densities and therefore lower returns on investment than forprofit providers. But electric cooperatives are not currently authorized to provide retail broadband service under Tennessee law. Although existing telephone cooperatives are allowed to provide broadband and do in many rural areas, their service territories do not extend as far as those of the state's electric cooperatives. The state could simply authorize electric cooperatives to provide retail broadband service in their electric service areas, but this would require them to build their own central office facilities, which would likely be cost prohibitive for many cooperatives.

A better option would be to allow the state's electric cooperatives to partner with existing providers, including municipal providers, to provide broadband service in the cooperatives' electric service areas. Municipal utilities in these partnerships would be forbidden from issuing bonds to fund the construction of broadband networks outside their electric service areas, but they could use their existing central office facilities—which already have excess capacity—to operate the electric cooperatives' networks as wholesalers. Electric cooperatives would build and maintain the network infrastructure inside their electric service areas and function as retail internet service providers. Although municipal utilities are authorized to provide telecommunications

services outside of their electric service areas, wholesale broadband service is not explicitly included in the definition of telecommunications in state law. According to a 2014 opinion of the Tennessee Attorney General on whether electric cooperatives can provide retail broadband service,

[t]he term "telecommunications" does not inherently include Internet service. . . . Unless the term "telecommunications" is expressly defined to include Internet services, therefore, that term cannot be construed as including such services.

Public Private Partnerships

Public private partnerships with existing providers can offer local governments a more active role in expanding broadband coverage in their communities. But they are not without risk. Memphis Networx, a partnership between the city's electric system and private investors to build a network for providing wholesale broadband service, failed because it could not sign up retail providers to offer service over its network. A wholesale network in Provo, Utah, also failed because the city's private sector retail partner did not generate enough revenue to make debt payments. Similarly, a partnership involving the town of Monticello, Minnesota, failed because it could not compete against an incumbent provider that was able to reduce its rates below the cost of providing service.

Tennessee Code Annotated, Section 7-59-316, authorizes local governments, municipal utilities, and cooperatives, including electric cooperatives, to form joint ventures with existing providers to expand coverage but only within unserved areas that have been developed for residential use for five years, are outside of an existing cable franchise area, and which no other provider intends to serve. No one has set up a joint venture under this law according to TRA.

Strategic Cooperation

Local planning and coordination with and among existing state agencies will be essential for increasing both adoption and access in Tennessee. Local governments are best situated to determine their communities' needs, especially for adoption programs. Connected Tennessee provided assistance to communities in developing local adoption and access plans before its funding ran out. Community plans can determine target populations for adoption programs and the most appropriate strategies for expanding coverage.

Several states have created separate broadband offices to coordinate access and adoption strategies. While this approach can enable better coordination, it can create

duplication, add complexity to decision making, and add to the cost of governing. Fortunately, this type of strategic coordination can be accomplished without having to create any new state agencies or offices. *Tennessee could coordinate its broadband efforts using a standing working group made up of state and local officials, representatives of broadband providers, and representatives of the many non-profit organizations working to increase internet connectivity.* An example of such a work group can be found with the state's Basic Education Program Review Committee, which meets periodically to help the administration and legislature set education funding priorities.

The state could also include broadband as part of its annual infrastructure needs survey. By reporting broadband as a separate type within the transportation and other utilities category, the state can better calculate what the cost of meeting its broadband infrastructure needs are for the next five years.

Toward Universal Broadband Adoption and Service in Tennessee

Broadband—high-speed internet service—has become a necessity in the 21st century for supporting economic development, agriculture, and access to educational opportunities and quality health care. Internet service of ten megabits per second download and one megabit per second upload meets the needs of most individual residential users performing single tasks. More than 93% of Tennesseans live in areas where providers report offering wireline or fixed wireless internet of at least 10/1. While this service is enough for most individuals, it is not enough for all users or tasks, and as a result, the FCC defines broadband as a service of at least 25 megabits per second download and three megabits per second upload. Even 25/3 isn't enough for some businesses and industries, and the FCC recommends connections of at least 100 megabits per second for schools and libraries depending on the size of the populations they serve. Fortunately, 89% of Tennesseans live in areas where providers report offering wireline or fixed wireless internet that meets the FCC's broadband standard of 25/3. But the availability of 25/3 service is still limited in many rural communities. Moreover, only 40% of households with access to 25/3 service have chosen to adopt it. Because of this, at TACIR's June 2015 meeting, Chairman Mark Norris' requested the Commission study ways to improve broadband availability and adoption in Tennessee (appendixes A and B). Fortunately, there are already several government and private initiatives to increase rates of broadband adoption and expand coverage.

Broadband is a Critical Enabler for Economic Growth

Broadband is synonymous with improved standards of living and economic development. There is a general consensus among government officials and the private sector that increasing broadband use by encouraging widespread adoption and improving access in unserved and underserved areas is essential today. Broadband is a "critical enabler" that "supports economic growth through innovation and productivity," according to the US Telecom Association.⁶ Similarly, the Federal Communications Commission (FCC), in its 2010 National Broadband Plan, calls broadband

a platform to create today's high-performance America — an America of universal opportunity and unceasing innovation, an America that can continue to lead the global economy, an America with world-leading,

⁶ US Telecom Association 2013.

broadband-enabled health care, education, energy, job training, civic engagement, government performance and public safety.⁷

Without broadband, according to the Institute for Local Self Reliance, a non-profit that advocates for community development, "businesses wither, students are at a disadvantage, economies become less competitive, and home values decline."⁸ Particularly for economic development, education, health, and agriculture, broadband is an increasingly important utility.

In part because of its increasing importance to everyday life, comparisons are often made between broadband and the expansion of electric service in the twentieth century.⁹ While similarities do exist, comparisons between the two are imperfect. In particular, the expansion of electric service, unlike broadband, occurred within protected markets. While natural gas and oil were available for residential, commercial, and industrial energy use at midcentury, electric utilities were granted local monopolies that protected them from competition with other electric providers. In contrast, the Federal Telecommunications Act of 1996 directs the FCC and the states to

encourage the deployment on a reasonable and timely basis of advanced telecommunications capability to all Americans (including, in particular, elementary and secondary schools and classrooms) by utilizing . . . measures that promote competition in the local telecommunications market, or other regulating methods that remove barriers to infrastructure investment.¹⁰

Economic development depends on broadband.

Broadband is necessary for most communities looking to secure their economic futures. It helps local businesses grow in competitive markets, and it provides access to resources that help workers develop the skills they need to succeed. Communities that lack broadband infrastructure have difficulty attracting and retaining industries as well as recruiting skilled workers. According to the Federal Communications Commission's (FCC) 2010 National Broadband Plan,

⁷ Federal Communications Commission 2010a.

⁸ Mitchell 2012.

⁹ Tennessee Department of Economic and Community Development 2016; and Mitchell 2012.

¹⁰ Federal Telecommunications Act of 1996, Public Law 104-104, Section 706(a); also at 47 US Code 1302(a).

Broadband and the Internet make it possible for small businesses to reach new markets and improve their business processes. They have also become a critical pathway for individuals to gain skills and access careers. And it is a core infrastructure component for local communities seeking to attract new industries and skilled work forces. As a result, small businesses, workers, and communities must have the broadband infrastructure, training and tools to participate and compete in a changing economy.¹¹

Recent research has found correlations between broadband and local economic growth. While existing studies do not demonstrate causal relationships between either broadband access or adoption and local economies, they do show that increases in access and adoption are associated with gains for communities and individuals, particularly in rural areas.¹² Broadband adoption rates above 60% are associated with greater growth in household income in counties with less than 50,000 people where fewer than 25% of residents commute to a neighboring city. These relatively rural counties with high adoption rates also had significantly lower growth in unemployment than similar counties with lower adoption rates.¹³

In addition to adoption, the expansion of broadband access at the local level is associated with increases in employment, especially in technology intensive industries such as information and finance.¹⁴ Other studies show that rural communities that received broadband access earlier than their peers had higher increases both in private earnings and in the number of non-farm proprietors.¹⁵

Businesses consider broadband infrastructure when determining where to locate. Access to broadband is just as necessary in the site selection process as access to water, sewer, power, and transportation for many industries according to economic development professionals. Communities are unlikely to win projects because of broadband access alone. But the absence of broadband is enough to remove them from

¹⁵ Kolko 2012.

¹¹ Federal Communications Commission 2010a.

¹² Whitacre et al. 2014.

¹³ Whitacre et al. 2014.

¹⁴ Whitacre et al. 2014.

consideration.¹⁶ Almost 45% of development agencies that participated in a recent Tennessee Department of Economic and Community Development (ECD) survey reported that businesses either frequently or occasionally chose not to locate in their communities because of insufficient broadband.¹⁷ Businesses that chose to participate in ECD's survey also reported that access to broadband affected their location decisions. More than one third said broadband was essential for selecting their location, and more than half said it was essential for remaining in their current location.¹⁸

Broadband is a vital resource in education.

Students and teachers need access to broadband inside and outside the classroom to take advantage of educational opportunities. According to the State Educational Technology Directors Association, a non-profit organization dedicated to improving education through technology policy and practice,

broadband has become *the* enabling technology of modern learning environments. It is the medium through which educators are expanding the very boundaries of the classroom. A broadband Internet connection makes it possible for educators and students to access innovative tools and resources and to collaborate and interact with experts worldwide. It is now a basic requirement of learning environments that has become essential for educators, students, and administrators. Fast, always-on connections make it practical to tap into dynamic online content; to take advantage of evolving collaboration technologies; to provide self-directed and self-paced programs; to support mobility with anywhere, anytime learning; to enable time-saving and cost-effective professional development opportunities; and to leverage the numerous advantages of content, applications, and services delivered over cloud-based computing systems.¹⁹

Broadband will only become more important as schools move toward educational models that emphasize personalized learning, which usually involves tailoring

¹⁶ Telephone interview with Clay Walker, chief executive officer, Networks Sullivan Partnership, July 26, 2016; and telephone interview with Don Hurst, business development consultant, Tennessee Department of Economic and Community Development, July 26, 2016.

¹⁷ Tennessee Department of Economic and Community Development 2016.

¹⁸ Tennessee Department of Economic and Community Development 2016.

¹⁹ Fox et al. 2012.

instruction to individual students.²⁰ The wide array of educational resources that broadband places at students' and teachers' fingertips facilitate this customizable approach to education.

Moreover, broadband increases distance learning opportunities by providing access to video lectures and the ability to participate remotely in classroom discussions. Distance learning programs allow students to take courses that would not otherwise be available to them. In a 2014 report on distance learning in southwest Tennessee, the US Department of Education's Institute of Education Sciences says that

by allowing schools to pool teaching resources and share courses, [distance learning] can be especially useful in rural schools that do not always have enough students to form a full class. If two (or more) schools share a course, students at both schools can take a class that neither school might otherwise have been able to offer.²¹

Working adults and those who cannot travel also benefit from the distance learning opportunities provided by broadband. Tennessee's colleges and universities as well as those in other states offer a variety of online degree and certification programs. These programs can help individuals obtain the skills they need to advance their careers or find new employment.

Broadband's benefits extend to teachers and parents. The internet provides teachers with access to professional development opportunities, and it makes it easier for them to share resources. Broadband can also help parents stay more involved in their children's education. According to a 2015 report by Education Superhighway, a non-profit focused on upgrading internet access in schools,

Teachers now have access to an unprecedented library of professional development tools, the ability to share resources with other educators across the country, and tools that help with classroom management and standards-based academic data tracking. Additionally, the expansion of technology in classrooms allows parents to be more involved than ever with their children's academics through tools such as online grade books, real-time behavioral and academic progress reports, and parent/teacher

²⁰ Fox and Jones 2016.

²¹ Holian et al. 2014.

conferences via streaming video that can take place more often and with less coordination. $^{\rm 22}$

Broadband increasingly touches all aspects of education. It is a vital resource for students, teachers, and parents as instruction and schoolwork move online, and it improves access to educational opportunities, especially in rural areas.

Broadband supports advances in health care.

Patients and healthcare professionals both benefit from broadband's ability to support several applications of telemedicine, including the use of electronic health records (EHR), video consultation, and remote patient monitoring. According to the US Government Accountability Office's (GAO) report on the FCC's management of its rural health care program,

Telemedicine technologies can allow rural patients to receive, through remote access, medical diagnosis or patient care, often from specialists who are located in urban areas or university hospitals. Increased use of video consultation, remote patient monitoring, and electronic health records enabled by telemedicine technologies hold the promise of improving health care quality, safety, and efficiency. . . . Access to reasonably priced telecommunications services and Internet access services affords rural health care providers the ability to provide important telemedicine technologies that can improve the care of patients while maximizing limited resources.²³

By facilitating these different applications of telemedicine, broadband improves access to efficient, high-quality health care. Electronic health records help doctors and nurses access and manage patient information, while video consultations provide access to specialists and save patients time, especially in rural areas, and remote patient monitoring can reduce hospital readmissions. The FCC's 2010 National Broadband Plan further describes the telemedicine related benefits of broadband:

Broadband and Electronic Health Records

Physicians report that electronic health records improve patient care in many ways. The e-prescribing component of EHRs helps avert known

²² Education Superhighway 2015.

²³ US Government Accountability Office 2010.

drug allergic reactions and potentially dangerous drug interactions, while facilitating the ordering of laboratory tests and reducing redundancy and errors. EHRs also provide easier access to critical laboratory information and enhance preventive care. For example, influenza and pneumonia vaccination reminders displayed to clinicians during a patient visit could play a part in saving up to 39,000 lives a year.

According to one study often cited, electronic health record systems have the potential to generate net savings of \$371 billion for hospitals and \$142 billion for physician practices from safety and efficiency gains over 15 years. Potential savings from preventing disease and better managing chronic conditions could double these estimates.

Hosted EHR solutions tend to be more affordable and easier-to-manage alternatives for small physician practices and clinics. In certain settings, they cost on average 20% less than on-site solutions, reduce the need for internal IT expertise and provide timely updates to clinical decisionsupport tools (e.g., drug interaction references and recommended care guidelines).

Broadband and Video Consultation

Video consultation is especially beneficial for extending the reach of under-staffed specialties to patients residing in rural areas, Tribal lands and health professional shortage areas (HPSAs). For example, the American Heart Association and American Stroke Association recommend use of video consultation technology for stroke patients to help overcome the dearth of neurologists and to make decisions about whether to deliver the life-saving, clot-busting drug known as tPA.

In addition to increasing access to otherwise unavailable care, video consultations combined with store-and-forward technologies (e.g., sending images to a specialist at night, as opposed to obtaining a diagnosis during a patient's visit) could lead to significant cost savings from not having to transport patients. Avoiding costs from moving patients from correctional facilities and nursing homes to emergency departments and physician offices, or from one emergency department to another, could result in \$1.2 billion in annual savings.

Video consultation and remote access to patient data may also be critical during pandemic situations. If hospitals are at capacity or if isolation protocols are necessary to prevent the spread of infection, these technologies can help health care providers assist more patients and help patients avoid public areas.

Broadband and Remote Patient Monitoring

Remote patient monitoring enables early detection of health problems, usually before the onset of noticeable symptoms. Earlier detection allows earlier treatment and, therefore, better outcomes. For example, after an initial hospitalization for heart failure, 60% of patients are readmitted at least once within six to nine months. If a congestive heart failure patient has a common problem indicator, such as increase in weight or a change in fluid status, a monitoring system instantly alerts the clinician who can adjust medications, thereby averting a hospital readmission. Estimates indicate that remote monitoring could generate net savings of \$197 billion over 25 years from just four chronic conditions.²⁴

The evolution of health care in the 21st century relies on broadband. Without broadband, the efficient exchange of patient information and the removal of geographic barriers to quality care would not be possible.²⁵

Agriculture increasingly relies on connectivity provided by broadband.

As the number of devices that are connected to the internet increases, the need for reliable high-speed connections will only grow. This is especially true in agriculture where increased connectivity allows farmers to improve their operations according to comments of the Tennessee Farm Bureau Federation at the Commission's October 2015 meeting.²⁶ Wireless sensors located in fields and on drones allow farmers to monitor soil conditions as well as the health of crops and livestock.²⁷ When combined with real-time weather data, farmers can analyze the information collected from these sensors to determine precise amounts of nutrients, water, seed, and pesticide needed to maximize yields.²⁸ Sensors on farm equipment can report mechanical problems and can be used in conjunction with GPS systems to ensure that tractors and combines are driven on

²⁴ Federal Communications Commission 2010a.

²⁵ Federal Communications Commission 2010a.

²⁶ Tennessee Farm Bureau Federation 2015.

²⁷ Long 2015.

²⁸ Tennessee Farm Bureau Federation 2015.

precise routes through fields, allowing farmers to reduce the spacing between crops so that more can be planted per acre.²⁹ These sensors all rely on broadband to transmit and receive information, and broadband is also necessary for farmers to download the data that these sensors produce so that they can be analyzed. The gains in operational efficiency that broadband supports are necessary for farmers to remain competitive in global agriculture markets according to Tennessee Farm Bureau.³⁰

Broadband is Defined by Users' Needs

Broadband is high-speed internet service that "enables users to originate and receive high-quality voice, data, graphics, and video" according to the Federal Communications Commission (FCC).³¹ Speed is affected both by capacity and by the amount of time it takes data to travel from one end of a network connection to another, both of which are dependent on the wired and wireless technologies used to provide service. But regardless of technology, whether a network connection's speed is fast enough to support broadband quality service is largely dependent on the activities for which it is used and the number of individuals using it.

Capacity of 10 megabits per second download and 1 megabit per second upload is the bare minimum for broadband.

Much like highways, internet networks have limited capacities. Only so many vehicles can pass through a section of road in a given amount of time, and only so much information can be transmitted over internet networks. Moreover, just as surface streets and interstates have different capacities and just as traffic at any point between two locations will slow travel times regardless of whether it occurs on a two-lane road or an eight-lane highway, the limited capacities of internet networks can slow the transmission of information regardless of whether the source of a bottleneck is in a user's local network or the regional, national, and international networks that form the infrastructural backbone of the internet.

A network's capacity is the amount of data measured in binary units of computer code called bits that it can send or receive per second. Every image, every piece of text, audio, or video sent or received over the internet is transmitted as a string of bits—ones

²⁹ Long 2015.

³⁰ Tennessee Farm Bureau Federation 2015.

³¹ Federal Communications Commission 2015d.

and zeroes—that eventually get translated into what we see and hear.³² While individual file sizes are usually listed in bytes, a byte is just another measure of the number of bits that make up a file—one byte is equal to eight bits. Smaller files, such as simple emails and text-only webpages, may be made up of several thousand bits; large files, such as feature length movies and complex radiological image collections, may be several billion (see table 1). The number of bits per second that can be transmitted over a network affects the amount of time it takes to access websites and send or receive files, such as emails and pictures, and it affects the quality of tasks that involve streaming data continuously, such as watching videos or teleconferencing.

For networks to provide broadband, they must have capacities large enough to support users' needs for receiving and sending high-quality video, audio, text, and graphics. Networks have separate capacities for downloading—receiving information from the internet—and uploading—sending information to the internet. Residential users in particular typically require larger capacities for downloading than uploading. According to the FCC, "although . . . in the future applications may require higher upload speeds or speeds that are more symmetric with download speeds, nothing in the record or the market convinces us that such need is imminent."³³

The minimum download capacity necessary to provide broadband is ten megabits per second—one megabit is one million bits. Capacities greater than ten megabits per second provide little noticeable improvement when accessing websites. According to the FCC,

beyond 15 megabits per second, performance increases for basic web browsing diminish dramatically. The data indicate that a consumer subscribing to a 10 megabits per second speed tier is unlikely to experience a significant performance increase in basic web browsing e.g., accessing web pages, but not streaming video or using other highbandwidth applications such as video chat — by moving to a higher speed tier.³⁴

At ten megabits per second, small files less than one megabyte in size, such as text-only emails and emails with small attachments, download in less than one second, and moderately sized files of around 40 megabytes, such as a photo album with

³² EURIM 1999.

³³ Federal Communications Commission 2015d.

³⁴ Federal Communications Commission 2014b.

approximately 20 pictures, download in less than one minute. See table 1 and appendixes C and D.

Moreover, users can watch high definition videos and participate in teleconferencing with download capacities of ten megabits per second. Major online video providers recommend around five or six megabits per second for viewing high definition videos, while for standard definition, they recommend two or three megabits per second.³⁵ The calling service Skype recommends a minimum of only 0.3 megabits per second for individual video calls; it recommends two megabits per second for three-person video conferences and eight megabits per second for video conferences with at least seven people.³⁶

The minimum upload capacity for broadband is one megabit per second. Small files such as emails will still upload in a matter of seconds. And according to the FCC, "most broadband services require relatively low upload speeds."³⁷ While video conferencing does use a network's upload capacity, Skype only recommends users have more than one megabit per second upload for high-definition service.³⁸ See table 1.



³⁸ Skype 2016.

³⁵ Netflix "Internet Connection Speed Requirements"; Apple 2016.

³⁶ Skype 2016.

³⁷ Federal Communications Commission 2015d.

Table 1. Time Required to Perform Various Internet Tasks Depending on ConnectionCapacity

Ту	vpe of File	Bytes	5Mbps	10Mbps	25Mbps	100Mbps	1Gbps	10Gbps
•	Text e-mail without attachments Web browsing E-mail with large attachments or graphics Download small files (e.g., a 50-page text document with limited graphics)	1MB	1.6sec	<1sec	<1sec	<1sec	<1sec	<1sec
•	Download large files (e.g., a 50- page text document with graphics)	2MB	3.2sec	1.6sec	<1sec	<1sec	<1sec	<1sec
•	3 minute song	5MB	8sec	4sec	1.6sec	<1sec	<1sec	<1sec
•	Music files Trailer or short video Complete website Hand MRI scan	10MB	16sec	8sec	3.2sec	<1sec	<1sec	<1sec
•	20 Photographs	40MB	1min	32sec	12.8sec	3.2sec	<1sec	<1sec
• • •	Photo or music album Operating System software update Head, cardiac or abdomen PET MRI or CT scan	100MB	3mins	1min	32secs	8secs	<1sec	<1sec
•	5 minute video	200MB	5mins	3mins	1min	16secs	1.6secs	<1sec
•	1 hour movie or TV show Upload videos and presentations 200 image CT scan	1GB	27mins	13mins	5mins	1mins	8secs	<1sec
•	Windows 10 download	3GB	1hr	40mins	16mins	4mins	24secs	2.4secs
•	Daily incremental server backup	20GB	9hrs	4hrs	2hrs	27mins	3mins	16secs
•	Audio/movie collection PC or server backup	1TB	19days	9days	4days	22hrs	2hrs	13mins
•	Research file collection, Hospital or laboratory image collection	1PB	51yrs	25yrs	10yrs	3yrs	93days	9days

Note: Times are for one user performing one task at a time. Above one minute, times are rounded are rounded to nearest minute, day, or year.

Source: Hazlewood and Mezzacappa 2016 (see appendix C); Columbia Telecommunications Corporation 2010 (see appendix D); and Executive Office of the President 2015.

The FCC uses ten megabits per second download and one megabit per second upload (10/1) as the minimum standard for several of its subsidy programs, including the Connect America Fund grant program and the Lifeline program. The Lifeline program provides discounts to consumers on their monthly service plans. To be eligible for discounts under the program, service plans for fixed broadband must have capacities of at least 10/1.³⁹ The Connect America Fund provides grants to providers to subsidize the cost of expanding coverage in high-cost areas. Providers are required to use funds to offer service of at least 10/1 in areas where it is not available. This will ensure that these high-cost areas receive broadband service that is at least "reasonably comparable" in terms of capacity to areas that already have access to broadband, according to the FCC.⁴⁰

Communities need at least 25 megabits per second download and 3 megabits per second upload to take full advantage of broadband.

While 10/1 capacity supports most individual tasks that residential users perform, communities without access to higher capacities are underserved. Networks are often shared among multiple users, and individuals often use the internet for more than one task at once.⁴¹ Capacity is shared among all those simultaneously using a network and their tasks. According to the FCC,

a benchmark of 25 [megabits per second download] and 3 [megabits per second upload] is better suited than a benchmark of 10 Mbps/1 Mbps for evaluating whether a household has access to advanced services. When we look at providers' statements about what bandwidth is necessary to use particular services, and when we take into account that most households include more than two people, that household members routinely use multiple broadband services simultaneously, and that even a single person often uses more than one broadband service at the same time, we find that service of at least 25 Mbps/3 Mbps is the best speed by which to assess broadband availability. While 10 Mbps/1 Mbps suffices for many basic household uses . . . it is not adequate for all household broadband needs.⁴²

³⁹ Federal Communications Commission 2016g.

⁴⁰ Federal Communications Commission 2014a.

⁴¹ Federal Communications Commission 2015d.

⁴² Federal Communications Commission 2015d.

Communities with access to capacities of at least 25/3 are better able to support local businesses' needs. Almost 25% of businesses surveyed by the US Small Business Administration in 2010 said they need more than ten megabits per second, and almost half said they want more than ten megabits per second.⁴³ Small businesses also "tend to subscribe to mass market broadband service," according to the FCC, rather than contract for specific broadband needs like a large industry might.⁴⁴ Tennesseans who operate businesses out of their homes—including 9,815 firms with almost 28,000 employees—will also benefit from higher capacity service.⁴⁵

Larger users, including industries and anchor institutions such as hospitals, schools, and libraries, need higher capacities than even 25/3. Industrial users and hospitals need high capacities to transfer large files in reasonable amounts of time. A collection of 200 radiological images that might be as big as one gigabyte—1,000 megabytes—would take more than ten minutes to download or upload over a ten megabits per second capacity network compared with approximately ten seconds over network with a capacity of one gigabit per second—a gigabit is 1,000 megabits. Similarly, backing up all of an industry's files, which might total one terabyte in size—a terabyte is one million megabytes—would take nine days over a network with a capacity of ten megabits per second compared with only two hours over a one gigabit per second network. See table 1 and appendixes C and D.

Schools and libraries also need higher capacity networks to support multiple users at once. The FCC recommends that schools have networks with capacities of 100 megabits per second per 1,000 students and staff in the short term with a long term goal of one gigabit per second per 1,000 students and staff. Similarly, the FCC adopted the American Library Association's targets that all libraries serving fewer than 50,000 patrons have networks with capacities of at least 100 megabits per second and that all libraries serving more than 50,000 patrons have networks with capacities of one gigabit per second.⁴⁶

⁴³ Columbia Telecommunications Corporation 2010.

⁴⁴ Federal Communications Commission 2016f.

⁴⁵ US Department of Commerce, Bureau of the Census 2014.

⁴⁶ Federal Communications Commission 2015d.

Lag also affects whether internet service is fast enough to qualify as broadband.

In addition to capacity, speed is affected by the amount of time it takes signals to travel from one end of a network to another or from one user's device to another. The lag between when a signal is sent and received—commonly referred to as latency—is usually measured in thousandths of second—milliseconds. Lag, according to the FCC, "may affect the perceived quality of highly interactive applications such as phone calls over the Internet, video chat, or online multiplayer games."⁴⁷ It can render an internet connection too slow to support tasks that require real-time communication, including voice calling, even if it has enough capacity to support them. Lag times of even one fifth of a second can be unacceptable for calls according to Skype.⁴⁸

Technology for providing broadband continues to evolve.

Broadband is provided using a variety of networks and technologies. The local networks that serve individual communities are connected to form regional, national, and international networks that make the internet what it is: a network of networks that connects users to facilitate communication and the flow of information. In general, these networks can be broken into four segments, including

- backbone,
- middle mile,
- last mile, and
- last 100 feet.49

As described by Charles Elderling, an engineer with more than 20 years of experience in telecommunications, in *Communications Deregulation and FCC Reform: Finishing the Job*,

the backbone segment provides for long-distance, high capacity, highspeed transfers of data.... Investment in these facilities has been significant, with the result that capacity has been consistently able to keep pace with demand, at least in major metropolitan areas. These facilities rely mainly on fiber optic cables, but they make use of terrestrial wireless and satellite-based systems as well. Although backbone congestion does

⁴⁷ Federal Communications Commission 2016f.

⁴⁸ Skype 2011.

⁴⁹ Elderling 2001.

occur, there is, in general, no lack of optical bandwidth or competitive transport services.

Middle mile segments can range from a few miles to a few hundred miles. They are most often constructed of fiber optic lines but can make use of microwave and satellite transmissions as well. These types of segments were originally built by telephone and cable companies for ordinary telephony or cable television delivery service. In the traditional telecommunications companies, these segments have served to connect main offices or, in industry parlance, PoP (Points of Presence) to the backbone network. . . .

The remaining segments, the last mile and the last 100 feet, are the segments in which considerable investments are required to support broadband. This is also where broadband delivery strategies diverge.⁵⁰

Local broadband networks—the so-called last mile and last 100 feet of a network—provide service to end-users via a variety of technologies, including

- copper wires originally for telephone service,
- coaxial cables originally for television service,
- fiber-optic cables, and
- wireless transmitters and receivers both terrestrial-based and satellite.

These technologies support different network infrastructures. Copper telephone wires support Digital Subscriber Line (DSL) internet services offered by telephone companies, while coaxial cables support cable modem services offered by cable television providers. Fiber-optic cables are used to provide service directly to customer premises by some providers but can also be used to increase the capacities of DSL networks and cable modem networks, though in these hybrid networks the final connection to subscribers is still made over copper wires or coaxial cables. Wireless networks include satellite service as well as terrestrial-based services such as fixed wireless, which provides internet to specific locations, and mobile wireless, which provides service directly to phones and other devices. See appendix E.

Each of these network infrastructures and technologies has different physical properties and technical specifications that affect performance, but they are all capable of

⁵⁰ Elderling 2001.

supporting internet service. LinkIDAHO, the state of Idaho's broadband mapping and planning initiative, describes each type of broadband network:

Digital Subscriber Line (DSL)

Digital Subscriber Line (DSL) has been the primary broadband technology employed by telephone companies (common carriers) for a number of years because it makes good use of existing dedicated telephone lines (typically copper). With DSL, a single telephone line is used to deliver both voice and high-speed data transmission. Providing two (2) services over a single (1) line is possible because the data transmission takes place over a different (higher) frequency than the voice service.

There are a number of variations or versions of DSL in the market (e.g., SDSL, ADSL, VDSL, etc.) The most common and less expensive version of DSL is Asymmetric Digital Subscriber Line (ADSL). As the name implies, this 'asymmetric' service provides download speeds that are different than the upload speeds. Download speeds are higher than upload speeds. Other versions of DSL include a symmetric version (SDSL) where the upload and download speeds are the same...

Using up to 7 different frequencies, very-high-bitrate DSL (VDSL or VHDSL) is one of the newer DSL technologies providing faster data transmission . . . With these faster speeds, VDSL is capable of supporting high bandwidth applications such as HDTV, as well as telephone services (Voice over Internet Protocol, or VoIP) and general Internet access, over a single connection.

As for speeds realized by DSL customers, the defining issue is distance from the telephone company's central office (CO). Due to electrical resistance in the telephone wire, the farther a customer is from the CO, the weaker the signal—and therefore the slower the speed. It is commonly accepted with ADSL technology that broadband speeds . . . can be achieved up to approximately 10,000 feet (2 miles) from the nearest CO, although other factors such as wireline interference and network traffic can impact the speed consumers actually experience. Between 10,000 and 16,000 feet, speeds fall steadily to the point where they begin to match dial-up Internet service. Most customers cannot receive DSL if they live more than 16,000 feet (3 miles) from the nearest CO.

Cable Modem

As the name suggests, cable broadband uses the cable television infrastructure. Strategically cable access is similar to the DSL approach used by telephone companies — the difference is that cable service makes good use of the cable TV company's coaxial cable existing network while DSL service leverages an existing telephone company's plant. The connections between the cable company office (called the 'headend' as opposed to the Central Office in a telephone company) and the customer's premise is either a pure cable run or in more modern networks what's called a hybrid fiber coaxial (HFC) facility (i.e., a network that uses both fiber and coaxial lines).

In discussions regarding cable broadband, you'll often hear the term DOCSIS. Data over Cable Service Interface Specification (DOCSIS) is the international telecommunications standard that permits the addition of high-speed data transfer to an existing Cable TV (CATV) system. Due to the design of coaxial and fiber cable lines, cable speeds tend to be higher than traditional DSL speeds.... The maximum distance from the nearest headend that cable service can be offered is also typically much greater than with DSL service. However, cable lines are not nearly as ubiquitous as telephone lines. There may be installation charges for installing cable to new homes, and some homes may be too far from the nearest cable system for installation to be economically feasible.

Fiber Optics

Fiber optics are strands of optically pure glass that carry digital information as pulses of light. Each glass strand is surrounded by a material that reflects the light back into the glass core and a coating to protect it. Hundreds of thousands of these coated glass strands are bundled together to make the fiber optic cable that delivers the Internet to your home or business. One advantage of fiber optics is higher transmission speeds.

Fiber to the x (FTTx) is a generic term for any broadband network architecture that uses optical fiber to replace all or part of the traditional local loop used for last mile (the connection between the customer and the telephone company, cable company or ISP) transport. The variations (i.e., what the "x" refers to) depend on how far the fiber extends toward the home (or business). For example:

- FTTN (Fiber-to-the-Node): fiber is terminated in a street cabinet up to several kilometers away from the customer premises with the final connection being copper.
- FTTC (Fiber-to-the-Cabinet or Fiber-to-the-Curb): this is very similar to FTTN, but the street cabinet is closer to the user's premises—typically within 300 meters.
- FTTB (Fiber-to-the-Building or Fiber-to-the-Basement): fiber reaches the boundary of the building, such as the basement in a multi-dwelling unit, with the final connection to the individual living space being made via alternative means.
- FTTH (Fiber-to-the-Home): fiber reaches the boundary of the living space, such as a box on the outside wall of a home.
- FTTP (Fiber-to-the Premises): this term is used in several contexts—as a blanket term for both FTTH and FTTB, or where the fiber network includes both homes and small businesses.

With broadband, it's primarily about speed. While the speeds of fiber optic and copper cables are both limited by length (i.e., distance from the central office and/or serving equipment), copper is much more sharply limited in this respect. Therefore, generally the further fiber extends into the network, the higher the resulting end-user (realized) speeds.

Fixed Wireless

In a broad sense, wireless broadband access is either 'fixed' (transmission to/from a specific and stationary or static point) or 'mobile' (transmission to/from a device on the move). Consumer and business-level fixed wireless broadband is typically provided by companies known as Wireless Internet Service Providers (WISPs). WISPs employ networks of radios that transmit and receive broadband signals Some of these radios will be placed on single purpose towers and other high structures (e.g., water towers, buildings, etc.) and some on homes or businesses.

Fixed wireless technology may include commonplace Wi-Fi wireless mesh networking techniques, or proprietary equipment designed to operate over open . . . or licensed frequencies A single radio in the network can serve multiple end users depending on the volume of traffic experienced (bandwidth used) and the provider's oversell ratios. Oversell ratios (a strategy employed in nearly all broadband technologies) simply recognizes the fact that not all users are on the network at the same time. Fixed wireless providers typically operate in rural areas where DSL or cable broadband is not available (although there are exceptions where WISPs are taking advantage of unmet demand and service issues in more urban areas). At some point in their networks, the WISP will aggregate traffic and ultimately connect their radio-based facilities with an existing fiber or copper-based network, thereby gaining access to and from the Internet.

In most cases, fixed wireless access is what's called 'line of sight' in that the transmission is dependent on a clear path from the radio on a home to the radio on the tower. Obstructions in this transmission path (e.g., seasonal foliage) can interrupt service. Fixed Wireless technologies are one of the most rapidly evolving of broadband technologies, with equipment providers announcing increased speed and reception capabilities on a regular basis. When evaluating Fixed Wireless, it's important that people speak with their local provider to understand the capabilities of their current equipment and their plans for upgrading as the technology improves.

Mobile Wireless or Cellular Broadband

Mobile / cellular broadband covers a range of technologies employed by the likes of AT&T and Verizon Wireless to provide high-speed connections to end-user devices that are typically used on the move (e.g., smart phones, iPads, etc.).

Through the recent past, there have been two competing approaches to delivering mobile broadband service: Global System for Mobile Communications (GSM) and Code Division Multiple Access (CDMA). GSM dominates the market outside the US. Domestic CDMA carriers include Verizon and Sprint and whoever uses their networks (e.g., Virgin, Boost). Our GSM carriers include AT&T and T-Mobile and whoever uses their networks. There are also several smaller cellular companies on both networks.

Both of these technologies continue to evolve into higher speeds. An example in the GSM world is HSPA (High Speed Packet Access). In the CDMA world, an example is EVDO (Evolution, Data Only or Evolution, Data Optimized). Both continue to develop faster networks. These faster networks are often referred to as 3G or the most recent development, 4G,

which include LTE (Long Term Evolution) and WiMAX (both under the umbrella of Orthogonal Frequency Division Multiplexing (OFDM—a technique for transmitting large amounts of digital data over a radio wave). The "G" simply stands for the 3rd or 4th "generation" of these broadband cellular networks. . . . However, even within the 3G and 4G categories, there are several "revisions" of the core technology with speeds and coverage constantly improving.

Satellite

You will typically find satellite broadband access in our rural areas where other technologies have not yet been deployed due to cost and/or insufficient demand. Satellite Internet is provided through low earth orbit (LEO) satellites. Different types of satellite systems have different features and technical limitations, which can greatly affect their usefulness and performance in specific applications. . . . Satellite broadband, because signals have to travel so far, also have much longer latency rates than other broadband technologies. In addition, reliability is also questionable in bad weather (e.g., rain fade) or during sunspot activity.⁵¹

All of these technologies and networks are capable of providing 10/1 service, though their maximum capacities differ. The latest advances in DSL can provide capacities of more than 300 megabits per second but only if the distance that signals travel over copper wires is less than approximately 330 feet.⁵² Some providers in Tennessee reported offering DSL at capacities well above 25/3 as of December 2015, including several that reported capacities of up to 70 megabits per second download and 6 megabits per second upload or greater for residential customers.⁵³ But, according to the Columbia Telecommunications Corporation,

in systems operated by large telecommunications companies, the average length [over copper wires] is 10,000 feet, corresponding to available DSL speeds between 1.5 Mbps and 6 Mbps. In systems operated by small companies in rural areas, the average length is 20,000 feet, corresponding to maximum speeds below 1.5 Mbps.⁵⁴

⁵¹ LinkIDAHO. "Broadband Types."

⁵² Pfanner and Scaturro 2016; and Columbia Telecommunications Corporation 2014.

⁵³ Federal Communications Commission 2016i.

⁵⁴ Columbia Telecommunications Corporation 2014.

Both cable modem networks and fiber to the premises networks have larger maximum capacities than DSL. The latest cable modem service can provide capacities of at least one gigabit per second download and 35 megabits per second upload,⁵⁵ with the possibility of ten gigabits per second download and upload in the future.⁵⁶ Previous versions of cable modem service can provide capacities of up to 200 megabits per second download and a little more than 100 megabits per second upload. Providers reported offering cable modem service at capacities up to 250 megabits per second download and 20 megabits per second upload for residential customers in Tennessee as of December 2015.⁵⁷ This capacity, however, is "shared by all customers—typically hundreds of homes or businesses—on a particular segment of coaxial cable.... Speeds may decrease during bandwidth 'rush hours' when more users simultaneously use greater amounts of bandwidth."⁵⁸

Fiber to the premises networks can provide ten gigabits per second.⁵⁹ Several providers reported offering fiber to the premises service at capacities up to one gigabit per second download and one gigabit per second upload for residential customers in Tennessee as of December 2015.⁶⁰ At least one provider currently offers fiber service at ten gigabits per second, though it costs \$299 per month.⁶¹

Fixed wireless can also provide capacities of at least 25/3. One fixed wireless provider recently purchased by Google offers service with capacities of up to one gigabit per second to commercial customers and residents of apartment buildings in several urban areas around the United States.⁶² But much like cable, "residents share their building's bandwidth with each other, so performance may not always hit the lofty heights of 100 to 500 megabits per second" according to technology news website Ars Technica.⁶³ While several fixed wireless providers in Tennessee reported offering service with capacities of at least 25/3 to residential customers as of December 2015, capacities up to

- ⁵⁸ Columbia Telecommunications Corporation 2014.
- ⁵⁹ Zager 2015; and Finley 2015.
- ⁶⁰ Federal Communications Commission 2016i.
- ⁶¹ Electric Power Board of Chattanooga 2016.
- 62 Brodkin 2016b.
- 63 Brodkin 2015.

⁵⁵ Brodkin 2016a.

⁵⁶ Hamzeh 2016.

⁵⁷ Federal Communications Commission 2016i.

15 megabits per second download and 3 megabits per second upload were more common. $^{\rm 64}$

Not all broadband technologies provide comparable service.

Satellite internet and mobile wireless are not comparable substitutes for wireline and fixed wireless broadband at this time. Both technologies are improving, and if recent innovations, particularly in mobile wireless, produce real-world results close to what they have in the lab, then they may be able to provide broadband equivalent to wired and fixed wireless technologies in the future. But present lag times for satellite service as well as capacity limitations and lower monthly data caps for both satellite and mobile wireless mean that communities that only have access to these technologies remain underserved.

While satellite internet service providers offer users connections of at least 10/1, they do not offer service of at least 25/3 according to the FCC.⁶⁵ In its 2015 broadband progress report, the FCC says that

satellite service providers today advertise that they offer speeds as high as 15 Mbps/2 Mbps, and likely have not yet deployed 25 Mbps/3 Mbps speeds or higher. Moreover, a large portion of the nation cannot subscribe to the highest speed satellites; the last generation of satellites serves the coasts, but is unavailable in much of the middle of the country.... Satellite capacity constraints may limit the number of subscribers that can subscribe to satellite broadband service.⁶⁶

Satellite service also suffers from lag times that can degrade voice calls and other real time communications uses because of the distance signals must travel to and from the satellite itself.⁶⁷ The average lag time for satellite internet is more than 670 thousandths of a second according to the FCC.⁶⁸ Although this may seem like an insignificant amount of time, it is more than three times Skype's recommended maximum for voice

⁶⁴ Federal Communications Commission 2016i.

⁶⁵ Federal Communications Commission 2016f.

⁶⁶ Federal Communications Commission 2015d.

⁶⁷ Federal Communications Commission 2015d.

⁶⁸ Federal Communications Commission 2015d.

calling⁶⁹ and nearly twenty times longer than the average for both wireline and other wireless providers.⁷⁰ According to the FCC,

latency . . . remains a particular concern for satellite broadband technology . . . and whether satellite service allows consumers to "originate and receive" high-quality broadband services, as required by section 706(b). Due to the distances between the satellite and terrestrial points, satellite had the highest measured latency of the fixed broadband technologies (satellite, DSL, cable, and fiber) of 671.1 milliseconds. The 2014 Fourth Measuring Broadband America Report shows latency remains a concern for satellite service quality. Because satellite systems involve the transmission of information over long distances and have correspondingly higher latencies than for terrestrial technologies, ViaSat had a measured latency of 671.1 milliseconds, approximately 19 times the terrestrial average.⁷¹

Advances in satellite technology could provide service more comparable to wireline and fixed wireless technologies in the future. In particular, at least one provider offering service outside the United States now deploys its satellites closer to the earth, which it says has reduced lag times on its network to less than 150 thousandths of a second.⁷² But the cost of operating these new satellites "will likely keep this technology out of reach for some time" according to the Appalachian Regional Commission.⁷³

While mobile wireless networks can provide capacities above 25/3, they do not always do so consistently or reliably according to the FCC. Tests of mobile networks conducted as part of ECD's 2016 survey showed capacities of up to 50 megabits per second, well above what is necessary for broadband service.⁷⁴ Peak capacities greater than 90/40 have also been reported in urban areas.⁷⁵ But according to the FCC,

⁶⁹ Skype 2011.

⁷⁰ Federal Communications Commission 2015d.

⁷¹ Federal Communications Commission 2015d.

⁷² Federal Communications Commission 2015d.

⁷³ Patterson et al. 2016.

⁷⁴ Tennessee Department of Economic and Community Development 2016.

⁷⁵ Segan 2015.

consistency and reliability factors also differ as between mobile and fixed services. For instance, if the reported maximum advertised speed for a particular location is at or above 10 [megabits per second download] / 768 [kilobits per second upload], the [data] indicate that mobile broadband has been deployed in this location regardless of whether the maximum advertised speeds are available regularly or on rare occasion. Many factors, such as terrain, congestion, weather, structural boundaries, and tower placements can affect the consumer experience, and the fact that a provider advertises a maximum speed in an area does not establish that such speeds are regularly or ubiquitously available.⁷⁶

While at least one mobile wireless provider says its users can expect download capacities up to 40 megabits per second, several other providers say that their users can expect less than 25 megabits per second download.⁷⁷ The upper bound of their ranges for expected upload capacities are all greater than 3 megabits per second.⁷⁸

Like satellite, advances in mobile wireless network technology may provide service more comparable to wireline and fixed wireless technologies in the future. Providers are already working on the next generation of fixed and mobile wireless network technologies, which have provided capacities approaching four gigabits per second in testing.⁷⁹ However, these capacities have not yet been demonstrated for mobile service under real-world conditions,⁸⁰ and according to some reports, next generation wireless is likely to be used for fixed wireless networks first.⁸¹ Another project, still in its experimental phase, could result in wireless signals capable of providing multi-gigabit per second capacities being sent along the outside of power lines—older technologies that used the power lines themselves have had only limited success.⁸²

In addition to concerns regarding lag and capacity, both satellite and mobile wireless service providers restrict the amount of data that subscribers can use relative to similarly priced plans offered by wireline and fixed wireless providers. The typical

⁷⁶ Federal Communications Commission 2015d.

⁷⁷ T-Mobile "About T-Mobile"; Verizon 2016a; and AT&T 2016c.

⁷⁸ T-Mobile "About T-Mobile: Internet Services"; Verizon 2016a; and AT&T 2016c.

⁷⁹ Cheng 2016.

⁸⁰ Scott 2016.

⁸¹ Shankland 2016.

⁸² Knutson 2016; and AT&T 2016b.

wireline broadband subscriber uses approximately 100 gigabytes of data per month according to one major provider.⁸³ Satellite internet providers report plans with data caps of up to only 70 gigabytes per month according to the FCC.⁸⁴ Mobile wireless providers offer plans with data caps as low as one gigabyte per month, while mobile plans with caps of 100 gigabytes cost approximately \$450 per month.⁸⁵ For both satellite and mobile wireless service, subscribers who exceed their data caps may have the capacity of their connections reduced below broadband quality for the rest of their billing cycle,⁸⁶ or they can purchase more data.⁸⁷ Even mobile wireless providers offering so-called unlimited data plans say users' capacities may be reduced after they have used more than approximately 28 gigabytes in one month.⁸⁸ In contrast, some wireline and fixed wireless providers offer service of at least 25/3 without caps for less than \$100 per month,⁸⁹ and those that do have caps offer plans with caps of up to 1,024 gigabytes at capacities greater than 25/3 also for less than \$100 per month.⁹⁰

Too Many Tennesseans either Have Not Adopted Broadband or Don't Have Access to It

Today, as technology continues to change the way the world interacts, to be on the outside is to live in a separate, analog world, disconnected from the vast opportunities broadband enables.⁹¹

Broadband must be made available, and Tennesseans must take advantage of it. Although coverage continues to expand, universal service is not yet a reality, especially in rural areas. Approximately 89% of Tennesseans live in census blocks where at least one provider reported offering wireline or fixed wireless service with a capacity of 25/3 or better according to data collected by the FCC in December 2015,⁹² an increase of two

⁸³ AT&T 2016d.

⁸⁴ Federal Communications Commission 2015d.

- ⁸⁷ Verizon 2016b; and Exede 2016b.
- ⁸⁸ T-Mobile "About T-Mobile."
- ⁸⁹ Athena 2015; and Google Fiber "Plans and Pricing."
- 90 Comcast 2016c; and Comcast 2016a.
- ⁹¹ Federal Communications Commission 2010a.

⁹² TACIR staff calculations using FCC Form 477 data reported as of December 31, 2015 and population data from 2010 census.

⁸⁵ Verizon 2016b; and AT&T 2016e.

⁸⁶ Exede 2016a; and AT&T 2016e.

percent from 2014⁹³ and seven percent from 2013.⁹⁴ More than 93% live in census blocks where at least one provider reported offering wireline or fixed wireless service of 10/1 or better as of December 2015,⁹⁵ an increase of four percent from 2013.⁹⁶ This represents the maximum extent of wireline and fixed wireless broadband coverage. The data do not say whether everyone in these census blocks has access to service at the reported capacities. For wireline and fixed wireless service, "providers file lists of census blocks in which they can or do offer service to at least one location, with additional information about the service" according to the FCC, but "a provider that reports deployment of a particular technology and bandwidth in a census block may not necessarily offer that service everywhere in the block."⁹⁷ See map 1 and appendix F.

Despite coverage gains, there are still 423,205 unserved Tennesseans living in census blocks where no provider reported wireline or fixed wireless coverage of at least 10/1 in addition to 302,336 living in underserved census blocks with access to service of at least 10/1 but less than 25/3. Rural areas are also less likely to have access than urban areas. Ninety-eight percent of Tennesseans in urban areas live in census blocks where at least one provider reported offering wireline or fixed wireless service with a capacity of 25/3 in December 2014 compared with only 66% of those in rural areas.⁹⁸ Providers report offering mobile wireless service and satellite service in almost every census block in the state.⁹⁹

Overall, Tennessee ranked only 29th in the nation for wireline and fixed wireless coverage of at least 25/3 in December 2014 according to the FCC. Among southeastern states, including the eight states that border it, and South Carolina, Louisiana, and Florida, Tennessee ranked 5th behind Georgia, North Carolina, Florida and Virginia¹⁰⁰

⁹³ Federal Communications Commission 2016f.

⁹⁴ Federal Communications Commission 2015d.

⁹⁵ TACIR staff calculations using FCC Form 477 data reported as of December 31, 2015 and population data from 2010 census.

⁹⁶ Federal Communications Commission 2015d.

⁹⁷ Federal Communications Commission 2015a.

⁹⁸ Federal Communications Commission 2016f.

⁹⁹ TACIR staff calculations using FCC Form 477 data reported as of December 31, 2015 and population data from 2010 census.

¹⁰⁰ Federal Communications Commission 2016f.

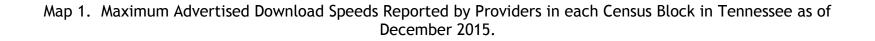
Moreover, not enough Tennesseans have adopted broadband, though adoption has increased. Only 40% of Tennessee households located in census blocks where at least one provider reported offering at least 25/3 broadband subscribed to the service as of December 2014 according to the FCC.¹⁰¹ While this is an increase of three percent from the year before, it still means a significant number of households could be subscribing to broadband but aren't.¹⁰² Tennessee ranks better nationally and regionally for adoption than it does for coverage. Tennessee is tied for 19th out of 45 states for which the FCC reports adoption data. Among southeastern states, it is second, trailing only Virginia.¹⁰³

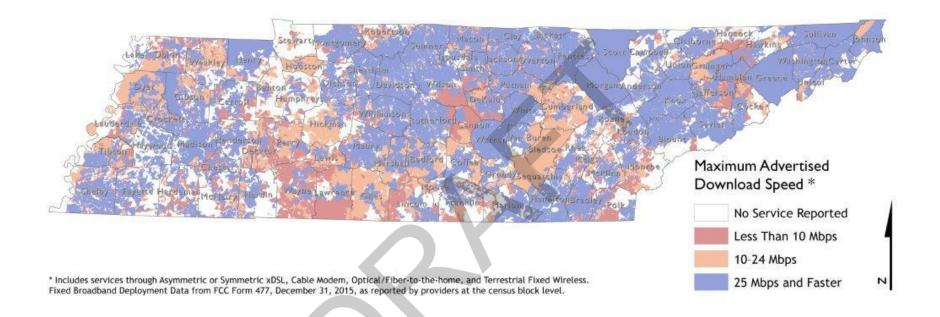


¹⁰¹ Federal Communications Commission 2016f.

¹⁰² Federal Communications Commission 2015d.

¹⁰³ Federal Communications Commission 2016f.





Encouraging Broadband Adoption: Increasing Value, Reducing Cost

Increasing broadband adoption is just as critical as expanding coverage. As broadband transforms education, health care, and the economy, "universal adoption is crucial because the economic and social costs of remaining unconnected are rising inexorably," according to Charles Davidson and Michael Santorelli, two New York University Law School professors who have produced numerous studies on broadband.¹⁰⁴ Existing resources for encouraging adoption include programs at schools and libraries, the federal E-Rate and Lifeline programs, and adoption programs run by non-profit organizations as well as those run by broadband providers. While there is no single model to encourage adoption, programs tailored to address specific barriers faced by individual populations have been effective.

Broadband adoption varies with age and income among other demographic characteristics.

Rates of broadband adoption differ across population groups. According to the FCC's 2010 National Broadband Plan,

adults who do not use broadband at home generally are older, poorer, less educated, more likely to be a racial or ethnic minority, and more likely to have a disability than those with a broadband Internet connection at home.¹⁰⁵

Surveys and analyses by several non-profits and government agencies reinforce the FCC's findings.¹⁰⁶ A 2015 survey by the Pew Research Center, for example, found that while approximately three-quarters of respondents between 18 and 49 years of age and almost two-thirds between 50 and 64 have home broadband service, less than half of those aged 65 and older do. The same survey found that approximately nine in ten respondents with household incomes above \$75,000 per year have home broadband compared with four in five of those with annual incomes between \$50,000 and \$75,000 and nearly two-thirds of those with annual incomes between \$20,000 and \$50,000. But of respondents with household incomes below \$20,000 per year, less than half have

¹⁰⁴ Davidson et al. 2012.

¹⁰⁵ Federal Communications Commission 2010a.

¹⁰⁶ Connected Nation 2011; US Department of Commerce, National Telecommunications and Information Administration 2011; Zickuhr 2013; US Department of Commerce, National Telecommunications and Information Administration 2014; and Horrigan and Duggan 2015.

home broadband service. Similarly, the survey found that respondents with less schooling and those who were African American or Hispanic are less likely to have home broadband than those with college degrees or those who are white.¹⁰⁷

Demographic data alone, however, do not explain why individuals in these groups are less likely to adopt broadband.

For those with access to broadband, the most common reasons for not adopting it are perceived lack of value and cost of service and devices.

Cost and factors that affect value, such as perception, relevance, and user skills, are most likely to determine whether individuals who have access to broadband adopt service. The National Telecommunications and Information Administration's (NTIA) Broadband Adoption Toolkit says that

research has found that there are a number of barriers that keep individuals from adopting broadband . . . :

Access and Availability: While not the most prevalent factor, lack of access and availability still remain a key barrier to adoption. Access is a barrier for households in areas where high-speed Internet is not available, especially in rural areas of the country. According to NTIA's 2011 Digital Nation report, 40 percent of rural Americans did not subscribe to broadband at home, with 9.4 percent (compared to 1 percent in urban areas) noting a lack of broadband availability as the primary barrier to adoption.

Cost: Rural and urban populations alike cite the high cost of broadband subscriptions as a reason for non-adoption. Non-adopters also may have concerns about the confusing and unpredictable nature of broadband subscription costs, or find that the cost of purchasing and maintaining a computer is a barrier to connecting to broadband service.

Perception: Many non-adopters have not experienced the benefits of being online and are apprehensive about the Internet. They perceive the Internet as unknown and dangerous, potentially compromising privacy, the safety of their children, and their financial security. They may not be aware of opportunities to learn how to protect themselves on the Internet

¹⁰⁷ Horrigan and Duggan 2015.

or to be part of a social network that includes people with the expertise to help them.

Relevance: Non-adopters often do not believe that broadband Internet is relevant to their lives. These Americans are used to performing tasks and accessing services without using the Internet, and they do not think that there is anything on the Internet that would improve or enhance their lives.

Skills: Many non-adopters, especially older, less-educated, and lowerincome Americans, do not have the digital literacy skills needed to use online tools and services effectively. They may own computers and/or have broadband available to them, but they are not comfortable, confident users.¹⁰⁸

Access and availability will be discussed below. But for those who don't subscribe to service despite having access to it, factors that affect value and cost are the primary barriers to adoption.

Value: Perception, Relevance, and Skills

The last three of the NTIA's listed factors—perception, relevance, and skill—all affect whether individuals value broadband enough to adopt service. Approximately twothirds of respondents in a 2013 Pew survey cited lack of relevance, lack of skill, or perceived risks as their primary reason for not using the internet.¹⁰⁹ Similarly, almost half of those who did not use the internet at home said either that they did not need it or were not interested in it according to NTIA's analysis of the US Department of Commerce's October 2012 Current Population Survey.¹¹⁰

Lack of perceived value tends to be more important than cost as a barrier to home broadband adoption for so-called "hard-to-reach" non-adopters—those who have never had home broadband before and who have no interest in getting it. According to Pew's 2015 broadband survey,

The "hard-to-reach" are:

 ¹⁰⁸ US Department of Commerce, National Telecommunications and Information Administration 2013.
 ¹⁰⁹ Zickuhr 2013.

¹¹⁰ US Department of Commerce, National Telecommunications and Information Administration 2014.

less educated: Just 8% of the "hard-to-reach" have a college degree, compared with 14% of other non-adopters;

older: 39% of the "hard-to-reach" are age 65 or older, compared with 19% for remaining non-adopters; [and]

less connected to technology: Just 44% of the "hard-to-reach" are internet users, and just 29% have smartphones; the figures for other non-adopters are 72% and 53% respectively.

The other notable characteristic of the "hard-to-reach" is that they are *less* likely to cite the monthly access fee as their most important reason for not having service.¹¹¹

Perceived risk is an important barrier to broadband adoption for some businesses as well. Nearly 75% of businesses that chose to respond to ECD's broadband survey said security concerns were either a very important or somewhat important barrier to broadband adoption, while over 60% of businesses in the same survey said the same about privacy concerns.¹¹²

Cost: Service and Devices

In addition to value, both the cost of service and the cost of devices are often cited as reasons for not using or subscribing to broadband. Pew's 2015 survey of broadband adoption found that 43% of respondents without broadband at home said either that the service or a computer was too expensive.¹¹³ Cost is also a significant barrier to internet use in general, not just home broadband subscriptions. Pew's 2013 study found that almost 20% of respondents who did not use the internet cited either the cost of service or that their lack of a computer as their primary reason.¹¹⁴

Cost, unsurprisingly, is particularly important for those with lower incomes. The NTIA's analysis of the October 2012 Current Population Survey found that

an inverse relationship between family income and the incidence of responding households to reply that high Internet costs prevented them

¹¹¹ Horrigan and Duggan 2015.

¹¹² Tennessee Department of Economic and Community Development 2016.

¹¹³ Horrigan and Duggan 2015.

¹¹⁴ Zickuhr 2013.

from getting online in their homes. . . . In 2012, non-adopting households earning less than \$25,000 annually were the income group most concerned about the cost of home Internet service, but significantly, they were also the least likely to say they had no interest or need for such service.¹¹⁵

Families with children eligible for free or reduced school lunch are also more likely than other families to say that cost is the primary barrier to computer ownership or broadband service according to a 2011 survey by Connected Nation, a non-profit whose Tennessee affiliate, Connected Tennessee, collected information on broadband coverage and helped communities develop plans for improving availability and adoption.¹¹⁶ Moreover, 81% percent of respondents with incomes below \$30,000 per year who chose to participate in ECD's broadband survey said that affordability was a major concern when selecting an internet service provider.¹¹⁷

Digital literacy training, service discounts, and device discounts all encourage broadband adoption.

There is no one broadband adoption program that overcomes all of the barriers to subscribing. According to the NTIA in its Broadband Adoption Toolkit,

these barriers are cross-cutting, and many individuals cite more than one barrier as a reason for non-adoption. For example, parents may have the skills and the resources to have broadband at home, but may worry that their children are not safe when online. Others may be more comfortable paying bills manually or in person and worry about whether their personal data will be protected if they manage finances online. Older individuals may be intimidated by technology and not realize that the Internet could provide a way to manage prescriptions or health information from their homes. An urban resident may have broadband available and a computer at home, but be unable to afford a monthly broadband subscription. Each of these concerns deters Americans from becoming adopters.¹¹⁸

Moreover, assessing the success of many adoption programs is difficult because the number of participants who go on to adopt or maintain service after completing a

¹¹⁵ US Department of Commerce, National Telecommunications and Information Administration 2014.

¹¹⁶ Connected Nation 2011.

¹¹⁷ Tennessee Department of Economic and Community Development 2016.

¹¹⁸ US Department of Commerce, National Telecommunications and Information Administration 2013.

program is not always available. Too often this has left stakeholders "flying blind when it comes to understanding best practices to improve broadband adoption" according to John Horrigan, a senior researcher at the Pew Research Center.¹¹⁹

The NTIA, however, outlines general guidelines for successful broadband adoption programs in its toolkit. These guidelines are based on outcomes from over 100 adoption programs that received more than \$450 million in total funding through the American Reinvestment and Recovery Act.¹²⁰ According to the NTIA,

The role of broadband adoption programs goes beyond simply stating the benefits of broadband or assuming that people will want to get online. Adoption programs need to meet people where they are, encourage them, and show them how they can safely use the Internet to improve their lives.¹²¹

Successful programs—those that meet people where they are—address barriers to broadband adoption through training and discounts for service and devices. In addition to general awareness and community outreach, the NTIA says the key elements of these programs include:

Home Computer & Broadband Service: The costs of computer ownership and home broadband service can be prohibitive for some community members. Successful broadband adoption projects use multiple strategies, such as discounts and incentives, to make owning a computer and using a broadband connection less expensive and less confusing.

Training: Planning & Delivery: The most successful broadband adoption programs provide some form of digital literacy training. Including training as a tactic is not required, but the majority of the barriers to adoption can be addressed through some sort of training. Training is most effective when it is tailored to address the specific needs of the target audience.

Training: Curriculum & Relevant Content: Broadband adoption programs often involve selecting or developing some form of digital

¹¹⁹ Horrigan 2012.

¹²⁰ US Department of Commerce, National Telecommunications and Information Administration 2013.

¹²¹ US Department of Commerce, National Telecommunications and Information Administration 2013.

literacy curriculum. Depending on the target audience, the curricula could focus on basic skills (e.g., keyboarding or using a mouse) or more advanced skills (e.g., evaluating online information or creating digital media such as movies or music). Curricula and digital literacy tools should build skills that enable students to improve their lives.¹²²

Deciding which program to implement—what training to offer, if any, and whether to provide discounts for service and devices—depends on the

- goals of the program,
- barriers to adoption in the community, and the
- needs and preferences of the population that will be served.¹²³

Programs intended to increase broadband adoption among older adults, for example, might focus on accessing state and federal benefits as well as resources for health, social engagement, and financial security because seniors "are poised to benefit most immediately from these types of services" according to a study by New York University Law School professors Charles Davidson and Michael Santorelli.¹²⁴ Meanwhile, low-income residents in rural areas might find it inconvenient or even cost-prohibitive to travel to in-person digital literacy trainings.¹²⁵ And in some cases, access to free or low-cost devices are at least if not more important for participants in adoption programs than either training or discounted service.¹²⁶

Successful broadband adoption programs are tailored to local needs.

Broadband adoption programs depend on identifying the specific barriers of nonadopters at the community level. The Metropolitan Government of Nashville and Davidson County began investigating ways to increase access and adoption after a 2012 survey found that 44% of Nashville's public school students—approximately 35,000 of 80,000 students—either didn't have access to a computer or broadband at home or didn't think they would benefit from having them. To address these barriers and improve adoption among families with school children, Metro-Nashville launched a pilot program called Anytime Access for All at three of its schools in the 2015-16 school

¹²² US Department of Commerce, National Telecommunications and Information Administration 2013.

¹²³ US Department of Commerce, National Telecommunications and Information Administration 2013.

¹²⁴ Davidson et al. 2012.

¹²⁵ North Carolina Department of Commerce 2015.

¹²⁶ North Carolina Department of Commerce 2015.

year. Families who participate in the program receive three hours of digital literacy training through Nashville Public Library, schools, and non-profit partners as well as low-cost broadband service from local providers. These families also receive devices through a partnership with the Community Foundation of Middle Tennessee, which continues to bring on new partners and resources to provide low-cost internet access and devices to those living under the poverty level. The partnership initially included Metro-Nashville, Vanderbilt University, Dell Computers, and ER2, a company that recycles used electronics. Approximately 140 families have completed the program along with 100 additional families who have participated through the Metropolitan Housing Development Authority's Connect Home project. The Anytime Access for All program cost approximately \$145 per family in its first year, and is managed through the Community Foundation of Middle Tennessee's Digital Inclusion Fund. Various other non-profit organizations who have demonstrated an ability to assist with technology training for economically challenged individuals and families are assisting in expanding the program.¹²⁷

Similar programs in Boston, Massachusetts, Chattanooga, and New York City have also been successful. In Boston, the Tech Goes Home program focuses on increasing broadband adoption among low-income population.¹²⁸ Participants have the opportunity to purchase a new device for \$50 and receive assistance finding low-cost service options after completing 15 hours of digital literacy training provided through schools or community organizations.¹²⁹ In Boston, Tech Goes Home has provided training to more than 20,000 people since 2010 of which 90% had home broadband service one year after completing the program compared with only 66% before.¹³⁰

Chattanooga also began using the Tech Goes Home program in 2015. Much like in Boston, participants must complete 15 hours of training offered through schools, libraries, churches, and community centers after which they have the option of purchasing a new device for \$50 and receive assistance finding low-cost broadband service.¹³¹ The program had helped 140 people, including 99 families as of October 2015. Tech Goes Home Chattanooga is operated by the Enterprise Center, an

¹²⁷ Email from Jackie Shrago, Community Foundation of Middle Tennessee, November 16, 2016; panel discussion of issues related to broadband access, adoption, and incentives, TACIR, August 31, 2016; and Community Foundation of Middle Tennessee 2016.

¹²⁸ Tech Goes Home 2016a.

¹²⁹ Tech Goes Home 2016c.

¹³⁰ Tech Goes Home 2016b.

¹³¹ Tech Goes Home Chattanooga 2016.

organization dedicated to establishing Chattanooga as a hub of innovation, and has a budget of \$540,000.¹³²

In New York City, the non-profit organization PowerMyLearning partners with public schools to increase broadband adoption among families with schoolchildren. PowerMyLearning provides participating families with a free, refurbished computer and 24/7 technical support, and it offers information about low-cost broadband service. Participating families are also required to attend a four-hour training session on computer and internet skills and the benefits of broadband for education.¹³³ PowerMyLearning's program resulted in more than 7,500 families in the city adopting service who hadn't had it before between 2010 and 2012; overall, 93% of participating families had broadband three months after completing training compared with only 50% before. The program costs between \$400 and \$700 per student depending on hardware and software donations.¹³⁴

At the statewide level, the Every Citizen Online program developed by Connect Ohio, that state's affiliate of Connected Nation, partnered with 281 libraries to offer digital literacy training. Participants received six hours of training on computers and the benefits of internet use. Depending on their location, participants were also offered free service installation, discounts on other initial subscription costs, low-cost refurbished computers, or monthly service subsidies. More than 20,000 people had completed training as of March 2012 and almost 1,200 computers had been distributed. A survey of those who completed the program found that 64% said they would probably subscribe to service within the next year as a result of the training they received.¹³⁵

Advertising campaigns to raise awareness of broadband's benefits can be effective when they are tailored to the needs of specific communities. According to the NTIA,

The City of Chicago, with the Local Initiative Support Corporation (LISC), ... worked to increase broadband adoption in five low-income neighborhoods in Chicago. LISC and its tech organizers engaged a marketing firm to develop an awareness campaign that used personal stories to illustrate the advantages of broadband use. Each neighborhood

¹³² Flessner 2015; and The Enterprise Center "About Us."

¹³³ New York City Comptroller's Office 2013; US Department of Commerce, National Telecommunications and Information Administration 2013.

¹³⁴ New York City Comptroller's Office 2013; and PowerMyLearning 2016.

¹³⁵ Lane and McGovern "Every Citizen Online: A New Model for Digital Inclusion."

included different demographic groups, from Hispanic immigrants in Pilsen to African Americans in Englewood. The goal of the campaign was to create a series of ads that could be tailored to each neighborhood's needs. The firm met with leaders of community agencies, listened to their ideas, and proposed designs that featured individuals from the targeted demographic groups sharing their broadband "success stories." This method tapped into relevant themes and also gathered real examples from the community. LISC placed ads on buses and rail, as well as on brochures and postcards for door-to-door outreach.

As a result of this awareness campaign, other outreach efforts, and training programs, the City observed increases in broadband adoption. A citywide study showed that more than 32,000 households obtained broadband subscriptions, and that residents in the five targeted low-income neighborhoods had increases in subscribership that were 15 percent higher than in similar neighborhoods.¹³⁶

Pilot programs focused on low-income populations in Illinois and North Carolina show that discounts for service and devices can encourage adoption among groups for whom cost is a major barrier. The Illinois program offered all participants a \$60 credit toward service installation, a \$30 per month discount on broadband service, and the option to purchase a refurbished desktop at a discount from Computer Banc, a non-profit United Way member agency located in Illinois that provides discounted computers to at-risk populations priced at cost.¹³⁷ Sixty-three of 153 participants were also offered digital literacy training. Almost all participants earned less than \$30,000 per year, and 73% had never had home broadband before. Of those who had never had home broadband before, half said that it was too expensive, and for those who had home broadband in the past, 78% cancelled it because it cost too much. The results of the pilot program show that providing discounted service and devices can not only encourage lowincome populations to sign up for service but also retain it even after subsidies end. Almost 90% of participants maintained broadband service throughout the 12 months where they received service discounts, and more importantly 66% of subscribers still had service two months after the discounts ended regardless of whether they had received digital literacy training.138

¹³⁶ US Department of Commerce, National Telecommunications and Information Administration 2013.

¹³⁷ Buss 2015; and Computer Banc "Our Mission."

¹³⁸ Buss 2015.

In North Carolina, the Linking Internet to Economically Underprivileged People (LITE-UP) pilot program demonstrates that eliminating the cost of devices can encourage lowincome populations to adopt broadband. Participants included 179 low-income households and each received a free desktop computer and free technical support. Participants were randomly assigned to receive either a 100% service discount, 50% service discount, or no discount, and within each of these groups half of participants were offered digital literacy training. Eighty-five percent of households signed up for broadband during the program and 71% still had service after it ended. Whether a participant received discounted service, however, did not have a statistically significant effect on whether they signed up for service, while those offered digital literacy training were actually less likely to sign up for service.¹³⁹ LITE-UP's analysis found that

Computers or some form of access device, may be the first and most important investment in broadband adoption. Providing a home computer and helping establish home Internet access appears to have had more impact than subsidies and/or digital literacy training. Computers were the leading enticement for participation (76%), followed by Internet access (54%) and digital literacy training (39%).¹⁴⁰

In Tennessee, the Computers4Kids program has awarded more than 5,000 computers to youth in need across the state, including almost 2,900 young Tennesseans aging out of the foster system. Managed by Connected Tennessee, the state's non-profit affiliate of Connected Nation that also collected information on broadband coverage, the program provided support to all 76 Boys & Girls Clubs in the state, including over 90,000 hours of computer training.¹⁴¹ Connected Tennessee has also partnered with communities to develop broadband technology plans that focus on improving adoption and use in addition to coverage.¹⁴²

The Tennessee Department of Economic and Community Development recommends developing "specific initiatives that target key constituencies that are either not using or are under-utilizing the Internet"¹⁴³ in a report accompanying the results of its 2016 broadband survey. According to ECD, "driving utilization of the Internet among target populations requires increasing awareness and appreciation of the potential benefits of

¹³⁹ North Carolina Department of Commerce 2015.

¹⁴⁰ North Carolina Department of Commerce 2015.

¹⁴¹ Ramage 2016.

¹⁴² Clarksville-Montgomery County Technology Planning Team and Connected Tennessee 2015.

¹⁴³ Tennessee Department of Economic and Community Development 2016.

using the Internet, as well acquiring specific skills,"¹⁴⁴ and the development of adoption initiatives, particularly for businesses, is "best done within a local or regional context."¹⁴⁵

Moreover, community anchor institutions and economic development agencies can play an important role in facilitating these adoption initiatives. According to ECD,

Economic development agencies are well placed to help businesses increase their Internet utilization and maximize the potential benefits. Many of these agencies already have connections with individual businesses and provide some forms of skills development, mentoring and support. Similarly, libraries have existing profile and capacity to reach the general public, especially children and seniors. Libraries can, with additional resources to expand their awareness and education efforts, focus on people with low or no Internet skills. Libraries also are a key source of free access to the Internet for school-aged children and lower income individuals.¹⁴⁶

Tennessee already has several public and private resources available for improving digital literacy and reducing the cost of devices and service.

Communities have several existing resources that can be incorporated into local broadband adoption plans. Libraries and schools provide access to training as well as service and devices for those who cannot afford their own. Both libraries and schools also receive financial support through the federal government's E-Rate program, which subsidizes the cost of broadband service and infrastructure. Service discounts are also available directly to low-income individuals and families from internet providers, and the federal government will expand its telephone service discount program for low-income populations to include broadband in December.

Libraries

Tennessee's local library system is positioned to help residents improve their digital literacy skills and learn about the ways they can benefit from broadband. When libraries offer digital literacy classes, people come in large numbers. Tennessee State Library and Archives (TSLA), in partnership with ECD and the US Department of

¹⁴⁴ Tennessee Department of Economic and Community Development 2016.

¹⁴⁵ Tennessee Department of Economic and Community Development 2016.

¹⁴⁶ Tennessee Department of Economic and Community Development 2016.

Agriculture, provided 60 hours of training in each of 70 libraries from June 2010 to June 2012, and more than 13,000 people attended. The state provided \$2,400 in funding to each library to pay instructors for offering the training sessions, approximately \$40 per class.¹⁴⁷

TSLA continues to encourage the state's local libraries to offer digital literacy training regularly to patrons. TSLA has adopted technology services guidelines that call for all libraries serving at least 5,000 patrons to offer meeting space and devices to community organizations for digital literacy training. Libraries are also encouraged to provide digital literacy training several times a year depending on size, ranging for once per quarter for smaller libraries to twice per month for larger libraries. See appendix G.

Tennessee's libraries are making the most of the limited resources they have available for digital literacy training. Although the state's technology services guidelines are voluntary, approximately 75% of libraries serving at least 5,000 patrons currently meet them according to TSLA.¹⁴⁸ But libraries are limited by equipment, staff time, and staff expertise from consistently providing computer classes. According to TSLA, free public classes taught by qualified trainers would be widely used and very popular with the public.¹⁴⁹ Ensuring that all libraries meet TSLA's guidelines would cost approximately \$144,640 per year.¹⁵⁰

Further, 18 libraries throughout the state are addressing the affordability gap in their communities by lending hotspot devices that allow patrons to access wireless broadband. These programs provide patrons with service when they most need it, such as working on a research project for school or after they have already exceeded data caps for their own mobile wireless service. Libraries report very strong demand for the devices, and waiting lists are a common problem according to TSLA.¹⁵¹ Although the

¹⁴⁷ Email from Charles Sherrill, state librarian and archivist, Tennessee State Library and Archives November 4, 2016; and email from Charles Sherrill, state librarian and archivist, Tennessee State Library and Archives November 14, 2016.

¹⁴⁸ Panel discussion of issues related to broadband access, adoption, and incentives, TACIR, August 31, 2016.

¹⁴⁹ Email from Charles Sherrill, state librarian and archivist, Tennessee State Library and Archives November 4, 2016.

¹⁵⁰ Email from Charles Sherrill, state librarian and archivist, Tennessee State Library and Archives, November 14, 2016.

¹⁵¹ Email from Charles Sherrill, state librarian and archivist, Tennessee State Library and Archives November 4, 2016.

devices initially could cost approximately \$130 each,¹⁵² providers are now offering them to libraries at no cost.¹⁵³ Broadband service for the devices costs approximately \$32 per device per month¹⁵⁴ and can be shut off remotely if devices are not returned.¹⁵⁵

Schools

Local schools are another existing resource for improving digital literacy skills and access to devices. The Tennessee Department of Education is working to improve opportunities for digital literacy training both inside and outside the classroom by purchasing a statewide license for Microsoft's Imagine Academy program. Imagine Academy includes several online courses that provide instruction on using the Microsoft Office suite of products as well as software development. Several districts already subscribe to the program individually, but the statewide license will make Imagine Academy's resources available to every high school student in Tennessee at a cost to the state of approximately \$440,000 per year. The program could be available as early as spring 2017.¹⁵⁶

Like libraries, schools sometimes help increase the affordability of broadband adoption. Moreover, as instruction and assignments move online, the need for every student in a classroom to have a broadband enabled device increases. But purchasing new or replacing existing devices has traditionally been cost prohibitive for schools. To overcome this barrier, the Tennessee Department of Education is developing a purchasing model in partnership with the Tennessee Comptroller of the Treasury that will allow schools to enter three-year contracts with approved vendors to lease devices for approximately \$5 per student per month. The devices will be replaced every three years. Vendors must agree to the program's basic criteria regarding leasing and replacing devices to be approved; and several leading vendors have already expressed

¹⁵² Telephone interview with Jennifer Urban, circulation director, Spring Hill Public Library, October 26, 2016.

¹⁵³ Email from Charles Sherrill, state librarian and archivist, Tennessee State Library and Archives November 4, 2016; and telephone interview with Jennifer Urban, circulation director, Spring Hill Public Library, October 26, 2016.

¹⁵⁴ Email from Charles Sherrill, state librarian and archivist, Tennessee State Library and Archives November 4, 2016.

¹⁵⁵ Telephone interview with Jennifer Urban, circulation director, Spring Hill Public Library, October 26, 2016.

¹⁵⁶ Interview with Cliff Lloyd, chief information officer, Tennessee Department of Education on November 4, 2016; and panel discussion of issues related to broadband access, adoption, and incentives, TACIR, August 31, 2016.

interest in participating. Districts that choose to work with an approved vendor will not be subject to the state restriction against making multiyear budget commitments. The program will not only allow districts to obtain more devices but also replace them regularly at lower overall costs than purchasing devices outright every three years. More importantly, the devices will be available to students to take home to complete assignments and other coursework.¹⁵⁷

Discount Programs

Several broadband discount programs already exist for improving access to affordable service. Some of these programs provide service discounts residential customers and include both federal subsidies and provider-led programs. The federal E-Rate program, in contrast, provides service subsidies to schools and libraries, which can serve as resources for increasing access to broadband for individuals and families who cannot otherwise afford it.

E-Rate Program

The federal E-Rate program covers up to 90% of the cost of broadband service for schools and libraries. The size of the subsidy varies depending both on whether a school or library is located in an urban or rural area and on the level of poverty in the community a school or library serves.¹⁵⁸ Schools in Tennessee receive a subsidy of 86% on average through E-Rate according to the Tennessee Department of Education.¹⁵⁹ Similarly many libraries in Tennessee receive subsidies of between 80% and 90% according to the TSLA.¹⁶⁰ Schools and libraries must select their service providers through competitive bidding processes.¹⁶¹ E-Rate relies on proceeds from the Universal Service Fund, which is funded by a tax on wired and wireless telephone service. Schools and libraries must run competitive bidding processes to select their providers to qualify for E-Rate.¹⁶²

¹⁵⁷ Interview with Cliff Lloyd, chief information officer, Tennessee Department of Education on November 4, 2016; and panel discussion of issues related to broadband access, adoption, and incentives, TACIR, August 31, 2016.

¹⁵⁸ Federal Communications Commission 2016d.

¹⁵⁹ Panel discussion of issues related to broadband access, adoption, and incentives, TACIR, August 31, 2016.

¹⁶⁰ Email from Charles Sherrill, state librarian and archivist, Tennessee State Library and Archives November 4, 2016.

¹⁶¹ 47 Code of Federal Regulations 54.503(a).

¹⁶² Federal Communications Commission 2016d; and 47 Code of Federal Regulations 54.706.

While every school and library in the state has internet access, not all have broadband quality service. Even with E-Rate support, cost is still a barrier, especially for some libraries. Of 109 libraries in the state's regional library system that have access to broadband that meets the American Library Association's standard of at least 100 megabits per second but don't subscribe to it, 82 say they cannot afford the service according to TSLA.¹⁶³ Other libraries share their connections and don't have control over what service is chosen, while some report that local governments hinder their ability to subscribe to higher-capacity connections.¹⁶⁴

Moreover, approximately 50 school districts were denied E-Rate funding in 2015 by the contractor that manages the program for the FCC because of problems with their competitive bidding processes according to the Tennessee Department of Education.¹⁶⁵ The Department worked with these school districts to comply with FCC guidelines and developed a statewide consortium for the competitive bidding process that any district could take part in. In 2016, all districts in the state qualified for E-Rate funds, and the statewide consortium helped reduce the cost of broadband for schools in Tennessee before applying the E-Rate discounts to \$52 million total compared with \$72 million in 2015.¹⁶⁶

Healthcare Connect Fund

Similar to the E-Rate program, the federal Healthcare Connect Fund (HCF) subsidizes 65% of the cost of broadband infrastructure and service for public and non-profit health care providers in rural areas.¹⁶⁷ Rural healthcare providers rely on this federal funding to defray the costs of broadband service necessary for telemedicine programs and managing electronic health records.¹⁶⁸ Public and non-profit healthcare providers in urban areas are also eligible for the program if they apply as part of consortia in which

¹⁶³ Email from Charles Sherrill, state librarian and archivist, Tennessee State Library and Archives November 4, 2016.

¹⁶⁴ Tennessee State Library and Archives 2016.

¹⁶⁵ Panel discussion of issues related to broadband access, adoption, and incentives, TACIR, August 31, 2016; and telephone interview with Cliff Lloyd, chief information officer, Tennessee Department of Education, October 8, 2015.

¹⁶⁶ Panel discussion of issues related to broadband access, adoption, and incentives, TACIR, August 31, 2016.

¹⁶⁷ Federal Communications Commission 2012.

¹⁶⁸ Panel discussion of issues related to broadband access, adoption, and incentives, TACIR, August 31, 2016.

the majority of providers are rural. The HCF relies on proceeds from the Universal Service Fund. Annual funding for the entire program is capped at \$400 million per year, but this has never been reached.¹⁶⁹

Provider-Led Programs

Some broadband providers already offer their own discount programs. Eligibility for these programs varies by provider but is typically restricted to households who have not subscribed to service within several months, have no outstanding debt with the provider, and who are also eligible for certain government benefits. Participants typically receive broadband that meets the minimum 10/1 requirement for approximately \$10 per month.¹⁷⁰

For example, Comcast's Internet Essentials program provides 10/1 service for \$9.95 per month to families in Comcast's service area who have

- at least one child living with them who is eligible for free or reduced school lunches,
- not subscribed to Comcast internet services within the past 90 days, and
- no overdue bills or unreturned equipment with Comcast in the last year.¹⁷¹

Comcast has expanded access to Internet Essentials in some communities. In Nashville as well as Seattle, Philadelphia, and Miami-Dade County, Internet Essentials is available to all public housing residents who meet the restrictions on debt and prior service.¹⁷² In Philadelphia, Internet Essentials is also available to residents who meet the restrictions on debt and prior service who currently receive federal assistance through a variety of programs including Medicaid, Head Start, Supplemental Nutrition Assistance Program, Supplemental Security Income, Temporary Assistance to Needy Families, the Low-Income Home Energy Assistance Program, Emergency Aid to the Elderly, Disabled, and Children, Bureau of Indian Affairs General Assistance, Tribally-Administered Temporary Assistance for Needy Families, and Food Distribution Program on Indian Reservations. In several other communities, Internet Essentials is available to residents who are at least 62 years old, meet the restrictions on debt and prior service, and who receive aid through a variety of state or federal programs. Moreover, in Illinois and

¹⁶⁹ Federal Communications Commission 2016c.

¹⁷⁰ Comcast "Terms and Conditions: Internet Essentials"; and AT&T 2016a.

¹⁷¹ Comcast "Terms and Conditions: Internet Essentials."

¹⁷² Comcast 2016b; and Comcast "Terms and Conditions: Internet Essentials."

Colorado, students at community colleges who meet the restrictions on debt and prior service and who have received a Pell Grant are eligible as well.¹⁷³

AT&T's low-income discount program, Access AT&T, provides up to 10/1 service for \$10 per month to households in its service area with

- at least one resident who is eligible for the Supplemental Nutrition Assistance Program (SNAP) and
- no outstanding debt to AT&T for either
 - fixed internet service (not mobile) in the last six months or
 - the AT&T Access program.

In California, households are also eligible for Access AT&T if at least one member is eligible for Supplemental Security Income and the household meets the outstanding debt requirements that apply to all participants in Access AT&T. In parts of AT&T's service area where 10/1 is not available, program participants receive the largest capacity offered. For services of 3/1 or less the price is reduced to \$5 per month.¹⁷⁴

CenturyLink also offers its Internet Basics program for \$9.95 per month for the first year and \$14.95 for the second year, though its maximum capacity is only 1.5 megabits per second. Internet Basics is available to individuals in CenturyLink's service area who have

- not subscribed to CenturyLink internet service,
- no overdue bills or unreturned equipment with CenturyLink, and who are
- eligible for the Lifeline program.¹⁷⁵

Providers also offer digital literacy training and low-cost devices to program participants. Comcast and CenturyLink offer participants access to training programs at no additional cost, and both offer participants the opportunity to purchase a device for \$150.¹⁷⁶ AT&T has a variety of digital literacy resources available on its Digital You

¹⁷³ Comcast "Terms and Conditions: Internet Essentials."

¹⁷⁴ AT&T 2016a.

¹⁷⁵ CenturyLink 2016.

¹⁷⁶ Comcast "Terms and Conditions: Internet Essentials"; and CenturyLink "Stay Connected with Affordable Internet."

website,¹⁷⁷ where it also provides information on obtaining a discounted device from EveryoneOn, a national non-profit that provides access to low-cost devices, service, and digital literacy training.¹⁷⁸

Lifeline Program

The FCC will expand its Lifeline program from mobile and wireline telephone service to include broadband beginning in December 2016. Lifeline initially offered discounts on landline telephone service in the 1980s but was expanded in 2008 to include mobile phones.¹⁷⁹ Like E-Rate, Lifeline is supported by proceeds from the Universal Service Fund's tax on landline telephone service.¹⁸⁰ Participants will receive a \$9.25 per month discount but only for service with a capacity of at least 10/1 and a data cap of at least 150 gigabytes per month for fixed broadband.¹⁸¹ For mobile broadband, participants will receive a \$9.25 per month discount for service of at least 3G¹⁸²—corresponding to expected capacities of up to 3/1 according to one major provider.¹⁸³ The minimum data cap eligible for Lifeline for mobile broadband will be 0.5 gigabytes per month until December 2018 and two gigabytes per month until December 2019 after which the minimum will be set at 70% of the average amount of mobile data used per household in the US, which would be equal to two gigabytes per month if calculated using the current per household average.¹⁸⁴

Eligibility is restricted to household's that make no more than 135% of the federal government's poverty guidelines or household's with members eligible for other federal or state assistance programs that as of December 2, 2016 include the

- Supplemental Nutrition Assistance Program (SNAP) food stamps,
- Medicaid,
- Supplemental Security Income (SSI),

¹⁷⁷ AT&T "Digital You."

¹⁷⁸ AT&T "Digital You: Low-Cost Home Internet"; and EveryoneOn 2016.

¹⁷⁹ Federal Communications Commission 2016g.

¹⁸⁰ Federal Communications Commission 2016j.

¹⁸¹ Federal Communications Commission 2016g.

¹⁸² Federal Communications Commission 2016g.

¹⁸³ AT&T 2016c.

¹⁸⁴ Federal Communications Commission 2016g.

- Federal Public Housing Assistance, and
- Veterans Pension and Survivors Benefit.¹⁸⁵

Those who reside on tribal lands are eligible if they also participate in

- Bureau of Indian Affairs General Assistance,
- Head Start but only households meeting the income qualifying standard,
- Tribal Temporary Assistance for Needy Families (Tribal TANF), or
- Food Distribution Program on Indian Reservations.¹⁸⁶

Because anyone eligible for these federal and state programs is automatically eligible for Lifeline, providing administrative assistance through existing state agencies to help them sign up for Lifeline service could increase participation in the program and expand broadband adoption among low-income communities.

Expanding Coverage: Creating Incentives, Removing Barriers

Filling remaining coverage gaps will help ensure that all Tennesseans are able to take advantage of broadband's benefits. While providers have been expanding coverage, there are still communities in Tennessee that lack access to broadband of at least 25/3 or even 10/1. These areas tend to have lower population densities and, therefore, fewer potential subscribers per mile to cover the costs of expanding service. Increasing overall rates of broadband adoption can help providers justify new investments in unserved and underserved areas, but encouraging adoption alone is unlikely to solve the state's coverage issues. The federal government has created incentives for providers to expand coverage in unserved and underserved areas through grant programs like the Connect America Fund. Several states have similar grant programs, and others offer tax incentives tied to the expansion of coverage. Some state and local governments have also reduced regulatory barriers for broadband providers.

Access to broadband lags in sparsely populated rural areas.

Most Tennesseans live in census blocks where providers report offering wireline or fixed wireless coverage of at least 10/1 if not 25/3. Less than 7% of the state's population is located in census blocks where no provider reported offering service of at least 10/1 as of December 2015. Similarly, only 11% live in census blocks where no provider

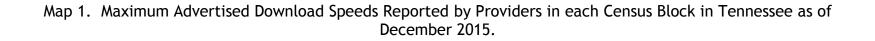
¹⁸⁵ Universal Service Administrative Company 2016.

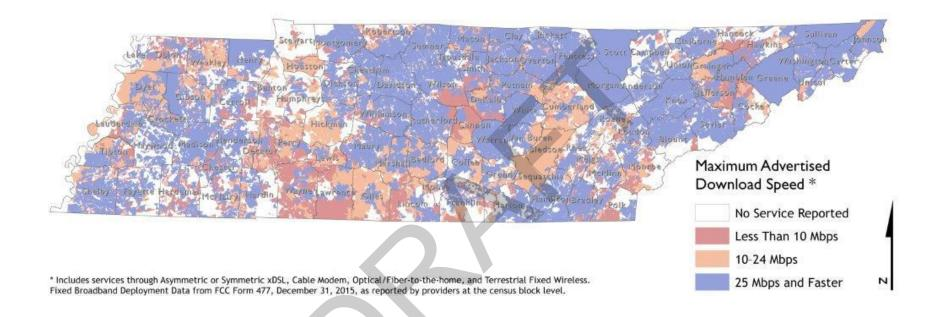
¹⁸⁶ Universal Service Administrative Company 2016.

reported offering service of at least 25/3.¹⁸⁷ These percentages have both decreased in recent years. As of December 2013, 11% of Tennesseans lived in census blocks where no provider reported offering at least 10/1, and 18% lived in census blocks where no provider reported offering at least 25/3.¹⁸⁸ See map 1 (reposted) and appendix F.

¹⁸⁷ TACIR staff calculations using FCC Form 477 data reported as of December 31, 2015 and population data from 2010 census.

¹⁸⁸ Federal Communications Commission 2015d.





But the declining overall percentage of Tennesseans who lack access to broadband masks coverage disparities between urban and rural areas. Just 2% of Tennesseans in urban areas live in census blocks where no provider reported offering service of at least 25/3 as of December 2014 compared with 34% in rural areas according to the FCC.¹⁸⁹ This urban-rural coverage divide is a result of the economics of building and maintaining broadband networks, which favor densely populated communities. According to the US Government Accountability Office (GAO) in a 2014 report on policies for expanding broadband coverage,

unserved and underserved areas tend to have conditions that increase the cost of constructing and maintaining broadband networks. These conditions include low populations who might also be widely dispersed and in remote areas that might have challenging terrain, such as mountains, that increase construction costs. The choice of broadband technology and the ability to use or extend existing infrastructure also affects the costs of constructing and maintaining broadband networks. Certain technologies like cable and fiber, which must be buried underground or placed on raised poles, could be more expensive to deploy in remote areas than wireless technologies, such as cellular towers.¹⁹⁰

The GAO summarizes the effect of low population density and difficult terrain on deployment in rural areas later in the same report, saying that

as noted above, remote areas generally have high costs to deploy broadband due to the expense of deploying technologies over long distances and potentially difficult terrain to often relatively few potential subscribers. For these reasons, stakeholders told us that being able to cover costs with potential revenues and thus make a return on investment is a key issue to deploying broadband in unserved and underserved areas.¹⁹¹

The barriers to expanding coverage in unserved and underserved rural areas are not unique to broadband. According to the Tennessee Electric Cooperative Association,

¹⁸⁹ Federal Communications Commission 2016f.

¹⁹⁰ US Government Accountability Office 2014b.

¹⁹¹ US Government Accountability Office 2014b.

For the many years that rural electrification eluded the United States, there was little argument about what it would cost to build-out the electric grid into the far reaches of the countryside...

Decisions to expand electric service and the resulting large capital expenditures were represented by a fairly simple equation and decision:

- Total cost of construction (capital cost) ÷ *total number of customers* = Cost-per-customer
- If cost-per-customer over a *specified period of time* was sufficiently less than total revenue (profit margin), service would be extended

While there were other cost factors inherent in the equation . . . the primary variables were total number of customers and the required payback time (italicized above). In other words, customer density and required payback time were the key factors in the decision to deploy new lines.¹⁹²

Much like electric utilities in the 20th century, providers often can't make a business case for investing in broadband infrastructure in rural areas. In a different 2014 report on policies for expanding broadband coverage, the GAO says that

the provision of broadband Internet networks and services in the United States is generally privately financed. Rural areas, though, can have conditions that increase the cost of broadband deployment—such as remote areas with challenging terrain like mountains, which increase construction costs—or conditions that make it difficult to recoup deployment costs—such as relatively low population densities and incomes. These conditions make it less likely that a private service provider will build out or maintain a broadband network. Low population density can mean fewer potential subscribers, and low-income populations are less likely to use broadband.¹⁹³

Unsurprisingly, the census blocks in Tennessee where no provider reported offering broadband of at least 10/1 or 25/3 as of December 2015 have lower housing unit densities on average than those where service was reported. While the average housing

¹⁹² Memorandum from Tennessee Electric Cooperative Association to TACIR, October 21, 2015, <u>https://www.tn.gov/assets/entities/tacir/attachments/2015OctoberTab3BB_TECA.pdf</u>.

¹⁹³ US Government Accountability Office 2014a.

unit density of blocks without access to 10/1 is approximately 17 units per square mile, the average density for blocks where providers reported offering at least 10/1 but less than 25/3 is 23 units per square mile. Moreover, the average population density of blocks where providers reported offering at least 25/3 is 127 units per square mile. The likelihood that a census block will have service of at least 10/1 or 25/3 reported for it also rises as housing unit density increases. While only 51% of the housing units located in the 10% of census blocks with the lowest housing densities have access to service of at least 10/1, over 90% of units in in the highest density census blocks do.¹⁹⁴ See figure 1.



Figure 1. Percentage of Housing Units with Access to Broadband as of December 2015 by Housing Unit Density Decile

Source: TACIR staff calculations based on December 2015 Form 477 data and 2010 census.

The Connect America Fund Phase II will Reduce the Number of Unserved Areas in Tennessee

In the report accompanying its broadband survey, ECD estimates the cost of expanding service to every home in Tennessee where no provider reported offering at least 10/1 or at least 25/3 as of June 2014 using either fiber-to-the-home or fixed wireless. For fiber-to-the-home, ECD says that

the range of costs per household to build fiber is estimated between \$2,500 to \$3,840. These costs represent design, engineering, permitting, and fiber construction, including the labor, materials, equipment, shelters, and all components of the outside plant infrastructure.

¹⁹⁴ TACIR staff calculations based on December 2015 Form 477 data and 2010 census.

The total projected capital costs to build fiber to the housing units that do not meet the 10/1 definition is between \$819 Million to \$1.25 Billion. The total capital costs to build fiber to the housing units that do not meet the 25/3 target are estimated to be between \$1.17 to \$1.716 Billion.¹⁹⁵

Industry representatives, however, say that fiber-to-the-home buildouts in rural areas can cost at least \$5,000 per location. It would cost approximately \$1.6 billion to cover all homes where no provider reported offering 10/1 and \$2.2 billion to all homes where no provider reported offering 25/3 using this higher estimate.¹⁹⁶

For fixed wireless, ECD says that "using this approach, the total capital costs could be reduced by \$800 [to] \$1,400 per household." At \$1,100 per location on the low end and \$3,040 per location on the high end, the cost to build fixed wireless to every home where no provider reported offering 10/1 ranges from \$361 million to \$996 million according to ECD. To provide fixed wireless to every home where no provider reported offering 25/3, the cost ranges from \$492 million to \$1.4 billion.¹⁹⁷ The low end of ECD's estimates for fixed wireless is similar to the predicted per location costs listed in documents submitted to the FCC regarding the Connect America Fund by Southern Tier Wireless, a fixed wireless provider serving the state of New York, which says that building fixed wireless networks capable of providing 25/3 cost approximately \$1,200 per location in rural areas.¹⁹⁸

Applying ECD's framework to the latest publicly available coverage data—December 2015—results in lower estimates because providers have continued to expand coverage. Using the low end of ECD's per location estimate for fixed wireless and the high end of ECD's per location estimate for fiber-to-the-home, the cost to cover every home where no provider reported offering 10/1 in Tennessee as of December 2015 ranges from \$210 million to \$733 million. The cost to cover every home where no provider reported offering 25/3 ranges from \$356 million to \$1.2 billion. If the \$5,000 per location estimate for fiber-to-the-home cited by Southern Tier Wireless is used instead, the cost at the upper end of the range would be \$955 million to cover every home where no provider reported offering 10/1 and \$1.6 billion to cover every home where no provider reported offering 25/3.

¹⁹⁵ Tennessee Department of Economic and Community Development 2016.

¹⁹⁶ Southern Tier Wireless 2016.

¹⁹⁷ Tennessee Department of Economic and Community Development 2016.

¹⁹⁸ Southern Tier Wireless 2016.

But the estimates for serving homes where no provider reported 10/1 still don't account for broadband build-outs that will occur as part of the FCC's Connect America Fund phase II (CAF II). The CAF II program provides multi-year grants to large telephone companies-classified as price cap carriers-in exchange for commitments to expand coverage of at least 10/1 to a set number of homes and businesses in census blocks where no provider reported offering service of at least 3 megabits per second download and 0.768 megabits per second upload as of 2013.¹⁹⁹ The FCC determined which blocks would be eligible for funding for each provider, the number of locations in those blocks that providers must serve in exchange for accepting funding, and the amount of funding each provider would be offered. Providers had the opportunity to either accept or reject the FCC's funding offer on a state by state basis.²⁰⁰ Those providers that accept funding but don't meet buildout requirements set by the FCC can have future funding withheld and may have to pay back past funding.²⁰¹ Providers have flexibility to determine which locations to serve in their eligible census blocks. CAF II only provides funding for locations that the FCC determined would cost more than approximately \$50 per month to serve but less than approximately \$200 per month. This means that it is possible for providers to meet their build-out obligations without serving every location in every eligible block and potentially by not serving some eligible blocks at all. Providers also can choose what technology to use to build out their networks as part of CAF II. Although the FCC's funding formula is based on the cost of building fiber-to-the-home, providers can expand service using different technologies as long as they offer service of at least 10/1 with a data cap of at least 150 gigabytes, though 100 gigabytes is acceptable in some circumstances, at prices comparable fixed wireline service in nearby urban areas.²⁰²

In Tennessee, all three providers offered funding through CAF II—AT&T, CenturyLink, and Frontier—accepted. Their funding totals approximately \$30 million per year for up to seven years for a grand total of \$210 million in exchange for expanding coverage to

¹⁹⁹ Federal Communications Commission 2014a; telephone interview with Heidi Lankau, attorney advisor, Federal Communications Commission, September 26, 2016.

²⁰⁰ Telephone interview with Heidi Lankau, attorney advisor, Federal Communications Commission, September 26, 2016.

²⁰¹ Federal Communications Commission 2014a.

²⁰² Telephone interview with Heidi Lankau, attorney advisor, Federal Communications Commission, September 26, 2016; Federal Communications Commission 2014a; and Federal Communications Commission 2016b.

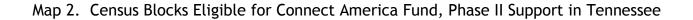
more than 93,000 homes and businesses in areas across the state.²⁰³ See map 2 and appendix H.

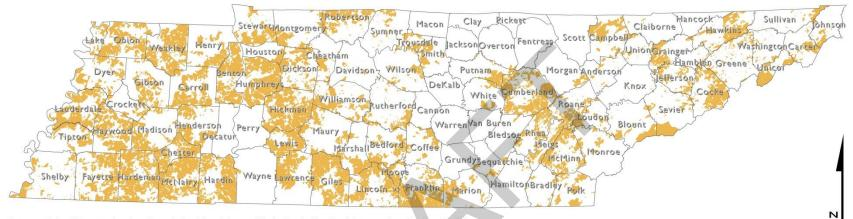
There are 110,843 housing units located in census blocks where no provider reported offering service of at least 10/1 as of December 2015 that are also not eligible for CAF II grants. These households represent the remaining coverage gap that will need to be addressed. Using the low end of ECD's per location estimate for fixed wireless and the high end of ECD's per location estimate for fiber-to-the-home, the cost to cover every home in these remaining census blocks ranges from \$122 million to \$426 million. If the \$5,000 per location estimate for fiber-to-the-home cited by Southern Tier Wireless is used instead, the cost at the upper end of the range would be \$554 million.

Some approaches to enable expansion of coverage to the remaining gap of households include providing grants, reducing providers' tax burdens, reducing local regulation, encouraging public private partnerships, and coordinating the efforts of federal, state, and local governments both with each other and with businesses and non-profit organizations.



²⁰³ Federal Communications Commission 2014a; Federal Communications Commission 2015g; and Federal Communications Commission 2015f.





Source: Federal Communications Commission List of Census Blocks Funded by Final Connect America Cost Model https://www.fcc.gov/general/price-cap-resources

Alternatives for reducing the cost of expanding coverage in remaining unserved and underserved areas: Grants, Tax Incentives, and Pole Attachment Fees

The Tennessee Electric Cooperative Association's observation about the barriers to expanding electric service in the 20th century holds true for broadband today. If cost per customer is too great and expected revenue is too low, providers cannot justify investing in unserved and underserved areas. Reducing the cost to providers of building out their networks through grants and tax incentives targeted to specific areas can help them make a business case for expanding coverage. While reducing pole attachment fees could also decrease costs for providers, the state's authority to regulate fees charged by municipal utilities and electric cooperatives served by the Tennessee Valley Authority may be limited.

Federal and State Grant and Loan Programs

In addition to CAF II, several federal grant and loan programs exist that can reduce the cost of expanding broadband infrastructure. Other states have also adopted their own grant programs to encourage providers to build out networks. The most successful of these provide competitive grants for projects in unserved and underserved areas. While there is a broadband deployment fund established under Tennessee law, it has never been funded by the state.

Connect America Fund: Alternative Model and Auction

There are two additional Connect America Fund grant programs in the process of being finalized. The Connect America Fund alternative model will provide grants to smaller telephone companies classified as rate-of-return carriers. Like CAF II, providers will be offered funding in exchange for commitments to expand coverage to homes and businesses in unserved census blocks. If all eligible providers in Tennessee accept their offers, the Connect America Fund alternative model could result in an additional 64,000 homes and businesses receiving broadband in the next ten years.²⁰⁴

The FCC will also award Connect America Fund grants for additional census blocks through an auction process. According to Douglas Jarrett, a partner at the law firm Keller and Heckman who specializes in telecommunications law,

competitive providers will have the opportunity to bid on those census blocks for which the price-cap carriers decline statewide, model-based

²⁰⁴ Federal Communications Commission 2016a; and Federal Communications Commission 2016e.

offers; competitive providers and price-cap ILECs will be able to bid on those high-cost areas that the FCC expressly excluded from the price-cap offers ("other high-cost areas").

These other high-cost areas include census blocks in which subsidized or unsubsidized providers currently offer broadband in excess of 4 Mbps/1 Mbps but less than 10 Mbps/1 Mbps as well as those in which [Rural Broadband Experiment] applicants applied for funding for broadband at 100 Mbps/25 Mbps and met the basic financial and technical requirements but were not selected. The number of these other high-cost areas is expected to be a small fraction of the areas subject to the statewide offers.²⁰⁵

The preliminary list of eligible locations in each state includes approximately 13,000 homes and businesses in Tennessee.²⁰⁶ The auction is expected to take place within the next year.

Other Federal Grant and Loan Programs

There are several other federal grant and loan programs available to providers and communities for expanding broadband coverage. As described in a guidebook on broadband funding opportunities published by the office of Senator Kirsten Gillibrand of New York, some of these grant and loan programs include those provided by the US Department of Agriculture, the Appalachian Regional Commission, and the US Department of Health and Human Services:

United States Department of Agriculture (USDA) Rural Development

1) Rural Broadband Access Loan and Loan Guarantee Program

Provides loans and loan guarantees to eligible applicants, including telephone companies, telephone cooperatives, municipalities, nonprofit organizations, and tribes, to deploy infrastructures that provide broadband service in rural communities that meet the program's eligibility requirements.

Additional Information:

²⁰⁵ Jarrett 2015.

²⁰⁶ Federal Communications Commission 2016h.

Broadband Service means any technology having the capacity to transmit at a minimum transmission speed of 200 kbps both from and to a residential subscriber. The rate of data transmission is subject to annual review and will be published in the Notice of Funds Availability at the beginning of each fiscal year.

Loans maturities are equal to the composite economic life of the facilities financed. The interest rate for the Cost-of-Money program is equal to the cost of borrowing to the Department of Treasury for a comparable maturity.

The 4-Percent program interest rate is 4 percent and the maximum loan amount for the 4- Percent program is \$7.5 million. The interest rate for the Guarantee program is set by the lender.

Eligibility:

Eligible rural communities are any area of the United States (which includes its territories and insular possessions) that is not contained in an incorporated city or town with a population in excess of 20,000 inhabitants, based on the most recent available information of the Bureau of the Census.

The following are eligible: cooperative, nonprofit, limited dividend or mutual associations, limited liability companies, commercial organizations, Indian tribes, tribal organizations, state government, local government, including those located in the U.S. territories and countries included in the Compact of Free Association Act of 1985, providing or proposing to provide broadband services in eligible rural communities.

2) Community Connect Broadband Grants Program

Provides community access to broadband services in unserved areas through a one-time grant to such organizations as tribes, cooperatives, private companies, and universities, and uses the infrastructure built by the grant to create opportunities for continued improvement.

Additional Information:

The funding will support construction, acquisition, or lease of facilities, including spectrum, to deploy broadband transmission services to all

critical community facilities and to offer such service to all residential and business customers located within the proposed service area.

The funding can be put towards the improvement, expansion, construction, acquisition, or leasing of a community center that furnishes free access to broadband Internet service, provided that the community center is open and accessible to area residents before, during, and after normal working hours and on Saturday or Sunday.

All equipment purchased with grant and/or matching funds must be new or non-depreciated.

Eligibility:

Applicants must be organized as an incorporated organization, an Indian tribe or tribal organization, a state or local unit of government, or other legal entity, including cooperatives or private corporations or limited liability companies organized on a for profit or not-for profit basis.

The project must deploy Basic Broadband Transmission Service, free of all charges for at least 2 years, to all Critical Community Facilities located within the proposed Service Area. Additionally, it should offer Basic Broadband Transmission Service to residential and business customers within the proposed Service Area.

3) Telecommunications Infrastructure Loan Program

The Telecommunications Infrastructure Loan Program makes Long-term direct and guaranteed loans to qualified organizations for the purpose of financing the improvement, expansion, construction, acquisition, and operation of telephone lines, facilities, or systems to furnish and improve Telecommunications service in rural areas.

Additional Information:

Long-term direct and guaranteed loans to qualified organizations for the purpose of financing the improvement, expansion, construction, acquisition, and operation of telephone lines, facilities, or systems to furnish and improve.

Telecommunications service in rural areas. "Rural area" is defined as any area of the United States, its territories and insular possessions (including

any areas within the Federated States of Micronesia, the Republic of Palau) not included within the boundaries of any incorporated or unincorporated city, village, or borough having a population exceeding 5,000 inhabitants.

Applications are accepted year round and are not competitive. The types of loans offered include; cost-of-money loans, guaranteed loan (including federal financing bank loans) and hardship loans.

Eligibility:

Eligible applicants consist of telephone companies or cooperatives, nonprofit associations, limited dividend associations, mutual associations or public bodies including those located in the U.S. Territories and countries included in the Compact of Free Association Act of 1985, providing or proposing to provide telecommunications service to meet the needs of rural areas.

A beneficiary must be a resident of rural areas and others who may also receive telephone service as a result of service provided to a rural area.

4) Distance Learning and Telemedicine [DLT] Loans and Grants Program

Provides loans and grants to rural community facilities (e.g., schools, libraries, hospitals, and tribal organizations) for advanced telecommunications systems that can provide health care and educational benefits to rural areas.

Additional Information:

The DLT Program provides three kinds of financial assistance; a full grant, grant-loan combination, and a full loan.

Eligibility:

To be eligible for a grant, your organization must:

• Currently deliver or propose to deliver distance learning or telemedicine services for the term of the grant. To receive a grant, the purposes must meet the grant definition of distance learning and telemedicine. The DLT program is focused on sustainability.

Planning studies, research projects, and short-term demonstration projects of less than two years will not be considered.

- Be legally organized as an incorporated organization or partnership; an Indian tribe or tribal organization; a state or local unit of government; a consortium; or other legal entity, including a private corporation organized on a for profit or not-for profit basis with the legal capacity to contract with the United States Government.
- Operate a rural community facility or deliver distance learning or telemedicine services to entities that operate a rural community facility or to residents of rural areas at rates calculated to ensure that the benefit of the financial assistance passes through to such entities or to residents of rural areas.

Appalachian Regional Commission (ARC)

Appalachian Regional Commission Project Grant Program

This program awards grants to projects that create jobs and improve infrastructure, enabling the people of Appalachia to compete in a global economy. These grants include funds that may be used to improve broadband access, such as distance learning, telehealth/telemedicine, egovernment, and e-business applications and workforce development.

Additional Information:

Most ARC project grants originate at the state level. Potential applicants should contact their state's ARC program manager, whose contact info is below, to request a pre-application package.

ARC project grants can be used for business development and entrepreneurship, education and training, health care access, physical infrastructure, including broadband, and leadership development and civic capacity.

United States Department of Health and Human Services: Health Resources and Services Administration

1) Telehealth Network Grants

Funds proposals that develop sustainable telehealth programs and networks in rural and frontier areas.

Additional Information:

Telehealth Network grants are competitively awarded to proposals that best demonstrate the use of telehealth networks to improve healthcare services for the medically underserved in rural and frontier communities.

Eligibility:

HRSA rural health programs fund rural hospitals, health centers, local clinics, and other qualified health organizations.

2) Telehealth Resource Center Grant Program

Provides grants that support the establishment and development of telehealth resource centers to assist health care providers in the development of telehealth services, including decisions regarding the purchase of advanced telecommunications services.

Additional Information:

Telehealth Network grants are competitively awarded to proposals that provide the best support for the establishment of Telehealth Resource Centers. These centers are to assist healthcare organizations, healthcare networks, and healthcare providers in the implementation of cost-effective telehealth programs in medically underserved rural populations.

Eligibility:

HRSA rural health programs fund rural hospitals, health centers, local clinics, and other qualified health organizations.²⁰⁷

The US Department of Education, US Department of Housing and Urban Development, Institute of Museum and Library Services, and US Department of Commerce also have programs listed in the guidebook published by Senator Gillibrand's office. See appendix I.

²⁰⁷ Gillibrand 2015.

State-Based Grant Programs

Several states have their own grant programs for expanding broadband coverage. The most successful of these, including Maine and Minnesota, use a competitive bidding process to choose projects to ensure that state funds maximize coverage in unserved and underserved areas. Maine's infrastructure grant program has resulted in almost 39,000 homes and businesses getting access to broadband since 2007. The program provides approximately \$1 million per year in competitive grants to providers to expand coverage in unserved and underserved areas. The state defines unserved areas as those without access to at least 1.5 megabits per second download, and it defines underserved areas as those with at least 1.5 megabits per second download but less than 10 megabites per second download. Grant applications are scored in part based on improvement in the maximum capacity that will be offered to the area but must result in minimum service of 10 megabits per second download and 10 megabits per second upload. The technology used to provide service is not scored. Grant recipients are expected to provide matching funds; overall, the program tries to achieve a 50-50 ratio between grants and provider matches, but the ratio for individual projects may vary. The program is funded through a 0.25% tax on communications services.²⁰⁸

Minnesota's Border-to-Border Broadband Development Grant Program funded projects for approximately 6,000 homes and businesses in 2015.²⁰⁹ Like Maine, Minnesota uses a competitive application process and grants are only available for unserved and underserved areas. Minnesota, however, currently defines unserved areas as those without access to 25/3 from a wireline provider, and it defines underserved areas as those with access of at least 25/3 but less than 100 megabits per second download and 20 megabits per second upload from a wireline provider. Minnesota's program requires recipients to provide at least 50% of project costs and caps individual awards at \$5 million, and local governments and for-profit and non-profit providers are all eligible to apply. While recipients have some flexibility when determining what technologies they will use for their networks, they must provide wireline service. Whereas Maine funds its program through a tax on telephone service, Minnesota relies on annual appropriations from the state's legislature, which appropriated \$35 million

²⁰⁸ Memorandum announcing 10th round of grants from Phil Lindley, executive director, ConnectME Authority, February 26, 2016

http://www.maine.gov/connectme/grants/infrastructure/docs/ConnectME_BroadbandGrantTenthCvrLtr. doc; ConnectME Authority 2016; and ConnectME Authority 2015.

²⁰⁹ Minnesota Department of Employment and Economic Development 2015.

for 2016 with \$500,000 reserved for low income areas and \$5 million reserved for underserved areas. 210

Similar programs exist in Wisconsin, Vermont, and Colorado. Wisconsin's Broadband Expansion Grant program has up to \$1.5 million in grants available per year and is managed by the state's public service commission. Priority is given to projects in unserved or underserved census blocks. Broadband is defined as wireline or fixed wireless service of at least 25/3, not including satellite service, and underserved areas are those that don't have access to at least two providers offering servicer that meets the state's definition. In fiscal year 2014 and fiscal year 2015, the program resulted in completed projects that have expanded or improved service to approximately 3,300 homes.²¹¹

Vermont's Connectivity Initiative is also managed by the state's public service commission. The commission determines which census blocks in the state are eligible for funding. The program uses a competitive application process to award grants, and recipients are obligated to provide a minimum of 10/1 service. The program awarded almost \$886,000 in grants in 2015 to serve 175 locations and is funded by a 2% tax on all retail telecommunications services in the state and penalties collected from providers of wholesale telecommunications services that don't meet their required performance standards.²¹²

Colorado's Broadband Deployment Fund had up to \$2.4 million available in its first grant cycle. Grants can cover up to 75% of infrastructure costs for a project but can only be used in contiguous areas where the majority of households lack access to at least one satellite provider and at least one non-satellite provider that both offer service of at least 25/3. Eligible areas must also be unincorporated or located in cities with fewer than 5,000 residents but not in an area required to be served under an existing franchise agreement. Funds cannot be used to duplicate those received from other federal or state programs. Recipients are limited to telephone cooperatives and electric cooperatives that existed as of May 10, 2014 as well as for-profit companies. Recipients

²¹⁰ Minnesota Department of Employment and Economic Development "Broadband Grant Program: Overview"; and Minnesota Department of Employment and Economic Development 2016.

²¹¹ Wisconsin Public Service Commission 2016; Wisconsin Revised Statutes 196.504; Wisconsin Public Service Commission "Summary of FY 2014 Broadband Grants"; and Wisconsin Public Service Commission "Summary of FY 2015 Broadband Grants."

²¹² Vermont Department of Public Service 2015.

must provide service for at least five years at a capacity of at least 25/3 and must begin service within two years.²¹³

California and New York also have broadband grant programs, but they rely on much greater levels of funding. California's Advanced Services Fund was established in 2007 as a \$100 million grant and loan program, and it received an additional \$125 million in 2010. The program's infrastructure grant and revolving loan account had awarded almost \$100 million in grants and loans in support of 51 projects benefiting approximately 300,000 households as of 2015.²¹⁴ New York's broadband grant program, which awarded its first grants in 2016, will provide \$500 million in funding through 2018 to expand coverage.²¹⁵

While these grant programs all fund projects that provide service directly to end users, some states also have programs that fund construction of middle-mile infrastructure to connect communities to the broader internet. Colorado, for example, has a \$20 million grant program for middle-mile infrastructure,²¹⁶ and in Massachusetts, a 1,200 mile fiber-optic network connecting 123 communities in the western and north central parts of the state was completed in 2014 using more than \$44 million in state grants in addition to more than \$45 million in federal grants.²¹⁷ Massachusetts also completed a middle-mile network on Cape Cod in 2013 using \$5 million in state funds to leverage \$32 million in federal funding.²¹⁸ Similarly, Kentucky is partnering with several private companies, including Macquarie Capital, a venture capital firm, to build a middle-mile network to ensure that all communities in the state have fiber-optic connections to the broader internet.²¹⁹

There are communities in Tennessee that don't have their own points of presence where they can connect directly to the internet backbone.²²⁰ While providers interviewed said that it can cost more to provide service in communities without direct access to middle-

²¹³ Colorado Department of Regulatory Agencies 2016a; and Colorado Department of Regulatory Agencies 2016b.

²¹⁴ California Public Utilities Commission 2016; and California Public Utilities Commission 2015.

²¹⁵ Shueh 2016; and New York Governor's Office 2016.

²¹⁶ Colorado Department of Local Affairs "Broadband Program Grants and Eligibility."

²¹⁷ Massachusetts Broadband Institute "MassBroadband 123 Network."

²¹⁸ Massachusetts Broadband Institute "OpenCape"; and Massachusetts Broadband Institute "History."

²¹⁹ Kentucky Wired 2016; and Kentucky Wired "Quick Facts."

²²⁰ Clarksville-Montgomery County Planning Team and Connected Tennessee 2015.

mile networks, they also said that the cost of building out middle-mile networks is not always the most significant when expanding coverage.²²¹

Tennessee Broadband Deployment Fund

A broadband deployment fund is already established under Tennessee law. Tennessee Code Annotated, Section 7-59-315, tasks the Tennessee Regulatory Authority (TRA) with developing guidelines in consultation with Connected Tennessee for administering the fund. Any grants from the fund are to be used to expand broadband coverage in unserved areas. Grants can be made to local governments as well as providers. The fund relies on appropriations from the General Assembly, but no money has been appropriated to it.

Taxes

At the Commission's May 2016 meeting, representatives of for-profit providers and telephone cooperatives said that the state could facilitate the expansion of coverage by exempting providers from sales taxes on equipment purchases. Moreover, Representatives of for-profit telephone companies and telephone cooperatives said that assessing their telecommunications property at the commercial rates for property tax purposes, like cable television companies, rather than at the higher utility rates could help them invest more in their networks.²²² But simply eliminating or reducing these taxes across the board does not necessarily encourage providers to provide service in previously unserved or underserved areas. Several other states, however, have adopted tax credits that are tailored to encourage broadband development in areas that currently lack it.

Equalizing Assessment Rates for Property Tax Purposes

Tennessee is one of only eight states—including Alabama, Kansas, Louisiana, Maryland, Mississippi, Montana, and Oklahoma—that assess the telecommunications property of legacy telephone companies at higher rates for property tax purposes than the telecommunications property of legacy cable television companies.²²³ In Tennessee, telephone companies' telecommunications property is assessed at the 55% utility rate whether personal or real, while cable television companies' telecommunications

²²¹ Interview with Ben Lovins, senior vice president, telecommunications division, Jackson Energy Authority, August 11, 2016; and telephone interview with Ramona Carlow, Mike Lieberman, Beth Fujimoto, and Joelle Phillips, AT&T, October 14, 2016.

²²² Panel discussion of regulatory landscape for broadband providers, TACIR, May 26, 2016.

²²³ National Conference of State Legislatures 2015.

property is assessed at the commercial rates of 30% for personal property and 40% for real property. At the Commission's May 2016 meeting, representatives for telephone companies said that assessing their property at the lower commercial rates would put them on equal footing with cable television companies.²²⁴

Assessing telephone companies' telecommunications property at the commercial rates rather than the utility rate for property tax purposes would reduce local revenue by more than \$16 million per year according to the Tennessee Comptroller of the Treasury.²²⁵ Further, of the eight states that assess telephone companies at higher rates than cable companies, Tennessee is one of three—including Kansas and Louisiana—that partially offset the additional taxes these companies pay.²²⁶ Tennessee's ad valorem tax reduction fund was established in 2000 and is funded by a tax on telephone companies' business customers. The Tennessee Comptroller of the Treasury determines what each telephone company would owe if it were assessed at the lower commercial rates rather than the utility rate and distributes the difference between the two to each company from the fund. If the fund does not have enough money to compensate each company fully, then payments are distributed based on each telephone company's contribution to it. The fund paid out more than \$9 million in 2016.²²⁷

Sales Tax on Broadband Equipment Purchases

Twenty-two states and the District of Columbia don't tax the sale of broadband equipment. Five—Alaska, Delaware, Montana, New Hampshire, and Oregon—don't have any sales tax. The rest—Arizona, Connecticut, the District of Columbia, Hawaii, Indiana, Iowa, Michigan, Minnesota, Mississippi, Missouri, New Jersey, New York, North Carolina, North Dakota, Ohio, Pennsylvania, Utah, and West Virginia—exempt the purchase of broadband equipment from sales taxes.²²⁸ Tennessee already exempts the purchase of equipment for certain industries from sales taxes.²²⁹ Exempting the purchase of broadband equipment as well would reduce state revenue by

²²⁴ Panel discussion of regulatory landscape for broadband providers, TACIR, May 26, 2016.

²²⁵ Email from Gary Harris, director, office of state assessed properties, Tennessee Comptroller of the Treasury, October 7, 2016.

²²⁶ National Conference of State Legislatures 2015.

²²⁷ Panel discussion of regulatory landscape for broadband providers, TACIR, May 26, 2016; and Tennessee Code Annotated, Section 67-6-221 and 67-6-222.

²²⁸ Email from Jeff Van Dyke, vice president, government affairs, AT&T, September 28, 2015; and Moreno 2016.

²²⁹ Tennessee Code Annotated, Section 67-6-301 et seq.

approximately \$45.5 million per year and local revenue by approximately \$16.3 million per year according to the Tennessee Department of Revenue.²³⁰

Moreover, exempting the purchase of broadband equipment from sales taxes regardless of where it is deployed would not necessarily encourage providers to expand coverage in unserved areas. Of the states that don't tax broadband equipment purchases, Mississippi provides a 100% exemption in moderately developed and less developed counties, which it designates as tier two and tier three counties, and only a 50% exemption in developed counties, which it designates as tier one counties.²³¹

Tax Credits

Mississippi and Georgia offer tax credits to providers for making broadband infrastructure investments in underdeveloped areas. Mississippi offers tax credits for purchases of broadband equipment that can be applied to up to 50% of providers' aggregated franchise and income taxes. Credits can be taken annually for up to 10 years beginning with the year the equipment is put in service. The annual credits are equal to a percentage of the cost of the equipment and varies based on where the equipment will be put in service:

- 5% in developed counties (tier 1),
- 10% in moderately developed counties (tier 2), and
- 15% in less developed counties (tier 3).

Unused credits in any year can be carried forward for up to ten years, but the total value of credits taken cannot exceed the original cost of equipment.²³²

Like Mississippi, Georgia offers tax credits for infrastructure investment, including telecommunications infrastructure, that vary based on where equipment is put in service. Georgia's credit can be used to offset up to 50% of providers' state corporate income tax liabilities, and if credits exceed that threshold they can be carried forward for up to 10 years as long as the equipment remains in service. Credits are equal to

• 5% of capital investment of at least \$50,000 in the 71 least developed counties based on unemployment, per capita income, and poverty levels;

²³⁰ Email from Barbara Sampson, assistant commissioner, Tennessee Department of Revenue, October 25, 2016.

²³¹ Mississippi Department of Revenue 2016.

²³² Mississippi Department of Revenue 2016.

- 3% of investment of at least \$50,000 in the counties ranked from 72 through 106 least developed; and
- 1% in all remaining counties.²³³

Idaho, Oregon, and Pennsylvania also offer tax credits for broadband infrastructure investment, but they are not tied to expanding coverage in underdeveloped areas. Idaho offers two tax credits. One of Idaho's credits is equal to 3% of the value of broadband infrastructure investments and can be applied to a providers income and franchise taxes. The credit is capped at the lesser of taxes owed or \$750,000 annually, though any credits exceeding the cap can be carried forward for up to 14 years. Idaho's other credit is also equal to 3% of the value of broadband infrastructure investments and can be applied to up to 50% of providers' income tax liabilities. Credits exceeding the cap can also be carried forward for up to 14 years, but credits can also be recaptured if it's determined by the state utility commission that the investment no longer qualifies for the credit.²³⁴

Pennsylvania offers a credit for mobile broadband equal to 5% of the purchase price of equipment placed into service in the previous tax year. The credit can be applied to up to 50% of providers' income taxes, but the total amount of credits for all providers in the state is capped at \$5 million per year. Unused credits can be carried forward for up to five years.²³⁵

Tax credit programs for other industries, such as the low-income housing tax credit (LIHTC), award credits through competitive application processes. According to the Commission's 2015 report on assessing low-income housing tax credit properties,

The LIHTC program encourages private investment in low-income housing by distributing federal tax credits through state housing agencies to developers. Each year, the Internal Revenue Service (IRS) allocates credits to states in proportion to their population. These allocations are only the first year of a ten-year flow of tax credits. The \$14,940,749 in credits that was allocated to Tennessee in 2014 actually represents a total flow of almost \$150 million in credits to be taken over ten years....

²³³ Official Code of Georgia Annotated, Section 48-7-40 et seq.

²³⁴ Idaho Revised Statutes, Section 63-3029I; and Idaho Revised Statutes, Section 63-3029B.

²³⁵ Pennsylvania Department of Revenue "Mobile Telecommunications Broadband Investment Tax Credit Application."

... Because each state's supply of credits is capped, the IRS requires state housing agencies to allocate them through a competitive process to maximize the number of high-quality low-income housing units constructed or rehabilitated.²³⁶

Developers must agree to restrictions on both the rents and incomes of tenants. In most projects, all of the units are rent-and-income-restricted "both to increase the project's likelihood of being allocated credits and because the amount of credits allocated is based on the number of rent-and-income-restricted housing units in a project."²³⁷ The program is widely considered a success and remains politically popular.²³⁸

Pole Attachments Fees

Fees paid by broadband providers to attach cables and other equipment to utility poles owned by electric utilities and telephone companies also affect the cost of service. In February 2016, the Tennessee Valley Authority (TVA) adopted a formula for calculating pole attachment fees that may nearly double the current median fee charged by the utilities and cooperatives that TVA serves.²³⁹ TVA's formula will apply to most of the utility poles in Tennessee²⁴⁰ and results in larger fees than formulas adopted by the FCC,²⁴¹ which apply to providers attaching equipment to poles owned by for-profit electric utilities and for-profit telephone companies in states that have not opted out of the FCC's guidelines.²⁴²

At its May 2016 meeting, the Commission heard from representatives of broadband providers, including AT&T, the Tennessee Telecommunications Association, and the

²⁴² 47 US Code 224; and 47 Code of Federal Regulations 1.1401 et seq.

²³⁶ TACIR 2015.

²³⁷ TACIR 2015.

²³⁸ TACIR 2015.

²³⁹ Memorandum from John M. Thomas, III, executive vice president and chief financial officer, Tennessee Valley Authority, to Tennessee Valley Authority Board of Directors, January 22, 2016, https://www.tva.com/file_source/TVA/Site%20Content/About%20TVA/Guidelines%20and%20Reports/tv a determination on regulation of pole_attachments.pdf; and Minutes of the Meeting of the Board of Directors, Tennessee Valley Authority, February 11, 2016, approved May 5, 2016, <a href="https://www.tva.com/file_source/TVA/Site%20Content/About%20TVA/Our%20Leadership/Board%20of%20Directors/Meetings/2016/2-11-2016%20Board%20Meeting%20Minutes%20-%20Chattanooga,%20TN%20(Ripped%20PDF).pdf.

²⁴⁰ Panel discussion of regulatory landscape for broadband providers, TACIR, May 26, 2016.

²⁴¹ TACIR staff calculations based on example developed by TVA; see appendixes J and L.

Tennessee Cable Telecommunications Association. These industry representatives said that pole attachment fees can be barriers to expansion and that they could become increasingly important as providers deploy the next generation of wireless broadband networks, which may rely on attaching transceivers to utility poles rather than towers.²⁴³ In a report accompanying its 2016 broadband survey, ECD says that "standardizing and minimizing the pole attachment rates can eliminate uncertainty and reduce costs, which is particularly important in higher cost, rural areas."²⁴⁴

But according to the Tennessee Electric Cooperative Association, the effect of pole attachment fees has been

discussed frequently by the Utilities Telecom Council (UTC), which is a trade association representing the interests of electric, gas, water, pipeline, and other critical infrastructure companies that own, manage or provide telecommunications services in support of their core business. In recent formal comments to the FCC, UTC estimated that pole attachments constitute as little as 1% to 2% of the overall cost of deploying broadband.²⁴⁵

Moreover, representatives for providers at the Commission's May 2016 meeting said that although it would help in some communities, reducing pole attachment rates alone would not guarantee that providers could serve every area in the state because too many other factors affect the cost of expanding broadband networks. They also acknowledged that reimbursement for pole maintenance is a legitimate concern of pole owners.²⁴⁶

When comparing pole attachment fees derived from TVA's and the FCC's formulas, keep in mind their statutory purposes differ: TVA's mandate is to provide its service area with electricity at rates as low as feasible;²⁴⁷ the FCC's goal is to promote deployment and adoption of broadband internet access services.²⁴⁸ These differences

²⁴³ Panel discussion of regulatory landscape for broadband providers, TACIR, May 26, 2016.

²⁴⁴ Tennessee Department of Economic and Community Development 2016.

²⁴⁵ Memorandum from Tennessee Electric Cooperative Association to TACIR, October 21, 2015, <u>https://www.tn.gov/assets/entities/tacir/attachments/2015OctoberTab3BB_TECA.pdf</u>.

²⁴⁶ Panel discussion of regulatory landscape for broadband providers, TACIR, May 26, 2016.

²⁴⁷ 16 US Code 831; and email from Cameron Heck, senior program manager, regulatory assurance, Tennessee Valley Authority, December 1, 2016.

²⁴⁸ Federal Communications Commission 2015c.

are clearly reflected in their formulas, with TVA's formula shifting more of a pole's cost to attachers primarily by allocating more of the pole's length to them in its attachment-fee formula. To understand the formulas, it helps to divide the poles into segments from bottom to top (see figure 2):

- the length in the ground
- the length from ground-level up to the lowest attachment (telecommunications attachments are always below electric attachments)
- the length required for telecommunications attachments
- the "safety space" that separates electric attachments from telecommunications attachments to protect workers
- the length required for electric attachments

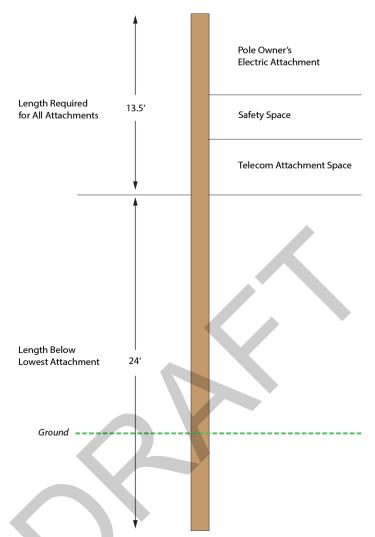


Figure 2. Utility Pole Diagram

Note: Both the FCC and TVA formulas assume a 37.5 foot pole with 13.5 feet required for attachments and 24 feet below the lowest attachment, including the length in the ground.

Source: 47 Code of Federal Regulations 1.1418 and TVA (see appendix J).

Overview of Pole Attachment Fee Regulation

Regulatory oversight for pole attachment fees depends on several factors, including whether a pole is owned by a for-profit or non-profit entity and whether a state has adopted its own regulations. Fees charged for attaching to poles owned by for-profit companies are subject to Federal Communications Commission (FCC) guidelines unless a state has adopted its own. The FCC guidelines establish formulas for calculating the maximum per-pole fees that pole owners may charge as well as the amount of time that pole owners may take when responding to attachment requests.²⁴⁹ Twenty states and the District of Columbia have adopted their own guidelines; Tennessee has not.²⁵⁰

The FCC guidelines, however, do not apply to poles owned by non-profit entities regardless of whether a state has adopted its own guidelines.²⁵¹ As a result, attachment fees for most utility poles in Tennessee are not subject to FCC guidelines because the majority of poles in the state—approximately 80% according to the Tennessee Cable Telecommunications Association—are owned by municipal electric utilities or electric cooperatives.²⁵² The abundance of these municipally and cooperatively owned utilities in Tennessee is a product of 1930s-era legislation that created TVA and authorized it to sell electricity to local utilities for resale with preference to be given to "[s]tates, counties, municipalities, and cooperative organizations of citizens or farmers, not organized or doing business for profit."²⁵³ According to the Commission's 2007 pole attachment report prepared by Dr. Reuben Kyle and Dr. Chris Klein and submitted by the Commission without comment,

among the 50 states and the District of Columbia, Tennessee is exceptional in the extent to which electric power, and *hence the largest share of utility pole ownership*, is provided by municipal electric distributors and cooperatives. Only Nebraska compares with Tennessee in this regard.²⁵⁴ (emphasis added)

TVA's Formula for Calculating Pole Attachment Fees

TVA's board of directors adopted a formula for calculating the pole attachment fees charged by the utilities and cooperatives it serves at the Authority's board meeting on February 11, 2016.²⁵⁵ Although TVA has neither previously adopted nor enforced a

²⁴⁹ 47 US Code 224; 47 Code of Federal Regulations 1.1401 et seq.; and Federal Communications Commission 2015c.

²⁵⁰ Federal Communications Commission 2010b.

²⁵¹ 47 US Code 224; 47 Code of Federal Regulations 1.1401 et seq.

²⁵² Panel discussion of regulatory landscape for broadband providers, TACIR, May 26, 2016.

²⁵³ 16 US Code 831i.

²⁵⁴ TACIR 2007.

²⁵⁵ Minutes of the Meeting of the Board of Directors, Tennessee Valley Authority, February 11, 2016, approved May 5, 2016,

https://www.tva.com/file_source/TVA/Site%20Content/About%20TVA/Our%20Leadership/Board%20of

specific pole-attachment-fee formula, its contracts with these utilities and cooperatives include provisions to ensure they operate for the benefit of electric ratepayers and keep electric rates as low as feasible. The adopted formula divides an estimate of annual costs of pole ownership between all attaching entities, including the utility or cooperative and all telecommunications attachers. As described by TVA,

under this rate methodology, the pole attachment rate is calculated by first establishing the total annual cost of pole ownership, which includes administration, depreciation, maintenance, taxes, and return on investment (ROI). The total cost is then allocated among pole users based on the actual number of pole users, an equal allocation of support space among the pole users, an equal allocation of safety space among pole users that are attaching for communications purposes, and an allocation of usable space to each pole user.²⁵⁶ See appendix J.

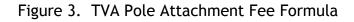
For practical purposes, this means that TVA's formula determines attachment fees by

- 1. allocating a percentage of a pole's overall length to each attaching entity by
 - a. determining the amount of space each entity's attachments actually require;
 - b. dividing all space on the pole below the minimum attachment height, including all of the pole that is buried underground, equally among all attachers;
 - c. dividing the space required to separate electric attachments from telecommunications attachments for worker safety equally among telecommunications attachers;
 - d. dividing the sum of the values from steps (a), (b), and (c) by overall pole length; and
- 2. multiplying the fraction calculated in step (1) by an estimate of the annual cost per pole, which is based on return on investment, net pole investment and net investment for the overall utility plant—both calculated using the utility's annual financial filings with the Federal Energy Regulatory Commission (FERC) and

^{%20}Directors/Meetings/2016/2-11-2016%20Board%20Meeting%20Minutes%20-%20Chattanooga,%20TN%20(Ripped%20PDF).pdf.

²⁵⁶ Memorandum from John M. Thomas, III, executive vice president and chief financial officer, Tennessee Valley Authority, to Tennessee Valley Authority Board of Directors, January 22, 2016, <u>https://www.tva.com/file_source/TVA/Site%20Content/About%20TVA/Guidelines%20and%20Reports/tv</u> a determination on regulation of pole_attachments.pdf.

TVA—and maintenance expenses for poles, administrative expenses and taxes for the overall utility plant, and depreciation, each reported in the same financial filings. See figure 3 and appendixes J and K.



 $Fee = \left(\frac{Space \ Occupied \ by \ Attacher + \left(\frac{Safety \ Space}{\# \ Telecom \ Attachers}\right) + \left(\frac{Space \ Below \ Lowest \ Attachment}{Total \ \# \ Attachers}\right)}{Total \ Pole \ Length}\right) \times (Est. \ Annual \ Pole \ Cost)$

TVA predicts that implementing this formula will increase pole attachment fees charged by most of the region's utilities and cooperatives. According to TVA,

based on a review of current pole attachment rates charged by [municipal utilities and electric cooperatives], the mid-point in the Valley is approximately \$18. Applying the recommended methodology may result in a mid-point of approximately \$30. Although most [utilizes and cooperatives] are expected to see increased rates, some will see decreases from rates that are currently charged.²⁵⁷ See appendix J.

The utilities and cooperatives that TVA serves are expected to begin using the formula by January 2017 for all new and renewal pole attachment contracts (with exceptions granted to January 2018 based on individual circumstances), but TVA will allow up to five years to phase the formula in, depending upon the level of variance between an municipal utility's or electric cooperative's current rate and the new rate applying TVA's approved methodology.²⁵⁸

The FCC's Formulas for Calculating Pole Attachment Fees

Federal law requires the FCC to use different formulas depending on whether the attacher is a cable television company or a telephone company. Like TVA's formula, both multiply a percentage based on the space allocated to each attaching entity by an estimate of the annual cost per pole. Although the FCC estimates annual pole costs in

²⁵⁷ Memorandum from John M. Thomas, III, executive vice president and chief financial officer, Tennessee Valley Authority, to Tennessee Valley Authority Board of Directors, January 22, 2016, <u>https://www.tva.com/file_source/TVA/Site%20Content/About%20TVA/Guidelines%20and%20Reports/tv</u> a determination on regulation of pole attachments.pdf.

²⁵⁸ Memorandum from John M. Thomas, III, executive vice president and chief financial officer, Tennessee Valley Authority, to Tennessee Valley Authority Board of Directors, January 22, 2016, <u>https://www.tva.com/file_source/TVA/Site%20Content/About%20TVA/Guidelines%20and%20Reports/tv_a_determination_on_regulation_of_pole_attachments.pdf</u>.

its cable formula the same way as TVA, it uses lower estimates in its telephone company formula to ensure that both of its formulas produce similar fees despite differences in the way they allocate space.²⁵⁹ Both FCC formulas allocate less space to attachers than TVA's formula with the FCC's cable formula allocating the least.

The FCC's cable formula, like TVA's formula, estimates the annual cost per pole based on net pole investment, net investment for the overall utility plant, maintenance expenses for poles, administrative expenses and taxes for the overall utility plant, and depreciation reported in a utility's financial filings with FERC as well as return on investment.²⁶⁰ Unlike TVA's formula, the FCC's cable formula calculates the space allocation percentage based on

- 1. the amount of space each entity's attachments actually require
- 2. divided by the amount of space used for all attachments, including space required to separate electric attachments from telecommunications attachments for worker safety.²⁶¹ See figure 4 and appendix K.

Figure 4. FCC Pole Attachment Fee Formula when Attacher is a Cable Company

 $Fee = \left(\frac{Space \ Occupied \ by \ Attacher}{Space \ Used \ for \ All \ Attachments}\right) \times (Est. \ Annual \ Pole \ Cost)$

For telephone companies, the FCC guidelines use the greater fee calculated from two applications of a third formula that differ from each other only in how they estimate the annual pole costs to be allocated among the attaching entities. In both cases, the FCC's telephone formula multiplies an estimate of annual pole costs by a percentage of overall pole length allocated to each attaching entity based on

- 1. the amount of space each entity's attachments actually require and
- 2. two-thirds of the space on the pole below the minimum attachment height, including all of the pole that is buried underground, divided equally among all attachers
- 3. divided by overall pole length.²⁶² See figure 5 and appendix K.

²⁵⁹ 47 US Code 224; 47 Code of Federal Regulations 1.1409; and Federal Communications Commission 2015c.

²⁶⁰ 47 Code of Federal Regulations 1.1409(e)(1) and 1.1404(g)(1)(x); Federal Communications Commission 1987; and Federal Communications Commission 2001.

²⁶¹ 47 Code of Federal Regulations 1.1409(e)(1).

²⁶² Federal Communications Commission 2015c.

Figure 5. FCC Pole Attachment Fee Formula when Attacher is a Telephone Company

$$Fee = \left(\frac{Space \ Occupied \ by \ Attacher + \frac{2}{3}\left(\frac{Space \ Below \ Lowest \ Attachment}{Total \ \# \ Attachers}\right)}{Total \ Pole \ Length}\right) \times (Est. \ Annual \ Pole \ Cost)$$

The first application of the FCC's telephone formula, like the TVA formula and the FCC cable formula, estimates the annual cost per pole based on net pole investment, net investment for the overall utility plant, maintenance expenses for poles, administrative expenses and taxes for the overall utility plant, and depreciation reported in a utility's financial filings with FERC as well as return on investment; however, it reduces this estimate by a percentage determined by the number of attachers.²⁶³ Rather than reducing the estimated annual pole cost by a set percentage, the second application excludes depreciation, taxes, and return on investment for the overall utility plant, maintenance expenses for poles, and administrative expenses for the overall utility plant, maintenance expenses for poles, and administrative expenses for the overall utility plant.²⁶⁴ See appendix K.

Pole Attachment Fees are Higher under TVA's Formula than under FCC Guidelines

TVA's formula results in higher pole attachment fees than would be charged under FCC guidelines for poles owned by for-profit entities. The differences can be several orders of magnitude. Applying TVA's formula to the example developed by the Authority in appendix J results in a fee of \$21.11 per year for a telecommunications attacher using one foot of space on a pole with three total attachers. Applying the FCC's guidelines to the same example results in a fee of \$5.50 per year for a cable company and \$5.57 per year for a telephone company. See appendix L

These differences result because TVA and the FCC have divergent goals when regulating pole attachments. TVA's statutory mandate is to provide its service area with electricity at rates as low as feasible.²⁶⁵ According to the Authority,

TVA seeks to ensure that electric systems are operated for the benefit of electric consumers and that electric rates are kept as low as feasible. Ensuring that [municipal utilities and electric cooperatives] are appropriately compensated for the use of electric system assets is

²⁶³ Federal Communications Commission 2015c; and Federal Communications Commission 2001.

²⁶⁴ 47 Code of Federal Regulations 1.1409(e)(2)(ii); and Federal Communications Commission 2001.

²⁶⁵ 16 US Code 831; and email from Cameron Heck, senior program manager, regulatory assurance, Tennessee Valley Authority, December 1, 2016.

important to achieving these goals. Importantly, failure to do so will have a direct impact on retail electric rates because electric ratepayers will be forced to subsidize the business activities of those entities that are utilizing electric system assets.²⁶⁶

In contrast, the FCC's guidelines are based on its goal of "promoting consistent, crossindustry attachment rates that encourage deployment and adoption of broadband internet access services."²⁶⁷

TVA's formula and the FCC's guidelines represent different approaches to allocating utility pole costs between pole owners and attachers without one unfairly subsidizing the other. Because these costs are ultimately passed on to customers, the question becomes how much of overall pole costs should be paid by a pole owner's customers and how much should be paid by each additional attacher's customers. Under the definition used in the Commission's 2007 report, neither TVA's formula nor the FCC's guidelines result in unfair subsidies because they both produce fees that fall between the added annual costs to pole owners resulting from additional attachments and the costs to attachers of installing and maintaining their own poles.²⁶⁸

State Authority to Regulate Fees Charged by Municipal Utilities and Electric Cooperatives Served by TVA may be Limited

TVA's recent action may prevent Tennessee from regulating pole attachment fees charged by municipal utilities and electric cooperatives. According to a 2014 opinion by the state's attorney general (appendix M), Tennessee likely would not be able to enforce pole attachment regulations that either

- cause municipal utilities and electric cooperatives to violate the power contracts they sign with TVA or
- infringe on TVA's authority as the sole regulator of retail electricity rates in its service area.

The opinion says that

²⁶⁶ Memorandum from John M. Thomas, III, executive vice president and chief financial officer, Tennessee Valley Authority, to Tennessee Valley Authority Board of Directors, January 22, 2016, <u>https://www.tva.com/file_source/TVA/Site%20Content/About%20TVA/Guidelines%20and%20Reports/tv</u> a determination on regulation of pole_attachments.pdf.

²⁶⁷ Federal Communications Commission 2015c.

²⁶⁸ TACIR 2007.

[r]egulation by the State of the rates, terms, and conditions of pole attachments of the TVA's distributors is not, currently, clearly preempted by the TVA Act, provided that State regulation does not affect either those distributors' rates for electric power or their ability to comply with their agreements with the TVA. *If the TVA were to assert its discretionary control over the rates and revenues of its distributors in a manner that directly affected pole attachments, regulation by the State would likely be preempted.*²⁶⁹ (emphasis added)

Local regulation of public rights of way and zoning can affect whether providers are able to expand coverage.

Broadband is classified as an interstate service for regulatory purposes by the Federal Communications Commission. According to the FCC,

as a general matter, mixed-jurisdiction services are typically subject to dual federal/state jurisdiction, except where it is impossible or impractical to separate the service's intrastate from interstate components and the state regulation of the intrastate component interferes with valid federal rules or policies. With respect to broadband Internet access services, the Commission has previously found that, "[a]lthough . . . broadband Internet access service traffic may include an intrastate component, . . . broadband Internet access service is properly considered jurisdictionally interstate for regulatory purposes."²⁷⁰ (ellipses in original)

While classifying broadband as jurisdictionally interstate limits states' ability to regulate some aspects of service, such as the rates that providers charge subscribers,²⁷¹ it still provides state and local governments flexibility in matters related to zoning and public rights of way. According to the FCC, it has "long recognized the important responsibility of local and state governments to manage rights-of-way,"²⁷² and federal law "preserves state and local authority over zoning and land use decisions" for wireless broadband facilities.²⁷³ But some restrictions still exist. As described in a 2011 article in St. John's Law Review,

²⁶⁹ Tennessee Office of the Attorney General 2014b.

²⁷⁰ Federal Communications Commission 2015e.

²⁷¹ Nuechterlein and Weiser 2013; and Federal Communications Commission 2015e.

²⁷² Federal Communications Commission 2002.

²⁷³ Federal Communications Commission 2007.

Section 253 of the [Federal Telecommunications Act] prohibits any state or local government from interfering with a telecommunications provider's ability to provide service, unless the state's regulation falls within one of the two safe harbor provisions. The first safe harbor provision allows state and local governments to "regulate telecommunications in the public interest, as long as such regulations are competitively neutral." The second safe harbor provision allows state and local "regulations relating to right-of-way management and compensation which are competitively neutral and nondiscriminatory."²⁷⁴

Similarly, state and local zoning authority related to the siting of wireless broadband facilities is not absolute. According to Jonathan Nuechterlein, a lawyer who specializes in telecommunications law, and Philip Weiser, former dean of University of Colorado Law School,

Section 332(c)(7)(B) of the [Federal Telecommunications Act], added in 1996, balances the interests of zoning authorities with those of wireless carriers by limiting the substantive bases on which localities can exclude transmission facilities from particular areas and permitting aggrieved parties to seek review in either federal or state court. This provision requires localities to base any denial of a siting request on "substantial evidence," an amorphous standard that, as one court explains, "requires balancing two considerations. The first is the contribution that the antenna will make to the availability of cellphone service. The second is the aesthetic or other harm that the antenna will cause. The unsightliness of the antenna and the adverse effect on property values that is caused by its unsightliness are the most common concerns. . . . But adverse environmental effects are properly considered also, and even safety effects: fear of adverse health effects from electromagnetic radiation is excluded as a factor, but not, for example, concern that the antenna might obstruct vision or topple over in a strong wind."275 (ellipses in original)

Balancing the interests of providers and their customers with those of state and local governments is no small task. At the Commission's May 2016 meeting, representatives for providers said that local permitting processes can delay projects for months and zoning ordinances in some communities can, in effect, prohibit the construction of cell

²⁷⁴ Lippert 2011.

²⁷⁵ Nuechterlein and Weiser 2013.

towers. Access to rights of way is also increasingly important for wireless providers because the next generation of wireless networks may rely on attaching transceivers to utility poles.²⁷⁶ In the report produced along with its 2016 broadband survey, ECD says that slow permitting processes "can add uncertainty in the construction timeline as well as significant costs. Crews can sit idle while waiting for permitting approvals and this adds to the overall cost of construction."²⁷⁷ But controlling access to rights of way and regulating land use through zoning are vital local government functions, and once facilities are permitted and installed, they can be modified without government approval. For example, wireless facilities located in public rights of way can have their height increased by the greater of 10 feet or 10% of their current height and can have additional equipment attached to them as long as it doesn't protrude more than 6 feet from the original structure without local government approval.²⁷⁸

Streamlined Permitting and Broadband Ready Communities

Some states, including Indiana and Wisconsin, help local governments that want to streamline local permitting processes signal to providers that they have removed regulatory barriers to broadband investment. Indiana certifies communities as "broadband ready" if they

- appoint a single point of contact for all matters related to broadband development projects;
- allow for the electronic submission of all forms, applications, and documentation required for a broadband development project;
- require that all permit applications are approved or denied within 10 business days after they are filed;
- assure that all inspections related to a broadband project will be completed in a timely and expeditious manner; and
- adopt procedures that prohibit them from
 - a. requiring the designation of a final contractor to complete a broadband project;
 - b. imposing a fee to review an application or to issue a permit on a broadband project;

²⁷⁶ Panel discussion of regulatory landscape for broadband providers, TACIR, May 26, 2016.

²⁷⁷ Tennessee Department of Economic and Community Development 2016.

²⁷⁸ 47 Code of Federal Regulations 1.40001.

- c. imposing a seasonal moratorium on the issuance of permits for a project; and
- d. discriminating among communications service providers.²⁷⁹

According to the Indiana Economic Development Corporation,

the Broadband Ready Community certification sends a signal to the telecommunication industry that a community has taken steps to reduce barriers to broadband infrastructure investment.

While investment in broadband infrastructure is not guaranteed to follow once a community obtains the certification, reducing the regulatory hurdles that deter investment is a key step towards creating an environment ripe for broadband investment.²⁸⁰

Wisconsin has adopted a similar process for certifying communities as "Broadband Forward!" Just as in Indiana, eligible communities in Wisconsin must appoint a single point of contact for broadband projects and allow forms to be submitted electronically; they are also prohibited from imposing moratoria on new projects, discriminating among providers, and requiring applicants to designate a final contractor. In Wisconsin, applications must be approved or denied within 60 days, and unlike Indiana, communities can collect permitting fees as long as they are reasonable and application fees as long as they don't exceed \$100. Further, communities are prohibited from conditioning approval on government access to the network.²⁸¹

Dig Once Policies

In addition to discussing the benefits of streamlined permitting, ECD also says that socalled dig once policies can facilitate construction of broadband infrastructure. ECD says that

policies that encourage placement of conduit or fiber optic cable when a trench is open eliminate much of the capital costs for network deployment. By coordinating with other City, County or State capital projects such as sidewalk improvements, establishment of trails, implementation of street lighting, road construction and road widening

²⁷⁹ Indiana Economic Development Corporation "Broadband Ready Communities."

²⁸⁰ Indiana Economic Development Corporation "Broadband Ready Communities."

²⁸¹ Wisconsin Revised Statutes 196.504(4).

projects, additional conduit can be placed within the trench when other work is being performed in the right of way. Coordination with other utility projects can substantially decrease the costs of broadband infrastructure.

A *Dig Once Policy* typically has the following components:

- All public works or installation of other telecom, cable or utility infrastructure allows for conduit to be placed on behalf of the local or State government and any other entities that want to participate. If there is an open trench, the policy provides for coordination of street cuts and excavations with utilities, public works, developers and other interested parties. This maximizes the opportunity for broadband-specific conduit installation, while minimizing cost, community disruption and damage to existing infrastructure.
- A notice period informing other entities that an open trench will be available for placement of their conduit and/or fiber optic facilities.
- Allows for shadow conduit to be placed on behalf of the local and/or State government. The installation of empty and/or spare conduit by a public agency when excavations occur in the public right of way, with agency (Town, City or County) costs limited to the incremental costs of the conduit only....

Additionally, various government agencies can establish *Joint Trench Agreements* and *Joint Build Agreements* with other telecommunications, cable or utility providers. Cost for placement of conduit or fiber will be shared amongst all entities, allowing each to take advantage of the other's trenching. Standardization of these agreements across all potential owners of underground infrastructure can be established to ensure all parties are aware of the joint trenching opportunities as they become available.²⁸²

There is a dig once provision already in Tennessee law, though it only applies in areas of new construction or property development. Tennessee Code Annotated, Section 7-59-310(b) requires municipalities, counties, and other permitting authorities to condition the issuance of permits for open trenching in cases of new construction or property development where utilities are to be placed underground on the developer or

²⁸² Tennessee Department of Economic and Community Development 2016.

property owner providing notice to all cable television providers so that they can place their equipment in the trench while it is open. If notice is not given, the developer or property owner is responsible for the cost of new trenching.

One Touch Make Ready

ECD also says that one touch make ready processes can help streamline the expansion of coverage. Traditionally, when a new attacher wants to place its equipment on a utility pole, all existing attachers are notified and move their own equipment one-by-one to accommodate the new attachment. One touch make ready policies allow a pole owner to designate a single contractor to move all existing attachments at once. According to ECD,

one of the most unpredictable and costly components of fiber optic construction is the "make-ready" process. "Make-ready" refers to the inspections, engineering, and rearrangements necessary to accommodate the installation of multiple cables on a utility pole. Make-ready engineering for placement of fiber optic cables needs to comply with the National Electric Safety Code (NESC). Compliance may include moving existing fiber optic cable, increasing the load bearing ability of poles and/or the transfer or replacement of existing poles required to accommodate the attachment of new fiber optic cable. At times, the makeready process can require multiple companies to dispatch crews with specialized equipment and bucket trucks to move their physical attachments on the communications portion of utility poles, causing slowdowns and duplicate expenses for deployments.

In order to better streamline this time consuming and high-cost element, a *One-touch Make-Ready Process* or *One Truck-Roll Procedure* can be established to enable and encourage all of this work to be done by one company rather than by many.²⁸³

Louisville, Kentucky, and Nashville have both adopted one touch make ready ordinances, but providers have sued to block their enforcement in both cases. In its initial complaint against Nashville filed in the US District Court for the Middle District of Tennessee, AT&T says that the city's one touch make ready ordinance

²⁸³ Tennessee Department of Economic and Community Development 2016.

deprive[s] [AT&T] of an adequate opportunity to assess the potential for network disruption caused by the alteration or relocation, and to specify and oversee the work on AT&T's own facilities to ensure any potential for harm to its network, including harm to the continuity and quality of service to its customers, is minimized.

The Ordinance also permits an Attacher to rearrange AT&T facilities on [Nashville Electric Service] (NES) poles without regard to AT&T's standards for work on its facilities. Within thirty days after completing the work, the Attacher must notify AT&T of the work on AT&T's facilities. AT&T then has sixty days to inspect the work, and if it does not meet NES standards, AT&T can demand the work be corrected at the Attacher's expense. Further, the Attacher must indemnify NES for any claims made by AT&T, but it is not required to indemnify AT&T for any harm resulting from the work on AT&T's facilities.²⁸⁴

AT&T says in its complaint that the ordinance conflicts with the FCC's pole attachment regulations. According to AT&T,

[t]he pole attachment rights and obligations created by the Ordinance are a drastic departure from, and conflict with, those set forth in federal regulations promulgated by the Federal Communications Commission. The federal Communications Act authorizes the FCC to "regulate the rates, terms, and conditions for pole attachments to provide that such rates, terms, and conditions are just and reasonable," and it directs the FCC to "prescribe by rule regulations to carry out the provisions of this section." 47 U.S.C. § 224(b)(1), (2).

Under the FCC's regulations, an entity with existing attachments, including AT&T, is entitled to prior written notice in the event any makeready work would affect the entity's facilities. 47 C.F.R. § 1.1420(e). Under the FCC's regulations, the entity with existing attachments, including AT&T, has up to 60 days (and potentially more, depending upon the type of facilities and size of the order) to modify its attachments to accommodate a new attacher. 47 C.F.R. § 1.1420(e). Further, under the FCC's regulation, a new attacher may hire a contractor to complete the

²⁸⁴ Bell South Telecommunications, LLC v. Metropolitan Government of Nashville and Davidson County, Tennessee et al., US District Court for the Middle District of Tennessee, Complaint for Declaratory Relief and Injunctive Relief, filed September 22, 2016.

make-ready work itself only if the work has not been completed by the specified deadline. 47 C.F.R. § 1.1420(i).²⁸⁵

But the FCC's pole attachment regulations for the make-ready process, much like its regulations for pole attachment fees, only apply to poles owned by for-profit companies.²⁸⁶ TVA does not regulate the make-ready process for poles owned by the municipal utilities and electric cooperatives it serves, only pole attachment fees.²⁸⁷

Utility poles owned by for-profit entities, like AT&T, in Nashville—approximately 20% of poles in the city—are subject to the FCC's make-ready regulations because Tennessee has not opted out of them, unlike Kentucky. But the FCC, in a statement of interest filed on its behalf by the US Department of Justice in AT&T's lawsuit against Louisville, Kentucky, says that one touch make ready policies generally do not conflict with the FCC's regulations. According to the FCC,

[h]istorically, restrictions on access to utility poles have been a significant impediment to the deployment of competitive telecommunications services. The Commission has repeatedly recognized that "lack of reliable, timely, and affordable access to physical infrastructure — particularly utility poles — is often a significant barrier to deploying wireline and wireless services." As recently as 2011, the Commission found "pervasive and widespread problems of delays in survey work, delays in make-ready performance, delays caused by a lack of coordination among existing attachers, and other issues" that create significant obstacles for new attachers.

One frequent source of delay in deploying new pole attachments involves "make-ready" work, which generally consists of moving or rearranging existing wires and attachments to make space for new attachments. These delays can be caused not only by pole owners, but also by "existing attachers' action (or inaction) to move equipment to accommodate a new attacher, potentially a competitor." "[E]xisting attachers . . . have little

²⁸⁵ Bell South Telecommunications, LLC v. Metropolitan Government of Nashville and Davidson County, Tennessee et al., US District Court for the Middle District of Tennessee, Complaint for Declaratory Relief and Injunctive Relief, filed September 22, 2016.

²⁸⁶ 47 Code of Federal Regulations 1.1402(a).

²⁸⁷ Interview with Jennifer Brogdon, director of regulatory assurance, Tennessee Valley Authority and Cameron Heck, senior program manager, regulatory assurance, Tennessee Valley Authority, November 3, 2016.

incentive to cooperate, especially if the applicant will be a competitor, and this constrains the[] ability to provide timely pole access to new attachers." And in many cases, the pole owner is itself a telecommunications provider that competes with—and therefore has incentive to impede or discriminate against—new attachers seeking access to the pole.

Recognizing the critical importance of timely access to utility poles for new attachers, the Commission held in the 2010 Pole Attachment Order that "access to poles, including the preparation of poles for attachment, commonly termed 'make-ready,' must be timely in order to constitute just and reasonable access. . . . Make-ready or other pole access delays not warranted by the circumstances thus are unjust and unreasonable under section 224." In 2011, the Commission promulgated a rule "set[ting] a date for completion of make-ready that is no later than 60 days after" a request for attachment is accepted and payment received (subject to certain exceptions). . . .

As a general matter, promoting the deployment of competitive broadband infrastructure through one-touch make-ready policies is consonant with the goals of federal telecommunications policy, the Communications Act, and applicable FCC regulations.

Congress's stated goal in enacting the Telecommunications Act of 1996, which comprehensively reformed and amended the original Communications Act of 1934, was to establish a "national policy framework designed to accelerate rapidly private sector deployment of advanced telecommunications and information technologies and services to all Americans by opening all telecommunications markets to competition." Consistent with this goal, Congress directed the Commission in Section 706 of the Telecommunications Act to "encourage the deployment on a reasonable and timely basis of advanced telecommunications capability to all Americans" and, if this goal is not being met, to "take immediate action to accelerate the deployment of such capability by removing barriers to infrastructure investment and by promoting competition in the telecommunications market."

One-touch make-ready policies directly advance these goals. Ensuring "reliable, timely, and affordable access to physical infrastructure particularly utility poles," encourages the timely deployment of advanced telecommunications services to all Americans. As recognized in the *National Broadband Plan,* one-touch make-ready policies seek to alleviate "a significant source of costs and delay in building broadband networks" by "lower[ing] the cost of the make-ready process and speed[ing] it up." ("The cost of deploying a broadband network depends significantly on the costs that service providers incur to access conduits, ducts, poles and rights-of-way"). "These cost-saving steps can have an immediate impact on driving fiber deeper into networks, which will advance the deployment of both wireline and wireless broadband services," removing barriers to investment, promoting competition, and ensuring timely deployment of advanced telecommunications capability to all Americans.²⁸⁸ (citations omitted)

AT&T also alleges that Nashville's one touch make ready ordinance "constitutes a substantial and unconstitutional impairment of AT&T's contract with Metro Nashville" and, moreover, that Metro Nashville's charter does not give it the authority to regulate the terms and conditions of attachments on poles owned by Nashville Electric Service.²⁸⁹ Metro-Nashville disputes these additional claims in its memorandum supporting its motion to dismiss AT&T's complaint.²⁹⁰

Restrictions on Municipal Electric Systems and Electric Cooperatives

Tennessee currently places restrictions on municipal electric systems and electric cooperatives that provide broadband. While municipal electric systems are authorized to provide broadband within their electric service territories, electric cooperatives can only provide broadband in unserved areas as part of a partnership with another provider that has a local or state issued cable franchise. Other restrictions, both in state law and in the contracts for wholesale electricity that Tennessee's municipal utilities and electric cooperatives sign with TVA, prohibit them from using electric ratepayer revenue to subsidize broadband service. In recent years, bills have been proposed to

²⁸⁸ Bell South Telecommunications, LLC v. Louisville/Jefferson County Metro Government, et al., US District Court for the District of Western Kentucky, Statement of Interest of the United States, filed October 31, 2016.

²⁸⁹ Bell South Telecommunications, LLC v. Metropolitan Government of Nashville and Davidson County, Tennessee et al., US District Court for the Middle District of Tennessee, Complaint for Declaratory Relief and Injunctive Relief, filed September 22, 2016.

²⁹⁰ Bell South Telecommunications, LLC v. Metropolitan Government of Nashville and Davidson County, Tennessee et al., US District Court for the Middle District of Tennessee, Defendants' Memorandum of Law in Support of Motion to Dismiss Plaintiff AT&T's Complaint, filed November 14, 2016.

remove the territorial restriction on municipal utilities, though none have advanced in the General Assembly.

Municipal Electric Systems

Tennessee is one of almost 30 states that place at least some restrictions on municipalities that provide broadband service. Of these, Texas prohibits municipalities from providing broadband, and four other states—Nebraska, Nevada, Utah, and Washington—only authorize municipalities to provide broadband as wholesalers to retail providers or have laws that have the effect of restricting municipalities to wholesale service. Common restrictions that other states, like Tennessee, place on municipal providers include territorial limitations, prohibitions against subsidizing the cost of service, and requirements that municipalities produce cost-benefit analyses as well as hold referenda, public hearings, or both before providing service.

Municipalities with electric systems are authorized to provide broadband within their electric service areas by Tennessee Code Annotated, Section 7-52-601 et seq. Of the 56 municipal electric systems in the state, 10 currently provide broadband—Bristol, Chattanooga, Clarksville, Columbia, Erwin, Fayetteville, Jackson, Morristown, Pulaski, and Tullahoma. Two other municipal electric systems—Covington and Memphis—built broadband networks in the past but have since sold them.

Before Providing Service: Business Plans, Public Hearings, and Local Approval

Before providing broadband under Tennessee Code Annotated, Section 7-52-601 et seq., municipal electric systems must submit business plans, including a three-year costbenefit analysis, to the Tennessee Comptroller of the Treasury.²⁹¹ The Comptroller's Office reviews these plans and provides utilities with comments. Although not required under state law, TVA also reviews some electric system's broadband business plans, but only those that call for a utility's electric division to make loans to its broadband division, and then, only to determine whether the proposed plan is likely to result in repayment of the loan.²⁹²

²⁹¹ Tennessee Code Annotated, Section 7-52-602.

²⁹² Tennessee Code Annotated, Section 7-52-602(4) and (5); interview with Jennifer Brogdon, director, regulatory assurance, Tennessee Valley Authority and Cameron Heck, senior program manager, regulatory assurance, Tennessee Valley Authority, November 3, 2016; and email from Cameron Heck, senior program manager, regulatory assurance, Tennessee Valley Authority, December 1, 2016.

But the decision on whether to provide service is made at the local level.²⁹³ Tennessee Code Annotated, Section 7-52-602, requires a public hearing to be held after which a municipal electric system may begin providing broadband only after approval by a two-thirds majority vote the chief legislative body of the municipality in which it is located or, upon a simple majority vote of the chief legislative body in favor of a referendum, by a public referendum of the municipality's registered voters.

Prohibition Against Subsidies and Requirements for Payments in Lieu of Taxes

Municipal electric systems are prohibited from subsidizing broadband service with revenue from electric ratepayers or other utility operations under Tennessee Code Annotated, Section 7-52-603. These electric systems must establish separate broadband divisions, and the costs of providing broadband must be must fully allocated to them. While electric systems are authorized to loan money from their electric divisions to their broadband divisions, these loans must be at a rate of interest at least equal to the highest rate earned by the electric system on its invested funds.

Municipal electric systems are also required to make payments in lieu of taxes for ad valorem property taxes following a formula applied to their electric divisions. These payments are capped at what the electric system would owe if it were a private provider. Further, electric systems must make payments in lieu of franchise and excise taxes, sales taxes, and local privilege taxes to the same extent as if they were for-profit providers.²⁹⁴ Currently, for-profit providers do not remit sales taxes on internet service or pay local privilege taxes related to providing internet service, which are calculated as a percentage of sales, because federal law prohibits the sale of internet service from being taxed.²⁹⁵

Both the Tennessee Comptroller of the Treasury and the Tennessee Valley Authority provide oversight of municipal electric systems that provide broadband in Tennessee. Municipal electric systems are required to submit annual audits performed by certified public accountants to the Tennessee Comptroller of the Treasury. The Comptroller's

²⁹³ Panel discussion of regulatory landscape for broadband providers, TACIR, May 26, 2016; and interview with Jennifer Brogdon, director, regulatory assurance, Tennessee Valley Authority and Cameron Heck, senior program manager, regulatory assurance, Tennessee Valley Authority, November 3, 2016.

²⁹⁴ Tennessee Code Annotated, Section 7-52-606.

²⁹⁵ US Public Law 114-125, Section 922; and interview with Barbara Sampson, assistant commissioner, Tennessee Department of Revenue and Sherry Hathaway, tax policy and development manager, Tennessee Department of Revenue, April 7, 2016.

Office reviews these audits for compliance with Generally Accepted Accounting Principles and Generally Accepted Government Accounting Standards. Evidence that a municipal electric system is subsidizing broadband service with electric revenues or not making appropriate payments in lieu of taxes would be reported as a finding, but according to the Comptroller's Office, it does not have enforcement authority to correct violations.²⁹⁶

TVA provides oversight of municipal electric systems that provide broadband in Tennessee through its authority as the sole regulator of retail electricity rates in its service area. Provisions in the contracts for wholesale electric power that municipal electric systems sign with TVA prohibit them from using electric ratepayer revenue to subsidize broadband service. According to TVA, these power contracts require municipalities to establish and maintain separate funds for their electric systems and establish both the purposes for which electric ratepayer revenue may be used and the order in which revenue may be used for those purposes. Provisions common to TVA's wholesale power contracts include:

1. Purpose of Contract. It is hereby recognized and declared that, pursuant to the obligations imposed by the TVA Act, Municipality's operation of a municipal electric system and TVA's wholesale service thereto are primarily for the benefit of the consumers of electricity. Toward that end, Municipality agrees that the electric system shall be operated on a nonprofit basis, and that electric system funds and accounts shall not be mingled with other funds or accounts of Municipality. Municipality may, as hereinafter provided, receive from the operation thereof for the benefit of its general funds only an amount in lieu of taxes representing a fair share of the cost of government properly to be borne by such system. In accordance with these principles, which are mutually recognized as of the essence of this contract, Municipality agrees that the electric system shall be operated and the system's financial accounts and affairs shall be maintained in full and strict accordance with the provisions of this contract.

6. Use of Revenues.

²⁹⁶ Interview with Jerry Durham, assistant director, division of local audit, Tennessee Comptroller of the Treasury, and Jean Suh, contract audit review manager, division of local audit, Tennessee Comptroller of the Treasury, September 1, 2016.

(a) Municipality agrees to use the gross revenues from electric operations for the following purposes:

(1) Current electric system operating expenses, including salaries, wages, cost of materials and supplies, power at wholesale, and insurance;

(2) Current payments of interest on System Indebtedness, and the payment of principal amounts, including sinking fund payments, when due;

(3) From any remaining revenues, reasonable reserves for renewals, replacements, and contingencies; and cash working capital adequate to cover operating expenses for a reasonable number of weeks; and

(4) From any revenues then remaining, tax equivalent payments into Municipality's general funds, as more particularly provided in section 2 of the Schedule of Terms and Conditions hereinafter referred to.

(b) All revenues remaining over and above the requirements described in subsection (a) of this section shall be considered surplus revenues and may be used for new electric system construction or the retirement of System Indebtedness prior to maturity; provided, however, that resale rates and charges shall be reduced from time to time to the lowest practicable levels considering such factors as future circumstances affecting the probable level of earnings, the need or desirability of financing a reasonable share of new construction from such surplus revenues, and fluctuations in debt service requirements.²⁹⁷

TVA's wholesale power contracts also contain specific terms and conditions related to electric system revenues and accounting, according to TVA staff:

<u>1. Financial and Accounting Policy.</u> Municipality agrees to be bound by the following statement of financial and accounting policy:

(a) Except as hereinafter provided, Municipality shall administer, operate, and maintain the electric system as a separate department in all respects, shall establish and maintain a separate fund for the revenues from electric operations, and shall not directly or indirectly mingle electric system

²⁹⁷ Email from Cameron Heck, senior program manager, regulatory assurance, Tennessee Valley Authority, November 14, 2016.

funds or accounts, or otherwise consolidate or combine the financing of the electric system, with those of any other of its operations. The restrictions of this subsection include, but are not limited to, prohibitions against furnishing, advancing, lending, pledging, or otherwise diverting electric system funds, revenues, credit or property to other operations of Municipality, the purchase or payment of, or providing security for, indebtedness or other obligations applicable to such other operations, and payment of greater than standardized or market prices for property or services from other departments of Municipality. In the interest of efficiency and economy, Municipality may use property and personnel jointly for the electric system and other operations, subject to agreement between Municipality and TVA as to appropriate allocations, based on direction of effort, relative use, or similar standards, of any and all joint investments, salaries and other expenses, funds, or use of property or facilities.

(b) Municipality shall keep the general books of accounts of the electric system according to the Federal Energy Regulatory Commission Uniform System of Accounts. Municipality shall allow the duly authorized agents of TVA to have free access at all reasonable times to all books and records relating to electric system operations. TVA may provide advisory accounting service, in reasonable amount, to help assure the proper setting up and administering of such accounts.

(c) Municipality shall supply TVA not later than August 15 of each year with an annual financial report in such form as may be requested, of electric system transactions for the preceding year ending June 30 and of electric system assets and liabilities as of June 30. Municipality shall furnish to TVA such printed operating, statistical, and financial reports relating to electric system monthly operations as may reasonably be requested by TVA. Such monthly reports to TVA should be submitted not later than 30 days after each calendar monthly end. (Where information relating to such statistical reports is maintained on computers Municipality will also provide such statistical report information by a computer medium, working with TVA in developing a satisfactory format.) In the event of failure by Municipality to furnish promptly any such reports, TVA, following written notification to Municipality of intention to do so, may with its own staff perform at Municipality's expense all work necessary to collect and process the data necessary to provide the information that should have been furnished in the reports.

(d) Municipality shall have the electric system financial statements examined annually by independent certified public accountants in accordance with generally accepted auditing standards. A copy of the audit report and any related letters to Municipality from the certified public accountants shall be provided to TVA. These documents should be provided to TVA not later than October 31 of each year.²⁹⁸

Municipal electric systems are required to enter joint cost allocation agreements with TVA to ensure that costs are properly allocated among their different divisions. According to TVA, divisions that use assets, such as fiber-optic cables, owned by another division must pay the division that owns the assets for their use or for services provided in accordance with formulas agreed to in these joint cost allocation agreements.²⁹⁹

Much like the Comptroller's Office, TVA requires the municipal electric systems it serves to submit annual audits performed by independent certified public accountants. TVA reviews each electric system's audits every year. In addition to its annual audit review, TVA performs compliance assessments on each utility every few years. According to TVA, these assessments include a review of an electric system's accounts to ensure compliance with their joint cost allocation agreements. If TVA finds that a utility is using electric system funds to subsidize broadband service, it can require repayment of those funds. Because it is the sole regulator of retail electric rates for the utilities it serves, TVA can also refuse requests for electric rate increases if they are not in compliance with their joint cost allocation agreements.³⁰⁰

Any loans from a municipal electric system's electric division to its broadband divisions must be approved by TVA. According to TVA, loan terms and conditions are spelled out in interdivisional loan agreements to ensure both that these loans provide reasonable protections for electric ratepayers in case of default and that they don't amount to subsidies. TVA reviews whether repayments of principal and interest are being made in accordance with interdivisional loan agreements both in its compliance

²⁹⁸ Email from Cameron Heck, senior program manager, regulatory assurance, Tennessee Valley Authority, November 14, 2016.

²⁹⁹ Interview with Jennifer Brogdon, director, regulatory assurance, Tennessee Valley Authority and Cameron Heck, senior program manager, regulatory assurance, Tennessee Valley Authority, November 3, 2016.

³⁰⁰ Interview with Jennifer Brogdon, director, regulatory assurance, Tennessee Valley Authority and Cameron Heck, senior program manager, regulatory assurance, Tennessee Valley Authority, November 3, 2016.

assessments and its review of utilities' annual audits. If a utility is not in compliance, TVA can renegotiate the loan agreement and refuse any rate increases for that utility's electric division until necessary repayments are made. While terms and conditions can be amended, loans cannot be written off.³⁰¹

Territorial Restriction

Municipal electric systems are authorized to provide broadband only within their electric service territories under Tennessee Code Annotated, Section 7-52-601, except for Morristown and Covington, which are also authorized to provide service anywhere in the counties in which they are located. There have been several recent efforts to eliminate this territorial restriction for all of Tennessee's municipal electric systems. While most of these have called for legislation at the state level, Chattanooga's municipal electric system—Electric Power Board of Chattanooga (EPB)—sought federal help overturning the state's law.

EPB petitioned the FCC to preempt Tennessee's territorial restriction in July 2014. EPB was joined by the city of Wilson, North Carolina, which sought to overturn that state's territorial restriction as well as several other restrictions. The FCC granted both petitions in an order adopted in February 2015, but Tennessee and North Carolina sued to overturn it federal court. In August 2016, the US Court of Appeals for the 6th Circuit ruled in the states' favor and reversed the FCC's order.³⁰²

Multiple bills in recent legislative sessions of the Tennessee General Assembly have also addressed the state's territorial restriction on municipal broadband providers, including two in the 109th General Assembly. Senate Bill 1134 by Senator Janice Bowling and House Bill 1303 by Representative Kevin Brooks would have removed the territorial restriction entirely. Another bill, Senate Bill 1990 by Senator Mike Bell and House Bill 1839 by Representative Jeremy Durham, would have allowed municipal electric systems to provide broadband outside of their electric service territories but only in areas not eligible for Connect America Fund support and where no other provider offers service of at least 25/3.

³⁰¹ Email from Jennifer Brogdon, director of regulatory assurance, Tennessee Valley Authority, August 24, 2016; and interview with Jennifer Brogdon, director of regulatory assurance, Tennessee Valley Authority and Cameron Heck, senior program manager, regulatory assurance, Tennessee Valley Authority, November 3, 2016.

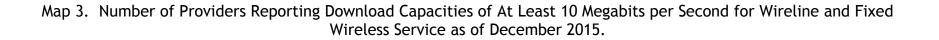
³⁰² Federal Communications Commission 2015b (preemption order); and State of Tennessee and State of North Carolina v. Federal Communications Commission (6th Cir. 2016).

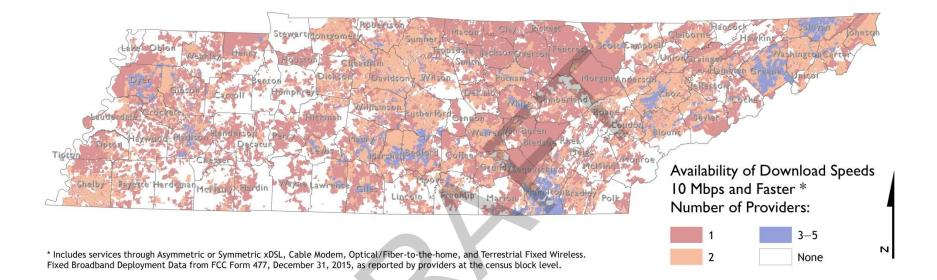
Proponents of eliminating Tennessee's territorial restriction say that municipal electric systems will expand coverage to unserved and underserved areas of the state if authorized to do so.³⁰³ Proponents also say that municipal broadband providers can improve competition in communities that already have broadband if authorized to expand outside their electric service areas.³⁰⁴ Currently, 71% of Tennesseans live in census blocks where at least two providers reported offering wireline or fixed wireless broadband of at least 10/1 as of December 2015, but only 23% live in blocks where at least two providers reported offering at least 25/3. Access to more than two providers is limited for both 10/1 and 25/3 service. Approximately 13% of Tennesseans live in census blocks where three or more providers reported offering wireline or fixed wireless broadband of at least 10/1, and less than 3% live in blocks where three or more providers reported offering at least 25/3.³⁰⁵ See maps 3 and 4 and appendixes N and O.

³⁰³ Schelzig 2016.

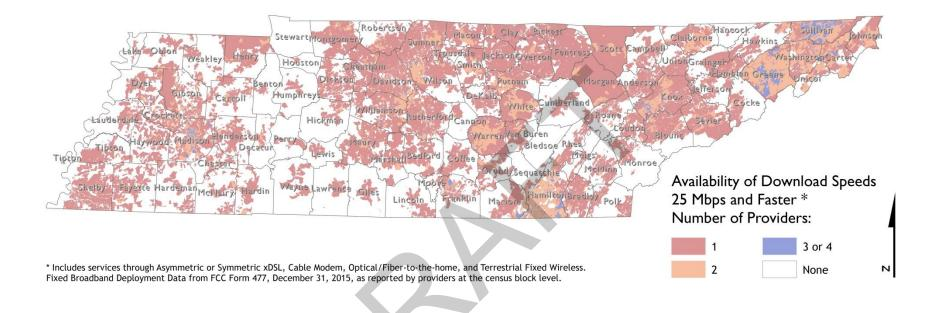
³⁰⁴ Federal Communications Commission 2015b.

³⁰⁵ TACIR staff calculations using FCC Form 477 data reported as of December 31, 2015 and population data from 2010 census.





Map 4. Number of Providers Reporting Download Capacities of At Least 25 Megabits per Second for Wireline and Fixed Wireless Service as of December 2015.



But even without the current territorial restriction, cost is still a barrier for municipal electric systems expanding broadband service in some areas. Morristown Utilities—one of two systems authorized to provide broadband outside its electric service area—has only expanded service to a few communities outside its electric service area. Morristown Utilities provides electric service within the city limits of Morristown, and its broadband network has been built out to all of its electric customers, though not all subscribe to broadband service. While the utility is authorized to provide broadband throughout Hamblen County outside its electric service area, the cost of performing make ready work to attach equipment on utility poles is too high especially in areas that are already developed, according to representatives from the utility. Moreover, the utility is reluctant to use bonds backed by city taxpayers to finance the expansion of its broadband network in the county, and the county has so far not agreed to back bonds itself.³⁰⁶

Like Morristown, many of the municipal electric systems in Tennessee that provide broadband have used bonds backed either by revenue from electric ratepayers or municipal taxpayers to finance their networks. If broadband revenue isn't enough to make payments on these bonds, electric ratepayers or municipal taxpayers shoulder the risk of repaying them, even if a network is sold. For example, Provo, Utah, built a network for providing wholesale broadband service, but the retail provider that the city partnered with did not generate enough revenue for the city to make its debt payments. In 2013, Provo sold its \$39 million network to Google for \$1, but city taxpayers are still responsible for paying off nearly \$40 million in debt related to the system.³⁰⁷ Similarly, Groton, Connecticut, built a network for providing retail broadband but sold it for \$550,000 in 2013, less than ten years after beginning service. The \$27.5 million in debt remaining after the sale of the network will be repaid by Groton Utilities, the city's electric and water utility.³⁰⁸ Those living outside an electric system's electric service area or outside its municipality's tax jurisdiction don't share in these risks, though they may benefit from an electric system expanding its network outside its electric service area.

³⁰⁶ Telephone interview with Clark Rucker, chief financial officer, Morristown Utilities, August 8, 2016; and telephone interview with Jody Wigington, general manager and chief executive officer, Morristown Utilities, October 21, 2016.

³⁰⁷ Davidson and Santorelli 2014.

³⁰⁸ Davidson and Santorelli 2014.

Municipally-owned broadband networks are not immune from risks that all providers face in competitive markets. According to NYU Law professors Charles Davidson and Michael Santorelli,

for policy makers considering whether to pursue a [government-owned network (GON)], the failed and failing GONs offer a more instructive perspective about the complexities and challenges of building and deploying advanced communications networks than the apparent successes do.

First, municipal networks viewed as successful generally had their genesis in unique circumstances that are extremely difficult to replicate. The gigabit network in Chattanooga, for example, benefited immensely from a one-time \$111 million federal grant that was part of a much larger policy response to the Great Recession. This allocation, which was substantially larger on a per capita basis than any other smart grid-related grant made by the federal government, enabled the municipal utility to "build its [fiber-optic communications] system in three years instead of 10." Similarly, the GON in Bristol, Virginia, benefited from the infusion of tens of millions of dollars in grants from the state's Tobacco Commission. In addition, historically low interest rates enabled some municipalities to either refinance outstanding GON debt or issue new bonds with even lower rates. These conditions are unlikely to persist over the long term: interest rates, even on municipal bonds, are expected to begin rising soon, and public funding of all kinds is likely to be cut back substantially in response to calls for deficit reduction and balancing budgets.

Second, many initial successes have not endured. Thus, using a particular municipal broadband project as a model for other cities to replicate should be undertaken with caution. As discussed in section 2, municipal Wi-Fi advocates immediately pointed to troubled projects in cities like Philadelphia when making the case for similar projects in other cities. Many of these networks failed, though, either in the near term (e.g., as in Philadelphia and Orlando) or over the long term (e.g., a city Wi-Fi network in Seattle, Washington, was shut down in 2012; policy makers in Riverside, California, are seriously considering cancelling its municipal service). Similar enthusiasm abounded during initial deployment of GONs that eventually faltered in places like Burlington, Vermont; Dunnellon, Florida; Monticello, Minnesota; Quincy, Florida; and the many cities that make up the UTOPIA consortium. Some of these systems were seen as strong evidence that "communities can build a telecommunications network to provide better services at a lower cost while raising revenue." And it appears that support for these systems as possible models for other cities interested in pursuing a GON has persisted even after it became clear these networks failed or were beginning to fail.

Third, for policy making purposes, it is notable that many of the reasons for failure tend to be similar. As discussed in section 4.1, many GONs have been plagued with high levels of debt and low levels of consumer demand for and use of municipal broadband services. These two core factors undermine many municipal broadband networks. Such was the case in Groton, Provo, UTOPIA, Dunnellon, Quincy, Monticello, and numerous other cities. These problems were compounded by the local government's general inability to keep pace with other ISPs in the broadband market.³⁰⁹

In Tennessee, municipal electric systems in Covington and Memphis both developed broadband networks but later sold them because they did not generate enough revenue. Covington Electric Service—one of the two municipal electric systems authorized to provide broadband outside its electric service area—began providing broadband in 2002, using general obligation bonds to finance construction of its network. But the system did not generate enough revenue through cable and internet service, and it was sold to a private provider in 2007, following the failure of a referendum on whether to raise property taxes to support continued operation of the network.³¹⁰ Memphis Light Gas and Water (MLGW) partnered with private investors to build a fiber-optic network for providing wholesale broadband to retail providers that began operations in 2001. The partnership had difficulty convincing established retail broadband providers to use its network to offer service. In 2007, the network was sold at a loss to MLGW of \$29 million.³¹¹

³⁰⁹ Davidson and Santorelli 2014.

³¹⁰ Telephone interview with Tim Slaee, general manager, Covington Electric System, November 12, 2015; and Memphis Business Journal 2007.

³¹¹ Telephone interview with Dana Jeanes, chief financial officer, Memphis Light Gas and Water, November 20, 2015; and Davis 2007.

There are, however, ten municipal electric systems currently providing broadband in Tennessee. Some, such as EPB, have won grants to help finance their networks.³¹² All have taken on debt either in the form of bonds, loans, or both. Table 2 shows the longterm debts attributed to the broadband divisions of these municipal utilities, including loans from the utilities' electric divisions. For accounting purposes, debts taken out to build broadband assets, such as fiber-optic cables, are only carried on the books of the division that owns them. As noted above, divisions that use assets owned by another division, such as broadband divisions that use fiber-optic cables owned by utilities' electric divisions, must make lease payments for using these assets. In many cases, the debts of these utilities' broadband divisions were and are substantial, demonstrating both the high up-front costs of building broadband networks and the lag between when a network is built and the intake of revenue to pay for it. But as their numbers of subscribers have increased, the remaining debts of these utilities' broadband divisions have generally decreased (see tables 2 and 3). Similarly, all showed positive changes in net position for fiscal year 2015 with the exception of Erwin Utilities, which only began providing service that year (see table 4).

	2010-11		2011-12		2012-13		2013-14		2014-15	
Bristol*	\$	2,194,132	\$	3,311,397	\$	1,223,297	\$	-	\$	-
Chattanooga*		65,707,000		67,625,000		62,689,000		50,652,000		36,725,000
Clarksville*		17,935,096		17,717,744		17,766,687		17,600,881		17,296,708
Columbia		12,298,348		11,634,495		10,976,352		10,343,563		9,610,875
Erwin		NA		NA		NA		NA		225,000
Fayetteville		6,124,629		4,936,762		4,137,744		3,454,709		2,532,726
Jackson		65,317,501		69,786,257		64,300,000		60,050,000		55,950,000
Morristown*		11,318,958		11,467,043		10,976,215		11,624,874		11,403,157
Pulaski		3,781,856		3,643,676		3,459,436		3,229,136		2,989,624
Tullahoma*		17,946,296		17,232,833		16,503,783		15,767,002		14,875,561
TOTAL	\$	202,623,816	\$	207,355,207	\$	192,032,514	\$	172,722,165	\$	151,608,651

Table 2. Municipal Broadband Providers in Tennessee: Long-Term Debt of Broadband Divisions Including Inter-Divisional Loans, Fiscal Years 2010-11 through 2014-15

* Utility's electric division owns at least some fiber-optic assets used by the broadband division to provide internet service. Debt for asset is carried on books of electric division for accounting purposes and is not included in table 2.

Source: Annual audits filed with Tennessee Comptroller of the Treasury and telephone interviews.

³¹² Davidson and Santorelli 2014.

	2011-12	2012-13	2013-14	2014-15	
Bristol	13,799	14,450	14,853	15,925	
Chattanooga	41,000	52,200	62,600	72,600	
Clarksville	14,153	14,855	17,643	18,203	
Columbia	4,867	5,026	5,245	5,555	
Erwin	NA	NA	NA	157	
Fayetteville	3,393	3,387	3,478	3,581	
Jackson	15,799	15,965	15,163	14,728	
Morristown	10,796	11,061	11,097	11,714	
Pulaski	1,788	1,927	2,073	2,192	
Tullahoma	2,852	3,131	3,247	3,379	
TOTAL	108,447	122,002	135,399	148,034	

Table 3. Number of Customers of Municipal Broadband Providers in TennesseeFiscal Years 2011-12 through 2014-15

Source: Telephone interviews and annual audits filed with Tennessee Comptroller of the Treasury.

Table 4. Municipal Broadband Providers in Tennessee: Annual Increase (Decrease) in Net Position of Broadband Division, Fiscal Years 2011-12 through 2014-15

	2011-12		2012-13	2013-14	2014-15
Bristol	\$	1,790,221	\$ 2,273,353	\$ 2,723,358	\$ 1,897,811
Chattanooga		4,086,000	5,400,000	11,139,000	11,676,000
Clarksville		(1,342,336)	(1,321,059)	(1,344,947)	1,971,225
Columbia		289,358	256,854	363,213	851,409
Erwin		NA	NA	NA	NA
Fayetteville		474,411	557,677	509,809	420,170
Jackson		4,463,781	5,538,681	4,898,192	2,756,805
Morristown		78,679	249,284	1,031,195	1,336,850
Pulaski		66,994	166,748	274,232	44,033
Tullahoma		(524,701)	(234,017)	218,424	332,948
TOTAL	\$	9,382,407	\$ 12,887,521	\$ 19,812,476	\$ 21,287,251

Source: Annual audits filed with Tennessee Comptroller of the Treasury.

Electric Cooperatives

Electric cooperatives are private, non-profit corporations that provide retail electric service in many communities in Tennessee and across the nation. As non-profit corporations, electric cooperatives can make a business case for serving areas with lower population densities and therefore lower returns on investment than for-profit providers. They also have experience financing, building, and maintaining wired infrastructure connecting all the homes and businesses in their service areas.

Electric cooperatives are not currently authorized to provide broadband service individually under Tennessee law. But they have helped expand broadband access in rural areas in other states-including Alabama, Arkansas, Colorado, Georgia, Indiana, Michigan, Missouri, New Mexico, North Carolina, Oklahoma, Oregon, and Virginiaby building their own networks and serving as retail internet service providers.³¹³ Like municipal providers and other private providers, many electric cooperatives have taken advantage of federal grants to help build their networks. For example, Northeast Oklahoma Electric Cooperative was awarded approximately \$4.3 million in federal grants from the FCC's Rural Broadband Experiments program in June 2016 to connect approximately 3,000 homes and businesses in four rural counties in Oklahoma. The cooperative also received an \$89 million loan from the US Department of Agriculture's (USDA) Rural Utilities Service Electric Loan program to expand broadband coverage in its service area. So far, it has connected 3,000 of its 6,000 electric subscribers and expects to complete the project in 2017.³¹⁴ North Alabama Electric Cooperative received a \$19.1 million federal grant in 2010 through the USDA's Rural Utilities Service that it used to provide broadband to its members,³¹⁵ and a partnership between two electric cooperatives-Habersham Electric Membership Cooperative and Blue Ridge Mountain Electric Membership Cooperative-used a \$33.5 million grant from the US Department of Commerce, National Telecommunications and Information Administration to provide broadband to members in Georgia and North Carolina.³¹⁶

Other electric cooperatives are either building or are planning to build broadband networks without federal grants. Co-Mo Electric Cooperative in Missouri is in the process of building a fiber-to-the-home network capable of serving all of its 32,000 electric customers. After failing to receive any federal grants for its project, the cooperative decided to start with a smaller pilot program for only 1,100 of its members. Subscribers in the program were asked to pay \$100 sign-up fees before construction even started, though a local bank offered to pay the fee for any of its customers that signed up for service. The pilot program was a success with an estimated 46% of households subscribing to service and construction costs 15% below projections. Co-Mo is now expanding coverage in four phases beginning with the most densely populated parts of its service area, and within these communities, prioritizing those

³¹³ North Alabama Electric Cooperative 2015; Zager 2013; Cash 2016a; Cash 2016b; Cash 2015a; Cash 2015b; and Kang 2016.

³¹⁴ Cash 2016a; and Kang 2016.

³¹⁵ Petersen "North Alabama Cooperative"; and ProPublica 2015.

³¹⁶ North Georgia Network 2016.

with the highest demand. The cooperative was able to buy out its remaining debt with the USDA's Rural Utility Service and is financing construction of its network with loans from the National Rural Utilities Cooperative Finance Corporation—a non-profit financing cooperative created in 1969 to raise funds for electric cooperatives—and local banks.³¹⁷ In Arkansas, Ouachita Electric Cooperative is partnering with South Arkansas Telephone Company to bring fiber-to-the-home service to all 9,500 of the cooperative's members. Like Mo-Co, Ouachita plans to borrow from the National Rural Utilities Finance Corporation to finance construction of the network.³¹⁸

Tennessee already authorizes telephone cooperatives to provide broadband service.³¹⁹ Similar to electric cooperatives, telephone cooperatives are private, non-profit corporations, though they were created specifically to provide telephone service in rural areas of the state. All of Tennessee's telephone cooperatives provide broadband in their service areas, and several have benefited from the same grant programs as electric cooperatives in other states to upgrade their existing networks and expand broadband coverage.³²⁰ Their service territories, however, do not extend as far as those of the state's electric cooperatives.

Electric cooperatives in Tennessee, like municipal electric systems, are required to conduct annual audits using Generally Accepted Accounting Principles, according to the Tennessee Electric Cooperative Association. They are also subject to the same prohibitions against using electric ratepayer revenue to subsidize other services under the wholesale power contracts they sign with TVA.³²¹ Similar to telephone cooperatives, electric cooperatives pay property taxes, but are exempt from franchise and excise taxes as well as sales taxes on equipment purchases.³²² Like all providers, they would not pay privilege taxes or sales taxes on internet service.³²³

³²¹ Email from Mike Knotts, vice president of government affairs, Tennessee Electric Cooperative Association, November 18, 2016; and email from Cameron Heck, senior program manager, regulatory assurance, Tennessee Valley Authority, December 1, 2016.

³²² Tennessee Code Annotated, Section 65-25-122; Tennessee Code Annotated, Section 65-29-129; and Tennessee Code Annotated, Section 67-6-325.

³²³ US Public Law 114-125, Section 922; and interview with Barbara Sampson, assistant commissioner, Tennessee Department of Revenue and Sherry Hathaway, tax policy and development manager, Tennessee Department of Revenue, April 7, 2016.

³¹⁷ Cash 2015a; Zager 2013; and National Rural Utilities Cooperative Finance Corporation "Our History."

³¹⁸ Cash 2016b.

³¹⁹ Tennessee Code Annotated, Section 65-29-101 et seq.

³²⁰ ProPublica 2015.

Partnerships

Municipalities—regardless of whether they have electric systems—and electric cooperatives as well as telephone cooperatives and counties are authorized to provide broadband in unserved areas through joint ventures under Tennessee Code Annotated, Section 7-59-316. These joint ventures must include at least one third party, and municipal electric systems and electric cooperatives that participate in them are prohibited under state law from using electric ratepayer revenue to subsidize broadband service and, as noted above, are subject to similar prohibitions in their wholesale power contracts with TVA.

These joint ventures are only authorized to provide service in areas without access to broadband that have been developed for residential use for at least five years and lie outside the service area of a company that holds a local or state-issued cable television franchise as determined by the Tennessee Regulatory Authority (TRA).³²⁴ No joint ventures have been established for providing broadband under Tennessee Code Annotated, Section 7-59-316, according to TRA staff.³²⁵

Some municipal broadband providers in Tennessee have excess capacity in their existing central office facilities that they could use to provide wholesale service outside their electric service areas, according to interviews with TACIR staff.³²⁶ But the territorial restrictions that apply to individual municipal broadband providers also apply to municipal electric systems in joint ventures. Further, while municipal electric systems are authorized to provide telecommunications services outside their electric service areas under Tennessee Code Annotated, Section 7-52-401 et seq., wholesale broadband service is not explicitly included in the definition of telecommunications in state law. According to a 2014 opinion of the Tennessee Attorney General on whether electric cooperatives can provide retail broadband service,

[t]he term "telecommunications" does not inherently include Internet service. . . . Unless the term "telecommunications" is expressly defined to

³²⁴ Tennessee Code Annotated, Section 7-59-316.

³²⁵ Email from John Hutton, telecom consultant, Tennessee Regulatory Authority, November 22, 2016.

³²⁶ Interview with Ben Lovins, senior vice president, telecommunications division, Jackson Energy Authority, August 11, 2016; interview with David Wade, president, Electric Power Board of Chattanooga, July 19, 2016; and interview with Jody Wigington, general manager and chief executive officer, Morristown Utilities, October 21, 2016.

include Internet services, therefore, that term cannot be construed as including such services.³²⁷

Public-private partnerships with existing providers can offer local governments a more active role in expanding broadband coverage in their communities. They can balance control, risks, and revenues among public and private sector partners to help communities navigate competitive broadband marketplaces and reduce barriers to expanding coverage for providers.³²⁸ For example, Westminster, Maryland, has created incentives for its private, for-profit partner to sign up and retain subscribers by requiring it to pay \$6 for every address the city-owned network passed regardless of whether homeowners subscribe to service. Westminster also requires its partner to help cover quarterly revenue shortfalls under certain circumstances. While the city pays the first \$50,000 of any shortfall, its partner is contractually obligated to pay the next \$100,000.³²⁹ According to NYU law professors, Charles Davidson and Michael Santorelli,

Public-private partnerships (PPP) can effectively address any aspect of the broadband connectivity paradigm Such partnerships are critical because they seek to "apply the resources of the private sector in meeting the needs of the public." These partnerships have been used in an array of contexts over the last few decades, including efforts to enhance public transportation and infrastructure, education, and public safety. More recently, they have become a popular means of "break[ing] the log jam" in an effort to achieve public sector goals during a period of shifting budget priorities. The use of PPPs recognizes that working to improve the supply of broadband is not an all-or-nothing proposition that pits the public sector against the private sector. Rather, there is a broad range of possibilities for engagement between stakeholders throughout this space.

Structurally, PPPs vary widely, but many are forged to spread a project's risks. The amount of risk assumed by the public and by private parties differs depending on a number of variables, the most significant of which is the amount of capital invested. As an incentive for private firms to enter into PPPs and contribute resources at a high level, public entities typically reward private investment with a more tangible ownership stake

³²⁷ Tennessee Office of the Attorney General 2014a.

³²⁸ Davidson and Santorelli 2014; and Lucey and Mitchell 2016.

³²⁹ Lucey and Mitchell 2016.

and control over how the project will be realized. These interests are calibrated via contracts that delineate the scope of rights and duties for public and private partners. In the broadband context, there are numerous ways to structure PPPs to address issues on both the supply side and demand side. Properly implemented, these partnerships prove to be especially effective in achieving core public policy goals, including spurring new network build-out to previously unserved areas and promoting more robust broadband use in under-adopting communities, two core goals of broadband public policy.³³⁰

Partnerships, however, are not without risk.³³¹ As noted above, Provo, Utah, and Memphis developed broadband networks in partnership with private, for-profit entities. Memphis had difficulty attracting retail providers to use its wholesale network, while Provo's retail partner could not generate enough revenue to cover the city's debt payments. Both eventually sold their networks at a loss.³³² A public-private partnership in Monticello, Minnesota, also failed because it could not compete with other providers that were able to offer lower rates.³³³

Strategic Cooperation

Local planning and coordination with and among existing state agencies will be essential for increasing both adoption and access in Tennessee. Local governments are best situated to determine their communities' needs, especially for adoption programs. Connected Tennessee provided assistance to communities in developing local adoption and access plans before its funding ran out. Community plans can determine target populations for adoption programs and the most appropriate strategies for expanding coverage.³³⁴

Several states have created separate broadband offices to coordinate access and adoption strategies. According to a study by Strategic Networks Group, one of the consultants that produced ECD's broadband survey, states with broadband offices have

³³⁰ Davidson and Santorelli 2014.

³³¹ Davidson and Santorelli 2014; and Lucey and Mitchell 2016.

³³² Telephone interview with Dana Jeanes, chief financial officer, Memphis Light Gas and Water, November 20, 2015; Davis 2007; and Davidson and Santorelli 2014.

³³³ Mitchell and Gonzalez 2014.

³³⁴ Clarksville-Montgomery County Technology Planning Team and Connected Tennessee 2015.

higher rates of access, adoption, and use.³³⁵ While this approach can enable better coordination, it can create duplication, add complexity to decision making, and add to the cost of governing. SNG found the average annual budget for broadband offices in other states, not including California and New York, was almost \$600,000. California's annual budget for its broadband office is \$330 million and New York's is \$500 million.³³⁶

Fortunately, this type of strategic coordination can be accomplished without having to create any new state agencies or offices. An example can be found with the state's Basic Education Program Review Committee, which meets periodically to help the administration and legislature set education funding priorities.

The state also has existing resources to track broadband infrastructure needs, including its annual infrastructure survey.

³³⁵ Strategic Networks Group 2016.

³³⁶ Strategic Networks Group 2016.

References

- Apple. 2016. "Get Help Playing or Streaming Content on your Apple TV." Accessed November 25, 2016. <u>https://support.apple.com/en-us/HT203422</u>.
- Athena. 2015. "Residential." Accessed November 7, 2016. http://athenabroadband.com/residentialss/.
- AT&T. 2016a. "Access from AT&T." Accessed November 26, 2016. https://www.att.com/shop/internet/access/#/.
- AT&T. 2016b. "AT&T Labs' Project AirGig Nears First Field Trials for Ultra-Fast Wireless Broadband Over Power Lines." News Release, September 20. <u>http://about.att.com/newsroom/att_to_test_delivering_multi_gigabit_wireless_in_ternet_speeds_using_power_lines.html</u>.
- AT&T. 2016c. "Broadband Information." Last modified September 9. Accessed November 25, 2016. <u>https://www.att.com/gen/public-affairs?pid=20879</u>.
- AT&T. 2016d. "Home Internet Data Usage FAQs." Accessed November 25, 2016. https://www.att.com/esupport/article.html#!/dsl-high-speed/KM1010099.
- AT&T. 2016e. "What You Get with AT&T Mobile Share Advantage." Accessed November 7, 2016. <u>https://www.att.com/shop/wireless/data-plans.html</u>.
- AT&T. "Digital You." Accessed November 26, 2016. http://digitalyou.att.com/access/.
- AT&T. "Digital You: Low-Cost Home Internet." Accessed November 26, 2016. http://digitalyou.att.com/low-cost-internet/.
- Brodkin, Jon. 2015. "500 Mbps Broadband for \$55 per Month Offered by Wireless ISP." *Ars Technica*, June 19. <u>http://arstechnica.com/information-</u> <u>technology/2015/06/500mbps-broadband-for-55-a-month-offered-by-wireless-</u> <u>isp/</u>.
- Brodkin, Jon. 2016a. "Comcast's Gigabit Cable will be in 15 Cities by Early 2017." Ars Technica, November 2. <u>http://arstechnica.com/information-</u> <u>technology/2016/11/comcasts-gigabit-cable-will-be-in-15-cities-by-early-2017/</u>.
- Brodkin, Jon. 2016b. "Google Fiber's Wireless Plans Take Shape with Purchase of a Gigabit ISP." *Ars Technica*, June 23. <u>http://arstechnica.com/information-</u> <u>technology/2016/06/google-fibers-wireless-plans-take-shape-with-purchase-of-agigabit-isp/</u>.

- Buss, Lacey. 2015. FCC Broadband Lifeline Pilot Project Final Report. <u>http://www.broadbandillinois.org/uploads/cms/documents/final_broadband_life</u> <u>line_report_partnership_for_a_connected_illinois.pdf</u>.
- California Public Utilities Commission. 2015. "California Advanced Services Fund." News release, November. http://www.cpuc.ca.gov/WorkArea/DownloadAsset.aspx?id=7790.
- California Public Utilities Commission. 2016. "California Advanced Services Fund: Program Description and Application Instructions." Accessed November 26, 2016. <u>http://www.cpuc.ca.gov/casf/</u>.
- Cash, Cathy. 2015a. "Co-Mo's D.I.Y. Model for Building Broadband." *Rural Electric Magazine*, November 2. <u>http://www.remagazine.coop/co-mo-broadband</u>.
- Cash, Cathy. 2015b. "The New 'Greatest Thing': Co-ops Revitalize Their Mission and Their Communities by Offering Broadband Service." *Rural Electric Magazine*, November: 18-22 and 59.
- Cash, Cathy. 2016a. "Co-op Bringing Fastest Internet to Rural Oklahoma." *America's Electric Cooperatives*, September 25. <u>http://www.electric.coop/co-op-bringing-fastest-internet-rural-oklahoma/</u>.
- Cash, Cathy. 2016b. "Tiny Town to Join Gigabit Cities with Co-op Help." *America's Electric Cooperatives*, September 25. <u>http://www.electric.coop/tiny-town-join-gigabit-cities-co-op-help/</u>.
- CenturyLink. 2016. "CenturyLink Internet Basics." Accessed November 26, 2016. http://www.centurylink.com/home/internetbasics/?rid=internetbasics.
- CenturyLink. "Stay Connected with Affordable Internet." Accessed November 26, 2016. <u>http://www.centurylink.com/assets/pdfs/CIB%20General%20Campaign%20tri-fold%20brochure.pdf</u>.
- Cheng, Roger. 2016. "Inside Verizon's Vision of Smokin' 5G Speeds." *CNET*, February 21. <u>https://www.cnet.com/news/verizon-5g-inside-field-test-smokin-super-fast-speeds/</u>.
- Clarksville-Montgomery County Technology Planning Team and Connected Tennessee. 2015. *Clarksville-Montgomery County Technology Action Plan*.

- Colorado Department of Local Affairs. "Broadband Program Grants Eligibility." Accessed November 26, 2016. <u>https://drive.google.com/file/d/0B-vz6H4k4SESX3I1THIRMk1EZjA/view</u>.
- Colorado Department of Regulatory Agencies. 2016a. "How the Fund Works." Accessed November 26, 2016. <u>https://www.colorado.gov/pacific/dora-broadband-fund/how-fund-works</u>.
- Colorado Department of Regulatory Agencies. 2016b. "Who Qualifies for a Broadband Fund Grant?" Accessed November 26, 2016. <u>https://www.colorado.gov/pacific/dora-broadband-fund/who-qualifies</u>.
- Columbia Telecommunications Corporation. 2010. *The Impact of Broadband Speed and Price on Small Business*. Report prepared for US Small Business Administration, Office of Advocacy, November. <u>https://www.sba.gov/sites/default/files/rs373tot_0.pdf</u>.
- Columbia Telecommunications Corporation. 2014. *The State of the Art and Evolution of Cable Television and Broadband Technology*. Report prepared for public knowledge, November. <u>http://www.ctcnet.us/wp-</u> <u>content/uploads/2014/11/State of the Art and Evolution of Cable Television</u> <u>and Broadband Technology.pdf</u>.
- Comcast. 2016a. "Browse XFINITY Internet Offers." Accessed November 7, 2016. http://www.xfinity.com/internet-service.html.
- Comcast. 2016b. "Internet Essentials Reaches Milestone: 600,000 Families Connected." News release, March 24. <u>http://corporate.comcast.com/comcast-voices/internet-essentials-reaches-new-milestone-600000-families-connected</u>.
- Comcast. 2016c. "What is the Terabyte Internet Data Usage Plan?" Accessed November 7, 2016. <u>https://customer.xfinity.com/help-and-support/internet/data-usage-what-is-the-terabyte-data-usage-plan</u>.
- Comcast. "Terms and Conditions: Internet Essentials." Accessed November 26, 2016. https://apply.internetessentials.com/en/IE/TermsAndConditionPage.
- Community Foundation of Middle Tennessee. 2016. "The Nashville Digital Inclusion Fund." Accessed November 26, 2016. <u>http://www.cfmt.org/digitalinclusion/</u>.
- Computer Banc. "Our Mission." Accessed November 26, 2016. http://www.computerbanc.org/about.html.

- Connected Nation. 2011. Broadband Adoption Among Low-Income Households: Insights from Connected Nation Research. <u>https://www.connectednation.org/sites/default/files/bbadoptionamonglowincomehh_final_071111.pdf</u>.
- ConnectME. 2015. *ConnectME Authority—Broadband Grant Scoring Guide*. <u>http://www.maine.gov/connectme/grants/docs/ConnectMEAuthorityScoringGuide2015.pdf</u>.
- ConnectME. 2016. *ConnectME Grant Awards Ten Grant Rounds Grants Awarded*. <u>http://www.maine.gov/connectme/grants/infrastructure/docs/GrantsAwardedTenRounds.pdf</u>.
- Davidson, Charles M., and Michael J. Santorelli. 2014. Understanding the Debate Over Government-Owned Broadband Networks: Context, Lessons Learned, and a Way Forward for Policy Makers. <u>http://www.nyls.edu/advanced-communications-law-and-policy-institute/wp-content/uploads/sites/169/2013/08/ACLP-Government-Owned-Broadband-Networks-FINAL-June-2014.pdf</u>.
- Davidson, Charles M., Michael J. Santorelli, and Thomas Kamber. 2012. "Toward an Inclusive Measure of Broadband Adoption." *International Journal of Communication* 6: 2555-75.
- Davis, Chris. 2007. "It's Now or Never for Memphis Networx Sale." *Memphis Flyer*, July 9. <u>http://www.memphisflyer.com/memphis/its-now-or-never-for-memphis-networx-sale/Content?oid=1137708</u>.
- Education Superhighway. 2015. 2015 State of the States: A Report on the State of Broadband Connectivity in America's Public Schools. <u>http://stateofthestates.educationsuperhighway.org/assets/sos/full_report-</u> 55ba0a64dcae0611b15ba9960429d323e2eadbac5a67a0b369bedbb8cf15ddbb.pdf.
- Elderling, Charles A. 2001. "Technology and Competition: A Five Year Outlook for the Telecommunications Marketplace." In *Communications Deregulation and FCC Reform: Finishing the Job*, edited by Jeffrey A. Eisenach and Randolph J. May, 21-52. New York: Springer Science+Business Media.
- Electric Power Board of Chattanooga. 2016. "Home Store." Accessed November 25, 2016. <u>https://epb.com/home-store/internet</u>.

- EURIM. 1999. Internet Technology Explained: Hosting, Caching and Mirroring. Background Paper, Network Governance Working Party, November. <u>http://www.eurim.org.uk/activities/netgov/9911paperinternettech.pdf</u>.
- EveryoneOn. 2016. "About Us." Accessed November 26, 2016. http://everyoneon.org/about/.
- Executive Office of the President. 2015. *Community-Based Broadband Solutions: The Benefits of Competition and Choice for Community Development and Highspeed Internet Access*. <u>https://www.whitehouse.gov/sites/default/files/docs/community-</u> <u>based broadband report by executive office of the president.pdf</u>.
- Exede. 2016a. "Exede Liberty Plans." Accessed November 7, 2016. http://www.exede.com/liberty/.
- Exede. 2016b. "Need More Data? It's Easy with Buy More." Accessed November 7, 2016. <u>http://www.exede.com/buy-more-data/</u>.
- Federal Communications Commission. 1987. In the Matter of Amendment of Rules and Policies Governing the Attachment of Cable Television Hardware to Utility Poles. 2 FCC Record 4387.
- Federal Communications Commission. 2001. In the Matter of Amendment of Commission's Rules and Policies Governing Pole Attachments, In the Matter of Implementation of Section 703(e) of The Telecommunications Act of 1996. <u>https://apps.fcc.gov/edocs_public/attachmatch/FCC-01-170A1.pdf</u>.
- Federal Communications Commission. 2002. In the Matter of Inquiry Concerning High-Speed Access to the Internet Over Cable and Other Facilities, Internet Over Cable Declaratory Ruling, Appropriate Regulatory Treatment for Broadband Access to the Internet Over Cable Facilities. <u>https://apps.fcc.gov/edocs_public/attachmatch/FCC-02-77A1.pdf</u>.
- Federal Communications Commission. 2007. *In the Matter of Appropriate Regulatory Treatment for Broadband Access to the Internet Over Wireless Networks*. <u>https://apps.fcc.gov/edocs_public/attachmatch/FCC-07-30A1.pdf</u>.
- Federal Communications Commission. 2010a. *Connecting America: The National Broadband Plan*. <u>https://transition.fcc.gov/national-broadband-plan/national-broadband-plan.pdf</u>.

- Federal Communications Commission. 2010b. "States that Have Certified that They Regulate Pole Attachments." Public notice, May 19. <u>https://transition.fcc.gov/eb/Public_Notices/DA-10-893A1.html</u>.
- Federal Communications Commission. 2012. *In the Matter of Rural Health Care Support Mechanism.* <u>https://apps.fcc.gov/edocs_public/attachmatch/FCC-12-150A1.pdf</u>.
- Federal Communications Commission. 2014a. In the Matter of Connect America Fund, ETC Annual Reports and Certifications, Petition of US Telecom for Forbearance Pursuant to 47 U.S.C. § 160(c) from Obsolete ILEC Regulatory Obligations that Inhibit Deployment of Next-Generation Networks. <u>https://apps.fcc.gov/edocs_public/attachmatch/FCC-14-190A1.pdf</u>.
- Federal Communications Commission. 2014b. 2014 Measuring Broadband America Fixed Broadband Report: A Report on Consumer Fixed Broadband Performance in the U.S. <u>http://data.fcc.gov/download/measuring-broadband-america/2014/2014-Fixed-Measuring-Broadband-America-Report.pdf</u>.
- Federal Communications Commission. 2015a. "Fixed Broadband Deployment Data from FCC Form 477." Last modified October 16. <u>https://www.fcc.gov/general/broadband-deployment-data-fcc-form-477</u>.
- Federal Communications Commission. 2015b. In the Matter of City of Wilson, North Carolina Petition for Preemption of North Carolina General Statute Sections 160A-340 et seq., The Electric Power Board of Chattanooga, Tennessee Petition for Preemption of a Portion of Tennessee Code Annotated Section 7-52-601. https://apps.fcc.gov/edocs_public/attachmatch/FCC-15-25A1.pdf.
- Federal Communications Commission. 2015c. In the Matter of Implementation of Section 224 of the Act, A National Broadband Plan for Our Future. https://apps.fcc.gov/edocs_public/attachmatch/FCC-15-151A1_Rcd.pdf.
- Federal Communications Commission. 2015d. In the Matter of Inquiry Concerning the Deployment of Advanced Telecommunications Capability to All Americans in a Reasonable and Timely Fashion, and Possible Steps to Accelerate Such Deployment Pursuant to Section 706 of the Telecommunications Act of 1996, as Amended by the Broadband Data Improvement Act. https://apps.fcc.gov/edocs_public/attachmatch/FCC-15-10A1.pdf.
- Federal Communications Commission. 2015e. *In the Matter of Protecting and Promoting the Open Internet*. <u>https://apps.fcc.gov/edocs_public/attachmatch/FCC-15-</u> <u>24A1.pdf</u>.

- Federal Communications Commission. 2015f. "Wireline Competition Bureau Authorizes Additional Price Cap Carriers to Receive Almost \$950 Million in Phase II Connect America Support." Public notice, August 28. <u>https://apps.fcc.gov/edocs_public/attachmatch/DA-15-968A1.pdf</u>.
- Federal Communications Commission. 2015g. "Wireline Competition Bureau Authorizes Frontier Communications Corporation to Receive Over \$283 Million in Connect America Fund Phase II Support to Serve 1.3 Million Rural Americans in 28 States." Public notice, June 16. <u>https://apps.fcc.gov/edocs_public/attachmatch/DA-15-707A1.pdf</u>.
- Federal Communications Commission. 2016a. "CAF—A-CAM 2.3.1—Report Version 8.0." Data released August 15. <u>https://transition.fcc.gov/wcb/ACAM 231 Offer Rprt 8 0 PUBLIC.xlsx</u>.
- Federal Communications Commission. 2016b. "Connect America Fund Phase II FAQs." Last modified October 25. <u>https://www.fcc.gov/consumers/guides/connect-america-fund-phase-ii-faqs</u>.
- Federal Communications Commission. 2016c. *Consumer Guide: The FCC's Universal Service Rural Health Care Programs.* <u>http://transition.fcc.gov/cgb/consumerfacts/usp_RuralHealthcare.pdf</u>.
- Federal Communications Commission. 2016d. "FAQs on E-Rate Program for Schools and Libraries." Last modified October 25. <u>https://www.fcc.gov/consumers/guides/universal-service-program-schools-and-libraries-e-rate</u>.
- Federal Communications Commission 2016e. *In the Matter of Connect America Fund, ETC Annual Reports and Certifications, Developing a Unified Intercarrier Compensation Regime.* <u>https://apps.fcc.gov/edocs_public/attachmatch/FCC-16-33A1_Rcd.pdf</u>.
- Federal Communications Commission. 2016f. In the Matter of Inquiry Concerning the Deployment of Advanced Telecommunications Capability to All Americans in a Reasonable and Timely Fashion, and Possible Steps to Accelerate Such Deployment Pursuant to Section 706 of the Telecommunications Act of 1996, as Amended by the Broadband Data Improvement Act. https://apps.fcc.gov/edocs_public/attachmatch/FCC-16-6A1.pdf.
- Federal Communications Commission. 2016g. In the Matter of Lifeline and Link Up Reform and Modernization, Telecommunications Carriers Eligible for Universal Service

Support, Connect America Fund. https://apps.fcc.gov/edocs_public/attachmatch/FCC-16-38A1.pdf.

- Federal Communications Commission. 2016h. "Prelim Phase II Auction Eligible CBs." Data released August 10. <u>https://transition.fcc.gov/wcb/Prelim Phase II Auction Eligible CBs 081016.zip</u>
- Federal Communications Commission. 2016i. "State-Level Fixed Broadband Deployment Data as of December 31, 2015." Released September 13. <u>https://www.fcc.gov/general/broadband-deployment-data-fcc-form-477</u>.
- Federal Communications Commission. 2016j. "Universal Service." Last modified November 15. <u>https://www.fcc.gov/general/universal-service</u>.
- Finley, Klint. 2015. "The First US City with 10 GB Internet is . . . Salisbury." Wired, September 4. <u>https://www.wired.com/2015/09/first-us-city-10-gb-internet-salisbury/</u>.
- Flessner, Dave. 2015. "Tech Goes Home Provides Training, Computers for Low-Income Families." *Chattanooga Times Free Press*, October 14. <u>http://www.timesfreepress.com/news/business/aroundregion/story/2015/oct/14/b</u> <u>ridging-digital-dividetech-goes-home-brings/330374/</u>.
- Fox, Christine, John Waters, Geoff Fletcher, and Douglas Levin. 2012. The Broadband Imperative: Recommendations to Address K-12 Education Infrastructure Needs. Washington, DC: State Educational Technology Directors Association. <u>http://www.setda.org/wp-</u> <u>content/uploads/2013/09/SETDA_BroadbandImperative_May20Final.pdf</u>.
- Fox, Christine, and Rachel Jones. 2016. The Broadband Imperative II: Equitable Access for Learning. Washington, DC: State Educational Technology Directors Association. <u>http://www.setda.org/wp-content/uploads/2016/09/SETDA-Broadband-</u> ImperativeII-Full-Document-Sept-8-2016.pdf.
- Gillibrand, Kirsten E. 2015. A Guide to Broadband Funding Opportunities: How to Navigate the Funding Process. <u>http://www.gillibrand.senate.gov/imo/media/doc/Gillibrand%20Broadband%20F</u> <u>unding%20Guidebook%202015.pdf</u>.
- Google Fiber. "Plans and Pricing." Accessed November 7, 2016. https://fiber.google.com/cities/nashville/plans/.

.

- Hamzeh, Belal. 2016. "Full Duplex DOCSIS 3.1 Technology: Raising the Ante with Symmetric Gigabit Service." *Cable Labs*, February 16. <u>http://www.cablelabs.com/full-duplex-docsis-3-1-technology-raising-the-antewith-symmetric-gigabit-service</u>.
- Hazlewood, Victor, and Anthony Mezzacappa. 2016. "Broadband Considerations for Tennessee." Presentation at TACIR meeting January 5. <u>https://www.tn.gov/assets/entities/tacir/attachments/2016_Tab_3_Broadband_AttachC_REVISED_UT_JICS_.pdf</u>.
- Holian, Laura, Martha Alberg, Jack Daniel Strahl, John Burgette, and Eric Cramer. 2014. Online and Distance Learning in Southwest Tennessee: Implementation and Challenges. Washington, DC: US Department of Education, Institute of Education Sciences, National Center for Education Evaluation and Regional Assistance, Regional Education Laboratory Appalachia. <u>http://ies.ed.gov/ncee/edlabs/regions/appalachia/pdf/REL_2014045.pdf</u>.
- Horrigan, John B. 2012. "Broadband Adoption in 2012: Little Movement Since '09 & Stakeholders Can Do More to Spur Adoption." *TechNet*, March 20. <u>http://www.technet.org/wp-content/uploads/2012/03/TechNet-NBP-Broadband-Report-3-20-2012-FINAL1.pdf</u>.
- Horrigan, John B., and Maeve Duggan. 2015. "Home Broadband 2015." *Pew Research Center*, December 21. <u>http://www.pewinternet.org/files/2015/12/Broadband-adoption-full.pdf</u>.
- Indiana Economic Development Corporation. "Broadband Ready Communities." Accessed November 28, 2016. <u>http://iedc.in.gov/programs/broadband-ready-communities-development-center/home/Download/bf3e249c-34ce-6748-857a-ff0000c19905/</u>.
- Jarrett, Douglas. 2015. "FCC Connect America Fund Advances Broadband Deployment." *Broadband Communities*, July: 80-82. <u>http://www.bbcmag.com/2015mags/July/BBC_Jul15_webFINAL.pdf</u>.
- Kentucky Wired. 2016. "Kentucky Wired." Accessed November 26, 2016. <u>http://kentuckywired.ky.gov/Pages/index.aspx</u>.
- Kentucky Wired. "Quick Facts." Accessed November 26, 2016. <u>http://kentuckywired.ky.gov/SiteCollectionDocuments/Press%20Release/KYW%</u> <u>20Quick%20Facts%209-16-16.pdf</u>.

- King, Cecilia. 2016. "How to Give Rural America Broadband? Look to the Early 1900s." *New York Times*, August 7. <u>http://www.nytimes.com/2016/08/08/technology/how-to-give-rural-america-broadband-look-to-the-early-1900s.html?_r=0</u>.
- Knutson, Ryan. 2016. "AT&T to Test Broadband Over Power Lines." *The Wall Street Journal*, September 20. <u>http://www.wsj.com/articles/at-t-to-test-broadband-over-power-lines-1474411386</u>.

Kolko, Jed. 2012. "Broadband and Local Growth." Journal of Urban Economics 71: 100-13.

- Lane, Travis, and Chris McGovern. "Every Citizen Online: A New Model for Digital Inclusion." Presentation of Connect Ohio. Accessed November 26, 2016. <u>http://www.comm-</u> <u>dev.org/images/attachments/118_Track%206%20Every%20Citizen%20Online_Co</u> <u>nnected%20Nation_Lane_McGovern.pdf</u>.
- LinkIDAHO. "Broadband Types." Accessed November 25, 2016. https://link.idaho.gov/content/broadband-types.
- Lippert, James E. 2011. "Enforcing Rights: A Case for Private Rights of Action Under Section 253 of the Federal Telecommunications Act of 1996." St. John's Law Review 84: 657-92.
- Long, Christopher. 2015. "Agriculture: Fertile Ground for the Internet of Things." *Governing*, November 10. <u>http://www.governing.com/gov-institute/voices/col-agriculture-internet-things-sensors-automation-rural-broadband.html</u>.
- Lucey, Patrick, and Christopher Mitchell. 2016. *Successful Strategies for Broadband Public-Private Partnerships*. Institute for Local Self Reliance
- Massachusetts Broadband Institute. "History." Accessed November 30, 2016. http://broadband.masstech.org/what-we-do/history.
- Massachusetts Broadband Institute. "MassBroadband 123 Network." Accessed November 26, 2016. <u>http://broadband.masstech.org/building-networks/past-programs/massbroadband-123-network</u>.
- Massachusetts Broadband Institute. "OpenCape." Accessed November 26, 2016. http://broadband.masstech.org/building-networks/past-programs/opencape.
- Memphis Business Journal. 2007. "Comcast set to acquire Covington system." *Memphis Business Journal*, November 8.

- Minnesota Department of Employment and Economic Development. 2015. *Minnesota Office of Broadband Development 2014 Annual Report*. <u>https://www.leg.state.mn.us/docs/2015/mandated/150977.pdf</u>.
- Minnesota Department of Employment and Economic Development. 2016. "Frequently Asked Questions: Border to Border Broadband Grant Program." Accessed November 26, 2016. <u>https://mn.gov/deed/assets/bb-grant-program-faqs_tcm1045-249644.pdf</u>.
- Minnesota Department of Employment and Economic Development. "Broadband Grant Program: Overview." Accessed November 26, 2016. <u>https://mn.gov/deed/programs-services/broadband/grant-program/</u>.
- Mississippi Department of Revenue. 2016. *Mississippi Tax Incentives, Exemptions and Credits*. <u>https://www.dor.ms.gov/Individual/Documents/2015%20Incentive%20Book-%20Final.pdf</u>.
- Mitchell, Christopher. 2012. Broadband at the Speed of Light: How Three Communities Built Next-Generation Networks. Institute for Local Self Reliance. <u>http://ilsr.org/wpcontent/uploads/2012/04/muni-bb-speed-light.pdf</u>.
- Mitchell, Christopher, and Lisa Gonzalez. 2014. *All Hands on Deck: Minnesota Local Government Models for Expanding Fiber Internet Access*. Institute for Local Self Reliance. <u>http://ilsr.org/wp-content/uploads/downloads/2014/09/all hands on deck mn.pdf</u>.
- Moreno, Tonya. 2016. "5 U.S. States Without a Statewide Sales Tax." Last modified September 8. Accessed November 30, 2016. <u>https://www.thebalance.com/stateswithout-a-sales-tax-3193305</u>.
- National Conference of State Legislatures. 2015. Property Tax on Communications Providers: A Primer for State Legislatures. <u>http://www.ncsl.org/documents/Task_Forces/PTCI_Report.pdf</u>.
- National Rural Utilities Cooperative Finance Corporation. "Our History." Accessed November 29, 2016. <u>https://www.nrucfc.coop/content/cfc/about_cfc/overview/the-cfc-story.html</u>.
- Netflix. "Internet Connection Speed Requirements." Accessed November 25, 2016. <u>https://help.netflix.com/en/node/306</u>.

- New York City Comptroller's Office. 2013. *Bridging the Digital Divide*. <u>https://comptroller.nyc.gov/wp-content/uploads/documents/Bridging-the-Digital-Literacy-Divide.pdf</u>.
- New York Governor's Office. 2016. "Governor Cuomo Announces Sweeping Progress toward Nation-Leading Goal of Broadband for All." News release, August 3. <u>https://www.governor.ny.gov/news/governor-cuomo-announces-sweeping-progress-toward-nation-leading-goal-broadband-all.</u>
- North Alabama Electric Cooperative. 2015. "Internet." Accessed November 29, 2016. http://www.naecoop.com/internet/.
- North Carolina Department of Commerce. 2015. NC LITE-UP: Results and Conclusions From a Research Program Designed to Investigate Broadband Adoption and Use in Low-Income Households.
- North Georgia Network. 2016. "NGN Timeline." Accessed November 29, 2016. http://ngn.coop/about/ngn-timeline/.
- Nuechterlein, Jonathan E., and Philip J. Weiser. 2013. *Digital Crossroads: Telecommunications Law and Policy in the Internet Age*. Cambridge: The MIT Press. Second edition.
- Patterson, Jane Smith, Deborah T. Watts, Brian Rathbone, and Stephanie Jane Edwards. 2016. "Broadband Planning Primer and Toolkit—August 2016." *Appalachian Regional Commission*, August. <u>https://www.arc.gov/images/programs/telecom/ARCBroadbandPlanningPrimer</u> <u>Toolkit.pdf</u>.
- Pennsylvania Department of Revenue. "Mobile Telecommunications Broadband Investment Tax Credit Application." Accessed November 28, 2016. <u>http://www.revenue.pa.gov/GeneralTaxInformation/IncentivesCreditsPrograms/</u> <u>Documents/mobile_tele_broadband_invest_tax_credit_app.pdf</u>.
- Petersen, Chris. "North Alabama Electric Cooperative." *Energy & Infrastructure*. Accessed November 30, 2016. <u>http://www.energyandinfrastructure.com/sections/profiles1/825-north-alabama-electric-cooperative</u>.
- Pfanner, Eric, and Michael Scaturro. 2016. "Broadband: Will Not-Quite-Fiber Make the Grade?" *Bloomberg Businessweek*, October 17-23.

- PowerMyLearning. 2016. "Impact." Accessed November 26, 2016. http://powermylearning.org/learn/about-us/impact/.
- ProPublica. 2015. "Recovery Tracker: Departments and Agencies—Department of Agriculture." Accessed November 30, 2016. <u>https://projects.propublica.org/recovery/gov_entities/12e2/list/4</u>.
- Ramage, Michael. 2016. "Connected Tennessee: Adoption Efforts." Presentation at TACIR meeting, August 31. <u>https://www.tn.gov/assets/entities/tacir/attachments/TACIR_CTN_MichaelRama_ge_2016-Aug31.pdf</u>.
- Schelzig, Erik. 2016 "Rural Broadband Supporters Call for Change in Tennessee Law." Washington Times, February 3. http://www.washingtontimes.com/news/2016/feb/3/bill-to-allow-expansion-ofrural-broadband-called-/.
- Scott, Mark. 2016. "5G Is a New Frontier for Mobile Carriers and Tech Companies." *New York Times*, February 21. <u>http://www.nytimes.com/2016/02/22/technology/5g-is-a-new-frontier-at-mobile-world-congress.html? r=2</u>.
- Segan, Sascha. 2015. "Fastest Mobile Networks 2015." *PC Mag*, June 22. http://www.pcmag.com/article2/0,2817,2485842,00.asp.
- Shankland, Stephen. 2016. "Think 5G Wireless is Speeding to Your Phone? Hold Your Horses." *CNET*, February 27. <u>https://www.cnet.com/news/5g-wireless-wifi-mobile-network-fast-internet-high-speed-broadband/</u>.
- Shueh, Jason. 2016. "New York to Provide High-Speed Broadband to All Citizens by End of 2018." *Government Technology*, January 9. <u>http://www.govtech.com/network/New-York-to-Provide-High-Speed-</u> <u>Broadband-to-All-Citizens-by-End-of-2018.html</u>.
- Skype. 2011. Skype Connect Requirements Guide. <u>http://download.skype.com/share/business/guides/skype-connect-requirements-guide.pdf</u>.
- Skype. 2016. "How Much Bandwidth Does Skype Need?" Accessed November 25, 2016. <u>https://support.skype.com/en/faq/FA1417/how-much-bandwidth-does-skype-need</u>.

- Southern Tier Wireless. 2016. "CAF 2 Auction." Redacted supplemental information provided to the FCC, September. <u>https://ecfsapi.fcc.gov/file/10921199809625/STW%20Notice%20of%20Ex%20Parte%20and%20Request%20for%20Confidentiality.PDF</u>.
- Strategic Networks Group. 2016. *The 50 States of Broadband*. <u>http://sngroup.com/wp-content/uploads/2016/05/50-States-of-Broadband-Overview-reissued-3may2016.pdf</u>.
- TACIR. 2007. Analysis of Pole Attachment Rate Issues in Tennessee. <u>https://www.tn.gov/assets/entities/tacir/attachments/pole_attachment_rate_issue</u> <u>s.pdf</u>.
- TACIR. 2015. Assessing the Value of Low-Income Housing for Property Tax Purposes: Whether and How to Consider the Value of Low-Income Housing Tax Credits. https://www.tn.gov/assets/entities/tacir/attachments/2015LIHTC.pdf.
- Tech Goes Home. 2016a. "About." Accessed November 26, 2016. http://www.techgoeshome.org/about.
- Tech Goes Home. 2016b. "Impact & Results." Accessed November 26, 2016. http://www.techgoeshome.org/impact.
- Tech Goes Home. 2016c. "TGH Overview." Accessed November 26, 2016. http://www.techgoeshome.org/overview.
- Tech Goes Home Chattanooga. 2016. *Pilot*—2016 Executive Summary. <u>https://techgoeshomecha.org/assets/news/TGH_CHA_Executive_Summary_31Ju_ly2015.pdf</u>.
- Tennessee Department of Economic and Community Development. 2016. *TNECD* Broadband Initiative. <u>http://www.tn.gov/assets/entities/ecd/attachments/broadband-study.pdf</u>.
- Tennessee Farm Bureau Federation. 2015. "Comments by the Tennessee Farm Bureau Federation to the Tennessee Advisory Commission on Intergovernmental Relations Regarding Broadband Internet Deployment, Availability, and Adoption in Tennessee." Presentation at TACIR meeting, October 15. <u>https://www.tn.gov/assets/entities/tacir/attachments/2015Tab3BB_FarmBureau.pdf</u>.

- Tennessee Office of the Attorney General. 2014a. *Authority of Electric Cooperative to Provide Broadband Internet Service*. Opinion, March 18. <u>https://www.tn.gov/assets/entities/attorneygeneral/opinions/op14-033.pdf</u>.
- Tennessee Office of the Attorney General. 2014b. *State Regulation of Pole Attachment Rates of TVA-Supplied Electric Cooperatives*. Opinion, February 19. <u>https://www.tn.gov/assets/entities/attorneygeneral/opinions/op14-020.pdf</u>.
- Tennessee State Library and Archives. 2016. "Presentation materials on Tennessee Regional Library System." Presentation at TACIR meeting, August 31. <u>https://www.tn.gov/assets/entities/tacir/attachments/2016August_Tab_10_Presentation_SOS_Sherrill.pdf</u>.
- The Enterprise Center. "About Us." Accessed November 26, 2016. http://www.theenterprisectr.org/about/.
- T-Mobile. "About T-Mobile." Accessed November 25, 2016. <u>http://www.t-</u> mobile.com/company/company-info/consumer/internet-services.html.
- Universal Service Administrative Company. 2016. "Lifeline: Am I Eligible?" Accessed November 26, 2016. <u>http://usac.org/ls/eligibility/default.aspx</u>.
- US Department of Commerce, Bureau of the Census. 1975. "Chapter S: Energy." In Historical Statistics of the United States: Colonial Times to 1970, Part 2, 811-33. Washington, DC: US Government Printing Office.
- US Department of Commerce, Bureau of the Census. 2014. "Statistics for Employer Firms that were Home-Based by Sector, Gender, Ethnicity, Race, Veteran Status, and Years in Business for the U.S., States, and Top 50 MSAs: 2014." In 2014 Annual Survey of Entrepreneurs. <u>http://factfinder.census.gov/faces/tableservices/jsf/pages/productview.xhtml?pid</u> =ASE_2014_00CSCB24&prodType=table.
- US Department of Commerce, National Telecommunications and Information Administration. 2011. Exploring the Digital Nation: Computer and Internet Use at Home. <u>https://www.ntia.doc.gov/files/ntia/publications/exploring_the_digital_nation_co</u> <u>mputer_and_internet_use_at_home_11092011.pdf</u>.
- US Department of Commerce, National Telecommunications and Information Administration. 2013. 2013 NTIA Broadband Adoption Toolkit. <u>http://www2.ntia.doc.gov/files/toolkit_042913.pdf</u>.

- US Department of Commerce, National Telecommunications and Information Administration. 2014. *Exploring the Digital Nation: Embracing the Mobile Internet*. <u>https://www.ntia.doc.gov/files/ntia/publications/exploring_the_digital_nation_e_mbracing_the_mobile_internet_10162014.pdf</u>.
- US Government Accountability Office. 2010. *Telecommunications: FCC's Performance Management Weaknesses Could Jeopardize Proposed Reforms of the Rural Health Care Program.* <u>http://www.gao.gov/assets/320/312423.pdf</u>.
- US Government Accountability Office. 2014a. *Recovery Act: USDA Should Include Broadband Program's Impact in Annual Performance Reports*. <u>http://www.gao.gov/assets/670/664129.pdf</u>.
- US Government Accountability Office. 2014b. *Telecommunications: Projects and Policies Related to Deploying Broadband in Unserved and Underserved Areas.* <u>http://www.gao.gov/assets/670/662711.pdf</u>.
- US Telecom Association. 2013. *Productivity and Innovation: Broadband's High-Leverage Economic Impact*. Research brief, March 12. <u>http://www.ustelecom.org/sites/default/files/documents/130312%20Productivity</u> <u>%20Innovation.pdf</u>.
- Verizon. 2016a. "4G LTE Speeds vs. Your Home Network." Accessed November 25, 2016. <u>https://www.verizonwireless.com/archive/mobile-living/network-and-plans/4g-lte-speeds-compared-to-home-network/</u>.
- Verizon. 2016b. "Verizon Plan." Accessed November 7, 2016. https://www.verizonwireless.com/plans/verizon-plan/.
- Vermont Department of Public Service. 2015. 2015 Connectivity Fund Report. Report prepared for the Connectivity Advisory Board, November 25. <u>http://publicservice.vermont.gov/sites/dps/files/documents/general/Connectivity</u> <u>%20Report%20Final.pdf</u>.
- Whitacre, Brian, Roberto Gallardo, and Sharon Strover. 2014. "Broadband's Contribution to Economic Growth in Rural Areas: Moving Towards a Causal Relationship." *Telecommunications Policy* 38: 1011-23.
- Wisconsin Public Service Commission. 2016. *Broadband Expansion Grant Application*. <u>http://psc.wi.gov/utilityInfo/tele/broadband/grants/documents/bbApplicationIns</u> <u>tructions.pdf</u>.

- Wisconsin Public Service Commission. "Summary of FY 2014 Broadband Grants." Accessed November 26, 2016. <u>https://psc.wi.gov/utilityinfo/tele/broadband/grants/documents/SummaryBBGrantAwardsFY2014.pdf</u>.
- Wisconsin Public Service Commission. "Summary of FY 2015 Broadband Grants." Accessed November 26, 2016. <u>https://psc.wi.gov/utilityinfo/tele/broadband/grants/documents/SummaryBBGrantAwardsFY2015.pdf</u>.
- Zager, Masha. 2013. "Electric Co-ops Build FTTH Networks." *Broadband Communities*, March/April: 18-25. <u>http://www.bbcmag.com/2013mags/mar-apr/BBC_Mar13_ElectricCoOps.pdf</u>.
- Zager, Masha. 2015. "10 Gigabits: The Next Frontier." *Broadband Communities*, November/December: 86-89. <u>http://www.bbcmag.com/2015mags/Nov_Dec/BBC_Nov15_10Gigabits.pdf</u>.
- Zickuhr, Kathryn. 2013. "Who's Not Online and Why." *Pew Research Center*, September 25. <u>http://www.pewinternet.org/files/old-</u> media//Files/Reports/2013/PIP_Offline%20adults_092513_PDF.pdf.



List of Appendixes

Appendix A: Broadband Research Questions Posed by Chairman Norris

Appendix B: Broadband Research Answers to Questions Posed by Chairman Norris

Appendix C: Broadband Considerations for Tennessee

Appendix D: The Impact of Broadband Speed and Price on Small Business

Appendix E: The State of the Art and Evolution of Cable Television and Broadband Technology

Appendix F: Maximum Advertised Download Capacities for Wired and Terrestrial Fixed Wireless Service as of December 2015

Appendix G: Tennessee Standards for Non-Metropolitan Public Libraries

Appendix H: Tennessee Census Blocks Eligible for CAF II Grants

Appendix I: A Guide to Broadband Funding Opportunities

Appendix J: TVA Determination on Regulation of Pole Attachments

Appendix K: Pole Attachment Fee Formulas Adopted by TVA and the FCC

Appendix L: Calculation of Fees Charged under TVA Pole Attachment Fee Formula and FCC Formulas

Appendix M: Attorney General Opinion on State Regulation of Pole Attachment Rates of TVA-Supplied Electric Cooperatives

Appendix N: Number of Providers Reporting Download Capacities of At Least 10 Megabits per Second for Wireline and Fixed Wireless Service as of December 2015

Appendix O: Number of Providers Reporting Download Capacities of At Least 25 Megabits per Second for Wireline and Fixed Wireless Service as of December 2015