

University of Tennessee - Chattanooga

https://www.utc.edu/health-education-and-professional-studies/school-of-education/educational-leadership

Provider Type

Public

The School of Education of the College of Health, Education, and Professional Studies at UTC offers five Educational Leadership programs. There are two concentrations in the M.Ed. in Educational Leadership: Non-Licensure and Licensure concentrations.

Leaders in 3-Year Cohort: 39

Cohort Members per Year

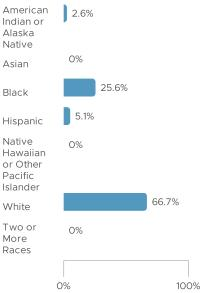
| Year | Value |
|------|-------|
| 2020 | 19 |
| 2021 | 12 |
| 2022 | 8 |

N-Size: 39

What is this metric?

This metric indicates the number of cohort members the provider had in each of the three years represented in the Report Card.

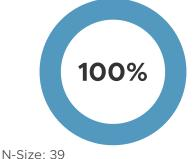
Completers by Race



What is this metric?

This metric reports the percentage of cohort members who passed the Praxis School Leaders Licensure Assessment (SLLA) within two attempts.

Praxis Leader Licensure Pass Rate



What is this metric?

This metric reports the percentage of cohort members who were employed as administrators in Tennessee public schools during the 2019-20, 2020-21, and/or 2021-22 school years. Administrators include principals, assistant principals, and supervisors.

25.6%

24.8%

0%

Rate of Employment as **Administrators in Tennessee**

Public Schools

University of

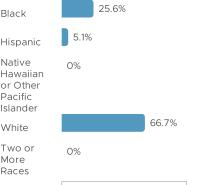
Chattanooga

N-Size: 39

Tennessee -

State

Average:



What is this metric?

This metric shows the racial and ethnic composition of the three-year cohort.

100%