# TENNESSEE STATE BOARD OF EDUCATION

# Tennessee Technological University

https://www.tntech.edu/education/ci/graduate.php

#### **Provider Type**

Public

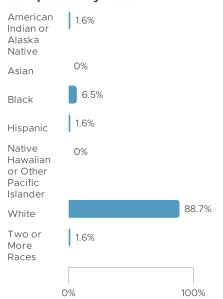
The mission of the College of Education is to provide unique and rigorous, learner-centered academic experiences for our students to achieve their highest potential as life-long learners, professionals, and citizens. Our vision is that the College of Education will be an empowering force in education.

# Leaders in 3-Year Cohort: 62

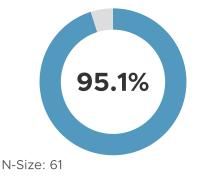
#### **Cohort Members per Year**

Year	Value	N-Size: 62
2019	22	
2020	25	What is this metric?
2021	15	This metric indicates the number of cohort members the provider
		had in each of the three years represented in the Report Card.

## **Completers by Race**



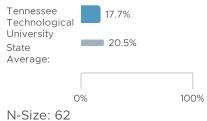
## Praxis Leader Licensure Pass Rate



#### What is this metric?

This metric reports the percentage of cohort members who passed the Praxis School Leaders Licensure Assessment (SLLA) within two attempts.

# Rate of Employment as Administrators in Tennessee Public Schools



#### What is this metric?

This metric reports the percentage of cohort members who were employed as administrators in Tennessee public schools during the 2019-20, 2020-21, and/or 2021-22 school years. Administrators include principals, assistant principals, and supervisors.

#### What is this metric?

This metric shows the racial and ethnic composition of the three-year cohort.