Sentinel Provider Influenza-Like Illness (ILI)¹ Surveillance Summary (health.state.tn.us/TNflu_report_archive.htm) For the Week of Aug. 26-Sep. 1, 2012 (Week 35)

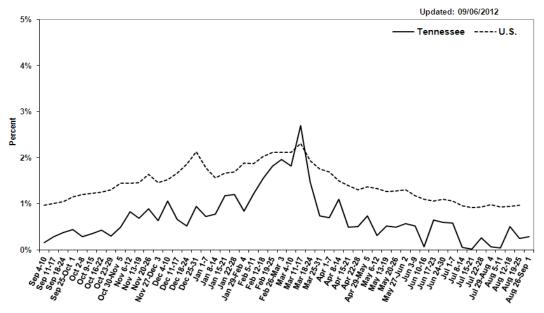
			Total	Total			
	# Providers	Total	Regional	Regional		Comparison	
Summary for	reporting	Providers	ILI	Patients	% ILI	to State ²	
Hamilton County (Chattanooga)	3	4	0	529	0.0%		Note to Sentinel Providers:
East Tennessee Region	7	8	14	2617	0.5%	higher	
Jackson-Madison County	0	1	0	0	0.0%		Sentinel Providers are reminded to submit
Knoxville-Knox County	3	4	2	1096	0.2%		specimens on all patients meeting the ILI case
Mid-Cumberland Region	8	10	6	1120	0.5%		definition (up to 10 per week).
Shelby County (Memphis)	2	6	0	72	0.0%		
Nashville-Davidson County	5	6	4	1088	0.4%		Please use the new TDH specimen submission
Northeast Region	2	3	0	385	0.0%		form.
South Central Region	2	3	0	151	0.0%		
Southeast Region	4	4	0	765			
Sullivan County (Tri-Cities)	1	2	0	432	0.0%		
Upper Cumberland Region	4	5	1	694	0.1%		
West Tennessee Region	6	6	0	392	0.0%		
State of Tennessee	47	62	27	9341	0.29%	1	•

The percentage of patients with ILI reported in Week 35 was 0.29%, compared with 0.24% in Week 34. So far, 23 specimens from Week 35 have been tested; all were negative for influenza viruses. No cases of novel influenza A/H3N2v have been detected in Tennessee to date. CDC continues to report 10 states that have detected human infections, primarily in association with swine contact at agricultural fairs. There has been one death. H3N2v symptoms are consistent with seasonal influenza. For the latest information see: www.cdc.gov/flu/swineflu/influenza-variant-viruses-h3n2v.htm. A clinician with a patient with ILI and recent swine contact or contact with a confirmed H3N2v case should collect an appropriate nasopharyngeal specimen for viral testing and contact public health.

State Public Health Laboratory Respiratory Viral Panel Number of Positive Specimens, by week

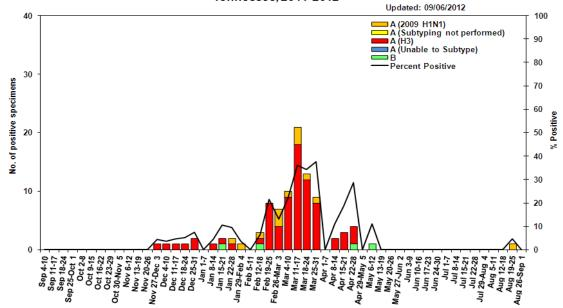
Month	Aug				
Week	Current	34	33	32	31
Total specimens tested	23	21	7	7	0
Influenza A 2009 H1N1	0	1	0	0	0
Influenza A H3N2	0	0	0	0	0
Influenza B	0	0	0	0	0
Respiratory Syncitial Virus A	0	0	0	0	0
Respiratory Syncitial Virus B	0	0	0	0	0
Parainfluenza 1	0	0	0	0	0
Parainfluenza 2	0	0	0	0	0
Parainfluenza 3	0	0	0	0	0
Rhinovirus	0	0	0	0	0
Metapneumovirus	0	0	0	0	0
Adenovirus	0	0	0	0	0

Percentage of Outpatient Visits Reported by the U.S. and Tennessee Outpatient Influenza-like Illness Surveillance Network (ILINet) as Influenza-like Illness, 2011-2012



Week (Sep. 4, 2011 - Sep. 1, 2012)

Influenza Positive Tests Submitted to TN Dept. of Health Laboratory Services, Tennessee, 2011-2012



Week (Sep. 4, 2011 - Sep. 1, 2012)

Reference Information for Sentinel Provider Network

1 Influenza-like illness (ILI) is defined as fever > 100°F (37.8°C) plus cough and/or sore throat, in the absence of a known cause (other than influenza). Classification of ILI is based upon symptoms only and does not require any test.

2 The % of patients with ILI seen in each region is compared to the statewide average. Regions with % statistically-significantly different from the state average are noted as "higher" or "lower." The CDC reports that the percentage of patients visiting outpatient healthcare providers in the Sentinel Provider Network (SPN) with influenza-like-illness (ILI) when influenza viruses are not circulating is expected to fall at or below a specific SPN baseline [nationwide = 2.2%, East South Central region (AL, TN, MS, KY) = 2.3%]. When the percentage of patients with ILI exceeds this baseline, this suggests that influenza viruses may be circulating.

Important information for Sentinel Providers

Sentinel Providers report ILI by the end of Tuesday following the end of the reporting week (www2a.cdc.gov/ilinet) and collect and ship specimens from ILI cases Monday through Thursday (maximum 10/week per provider). All Sentinel Provider specimens MUST be accompanied by the Influenza and Respiratory Viral Panel Submission form or testing will not be done. The Respiratory Viral Panel is only validated for nasopharyngeal (NP) specimens. Specimens collected from other sites cannot be tested.

Additional laboratory supplies can be obtained by completing the lab order supply form. To ensure the order is filled, please include the CDC Provider ID Code.

Contact Information

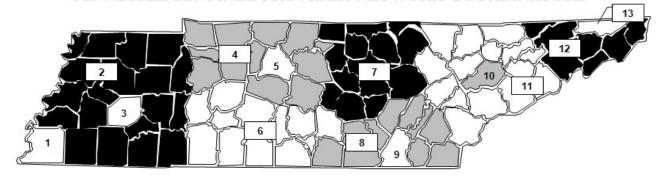
Submit weekly reports to: http://www2a.cdc.gov/ilinet/ OR Fax 888-232-1322

State Lab: Susan McCool 615-262-6351

SPN Questions:

State: Robb Garman 800-404-3006 OR 615-741-7247 **County/Region:** Regional SPN Coordinator (see map)

TENNESSEE SENTINEL PROVIDER NETWORK COORDINATORS



I	1	Shelby County	901-222-9239
I	2	West TN Region	731-421-6758
	3	Jackson-Madison County	731-927-8540
I	4	Mid-Cumberland Region	615-650-7000
I	5	Nashville-Davidson County	615-340-0551
I	6	South Central Region	931-380-2532
	7	Upper Cumberland Region	931-646-7505
I	8	Southeast Region	423-634-6065
I	9	Chattanooga-Hamilton County	423-209-8063
I	10	Knoxville-Knox County	865-215-5084
	11	East TN Region	865-549-5287
I	12	Northeast Region	423-979-3200
I	13	Sullivan County	423-279-7545