Sentinel Provider Influenza-Like Illness (ILI)¹ Surveillance Summary (health.state.tn.us/TNflu_report_archive.htm) for the Week of June 22-28, 2014 (Week 26)

Summary for	# Sites reporting	Total Sites	Total Regional ILI	Total Regional Patients	% ILI	Compared to State ²	
Hamilton County (Chattanooga)	3	4	0	492	0.0%		
East Tennessee Region	8	8	. 2	2387	0.1%		State Offices will be closed on Fridew July 4th
Jackson-Madison County	1	2	. 0	486	0.0%		State Offices will be closed on Friday, July 4th
Knoxville-Knox County	1	4	0	604	0.0%		
Mid-Cumberland Region	8	10	. 1	754	0.1%		Notes for Continue Drawidows
Shelby County (Memphis)	0	5	0	0	0.0%	n/a	Notes for Sentinel Providers
Nashville-Davidson County	2	5	. 0	124	0.0%		Sentinel Providers are reminded to submit specimens year-round from all patients
Northeast Region	3	3	0	278	0.0%		meeting the ILI case definition (up to 10 per week). If you have questions, contact you
South Central Region	3	3	. 0	203	0.0%		regional or state SPN representative. Please use the TDH specimen submission form
Southeast Region	3	5	0	52	0.0%		dated September 2013.
Sullivan County (Tri-Cities)	2	2	. 0	367	0.0%		
Upper Cumberland Region	4	4	0	512	0.0%		
West Tennessee Region	4	6	0	217	0.0%		
State of Tennessee	42	61	3	6476	0.05%		-

The percentage of patients with ILI reported in Week 26 was 0.05% as compared to 0.06% in Week 25. Two specimens from Week 26 were received; neither specimen tested positive for influenza viruses.

Clinicians are reminded that patients with severe illness consistent with influenza or those with influenza-like illness at high risk of complications from influenza should still be treated with influenza antiviral medications as appropriate. Rapid influenza diagnostic tests have high false negative rates: a negative rapid test does not rule out influenza disease and treatment should not be withheld or discontinued based on a negative rapid test result.

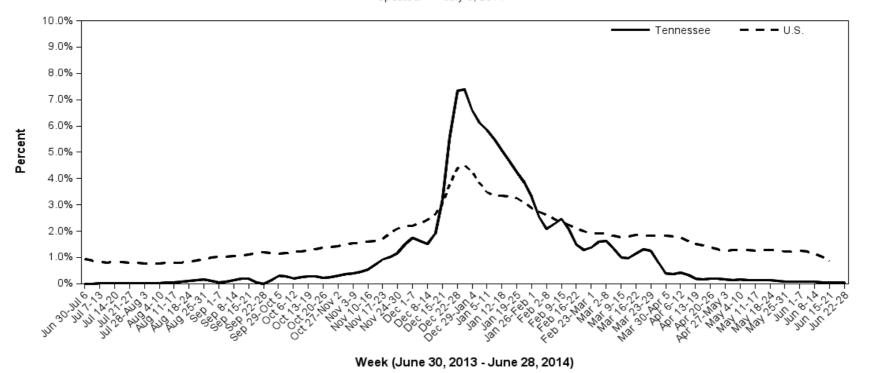
Respiratory Viral Panel

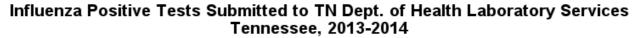
Number of Positive Specimens, by week

Month/Week	#	Flu A (H1N1)	Flu A (H3)	Flu B	Paraflu 2	Paraflu 3	Rhino	Meta- pneumo	Adeno B or E	Corona 229E
June										
Current	2	0	0	0	0	0	1	0	0	0
25	1	0	0	0	0	0	0	0	0	0
24	7	0	1	0	0	0	1	0	0	0
23	9	1	0	1	1	0	0	1	1	0
Мау										
22	11	0	0	1	0	1	2	0	0	0
21	7	0	0	0	0	0	1	0	0	1

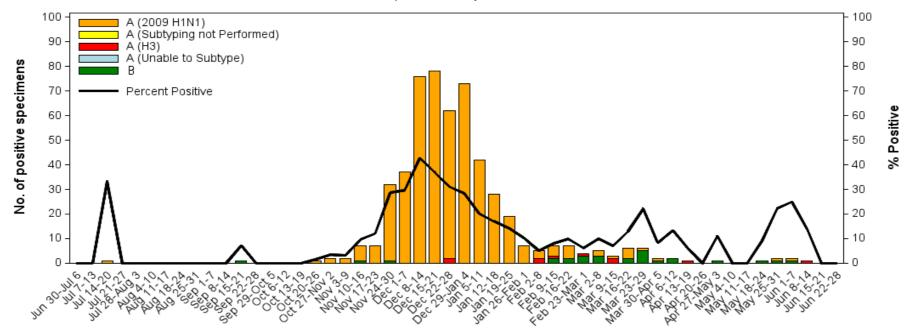
Percentage of Outpatient Visits Reported by the U.S. and Tennessee Outpatient Influenza-like Illness Surveillance Network (ILINet) as Influenza-like Illness, 2013-2014

Updated: July 3, 2014





Updated: July 3, 2014



Week (June 30, 2013 - June 28, 2014)

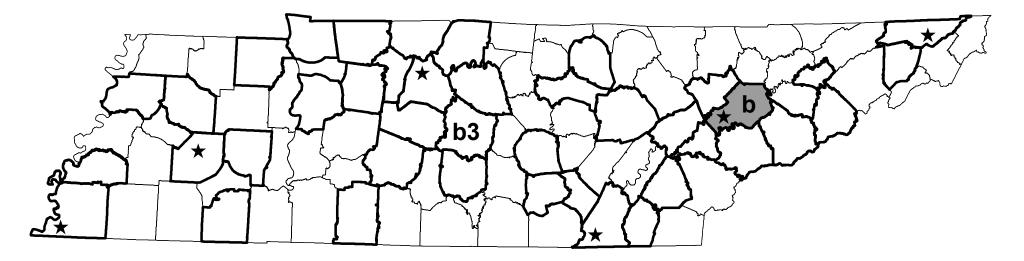
Influenza Confirmed by Culture or PCR in Tennessee from Specimens Collected by Any Source within the Past 6 Weeks

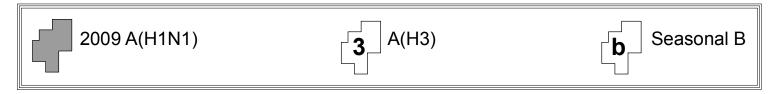
May 18 to June 28, 2014

- Strains are reported by county of case residence.

- Counties where influenza sentinel providers are located are identified with bold boundary lines.

- Stars mark counties with large metropolitan populations (Memphis, Jackson, Nashville, Chattanooga, Knoxville, and the Tri-Cities area).





Reference Information for Sentinel Provider Network

1 Influenza-like illness (ILI) is defined as fever > 100°F (37.8°C) plus cough and/or sore throat, in the absence of a known cause (other than influenza). Classification of ILI is based upon symptoms only and does not require any test.

2 The % of patients with ILI seen in each region is compared to the statewide average. Regions with % statistically-significantly different from the state average are noted as "higher" or "lower." The CDC reports that the percentage of patients visiting outpatient healthcare providers in the Sentinel Provider Network (SPN) with influenza-like-illness (ILI) when influenza viruses are not circulating is expected to fall at or below a specific SPN baseline [nationwide = 2.2%, East South Central region (AL, TN, MS, KY) = 2.3%]. When the percentage of patients with ILI exceeds this baseline, this suggests that influenza viruses may be circulating.

Important information for Sentinel Providers

Sentinel Providers report ILI by the end of Tuesday following the end of the reporting week (www2a.cdc.gov/ilinet) and collect and ship specimens from ILI cases Monday through Thursday (maximum 10/week per provider). All Sentinel Provider specimens MUST be accompanied by the Influenza and Respiratory Viral Panel Submission form or testing will not be done. The Respiratory Viral Panel is only validated for nasopharyngeal (NP) specimens. Specimens collected from other sites cannot be tested.

Additional laboratory supplies can be obtained by completing the lab order supply form. To ensure the order is filled, please include the CDC Provider ID Code.

Contact Information

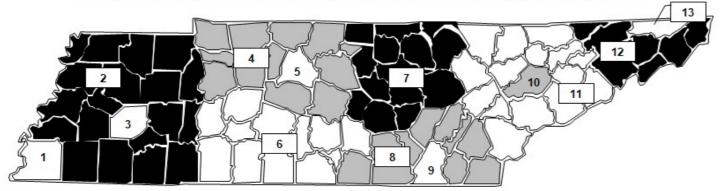
Submit weekly reports to: http://www2a.cdc.gov/ilinet/ OR Fax 888-232-1322

State Lab:	Dr. Amy Woron (Molecular Biology, PCR)	615-262-6362		
	Jim Gibson (Virology, Respiratory Viral Panel)	615-262-6300		

SPN Questions:

State: Robb Garman 800-404-3006 OR 615-741-7247 **County/Region:** Regional SPN Coordinator (see map)

TENNESSEE SENTINEL PROVIDER NETWORK COORDINATORS



1	Shelby County	901-222-9239
2	West TN Region	731-421-6758
3	Jackson-Madison County	731-927-8540
4	Mid-Cumberland Region	615-650-7000
5	Nashville-Davidson County	615-340-0551
6	South Central Region	931-380-2532
7	Upper Cumberland Region	931-646-7505
8	Southeast Region	423-634-6065
9	Chattanooga-Hamilton County	423-209-8063
10	Knoxville-Knox County	865-215-5084
11	East TN Region	865-549-5287
12	Northeast Region	423-979-3200
13	Sullivan County	423-279-7545