Sentinel Provider Influenza-Like Illness (ILI)¹ Surveillance Summary (health.state.tn.us/TNflu_report_archive.htm) For the Week of April 10-16, 2011 (Week 15)

Summary for	# Providers reporting	Total Providers	Total Regional ILI	Total Regional Patients	% ILI	Comparison to State ²
Chattanooga-Hamilton County	4	5	0	567	0.0%	
East Tennessee Region	6	7	0	2227		lower
Jackson-Madison County	1	1	32	819	3.9%	higher
Knoxville-Knox County	4	4	6	1353	0.4%	
Mid-Cumberland Region	7	10	3	956	0.3%	
Memphis-Shelby County	1	5	0	52	0.0%	
Nashville-Davidson County	2	6	13	1170	1.1%	higher
Northeast Region	2	3	0	351	0.0%	
South Central Region	3	3	0	333	0.0%	
Southeast Region	4	4	1	823	0.1%	
Sullivan County	1	2	0	252	0.0%	
Upper Cumberland Region	4	5	3	701	0.4%	
West Tennessee Region	6	6	0	379	0.0%	
State of Tennessee	45	61	58	9983	0.58%	

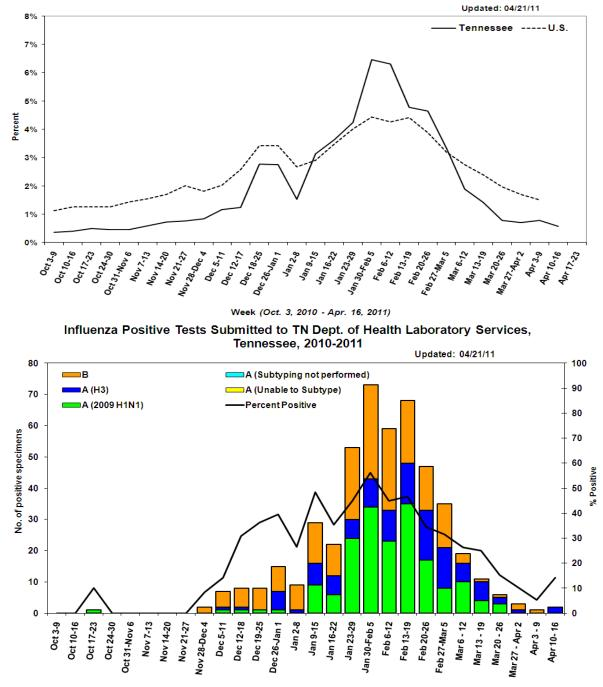
The percentage (%) of patients with ILI reported in Week 15 was 0.58% as compared to 0.79% in Week 14. Of the 14 specimens received from Week 15, two (14.3%) tested positive for influenza viruses. A map of counties with confirmed PCR or culture-confirmed influenza in the past six weeks is below.

State Public Health Laboratory Respiratory Viral Panel Number of Positive Specimens, by week

Month	Apr		Mar		
Week	Current	14	13	12	11
Total specimens tested	14	19	29	39	44
Influenza A 2009 H1N1	0	0	0	3	4
Influenza A H3N2	2	0	0	2	6
Influenza B	0	1	2	1	1
Respiratory Syncitial Virus A	*	*	*	*	*
Respiratory Syncitial Virus B	*	*	*	*	*
Parainfluenza 1	*	*	*	*	*
Parainfluenza 2	*	*	*	*	*
Parainfluenza 3	*	*	*	*	*
Rhinovirus	*	*	*	*	*
Metapneumovirus	*	*	*	*	*
Adenovirus	*	*	*	*	*

*Note: The RVP testing instrument is still being serviced. Only influenza PCR results are currently available.

Percentage of Outpatient Visits Reported by the U.S. and Tennessee Outpatient Influenza-like Illness Surveillance Network (ILINet) as Influenza-like Illness, 2010-2011



Week (Oct. 3, 2010-Apr. 16, 2011)

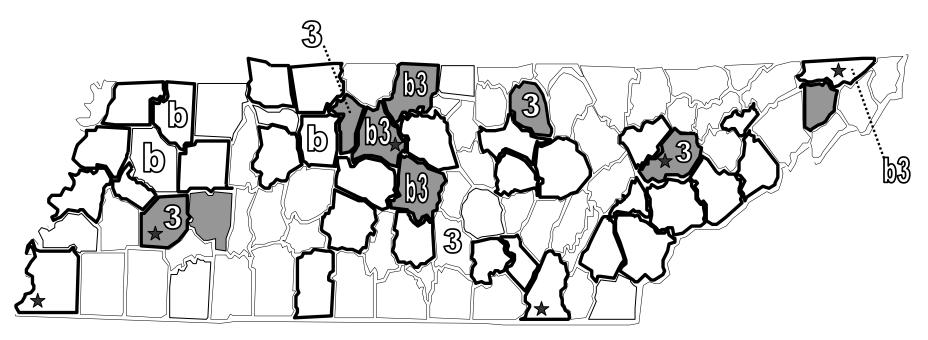
Influenza confirmed by culture or PCR in Tennessee from specimens collected by any source within the past 6 weeks.

March 6, 2011 to April 16, 2011

• Strains are reported by county of case residence or, if unknown, county where the specimen was collected.

• Counties where influenza sentinel providers are located are identified with bold boundary lines.

• Stars marks counties with large metropolitan populations (Memphis, Jackson, Nashville, Chattanooga, Knoxville, and the Tri-Cities area)



2009 A (H1N1)	A(H3N2)	b Seasonal B
---------------	---------	---------------------

Reference Information for Sentinel Provider Network

1 Influenza-like illness (ILI) is defined as fever > 100°F (37.8°C) plus cough and/or sore throat, in the absence of a known cause (other than influenza). Classification of ILI is based upon symptoms only and does not require any test.

2 The % of patients with ILI seen in each region is compared to the statewide average. Regions with % statistically-significantly different from the state average are noted as "higher" or "lower." The CDC reports that the percentage of patients visiting outpatient healthcare providers in the Sentinel Provider Network (SPN) with influenza-like-illness (ILI) when influenza viruses are not circulating is expected to fall at or below a specific SPN baseline [nationwide = 2.2%, East South Central region (AL, TN, MS, KY) = 2.3%]. When the percentage of patients with ILI exceeds this baseline, this suggests that influenza viruses may be circulating.

Important information for Sentinel Providers

Sentinel Providers report ILI by the end of Tuesday following the end of the reporting week (www2a.cdc.gov/ilinet) and collect and ship specimens from ILI cases Monday through Thursday (maximum 10/week per provider). All Sentinel Provider specimens MUST be accompanied by the Influenza and Respiratory Viral Panel Submission form dated 8/18/2010, or testing will not be done. The Respiratory Viral Panel is only validated for nasopharyngeal (NP) specimens. Specimens collected from other sites cannot be tested.

Additional laboratory supplies can be obtained by completing the lab order supply form. To ensure the order is filled, please include the CDC Provider ID Code.

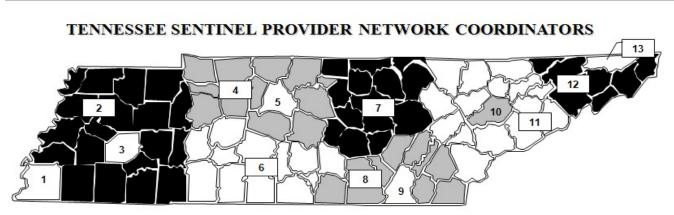
Contact Information

Submit weekly reports to: http://www2a.cdc.gov/ilinet/ OR Fax 888-232-1322

State Lab: Susan McCool 615-262-6351

SPN Questions:

State: Robb Garman or Robert Taylor 800-404-3006 OR 615-741-7247 **County/Region:** Regional SPN Coordinator (see map)



1	Shelby County	901-544-7717
2	West TN Region	731-423-6600
3	Jackson-Madison County	731-423-3020
4	Mid-Cumberland Region	615-650-7000
5	Nashville-Davidson County	615-340-5616
6	South Central Region	931-380-2532
7	Upper Cumberland Region	931-528-7531
8	Southeast Region	423-634-3124
9	Chattanooga-Hamilton County	423-209-8190
10	Knoxville-Knox County	865-215-5300
11	East TN Region	865-546-9221
12	Northeast Region	423-979-3200
13	Sullivan County	423-279-7545