Sentinel Provider Influenza-Like Illness (ILI)¹ Surveillance Summary (health.state.tn.us/TNflu_report_archive.htm) For the Week of January 2-8, 2011 (Week 01)

			Total	Total		
	# Providers	Total	Regional	Regional		Comparison
Summary for	reporting	Providers	ILI	Patients	% ILI	to State ²
Chattanooga-Hamilton County	4	5	3	563	0.5%	
East Tennessee Region	7	7	13	3351	0.4%	lower
Jackson-Madison County	1	1	48	1019	4.7%	higher
Knoxville-Knox County	3	4	10	826	1.2%	
Mid-Cumberland Region	7	10	2	779	0.3%	lower
Memphis-Shelby County	3	5	4	818	0.5%	lower
Nashville-Davidson County	3	6	64	719	8.9%	higher
Northeast Region	2	3	1	412	0.2%	lower
South Central Region	2	3	0	166	0.0%	
Southeast Region	2	4	0	158	0.0%	
Sullivan County	2	2	3	301	1.0%	
Upper Cumberland Region	5	5	2	522	0.4%	lower
West Tennessee Region	5	6	2	264	0.8%	
State of Tennessee	46	61	152	9898	1.54%	

Notice to Sentinel Providers:

Those who regularly <u>fax</u> weekly ILI data to CDC are asked to contact their regional health department SPN Coordinator, Dr. Robert Taylor or Robb Garman now. Water damage to ILInet offices at CDC has prevented them from entering faxed data. We will arrange to enter it.

The percentage (%) of patients with ILI reported in Week 01 at 1.54% as compared to 2.76% in Week 52. Of the 29 specimens received from Week 1, 6 (20.7%) tested positive for influenza viruses. A map of counties with confirmed PCR or culture-confirmed influenza in the past six weeks is below. The CDC reports influenza activity (predominately type A/H3N2 and type B) is highest in the Southeastern US at this time. All sentinel providers should submit specimens regularly to identify circulating strains.

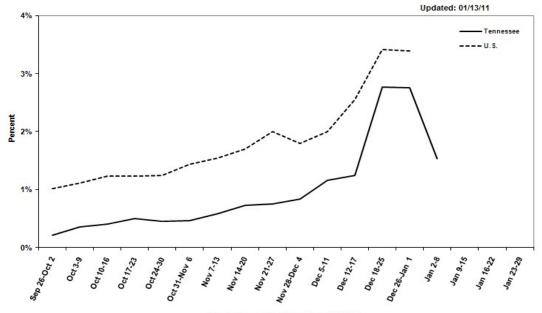
State Public Health Laboratory Respiratory Viral Panel

Number of Positive Specimens, by week

Month	Nov. 2010				
Week	Current	52	51	50	49
Total specimens tested	29	36	22	25	49
Influenza A 2009 H1N1	0	1	1	1	1
Influenza A H3N2	1	6	0	1	1
Influenza B	5	7	7	6	5
Respiratory Syncitial Virus A	*	*	*	*	*
Respiratory Syncitial Virus B	*	*	*	*	*
Parainfluenza 1	*	*	*	*	*
Parainfluenza 2	*	*	*	*	*
Parainfluenza 3	*	*	*	*	*
Rhinovirus	*	*	*	*	*
Metapneumovirus	*	*	*	*	*
Adenovirus	*	*	*	*	*

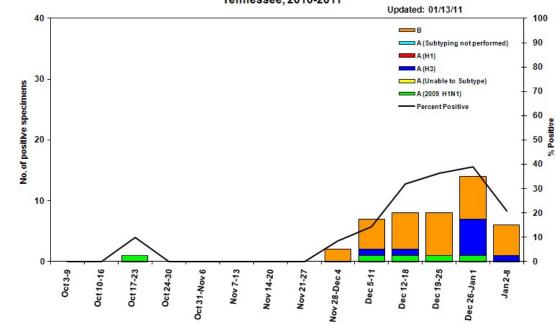
*Note: The RVP testing instrument is still being serviced. Only influenza PCR results are currently available.

Percentage of Outpatient Visits Reported by the U.S. and Tennessee Outpatient Influenza-like Illness Surveillance Network (ILINet) as Influenza-like Illness, 2010-2011



Week (Sep. 26-2010 - Jan. 8, 2011)

Influenza Positive Tests Submitted to TN Dept. of Health Laboratory Services, Tennessee, 2010-2011

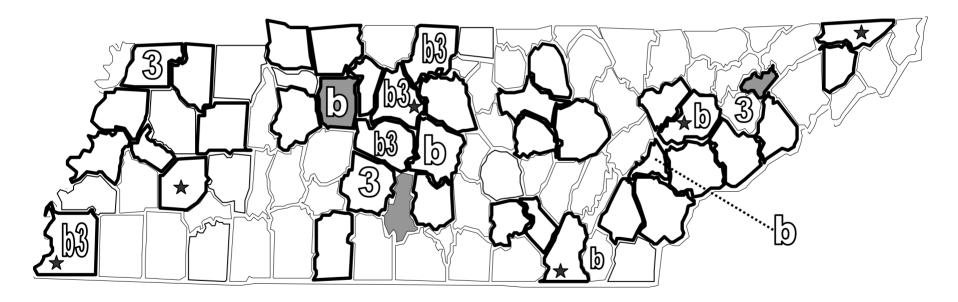



Week (Oct. 3, 2010-Jan. 8, 2011)

Influenza confirmed by culture or PCR in Tennessee from specimens collected by any source within the past 6 weeks.

November 28, 2010 to January 8, 2011

- Strains are reported by county of case residence or, if unknown, county where the specimen was collected.
- Counties where influenza sentinel providers are located are identified with bold boundary lines.
- Stars marks counties with large metropolitan populations (Memphis, Jackson, Nashville, Chattanooga, Knoxville, and the Tri-Cities area)







Seasonal A (H1N1)



A(H3N2)



Seasonal B

Reference Information for Sentinel Provider Network

1 Influenza-like illness (ILI) is defined as fever > 100°F (37.8°C) plus cough and/or sore throat, in the absence of a known cause (other than influenza). Classification of ILI is based upon symptoms only and does not require any test.

2 The % of patients with ILI seen in each region is compared to the statewide average. Regions with % statistically-significantly different from the state average are noted as "higher" or "lower." The CDC reports that the percentage of patients visiting outpatient healthcare providers in the Sentinel Provider Network (SPN) with influenza-like-illness (ILI) when influenza viruses are not circulating is expected to fall at or below a specific SPN baseline [nationwide = 2.2%, East South Central region (AL, TN, MS, KY) = 2.3%]. When the percentage of patients with ILI exceeds this baseline, this suggests that influenza viruses may be circulating.

Important information for Sentinel Providers

Sentinel Providers report ILI by the end of Tuesday following the end of the reporting week (www2a.cdc.gov/ilinet) and collect and ship specimens from ILI cases Monday through Thursday (maximum 10/week per provider). All Sentinel Provider specimens MUST be accompanied by the Influenza and Respiratory Viral Panel Submission form dated 8/18/2010, or testing will not be done. The Respiratory Viral Panel is only validated for nasopharyngeal (NP) specimens. Specimens collected from other sites cannot be tested.

Additional laboratory supplies can be obtained by completing the lab order supply form. To ensure the order is filled, please include the CDC Provider ID Code.

Contact Information

Submit weekly reports to: http://www2a.cdc.gov/ilinet/ OR Fax 888-232-1322

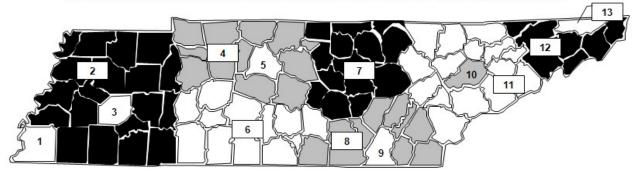
State Lab: Susan McCool 615-262-6351

SPN Questions:

State: Robb Garman or Robert Taylor 800-404-3006 OR 615-741-7247

County/Region: Regional SPN Coordinator (see map)

TENNESSEE SENTINEL PROVIDER NETWORK COORDINATORS



_			
	1	Shelby County	901-544-6991
	2	West TN Region	731-423-6600
	3	Jackson-Madison County	731-423-3020
	4	Mid-Cumberland Region	615-650-7000
	5	Nashville-Davidson County	615-340-5616
	6	South Central Region	931-380-2532
	7	Upper Cumberland Region	931-528-7531
	8	Southeast Region	423-634-3124
	9	Chattanooga-Hamilton County	423-209-8190
	10	Knoxville-Knox County	865-215-5300
	11	East TN Region	865-546-9221
	12	Northeast Region	423-979-3200
	13	Sullivan County	423-279-7545