

Sentinel Provider Influenza-Like Illness (ILI)¹ Surveillance Summary for the Week of February 10-16, 2019 (Week 7)

https://www.tn.gov/health/cedep/immunization-program/ip/flu-in-tennessee.html

				Total	Total		
	# Sites	Total	R	egional	Regional		Compared
Summary for	reporting	Sites		ILI	Patients	% ILI	to State ²
Hamilton County (Chattanooga)	2	4		4	378	1.1%	
East Tennessee Region	5	9		209	1887	11.1%	higher
Jackson-Madison County	1	1		28	684	4.1%	
Knoxville-Knox County	1	3		15	88	17.1%	higher
Mid-Cumberland Region	9	11		10	739		lower
Shelby County (Memphis)	4	9		94	793	11.9%	
Nashville-Davidson County	7	11		49	1405	3.5%	lower
Northeast Region	4	4		6	386	1.6%	lower
South Central Region	3	3		4	162	2.5%	
Southeast Region	3	4		3	297		lower
Sullivan County (Tri-Cities)	1	2		0	298	0.0%	lower
Upper Cumberland Region	4	4		1	484	0.2%	
West Tennessee Region	4	6		0	72	0.0%	lower
State of Tennessee	48	71		423	7673	5.51%	

Influenza activity in Tennessee

- The percentage of outpatients with ILI visiting the state's Sentinel clinic sites was 5.51%. The CDC's baseline rate is 2.2%.
- 14.8% of specimens tested positive for influenza viruses.
- 46 of 95 Tennessee counties have had at least one confirmed influenzapositive result in recent weeks.
- Influenza- related deaths reported in 2018-2019 season: 1 pediatric

The percentage of patients with ILI reported in Week 7 was 5.51% as compared to 5.91% in Week 6. To date, 378 specimens for Week 7 have been tested by TDH Laboratory Services and one commercial laboratory that serves clinics across Tennessee; 56 were positive for influenza virus.

SPN sites should submit specimens year-round from ALL patients meeting the ILI case definition: Fever > 100°F (37.8°C) plus cough and/or sore throat, in the absence of a known cause (other than influenza). Case definition is not dependent on any test. If you have questions, contact your regional or state SPN representative. The TDH specimen submission form dated September 2015 should be used.

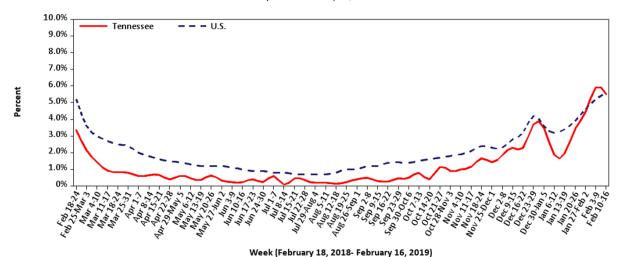
Specimens are critical to be able to track the geographic spread and intensity of seasonal influenza viruses, to detect the emergence of novel virus and/or antiviral resistance and provide data for vaccine strain selections.

Respiratory Viral Panel Number of Positive Specimens, by week

Month/Week	#	Flu A (H1N1)	Flu A (H3)	Unsub. Flu A	Flu B	RSV A	RSV B	Paraflu 2	Rhino	Meta- pneumo	Adeno	Corona OC43	Corona NL63	Corona 229E	Boca
February															
Current	378	11	11	34	0	0	1	1	1	1	0	1	1	0	0
6	446	18	37	53	2	0	0	0	1	0	0	0	1	2	0
January															
5	354	15	14	29	0	0	0	0	0	0	0	0	0	0	0
4	376	2	15	17	0	2	3	2	2	1	0	0	1	0	0
3	405	8	13	16	0	0	7	0	3	4	1	0	0	0	0
2	375	5	7	11	0	0	1	0	4	3	0	1	1	0	1

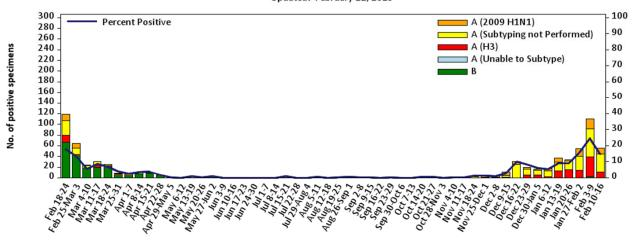
Percentage of Outpatient Visits Reported by the U.S. and Tennessee Outpatient Influenza-like Illness Surveillance Network (ILINet) as Influenza-like Illness, 2018-2019

Updated: February 22, 2019



Influenza Positive Tests Submitted to TN Dept. of Health Laboratory Services Tennessee, 2018-2019

Updated: February 22, 2019



% Positive

Week (February 18, 2018- February 16, 2019)

Reference Information for Sentinel Provider Network

1 Influenza-like illness (ILI) is defined as fever > 100°F (37.8°C) plus cough and/or sore throat, in the absence of a known cause (other than influenza). Classification of ILI is based upon symptoms only and does not require any test.

2 The % of patients with ILI seen in each region is compared to the statewide average. Regions with % statistically-significantly different from the state average are noted as "higher" or "lower." The CDC reports that the percentage of patients visiting outpatient healthcare providers in the Sentinel Provider Network (SPN) with influenza-like-illness (ILI) when influenza viruses are not circulating is expected to fall at or below a specific SPN baseline [nationwide = 2.2%, East South Central region (AL, TN, MS, KY) = 2.3%]. When the percentage of patients with ILI exceeds this baseline, this suggests that influenza viruses may be circulating.

Important information for Sentinel Providers

Sentinel Providers report ILI by the end of Wednesday following the end of the reporting week (https://wwwn.cdc.gov/ilinet/) and collect and ship specimens from ILI cases Monday through Thursday (maximum 10/week per provider). All Sentinel Provider specimens MUST be accompanied by the Influenza and Respiratory Viral Panel Submission form or testing will not be done. The Respiratory Viral Panel is only validated for nasopharyngeal (NP) specimens. Specimens collected from other sites cannot be tested.

Additional laboratory supplies can be obtained by completing the lab order supply form. To ensure the order is filled, please include the CDC Provider ID Code.

Contact Information

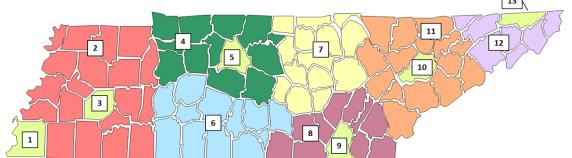
Submit weekly reports to: https://wwwn.cdc.gov/ilinet/ OR Fax 888-232-1322

State Lab: Bryan Mason (Virology, Respiratory Viral Panel) 615-262-6300

SPN Questions:

State: Cassie Jones 800-404-3006 OR 615-741-7247 County/Region: Regional SPN Coordinator (see map)

Tennessee Sentinel Provider Network Coordinators



1	Shelby County	901-222-9239
2	West TN Region	731-421-6758
3	Jackson-Madison County	731-927-8535
4	Mid-Cumberland Region	615-650-7000
5	Nashville-Davidson County	615-340-5350
6	South Central Region	931-380-2532
7	Upper Cumberland Region	931-646-7505
8	Southeast Region	423-634-6065
9	Chattanooga-Hamilton County	423-209-8067
10	Knoxville-Knox County	865-215-5084
11	East TN Region	865-549-5287
12	Northeast Region	423-979-3200
13	Sullivan County	423-279-2868

The Tennessee Department of Health Mission: To protect, promote and improve the health and prosperity of people in Tennessee.

Our Vision: A recognized and trusted leader, partnering and engaging to accelerate Tennessee to one of the nation's ten healthiest states.