WEEK

40

TENNESSEE INFLUENZA

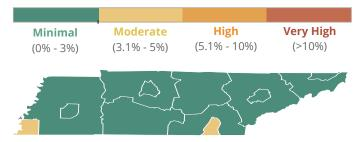
WEEKLY REPORT

October 1, 2023 - October 7, 2023

INFLUENZA ACTIVITY SNAPSHOT				
	SURVEILLANCE INDICATOR	TREND	CURRENT WEEK	PREVIOUS WEEK
	ILLNESS Percentage of outpatient visits due to influenza-like illness (ILI)	A	2.3%	2.1%
\$	LABORATORY Percentage of positive specimens & predominant strain of influenza		1.6% Flu A H1N1	1.6% Flu A H1N1 & Flu B
×	OUTBREAKS 2 or more ill persons of a shared setting		NEWLY REPORTED since September 30, 2023	SEASON TOTAL since October 1, 2023
(+)	DEATHS Newly reported and season total pediatric influenza-associated deaths		0	0

INFLUENZA-LIKE ILLNESS (ILI)

Percent of Outpatient Visits for Influenza-Like Illness Week 40

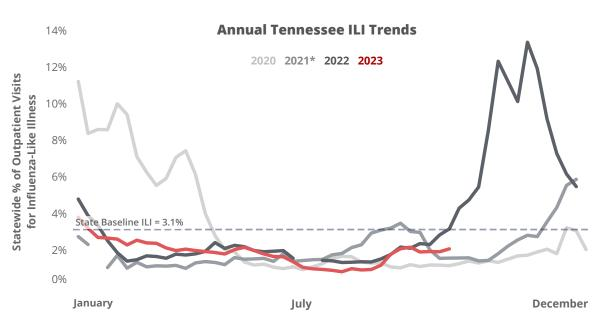


The U.S. Outpatient Influenza-like Illness Surveillance Network (ILINet) monitors outpatient visits for respiratory illness referred to as influenza-like illness (ILI). Tennessee has approximately 100 sentinel providers across the state that contribute this data weekly from a variety of healthcare setting such as primary care, pediatrics, county health departments, student health centers, and emergency departments.

ILI is defined as a fever plus cough or sore throat, not laboratory-confirmed influenza. Therefore these data may capture respiratory illness visits due to infection with any pathogen that can present with similar symptoms, including influenza, SARS-CoV-2, and RSV.

TN State Average	2.3%
Chattanooga/Hamilton County Metro	3.7%
East Region	1.5%
Jackson/Madison County Metro	0.7%
Knox County Metro	1.0%
Memphis/Shelby County Metro	3.8%
Mid Cumberland Region	1.4%
Nashville/Davidson County Metro	1.8%
Northeast Region	2.5%
Souteast Region	2.5%
South Central Region	1.7%
Sullivan County Metro	1.3%
Upper Cumberland Region	0.0%
West Region	1.0%

INFLUENZA-LIKE ILLNESS (ILI)



ILI is defined as a fever plus cough or sore throat, not laboratory-confirmed influenza. Therefore these data may capture respiratory illness visits due to infection with any pathogen that can present with similar symptoms, including influenza, SARS-CoV-2, and RSV.

*Effective October 3, 2021 (week 40), the ILI definition (fever plus cough or sore throat) no longer includes "without a known cause other than influenza."

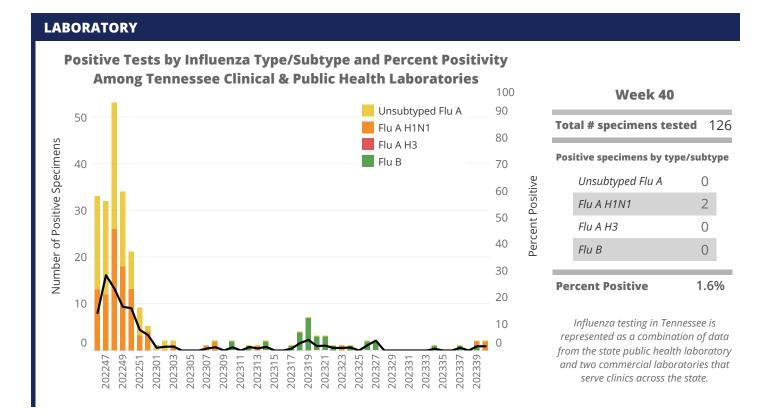


Map prepared by CDC's Influenza Division and visualizes outpatient respiratory illness activity determined by data reported to ILINet. To access original source, visit: https://gis.cdc.gov/grasp/fluview/main.html

TENNESSEE INFLUENZA

WEEKLY REPORT

October 1, 2023 - October 7, 2023



OUTBREAKS & DEATHS

Flu Outbreaks Currently Open by Region



During the week of Octoberber 1, 2023, there were **0** open influenza outbreaks

Influenza-Associated Pediatric Mortality Season Total, Statewide



There have been **0** pediatric influenza-associated deaths reported in Tennessee this season (began October 1, 2023).

FOR MORE INFO

For questions regarding this report, the ILINet program, or influenza reporting, please contact:

Sarah Winders

Influenza Surveillance Coordinator Sarah.Winders@tn.gov

Or, the Vaccine Preventable Diseases Team VPD.imm@tn.gov

For additional information on influenza, please visit:

CDC's Weekly Flu Report: www.cdc.gov/flu/weekly/index.htm

TN's Archive of Weekly Flu Reports: www.tn.gov/health/cedep/immunization-program/ip/flu-in-tennessee.html

CDC's Influenza Homepage: www.cdc.gov/flu/index.htm