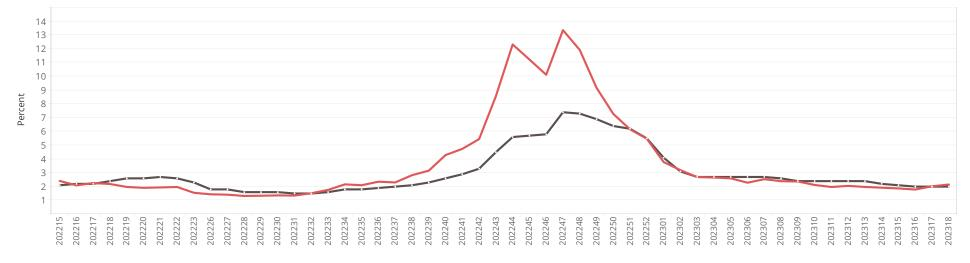


What is the Influenza-Like Illness Activity in Tennessee?

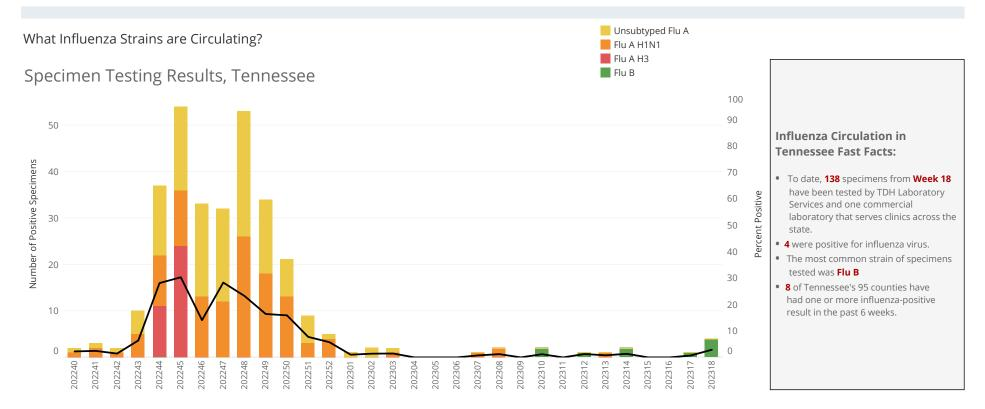
Health Region	Sentinel Sites Reporting	Number of Patients Seen With ILI	Number of Patients Seen	% ILI	
CHR	4	60	1,936	3.1	
ETR	8	28	2,493	1.1	Influence Like III.com Activity Foot Footo
JMR	1	43	2,028	2.1	Influenza-Like Illness Activity Fast Facts: • The percentage of outpatients with ILI visiting the
KKR	1	6	1,016	0.6	state's sentinel clinic sites was <b>2.2</b> %.
MCR	22	122	7,404	1.6	The CDC baseline is 3.1%.
MSR	13	302	9,670	3.1	• There have been <b>3</b> pediatric influenza-related deaths this season.
NDR	8	135	6,541	2.1	• <b>0</b> pregnant women have died from
NER	5	28	933	3.0	influenza-related illness this season.
SCR	3	0	114	0.0	
SER	6	30	1,413	2.1	
SUL	3	22	1,637	1.3	
UCR	14	0	614	0.0	
WTR	11	1	287	0.3	
TN	99	777	36,086	2.2	

## Percentage of Outpatient Visits Reported as Influenza-Like Illness by the **U.S.** and **Tennessee** ILINet, 2022-2023





## Sentinel Provider Network Influenza-Like Illness (ILI) Surveillance Summary for the Week of April 30, 2023 - May 6, 2023 (Week 18)



## What Respiratory Pathogens are Circulating?

Week	Tested	Unsubtyped Flu A	Flu A H1N1	Flu A H3	Flu B	COVID 19	RSV A	RSV B	Paraflu 1	Paraflu 2	Paraflu 3	Paraflu 4	Rhino	NMH	Adeno	Corona Oc43	Corona Nl63	Corona 229E	Corona Hku1
202318	138	0	0	0	4	0	0	0	0	0	0	0	0	0	0	0	0	0	0
202317	143	0	0	0	1	0	0	0	0	0	0	0	0	0	0	0	0	0	0
202316	138	0	0	0	0	0	0	0	0	0	0	0	0	0	0	0	0	0	0
202315	144	0	0	0	0	0	0	0	0	0	0	0	0	0	0	0	0	0	0
202314	148	0	0	0	2	0	0	0	0	0	0	0	0	0	0	0	0	0	0
202313	127	0	1	0	0	2	0	0	0	0	1	0	0	0	0	0	0	0	0



# **Reference Information for Sentinel Provider Network**

1. Influenza-like illness (ILI) is defined as fever >  $100\degree$  F (37.8° C) plus cough and/or sore throat, in the absence of a known cause (other than influenza). Classification of ILI is based upon symptoms only and does not require testing.

### **Important Information for Sentinel Providers**

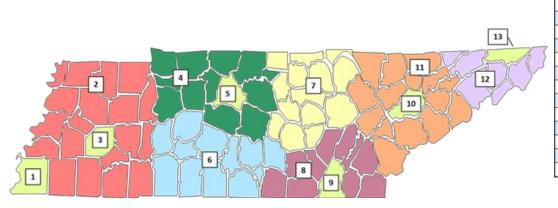
Sentinel Providers report ILI by the end of Tuesday following the end of the reporting week (<u>https://wwwn.cdc.gov/ilinet/</u>) and collect and ship specimens from ILI cases Monday through Thursday (maximum 10/week per provider). All Sentinel Provider specimens MUST be accompanied by the Influenza and Respiratory Viral Panel Submission form or testing will not be done. The Respiratory Viral Panel is only validated for nasopharyngeal (NP) specimens. Specimens collected from other sites cannot be tested.

Additional laboratory supplies may be obtained by completing the lab order supply form. To ensure the order is filled, please include the CDC Provider ID Code.

### **Contact Information**

Submit weekly reports to: <u>https://wwwn.cdc.gov/ilinet/</u> OR Fax 888-232-1322 State Lab: Bryan Mason (Virology, Respiratory Viral Panel) 615-262-6300 SPN Questions: State: Sarah Winders 800-404-3006 OR 615-532-8507 County/Region: Regional SPN Coordinator (see map)

### **Tennessee Sentinel Provider Network Coordinators**



1	Shelby County	901-222-9239
2	West TN Region	731-421-6758
3	Jackson-Madison County	731-927-8535
4	Mid-Cumberland Region	615-650-7000
5	Nashville-Davidson County	615-340-5350
6	South Central Region	931-380-2532
7	Upper Cumberland Region	931-646-7505
8	Southeast Region	423-634-6065
9	Chattanooga-Hamilton County	423-209-8067
10	Knoxville-Knox County	865-215-5084
11	East TN Region	865-549-5287
12	Northeast Region	423-979-3200
13	Sullivan County	423-279-2868