

Quality Contacts and Documentation

A Webinar Series



TN

Caseworker and Child Quality Contacts

What makes a Quality Visit?

Before

- Planning
- Location and Duration

During

- Private Time
- Open Conversations
- Global Assessment Safety, Permanency and Well-being
- Next Steps

After

- DOCUMENTATION
- Follow up and follow through



Private Time

What does private time look like?

At what age does a child need a private visit?

Can a sibling group have a private visit together?



Tip Sheets

- Infants
- Toddlers
- Preschool
- Early Adolescence
- Middle Adolescence
- Late Adolescence



The SAFETY discussion:

Every Visit

- Assess for Safety
 - At home
 - With your caregivers?
 - On visits?
 - With your friends?
 - In your community?
 - Are you making good choices?



Assess status and progress

Well-being Domains:

- School
- Health
- Mental Health/Behavior
- Substance Abuse
- Relationships with family and friends
- Independent Living

Permanency Domains:

- Services
 - Do you feel this service is working?
 - Do you feel like this service will help you achieve your goals?
- Placement
- Visits
 - Do you feel safe?
 - How are visits going?
- What else do you need to be successful?



Caseworker/Youth Visit






Importance of walking through the home or placement...








Importance of walking through the home or placement...



Voice of the Youth





Don't forget to Document!!!





Child Visit Documentation Checklist:

- ✓ Visit was of adequate duration (generally about an hour in length).
- ✓ Child was visited alone (private time) for part of the visit (or with each child alone if it is a sibling group).
- Child was asked about safety concerns.
- Child was asked about their well-being (physical, mental health, educational, social, independent living),
- ✓ Caseworker informally assessed through observations during the visit (mood of child; interactions; change in behavior; foster parent/provider actions; safety issues present in the foster home/facility, etc.)



Child Visit Documentation Checklist:

- Child's interactions with others in the home observed.
- Child was asked about visitations with parents, phone contact with parents, etc. if in out of home placement.
- Child was asked about the effectiveness of services (counseling, alcohol and drug, etc.)
- Progress on goals on the permanency plan or other case plan were discussed.
- Child was asked about their needs or issues they have.



Concerted Efforts

MONTHLY

- ✓ <u>Informal assessments</u> made through conversations and observations with children, families, and foster parents.
- ✓ <u>Different</u> things were attempted to continue to engage children and families to complete assessments and services.

Visitation Policy, Protocol, and Checklist












Visitation Plan Work Aid





Update your Small Test of Change

Evaluation Course Title:

Quality Contacts: Caseworker/Child Visits

Trainers: Check the Chat box

http://www.tn.gov/dcs/article/training-evaluation



Thank you