


PSI Services LLC 3210 E Tropicana Las Vegas, NV 89121 www.psiexams.com



TENNESSEE BOARD OF BARBER EXAMINERS



MASTER BARBER EXAMINATION CANDIDATE INFORMATION BULLETIN

	CONTENT OL
Examinations by PSI Services LLC	2
Examination Registration and Scheduling	2
Examination Fees	2
Internet Registration	2
Fax Registration	2
Standard Mail Registration	
Telephone Registration	
Scheduling an Examination	3
Canceling and Rescheduling an Examination	3
Scheduling a Re-examination	
Missed Appointment or Late Cancellation	3
Special Examination Arrangements	3
Examination Site Closing for an Emergency	
Social Security Number Confidentiality	3
Duplicate Score Reports	3
Examination Review	3
Examination Site Locations	4
Reporting to the Examination Site	5
Required Identification at the Examination Site	. 5
Security Procedures	5

U٦	ΓLINE
	Identification Screen6
	Tutorial6
	Examination Question Example
	Master Barber Theory Examination
	Content Outline6
	Reference List7
	Master Barber Law Examination7
	Content Outline7
	Reference List7
5	Score Reporting7
	Master Barber Practical Examination8
	Kits/Supplies and Equipment8
	Items Supplied by Testing Vendor
	Master Barber Practical Tasks
	Scoring Procedure 14
	Master Barber Application Form
ľ	Model Release Form

Please refer to our website to check for the most updated information at www.psiexams.com.

Copyright © 2013 by PSI Services LLC

Revised 7/1/2013

EXAMINATIONS BY PSI Services LLC

This Candidate Information Bulletin provides you with information about the examination and application process for a master barber licensee in the State of Tennessee.

The Board of Barber Examiners has contracted with PSI to conduct the examination program. PSI provides examinations through a network of computer examination centers in Tennessee. PSI works closely with the State to be certain that examinations meet local as well as national requirements in basic principles and examination development standards.

CONTACT INFORMATION

You must be approved to take the examination by PSI. You will need to mail the license application (found on page 18) and required documentation to:

PSI Services LLC 3210 E Tropicana Attn: TN COS Las Vegas, NV 89121 (800) 733-9267 Fax (702) 932-2666 www.psiexams.com

Once approved you will receive an email approval postcard with instructions for paying and scheduling for the examination. APPLICATIONS THAT ARE INCOMPLETE OR DO NOT HAVE THE REQUIRED REQUESTED DOCUMENTATION WILL NOT BE PROCESSED. YOU WILL BE NOTIFIED, VIA MAIL, WHAT IS MISSING.

EXAMINATION REGISTRATION PAYMENT AND SCHEDULING PROCEDURES

The Examination Registration Form is found at the end of this Candidate Information Bulletin. You must pay at the time you register. Be sure the registration form is complete, accurate, signed, and that you include the correct fee.

Note: You must pass the Master Barber Theory Portion of the examination before you can pay the fee and schedule the Master Barber Practical Portion. You have 3 years to pass both portions to qualify for a license. Once you pass both portions, you have 6 months to apply for licensure.

The Master Barber Theory Portion and the Master Barber Practical Portions may <u>not</u> be administered at the same locations. Please verify each address listed in this Bulletin.

Your examination fee will be forfeited if you do not test within 1 year of the date your examination fee is received by PSI.

EXAMINATION FEES

Master Barber Theory Portion only Master Barber Practical Portion only Master Barber Reinstatement Theory Portion only Master Barber Reinstatement Practical Portion only				\$70 \$70 \$70 \$70			
	REGISTRATION ERABLE.	FEES	ARE	NOT	REFUND	ABLE	OR

INTERNET REGISTRATION

For the fastest and most convenient test scheduling process, PSI recommends that candidates register for their examinations using the Internet. To register over the Internet, candidates will need to have a valid MasterCard or Visa. Candidates register online by accessing PSI's registration website at <u>www.psiexams.com</u>. Internet registration is available 24 hours a day. To register by Internet, complete the steps below:

- Log onto PSI's website and create an account. Please enter your email address and first and last name. This information must match exactly with the information the Board has on file. Be sure to check the box next to "Check here to attempt to locate existing records for you in the system"
- 2. You will be asked to select the examination and enter your SS#. Your record will be found and you will now be ready to pay and schedule for the exam. Enter your zip code and a list of the testing sites closest to you will appear. Once you select the desired test site, available dates will appear. If you have problems contact PSI at (800) 733-9267 for help.

FAX REGISTRATION

For fax registration, you will need a valid VISA or MasterCard.

Complete the Examination Registration Form, including your credit card number and expiration date.

Fax the completed form to PSI (702) 932-2666. Fax registrations are accepted 24 hours a day. Please allow 4 business days to process your registration. After 4 business days, you may call PSI to schedule the examination at (800) 733-9267.

STANDARD MAIL REGISTRATION

Complete the Examination Registration Form found in this Candidate Information Bulletin. BE SURE TO READ ALL DIRECTIONS CAREFULLY BEFORE COMPLETING THE EXAMINATION REGISTRATION FORM. IMPROPERLY COMPLETED FORMS WILL BE RETURNED TO YOU UNPROCESSED.

Return the completed original form to PSI with the appropriate examination fee. Payment of fees can be made by VISA, MasterCard, money order, or cashier's check. Money orders or cashier's checks must be made payable to PSI. Print your social security number on your check or money order to ensure that your fees are properly assigned. CASH, COMPANY CHECKS, AND PERSONAL CHECKS ARE NOT ACCEPTED.

Please allow 7 business days to process your registration before scheduling your examination at (800) 733-9267.

TELEPHONE REGISTRATION

For telephone registration, you will need a valid VISA or MasterCard.

Complete the Examination Registration Form, including your credit card number and expiration date, so that you will be prepared with all of the information needed to register by telephone.



1. Call (800) 733-9267, 24 hours a day and register using the Automated Registration System. Otherwise, PSI registrars are available Monday through Friday, between 8:00 a.m. and 7:00 p.m., Central Time, to receive the information listed on your Examination Registration Form and schedule your appointment for the examination.

SCHEDULING AN APPOINTMENT TO TAKE THE EXAMINATION

Once you have made payment for your examination services, you are ready to schedule your examination. It is important to remember that you are responsible for contacting PSI to schedule your examination. PSI will make every effort to schedule the examination site and time that are most convenient for you. To schedule your examination using a touch-tone phone, call PSI 24 hours a day at (800) 733-9267. To schedule with a PSI registrar, call Monday through Friday, between 8:00 a.m. and 7:00 p.m., Central Time. If space is available in the examination site of your choice, you may schedule the theory portion 1 day prior to your choice of examination date, and the practical portion 7 days prior to your choice of examination date, up to 4:00 p.m. PT (6:00 p.m. CT) if you have passed the theory portion. Please be prepared to offer alternate examination appointment choices.

Note: You must pass the Master Barber Theory Portion of the examination before you can schedule the Master Barber Practical Portion.

CANCELING AN EXAMINATION APPOINTMENT

You may cancel and reschedule an examination appointment without forfeiting your fee if your *cancellation notice is received 2 days before the scheduled examination date for the Master Barber Theory and 10 days before the scheduled examination date for the Master Barber Practical.* You may call PSI at (800) 733-9267. Please note that you may also use the automated system, using a touch-tone phone, 24 hours a day in order to cancel and reschedule your appointment. There will be a fee of \$25 to reschedule your examination.

Note: A voice mail message is not an acceptable form of cancellation. Please use the Internet, automated registration system, or call PSI and speak to a Customer Service Representative.

SCHEDULING A RE-EXAMINATION

In order to re-test, you must re-register following the steps for registration and scheduling as outlined earlier. You may reregister over the Internet, by telephone, by fax, or by mail. Once registered, you can schedule your re-examination.

MISSED APPOINTMENT OR LATE CANCELLATION

Your registration will be invalid, you will not be able to take the examination as scheduled, and you will forfeit your examination fee, if you (or your model):

 Do not cancel your appointment 2 days before the scheduled examination date for the Master Barber Theory or cancel your appointment 10 days before the scheduled examination date for Master Barber Practical.

- Do not appear for your examination appointment.
- Arrive after the examination start time.
- Do not present proper identification when you arrive for the examination.
- Do not present valid eligibility document(s) when you arrive for the examination.
- Are not dressed appropriately for the practical portion.

SPECIAL EXAMINATION ARRANGEMENTS

All examination centers are equipped to provide access in accordance with the Americans with Disabilities Act (ADA) of 1990, and every reasonable accommodation will be made in meeting a candidate's needs. Applicants with disabilities or those who would otherwise have difficulty taking the examination should make a request for alternative arrangements with PSI. Requests for any special accommodations should be made in writing, describing the specific accommodations that will be needed, and must include supporting documentation on official letterhead from a licensed professional.

EXAMINATION SITE CLOSING FOR AN EMERGENCY

In the event that severe weather or an emergency forces the closure of an examination site on a scheduled examination date, your examination will be rescheduled. PSI personnel will attempt to contact you in this situation. However, you may check the status of your examination schedule by calling (800) 733-9267. Every effort will be made to reschedule your examination at a convenient time as soon as possible.

SOCIAL SECURITY NUMBER CONFIDENTIALITY

PSI will use your social security number only as an identification number in maintaining your records and reporting your examination scores to the state. A Federal law requires state agencies to collect and record the social security numbers of all licensees of the professions licensed by the state. If you elect not to disclose your social security number to PSI, please enclose a separate letter explaining this with your Examination Registration Form. However, you must provide it to the state.

DUPLICATE SCORE REPORTS

You may request a duplicate score report after your examination by emailing <u>scorereport@psionline.com</u> or call 800-733-9267.

EXAMINATION REVIEW

PSI, in cooperation with the Board of Barber Examiners, will be consistently evaluating the examinations being administered to ensure that the examinations accurately measure competency in the required knowledge areas. Comments may be given in written form to the examination proctor at the end of the examination or entered on the computer keyboard during the examination. Your comments regarding the questions and the examinations are welcomed. Comments will be analyzed by PSI examination development staff. While PSI does not respond to individuals regarding these comments, all substantive comments are reviewed. If an error affecting examination scores is discovered as a result, which occurs very rarely, the examination scores of all affected candidates will be automatically adjusted. This is the only review of the



Theory examination available to candidates. There is NO review process for the Practical portion of the exam.

EXAMINATION SITE LOCATIONS FOR MASTER BARBER THEORY AND LAW PORTIONS

The Master Barber Theory and Law examinations are administered at the examination centers listed below:

Chattanooga 6918 Shallowford Rd., Suite 314 Chattanooga, TN 37421

Take I-24 thru Chattanooga. Merge onto I-75 N (toward Knoxville). Take Exit #5 - Shallowford Rd. Turn Left onto Shallowford. The office is on the left.

Jackson 368 North Parkway, #3 Jackson, TN 38305

From I-40, Exit 80A onto South 45 Bypass. Third Signal light is North Parkway. Go left onto North Parkway and then go right into the first driveway on your right.

From the South, take Bypass 45 North to North Parkway and go right onto North Parkway and right into first driveway on the right.

North Parkway is also known as Business Route 412. Coming from the east on 412, turn left into last driveway on the left. Coming from the West on North Parkway, turn right into the first driveway on the right, after crossing the 45 Bypass. PSI is directly across the street (North Parkway) from the China Palace Buffet.

> Johnson City 904 Sunset Drive, Suite 7A Johnson City, TN 37604

Take I-26 to Exit 19 (Old number 36). Go South on Highway 381 (North State of Franklin Road) approximately 2.2 miles. At the 4th light turn left (this is Sunset Drive), go approximately .7 tenths of a mile. There is a large building on the left hand side of the road. This is 904 Sunset Drive. Suite 7A is in the row of office spaces behind this building.

> Knoxville 308 North Peters Rd., Ste 205 Knoxville, TN 37922

From East Knoxville

I-40 West (I-75 South) to exit #378A (Cedar Bluff). Take a left upon exiting (under freeway). Take a right on N Peters Rd at the second traffic light (Market Place). Take a right into Advantage Place (across from Microtel Hotel). Take first left into parking lot.

From West Knoxville (Farragut or anywhere west of Knoxville) I-40 East (I-75 North) to exit #378A (Cedar Bluff). Take a right onto Cedar Bluff Rd. Take a right on N Peters Rd. at the first traffic light (Market Place). Take a right into Advantage Place (across from Microtel Hotel). Take first left into parking lot.

From North Knoxville

I-275 South to I-40 West I-40 West (I-75 South) to exit #378A (Cedar Bluff). Take a left upon exiting (under freeway).

Take a right on N Peters Rd at the second traffic light (Market Place). Take a right into Advantage Place (across from Microtel Hotel). Take first left into parking lot.

From Kingston Pike

Head west on Kingston. Take a right at Cedar Bluff Rd. Take a left on N Peters Rd. at the first traffic light (Market Place). Take a right into Advantage Place (across from Microtel Hotel). Take first left into parking lot.

> Memphis Apple Tree Center 6099 Mt. Moriah Extended, Suite 17 Memphis, TN 38115

Coming North from Mississippi on Interstate Hwy 55, take Interstate Hwy 240 East. Proceed 8.5 miles to Mt. Moriah Rd. Exit. Go South on Mt. Moriah Road 2.2 miles. Apple Tree Center is on the right (just past the intersection with Hickory Hill and Ridgeway roads).

Coming West on Interstate Hwy 40 from Nashville, exit on Interstate Hwy 240 West (the ring road). Proceed approx. 6.5 miles. Pass Poplar Ave. exit and then take Mt. Moriah Road Exit. Turn left (South) on Mt. Moriah and proceed 2.2 miles to Apple Tree Center on the right.

Coming East on Interstate Hwy 40, exit onto Interstate Hwy 240 South. Go approx. 6 miles to the junction with Interstate Hwy 55. Then proceed another 8.5 miles on Interstate Hwy 240 East, passing Airways Blvd., Lamar Ave., Getwell and Perkins Road exits, before exiting on Mt. Moriah Road.

For all going South on Mt. Moriah Rd., take the second entrance into Apple Tree Center. Turn left between the two buildings on the left. Then, proceed to Suite 17, which is the last suite on the left (in Bldg. 6099).

Nashville The Oaks 1100 Kermit, Suite 103 Nashville, TN 37217

From I-40 East, take exit onto I-24 (Exit 213-A). Take Murfreesboro Road at the first exit (Exit 52). Stay in the right Iane on the ramp, as the exit appears while you are still in the curve. On Murfreesboro, stay in the left Iane. Turn left onto Kermit St when there is a McDonald's on your right. PSI is in the first building on your left.

From I-40 West, take exit onto Briley Parkway, turn left onto Briley. Exit onto Murfreesboro Rd. Stay in the right lane. Turn right onto Kermit St between a Firestone store and Silverado Dance Hall. Turn right onto Kermit St. PSI is in the first building on your left.

EXAMINATION SITE LOCATIONS FOR MASTER BARBER PRACTICAL PORTION

The Master Barber Practical Portion is administered at the examination centers listed below:

PSI Memphis Apple Tree Center 6099 Mt. Moriah Extended, Suite 26 Memphis, TN 38115



Coming North from Mississippi on Interstate Hwy 55, take Interstate Hwy 240 East. Proceed 8.5 miles to Mt. Moriah Rd. Exit. Go South on Mt. Moriah Road 2.2 miles. Apple Tree Center is on the right (just past the intersection with Hickory Hill and Ridgeway roads).

Coming West on Interstate Hwy 40 from Nashville, exit on Interstate Hwy 240 West (the ring road). Proceed approx. 6.5 miles. Pass Poplar Ave. exit and then take Mt. Moriah Road Exit. Turn left (South) on Mt. Moriah and proceed 2.2 miles to Apple Tree Center on the right.

Coming East on Interstate Hwy 40, exit onto Interstate Hwy 240 South. Go approx. 6 miles to the junction with Interstate Hwy 55. Then proceed another 8.5 miles on Interstate Hwy 240 East, passing Airways Blvd., Lamar Ave., Getwell and Perkins Road exits, before exiting on Mt. Moriah Road.

For all going South on Mt. Moriah Rd., take the second entrance into Apple Tree Center. Turn left between the two buildings on the left. Then, proceed to Suite 17, which is the last suite on the left (in Bldg. 6099).

> PSI Nashville Corporate Park, Bldg. B 444 Metroplex Dr., Suite B100 Nashville, TN 37211

From I-24 East, take the TN-255N exit. Turn left onto Harding PI. Turn left onto Metroplex Dr.

> PSI Knoxville 9050 Executive Park Dr., Suite 206B Knoxville, TN 37923

Traveling I-40/I-75 West Bound, take exit #378 (Cedar Bluff Rd.) Then take exit #378B (Executive Park Dr.). At the red light turn right onto Executive Park Dr. Turn right into 9050 on the right (Financial Plaza).

Traveling I-40/I-75 East Bound, take exit # 378 (Cedar Bluff Rd.) At the end of the ramp, at the red light, turn left onto Cedar Bluff Rd. At the 2nd light turn right onto Executive Park Dr. Go past the 1st red light and turn into 9050 on the right (Financial Plaza).

The suite is in the back of the building.

REPORTING TO THE EXAMINATION SITE

On the day of the examination, you should arrive at least 30 minutes prior to your scheduled appointment time. This allows time for sign-in and identification verification, and provides time to familiarize yourself with the examination process. *If you arrive late, you will not be admitted to the examination site and you will forfeit your examination registration fee.*

REQUIRED IDENTIFICATION AT EXAMINATION SITE

You must provide 2 forms of identification. One must be a VALID form of government issued identification (e.g., driver's license, state ID, passport), which bears your signature and has your photograph or a complete physical description. The second ID must have your signature and preprinted legal name. All identification provided must match the name on the Examination Registration Form.

If you cannot provide the required identification, you must call (800) 733-9267 at least 3 weeks prior to your scheduled appointment to arrange a way to meet this security requirement. Failure to provide all of the required identification at the time of the examination without notifying PSI is considered a missed appointment, and you will not be able to take the examination.

Additional requirements for the Master Barber Practical Portion ONLY:

Each model must provide identification as indicated above for candidates.

Candidates are required to wear a smock, shirt, and slacks (no jeans). (Aprons do NOT substitute for smocks.) All identifying marks on candidates' attire and supplies such as school logos must be covered before entering the testing facility. All candidates must wear closed-toe shoes.

SECURITY PROCEDURES

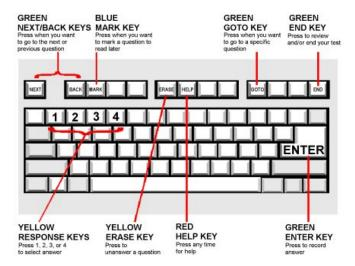
The following security procedures will apply during the examination:

- Cell phones, pagers, electronic devices, and children are not allowed at the examination site.
- NO personal items are to enter the testing center. PSI will NOT be responsible for any personal items and suggests that you leave them locked in the trunk of your car.
- You may NOT bring any written notes, task lines, or candidate information bulletins into the examination site, nor may you refer to them during the examination.
- Only non-programmable calculators that are silent, batteryoperated, do not have paper tape printing capabilities, and do not have a keyboard containing the alphabet will be allowed in the examination site.
- No smoking, eating, or drinking will be allowed at the examination site.
- Copying or communicating examination content is a violation of PSI security policy and Tennessee State Law.
 Either one may result in the disqualification of examination results and may lead to legal action.
 - If you are caught cheating on the exam, you will automatically fail the exam, and you will have to pay to retake the exam.

MASTER BARBER THEORY AND LAW PORTIONS

You will be taking the PSI Master Barber Theory or Law portion by computer. You do not need any computer experience or typing skills. You will use fewer keys than you use on a touchtone telephone. All response keys are colored and have prominent characters. An illustration of the special keyboard is shown here. You may also use the mouse.





IDENTIFICATION SCREEN

You will be directed to a semi-private testing station to take the examination. When you are seated at the testing station, you will be prompted to confirm your name, identification number, and the examination for which you are registered.

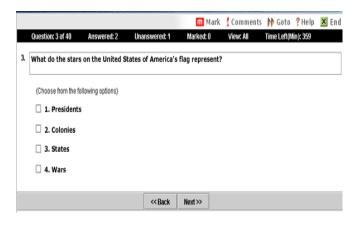
TUTORIAL

Before you start your examination, an introductory tutorial to the computer and keyboard is provided on the computer screen. The time you spend on this tutorial, up to 15 minutes, DOES NOT count as part of your examination time. Sample questions are included following the tutorial so that you may practice using the keys, answering questions, and reviewing your answers.

One question appears on the screen at a time. During the examination, minutes remaining will be displayed at the top of the screen and updated as you record your answers.

EXAMINATION QUESTION EXAMPLE

During the examination, you should press 1, 2, 3, or 4 to select your answer or press "MARK" to mark it for later review. Or you may simply click on the box to the left of your answer with the mouse. You should then press "ENTER" to record your answer (or click on Next with the mouse) and move on to the next question. A sample question display follows:



IMPORTANT: After you have entered your responses, you will later be able to return to any question(s) and change your response, provided the examination time has not run out or you have not ended your examination.

PRETEST ITEMS

In addition to the number of examination items specified, a small number of "pretest" questions (5) may be administered to candidates during each examination portion. These questions will not be scored and the time taken to answer them will not count toward examination time. The administration of such non-scored experimental questions is an essential step in developing future licensing examinations.

MASTER BARBER THEORY PORTION

CONTENT OUTLINE

The examination content outline has been prepared and is periodically updated by committees of professionals who are subject matter experts in barbering practice, instruction, and regulatory issues. The examination content outline identifies areas of importance to licensees in order for them to perform their duties to the public in a competent and legally responsible manner.

Use the outline as a guide for pre-examination review of reference material. The outline lists the topics that are on the examination and the number of questions for each topic. Do not schedule your examination until you are familiar with the topics on the outline.

The examination consists of 100 questions and you will have 2 hours.

Content Outline

- I. Sanitation, Disinfection, and Safety (25%; 25 questions)
 - a. Cleaning and Disinfecting of Implements, Equipment, and Work Environment
 - b. Sanitary and Safety Procedures
 - c. Pathogens, Bacteria, and Disorders
- II. Shampooing and Conditioning Hair (5%; 5 questions)
 - a. Shampooing and Conditioning Procedures
 - b. Shampooing and Conditioning Products
 - c. Scalp Massage
- III. Haircoloring (12%; 12 questions)
 - a. Communicating with Client and Evaluating Hair
 - b. Haircoloring Procedures
 - c. Haircoloring Products
- IV. Nail Care/Skin Care (6%; 6 questions)
 - a. Communicating with Client and Evaluating Nails/Skin
 - b. Nail and Skin Physiology
 - c. Manicure
 - d. Facial Treatments
- V. Licensing and Regulations (13%; 13 questions)



- a. Meeting Licensure Requirements/Licensed Duties
- b. Renewal
- c. Board Responsibilities and Disciplinary Actions
- d. Displaying the License
- e. Shop Owner and Manager Responsibilities
- f. Change of Address
- VI. Haircutting and Hair Styling (25%; 25 questions)
 - a. Communicating with Client and Evaluating Hair
 - b. Cutting Hair
 - c. Shaving
 - d. Styling Hair
 - e. Scalp and Hair Physiology
- VII. Chemical Waving and Relaxing Services (14%; 14 questions)
 - a. Communicating with Client and Evaluating Hair
 - b. Permanent Waving
 - c. Relaxing

REFERENCE LIST

This examination is CLOSED BOOK.

The reference materials listed below were used to prepare the questions for this examination.

Milady's Standard Textbook of Professional Barber Styling. Maura T. Scali, 2006. Delmar/Thomson Learning, (800) 347-7707, www.delmarlearning.com. ISBN: 1401873952.

Rules of the Tennessee Board of Barber Examiners, Chapter 0200: Rules of the Barber Board. 2004. Department of Commerce and Insurance, (615)741-1900, http://www.state.tn.us/sos/rules/0200/0200-01.pdf

Tennessee Code Title 62 -Professions, Businesses and Trades, Chapter 3. 2005. Tennessee Code Commission, <u>http://198.187.128.12/tennessee/lpext.dll?f=templates&fn=fs-</u> <u>main.htm&2.0</u>.

MASTER BARBER LAW EXAMINATION

Individuals who are under the age of 65 and would like to activate a retired license must take the law and practical portions. Individuals with licenses that have expired for 3 years or more must take the law and practical portions for reinstatement of their licenses. With Board approval, individuals who are licensed in another state and would like to obtain a Tennessee license must also take the law and practical portions.

CONTENT OUTLINE

The following content outline lists the topics that are on the examination and the number of questions for each topic. Do not schedule your examination until you are familiar with the topics in the outline.

The examination consists of 25 questions and you will have 40 minutes.

- I. Sanitation, Disinfection, and Safety (20%; 5 questions)
 - a. Cleaning and Disinfecting of Implements,
 - Equipment, and Work Environment
 - b. Sanitary and Safety Procedures
 - c. Pathogens, Bacteria, and Disorders
- II. Licensing and Regulations (80%; 20 questions)
 - a. Meeting Licensure Requirements/Licensed Duties
 - b. Renewal
 - c. Board Responsibilities and Disciplinary Actions
 - d. Displaying the License
 - e. Shop Owner and Manager Responsibilities
 - f. Change of Address

REFERENCE LIST

This examination is CLOSED BOOK.

The reference materials listed below were used to prepare the questions for this examination.

Rules of the Tennessee Board of Barber Examiners, Chapter 0200: Rules of the Barber Board. 2004. Department of Commerce and Insurance, (615)741-1900, http://www.state.tn.us/sos/rules/0200/0200-01.pdf

Tennessee Code Title 62 -Professions, Businesses and Trades, Chapter 3. 2005. Tennessee Code Commission, <u>http://198.187.128.12/tennessee/lpext.dll?f=templates&fn=fs-</u> <u>main.htm&2.0</u>.

MASTER BARBER THEORY AND LAW SCORE REPORTING

You must score at least 70 percent to pass the examination.

Your score will be given to you immediately following completion of the examination. The following summary describes the score reporting process:

- <u>On screen</u> your results will appear immediately on the computer screen. This will happen automatically at the end of the time allowed for the examination; if you are using review features, you will be able to obtain your score immediately when you indicate that you have finished and would like to see your results.
- If you <u>pass</u>, you will immediately receive a successful notification.
- If you <u>do not pass</u>, you will immediately receive an unsuccessful notification on the screen along with a diagnostic report indicating your strengths and weaknesses. Registration forms for submission to PSI to retake the examination will be available at the examination site.
- <u>On paper</u> an official score report will be printed at the examination site.



MASTER BARBER PRACTICAL EXAMINATION

For practical examination questions or concerns, please email barber@psionline.com

Read the following instructions carefully so that you will be properly prepared for the examination.

- You are required to bring a live MALE model. It is your responsibility to appear at the Practical examination with a model who is at least 16 years of age. The model CANNOT be a student, operator, instructor, owner or manager in the field of barbering. Models may not have any past or current training in barbering. This includes training in Tennessee or any other state. Note: each model must provide the same identification as the test candidate, (see page 5 for Required Identification for admittance to the test).
- Your model must bring a signed parental consent form with them if they are under 18 years of age.
- Your model must be present with you at the time specified on the Admission Notice.
- Models must be appropriate for examination purposes. Models must have hair at least ½" in length and must not have any facial hair. The model must be informed and must agree to submit to all operations of the master barber exam. It is mandatory that the model signs a release form at the test site attesting to his understanding of the services to be performed. If your model does not sign, it may affect your testing session. Please make sure that your model reads and understands this *Bulletin* and the services to be performed. Models may not actively participate in any way during the examination. You may only speak to your model in order to provide directions.
- Models must leave the testing center once they have finished participating.
- A proctor will be monitoring the time during the examination. Candidates will not receive points for any activities not completed within the allotted time limits.
- During the Practical examination, you must follow all appropriate rules for patron protection that will ensure the health, safety, and welfare of the public.
- Do not place contaminated/used supplies/equipment back into kit.
- Candidates are NOT allowed to use personal timers during the examination.
- You may not observe other candidates during the examination.
- Mock products/mock chemicals should be used for the "Permanent Waving Service with Five Rods to Crown Section (using mannequin)" and "Virgin Color Application On One Quadrant (using mannequin)" sections of the examination.
- If you do NOT bring the items listed in the "Kits/Supplies and Equipment" section or bring a wrong item (e.g., real hair color or real perm solution), you will NOT receive points for completing those steps.

KITS/SUPPLIES AND EQUIPMENT

You are responsible for bringing your own supplies. Recommended supplies include the following items:

Spray bottle

- Cuticle oil
- Finger bowl
- Orangewood stick
- Emery board or nail file
- Cuticle cream or cuticle remover
- Aftershave lotion or tonic
- Nail brush
- Nail buffer
- alcohol
- EPA-registered disinfectant
- Soap
- Towels
- Paper towels
- Haircutting cape
- Can of commercial shaving cream or shaving gel
- Applicator bowl
- Any type of shampoo
- Blow dryer
- Thermal styling product
- Spatula
- Massage cream
- Changeable straight razor, no blade
- Neck strip
- Style comb (with teeth intact)
- Tapered comb (with teeth intact)
- Pair of regular barber shears (NOT blending, texturizing, or serrated shears)
- Blood spill kit (including: latex gloves, bandages, two labeled baggies for hazardous waste, antiseptic, cotton, styptic powder)
- Haircutting clippers (adjustable clippers with no guards ONLY)
- Edger or outliner
- Hand sanitizer
- Mannequin with at least 4 to 6 inch long hair (suggested: no longer than 6 inches).
- Plastic hairclips
- Permanent rods
- End wraps
- Pairs of gloves
- Rat tail comb
- Applicator bottle (EMPTY)
- Color Brush
- Vent or bristle brush
- Shampoo cape
- Curling Iron (electric with spring or marcel grip)
- Large trash bag
- *Note: There is no need to bring a wet sanitizer No metal combs can be used

ITEMS SUPPLIED BY TESTING VENDOR:

- Shampoo bowls
- Hot and cold running water
- Work stations with electricity
- Chairs for candidates
- Trash cans with lids
- Brooms and dust pans
- Mannequin stand
- Wall clock

TN MASTER BARBER FINAL PRACTICAL RATING CRITERIA

The following information will be used by examiners to grade your performance during the practical portion:

ALL PROCEDURE CRITERIA MUST BE PERFORMED IN ORDER FOR THE CANDIDATE TO RECEIVE POINTS FOR THE TASKS.

It is NOT necessary to perform additional or altered steps/tasks not listed below. Items NOT listed below are NOT rated during the examination. Candidates MUST raise their hand and the end of each section indicating completion.

Pre-Exam Set Up and Disinfection Time Allowed: 10 minutes

Safety Criteria (1 point each):

- 1) Implements and supplies are clean and bags are labeled as pre-sanitized in English ONLY
- 2) Disposes of waste material using a trash bag
- 3) Disinfects work surfaces with approved EPA-registered disinfectant
- 4) Ensures all containers remain closed when not in use
- 5) Kit must remain closed
- 6) Removes products from containers without contamination
- 7) Blood spill kit is present

Main Topic: Main topic: Haircutting - Tapered Haircut (using live model)

Remove a measurable amount of hair (at least 1/2 inch) throughout entire head by performing a tapered, blended haircut using clippers and shears. (No blade in razor for neck shave do NOT use guards) Time allowed: 45 minutes

Procedure Criteria (1 point each):

- 1) Sanitizes own hands with hand sanitizer
- 2) Drapes with neckstrip and cape
- 3) Uses clippers or shears to cut hair, starting at bottom of neck and moving up to crown or vice versa
- 4) Safely uses shears or clippers throughout haircut
- 5) Haircut is blended and balanced
- 6) Ensures hair is tapered at base of neck without blocking
- 7) Applies shaving cream to back of neck
- 8) Demonstrates neck shave using freehand and reverse backhand strokes
- 9) Safely palms razor
- 10) Removes excess shaving cream with towel
- 11) Applies aftershave lotion to shaved areas
- 12) Ensures at least 1/2 inch of hair is consistently cut from the head
- 13) Removes hair from model with towel (powder optional)
- 14) Removes cape from model
- 15) Cleans hair off workstation and sweeps hair from floor

Safety Criteria (1 point each):

- 1) Disposes of waste material using a trash bag
- 2) Ensures workstation remains sanitary by changing towels when soiled, cleaning spills, and maintaining sanitary implements/materials throughout service
- 3) Ensures draping is maintained throughout service
- 4) Implements and supplies are clean and bags are labeled as pre-sanitized in English ONLY
- 5) Ensures tools and implements are in good working condition
- 6) Replaces contaminated items
- 7) Kit must remain closed

Main Topic: Shampoo (using live model) Time allowed: 10 minutes



Procedure Criteria (1 point each):

- 1) Sanitizes own hands with hand sanitizer
- 2) Drapes with towel, cape, towel
- 3) Performs hair and scalp analysis
- 4) Massages scalp
- 5) Gently lowers head into shampoo bowl
- 6) Asks model if water temperature is comfortable
- 7) Applies shampoo and massages scalp, temples, and neck thoroughly
- 8) Rinses shampoo thoroughly
- 9) Towel dries hair

Safety Criteria (1 point each):

- 1) Disposes of waste material using a trash bag
- 2) Ensures workstation remains sanitary by changing towels when soiled, cleaning spills, and maintaining sanitary implements/materials throughout service
- 3) Ensures draping is maintained throughout service
- 4) Ensures all containers remain closed when not in use
- 5) Kit must remain closed
- 6) Removes products from containers without contamination

If model desires, candidate may dry model's hair Time allowed: 5 minutes Unscored

Main Topic: Shaving (using live model; mock shave) Perform a mock shave using a straight razor without the blade or guard. Time allowed: 20 minutes

Procedure Criteria (1 point each):

- 1) Sanitizes own hands with hand sanitizer to include the wrist
- 2) Covers headrest with paper towel/towel
- 3) Drape covers model's clothing, ensuring cape does not touch the skin
- 4) Lays residue towel across chest
- 5) Lathers face using fingertips in a circular motion
- 6) Wrings out wet towel thoroughly and tests for temperature
- 7) Places steam towel on face such that nose is not covered
- 8) Removes lather with towel in one continuous motion
- 9) Re-lathers face using fingertips in a circular motion
- 10) Stretches skin while shaving
- 11) Uses lead point of razor while performing strokes
- 12) Demonstrates freehand stroke on cheek
- 13) Demonstrates backhand stroke on cheek
- 14) Demonstrates freehand stroke on upper lip
- 15) Demonstrates freehand stroke below jawbone
- 16) Demonstrates reverse freehand stroke from neck to jawbone
- 17) Demonstrates backhand stroke on sideburn
- 18) Demonstrates freehand stroke from sideburn to cheek
- 19) Demonstrates backhand stroke on upper lip
- 20) Demonstrates backhand stroke from jawbone to cheek
- 21) Demonstrates reverse freehand stroke from neck to jawbone
- 22) Demonstrates freehand stroke across the chin
- 23) Demonstrates freehand stroke from chin to Adam's apple
- 24) Demonstrates reverse freehand stroke from bottom of neck to Adam's apple
- 25) Demonstrates reverse freehand stroke under lower lip

- 26) Places steam towel on face such that nose is not covered
- 27) Removes all traces of shaving cream

Safety Criteria (1 point each):

- 1) Disposes of waste material using a trash bag
- 2) Ensures workstation remains sanitary by changing towels when soiled, cleaning spills, and maintaining sanitary implements/materials throughout service
- 3) Ensures draping is maintained throughout service
- 4) Implements and supplies are clean and bags are labeled as pre-sanitized in English ONLY
- 5) Ensures all containers remain closed when not in use
- 6) Removes products from containers without contamination
- 7) Replaces contaminated items
- 8) Kit must remain closed

Main Topic: Facial Treatment (using live model)

Apply massage cream and demonstrate facial manipulations (choose one of the following: petrissage, effleurage, or tapotement).

Time allowed: 20 minutes

Procedure Criteria (1 point each):

- 1) Sanitizes own hands with hand sanitizer to include the wrist
- 2) Covers headrest with a towel, paper towel, and plastic cap
- 3) Places cape over torso
- 4) Drapes the neck with a towel so skin is not touching cape
- 5) Transports massage cream to hand with clean spatula
- 6) Applies massage cream with hands ensuring all areas are covered
- 7) Completes either effleurage, petrissage or tapotement manipulations while maintaining continuous contact
- 8) Removes massage cream using a steam towel in one continuous motion
- 9) Applies astringent, freshener, or toner

Safety Criteria (1 point each):

- 1) Disposes of waste material using a trash bag
- 2) Ensures workstation remains sanitary by changing towels when soiled, cleaning spills, and maintaining sanitary implements/materials throughout service
- 3) Replaces contaminated items
- 4) Ensures all containers remain closed when not in use
- 5) Kit must remain closed

Main Topic: Plain Manicure on Index and Middle Fingers of One Hand (using live model) Time allowed: 15 minutes

Procedure Criteria (1 point each):

- 1) Sanitizes own hands and model's hands with hand sanitizer
- 2) Shapes nails with file without filing too deep into the corners
- 3) Immerses nails in finger bath
- 4) Applies cuticle cream/remover
- 5) Safely pushes back cuticles with cuticle pusher/orangewood stick
- 6) Gently cleans under free edges of nails and dries hands with a towel
- 7) Buffs nail with a buffer
- 8) Applies cuticle oil

Safety Criteria (1 point each):

1) Disposes of waste material using a trash bag

- 2) Ensures workstation remains sanitary by changing towels when soiled, cleaning spills, and maintaining sanitary implements/materials throughout service
- 3) Removes products from containers without contamination
- 4) Replaces contaminated items
- 5) Ensures all containers remain closed when not in use
- 6) Kit must remain closed

Main Topic: Permanent Waving Service (using mannequin)

Wrap 5 rods in the center back of crown section area and apply mock chemical waving solution. Protective gloves are not necessary for sectioning and wrapping.

Time Allowed: 15 minutes

Procedure Criteria (1 point each):

- 1) Sanitizes own hands with hand sanitizer
- 2) Applies chemical draping using towel, chemical cape, and towel
- 3) Sections hair, ensuring section is not wider than length of rods
- 4) Subsections hair in sections equal to diameter of rods
- 5) Spreads hair evenly across end papers of 5 rods
- 6) Spreads hair evenly around 5 rods
- 7) Extends end papers beyond hair ends
- 8) Maintains consistent rod/base relationship (all on or half off)
- 9) Wraps rods for proper tension (without picks) ensuring proper band placement
- 10) Applies protective cotton around wrapped section
- 11) Saturates hair with waving lotion, safely ensuring excess lotion does not remain on skin (wears protective gloves)
- 12) Demonstrates test curl to confirm curl development

Safety Criteria (1 point each):

- 1) Disposes of waste material using a trash bag
- 2) Ensures workstation remains sanitary by changing towels when soiled, cleaning spills, and maintaining sanitary implements/materials throughout service
- 3) Ensures draping is maintained throughout service
- 4) Implements and supplies are clean and bags are labeled as pre-sanitized in English ONLY
- 5) Uses a clean towel for entire procedure
- 6) Replaces contaminated items
- 7) Ensures all containers remain closed when not in use
- 8) Kit must remain closed

Main Topic: Virgin Color Application On One Quadrant (using mannequin) Complete virgin color on one quadrant.

Time allowed: 20 minutes

Procedure Criteria (1 point each):

- 1) Sanitizes own hands with hand sanitizer
- 2) Wears protective gloves throughout chemical services
- 3) Divides hair into 1/4 to 1/2 inch subsections
- 4) Applies color to three 1/4 to 1/2 inch subsections using tint bottle/brush
- 5) Saturates hair in three subsections with color from scalp to ends
- 6) Ensures no chemical products touch client's skin or ears

Safety Criteria (1 point each):

- 1) Disposes of waste material using a trash bag
- 2) Ensures workstation remains sanitary by changing towels when soiled, cleaning spills, and maintaining sanitary implements/materials throughout service
- 3) Ensures draping is maintained throughout service
- 4) Implements and supplies are clean and bags are labeled as pre-sanitized in English ONLY

- 5) Replaces contaminated items
- 6) Removes products from containers without contamination
- 7) Ensures all containers remain closed when not in use
- 8) Kit must remain closed

Main Topic: Removes Product from Hair (using mannequin) Time allowed: 5 minutes Unscored

Main Topic: Thermal Hairstyling With Three Curls on the TOP of the Mannequin (demonstrating use of hair dryer and curling iron)

Blow dries wet hair and completes 3 horizontal curls on top center section of hair beginning at front hair line, using curling iron.

Time allowed: 15 minutes

Procedure Criteria (1 point each):

- 1) Sanitizes own hands with hand sanitizer
- 2) Drapes with neckstrip and cape
- 3) Applies thermal styling product evenly throughout top center section
- 4) Blow dries top center section of hair safely in direction away from the scalp, ensuring the hair is tangle-free using vented/round brush
- 5) Sections hair from one to three inches wide. Subsections are equal to the diameter of the curling iron
- 6) Tests iron for proper temperature by clamping down on neckstrip or tissue paper
- 7) Protects the scalp with a comb
- 8) Manipulates iron to form a base
- 9) Demonstrates on-base curl
- 10) Demonstrates half off-base curl
- 11) Demonstrates off-base curl
- 12) Ensures smooth, open curl formation without securing with clips

Safety Criteria (1 point each):

- 1) Disposes of waste material using a trash bag
- 2) Ensures workstation remains sanitary by changing towels when soiled, cleaning spills, and maintaining sanitary implements/materials throughout service
- 3) Ensures draping is maintained throughout service
- 4) Implements and supplies are clean and bags are labeled as pre-sanitized in English ONLY
- 5) Uses a clean towel for entire procedure
- 6) Replaces contaminated items
- 7) Ensures all containers remain closed when not in use
- 8) Kit must remain closed

End of Exam Disinfection Time Allowed: 10 minutes

Safety Criteria (1 point each):

- 1) Removes cape
- 2) Disposes of used towel(s), cape(s), neckstrip(s), and glove(s)
- 3) Disinfects work surfaces with approved EPA-registered disinfectant
- 4) Sanitizes own hands with hand sanitizer
- 5) Sanitizes workstation, area, chair, and mirror
- 6) Removes all supplies, materials, and personal belongings

Time for complete practical: 3 hours and 10 minutes



SCORING PROCEDURE**

The passing score for the entire practical portion is 70%.

Practical Component	Weight
Pre-exam Set Up and Disinfection	4%
Haircutting—Tapered Haircut (Using a Live Model)	
Procedure Criteria	9%
Safety Criteria	4%
Shampoo (Using a Live Model)	
Procedure Criteria	5%
Safety Criteria	4%
Shaving (Using a Live Model)	
Procedure Criteria	16%
Safety Criteria	5%
Facial Treatment (Using a Live Model)	
Procedure Criteria	5%
Safety Criteria	3%
Plain Manicure on Index & Middle Fingers of One Hand (Using a Live	
Model) •Procedure Criteria	5%
	4%
•Safety Criteria Permanent Waving Service with Five Rods to Crown Section (Using a	4 %
Mannequin)	
Procedure Criteria	7%
•Safety Criteria	5%
Virgin Color Application On One Quadrant (Using a Mannequin)	
Procedure Criteria	4%
Safety Criteria	5%
Thermal Hairstyling with Three Curls on Top (Using a Mannequin)	
Procedure Criteria	7%
Safety Criteria	5%
End of Exam Disinfection	4%
TOTAL	100%

**Percentage may not total 100 percent due to rounding.

On (left), Half (middle), and Off (right) Base Curl Placements



Tapered Haircut (two pictures below)







15

Grip for Razor



Grip for Shears





TENNESSEE BARBER EXPOSURE INCIDENT (BLOOD SPILL) PROCEDURES

CANDIDATE SUSTAINS EXPOSURE INCIDENT:

- 1. Candidate MUST immediately stop the service.
- 2. Stop the bleeding by applying pressure to the area with a clean absorbent material (Cotton ball or piece of gauze)
- 3. Bring your Exposure Incident (Blood Spill) Kit to the Exposure Incident (Blood Spill) procedure area/workstation.
- 4. When the bleeding has stopped, clean the injured area with an antiseptic wipe
- 5. Bandage the cut with an adhesive bandage to completely cover cut
- 6. Cover bandaged cut with finger cot / glove
- 7. Using disinfectant clean Exposure Incident (Blood Spill) procedure area/workstation
- 8. Double bag soiled materials such as wipes or cotton balls and any contaminated items in a bag labeled as BioHazard
- 9. Sanitize hands
- 10. Return to workstation

MODEL SUSTAINS EXPOSURE INCIDENT:

- 1. Candidate MUST immediately stop the service
- 2. Wearing gloves, stop the bleeding by applying pressure to the area with a clean absorbent material (Cotton ball or piece of gauze)
- 3. When the bleeding has stopped, clean the injured area with an antiseptic wipe
- 4. Bandage the cut with an adhesive bandage to completely cover cut
- 5. Double bag soiled materials such as gloves, wipes or cotton balls and any contaminated items in a bag labeled as BioHazard
- 6. Sanitize hands
- 7. Continue service



IMPORTANT INFORMATION WHEN SENDING THE APPLICATION TO PSI



SEND APPLICATION, AGE AND EDUCATION PROOF TO: PSI ** ATTN: TN COS ** 3210 E TROPICANA ** LAS VEGAS, NV 89121 (800) 733-9267 ** FAX (702) 932-2666

Before sending the application to PSI, you MUST have the following documentation attached.

- **Solution** Copy of signed Social Security Card.
- Sopy of Driver's License or Birth Certificate.
- Copy of High School Transcripts or GED.
 Proof that the applicant has completed at least two (2) years of high school, or completed and passed the General Education Development test with a score of at least thirty-eight (38);
- **Solution** Original Record of Completion (only required if you are a transfer student or attended more than one school).
- **Documentation** of name change, if applicable (Marriage certificate, legal court documents, etc.).



APPLICATION FOR EXAMINATION

PSI ** ATTN: TN COS **	ON, AGE AND EDUCATIC 3210 E TROPICANA ** L 3-9267 ** FAX (702) 932	AS VEGAS, NV 89121	АТТАСН РНОТО	
EXAMINATION (PLEASE CHECK):				
MASTER BARBER BARBER	FECHNICIAN			
□ THEORY AND PRACTICAL □	THEORY ONLY	RACTICAL ONLY		
	AFFI	DAVIT		
STATE OF		COUNTY OF		
		Sigi	nature of Applic	ant
I hereby swear or affirm that the state	ments on this form are tr	-		
Subscribed in my presence and sworn t	o before me, this	day of	, 2	0
Notary Public		, ,		
My commission expires				
		Notar	y Public	
SOCIAL SECURITY NUME	3ER		(Attac	ch a copy of your SS Car
2.101	MIDDLE			0005
ADDRESSSTREET	CITY	STATE	ZIP	CODE
	DATE OF BIRTH_		AGE	(Attach proof of age)
AREA CODE				
EMAIL		@_		
PHOTOSTATIC COPY OF DRIVERS LICI SCHOOL TRANSCRIPT, OR GED MUST				CERTIFIED HIGH
NAME OF HIGH SCHOOL ATTENDED				DE COMPLETED
NAME OF THOSE SCHOOL AT TENDED				
		G	.E.D. TEST SCO	ORE
ADDRESS OF HIGH SCHOOL				
ADDRESS OF HIGH SCHOOL	FOR LARGEST PERCENT (OF HOURS		
ADDRESS OF HIGH SCHOOL	FOR LARGEST PERCENT (OF HOURS	PHONE	
ADDRESS OF HIGH SCHOOL	FOR LARGEST PERCENT (CITY	OF HOURS	PHONE Are	A CODE
ADDRESS OF HIGH SCHOOL NAME OF BARBER SCHOOL ATTENDED I ADDRESS STREET	FOR LARGEST PERCENT (CITY TENDED	OF HOURS	PHONE ARE	A CODE

HAVE YOU EVER HELD A BARBER TECHNICIAN, MASTER BARBER, OR INSTRUCTORS LICENSE IN TENNESSEE OR IN ANY OTHE STATE? STATE? YES NO If yes, which state______ If yes, what is your FILE#_____

psi

HAS ANY DISCIPLINARY ACTION EVER BEEN TAKEN AGAINST YOU BY ANY STATE BOARD OF BARBER EXAMINERS I YES INO If yes, please explain______

HAVE YOU EVER BEEN CONVICTED, FORFEITED BOND, OR ARE CURRENTLY ON PROBATION FOR ANY FELONY? If yes, give details on a separate sheet of paper for each offense. Include: date, place, charge, and action taken.

ARE YOU A UNITED STATES CITIZEN 🗖 YES 🗖 NO

DO YOU HAVE A GREEN CARD/PASSPORT U YES NO

	CE	RTIFCATION OF EDUCATION		
This portion is to be comp last attended.	leted by an authorized re	epresentative of the school of	barber from which the s	tudent graduated or
I,			, being a duly author	ized representative of
Ins	structor or Manager			
	Name of School			do hereby certify that
	Name of Applicant			ittended said school of
Barber from	until		and accumulated	hours
n	nonth/day/year	month/day/yea	r	110013.
Applicant also attended th	ne following barber schoo	bl(s):		
SCHOOL NAME/ADDRESS		ENROLLMENT PEI	RIOD	HOURS EARNED
		- month/day/year m	nonth/day/year	
		- month/day/year n -	nonth/day/year	
		month/day/year mo	onth/day/year	
curriculum, has attained (GED). An Original Record	the age of 16, and has do f Completion/Withdra	ATION IS ATTACHED. Applic. completed at least ten (10) wal Form is required from eac onth/day/year completed.	high school credits (10 ^t	^h grade) or equivalent
Check One				
	SHAMPOO TECH	NATURAL HAIR STYLIST	HIGH SCHOOL LEVEL	: 1 2 3 4 (circle)
MANICURIST	AESTHETICIAN		GED SCORE:	
			OTHER:	
		AFFIDAVIT		
STATE OF		COUNTY	OF	
I do hereby swear or affirm	m that this student has co	ompleted the full curriculum a	as prescribed by the Ten	nessee State Board of
Barber Examiners and is q	ualified for examination.	Applicant has an accumulated	<u>d total</u> of	hours.
			Signature of Instructor	r/Manager
Subscribed in my presence	e and sworn to me this	day of	, 20	
Notary Public				
-				
my commission expires			Notary Public	



TENNESSEE MASTER BARBER EXAMINATION REGISTRATION FORM

Before you begin. . .

Read the Candidate Information Bulletin before filling out this registration form. You must provide all information requested and submit the appropriate fee. PLEASE TYPE OR PRINT LEGIBLY. Registration forms that are incomplete, illegible, or not accompanied by the proper fee will be returned unprocessed. Registration fees are not refundable or transferable.

1. Legal Name:						
	Last Name	Fir	rst Name		М	iddle Name
2. Social Security:		(FOR IDENTIFICAT	ION PURF	POSES ONLY)		
3. Mailing Address:						
	Number, Street (Must be a physical add	lress, PO Boxes are	e NOT ac	cepted)	A	pt/Ste
	City		State	Zip Code		
4. Telephone: Home		Office				
5. Email:	@					
6. Examination: (Chec	k one)					
	Master Barber Theory Portio	on only (\$70)				
	Master Barber Practical Por	•				
				Canaal	and Deceber	ule Fee (\$25)
	Master Barber Reinstatemer	nt (\$70)				iule fee (\$25)
	FIRST TIME			RETAKE		
7. Total Fees Included: and write the applicant's	(Money Order, Cashier's s social security number on the form of payment	Check, MasterCard t). Personal and cor	or VISA ai mpany ch	re accepted. Mak ecks are not acce	e payment pa pted.	ayable to "PSI"
Credit card (MasterCa	rd or VISA) payment accepted for phone of	r fax registrations	only. (Ch	eck One):	MC	VISA
Card No:			Exp. [Date:		
Card Verification No:_	your credit card. 1	PSI requires you to en The card identification three digits on the s	on numbei	r is located on the		
Cardholder Name (Pri	nt):	Signatu	ıre:			
	al Arrangement Request letter and requ	-			Yes	No
	at the information provided on this regist of information may result in denial of li					
Signature:		Date				
	F YOU ARE REGISTERING BY MAIL OR FAX, SIGN AND DA Complete and forward this registration for					
	PSI Services LLC * ATTN: Exam	ination Registrati	on TN BA			
	3210 E Tropicana * L Fax (702) 932-2666 * (800) 73	33-9267 * TTY (80))) 735-2	2929		
	www.psie	xams.com				

If you are using a live model, you MUST bring this form to your Practical examination. If your model is under the age of 18, this form MUST be completed and signed by the model's parent or legal guardian and presented on the day of your Practical examination. If you do not have a completed form at the time of the examination, you will not be allowed to take the examination and you will forfeit your fees.

Release of Liability & Indemnity Agreement

This release of liability and indemnity agreement is being entered into so that Psychological Services, Inc. ("PSI") will permit me to participate as a live model in connection with the Tennessee Barber practical skills examinations conducted at ______ (the "Event").

I HEREBY ACKNOWLEDGE THE INHERENT RISKS OF PARTICIPATING AS A LIVE MODEL FOR A PERSON DEMONSTRATING BARBER SKILLS. Participation in any such activity necessarily involves risks of injury. I realize the risks include, but are not limited to: allergic reactions; infection; negligence by others including, without limitation, barber personnel; inattention of others; misuse of supplies or equipment; equipment that may be or become damaged; and accidents that may or may not be foreseeable. I acknowledge that the above list is not inclusive of all possible risks associated with such activities and I agree that this list in no way limits the extent or reach of this release. I VOLUNTARILY ASSUME ALL RISKS, WHETHER FORESEEABLE OR NOT, WITH FULL KNOWLEDGE AND APPRECIATION OF THE DANGER AND RISK INVOLVED.

I acknowledge that no representations or warranties of any kind whatsoever have been made to me regarding my qualifications or ability to participate in the Event, or regarding any of the services to be performed in connection with the Event. I acknowledge that PSI does not supervise barber test activities, including without limitation, at the Event.

RELEASE AND INDEMNITY: I voluntarily agree to assume all risk of personal injury, including paralysis and death, and damages that may occur arising out of or relating to the Event. I, ON BEHALF OF MYSELF AND MY SPOUSE, FAMILY, ASSIGNS, HEIRS, REPRESENTATIVES, EXECUTORS, AND ADMINISTRATORS, HEREBY KNOWINGLY AND INTENTIONALLY WAIVE AND RELEASE, HOLD HARMLESS, AND AGREE TO DEFEND AND INDEMNIFY PSI, ITS SUCCESSORS, ASSIGNS, OFFICERS, EMPLOYEES, AFFILIATED ORGANIZATIONS AND AGENTS, AND EACH OF THEM, FROM ALL LIABILITIES, CLAIMS, DEMANDS, LOSSES, COSTS AND EXPENSES, INCLUDING REASONABLE ATTORNEYS' FEES, ARISING BY REASON OF ANY SUCH PERSONAL INJURY, DAMAGE, PARALYSIS, OR DEATH THAT MAY RESULT. THIS RELEASE SHALL BE EFFECTIVE EVEN IF THE LOSS, DAMAGE OR INJURY WAS NOT FORESEEABLE OR RESULTS OR HAS RESULTED FROM THE ACTIVE OR PASSIVE NEGLIGENCE, WRONGFUL ACTS, OMISSIONS, BREACH OF WARRANTY OR STRICT TORT LIABILITY OF PSI OR THE OTHER PARTIES RELEASED.

I UNDERSTAND THAT I AM NOT TO ASSIST OR AID THE BARBER EXAMINEE IN ANY WAY IN CONNECTION WITH THE EXAMINATION AND THAT DOING SO WILL INVALIDATE A CANDIDATE'S EXAMINATION RESULTS.

I understand that this release is a contract. I expressly state that I have read, understand and am familiar with all its provisions and that I sign it of my own free will. I further expressly agree that this release, waiver and indemnification agreement is intended to be as broad and as inclusive as is permissible under the laws of the State of California and that if any portion of this agreement is held to be invalid, the balance shall, notwithstanding, continue in full force and effect.

Live Model	Parent or Legal Guardian (if under the age of 18)
Name:	Name:
(Please Print)	(Please Print)
Signature:	Signature:
Date://	Date://

PSI Services LLC 3210 E Tropicana Las Vegas, NV 89121