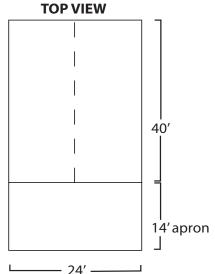
### Commodity Shed Examples

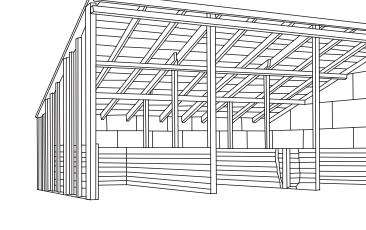
### **Minimum Specifications**

- 1. No more than three EXTERIOR walls; not eligible completely enclosed buildings
- 2. Structure must have at least four reinforced INTERIOR walls, 4 ft. minimum height
- 3. Minimum 14 ft. concrete apron
- 4. Two or more bays

- 5. Concrete floor
- 6. Minimum 960 sq. ft.
- 7. Minimum height requirements:
  - Monoslope roof 18 ft. front
  - Gable roof 16 ft.

### Minimum Size 960 sq. ft.

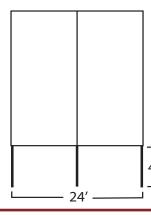




length (40 ft.) x width (24 ft.) = 960 sq. ft.

### Aonoslope Roof

## SIDE VIEW 18' 4' min 18'



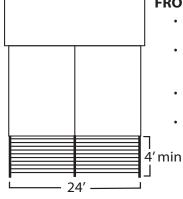
#### **FRONT VIEW**

- Front must be completely open
- Monoslope roof with reinforced walls, poured concrete or boards/planks
- Minimum of two bays
- INTERIOR walls must be a minimum of 4 ft. high

ı 4′ min ∫

### ble Roof

# SIDE VIEW 16' 4' min



#### **FRONT VIEW**

- Front must be completely open
- Gable roof with reinforced walls, poured concrete or boards/planks
- Minimum of two bays
- INTERIOR walls must be a minimum of 4 ft. high